Caséta (150W)

This list only shows bulbs currently available on the market. For a list of all compatible bulbs visit lutron.com/ledfinder.



Philips-A19 Model # 477638 60W Equivalent/ 8.50W



Philips-A19 Model # 477612 40W Equivalent/ 6.00W



Philips-A19 Model # 9290018162 40W Equivalent/ 8.50W (2200K)



Philips-BR30 Model # 473843 11.00W (2700K)



Philips-A19 Model # 479576 60W Equivalent/ 9.50W Soft White



Cree-A19 Model # SA19-08127MDFD-12DE26-1 9.35W



Philips-A19 Model # 479550 40W Equivalent/ 5.50W



Philips-G25 Model # 469767 60W Equivalent/ 6.00W (2700K)




Philips-A19 Model # 469734 60W Equivalent/ 8.50W



Philips-G25 Model # 469759 40W Equivalent/ 5.00W Soft





Ecosmart-A19 Model # A7A19A40WESD02 40W Equivalent/ 5.30W (2700K) Philips-Candle Model # 477802 25W Equivalent/ 2.50W Soft White



Philips-Candle Model # 477810 25W Equivalent/ 2.50W



Ecosmart-A19 Model # A7A19A100WESD04 100W Equivalent/ 15.50W



Ecosmart-A19 Model # A7A19A100WESD05 100W Equivalent/ 15.50W




Ecosmart-A19 Model # A7A19A100WESD06 100W Equivalent/ 15.50W



Philips-Post Light Model # 458620 60W Equivalent/ 7.00W Soft



Philips-Post Light Model # 9290011822 60W Equivalent/ 7.00W Soft



Ecosmart-Candle

(2700K)

W27 LP E26 120 3PK

40W Equivalent/ 4.00W

Model # ECS B11 CA 40WE



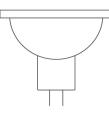
Ecosmart-G25 Model # FG-03147 40W Equivalent/ 4.00W




Philips-A21 Model # 459065 14.00W



Philips-A21 Model # 9290011839 14.00W



Ecosmart-GU10 Model # A6GU10M35WESD02 4.50W



Ecosmart-PAR16 Model # A6PR16M35WESD04 4.50W



Philips-Candle Model # 457119 4.50W Philips-R20 Model # 456995 6.00W









GE-BR30 Model # 46301 65W Equivalent/ 8.50W (2700K) GE-R30 Model # 46302 65W Equivalent/ 8.50W (5000K) GE-R30 Model # 46304 65W Equivalent/ 8.50W (5000K) GE-R30 Model # LED9DR30/7-LT12 65W Equivalent/ 8.50W (2700K)



Satco-R30 Model # S9621 65W Equivalent/ 9.50W Soft White



Satco-A19 Model # S9612 60W Equivalent/ 10.50W Warm White Warranty on your Lutron 100 W C-L dimmer or 150 W C-L dimmer or 250 W C-L dimmer will be void if used with bulbs that are not on this Lutron compatible bulb list.

Please note: Bulb variations in lamp design and construction affect performance. Bulb manufacturers can modify their bulbs at any time, without notice to Lutron. This prevents Lutron from ensuring ongoing compatibility. For up-to-date specifications, performance, and/or any related recall information about the bulb, please visit the bulb manufacturer's website.

This document provides information from manufacturers who are not Lutron agents or affiliates. The listing of a manufacturer or the existence of any external link to another website does not suggest that Lutron is endorsing the linked company, its products and/or its services. Purchasers should ask appropriate questions and request references before buying any products and/or entering a contract with any party. The information contained in this document is intended for illustrative and comparative purposes only, and is subject to change at any time. Lutron does not warrant that (a) the list of manufacturers is all-inclusive; (b) the information is complete, up-to-date, accurate and/or error-free; (c) the products and Lutron controls listed will always be compatible; and (d) that the information provided will be a viable or appropriate solution for your project needs. You are entirely responsible for and assume all risk for the use of the information.