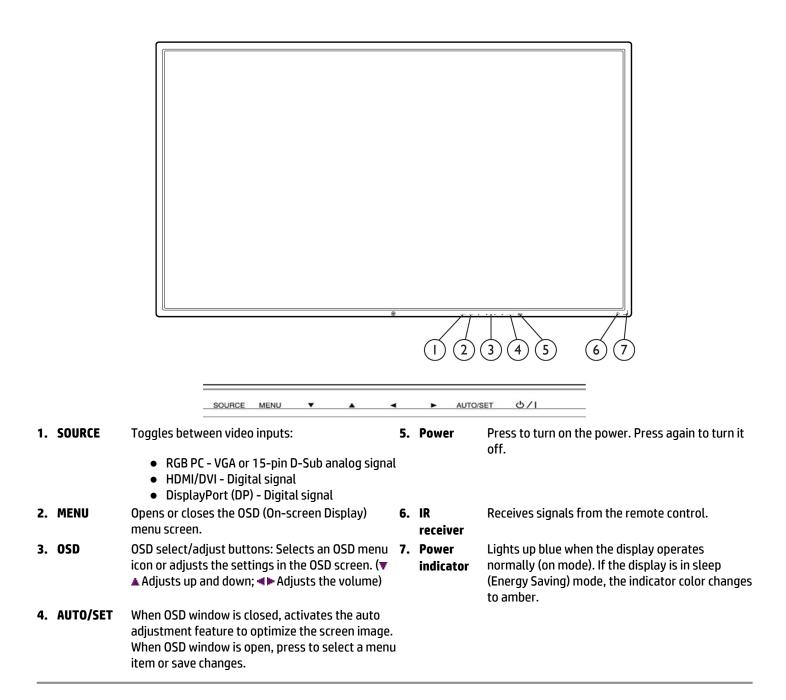
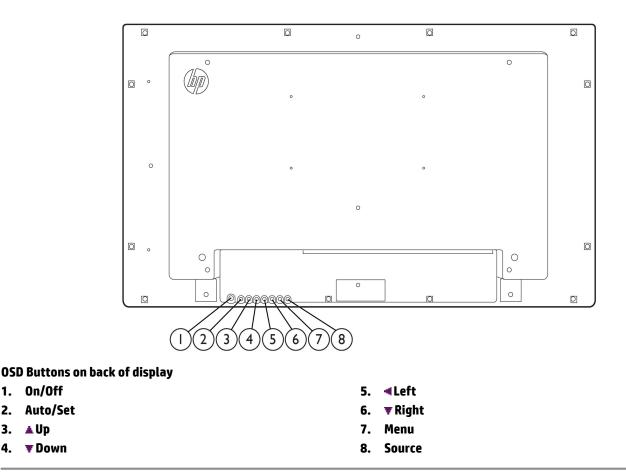
Overview





Overview



At a Glance

1.

2.

3.

4.

- 1920 x 1080 native resolution supporting 1080p (Full HD)
- Landscape and portrait wall mounting positions
- Video inputs support HDMI In, DisplayPort In/Out, RGB In/Out, and RS-232-C In/Out signal inputs
- LAN port for remote display control and controlling the HP Media Sign Player
- HP Media Sign Player-Play image, video, and music files from a USB storage device, define play list, timing options, scheduling
- USB port for the HP Media Sign Player

- Screen adjustment buttons (Power On/Off, AUTO/SET, OSD • Controls, MENU, and SOURCE) on the back of the display
- User controls to adjust Picture, Tile Mode, Timer, Energy • Saving, Aspect Ratio, Audio, and additional setup options
- Security cable provision on rear panel to lock down the display and help prevent theft
- Support VESA compliant mounting interface with 600 x 400 • mm (23.62 x 15.75 in) hole pattern
- Audio input jack and external speaker ports

Model

XG825AA

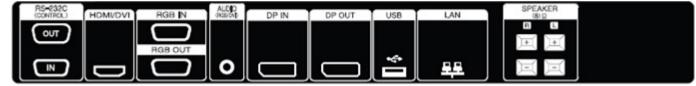


Panel	Туре	106,7 cm (42-inch) diagonal Wide-Aspect Active Matrix TFT (thin film transistor)	
	Viewable Image Area	106,7 cm (42 in) widescreen; diagonally measured	
	Screen Opening (W x H)	93,3 x 52,6 cm (36.74 x 20.7 in)	
	Viewing Angle (typical)	Up to 178° horizontal/178° vertical (10:1 minimum contrast ratio)	
	Brightness (typical)*	700 nits (cd/m ²)	
	Contrast Ratio (typical)*	1200:1, Dynamic contrast ratio: 3000:1	
	Response Time (typical)*	9 ms	
	Pixel Pitch	0.4845mm square	
	Color Gamut	(72% color gamut)	
		ons represent the typical specifications provided by HP's component rmance may vary either higher or lower.	
On Screen Display	Buttons or Switches	Source, menu, OSD Select/Adjust, auto/set, power	
(OSD) Controls	Languages	English, French, German, Spanish, Italian, Portuguese, Chinese, Japanese, Korean, Russian	
	User Controls	Source selection, HP Media Sign Player, picture modes, tile modes, color temperature, aspect ratio, audio modes, auto volume, on/off time, key lock, ISM method, auto config., clock, phase	
Signal Interface/	Horizontal Frequency	30 to 83 kHz	
Performance	Vertical Frequency	56 ~ 76 Hz (Analog). 56 ~ 61 Hz (Digital)	
	Native Resolution	1920 x 1080 @ 60 Hz (Analog/Digital) (FHD)	
	Max Resolution	1920 x 1080 @ 60 Hz (Digital)	
		1920 x 1080 @ 60 Hz (Analog)	
	Preset VESA Graphic Modes (nor	ו- 1920 x 1080 @ 60 Hz	
	interlaced)	1680 x 1050 @ 60Hz	
		1600 x 900 @ 60Hz	
		1440 x 900 @ 60Hz	
		1280 x 1024 @ 60 Hz, 75 Hz	
		1280 x 720 @ 60 Hz	
		1024 x 768 @ 60 Hz, 75 Hz	
		800 x 600 @ 60 Hz and 75 Hz	
	Text Mode	640 x 480 @ 60 Hz and 75 Hz	
	Mac Mode	720 x 400 @ 70 Hz	
	Maximum Pixel Clock Speed	832 x 624 @ 75 Hz 150 MHz	
	•		
	User Programmable Modes Anti-Glare	Yes, 10	
	Anti-Static	Yes	
	Anti-Static Default Color Temperature	Yes 6500K	
	Derault Color Temperature	λυστο	



	Video/	RS232C	1 input and 1 output	
Oth	Other Inputs (see Figure A-1 below)	Input Signal	VGA (RGB), HDMI/DVI (can connect to DVI with optional adapter sold separately), DisplayPort (DP)	
		Output	VGA (RGB) and DisplayPort (DP) out for tiling	
		USB for use with HP Media Sign Player	USB connects a USB storage device to the HP Media Sign Player. HP Media Sign Player can play multimedia files (Photo, Music, and Movie) from a USB storage device (not included). See User Guide for more details on this function.	
		NOTE: USB storage devices below USB 2.0 are supported as well, but they might not work properly. Not all media file formats are supported. See User Guide for more details.		
	LAN (RJ45)	1 input for remote control. Same commands as RS232.		
		Audio	1 audio input jack, AUDIO (RGB/DVI) connects the audio cable to the Line Out on the media player/computer sound card.	
		Speaker	Connects the external speakers (not included) to the display.	
		Plug and Play	Yes	
		Input Impedance	75 ohms ± 10%	
		Sync Input	TTL separate sync	
		VGA Cable Length	1,8 m (5.9ft)	
		HDMI Cable Length	1,8 m (5.9ft)	
		DisplayPort Cable Length	1,8 m (5.9ft)	





Power	Input Power	Auto-Sensing, 100 to 240 VAC	
	Frequency	50/60 Hz	
	Typical Power Consumption	220 W	
	Maximum	250 W	
	Power Saving	Sleep: 2 W (HDMI / DisplayPort Off: = 1 W) and 1 W (VGA)
	Power Cable Length	1,9 m (6.2 ft)	
Mechanical	Dimensions (H x W x D) See Figures B-1 and B-2 below.	Unpacked w/o stand (feet) or speakers (head only)	55,98 x 96,71 x 12,37 cm (22.04 x 38.07 x 4.87 in)
	(with optional speakers attached)	Unpacked w/speakers	55,98 x 96,71 x 12,37 cm (22.04 x 38.07 x 4.87 in)
	(with optional stand/feet) attached)	Unpacked w/stand (feet)	63,50 x 96,71 x 25,86 cm (38.07 x 25 x 10.18 in)
	(with optional stand/feet and speakers attached)	Unpacked w/stand (feet) /speakers	63,50 x 96,71 x 25,86 cm (25 x 38.07 x 10.18 in)
		Packaged	66,2 x 104,5 x 25,0 cm (26.1 x 41 x 9.84 in)



Weight - maximum	Unpacked w/o stand (feet) or speakers (head only)	18,6 kg (41.01 lbs)
(with optional speakers attached)	Unpacked w/speakers	19,3 kg (42.55 lbs)
(with optional stand/feet attached)	Unpacked w/stand (feet)	21,9 kg (48.28 lbs)
(with optional stand/feet and speakers attached)	Unpacked w/stand (feet) /speakers	22,6 kg (49.82 lbs)
	Packaged	20,7 kg (45.64 lbs)
Tilt Range	None	
Swivel Range	None	
Height Adjustable	None	
Pivot Rotation	None	
Base (feet)	Display Stand Kit sold separate	ely



雷

Technical Specifications

QuickSpecs

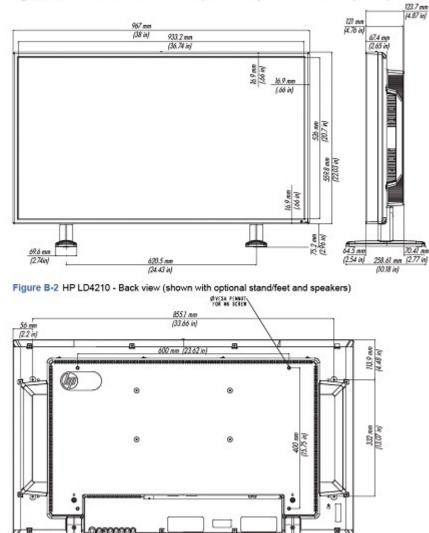


Figure B-1 HP LD4210 - Front and side view (shown with optional stand/feet and speakers)

NOTE: Stand (feet) and speakers shown above are optional and sold separately.

	the second s	
Environmental	Temperature - Operating	0° to 40° C (32° to 104° F)
	Temperature - Non-operatin	g -20° to 60° C (-29° to 140° F)
	Humidity - Operating	10% to 80% non-condensing
	Humidity - Non-operating	5% to 95%, 38.7° C max wet-bulb
	Altitude - Operating	0 to 5000 m (0 to16,404 ft)
	Altitude - Non-operating	0 to 12,192 m (0 to 40,000 ft)
Environmental Data	Eco-Label Certifications & declarations	This product has received or is in the process of being certified to the following approvals and may be labeled with one or more of these marks:

• IT ECO declaration



Technical Specifications

Energy Consumption (in accordance with US ENERGY STAR® test method)	115VAC, 60Hz	230VAC, 50Hz	100VAC, 60Hz	
Normal Operation	208.6 W	203.7 W	211.3 W	
Sleep	0.649 W	0.655 W	0.650 W	
Off	0.279 W	0.361 W	0.284 W	
Heat Dissipation*	115VAC, 60Hz	230VAC, 50Hz	100VAC, 60Hz	
Normal Operation	713.4 BTU/hr	697 BTU/hr	723 BTU/hr	
Sleep	2.2 BTU/hr	2.240 BTU/hr	2.2 BTU/hr	
Off	0.95 BTU/hr	1.23 BTU/hr	0.97 BTU/hr	
	* Heat dissipation is ca service level is attaine	lculated based on the measure d for one hour.	ed watts, assuming the	
	 Substances (RoHS) directive - 2002/95/EC. This HP product is designed to comply with the Waste Electrical and Electronic Equipment (WEEE) Directive - 2002/96/EC. This product is in compliance with California Proposition 65 (State of California; Safe Drinking Water and Toxic Enforcement Act of 1986). Plastics parts weighing over 25 grams used in the product are marked per ISO 11469 and ISO1043. This product contains 0% post-consumer recycled plastic (by wt.) This product is 97.6% recycle-able when properly disposed of at end of life. 			
Packaging Materials	External:	Paper	1964g	
		Polyethylene	74g	
	Internal:	Polyethylene high density	34g	
		EPP (Expanded Polypropolene)	218g	
RoHS Compliance	Hewlett-Packard is committed to compliance with all applicable environmental laws and regulations, including the European Union Restriction of Hazardous Substances (RoHS) Directive. HP's goal is to exceed compliance obligations by meeting the requirements of the RoHS Directive on a worldwide basis. By July 1, 2006, RoHS substances will be virtually eliminated (virtually = to levels below legal limits) for all HP electronic products subject to the RoHS Directive, except where it is widely recognized that there is no technically feasible alternative (as indicated by an exemption under the EU RoHS Directive).			
Material Usage	regulatory limits (refe	contain any of the following sure to the HP General Specification pinfo/globalcitizenship/enviro ifications.html):	on for the Environment at	
	 Asbestos Certain Azo Colorants Certain Brominated Flame Retardants - may not be used as flame 			

 Certain Brominated Flame Retardants - may not be used as flame retardants in plastics



Packaging	 Cadmium Chlorinated Hydrocarbons Chlorinated Paraffins Formaldehyde Halogenated Diphenyl Methanes Lead carbonates and sulfates Lead and Lead compounds Mercuric Oxide Batteries Nickel - finishes must not be used on the external surface designed to be frequently handled or carried by the user. Ozone Depleting Substances Polybrominated Biphenyl Ethers (PBBEs) Polybrominated Biphenyl Oxides (PBBOs) Polychlorinated Biphenyl (PCB) Polychlorinated Terphenyls (PCT) Polyvinyl Chloride (PVC) - except for wires and cables, and certain retail packaging has been voluntarily removed from most applications. Radioactive Substances Tributyl Tin (TBT), Triphenyl Tin (TPT), Tributyl Tin Oxide (TBTO) HP follows these guidelines to decrease the environmental impact of product packaging:
	 Eliminate the use of heavy metals such as lead, chromium, mercury and cadmium in packaging materials. Eliminate the use of ozone-depleting substances (ODS) in packaging materials. Design packaging materials for ease of disassembly. Maximize the use of post-consumer recycled content materials in packaging materials. Use readily recyclable packaging materials such as paper and corrugated materials. Reduce size and weight of packages to improve transportation fuel efficiency. Plastic packaging materials are marked according to ISO 11469 and DIN 6120 standards.
End-of-life Management and Recycling	Hewlett-Packard offers end-of-life HP product return and recycling programs in many geographic areas. To recycle your product, please go to: http://www.hp.com/go/reuse-recycle or contact your nearest HP sales office. Products returned to HP will be recycled, recovered or disposed of in a responsible manner.
	The EU WEEE directive (2002/95/EC) requires manufacturers to provide treatment information for each product type for use by treatment facilities. This information (product disassembly instructions) is posted on the Hewlett Packard web site at: http://www.hp.com/go/recyclers. These instructions may be used by recyclers and other WEEE treatment facilities as well as HP OEM customers who integrate and re-sell HP equipment.
Hewlett-Packard	For more information about HP's commitment to the environment:





	Information	Global Citizenship Report http://www.hp.com/hpinfo/globalcitizenship/gcreport/index.html Eco-label certifications http://www.hp.com/hpinfo/globalcitizenship/environment/ productdesign/ecolabels.html ISO 14001 certificates: http://www.hp.com/hpinfo/globalcitizenship/environment/operations/ envmanagement.html
Options (sold separately)	HP Digital Signage Display Security Wall Mount—Part number WB975AA, WB976AA (EMEA)	Attaches to the VESA mounting holes on the back of the display to hang the display in landscape or portrait orientation on a wall.
	42-inch Display Stand Kit (feet)—Part number XT655AA	The two-footed stand provides support for the digital signage display when used on a table top. Designed to help the display maintain stability when touched, the feet slide into to bottom of display and lock into place with included screws.
	HP Digital Signage Speakers—Part number NK352AA	Add a full range of sound (10 watts each) with these rear-facing speakers that discreetly attach to the rear of the display.
	HP Business PC Security Lock Kit—Part number PV606AA	Attaches to the rear of the display with a six-foot steel cable to protect it against unauthorized removal by physically connecting it to an anchor point.
Other	Accessories Included	Remote control, VGA cable, HDMI cable, DisplayPort cable, Power cable
	Software	HP Network Sign Manger - management software which runs on any network connected media player or PC and enables central site control and management of all network attached or serial attached HP LD4210 displays. With HP Network Sign Manager, you can adjust all the display settings and play media files stored in the USB device. It also allows you to organize and manage network attached displays in groups, such as all the displays within a building or campus.
	User Guide Languages	Danish, Dutch, Finnish, French, German, Italian, Norwegian, Spanish, Swedish, Czech, Greek, Hungarian, Polish, Russian, Slovenian, Turkish, Arabic, B. Portuguese, Bahasa Indonesian, S. Chinese, T. Chinese, Korean, Japanese
	Warranty Languages	Danish, Dutch, Finnish, French, German, Italian, Norwegian, Spanish, Swedish, Czech, Greek, Hungarian, Polish, Russian, Slovenian, Turkish, Arabic, B. Portuguese, Bahasa Indonesian, S. Chinese, T. Chinese, Korean, Japanese
	Color	Black
	VESA External Mounting	Yes, 600 x 400mm 4-hole pattern
	Security Lock-Ready	Yes, one security slot available
Certification and Compliance	(H14), J55013 (H14), CCC G BSMI CNS13438, CNS14336 CE EN55022B, EN55024, Ef	, cUL CAN/CSA-C22.2 NO. 60950-1-03, NOM NYCE, TUV EN60950-1, PSE J60065 B4943, GB9254, GB17625.1, PSB IEC60950-1, TUV-S (Argentina) IEC60950-1, 5, FCC CLASS B FCC 47 CFR Part 15 Class B, ICES-003 Class B, ICES-003 Class B, N61000-3-2, 3, VCCI VCCI-V-2 V-3 V-4, CISPR-22B, C-Tick AS/NZS3548:1995, 5, Korea Energy Boy, SmartWay - NA only - Energy logistics, EUP Lot 6 Tier 1,



Technical Specifications

Compatibility	Compatible with platforms using the VESA standard video modes. Recommended for use with HP products.
Service and Warranty	Protected by HP, including a 3 year standard limited warranty. Optional Care Pack Services are extended service contracts which go beyond your standard warranties.

© Copyright 2010, 2011, 2013 Hewlett-Packard Development Company, L.P.

1 HP Care Pack Services extend service contracts beyond the standard warranties. Service levels and response times for HP Care Packs may vary depending on your geographic location. Service starts from date of hardware purchase. To choose the right level of service for your HP product, use the HP Care Pack Services Lookup Tool at http://www.hp.com/go/lookuptool. Additional HP Care Pack Services information by product is available at http://www.hp.com/hps/carepack.

All specifications represent the typical specifications provided by HP's component manufacturers; actual performance may vary either higher or lower. The only warranties for HP products and services are set forth in the express warranty statements accompanying such products and services. Nothing herein should be construed as constituting an additional warranty. HP shall not be liable for technical or editorial errors or omissions contained herein.

