ONFIDENT

Òx

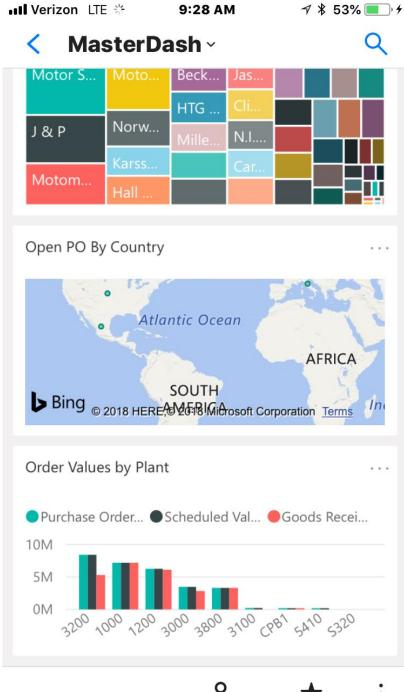


Simplement's flagship solution Data Liberator, combined with Microsoft Analytics Solutions provide a compelling and cost effective alternative for delivering self-service insights for your SAP Landscapes.



Please use the paper instructions on your chair for quick reminder on how to install Power BI on your mobile device.

We will be showing you how our technology enables flexible reporting in SAP with Power BI







Unique Value Proposition

Simplement's flagship solution Data Liberator, combined with Microsoft Analytics Solutions provide a compelling and cost effective alternative for delivering self-service insights for your SAP Landscapes.

If you got to your seat, prior to the session — please take 3 minutes and follow the instructions to access Power BI on your mobile device — we will be showing a live change to a report

SIMPLEMENT ATTENDEES / AGENDA

Attending in person:

Bill MacLean – Chief Data Architect
John Kleinhenz – Strategic Account Executive

Agenda:

- Who is Simplement?
- What does the Simplement Solution do?
- How does it work?
 - Data Liberator Platform
 - Smart Starts (pre-built data models plugs right into MS Power BI)
 - Simplement POWER BI on attendees mobile device
- Customer Stories / Business Scenarios
- Q&A



Who is Simplement?

- Unique solutions provider that leverages the Microsoft technology to help SAP customers improve reporting.
- Award winning software for innovation from Microsoft 2014, 2015
- In business since 1998, profitable, with 25+ employees
- Microsoft Certified Gold Partner
- SAP customers are our only focus, our team has been in your shoes
- Software company with expert consulting services
- Our main focus since we began has been on making SAP easier to use and more accessible





Some of our Customers





















































WHAT DOES THE DATA LIBERATOR™ DO?

REAL TIME DATA OUT OF SAP

- No Load on SAP
- Always up to date
- Replication (not extraction)

EASIER/MORE INTUITIVE Automatic Data Transformation

- Leverage SAP Security Model
- Hierarchies
- Full English Descriptions
- Much more
- Apply the Power of Microsoft BI to SAP data.

BETTER SAP REPORTING

- C-Level Friendly Executives Love the visualization
- Self-serve reporting is a reality
- Enable End User Tools PowerBl, Excel, etc.

>>> Simplement **

SIMPLEMENT PRODUCTS

Flagship software – The Data Liberator™:

DATA LIBERATOR

ALWAYS ON, REAL-TIME REPORTING MEANS SMARTER, FASTER DECISION MAKING

Includes: Replication Manager, Data Director (Security Projector, Hierarchy Projector, Buena Vistas, Long Text, etc.)

Supplemental reporting products – Smart Starts™:

SMART STARTS

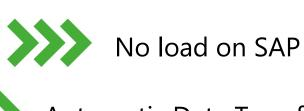
With Smart Starts™, you can generate reports in minutes or hours instead of weeks or months. So, you can make smart decisions much faster than before.

Available Smart Starts™: AR, AP, GL, Purchasing, Inventory & COPA

Includes: Fact and Dimension Views in SQL Server, plus models and sample reports.

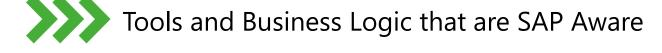














SQL Server, Oracle, Db2, or HANA SAP Source

A fraction of the cost in Money and Time

The Data Liberator is <u>NOT</u> simply a data movement tool (overview)

Data Movement Tools don't do what The Data Liberator does

- Data Liberator automatically understands and enhances SAP data
- Data Liberator comprehends the customer's total SAP environment, including custom Z objects
- Data Liberator automatically transforms SAP data
- Data Liberator Smart Starts create business entities from raw SAP data

Replication for the Data Liberator

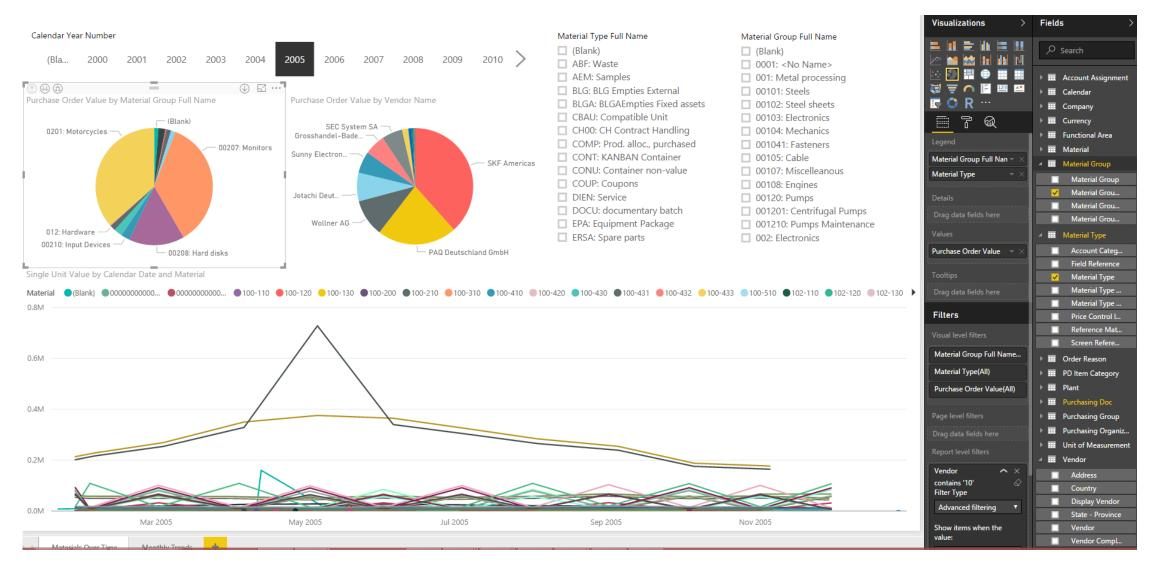
- As long as it's replicated, we don't care how the data gets to the Data Liberator
- We provide out of the box data replication for SQL Server, Oracle, DB2
- We use SLT for HANA
- Customers have also used Informatica (CDC) and Oracle Golden Gate



Simplement Data Liberator and HANA Source

- The Data Liberator works with HANA just the same way it works with SQL/Oracle/Db2
- The Data Liberator's sophisticated automatic abstraction and semantic enhancement insulate your developers and future-proofs their work if/when you move to HANA
- All the value-add work is done on the Data Liberator, not in the replication channel.
- The particular replication method chosen is not important
- Use SLT to replicate data from HANA, and the Data Liberator will keep performing its
 job of simplifying SAP data, resolving Security and Hierarchies, providing a stable
 abstraction layer, injecting semantic information, and providing a modern modeling
 environment

Simplement – Power BI



NOT simply a data movement tool (detail)

Cluster Tables

Automatically creates real tables from the Multiple logical tables stored as binary data in SAP table clusters

Pool Tables

Automatically creates table-value objects from multiple logical tables stored in SAP table pools

Security

Automatically provides SAP security to Liberated data.

Hierarchies

Automatically Resolves:

- Key Org Unit Groups
- HR Reporting Relationships
- Financial Statements

Dates/Times

Stored as text by SAP.
Liberator solution
automatically converts to
the proper data types.

Table/Column Names

Liberator automatically describes every table and column in English

Building Blocks

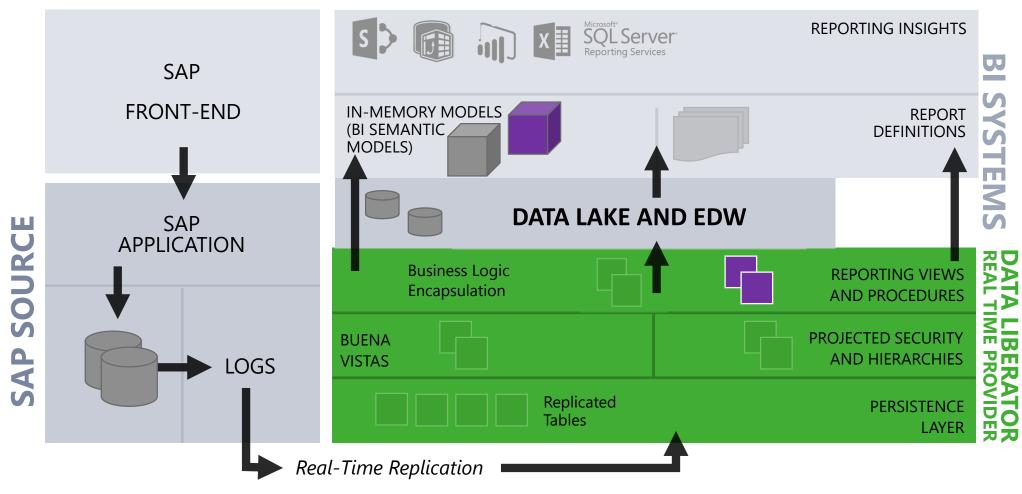
SRV tool makes it easy to create standardized views

No Impact on SAP

Liberator avoids RFC calls and extractions, so there is no load on your source system.

SIMPLEMENT REFERENCE ARCHITECTURE

FOR FLEXIBLE SAP REPORTING IN A MODERN DATA WAREHOUSE ENVIRONMENT

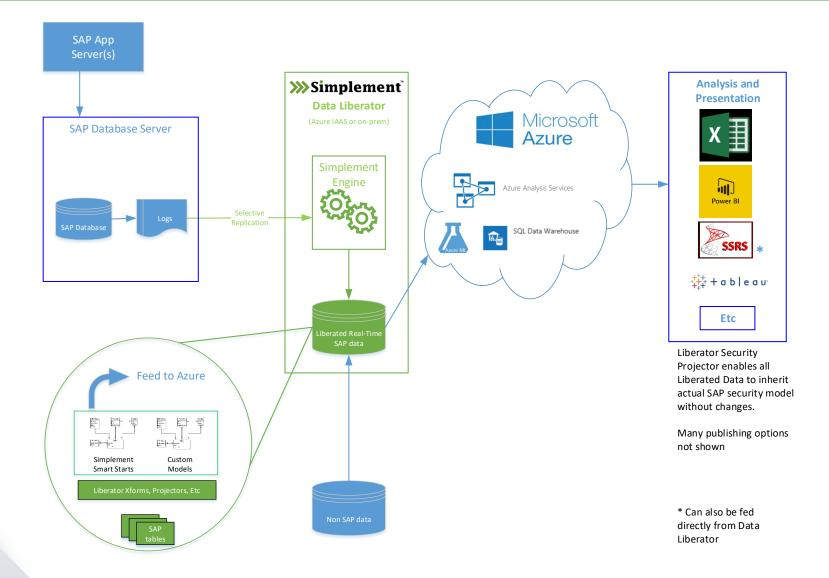




KEY: Smart Start Components deployed in conjunction with DL



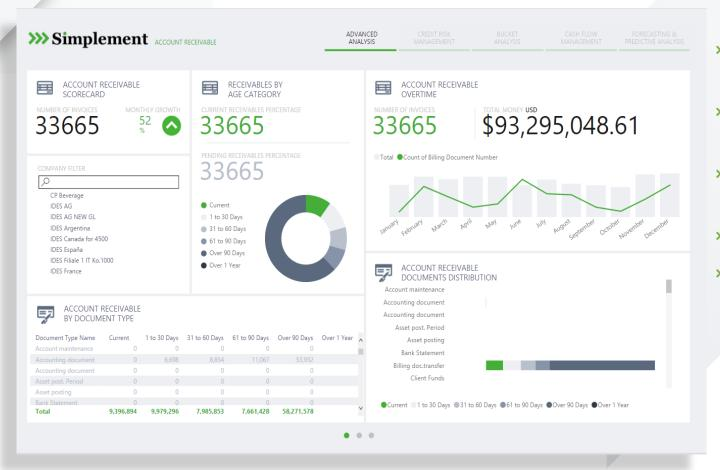
Simplement Drives Azure Consumption Motivates Customer to Lift and Shift





REAL TIME SAP ANALYTICS

Powered by Simplement AND Microsoft Power BI



- Enables self-service analytics for business users using PowerBI or existing BI tools
- Delivers value to the business in under 60 days
- Analyze real-time data with zero impact on your SAP infrastructure
 - Cost justification in 1-2 months vs. Hana.
 - Operates alongside or in lieu of BW / SAP BI implementations



Smart Starts PRE-BUILT ANALYTIC CONTENT (REPORT) Rich, interactive visualizations



General Ledger

Rich, interactive visualizations and self-serve data sets built on Power BI for every part of your business

(Accounts Receivable)

Inventory

Asset History (Capital Assets/Equipment)

Overhead

COPA rofitability Analysis)

Purchasing

Sales & Distribution