Automation Product Overview 2006/2007

Future-Proof Automation with **X<u>System</u>**











Published: Micro Innovation AG Spinnereistrasse 8-14 9008 St. Gallen Switzerland

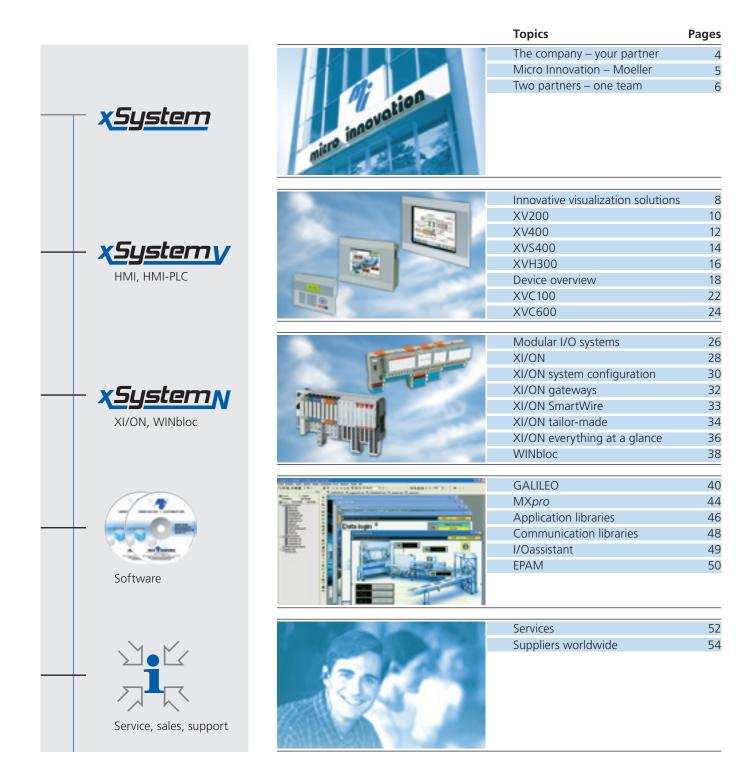
© 2006 by Micro Innovation AG

M001754-01

The information provided in this brochure may not always apply in the described form in actual applications or may change slightly as a result of further developments of the products. An obligation to provide the respective characteristics shall only exist if expressly agreed in the terms of contract.

Subject to availability and technical modifications.

Table of Contents



The company – your partner For innovations in automation

Thinking globally, looking ahead, shaping the future, realizing visions, supplying solutions – this is our aim.

Embodying the almost indefinable in our name, thus securing the lead, finding different ways.

Innovation in automation, in building systems engineering or in the industrial environment – this is our commitment.



Micro Innovation, with its headquarter in St. Gallen Switzerland, is one of the leading manufacturers of innovative solutions in the field of industrial and building automation as well as machine and system building.

Our products are manufactured in Switzerland and Germany in order to ensure the highest standards in quality.

Micro Innovation was founded in 1990, inspired by the vision of making complex control systems easy to operate. At that time the company had already closed a gap in the market with its innovative devices and had thus revolutionized machine operation.

Micro Innovation started out as one of the first companies to supply rugged **infra-red touch technology**.

The company has now successfully established itself in the automation sector with the development and sale of touch-sensitive HMI equipment and is a leading supplier of infra-red touch displays.

The existing range of tried and tested flat-screen display solutions has now been extended to include powerful onboard PLC functionality in compliance with IEC 61131-3. This enables the implementation of seamless system solutions via all network levels with integrated operator systems. The company has enjoyed a successful collaboration with Moeller for over fifteen years.

The international sales channels of the Moeller Group have made visualization systems accessible to all important markets worldwide.

These powerful devices are thus in operation round the clock, successfully performing their tasks all over the world.

Continuous growth and the additional focus on system solutions are now leading to the next logical step:

- Expansion of our support and sales network in Germany with headquarters in Bonn
- Acquisition and further development of the recognized brand name xSystem



Micro Innovation – Moeller Outlooks for the future

For many years Micro Innovation has provided the expertise for Moeller visualization systems with infra-red touch technology. From the VTP and MV4 device series up to the current XV device generation, these innovative visualization solutions always came with the know-how of Moeller's Swiss subsidiary built in. Regardless of whether hardware or software, everything comes from a single source.

To achieve greater customer proximity, all essential parts of the xSystem products have now been combined in one operative unit and under the management of Micro Innovation. This now enables Micro Innovation to offer future-proof system solutions that are highly attractive and which are based on a seamless and cost-effective design using HMIs, HMI-PLCs and the XI/ON remote I/O system. Products that go together can now grow together.

At the same time collaboration between Moeller and Micro Innovation will be further expanded both in sales and in technical aspects – to your advantage.

Micro Innovation and Moeller two specialists that form a team working hand in hand with one goal in mind: Innovative solutions for you.

We believe that as a mobile unit we can meet your requirements quickly and effectively. Short decision routes and direct contact shortens the development process and form the basis for economical solutions.

We are proud to be your partners.





Yang-Soo Kang Chief executive officer Micro Innovation Holding AG



Hoh Sile/L

Dr. Martin U. Schefter Chief executive officer Moeller Holding GmbH

The Right Partner for Your Application.

Micro Innovation – give your machine a face.

Since 1990 we have been operating in a rapidly changing market with continuously growing success. Since then we have integrated your requirements and experience into our products with the aim of making everything as easy as possible for you. The personal contact provided by our support and sales departments will give you the surety of having a competent advisor on your side. Regardless of whether standard products or custom developments are required, we will find the right solutions and provide optimum support.

Machine and system visualization, the business card of your system solution is the interface to the operator. A number of communication options ensure that your system can be integrated in existing installations. Whether Profibus DP, CAN, Device Net, Modbus-IP, everything is possible.

The XI/ON modular remote I/O system with its unique ability to combine high density low-cost I/O with high granularity slice modules is the ideal partner for our powerful touch panels with brilliant infra-red technology and safety glass displays. xSystem enables the creation of an intuitive dialog between man and machine. The machine now has a face. We look forward to helping you with it.

Micro Innovation two partners,

Micro innovation



Moeller – quality and efficiency.

For over a hundred years the Moeller Group has always been concerned with creative ways of handling energy and giving it direction, form and purpose to thus make it available where it is needed. This is achieved through the use of quality products and technical innovations, with products and solutions for industry and buildings. As leading specialists in electrical engineering, Moeller is always the right address when it comes to energy distribution, switching, protecting, operating, visualization and control.

Moeller is always present where there are growing markets: as an advisor close to hand with its own branches and production sites – your strong local partner with global expertise. You benefit from short routes and a global sales network of the company's own subsidiaries and distributors over 90 countries.

Moeller is always ready for new challenges and shapes the future of electrical engineering with new ideas, helping you in the creation of efficient and future-oriented solutions. We bring passion and focus to our core area of expertise energy distribution and automation.

and Moeller – one team.



Innovative Visualization Solution with Integrated PLC



<u>xSystemv</u>

XV200	
XV400	
XVS400	
XVH300	

Whether for machine/system building or for single projects, there is hardly an application in which a HMI cannot simplify operation and support the operator.

Modern touch displays ensure clear, flexible menu guidance in any language required and enable the machine manufacturer to sell machines worldwide with only one hardware and software solution. From 5.7" to 15" HMI-PLC touch displays, the ideal solution can be found for any machine. Solutions for open-loop, closed-loop, positioning and communication tasks can now be implemented with MXpro in accordance with IEC 61131-3.

The visualization system can be created easily using Galileo.

HMI or HMI-PLC

The removable Compact-Flash[™] determines the device function and the project design tool required. Using the devices as a HMI provides you with a userfriendly and inexpensive touch operator panel. Devices can be connected to virtually any programmable controller thanks to the open interfaces and wide range of communication options provided by the Galileo visualization software. The same level of flexibility is provided with the HMI-PLC function - the visualization combined with the MXpro PLC software. MXpro is an IEC 61131-3 compliant programming system based on CoDeSys from 3S. As well as ensuring considerable cost savings for the PLC, use of the panel as a HMI-PLC provides a flexible automation platform that allows a wide range of network options including the most advanced IT technology.

Portrait format

The panels can be used in portrait format (rotated 90°) if required.

Programming device

Both the visualization system and the PLC functionality can be developed on a standard PC and then transferred quickly and network-enabled to the panel via a LAN.

Control level

OPC client/servers or DXS services provide limitless opportunities for the integration of panels in the control level and the IT world.



Over 100 communication protocols provide connection to the entire automation world.

Teleservice/remote diagnostics

Standard modems/routers can be used to provide you with unrestricted remote access to the entire system. Thanks to the integrated web server functions in the panel, you can view its latest service data simply via a browser.

Alarms

Increase production, send SMS messages or emails in the event of faults.

Infra-red light matrix touch

Thanks to its optical light matrix touch system and the safety glass operating surface, the panel can match the most demanding mechanical requirements.

Resistive touch

A front design with an absolutely flat (seamless) polyester seal on resistive touch panels meets the highest standards in terms of cleanliness, resistance to greases, oils and cracking.



XV200

The XV200 touch display series offers a fully graphical 5.7" monochrome or color display with 256 grayscales/ colors, resistive touch technology as well as a wide range of communication and networking options



XV400

Micro Innovation's XV400 touch display series is a scalable future-proof device generation. Its ability to be expanded with specific communication options ensures optimum flexibility.



XVS400 Thanks to the wide range of interfaces available onboard, the XVS400 compact devices can be adapted precisely to the world's leading automation systems.



XVH300 The XVH300 HMI displays with 5.7" infra-red or resistive touch are specially developed and powerful visualization and data management systems with Ethernet and communication interfaces such as Sucom A, Suconet K or CAN onboard.



<u>xSystemy</u>

-	5.7"
-	color or mono
-	Ethernet
-	CANopen
-	MPI and Profibus
-	RS232
-	PLC (optional)

The new XV200 touch display device series offers either a fully graphical 5.7" FSTN monochrome display with 256 grayscales or a fully graphical 5.7" color display with 256 colors, industrial resistive touch technology as well as a wide range of communication and network options. The touch-sensitive display ensures intuitive operation and visualization. Language-neutral and self-explanatory touch switches can be created to provide clearly designed operating screens. PLC functionality can be implemented on the XV200 devices if required. All devices come with an Ethernet and USB Device interface. Depending on the device type, CAN, Profibus (MPI/PPI/DP) or RS232 can be provided as additional interfaces.

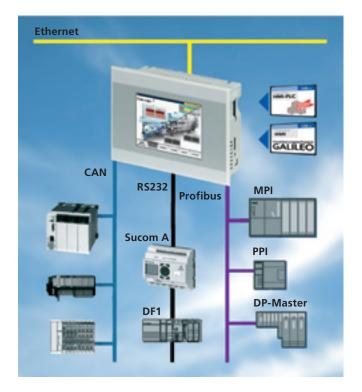
Flexible communication

Thanks to the large selection of protocols available and the RS232 interface, visualization systems can be provided for the latest PLCs – in particular the following: Moeller easy control relays, the tried and tested Moeller PS4 programmable controllers. Others can also be connected via DF1 or Modbus RTU.

The CAN interface enables data exchange implementation between the various CANopen controller components such as: Moeller XC100/200 or the XN-PLC-CANopen programmable XI/ON gateway and many motion systems. With integrated PLC functionality the complete range of CAN-based I/O and motion systems are available.

The Profibus interface, which is connected to controllers via MPI or PPI, offers additional communication options. Alternatively it can be used as a DP master at up to 1.5 Mbaud.

The onboard Ethernet interface ensures fast program downloads as well as supporting networking with other xSystem controllers via UDP or TCP/IP and the CoDeSys-based SymARTI driver. Other industrial Ethernet protocols such as Industrial Ethernet or EtherNet/IP are available.



HMI or HMI-PLC


If required the XV200 can also provide the PLC functionality for small automation tasks. Programming in compliance with IEC 61131-3 is carried out in the CoDeSys-based MX*pro* software.

The Galileo visualization tool offers a number of features such as UNICODE support, password management (200 levels, 500 users), online project simulation on the PC, alarm and history functions, recipe management and printer functions.

The UL/CS approved devices are suitable for use worldwide. XV200 devices are designed for operation in dust-laden environments in accordance with the ATEX Directive 94/9/EC Group 22 Cat. 3 D.



HMI or HMI-PLC XV400 The Right Solution for Every Task



<u>xSystem</u>

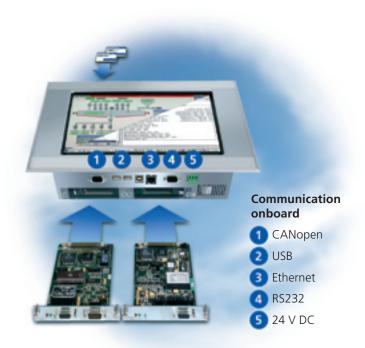
5.7" to 12.1"
Infra-red or resistive
Ethernet
USB
RS232
CANopen
Communication cards
PLC (optional)

Micro Innovation's XV400 touch display series is a scalable futureproof device generation. The powerful computer architecture with a processing speed of 400 MHz provides sufficient performance for complex HMI or combined HMI-PLC applications.

XV400 devices are available in different touch technologies for use in a wide range of environmental conditions.

The highly rugged infra-red light matrix touch or the industrial resistive touch with an absolutely flat laminated polyester foil are protected against cracking.

The scalable display sizes from 5.7" to 12.1", over 100 communication protocols as well as CAN and optional Profibus DP (12 Mbaud) enable the XV400 series to master any task.





The communication professional:

Over 100 communication protocols to all popular PLC systems.

The devices of the XV400 series offer a wide range of communication options.

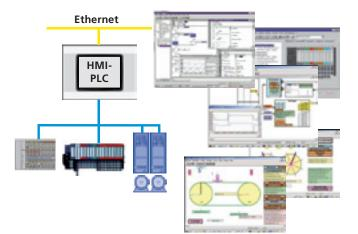
One or two communication slots, CAN, Ethernet 10/100Mbit, USB Host, USB Device, RS232 directly onboard ensure maximum flexibility, whether as HMI, HMI-PLC, panel with gateway function or as a connection via Ethernet TCP/IP to the control level. Onboard functions such as WEB browser, FTP server, remote client/ server or OPC client/server offer not only new networking options and programming options, they also provide customers and users with a considerable innovation edge for their automation solution.

List of some available protocols:

A. BRADLEY	DF1 / EtherNet/IP
BECKHOFF	TwinCAT ADS
EIB	EIB-ETS2
MITSUBISHI	A Series
MOELLER	easy / Sucom A / Suconet K / CANopen /
	CoDeSys
OMRON	C H K Series
SAIA	S-Bus / MPI
SIEMENS	PPI / MPI / DP Slave / Industrial Ethernet
TELEMECHANIQUE	Unitelway new
Others	OPC / Modbus RTU / Modbus TCP/IP /
	CoDeSys (SymArti) / CANopen
	(SDO/PDO) / 3964R

Developed for the harshest environment

Thanks to the optical light matrix touch system and the safety glass operating surface the infra-red touch devices can match even the most demanding mechanical requirements.



Powerful PLC

As well as ensuring considerable cost savings for the PLC, usage of the XV400 as a HMI-PLC provides a powerful and flexible automation platform that allows a wide range of network options including the most advanced IT technology. The Galileo and MX*pro* project design tools, together with closed-loop control toolboxes enable you to implement inexpensive and compact solutions in one device for even complex control tasks. The MX*pro* PLC programming tool is based on CoDeSys from 3S and is IEC 61131-3 compliant.

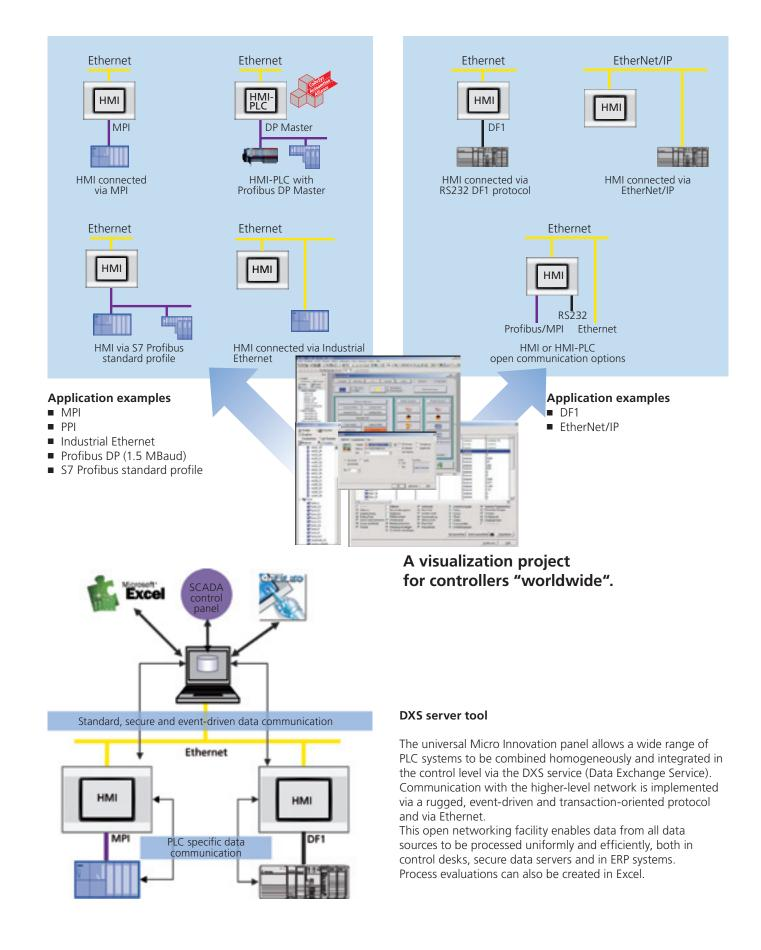
HMI or HMI-PLC XVS400 Compact System for Worldwide Use





<u>xSystemy</u>

5.7" to 12.1" Infra-red or resistive Ethernet USB RS232 MPI and Profibus PLC (optional) Thanks to the extensive range of interfaces available onboard, the XVS400 compact devices can be adapted to the world's leading automation systems. With versatile Ethernet and USB interfaces as well, these products offer the most advanced networking options. Devices with color screens and a screen diagonal of 5.7" to 12.1" are available. The integral IEC 61131-3 compliant PLC supports all the programming languages of the standard including structured text and sequential function chart for the optimum implementation of the control task. The Profibus Master interface provided makes the XVS devices highly flexible alternatives for the visualization and automation world.



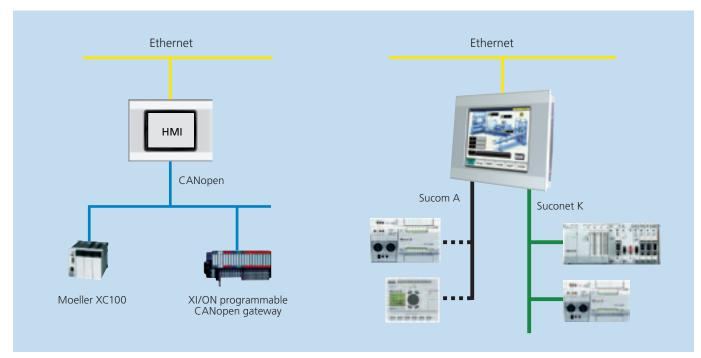
HMI XVH300 Visualization and Data Management System

CANopen
Ethernet
RS232
Suconet K

<u>xSystemy</u>

-	5.7"
-	Infra-red or resistive
-	Ethernet
-	CANopen
-	Suconet K
-	RS232

The XVH-340 (infra-red touch) and XVH-330 (resistive touch) are specially developed, powerful visualization and data management systems. With its small mounting depth, the rugged metallized design is very compact and offers fan-free operation, i.e. no rotating parts and maintenance-free. A removable memory medium for application and operating system ensures optimum user convenience. For users of the Moeller PLC products the XVH300 devices can offer either a CAN or the combination of Sucom A and Suconet K as a fieldbus interface. Together with the Ethernet interface the device combines the tried and tested PLC technology with the latest requirements in graphically driven operation and flexible networking.



XVH300 application examples

CAN Monitor tool

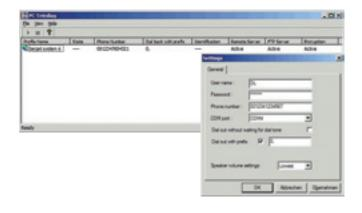
The CAN Monitor tool enables the monitoring and tracing of CAN telegrams with a related time stamp, COB-ID and data directly on the Micro Innovation panel.

Error frames are not detected. XV200, XV400 and XVH300 devices with onboard CAN interface support the CAN monitor function.

180 1	de s	New COB Fally						
D	142	Orda	CILIFE	704	Period			
000	_	09.62		120.08	2990	-		
0001			the them of	-	1			
1.062	- 62	10-10-10-10-10-10-10-1	first		0 000	Sept	Period	
182	-62	00-00 **	_		B 382 41700	10001		
28.2	- 62	49.00	29	10	₹ ACC 415		_	
362	162		100	62	\$282 04:00		1000	
492	-62		10	100	1000 C 100 C 100		100 100 100 100	
1962	-02	40-0F 14:00-00-00-0	200	100	7 302 BS		1.00	
1000	-62	2F OF 3A 00:00:00:00:0		92		1	100	
MOC.	162	85		62	9 XC2 015		130	
004 002 000 000				- 20	90 MD 100	,	200	
000			365	62	9702 MS		100	
000			400	62	1282 00:00		100	
100				- 50	¥ 302 05	30	130	
-				62	8 282 45 00	11	208	
-			589	62	102 es	12	1.39	
005 006 007			400	62	\$ 262 GA 00	10	100	
000			700	62	7302 05 382 08:00	14	101	
009				62	8 382 48 00	15	200 200 209 209	
009				62	\$ 282 0X 00		200	
00A				62	¥702 45	17	100	
000			200	100	9 282 06 00	17	100	
38-01	10.0			62	¥ 302 45	10	1.00	
				22	307 0C.00	20 30	200	
				10	¥ 752 85			
					200 07100	21	130	
			1308	100	- JBC 0700	22	2010	

CE Telediag tool

This tool enables user-friendly teleservice via a modem connection with a dialup assistant and device callback. XV200 / XVS400 / XV400 and XVH300 devices with onboard System Port (RS232) interface support the CE Telediag function.



S7-PG Router tool

This tool enables the programming of S7 programmable controllers connected to the Micro Innovation panel via its Ethernet interface. XV200 and XVS400 devices with onboard Profibus and Ethernet interface support the S7 PG Routing function.



XV200, XV400, XVS400, XVH300 5.7" Technical Data


5.7″

	XV200	XV200
	eco mono	eco color
	and the second s	The second secon
	Resistive, FSTN mono	Resistive, CSTN Color
Function	HMI with optional PLC	HMI with optional PLC
Display / touch		
Display	FSTN-LCD (monochrome display)	CSTN-LCD (color display)
Active display area	5.7" (approx. 115 x 86 mm)	5.7" (approx. 115 x 86 mm)
Resolution (pixels)	QVGA 320 x 240 (240 x 320 portrait)	QVGA 320 x 240 (240 x 320 portrait)
Number of useable colors	256 grayscales	256 colors
Backlight	1 CCFL, dimmable via software	1 CCFL, dimmable via software
Half-life of backlight	50 000 h	50 000 h
Touch	resistive	resistive
Protective panel: Safety glass, non-reflecti		TESISTIVE
Protective panel: Glass, non-reflective	•	•
Controller	•	•
Processor	RISC, 32-bit, 200 MHz	
		RISC, 32-bit, 200 MHz
Memory	32 MB	32 MB
Retain memory/ internal Flash memory	100 Byte / 1.5MB linear	100 Byte / 1.5MB linear
CompactFlash slot (number)	1	1
Real-time clock	Yes	Yes
Operating system	WinCE	WinCE
Interfaces		
Onboard	Ethernet, USB Device	Ethernet, USB Device, RS232
Onboard for selection	Profibus (MPI/PPI/DP) up to 1.5Mbit/s, CAN, RS232	Profibus (MPI/PPI/DP) up to 1.5Mbit/s, CAN
Slots for communication modules	-	-
Power supply		
Rated value	24 VDC protected against reverse polarity, 0.35 A maximum	24 VDC protected against reverse polarity, 0.35 A maximum
Permissible voltage range	20.4 28.8 VDC RMS value	20.4 28.8 VDC RMS value
General data		
Ambient conditions, operation	050°C,1095% rel. air humidity, non-condensing	050°C,1095% rel. air humidity, non-condensing
Ambient conditions, storage/transport		-2060°C,1095% rel. air humidity, non-condensing
Standard	CE, UL/CSA, CCC, EX22	CE, UL/CSA, CCC, EX22
Protection type	IP 65 front, IP 20 rear	IP 65 front, IP 20 rear
Dimensions		
Device (WxHxD)	212 x 156 x 55 mm	212 x 156 x 55 mm
Mounting cutout (WxH)	198 x 142 mm	198 x 142 mm
Weight	approx. 0.7 kg	approx. 0.7 kg
weight	approx. 0.7 kg	approz. 0.7 kg

5.7"	5.7"	5.7"
XV400	XVS400	XVH300
modular	compact	compact







Resistive	Infra-red	Resistive	Infra-red	Resistive	Infra-red	
HMI with o	optional PLC	HMI with op	otional PLC		НМІ	
	(color display)	CSTN-LCD (cc			(color display)	
	. 115 x 86 mm) (240 x 320 portrait)	5.7" (approx. 115 x 86 mm) QVGA 320 x 240 (240 x 320 portrait)		5.7" (approx. 115 x 86 mm) QVGA 320 x 240 (240 x 320 portrait)		
	colors	256 cc		256 colors		
1 CCFL, dimma	able via software	1 CCFL, dimmab	le via software	1 CCFL, dimmable via software		
50 (000 h	50 00)0 h	50) 000 h	
resistive	l infra-red	resistive	infra-red	resistive	l infra-red	
_	•	-	•	_	•	
fully laminated	-	fully laminated	_	fully laminated	-	
RISC, 32-b	oit, 400 MHz	RISC, 32-bit, 400 MHz		RISC, 32-bit, 200 MHz		
64	1 MB	64 MB		64 MB		
32KB / 1.	.5MB linear	32KB / 1.5MB linear		– / 1.5MB linear		
1		1			1	
	Yes	Yes			Yes	
WinCE		Wind	CE	V	VinCE	
Ethernet, RS232, USB	Host, USB Device, CAN	Ethernet, RS232, USB Ho	ost, USB Device, Profibus		et, USB Device	
	-	-		CAN, RS232, Suconet K		
1 x slot		_			_	
21 VDC protocted a	gainst reverse polarity,	21 VDC protected aga	inst reverse polarity	24.VDC protected	against reverse polarity	
		24 VDC protected against reverse polarity, 0.8 A maximum		24 VDC protected against reverse polarity, 0.8 A maximum		
1.0 A maximum		20.4 28.8 VDC RMS value		20.4 28.8 VDC RMS value		
20.4 28.8 VDC RMS value						
050°C,1095% rel. air	humidity, non-condensing	050°C,1095% rel. air hi	umidity, non-condensing	050°C,1095% rel. a	ir humidity, non-condensing	
				-2060°C,1095% rel. air humidity, non-condensing		
CE, UL/CSA, CCC, EX22		CE, UL/CSA, CCC, EX22		CE, UL/CSA, CCC, EX22		
IP 65 front, IP 20 rear		IP 65 front, IP 20 rear		IP 65 front, IP 20 rear		
212 x 15	6 x 76 mm	212 x 156 x 55 mm		212 x 156 x 55 (76) mm		
	142 mm	198 x 142 mm		198 x 142 mm		
approx. 1.9 kg		approx.	1.8 kg	approx. 1.8 kg		


XV400, XVS400 10.4" and 12.1" Technical Data



10.4"

XV400

modular



Resistive

Infra-red

1		
Function	HMI with optional PLC	
Display / touch		
Display	TFT-LCD (color display)	
Active display area	10.4" (approx. 211 x 158 mm)	
Resolution (pixels)	VGA 640 x 480 (480 x 640 portrait)	
Number of useable colors	65536 colors	
Backlight	2 CCFL, dimmable via software	
Half-life of backlight (normal)	50 000 h	
Touch	resistive I infra-red	
Protective panel: Safety glass, non-reflective	- •	
Protective panel: Glass, non-reflective	fully laminated I –	
Controller		
Processor	RISC, 32-bit, 400 MHz	
Memory	64 MB	
Retain memory/internal Flash memory	32 KB / 1.5MB linear	
CompactFlash slot (number)	2	
Real-time clock	Yes	
Operating system	WinCE	
Interfaces		
Onboard	Ethernet, RS232, 2xUSB Host, USB Device, CAN	
Onboard for selection	_	
Slot for communication modules	2 x slots	
Power supply		
Rated value	24 VDC protected against reverse polarity,	
	1.3 A maximum	
Permissible voltage range	20.4 28.8 VDC RMS value	
General data		
Ambient conditions, operation	050°C,1095% rel. air humidity, non-condensing	
Ambient conditions storage/transport -2060°C,1095% rel. air humidity,		
Standard	CE, UL/CSA, CCC, EX22	
Protection type	IP 65 front, IP 20 rear	
Dimensions		
Device (WxHxD)	345 x 260 x 93 mm	
Mounting cutout (WxH)	329 x 238 mm	
Weight	approx. 4.1 kg	

10.4"		12	2.1"	12.1"		
XVS400		XV	400	XVS	400	
compact		mo	dular	com	pact	
Resistive Infra		Resistive	Infra-red	Resistive	Infra-red	
HMI with optional PLC		HMI with optional PLC		HMI with optional PLC		
TFT-LCD (color display) 10.4" (approx. 211 x 158 mm) VGA 640 x 480 (480 x 640 portrait) 65536 colors 2 CCFL, dimmable via software 50 000 h resistive infra-red - • fully laminated -		TFT-LCD (color display) 12.1" (approx. 246 x 185 mm) SVGA 800 x 600 (600 x 800 portrait) 65536 colors 2 CCFL, dimmable via software 50 000 h resistive infra-red - \bullet fully laminated -		TFT-LCD (color display) 12.1" (approx. 246 x 185 mm) SVGA 800 x 600 (600 x 800 portrait) 65536 colors 2 CCFL, dimmable via software 50 000 h resistive 1 - 1 fully laminated 1		
RISC, 32-bit, 400 MHz 64 MB 32 KB / 1.5MB linear 2 Yes WinCE		RISC, 32-bit, 400 MHz 64 MB 32 KB / 1.5MB linear 2 Yes WinCE		RISC, 32-bit, 400 MHz 64 MB 32 KB / 1.5MB linear 2 Yes WinCE		
Ethernet, RS232, 2xUSB Host, USB Device, Profibus – –		Ethernet, RS232, 2xUSB Host, USB Device, CAN – 2 x slots		Ethernet, RS232, 2xUSB Host, USB Device, Profibus – –		
24 VDC protected against reverse polarity, 1.0 A maximum 20.4 28.8 VDC RMS value		24 VDC protected against reverse polarity, 1.3 A maximum 20.4 28.8 VDC RMS value		24 VDC protected against reverse polarity, 1.0 A maximum 20.4 28.8 VDC RMS value		
050°C,1095% rel. air humidity, non-condensing -2060°C,1095% rel. air humidity, non-condensing CE, UL/CSA, CCC, EX22 IP 65 front, IP 20 rear		050°C,1095% rel. air humidity, non-condensing -2060°C,1095% rel. air humidity, non-condensing CE, UL/CSA, CCC, EX22 IP 65 front, IP 20 rear		 050°C,1095% rel. air humidity, non-condensing -2060°C,1095% rel. air humidity, non-condensing CE, UL/CSA, CCC, EX22 IP 65 front, IP 20 rear 		
345 x 260 x 67 mm 329 x 238 mm approx. 3.7 kg		361 x 279 x 93 mm 344 x 262 mm approx. 4.5 kg		361 x 279 x 67 mm 344 x 262 mm approx. 4.1 kg		

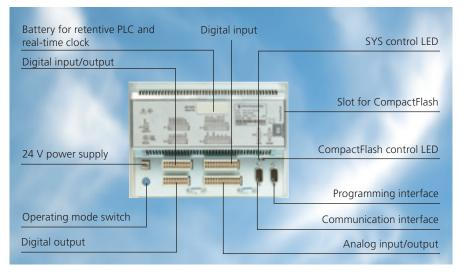
XVC100 Text Display HMI-PLC




<u>xSystemy</u>

•	8 x 20 characters
•	incl. PLC
•	Inputs and outputs
•	CANopen
•	RS232
•	CompactFlash

The XVC100 compact display PLC integrates an operator panel with text display and a powerful compact PLC in one device. This future-oriented device concept offers a wide range of automation and networking options. A fully-fledged compact PLC with digital and analog inputs and outputs is integrated behind the membrane keyboard with an 8 x 20 character display. The integrated CAN bus allows the connection of remote peripheral devices. All connectors can be accessed from the rear. The PLC is programmed in compliance with the IEC 61131-3 industrial standard, thus turning the XVC100 display PLC into a universal device for automation applications. A user-friendly PLC function library is available for the simple and efficient programming of visualization functions.





Processor c166

C100

Retain memory 8 KByte

Data/programm memory 56 KB/384 kB

Compact FlashTM slot 1

Display 8 x 20 characters

Display type LCD, mono

Number of usable colors 2

Backlight LED backlight

Active display area 65 x 33 mm

Keyboard type Membrane keyboard

Number of keys 28 keys

Comminication onboard CAN, RS232

Onboard I/O

Inputs: digital / analog 10* / 2 *of which counter / interrupt / encoder 2 / 2 / 1 Outputs: digital / analog 8 / 2 Selectable digital inputs/outputs 8

Project design

PLC: MX*pro* Visualization: Function blocks

Power supply

Rated value 24 VDC, 0.2 A maximum Permissible range 18.5...30.2 VDC

Ambient conditions, operation (°C)

0...60, 10...90% rel. air humidity, non-condensing **Ambient conditions, storage (°C)** -20...60, 10...90% rel. air humidity, non-condensing

Standards CE, CCC, EX22

Protection type IP65 front, IP20 rear

Dimensions 212 x 156 x 50 mm Cutout (WxH) 198 x 142 mm Weight approx. 0.9 kg

The XVC100 provides the machine and system builder with a low-cost device for a wide range of tasks whilst still offering the tried and tested features of the xSystem and the userfriendly project design features. The rugged and compact design enables applications that were previously impossible due to space or price restrictions.

HMI-PLC XVC600 The Open Platform for Your Automation



xSystemy

10.4", 15" Infra-red Open platform Ethernet, USB CANopen, RS232 Communication cards

incl. PLC + EPAM

Machines and systems in particular are increasingly being implemented with modular designs. Every unit must be integrated into the product range which is suited to the product. Micro Innovation's XVC600 automation system allows the system supplier to optimally adapt the automation technology to the process conditions at hand, an invaluable benefit in terms of seamless system design and flexibility for visualization, operation and control systems. The XVC600 series brings premium power to the compact class of automation. Micro Innovation has added essential features such as scalability and flexibility to the well-established features of a combination device consisting of a graphical operator panel with a touch screen and a powerful fan-free PLC without any moving parts.



Type: Color TFT Number of colors: 256 K Backlight: dimmable via software

Resolution: 640x480, 1024x768

Touch: Type: Infra-red touch (resistive touch in preparation)

Processor: Pentium 200MHz to 650 MHz

Memory: 32 - 512MB DRAM Retain memory: 32KB Data/Programm memory: Removable CompactFlash 32 to 512MB

Interfaces: CAN, Ethernet seriell, mouse/keyboard, USB optional Profibus DP-Master

Programming: PLC: MX*pro* IEC61131-3 Visualization: EPAM

Power supply: Nominal value 24 V DC, from 15 W Permissible range 18.5...30.2 V DC **General Data:** 0..50°C 10...90% rel. air humidity

Protection type: IP65 front, EMC class: EN61000-6-2, EN50081-2

Dimensions (WxHxD): 10.4": 345 x 260 x 100 mm 15": 427 x 332 x 100 mm The tried and tested touch display HMI-PLCs of the XVC600 series offer with their integrated fieldbus and Ethernet interfaces a wide range of communication and networking options for industrial applications. The devices can be run completely fan-free and without any moving parts.


A removable CompactFlash is used as a mass storage memory. This memory makes the device at home even in harsh environments! The CPU performance is scalable thanks to the ETX standard used. New technologies and powerful processors compliant with the ETX standard can be used directly. In this way, the devices are able to meet future requirements and ensure long-term availability. An infra-red touch system can be used as an input unit. The infra-red touch technology enables absolute soft touch operation. The scratchproof safety glass for the front protects the TFT display and ensures a clear picture.

For further information on additional products such as:

Infra-red touch DVI panel

 Display-free compact devices please contact your Micro Innovation agent.

One Step Ahead with Modular I/O Systems



<u>xSystem</u>N

XI/ON WINbloc - compact The application ranges of remote I/Os are as varied as the different applications themselves – whether in motion control, temperature or speed measurement, current and voltage data acquisition. They are used wherever remote signal processing is an essential element of the automation concept.

Micro Innovation offers the right I/O system for every application, from the highly granular XI/ON system to the compact WINbloc system, and of course, combined operation on the same bus line. The result: an easy-to-handle modular concept – adaptable to any application, intelligent and ready for future developments.



Conventional automation solutions often cannot provide highly responsive and flexible intelligence directly in the field. In machine building, for example, where signals have to be processed directly at the machine or when system sections have to continue to be accessible even when the bus has failed. In cases like these, small autonomous units are used that are integrated via the network with maximum transparency.

Remote I/O systems from Micro Innovation allow you to keep one step ahead, since decentralized structures increase the manageability of the system and reduce wiring costs.



The benefits of decentralized intelligence are obvious: Wherever extensive processes or systems can be divided into independent subprocesses, decentralized automation offers a flexible solution.

Programming, commissioning and service become more manageable and are therefore subject to fewer errors and are less costly. Last but not least, the availability of the system is also increased since the subsystems function autonomously.



XI/ON

As much as necessary, as little as possible. This is the principle on which the XI/ON modular I/O system is based. The highly granular modularity of the system allows you to buy only the I/Os you actually need. A comprehensive range of digital and analog I/Os and technology modules are available for this purpose. On the field level, the wiring is implemented using base modules that are also available in different versions to match the requirements at hand: 2, 3 or 4-wire terminal designs are available, with screw or spring-loaded terminals to meet the needs of the application exactly.



WINbloc

WINbloc and WINbloc Eco offer the compact and cost-efficient solutions in block designs for Profibus-DP and CANopen. The plug-in electronics module allows implementation of flexible solutions with a high level of availability. A wide range of electronics and base modules are available. I/O combination modules are offered for the most commonly used combinations. For fast and simple installation base modules come with spring-loaded terminals for 2, 3, and 4-wire connections. In this way any application required can be easily implemented.

XI/ON Modular I/O System Intelligent, Flexible, Economical



<u>xSystem</u>N

-	High modularity
-	Standard and ECO modules
_	CANopen
-	Profibus
_	DeviceNet
_	Ethernet
_	SmartWire


The right solution for every requirement

In an automation world in which technologies are growing even closer together, solutions are required that can sustainably improve productivity and thus economy.

The XI/ON remote I/O system – our open and flexible communication platform – allows you to implement economical automation solutions quickly and simply. All components offer outstandingly user-friendly handling as well as standard interfaces for Profibus DP, CANopen, DeviceNet and Ethernet and comply with all international standards. A high level of modularity, low wiring requirements, a wide range of functions and accurate diagnostics routines are the benefits of this system.

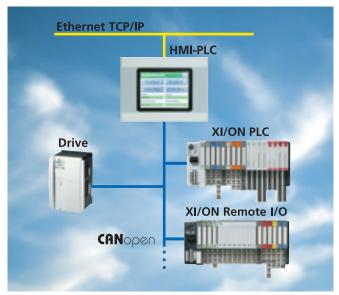
Decentralized peripheral devices

The decentralized structure of automation systems is an essential element of state-of-the-art automation concepts. The modular design of the application is also becoming increasingly important in addition to the distribution of digital and analog I/O points. Decentralized preprocessing via intelligent gateways relieves the processing requirements of the central controller. Distributed intelligence makes automation systems faster, more reliable and more affordable.



Conventional solution with remote I/O

XI/ON can be connected to a wide range of controllers as a highly granular decentralized I/O system.



Distributed intelligence with XI/ON PLC

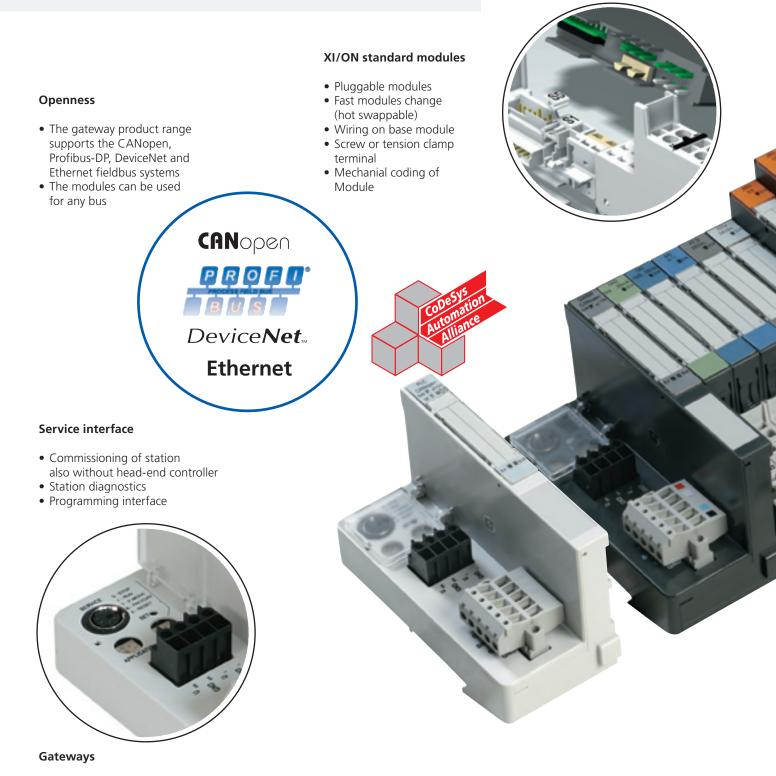
The programmable CANopen gateway now brings PLC performance directly to the fieldbus terminal. The device is ideal for decentralized automation concepts and for relieving the processing load on the higher-level PLC.



XI/ON PLC as a flexible compact controller

The intelligent gateway can also be used as a stand-alone space-optimized PLC and connected to remote stations.

XI/ON Remote I/O – More Flexibility in the Application



- Fieldbus gateway
- Programmable gateway

XI/ON ECO modules

- High channel density (up to 16 DI/DO on 12.5 mm) • "Push-in" tension clamp
- terminals
- 8 or 16 channels per module



Smart Wire

Direct networking of Moeller motor starters in XI/ON

Power feeding modules

- Field supply of XI/ON modules with 24 V DC and 120/230 V AC
- Forming of potential groups
- Diagnostics functions: Monitoring of the field voltage

I/Oassistant

- Project design/configuration
- Parameterization/monitoring
- Commissioning

MXpro – IEC 61131-3

• Programming of the XN-PLC-CANopen

The Right Gateway for Every Application



The XI/ON system can be used on all standard bus systems. You can choose between Profibus DP, CANopen, DeviceNet or Ethernet for the required gateway. Many gateways have the advantage of a feeder module already integrated, which saves costs and space. The integrated service interface is an outstanding feature. This enables the function of the station to be tested completely via the I/Oassistant diagnostics and commissioning software without the need for the high-level fieldbus master. In this way faults can be detected and rectified simply before the system is commissioned.




Programmable CANopen gateway

The programmable CANopen gateway brings PLC performance directly to the fieldbus terminal.


The device is ideal for decentralized automation concepts and for relieving the processing load on the higher-level PLC.

Programming or online commissioning can be carried out via the integrated service interface or with networked systems via the CANopen fieldbus. The device can also be used as a stand-alone space-optimized PLC and connected to remote XI/ON stations.

XI/ON Interface for easyConnect SmartWire from Moeller



The tried and tested XI/ON system has now been expanded with the SmartWire interface slice module. In addition to a number of different inputs and outputs, this also allows standard Moeller motor starters and contactors to be connected directly to XI/ON.



- 3 SmartWire lines pro XI/ON station
- 16 nodes per line
- Simple configuration by means of pushbutton
- Autodetect function

MOELLER



SmartWire allows connection of switching devices to the PLC without any complex control wiring required. The control wiring between the PLC and the switching devices is replaced by pluggable pre-assembled connection cables.

The wiring requirement is drastically reduced and wiring faults become a thing of the past.

This achieves savings in mounting, commissioning and troubleshooting during operation.

The inputs/outputs of the PLC are replaced by the SmartWire modules. This considerably simplifies engineering and documentation since the terminal points of the control circuit are unnecessary.


SmartWire is an addition to the tried and tested Moeller switching devices and is designed as an accessory for the standard devices.

The flexibility of the switching devices is fully retained since the well-established system accessories can still be used. The use of standard devices reduces inventory costs and ensures the worldwide availability of the space parts. Gateways or interface modules are used to connect a wide range of fieldbus systems.



www.moeller.net

XI/ON Tailor-Made for Your Application – Pluggable, Coded, Variable



The XI/ON standard modules are pluggable and consist of an electronic module and a base module implemented as a strip terminal. The different modules allow you to build up your station to your exact requirements.

Slice and block modules with 1, 2, 4, 16 or 32 channels per module are available. These consist of a wide range of analog and digital I/O modules to meet your requirements exactly.

Digital inputs: Digital outputs: Analog inputs:

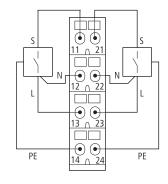
Analog outputs:

24 V DC, 120/230 V AC 24 V DC, 120/230 V AC, relay 0/4..20 mA, +/- 10 V, U/I configurable, PT/NI, Thermo 0/4..20 mA; +/- 10 V




Safety through coding

The pluggable design of the modules enable them to be exchanged quickly and without tools, even under live conditions (hot swappable). The mechanical coding prevents modules from being plugged incorrectly.





The base modules of the XI/ON standard systems are available with 2, 3 or 4-wire circuits and tension clamp or screw terminals. An additional terminal strip is unnecessary.

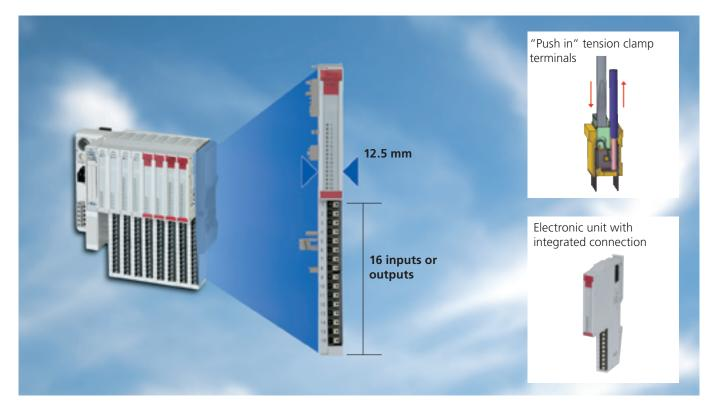


XI/ON technology modules: Interfaces and counters

The serial interface modules of the XI/ON range enable them to transfer serial data streams via the XI/ON system. This enables the connection of different devices such as printers, scanners or barcode readers with a serial RS232, RS485 or RS422 interface.

The XN-1SSI module allows the connection of encoders with an SSI interface, a supply voltage of 24 V DC (500 mA), a word length of up to 32 bits and a transmission rate of max. 1 MHz.

The XN-1CNT counter module detects normalized signals up to 200 kHz.



XI/ON ECO modules: More information where space is at a premium

Save space and costs with XI/ON ECO I/O modules. The Moeller XI/ON remote I/O system has been expanded with the new price and space optimized XI/ON ECO I/O modules. Depending on type, 8 or 16 inputs and outputs can be connected over a width of only 12.5 mm.

The high connection density reduces the mounting width for typical applications. All modules are implemented with an integrated connection level.


Key benefits of the XI/ON ECO modules at a glance:

- Space saving with 16 channels on 12.5 mm width
- Cost saving with electronic unit with integrated connention level
- Connention via "Push in" tension clamp terminal saves time required for mounting
- Can be combined with existing XI/ON modules

XI/ON Modular I/O System **Everything at a Glance**

As much as necessary, as few as possible. This is the principle on which the XI/ON modular I/O system is based. The highly granular design of the system allows you to buy only the I/Os you actually need.

A comprehensive range of digital and analog I/Os and technology modules are provided for this purpose.





A Harris Charles and the second

#300100 A

•

•

•

•

Hand Contraction of the second second

• •

A Level of the second s HI REAL

in the second second

• •

• • • •

And Contraction of the second second

A COLORIAN COLORIAN

				/	2		NI C	ET N		.5	x X		d'und	× F
		د	to the	T. Chor	W. GUD. BDD	T. CURCH	W.P. C. C. WEL	O. MOR	W. M. W.	00142 VV	-W. 20, 200 ~	01, 01, 1, 1, 1, 1, 1, 1, 1, 1, 1, 1, 1, 1, 1	Che	41, 160, 2 40 m
Base modules			/									/	/	
4	XN-S3x-SBB							•	•	•				
	XN-S3x-SBC													
	XN-S4x-SBBC							•	•	•				
A Col	XN-S4x-SBBS										•	•		
Sen	XN-S4x-SBCS													
C. Car	XN-S6x-SBBSBB			ed							•	٠		
De "	XN-S4x-SBBS-CJ			base modules required										
	XN-S6x-SBCSBC			ules n										
				nodu										
	XN-B3x-SBB			ase r									•	
THE STORE	XN-B3x-SBC			No b										
Show and	XN-B4x-SBBC			-									•	
A MARK	XN-B6x-SBBSBB													•
BU	XN-B6x-SBCSBC													•
- A	XN-P3x-SBB													
and a	XN-P3x-SBB-B													
100	XN-P4x-SBBC													
	XN-P4x-SBBC-B													

0,1,1,2,1,2,1,2,1,2,1,2,1,2,1,2,1,2,1,2,	• • • • • • • • • • • • • • • • • • •		Contraction of the second seco	500 40 100 00 00 00 00 00 00 00 00 00 00 00 0	2 100 ¹⁰ iro ¹⁰ 2 0 iro ¹⁰ 10	2 10 10 10 10 10 10 10 10
	Image: selection of the	I I I I I I I I I I I I I I I I I I I I I I I I I I I I I I I I I I I I I I I I I I I I I I I I I I I I I I I I I	Image: select	No base Modules No No No No <t< td=""><td>No base modules required</td><td></td></t<>	No base modules required	
	Image: state	Image: state	Image: Constraint of the sector of	• • • • • • • • • • • • • • • • • • • • • • • • • • • • • • • • • • • •		

Base modules for gateway supply
 Base modules for bus refreshing within the station

WINbloc

Bridges



The bridge connects the expandable I/O modules with Profibus-DP or CANopen, in which each I/O module represents a passive network station on the fieldbus. The bus address setting is carried out with rotary coding switches on the I/O modules.

A maximum of 10 I/O modules can be

- connected per bridge
 Bus connection either via SUB-D or tension clamp terminals
- Fieldbus electrically isolated
- Operating voltage: 24 V DC

DP Bridge

Transmission speed: up to 1.5 Mbit/s


DP Bridge/12 MBaud

Transmission speed: up to 12 Mbit/s

CAN Bridge

Transmission speed: up to 1 Mbit/s

Digital I/O modules for CANopen



Input modules 8/16/32-channel CAN-8-(16)DI/P CAN-16-(32)DI/P-2x8 (2x16)

Output modules 4/8/16/32-channel Either 0.5 A or 2 A Short-circuit proof design -PK With short-circuit monitoring LED CAN-4DO/2.0A-PK

CAN-8-(16)DO/0.5A-PK CAN-16-(32)DO/0.5A-P-2x8 (2x16)

Combi modules 8/32-channel

Optimum combination of input/ output modules Either 0.5 A or 2 A outputs Short-circuit proof design -PK With short-circuit monitoring LED CAN-4DI/4DO/0.5A-PK CAN-24DI/8DO/0.5A-PK

Relay modules 8/16-channel Make contact CAN-8(16)DO-R-NO

Analog I/O modules for CANopen



Input modules 4-channel Input ranges: 10/0..+10 V, 0/4..20 mA Resolution 16-bit

Reverse polarity protection CAN-4AI/UI

Analog input PT100 Resolution 0.1 K, 0.1 W CAN-4AI/PT100

Analog input Thermo K, J, R, S, T, N, E, B Resolution 1K **CAN-4AI/Thermo**

Output modules 4-channel output range: 10/0..+10 V, 0/4..20 mA Reverse polarity protection Resolution 16-bit CAN-4AO/UI

Combi modules 4-channel

Input/output ranges: 10/0..+10 V, 0/4..20 mA Reverse polarity protection **CAN-3AI/1AO/UI**



Wide selection of I/O functions

The basic structure of the WINbloc system consists of a bridge, an electronic and a base module. The wide selection of I/O modules means that any possible combination can be implemented. Simply fit up to 10 I/O modules in a row and create the station exactly to the requirements of the application. It couldn't be simpler.

Fast and economical wiring

Different base modules with either 2, 3 or 4-wire connection are available for the connection. Modularity on the entire line!

The I/O points can be connected with tension clamp terminals allowing easier access.

Digital I/O modules for Profibus-DP



Input modules 8/16/32-channel Either 24 V DC, 120 V AC or 230 V AC either positive/negative switching DP-8-(16)DI/P, DP-16-(32)DI/P-2x8 (2x16) DP-8-DI/N, DP-8-DI/115VAC (230VAC)

Output modules 4/8/16/32-channel Either 0.5 A or 2 A Short-circuit proof design -PK With short-circuit monitoring LED DP-4DO/2.0A-PK DP-8-(16)DO/0.5A-PK DP-16-(32)DO/0.5A-P2x8 (2x16)

Combi modules 8/12/16/32-channel

Optimum combination of input/output modules Either 0.5 A or 2 A outputs Short-circuit proof design -PK With short-circuit monitoring LED DP-4DI/4DO/0.5A-PK DP-8DI/4DO/0.5A-PK DP-8DI/8DO/0.5A-PK DP-24DI/8DO/0.5A-PK

Relay modules 8/16-channel

Either make contact or potential-free changeover contact **DP-8(16)DO-R-NO, DP-8DO-R-CO**

Analog I/O modules and counter for Profibus-DP



Input modules 4-channel Input ranges: 10/0..+10 V, 0/4..20 mA Resolution 16-bit, reverse polarity protection **DP-4AI/UI** Analog input PT100 Resolution 0.5 K, 0.1 W/0.25 K, 0.025 W **DP-4AI/PT100** Analog input Thermo K, J, R, S, T, N, E, B Resolution 1 K, 0.25 K **DP-4AI/Thermo**

Output modules 4-channel

Output ranges: 10/0..+10 V, 0/4..20 mA Reverse polarity protection, resolution 12-bit **DP-4AO/UI**

Combi modules 4-channel

Input/output ranges: 10/0..+10 V, 0/4..20 mA Reverse polarity protection **DP-3AI/1AO/UI**

Counter module 1-channel, 25kHz

Forwards/backward positioning Counter range 0..65535 Limit preset via Profibus-DP **DP-1CNT/24VDC**


WINbloc Eco

The economical and compact alternative for connecting to Profibus-DP. The system consists only of a base and electronic module. A bridge is not required. The fieldbus connection is implemented

by direct wiring on the base module. Each WINbloc Eco module is a passive station on the Profibus-DP network.

In addition to the extensive diagnostics LEDs, the signals are also indicated directly and clearly at the terminals.

WINbloc Eco for Profibus-DP



Digital input modules Positive switching DP-16DI/P-ECO DP-32DI/P-ECO

Digital output modules Positive switching Short-circuit proof DP-16DO/0.5A-PK-ECO DP-32DO/0.5A-PK-ECO

Combi modules

Positive switching Short-circuit proof **DP-16DI-P/16DO/0,5A-PK-ECO**

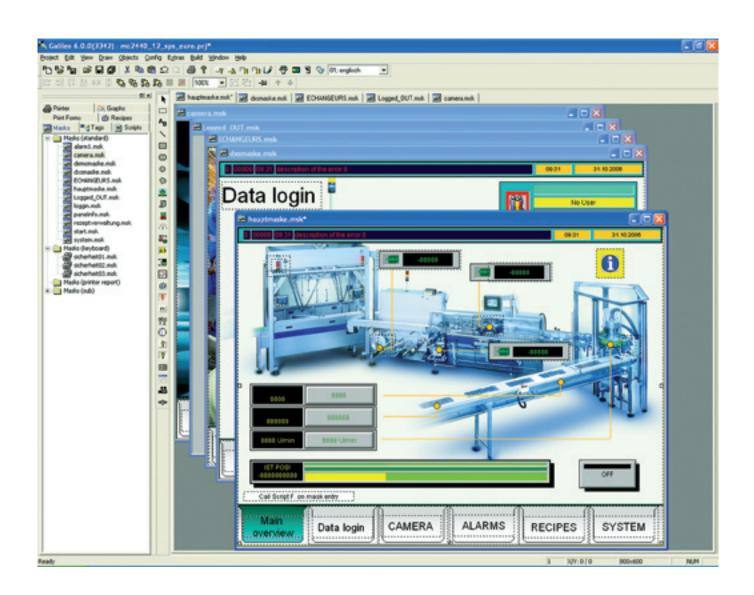


Modular plug adapter – Reliable connection

The electronics of the base elements are contacted reliably by using the sliding module bus link. A clip is used to ensure reliable mechanical connection. The electronic unit is then simply plugged onto the base modules and locked – that's it!


For Immediate Delivery call KMParts.com at (866) 595-9616

Galileo – Interactive Visualization Tool



Galileo is an easy to learn and yet powerful and extensive project design environment that can be used ideally in all system and machine building applications close to the machine and process.

Galileo is designed for use in all sectors and offers comprehensive project design for all graphical operating devices from the Micro Innovation HMI product range as well as for stand-alone PC solutions. Galileo provides the project designer with a full range of functions without any graduated restrictions on tags or screens, and takes into account the performance level of the panel used.



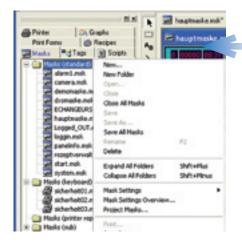
Some of over 100 protocols to all standard PLCs

A. BRADLEY BECKHOFF	DF1 / EtherNet/IP TwinCAT ADS
EIB	EIB-ETS2
MITSUBISHI	A Series
MOELLER	easy / SucomA / Suconet K / CANopen / CoDeSys
OMRON	C H K Series
SAIA	S-Bus / MPI
SIEMENS	PPI / MPI / DP Slave / Industrial Ethernet
TELEMECH.	Unitelway new
Various	OPC / Modbus RTU / Modbus TCP/IP /
	CoDeSys (SymArti) / CANopen (SDO/PDO) /
	3964R

GALILEO Highlights

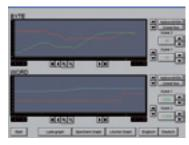
- Fast project design with project simulation on the design PC
- Easy to learn and intuitive graphical user interface with project overview window
- Drag & drop positioning of objects WYSIWYG (what you see is what you get)
- Simple parameter definition of objects
- Enhanced password handling with complex passwort and aging
- Extensiv recipe handling
- Alarm handling with time stamp, history and diagnostics support with picture display
- User-friendly multiple definitions of texts and pictures to variables
- Many graphical objects such as bargraph, slide adjuster, graph plot, camera
- Object parameter list, any number of data objects on one screen
- Dynamic measuring unit change (e .g. °C ↔ °F, inch ↔ mm)
- Many specific objects and functions
- Direct printing on the panel (reports, forms)
- Brilliant picture display with up to 65536 colors
- Import of 15 different picture formats
- Simple import of PLC variables
- Online language change
- Unicode support (also Asian character sets)
- Text import/export in XML format, e. g. Excel
- Always full functionality available, no graduated performance

Galileo – Fast, Simple Project Design



Fast project design

The required project data and information is shown in clearly visible groups in the project overview for simple selection. Other useful functions are available in every individual group via the context menu.



Simple configuration of objects

Double-clicking the object concerned will activate the object configuration: Tag selection, object style, BMP/Text/ colors, object-related settings, view and operability.

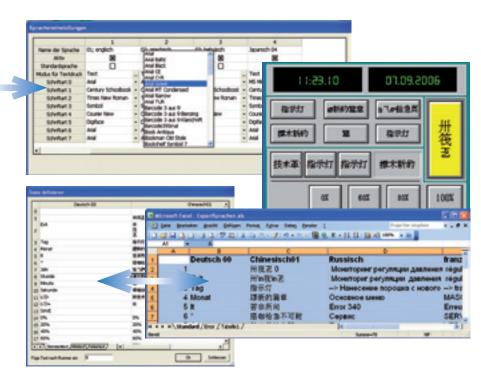
1204	A number of ready-to- use objects for fast project design
1	
0	
0	
000	
*	Picture import
即	Screen change
単構体	Buttons
285	Selector switch
80 4.5	Status display
4.9	Value entry display
38	Bargraph
	Graph
۲	Recipe
∇	Alarm window
-	Special functions
野	Text entry
۲	Time/date
2	Help buttons
1	Help window
EB	Parameter list
-	Sub screen
-10	Camera
-0-	Slide adjuster



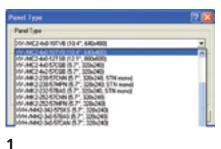
Online language change, Text export/import with Unicode support.

An export and import interface allows you to extract texts in XML format from the project and translate them with external tools (e.g. Excel). Unicode support means that Asian picture characters can also be implemented.

Different languages can also be selected on the panel.



Project ready in a few steps



Open the project and select the panel type.

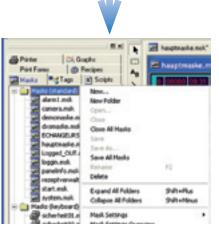
The project will automatically allow all the features of the selected panel.

1 PLC		_		
/Midd Manu	op Higreset Into	PLEDW	•	
munication				
No. Port	Board Type	Conn	Mudel	
b Ethernet Gard			Cabelys (scal)	
5840	9445.00	80.24	Senera HPI	
Select Core	munication			12 🔯
	-			
Madel	Senera - HPI			
Part	Besthal - Toric			
Put Deceptor	C4N Open - polin			
Decophors	CAN Open (Della			
	CAN Open (Dello			
	CAN Open Drifts	ad only		
SA (5. 18, 62.)	Callelys			
eserve an est	Collective Broad			
Indianal State	CuDeliys Renate			
	D/S Rende (Bel			

2

Select communication.

Up to 8 communication protocols can be operated simultaneously from a selection of over 100. Data can thus be transferred via the panel from PLC to PLC.



3

Create screens.

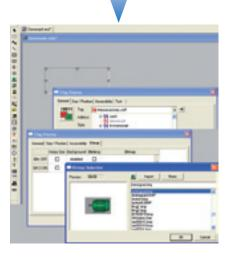
Full screens, sub screens, dialog screens and user-defined entry screens can be designed. Several ready-to-use standard screens for efficient project design are also available.

	<u></u>	h I
@Printer 3	Graphs	100
	B Recipes	
Maska Maga	in the second se	~ 8
∞ 01 bt	and and a	1
		-
B byte		the second se
W word word		•
D dword		
-F float		
E error		100
B ab String		122
B St stud New		
grass Spann gines	Contractory of	10.00
11.	A contract of	
Tana Tananatan	tran deserved	
+ Real Planter	Contract of the	
States 1 Page 1	Struitture ref	
· · · · · · · · · · · · · · · · · · ·	-	
		1.00
- Count		
a 12 chillengd	DESCRIPTION OF	
· Contro	Advertision	
100000 C		
1		Marris Ma
	respect rear sites	
P-4	and a state of the second	

4

Create variables or import from MXpro (CoDeSys).

A specific entry dialog is provided for tag definition according to the communication protocol selected. Data from MXpro or other CoDeSysbased PLCs can be imported easily and synchronized when the PLC project is changed.



5

Position the object on screen. Drag & drop functionality allows all visualization objects to be positioned on the screens and their wide range of properties to then be adapted to the application at hand.



Simulation of the project on the design PC.

Your project can be compiled and simulated directly on the design PC at any time. Detailed error messages and warnings notify you of any inconsistencies in the project. The simulation tool enables your project to be tested easily and developed efficiently.

Inspect on a Constant of Landon Transmission of Constant on a Constant of Constant of Constant on Cons	Parallel Congression Parallel Congression		
The Constitution of the Co	The control of the co	report on a long.	191
P Desistential FRA P Desi	And Charles Sound Table Charles Sound Table Charles Sound	Aucha Printenting, Bhitedonoripathaten 17	Deen
9 Parin Des 9 Parin Des 10 Parin Des	P Repairs P Remains P Remains an P Remains an P Remains an P Remains an P Remains and	Institute Pressonation of these	Loute
Presentation man	ner Presentives inter- inge Faster print in its Presenting forms well-requests		1914
	9 fanates bries and Company's		Manage
P Street Contraction Contraction			Dented
and the second se		dan and the second second second	fine

Download to the panel.

7

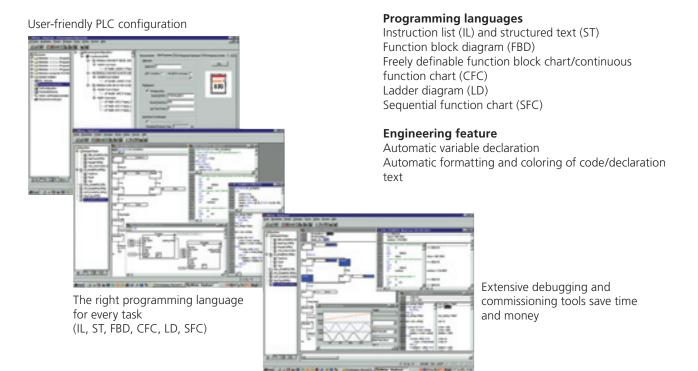
Once the compilation has been successfully completed, the project can be transferred during operation by clicking "Online" on the panel.



MXpro: Programming Compliant with International Standards



All xSystem controllers of Micro Innovation are programmed with MX*pro*. MX*pro* is based on standard CoDeSys software from 3S. Fully developed technical features, simple handling and a widespread use of this software in automation components for different manufacturers guarantee successful programming with this software.



Debugging and commissioning

MX*pro* offers you a number of important functions for debugging, testing and commissioning your PLC applications quickly and efficiently. All these features are available as soon as you log onto the PLC (online mode)

A number of features simplify application creation and support one aim: cost savings by reducing engineering times.

Here is a selection of other features: Global search and replace, generation and use of libraries, context-sensitive help, output of a cross-reference list, checking of unused tags, etc.

Simulation

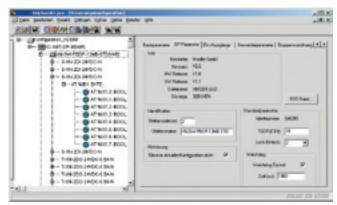
You can also test your application program when the PLC is not connected.

This is possible thanks to the integrated online simulation. You don't need to forgo the regular operator interface either, and handling is not any different to online mode with the PLC connected.

Division/Colorida Sec. Division/puncts Introperature Division/puncts Introperature	10 ×

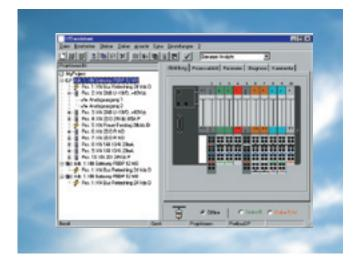
Multitasking

The structuring of the application into several independent runtime programs (multitasking) optimizes the resources of your PLC and simplifies the implementation of time-critical tasks. Give priority to high-speed processes and provide slower processes with only as much processing time as required.



Fieldbus configurator included

The hardware configurator shows all the local I/Os and the remote periphery (Profibus or CANopen) on one user interface. You can configure and parameterize the inputs and outputs directly, and assign them with a symbolic name. This prevents the occurrence of any assignment errors between the peripheral devices and the PLC program. You can also test variables in online mode.



Multitasking

Up to 16 time and/or event driven tasks

Visualization

Integrated tool for diagnostics and commissioning support

Configuration

Configurator for local I/Os as well as CANopen and Profibus-DP stations

Communication

RS232, Ethernet, in distributed networks via CANopen, OPC server, UDP, TCP/IP, FTP client/ server, Modbus Master/Slave, email, SMS

Password protection

8 levels

Languages

D, GB

Libraries

IEC, CompactFlash access, closed-loop control, motion control, etc.

Special features

Network variables for cross traffic via CAN and Ethernet

I/Oassistant

Instantly online, instantly viewed, instantly tested

The I/Oassistant integrated in MX*pro* provides you with a specifically designed tool for configuring XI/ON from MX*pro*. Without leaving MX*pro*, all the functions of the I/Oassistant are available for interactively planning and implementing your remote XI/ON station.

For this you select gateways, electronic and base modules as well as the corresponding accessories.

The tool automatically checks that the structure is correct. The individual stations are then configured offline or online. Once everything is set to your satisfaction, you can put the system into operation.

Application Libraries for Additional PLC Functions



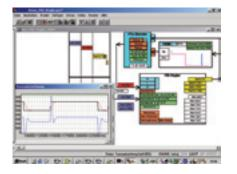
Micro Innovation provides ready-to-use libraries for programming the controllers with MX*pro* for several applications.

The libraries can be incorporated simply via the MX*pro* Library Manager. The additional function blocks of the libraries are then available like all other standard function blocks. The function block interfaces are kept as simple as possible and are normally easy to understand without requiring any extensive study in manuals. The user is therefore provided with ready-to-use solutions for automation tasks in many situations involving closed-loop and motion control.

Closed-loop control toolbox

The closed-loop control toolbox contains around 120 function blocks. This firstly enables the implemented closed-loop control know-how to be utilized with the standard function blocks and secondly allows function blocks to be combined and cascaded in order to create special application solutions.

PID controller: The right controller can be selected for every control problem. The split range PID controller thus provides solutions for typical heating / cooling temperature controllers. The autotuning controller is used for the automatic setting of the parameters at the start of the control phase.



Three step controller:

In addition to standard PID three step controllers, other robust and easy to set variants are available that are suitable for any valve opening time. The scan times of differential and integral components are optimized automatically.

Pulse width modulation (PWM):

If the control system does not have an analog actuator, pulse width modulation outputs are connected behind the PID or fuzzy controllers. Conventional PWM algorithms are avai-

lable and the noise-shape process with a highly dynamic switching frequency.

Fuzzy control: The fuzzy function blocks enable even inexperienced users to integrate fuzzy systems/controllers in a control concept. Even the gain factor or setpoint of a PID controller can be programmed effortlessly with fuzzy logic.

Signal processing and simulations:

Ramp delay function blocks and PT1 filters can be used to improve signal quality. First to tenth order PTn control systems can be simulated with the toolbox function blocks without an additional software package.

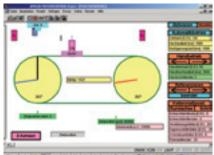
Motion control toolbox

The motion control toolbox contains approximately 40 function blocks that can be individually integrated and adapted to the automation solution in question.

Positioning

The toolbox contains basic positioning function blocks for elementary tasks and also more powerful function blocks with the following features:

- Asynchronous point-to-point positioning
- Master-slave positioning (e.g. interpolation)
- Incremental dimension positioning
- Rotary axis positioning (bending, turning) with optimized paths over the zero point
- Automatic referencing
- Manual mode with step width limitation
- Contouring error, wire break and positioning range monitoring
- Crawl speed zone at the end of positioning
- Compensation of the zero point coverage of hydraulic axes



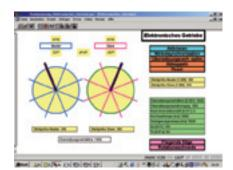
Beel 24 (04/4-1010-1010) (01/4-1-1654-24/(#1400)/A -

Possible applications include handling tasks in the automobile supplier industry (manufacture of cup springs and spiral springs), winding of spiral springs, cable winding machines, pipe bending, positioning and synchronization of stages or curtains in theaters.

Electronic gears

An electronic gear system can be implemented with the synchronization function blocks.

Different speeds can be synchronized with any transmission ratio. Angle synchronization with online configurable offset between master and slave axes is also possible. Three master axis variants are provided. The internal master is controlled in the same program. The external master is used by an external device to control the master. An incremental encoder records the motion of the master axis. With the virtual master, the slave axes follow a simulated axis.



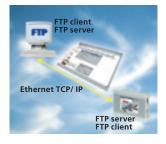
Applications include: Press synchronization control with virtual master; angle and speed synchronization of belts; drawing of weaving materials with 5 slave axes and increasing transmission ratio per axis.

Flying saw

The "flying saw" function is a combination positioning and electronic gears. Positioning operations are carried out relative to the synchronized motion.

Communication Libraries Flexible, Versatile and Efficient

Communication functions are increasingly becoming a central element in automation solutions. In addition to the conventional remote connections for peripheral devices via fieldbus systems such as CANopen or Profibus, data communication between PLCs or higher-level systems are of major importance. OPC, FTP, TCP/IP, email, web are just some of the technologies here that can be used for data communication or for transferring files.



FTP server: Updating recipe data

Micro Innovation controller uses a standard file system for internal program storage. This also applies to the pluggable external memory cards or a memory stick connected via the USB interface. Recipe data can be created really easily as a "normal" file, transferred to the PLC and read from there. Recipe data can now thus be updated easily via any PC.

FTP client: Sending data archives automatically

The FTP client function blocks enable files that were created by the PLC to also be stored on any drives that can be accessed via the network. If, for example, the target drive is not accessible due to problems on the network, an alternative drive can be accessed. Daily or weekly logs can thus be stored locally and archived at any time. With a few function block calls, files can be saved from the PLC onto a network drive.



UDP and TCP/IP UDP and TCP/IP are protocols used on very many operating system platforms, which enable a simple and standard data exchange between the PLC and external systems. This can be other controllers or even PC-based applications.

Modbus / TCP

available

Modbus is a communication protocol that is widely used with different communication media. Modbus can be implemented as a serial connection (RS232/485) or as a Modbus IP Ethernet version. Ready-to-use libraries for the masters and also the slave function are also



OPC server

Virtually all SCADA, visualization and control systems support the OPC client/ server interface. The OPC server is used by the controllers to present the process data to the OPC

clients. The OPC server supports

data access via the serial interface and via the Ethernet, and each OPC server is able to process requests from several clients. If data is to be used several times, for example by a visualization system or a database, different software packages can access the data of the OPC server without the need for any manufacturer specific conventions or additional implementations.



SMS messaging or email System states or alarm messages can be sent simply by SMS or email – whether for logging or for direct communication with the service technician. The ready-made user modules provide you with all the options you need to be always notified in time about the operating state of the machine or plant.

Further information and downloads are can be obtained at: http://www.microinnovation.com

I/Oassistant: Configuration Software for XI/ON and WINbloc I/O System



Instantly online, instantly viewed, instantly tested!

The I/Oassistant provides you with a universal tool that supports you interactively throughout the planning and implementation stage of your XI/ON system. First of all, you need to create and structure a project on screen. To do this, you select gateways, electronics/base modules and the appropriate accessories. Then you configure the individual stations either offline or online. Once everything is set to your satisfaction, you can put the complete system into operation.

Tim I and and a second statements and a second statements	

Design plan and parts list generation

Once the planning has been completed, the software can generate a detailed project documentation that includes overview picture and parts lists.



Stationahöhe : 74,4 mm

Commissioning without a fieldbus master

The I/Oassistant checks the station, reads in process data, outputs values and visualizes the diagnostics data of the channels. In this way you can commission your station without a higher-level controller and ensure that sections of the system are operating correctly.


You set the outputs and modify values directly from the PC. By forcing the values you can instantly view the behavior of your application. You can thus check the field wiring, for example, without having a fully installed control system.

Integration in MXpro

The I/Oassistant integrated MX*pro* is the special configuration tool for XI/ON and can also be accessed from within MX*pro*. You can therefore make full use of all I/Oassistant functions for interactive planning and implementation of your remote XI/ON station without having to exit MX*pro*.

EPLAN support

EPLAN macros are available for the XI/ON modular I/O system. This saves the time required for configuring and helps to prevent configuration errors.



EPAM: Visualization Tool under Microsoft-Office

EPAM is designed as an open visualization system for OEM machine builders and can be extended at any time with the customer's own functions using Visual Basic macros.



... and it's ready

Produktion 28.62.2882 HI-58:12 A F

Project design with MS Excel

The visualization project is designed in Microsoft Excel. Once EPAM is installed and an add-in is installed in Microsoft-Excel, all the necessary commands and objects are available for designing a visualization system. Button, switch, alphanumeric variable, bargraph, message element, bitmaps etc. The PLC variables can be imported simply from MX*pro*. The project is designed in a tabular description of the visualization system. The tables are then later interpreted on the target system by the EPAM runtime.

An interpreter is also provided within Excel.

This enables functions and the screens to be tested beforehand on the design PC. This test also enables the visualization of process values from the PLC. All the features of Excel are available during the project design phase.

Already existing screens or objects can be reused simply with Copy & Paste.

A program expansion with custom Visual Basic macros enables the system to be linked to external data sources.

WEB-EPAM enables both new and existing EPAM applications to be turned into remote HMI systems via the Intranet/Internet.

Intranet/internet

EPAM application

WEB-EPAM

Each visualization system created with EPAM is web-enabled automatically. A Java applet is simply loaded on the target system via the integrated web server and generates a 1:1 image of the visualization in any standard Java-compatible browser, enabling the system to be operated remotely with any standard PC without the need to install additional software.

Identification is implemented with user passwords so that only authorized persons are allowed access.



Java-enabled standard browser

Picture in picture display with EPAM remote control

EPAM's remote control object enables the screen pages of other touch screens to be displayed.

The operating states of individual system sections can thus be diagnosed and controlled remotely.

A 1:1 copy of the actual image of a XV400 with a 5.7" display is shown on the visualization page of a XV400 with a 10.4" display. All touch functions can be carried out locally or remotely via the screen shown in the remote XV400. All this is possible at no extra cost and without any additional engineering requirements or software packages.

Services – With Special Customer Proximity



For Immediate Delivery call KMParts.com at (866) 595-9616

Consulting / Support

Our commercial hotline is available for any inquiries concerning orders, shipments and prices.

+49 (0) 228 602 2020

Our support specialists are available for technical questions about our products and their programming.

+49 (0) 228 602 2002

Field Service

The Field Service offers fast and competent support in the event of emergencies such as machine or system outages. The Field Service offers tailor-made service and maintenance contracts. For this Micro Innovation uses the Field Service of Moeller GmbH which has been tried and tested for many years.

+49 (0) 228 602 3666

(available 24h / 365 days)

Training

Micro Innovation can offer training courses and workshops specially tailored to your requirements.

Solution Provider

Micro Innovation works closely with competent partners that support or implement your software projects as required.

Information at

info@microinnovation.com

Micro Innovation GmbH Nideggerstrasse 6-10 53115 Bonn Germany

Micro Innovation AG Spinnereistrasse 8-14 9008 St. Gallen Switzerland

We would like you to visit our company.

Please send us information material:



Automation product overview 2006/2007



Company:

 Name:

 First name:

 Department/Function:

 Street:

 Zip code/Town:

 Country:

 Telephone:

 Email:

Please add my name to the distribution list for your electronic newsletter.

http://www.microinnovation.com

Suppliers of Micro Innovation Products "Worldwide"

Argentina

Moeller Electric S.A. Habana 3336/46 C1419GPZ Buenos Aires Tel.: +54 (0 11) 45 74-04 11 Fax: +54 (0 11) 45 74-48 17 Email: webmaster@moellerarg.com.ar

Armenia

Mshak JSC 3 Hakop Hakopian Str. 375033 Yerevan, Republic of Armenia Tel.: +374 1 276 991 Fax: +374 1 276 991 Email: msh@mshak.am

INSTA Ltd. 8 Zakariadze Str. **0177 Tbilisi - Georgia** Tel.: +995 32 202020 Fax: +995 32 202022 Email: sales@insta.ge

Australia

Moeller Electric Pty. Ltd. 4 Caribbean Drive Scoresby, Victoria, 3179 Tel.: +61 (03) 98 39 11 00 Fax: +61 (03) 98 39 11 77 Email: marketing@moeller.com.au

Austria Moeller Gebäudeautomation KG Hauptverwaltung Vertrieb Schevdgasse 42 **A-1215 Wien** Tel.: +43 (01) 2 77 45-0 Fax: +43 (01) 2 77 45-33 00

Email: info.aut@moeller.net

Azerbaijan

Mikhail Ali-Zade Aga-Neymatulla Str. 47A, apt. 6 AZ1052 Baku, Azerbaijan Tel.: +994 12 98 77 19 Fax: +994 12 98 77 19 ims.imc@azdata.net

INSTA Ltd.

8 Zakariadze Str. **0177 Tbilisi - Georgia** Tel.: +995 32 20 20 20 Fax: +995 32 20 20 22 Email: sales@insta.ge

Bahrain

Najat Construction & Trading Est Post Box: 5774, Sitra, Bahrain (Arabian Gulf) Building no. 3077, Road No. 447 Al-Qarya 604 Sitra, Bahrain (Arabian Gulf) Tel.: +973 () 73 17 31, 73 05 25 Fax: +973 () 73 05 45 Email: najatbn@batelco.com.bh

Bangladesh

Tarn Associates House No. 87 (1st floor), Road No. 9A Dhanmondi, Residential Area Dhaka 1209 Tel.: +88 (02) 9 11 75 36 Fax: +88 (02) 9 11 28 44 Email: tarn@bdcom.com

Belgium

Moeller Electric N.V.-S.A. Ikaroslaan 24 BE-1930 Zaventem Tel.: +32 (0)2 7 19 88 11 Fax: +32 (0)2 7 25 00 72 Email: info.be@moeller.net

Belarus UP Elektroplan 2-8 Chebotareva Str. 220009 Minsk Tel.: +375 17 174 709 Fax: +375 17 174 732 Email: eplan@bip.by

Bolivia

Hiller Electric S.A. Av. El Trompillo esq. Chaco Casilla 370 Santa Cruz Tel.: +591 (03) 3 52 25 20 Fax: +591 (03) 3 52 64 04 Email: mail@hillerelectric.com.bo

Bosnia/Herzegovina Elektrosystem d.o.o. ul. Pilanska 3 **BiH-78000 Banja Luka** Tel.: +387 (0 51) 31 75 00 Fax: +387 (0 51) 31 75 00

Email: elsist@inecco.net

Botswana Sharps Electrical (Ptv) Ltd.

P.O. Box 603, Gaborone Plot 1236, Haile Selassie Road Old Industrial Site Gaborone Tel.: 09267 395 23 41 Fax: 09267 395 14 16 Email: clauder@sharps.co.bw

Brazil

Moeller Electric Ltda. Rua Wallace Barnes, 45B - Distrito Industrial 13054-701 Campinas - SP Tel.: +55 (0 19) 37 65 55 01 Fax: +55 (0 19) 32 25 55 01 Email: moeller@moeller.com.br

Bulgaria

Moeller Elektrotechnika s.r.o. Balsha Str. 1, r.d. Ivan Vazov 1408 Sofia Tel.: +359 2 952 18 34 +359 2 952 16 30 Fax: +359 2 952 15 98 Email: office@moeller.bg

Canada Moeller Electric Ltd.

7275 Rapistan Court Mississauga, Ontario L5N 524 Tel.: +1 (09 05) 5 42-23 23 Fax: +1 (09 05) 5 42-23 21 Email: info@moeller.ca

Chile

Induelectro S.A. P.O. Box 72-3 Zenteno 842 Santiago de Chile Tel.: +56 (02) 6 95 43 29 Fax: +56 (02) 6 95 57 20 Email: Induelectro@Induelectro.cl

Felipe Bahamondes S.A. Maria Luisa Santander 0475 Providencia - Casilla 3425 664 0814 Santiago Tel.: +56 (02) 3 41 12 71 Fax: +56 (02) 3 41 12 75 Email: felipe@mailblocks.com

China

Moeller Electric Co., Ltd. Shanghai East Ocean Centre 11 / Floor, No 618, Yan An Road (E.) Shanghai 200001 Tel.: +86 (0 21) 63 52 72 56 Fax: +86 (0 21) 63 52 73 49 Email: info@moeller-china.com

China (Hongkong) Moeller Electric Limited Room 1303 Bonham Trade Centre

No. 50 Bonham Strand Fast Sheung Wan, Hong Kong Tel.: +852 () 25 23 06 24 Fax: +852 () 25 23 00 97 Email: fghk@netvigator.com

Peter. Charles & Co.

China Aerospace Centre 2nd Floor, 143 Hoi Bun Road, Kwun Tong, **Kowloon, Hong Kong** Tel.: +852 () 23 69 40 50 Fax: +852 () 27 22 40 80 Email: pcc@pcc.com.hk

Columbia

Hanseatica Compañia Limitada P.O. Box A. A. 14467 Calle 17 # 698-06 Bogota - Colombia Tel.: +57 (01) 412 2814, 412 6715 Fax: +57 (01) 92 6614, 411 8863 Email: electricos@hanseatica.com

Dem. Repub. Congo (Zaire)

ELMAS S.P.R.L. Commune de Limete 14 rue No. 5.885 Tel.: +243 89 12 59 Fax: +243 8 84 38 16 Email: moeller20032002@yahoo.fr

Croatia

Unikomerc elektro d.d. Sektor Elektrooprema Amruseva 10 41000 Zagreb Tel.: +385 (01) 4817- 651 Fax: +385 (01) 4817- 652 Email: uni-elektro@zg.htnet.hr

Gromel d.o.o.

Zagrebacka 9 24grebacka 9 10450 Jastrebasko Tel.: +385 (0)1 62 83 825 Fax: +385 (0)1 62 83 825 Email: gromel-elektrotehnika@zg.tel.net

Czech Republic Moeller Elektrotechnika s.r.o. Komárovská 2406 Tel.: +420 (2) 67 99 04 11 Fax: +420 (2) 67 99 04 19 Email: office.praha@moeller-cz.com

Denmark

Gycom Danmark A/S Vallørækken 26 **DK 4600 Køge** Tel.: +45 56 26 66 35 Fax: +45 56 26 77 78 Email: admin@gycom.dk

Dominican Republic

Cogesisa Controles Germanicos de sistemas industriales S.A. P.O. Box 738, Antonio Maceo #114 Centro de los Héroes Santo Domingo / Rep. Dom. Tel.: +1 (08 09) 5 35 56 29 Fax: +1 (08 09) 5 32 04 74, 5 08 28 85 Email: cogesisa@codetel.net.do

Ecuador

Oficina Técnica Chanange Apartado Postal 17-08-8090 Centro Comercial "LA Y", Local 1E Avda. América N39-334 y Vozandes Quito Tel.: +593 (0)2-226 2585,

+593 (0)2-292 1800 Fax: +593 (0)2-320 1171, +593 (0)2-226 2163 Email: info@chanange-ec.com

Oficina Tecnica Chanange

Casilla 09-01-8423 Avda. J. Tanca Marengo Km. 2,5 Centro Comercial Sepropisa, Locales 12 y 13 Guayaquil Tel.: +593 (04) 23 21 91, 38 10 03, 38 12 50

El Salvador

Prestegard Electro, S.A. de C.V. Apartado Postal 2195 11 Avenida Norte 240 San Salvador, El Salvador Tel.: +503 () 2 71 16 90, 2 22 12 12 Fax: +503 () 2 21 38 51 Email: prestegard@navegante.com.sv

Estonia

Moeller Elektrotechnika s.r.o. Pärnu road 160 A **EE-11317 Tallin, Estonia** Tel.: +372 6 58 89 00 Fax: +372 6 58 89 01 Email: office@moeller.ee

Sakala Tööstusautomaatika AS Keskuse 9 76901 Tabasalu

Tel.: +372 6 03 22 48 Fax: +372 6 03 22 51 Email: sakt@sakt.ee

Ethiopia

Beta Electrical Control & Service Eng. PLC P.O. Box 18134 Addis Ababa Tel.: +251 (1) 15 03 82 Fax: +251 (1) 52 54 90 Email: route@telecom.net.et

Finland

Gycom Finland Oy Työpajankatu 10 A FÍ-0580 Helsinki Tel.: +358 96 84 17 44 Fax: +359 68 41 74 33 Email: admin@Gycom.fi

France

Moeller Electric S.A.S. 346, rue de la Belle Etoile Paris Nord II - B.P. 51060 **95947** Roissy C.D.G. Cedex Tel.: +33 (01) 41 84 50 52 Fax: +33 (01) 41 84 50 52 Email: info@moeller-fr.com

Georgia

INSTA Ltd. 8 Zakariadze Str **0177 Tbilisi, Georgia** Tel.: +995 32 20 20 20 Fax: +995 32 20 20 22 Email: sales@insta.ge

Germany

Micro Innovation GmbH Nideggerstrasse 6-10 53115 Bonn Tel.: +49 (0) 228 602 2020 Fax: +49 (0) 228 602 1713 Email: info@microinnovation.com

Ghana

Atlantic Climate Control Ltd. C131/3 Farrar Ave P. O. Box 9116 KIA Accra

Tel.: +233 (21) 22 82 14 Fax: +233 (21) 22 31 75 Email: patrick.ata@atlantic.com.gh

For Immediate Delivery call KMParts.com at (866) 595-9616

Greece

Pilux & Danpex 20, G. Katehaki Str. **54627 Thessaloniki** Tel.: +30 (2310) 5 22 67 02 Fax: +30 (2310) 52 40 77 Email: pilux-1@otenet.gr

Guatemala

Prestelectro Apartado Postal 219-A, 6 Avenida 1-65 Zona 9 01009 Guatemala Tel.: +502 (03) 32 09 41, 32 78 09 Fax: +502 (03) 32 09 97 Email: oveprestegard@intelnet.net.gt

Haiti Elmecen SA

P.O. Box 13183 Port-au-Prince 26, Route de l'Aéroport, Etage Sogecoma Port-au-Prince Haiti W.I. Tel.: +509 () 2 49-37 77, 5 10 37 77 Fax: +509 () 2 46-45 40, 2 46 08 37 Email: elmecen@haitelonline.com

Hungary Moeller Electric Kft. Röppentyü u. 57. 1139 Budapest

Tel.: +36 (01) 3 50-56 90 Fax: +36 (01) 3 50-56 91 Email: moeller@moeller.hu

Iceland

Reykjafell GmbH Skipholti 35 Skipnoti 35 **125 Reykjavik** Tel.: +354 () 5 88 60 10 Fax: +354 () 5 88 60 88 Email: reykjafell@reykjafell.is

India Moeller Vertrieb International -India Branch India Branch 409, Barton Centre, 84 MG Road Bangalore - 560 001 Tel.: +91 (0 80) 5 32 15 98 Fax: +91 (0 80) 5 32 13 43 Email: moeller@bgl.vsnl.net.in

Indonesia

PT. KM Niaga Taman Palem Lestari Ruko Pelangi Blok C No. 7 **Cengkareng, Jakarta 11370** Tel.: +62-21-559 575 84 Fax: +62-21-559 575 47 Fmail: kmpiaqa@chn pet id Email: kmniaga@cbn.net.id

Iran

Rahat Co. No. 172/1,West Taleghani Ave. Between Vesal and Ghods 14178 Tehran Fal.: +98 (0 21) 6 40 33 21-6 40 33 52 Fax: +98 (0 21) 6 46 54 96 Email: rahat@mail.dci.co.ir

Ireland

Moeller Electric Ireland Ltd. 94 Lagan Road, Dublin Industrial Estate, Dublin 11 Tel.: +353 (01) 8 30 04 00 Fax: +353 (01) 8 30 05 37 Email: klockner@indigo.ie

Process & Energy Equipment Ltd. Portgate Business Park Ringaskiddy Cork Tel.: +353 (0) 2 14 37 02 80 Fax: +353 (0) 2 14 37 02 88 Email: info@peel.ie

Charles Nolan & Co. Ltd. "Techna House" Terenure Road East **Dublin 6** Tel.: +353 (1) 4 90 66 11 Fax: +353 (1) 4 90 12 74 Email: rnolan@cnolan.ie

Israel

Katzenstein, Adler & Co. Ltd. P.O. Box 2416 2 Hasadna St. **Ra Anana 43106** Tel.: +972 (09) 7 47 57 77 Fax: +972 (09) 7 44 03 60 Email: k-a@k-a.co.il

Italy Moeller Electric S.r.l. Via Giovanni XXIII, 43 20090 Rodano MI

Tel.: +39 () 02 95 95 01 Fax: +39 () 02 95 95 04 00 Email: info@moeller.it

Japan Moeller Electric Ltd.

Head Office, Katokichi Bldg. 5F 5-14-10, Nishinakajima, Yodogawa-ku **Osaka, 532-0011** Tel.: +(81) 6 6306 1613 Fax: +(81) 6 6306 1619 Email: info@jpn-moeller.co.jp

Jordan PHOTON Import & Export Co. P.O. Box 438

11821 Amman Tel.: +962 (06) 4 64 34 61 Fax: +962 (06) 4 64 34 60 Email: photon@wanadoo.jo

Kasakhstan

TOO PF Elektroservice 200, Aiteke bi. **480096 Almaty** Tel.: +7 (0 32 72) 68 28 60 Fax: +7 (0 32 72) 68 28 65 Email: kazservice@yahoo.com

Kenya Moeller Controls Ltd. P.O. Box 30747 Nairobi Tel.: +254 20 861 756

Fax: +254 20 861 798 Email: moeller@nbi.ispkenya.com

Korea

Delta Corporation Moeller Building 403-1, Daebang-Dong Dongjak-Ku Seoul Tel.: +82 (02) 8 13 00 33 Fax: +82 (02) 8 15 94 37 Email: moeller@ideltasystem.co.kr

Kuwait

Dakheel Aljassar Electrical Industries PO Box 145 Safat 13002 **Kuwait** Tel.: +965 4 81 17 22 Fax: +965 4 84 32 60

Latvia

Moeller Elektrotechnika s.r.o., Latvijas Parstavnieciba Zemitana iela 2b **LV - 1012 Riga, Lettland** Tel.: +371 (7) 84 44 35 Fax: +371 (7) 84 44 36 Email: office@moeller.lv

AS Energofirma JAUDA Krustpils iela 119 1057 Riga Tel.: +371 7 12 57 55 Fax: +371 7 12 57 40 Email: komerc@jauda.com

Lebanon

Progress, Engineering & Progress, Engineering & Trading Enterprises P.O. Box 11-1111 Pharaon Bldg. Opp. Electricité du Liban Chafaca Str. Al-Nahr Beirut Tel.: +961 (01) 44 46 64, 44 31 75 Fax: +961 (01) 56 18 80 Email: progress@inco.com.lb

Lituania

Moeller Elektrotechnika s.r.o., Atstovybe Seimyniskiu g. 3a/Sluckio g.2 **LT - 2600 Vilnius** Tel.: +370 (52) 79 05 53 Fax: +370 (52) 79 05 63 Email: office@moeller.net

UAB Elstila

Jonavos 62A 3000 Kaunas Tel.: +370 52 20 58 02 Fax: +370 52 20 12 80 Email: centras@elstila.lt

Luxemboura

Moeller Electric S.A. Boîte Postale 1823, 1018 Luxembourg 65, rue des Bruyère **1274 Luxembourg-Howald** Tel.: +352 () 48 10 81-1 Fax: +352 () 49 07 82 Email: info.lux@moeller.net

Malaysia

Fulban Sdn Bhd 3 Jalan 4/89B, Kawasan Perindustrian Trisegi Batu 3 1/2, Jalan Sungai Besi Kuala Lumpur 57100 Tel.: +60-3-79842389, +60-3-79842309 Fax: +60-3-79842368 Email: fulban@po.jaring.my

Macedonia

ES-MIK Elektrosystem d.o.o. bl. III Makedonska Brigada bb. MK - 91000 Skoplje Tel.: +389 (0 2) 46 02 95 Fax: +389 (0 2) 46 02 98 Email: elektrosistem-mk@mt.net.mk

Mexico

Moeller Electric, S.A. de C.V. Calle Ingenieros Civiles No. 204 Chachapa, Puebla Ch**27990 Puebla** Tel.: +52 (02 22) 2 86 60 00 Fax: +52 (02 22) 2 86 60 02 Email: ocastell@moeller.com.mx

Namibia

ICE Industrial Controls & Engineering P. O. Box 5076 Marconi Street 45 Windhoek, Namibia Tel.: +264 (0 61) 23 83 47, 23 83 48 Fax: +264 (0 61) 23 45 95 Email: alexfrech@ice.com.na

Netherlands

Moeller Electric N.V. Postbus 2022, 5300 CA Zaltbommel Ambacht 6 5301 KW Zaltbommel Tel.: +31 (04 18) 57 02 00 Fax: +31 (04 18) 51 52 84 Email: info@moeller.nl

New Zealand

Bremca Industries Ltd PO Box 7169 10 Kennedy Place Opawa Christchurch Tel.: +64 (03) 3 32 63 70 Fax: +64 (03) 3 32 63 77 Email: ken@bremca.co.nz

Nigeria Etco (Nigeria) Ltd.

P.O. Box 337 14 Creek Road Apapa-Lagos Tel.: +234 (01) 80 40 70, 80 40 71 Fax: +234 (01) 5 87 78 26, 2 61 21 94

Norway

Moeller Electric AS Prost Stabels vei 22 2019 Skedsmokorset Postboks 244 2021 Skedsmokorset Tel.: +47 () 63 87 02 00 Fax: +47 () 63 87 02 01 Email: firmapost.nor@moeller.net

Pakistan

Home & Foreign Traders P.O. Box No: 7775 73/III - Dilkusha Chambers Marston Road Karachi 74400 Tel.: +92 (0 21) 7 72-15 25 - 7 72-40 98 Fax: +92 (0 21) 7 72-40 98 Email: hftnoor1@multi.net.pk

Paraguay

TECNOUNION S.A. Avda. España No. 2221 **2401 Asunción** Tel.: +595 (0 21) 20 15 50 Fax: +595 (0 21) 20 15 50 Email: mail@tecnounion.com

SAIMCO S.A.

Av. Eusebio Ayala esq./San Carlos Km 9 San Lorenzo Tel.: +595 (0 21) 50 09 25 Fax: +595 (0 21) 50 09 25 Email: saimco@highway.com.py

Peru

EPLI S.A.C. Jr. Tarapoto 1175 Brena Lima 05 Tel.: +51 (1) 3 30-15 95 Fax: +51 (1) 4 24-86 29 Email: import@epli.com.pe

Philippines

Moeller Electric Pte. Ltd. 3 Toh Tuck Link German Districentre, 03-05 Singapore 596228 Fal: +65 64 68 02 88 Fax: +65 64 68 17 11 Email: moeller.sgp@moeller.com.sg

EGO Electrical Supply Co Inc 2nd Floor Gotesco Tower A 1129 Concepcion Street

Ermita, Manila Tel.: +63 2 5 27 14 83 Fax: +63 2 5 27 14 83

Poland

Moeller Electric Sp. z o.o. Ul. Galaktyczna 30 80-299 Gdánsk Tel.: +48 (0 58) 5 54 79 00 Fax: +48 (0 58) 5 54 79 09 Email: office@moeller.pl

Portugual

Moeller Electric, S.A., Sucursal em Portugal Edificio Atlas I Av. José Gomes Ferreira 9 sala 31 Miraflores **1495-139 Alges** Tel.: +351 (21) 4 12 12 04 Fax: +351 (21) 4 12 12 03

Rumania

Moeller Electric SRL Iride Business Park, No. 9 Building No. 9-9A, Dimitrie Pompei Blvd. **70:35 7:3** Email: info@moeller.ro

Russia

OOO Moeller Electric Kronshtadtsky bul., 7 125212 Moscow Tel.: +7 (0 95) 7 30 60 60 Fax: +7 (0 95) 7 30 60 59 Email: info@moeller.ru

Saudi Arabia A. M. Al-Ghamdi Industrial,

Control Systems Est. P.O. Box: 42456 5th Floor, 3rd Tower, New Al-Akharia Building, Siteen Street **Riyadh** Tel.: +966 (01) 4 78 57 98 Fax: +966 (01) 4 76 25 61 Email: gics@nooralshomoe.com

Serbia and Montenegro Beobars d.o.o. Avtoput 5 11077 Novi Beograd Tel.: +381 (0 11) 3 19 41 53 Fax: +381 (0 11) 3 19 49 78 Email: beobars@eunet.yu

ESYU-Elektrosystem d.o.o. Pariske komune br. 41 **11070 Novi Beograd** Tel.: +381 (0 11) 269 36 08 Fax: +381 (0 11) 269 72 12 Email: esyu@infosky.net

Singapore Moeller Electric Pte. Ltd. 3 Toh Tuck Link 03-05 German Districentre Singapore 596228 Tel.: +65 64 68 02 88 Fax: +65 64 68 17 11

Slowakia Moeller Electric s.r.o. Kopcianska 22 SK - 851 01 Bratislava Tel.: +421 (02) 63 81 01 15 Fax: +421 (02) 63 83 82 33 Email: moeller@moeller.sk

Slovenia Elektronabava d.o.o. Cesta 24 Junija 3 1231 Ljubljana Tel.: +386 (0)1 58 99 300 Fax: +386 (0)1 58 99 490 Email: info@elektronabava.si

Synatec d.o.o. Vojkova 8b, p.p 50 **SLO - 5280 Idrija** Tel.: +386 (05) 3 72 06 50 Fax: +386 (05) 3 72 06 60 Email: info@synatec.si

Republic of South Africa Moeller Electric (Pty) Limited P.O. Box 100, Kempton Park, 1620 9 Derrick Road, Spartan **Kempton Park, 1620** Tel.: +27 (0 11) 9 75 39 37, 9 75 39 38 Fax: +27 (0 11) 3 94 25 23, 9 75 92 97 Email: moeller@usconet.com

Spain Moeller Electric, S.A. Acer, 16-18 1a planta 08038 Barcelona Tel.: +34 () 93 2 23 23 66 Fax: +34 () 93 2 23 29 33 Email: marketing@moeller.es

Sri Lanka **Richardson Projects Pvt Ltd** 342, Galle Road, 3rd Floor **Colombo 3** Tel.: +94 1 56 44 54 Fax: +94 1 56 44 54 Email: naz@eureka.lk

Sudan Sudana Electromechanical Co Ltd. P.O. Box 3443 Khartoum Tel.: +249 (011) 77 80 91 Fax: +249 (011) 77 23 81, 78 22 95 Email: sudana@sudanet.net

Surinam

N. V. Elgawa P.O. Box 1120 Verl. Gemenelandsweg no. 76 Paramaribo Tel.: +597 () 49 94 47 Fax: +597 () 46 57 41

Sweden

Moeller Electric AB Box 1171, Kista Skalholtsgatan 6 **SE 16426 Kista** Tel.: +46 (08) 6 32 30 00 Fax: +46 (08) 6 32 32 99 Email: info.swe@moeller.net

Switzerland

MIcro Innovation AG Spinnereistrasse 8-14 9008 St. Gallen Tel.: +41 (0) 71 243 24 24 Fax: +41 (0) 71 243 24 90 Email: info@microinnovation.com

Syria Hovaguimian Bros.

P.O. Box 5093 Marrge, Rammy str. **Damascus** Tel.: +963 (011) 2 21 84 05 Fax: +963 (011) 2 24 48 69 Email: hb.hovag@mail.sy

San Shin Corporation Room 705 Bank Tower 205 Tun Hwa North Road Taipei Tel.: +886-2-2 27 15 32 87 Fax: +886-2-2 27 16 97 94 Email: sanshinco@gcn.net.tw

Sergeant Co. Ltd Floor 9-7, No. 290 Sec 2 Nan Tun Road **Taichong** Tel.: +886 (04) 4 71 08 96 Fax: +886 (04) 4 72 63 76

Taiikistan TOO PF Elektroservice

200 Aiteke bi Str. 480096, Almaty, Kazakhstan Tel.: +007 3272 68 28 60 Fax: +007 3272 25 25 18 Email: kazservice@yahoo.com

Tanzania EM Consultants Ltd. Plot 1160/17

Jamhuri Street P.O. Box 5579 Dar Es Salaam Tel.: +255 (22) 212 2250 Fax: +255 (22) 212 2251 Email: moeller@africaonline.co.tz

Thailand Moeller Electric Limited 99/167 Moo 2 Chaengwattana Road, Thungsonghong Laksi

Bangkok 10210 Tel.: +66 (02) 5 75 05 30 Fax: +66 (02) 5 75 05 25 Email: enquiry@moeller.co.th

Trinidad ANANDs Electrical Ltd. #4 Aranguez Main Road San Juan, Trinidad, West Indies Tel.: +1 (08 68) 6 75-11 63, 6 38-93 59, 6 38-94 30 Fax: +1 (08 68) 6 75-61 20

Email: anands@carib-link.net

Tunesia Rafik Hamouda

17, rue du Maroc 7000 Bizerte Tel.: +216 (02) 42 30 50 Fax: +216 (02) 42 32 22 Email: moeller.hamouda@planet.tn

Turkey

Moeller Elektrik Ticaret Limited Sirketi Degirmenyolu Sok. Kutay Is Merkezi D. Blok Kat 1 No. 4-5
 Diblok Kall 1 NO. 4-5

 81110 Üstbostanci Istanbul

 Tel.: +90 (02 16) 5 75 58 04

 Fax: +90 (02 16) 5 75 44 64

 Email: canerbilgin@superonline.com

Uganda

Avo Machinery Ltd. Plot 69 Nasser Rd PO Box 545 Kampala Tel.: +256 (0 41) 23 45 11 Fax: +256 (0 41) 25 44 47 Email: avo@starcom.co.ug

Ukraine DP Moeller Electric

Bereznjakovskaja 29, 6 floor 02098 Kiev Tel.: +38 (0 44) 4 96 09 58 Fax: +38 (0 44) 4 96 09 54 Email: office@moeller.kiev.ua

United Arab Emirates Juma Al Majid Est, For Electro Mechanical Works P.O. Box 60204 Dubai Tel.: +971 (04) 2 85 42 23, 2 85 42 25 Fax: +971 (04) 2 85 46 78 Email: jmemkms@emirates.net.ae

United Kingdom

Moeller Electric Ltd. P.O. Box 35 Gatebouse Close **Aylesbury, Bucks, HP19 8DH** Tel.: +44 (0 12 96) 39 33 22 Fax: +44 (0 12 96) 42 18 54 Email: marketing@moeller.co.uk

USA

Moeller Electric Inc. 4140 World Houston Parkway, #100 Houston, Texas 77032 Tel.: 713.933.0999 Fax: 832.613.6255 Email: info@moellerusa.net

Venezuela

Somerinca, C.A. Edificio Esteban piso 2 Calle Vargas - Boleita Norte Apartado 76051 **Caracas 1070 - A** Tel.: +58 (212) 2 35 10 81 Fax: +58 (212) 2 38 56 25 Email: hcastrog@somerincayv.com Vietnam

Thien Nghi Trading & Services Co., Ltd. 141-142, D11 Tay Thanh Street, Tan Binh Industrial Park Ward 15, Tan Binh District Ho Chi Minh City Tel.: +84 (08) 8 15 01 38 Fax: +84 (08) 8 15 01 37 Email: thiennghi@hcm.vnn.vn

Zambia

Electrical Maintenance Lusaka Ltd P.O. Box 31189 Lusaka Tel.: +9260 (1) 22 78 24 Email: ceo@eml-eis.com

Electrical & Instrumentation

Services Ltd. (E.I.S.) P.O. Box 22612 Eshowe Road Kitwe Tel.: +9260 (2) 22 80 77 Fax: +9260 (2) 22 07 97 Email: kitwe@eml-eis.com

Zimbabwe

Ames Electrical P.O. Box 8002 8 Josiah Chinamano Road Belmont, Bulawayo Tel.: +263 (09) 88 10 21 Fax: +263 (09) 88 10 30 Email: ames@mweb.co.zw

Holding

Micro Innovation Holding AG Spinnereistrasse 8-14 9008 St. Gallen Switzerland Tel.: +41 (0) 71 243 24 00 Fax: +41 (0) 71 243 24 90 www.microinnovation.com

Product Company Micro Innovation AG

Spinnereistrasse 8-14 9008 St. Gallen Switzerland Tel.: +41 (0) 71 243 24 24 Fax: +41 (0) 71 243 24 90 www.microinnovation.com

Sales Company

Micro Innovation GmbH Nideogerstrasse 6-10 53115 Bonn **Germany** Tel.: +49 (0) 228 602 2020 Fax: +49 (0) 228 602 1713 Email: info@microinnovation.com

Service/Repair Center

Micro Innovation GmbH Carl-Benz-Strasse 19 78224 Singen Germany Tel: +49 (0) 7731 7896 110 Fax: +49 (0) 7731 7896 101 servicecenter@microinnovation.com



www.microinnovation.com