VERTEBRATE PALEONTOLOGY OF MONTANA

John R. Horner¹ and Dale A. Hanson²

¹Chapman University, Orange, California; Montana State University, Bozeman, Montana ²South Dakota School of Mines & Technology, Rapid City, South Dakota

(1) INTRODUCTION

Montana is renowned for its rich paleontological treasures, particularly those of vertebrate animals such as fishes, dinosaurs, and mammals. For example, the most speciose fish fauna in the world comes from Fergus County. The first dinosaur remains noted from the western hemisphere came from an area near the mouth of the Judith River in what would become Fergus County. The first Tyrannosaurus rex skeleton, and many more since, have come from Garfield and McCone Counties. The first dinosaur recognized to show the relationship between dinosaurs and birds came from Carbon County, and the first dinosaur eggs, embryos, and nests revealing dinosaur social behaviors were found in Teton County. The first dinosaur confirmed to have denned in burrows was found in Beaverhead County.

Although Montana is not often thought of for mammal fossils, a great diversity of late Mesozoic and Cenozoic mammals also occurs within the State. Especially noteworthy are the mid to Late Cretaceous primitive mammals found within the great dinosaur-producing formations of eastern Montana, the early and late Paleocene mammals of the Fort Union Formation in central and eastern Montana, and the late Eocene/early Oligocene deposits in southwestern Montana. Additionally, middle Eocene and middle Miocene strata contain important mammal fossils, in some cases representing unique occurrences.

This chapter highlights Montana's most significant vertebrate fossils, and the environments in which the animals lived and died. We have chosen to list representative Holotypes, and taxa that have been formally described in the literature, rather than listing all of the species reported in "faunal lists," since these lists often contain very fragmentary remains, and only best guesses of their identities. The taxa listed here are what we consider to be the most representative, from which important and interesting hypotheses have been derived concerning the evolution, behavior, and paleoecology of vertebrate fossil taxa from Montana.

All Paleozoic vertebrates from Montana come from marine sediments, whereas the Mesozoic assemblages are derived from transgressive–regressive alternating marine and freshwater deposits, and the Cenozoic faunas are derived strictly from freshwater terrestrial environments.

(2) PALEOZOIC VERTEBRATES

Two vertebrate assemblages are known from the Paleozoic, one of Early Devonian age, and the other of Late Mississippian age.

a. Early Devonian (Emsian: 407–397 Ma) Beartooth Butte Formation

The oldest vertebrate remains found in Montana come from the Beartooth Butte Formation exposed in the Big Belt and Big Snowy Mountains of central Montana. These Devonian sediments, representing an estuarine environment at the edge of the continent (Dorf, 1934; Sandberg, 1961), yield bony plates (fig. 1) of armored fishes called arthrodires and antiarchs (see Fiorillo, 2000), which are both groups within the Placodermi, the "dominant vertebrates of the Devonian Period" (Young, 2010). The Beartooth Butte Formation, yielding the best examples of these fishes, is named for Beartooth Butte, located along the Beartooth Highway in Wyoming, adjacent to the Montana border. Twenty-one species have been described from the Wyoming site (Bryant, 1935; Elliot and Ilyes, 1996; Fiorillo, 2000). Although some placoderms in other regions of North America grew to gigantic proportions, the specimens from Montana and Wyoming represent individuals of about 20 to 30 cm in length.

Fiorillo (2000) presented data from a stable oxygen and carbon isotope study of the various sites in Wyoming and Montana, and was able to hypothesize that the Montana sites had a higher freshwater component as opposed to the Wyoming sites, which had



Figure 1. Dermal armor plate from the placoderm, *Cyrtaspidichthys sculptus* from the Beartooth Butte Formation, Wyoming/Montana border. Photo by James St. John.

higher salinity. This study helps to confirm that these Devonian fishes lived in both freshwater and marine environments (Young, 2010), and that a shallow embayment existed in Wyoming at the time (see fig. 2).

b. Late Devonian, Early Mississippian (361 Ma) Sappington Formation

No vertebrates have been formally described from this unit, although fish remains have been reported (Gutschick and others, 1962).

c. Late Mississippian (Serpukhovian: 330.9–323.2 Ma) Bear Gulch Limestone

Fish fossils were first discovered in the Bear Gulch Limestone of Fergus County in 1968 by Chuck Allen, a man from Beckett, Montana who was quarrying building stone. The first fish he found was a coelacanth, which he reported to the University of Montana, Museum of Paleontology. Bill Melton, the curator, and his field assistant, J. Horner, went to the site the following year and opened a quarry to evaluate the rock's potential. In less than a week they had discovered a plethora of fishes and soft-bodied animals, all new to science. Paleozoic fish expert Richard Lund from New York was brought in, and so began what would eventually produce hundreds of new species, and the world's most diverse Paleozoic fish fauna.

The Bear Gulch Limestone is a facies of the Heath Formation, and therefore part of the Late Mississip-

pian, Big Snowy Group (Horner, 1985). The Bear Gulch Limestone was deposited in an embayment of the "Montana Trough" (see Williams, 1983), a narrow seaway that connected the Panthalassic Ocean to the Williston Basin (fig. 3), which at the time was located about 10° North latitude (Grogan and Lund, 2002).

The Bear Gulch Limestone sediments consist of fine-grained micritic muds deposited rhythmically that now form a plattenkalk lagerstätte (Williams, 1983), preserving exquisite soft-bodied organisms and fishes (see Lund and Grogan, 2013). Evaluation of the sediments together with paleoclimatology models suggests that the climate fluctuated from semi-arid to tropical, and that deposition within the seaway alternated between slow during arid conditions to rapid during tropical seasons (Grogan and Lund, 2002). This alternating deposition is reflected in specimen preservation: slow depositional periods produced disarticulated skeletal remains scattered about on the sediment floor, whereas rapid deposition preserved whole bodies and soft tissues.

The Bear Gulch fish fauna is extraordinary and is represented by more than 3,000 catalogued specimens (fig. 4), representing more than 130 different species, the majority of which are chondrichthyans (see table 1), which include sharks and their kin (Horner and Lund, 1985; Lund and others, 2012). Among the bony fish, the paleoniscoids are the most speciose of the ray-fin fishes (Actinopterygii), and the coelacanths are

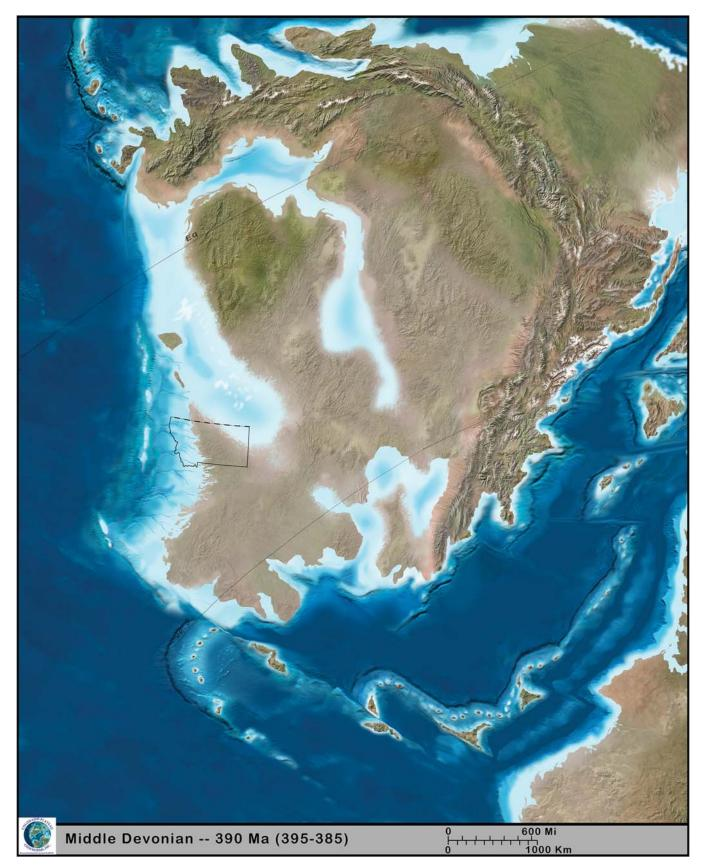


Figure 2. Paleogeographic map showing North America as it may have looked during the Early Devonian. Note the Beartooth embayment in western Montana. From Blakey, https://deeptimemaps.com, with permission (Blakey, 2016).



Figure 3. Paleogeographic map showing North America as it may have looked during the Late Mississippian. Note the Montana trough and Williston Basin Embayment. From Blakey, https://deeptimemaps.com, with permission (Blakey, 2016).




Figure 4. *Paratarrasius hibbardi*, a tarrasiiformes Actinopterygian fish from the Bear Gulch Limestone. J Horner photo, University of Montana specimen.

among the most speciose of the lobe-fin fishes (Sarcopterygii).

The fishes come in a wide variety of body shapes, some deep-bodied and laterally compressed, indicative of living high in the water column (e.g., Lund, 1990, 2000), and others dorso-ventrally flattened, indicative of being bottom dwellers (Lund and Zangerl, 1974).

The earliest known lamprey (Janvier and Lund, 1983) is found here, as is a spiny-finned fish called an acanthodian (Zidek, 1980). Some shark species clearly reveal their sexual dimorphic morphologies, the male *Falcatus falcatus*, for example, sporting a large dorsal spine (Lund, 1985). There is also a large stethacanthid shark named *Stethacanthus altonensis* that probably reached 5 ft in length, and had a large, dorsal, comb-like structure (Lund, 1974). There are specimens that show color patterns, last meals, and reproductive strategies (Grogan and Lund, 1995).

The Bear Gulch Bay teemed with a diverse variety of taxa (fig. 5), many of which are not preserved in any other location on earth (e.g., Lund and Lund, 1984; Lund and Grogan, 2004; Mickle and others, 2009). The Bear Gulch Limestone is arguably the most important Paleozoic fossil-bearing unit in the world.

Pennsylvanian and Permian rocks in Montana have not produced any described vertebrate remains.

(3) MESOZOIC VERTEBRATES

The marine Dinwoody Formation and the terrestrial Chugwater Formation, both deposited during the Triassic Period in Montana, have yet to yield vertebrate specimens, although fossils do occur in these formations in Wyoming.

a. Middle Jurassic (Callovian: 166–163 Ma) Sundance Formation, Hulett Member

A sliver of the Sundance Formation, deposited in the Sundance Sea, is exposed in south-central Montana (Carbon County). The Sundance Formation, primarily exposed in Wyoming, is equivalent to the Swift and Rierdon Formations of the marine Ellis Group in Montana (Parcell and Williams, 2005). To date, fishes reported from the Montana part of the Sundance Formation are referable only to *Hulettia americana*, although these beds have yet to be extensively sampled, and other taxa are found in Wyoming (see Schaeffer and Patterson, 1984).

Along the northern edge of the Sundance Sea, in tidal flat deposits located on the Montana–Wyoming border, enigmatic footprints have been reported (Harris and Lacovara, 2010).

No vertebrate remains have been described from the marine Jurassic Ellis Group.

Table 1. Vertebrate Paleontological Holotypes from Montana (not comprehensive).

```
(1) Paleozoic Vertebrates
       a. Early Devonian (Emsian: 407-397 Ma) Beartooth Butte Formation
               No Montana Holotypes: Antiarch and arthrodire indeterminate taxa (see Fiorillo, 2000).
       b. Late Mississippian (Serpukhovian: 330.9–323.2 Ma; IUGS, 2020) Bear Gulch Limestone
               (Fergus County) (List from Lund and Grogen, 2013)
               Chordata Incertae Sedis
                        Typhloesus wellsi Melton et Scott, 1973
               i. Agnatha (jawless fish)
                       Hardistiella montanensis Janvier et Lund, 1983
               ii. Acanthodii (spiny fish)
                       Acanthodes lundi Zidek, 1980
               iii. Chondrichthyes (sharks)
                       Bealbonn rogaire Lund et Grogan, 2004
                       Gregorius rexi Lund et Grogan, 2004
                       Srianta dawsoni Lund et Grogan, 2004
                       Srianta srianta Lund et Grogan, 2004
                       Debeerius ellefseni Grogan et Lund. 2000
                       Heteropetalus elegantulus Lund, 1977b
                       Belantsea montana Lund, 1989
                       Harpacanthus fimbriatus Lund et Grogan, 2004
                       Delphvodontos dacriformes Lund, 1980
                       Harpagofututor volsellorhinus Lund, 1982
                       Echinochimaera meltoni Lund, 1977a
                       Echinochimaera snyderi Lund, 1988
                       Traquairius agkistrocephalus Lund et Grogan, 1997a
                       Traquairius spinosus Lund et Grogan, 1997b
                       Traquairius nudus Lund et Grogan 1997b
                       Polyrhizodus digitatus Lund, 1983
                       Netsepoye hawesi Lund, 1989
                       Siksika ottae Lund, 1989
                       Obruchevodus griffithi Grogan et al., 2014
                       Fissodopsis robustus Lund et al., 2014
                       Petalorhynchus beargulchensis Lund 1989
                       Janassa clarki Lund, 1989
                       Rainerichthys zangerli Grogan et Lund, 2009
                       Papilionichthys stahlae Grogan et Lund, 2009
                       Damocles serratus Lund, 1986
                       Falcatus falcatus Lund, 1985
                       Orestiacanthus fergusi Lund, 1984
                       Stethacanthus productus Lund, 1984
                       Squatinactis montanus Lund et Zangerl, 1974
                       Thrinacoselache gracia Grogen et Lund, 2008
               iv. Osteichthyes (bony fish)
                       Paratarrasius hibbardi Lund et Melton, 1982
                       Discoserra pectinodon Lund, 2000
                       Guildavichthys carnegiei Lund, 2000
                       Aesopichthys erinaceus Poplin et Lund, 2000
                       Cyranorhis bergeraci Lund et Poplin, 1997
                       Kalops monophrys Poplin et Lund, 2002
                       Kaplops diophrys Poplin et Lund, 2002
                       Proceramala montanensis Poplin et Lund, 2000
                       Wendyichthys dicksoni Lund et Poplin, 1997
                       Wendyichthys lautreci Lund et Poplin, 1997
                       Allenypterus montanus Lund et Lund, 1984
                       Caridosuctor populosum Lund et Lund, 1984
                       Hadronector donbairdi Lund et Lund, 1984
                       Polyosteorhynchus beargulchensis Lund et Lund, 1984
                       Lochmocercus aciculodontus Lund et Lund, 1984
                       Lineagruan judithi Mickle et al., 2009
                       Lineagruan snowyi Mickle et al., 2009
                       Beagiacus pulcherrimus Mickle et al., 2009
                       Paphosiscus circulocaudus Grogan et Lund, 2015
                       Paphosiscus scalmocristus Grogan et Lund, 2015
```

(2) Mesozoic Vertebrates a. Middle Jurassic (Callovian: 166–163 Ma) Sundance Formation, Hulett Member No Montana Holotypes: Hulettia americana (Eastman, 1899) see Schaeffer and Patterson, 1984 b. Late Jurassic (Tithonian-Kimmerigian: 156-146 Ma) Morrison Formation Suuwassea emilieae Harris et Dodson, 2004 c. Early Cretaceous (Aptian-Albian: 120–110 Ma) Kootenai Formation Toxolophosaurus cloudi Olson, 1960 d. Early Cretaceous (Aptian-Albian: 120-110 Ma) Cloverly Formation Ceratodus frazieri Ostrom, 1970 Paramacellodus keebleri Nydam et Cifelli, 2002 Ptilotodon wilsoni Nydam et Cifelli, 2002 Deinonychus antirrhopus Ostrom, 1969 Tenontosaurus tilletti Ostrom, 1970 Zephyrosaurus schaffi Sues, 1980 Sauropelta edwardsorum Ostrom, 1970 Tatankacephalus coonevorum* Parsons et Parsons, 2009 Microvenator celer Ostrom, 1970 Aquilops americanus Farke et al., 2014 Rugocaudia cooneyi* Woodruff, 2012 Gobiconodon ostromi Jenkins Jr. et Schaff, 1988 Argaliatherium robustum Cifelli et Davis, 2015 Carinalestes murensis Cifelli et Davis, 2015 Montanalestes keeblerorum Cifelli, 1999 Oklatheridium wiblei Cifelli et Davis, 2015 e. Middle Cretaceous (Albian-Cenomanian: 103-98 Ma) Thermopolis Shale Edgarosaurus muddi Druckenmiller, 2002 f. Late Cretaceous (Cenomanian: 95 Ma) Blackleaf Formation. Oryctodromeus cubicularis Varricchio et al., 2007 g. Late Cretaceous (Campanian: 80-74 Ma) Two Medicine Formation i. Lower lithofacies Cerasinops hodgkissi Chinnery et Horner, 2007 Acristavus gagslarsoni Gates et al., 2011 Gryposaurus latidens Horner, 1992 ii. Middle lithofacies Magnuviator ovimonsensis DeMar et al., 2017 Maiasaura peeblesorum Horner et Makela, 1979 Orodromeus makelai Horner et Weishampel, 1988 Bambiraptor feinbergi Burnham et al., 2000 iii. Upper lithofacies Daspletosaurus horneri Carr et al., 2017 Palaeoscincus rugosidens* Gilmore, 1930 Brachyceratops montanensis Gilmore, 1914 Achelousaurus horneri Sampson, 1994 Einiosaurus procurvicornis Sampson, 1995 Rubeosaurus ovatus McDonald et Horner, 2010 Oohkotokia horneri* Penkalski, 2013 Prenoceratops pieganensis Chinnery, 2004 Hypacrosaurus stebingeri Horner et Currie, 1994 Prosaurolophus blackfeetensis* Horner, 1992 Glishades ericksoni* Prieto-Marguez, 2010 Avisaurus gloriae Varricchio et Chiappe, 1995 Piksi barbaruina Varricchio, 2002 (See: Agnolin & Varricchio, 2012) Montanazhdarcho minor Padian et al., 1995 h. Late Cretaceous (Campanian: 78 Ma) Claggett Shale Hesperornis montana Shufeldt, 1915 i. Late Cretaceous (Campanian: 79-74.9 Ma) Judith River Formation Lepidotus occidentalis Leidy, 1856 Lepidotus haydeni* Leidy, 1856 Myledaphus bipartitus Cope, 1876 Chiloscyllium missouriensis Case, 1979 Psammorhvnchus Iongipinnis Grande, 2006 Scapherpeton tectum Cope, 1876

Table 1—Continued.

Scapherpeton laticolle* Cope, 1876 Scapherpeton excisum* Cope, 1876 Scapherpeton favosum* Cope, 1876 Hemitrypus jordanianus* Cope, 1876 Nezpercius dodsoni Blob et al., 2001 Deinosuchus hatcheri Holland, 1909 Compsemys variolosus Cope, 1876 Compsemy imbricarius Cope, 1876 Polythorax missuriensis Cope, 1876 Champsosaurus profundus Cope, 1876 Champsosaurus annectens Cope, 1876 Champsosaurus brevicollis Cope, 1876 Champsosaurus vaccinsulensis Cope, 1876 Troodon formosus Leidy, 1856 Paronychodon lacustris Cope, 1876 Deinodon horridus* Leidy, 1856 Zapsalis abradens* Cope, 1876 Aublysodon mirandus* Leidy, 1856 Palaeoscincus costatus* Leidy, 1856 Trachodon mirabilis* Leidy, 1856 Pteropelyx grallipes* Cope, 1889 Diclonius calamaris* Cope, 1876 Diclonius pentagonius* Cope, 1876 Diclonius perengulatus* Cope, 1876 Dysganus peiganus* Cope, 1876 Dysganus bicarinatus* Cope, 1876 Dysganus haydenianus* Cope, 1876 Dysganus encaustus* Cope, 1876 Ceratops montanus* Marsh, 1888 Avaceratops lammersi Dodson, 1986 Mercuriceratops gemini Ryan et al., 2014 Judiceratops tigris Longrich, 2013 Medusaceratops lokii Ryan et al., 2010 Spiclypeus shipporum Mallon et al., 2016 Probrachylophosaurus bergei Freedman Fowler et Horner, 2015 Brachylophosaurus goodwini* Horner, 1988 Zuul crurivastator Arbour et Evans, 2017 Cimexomys judithae Sahni, 1972 Cimexomys magnus Sahni, 1972 Cimolomys clarki Sahni, 1972 Pediomys clemensi Sahni, 1972 Alphadon halleyi Sahni, 1972 Gypsonictops lewisi Sahni, 1972 j. Late Cretaceous (Campanian-Maastrichtian: 70.5 Ma) Bearpaw Formation Plioplatecarpus peckensis Cuthbertson et Holmes, 2015 k. Late Cretaceous (Maastrichtian: 72-66 Ma) St. Mary River Formation Montanaceratops cerorhynchos Brown et Schlaikjer, 1942 Paracimexomys propriscus Hunter et al., 2010 Nidimys occultus Hunter et al., 2010 Leptalestes toevsi Hunter et al., 2010 I. Late Cretaceous (Maastrichtian: 66.8-66 Ma) Hell Creek Formation Paleopsephurus wilsoni MacAlpin, 1947 Protoscaphirhynchus squamosus Wilimovsky, 1956 Phyllodus paulkatoi Estes et Hiatt, 1978 Melvius thomasi Bryant, 1987 Paranecturus garbanii Demar, 2013 Obamadon gracilis Longrich, 2013 Stygiochelys estesi Gaffney et Hiatt, 1971 Emarginachelys cretacea Whetstone, 1978 Brachychampsa montana Gilmore, 1911 Tyrannosaurus rex Osborn, 1905 Trierarchuncus prairiensis Fowler et al., 2020 Nanotyrannus lancensis* (Gilmore, 1946) Triceratops maximus* Brown, 1933

Uarosaurus olsoni* CoBabe et Fastovskv. 1987

Ankylosaurus magniventris Brown, 1908 Bugenasaura garbanii* (Galton, 1995) Pachycephalosaurus grangeri Brown et Schlaikjer, 1942 Stygimoloch spinifer* Galton et Sues, 1983 Stenotholus kohleri* Giffin et al., 1987 Sphaerotholus buchholtzae* Williamson et Carr, 2002 Acheroraptor temertyorum Evans et al., 2013 Belonoolithus garbani Jackson et Varricchio, 2016 Avisaurus archibaldi Brett-Surman et Paul, 1985 Neoplagiaulax burgessi Archibald, 1982 Essonodon browni Simpson, 1927 Meniscoessus borealis* Simpson, 1927 Ectoconodon montanensis Simpson, 1927 Glasbius twitchelli Archibald, 1982 Protungulatum coombsi Archibald et al., 2011

(3) Cenozoic Vertebrates

a. Paleocene (66-55 Ma)

i. Puercan (Early Paleocene: 66-63.3 Ma) Tullock (incl. Bug Creek anthills fauna) and Ludlow Members of the Fort Union Formation, and Simpson Quarry in the Bear Formation (Crazy Mtn. Basin) Polyodon tuberculata Grande et Bemis, 1991 Lisserpeton bairdi Estes, 1965 Derrisemys sterea Hutchison, 2009 Plastomenoides tetanetron Hutchison, 2009 Atoposemys entopteros* Hutchison, 2013 Cimexomys hausoi Archibald, 1982 Cimexomys minor Sloan et Van Valen, 1965 Mesodma garfieldensis* Archibald, 1982 Neoplagiaulax nelsoni Sloan, 1987 Acheronodon garbani Archibald, 1982 Stygimys kuszmauli Sloan et Van Valen, 1965 Catopsalis joyneri Sloan et Van Valen, 1965 Catopsalis waddleae Buckley, 1995 Taeniolabis lamberti Simmons, 1987 Peradectes minor Clemens, 2006 Thylacodon montanensis Williamson et al., 2012 Prodiacodon crustulum Novacek, 1977 Procerberus formicarum Sloan et Van Valen, 1965 Procerberus plutonis Van Valen, 1978 Crustulus fontanus Clemens, 2017 Leptacodon proserpinae Van Valen, 1978 Purgatorius ceratops Van Valen et Sloan, 1965 Purgatorius janisae Van Valen, 1994 Purgatorius unio Van Valen et Sloan, 1965 Ursolestes perpetior Fox et al., 2015 Pandemonium dis Van Valen, 1994 Protungulatum donnae Sloan et Van Valen, 1965 Protungulatum gorgun Van Valen, 1978 Protungulatum mckeeveri Archibald, 1982 Protungulatum sloani Van Valen, 1978 Oxyprimus erikseni Van Valen, 1978 Chriacus calenancus Van Valen, 1978 Thangorodrim thalion* Van Valen, 1978 Ragnarok engdahli Archibald, 1982 Ragnarok harbichti* Van Valen, 1978 Haplaletes and akupensis Van Valen, 1978 Mimatuta morgoth Van Valen, 1978 Tinuviel eurydice Van Valen, 1978 Eoconodon nidhoggi Van Valen, 1978 Eoconodon hutchisoni Clemens, 2011

Table 1—Continued.

ii. Torrejonian (Middle Paleocene: 63.3-60.2 Ma) Lebo Member of the Fort Union Formation (Gidley and Silberling Quarries of the Crazy Mtn. Basin, Bear Formation, and Medicine Rocks of southeastern Montana) Polyodon tuberculata Bryant, 1989 Ammobatrachus montanensis Gilmore, 1928 Plastomenoides lamberti Hutchison, 2009 Ptilodus gidleyi Simpson, 1935 Ectypodus russelli Simpson, 1935 Mesodma pygmaea Sloan, 1987 Ptilodus aracilis Gidlev, 1909 Ptilodus sinclairi Simpson, 1935 Ectypodus grangeri Simpson, 1935 Ectypodus aphronorus Sloan, 1987 Ectypodus szalavi Sloan, 1981 Ectypodus silberlingi Simpson, 1935 Ptilodus montanus Douglass, 1908d Ptilodus douglassi Simpson, 1935 Baiotomeus lamberti Krause, 1987 Eucosmodon sparsus Simpson, 1937 Parectypodus iepseni Simpson, 1935 Stilpnodon simplicidens Simpson, 1935 Leptonysson basiliscus Van Valen, 1967 Prodiacodon concordiarcensis Simpson, 1935 Prodiacodon furor Novacek, 1977 Myrmecoboides montanensis Gidley, 1915 Emperodon acmeodontoides* Simpson, 1935 Gelastops parcus Simpson, 1935 Avunculus didelphodonti Van Valen, 1966 Jepsenella praepropera Simpson, 1940 Pantolambda intermedius Simpson, 1935 Pantomimus leari Van Valen, 1967 Coriphagus montanus Douglass, 1908d Aphronorus fraudator Simpson, 1935 Palaeosinopa diluculi* Simpson, 1935 Didymictis tenuis Simpson, 1935 Ictidopappus mustelinus Simpson, 1935 Didymictis microlestes Simpson, 1935 Leptacodon ladae Simpson, 1935 Mckennatherium libitum* Van Valen, 1965 Leptacodon munusculum Simpson, 1935 Pronothodectes matthewi Gidley, 1923 Palaechthon alticuspis Gidley, 1923 Palaechthon minor Gidley, 1923 Megopterna minuta Douglass, 1908d Picrodus silberlingi Douglass, 1908d Paromomys depressidens Gidley, 1923 Paromomys farrandi Clemens et Wilson, 2009 Paromomys maturus Gidley, 1923 Elpidophorus minor Simpson, 1937 Eudaemonema cuspidata Simpson, 1935 Elphidotarsius florencae Gidley, 1923 Tricentes latidens* Simpson, 1935 Spanoxyodon latrunculus* Simpson, 1935 Metachriacus provocator* Simpson, 1935 Metachriacus punitor Simpson, 1935 Chriacus pusillus* Simpson, 1935 Chriacus pugnax Simpson, 1935 Prothryptacodon furens Simpson, 1935 Mimotricentes angustidens Simpson, 1937 Deuterogonodon montanus Simpson, 1935 Neoclaenodon latidens Gidley, 1919 Neoclaenodon montanensis Gidley, 1919 Neoclaenodon silberlingi Gidlev, 1919 Claenodon vecordensis* Simpson, 1935

Litomylus dissentaneus Simpson, 1935 Haplaletes disceptatrix Simpson, 1935 Litaletes disjunctus Simpson, 1935 Ellipsodon aquilonius* Simpson, 1935 Tetraclaenodon symbolicus* Simpson, 1935

iii. Tiffanian (Late Paleocene: 60.2-56.0 Ma) Tongue River Member of the Fort Union Formation, the Douglass and Scarritt Quarries in the Bear Formation (Crazy Mtn. Basin), and the Melville Formation Ectypodus hunteri Simpson, 1936 Neoplagiaulax donaldorum Scott et Krause, 2006 Paleotomus senior Van Valen, 1967 Palaeosinopa senior Simpson, 1937 Apator asaphes Simpson, 1936 Deltatherium durini Van Valen, 1978 Bessoecetor thomsoni* Simpson, 1936 Palaeosinopa simpsoni* Van Valen, 1967 Litolestes notissimus Simpson, 1936 Plesiadapis anceps Simpson, 1936 Plesiadapis praecursor Gingerich, 1975 Tetonius rex Gidley, 1923 Elpidophorus patratus* Simpson, 1936 Carpodaptes hazelae Simpson, 1936 Gingerichia geoteretes Zack et al., 2005 Gidleyina montanensis* Simpson, 1935 Gidleyina silberlingi* Simpson, 1935 Tetraclaenodon superior* Simpson, 1935 Lithornis celetius Houde, 1988 Lithornis plebius Houde, 1988 iv. Clarkforkian (Latest Paleocene: 56.0-55.5 Ma) Eagle Mine in the upper Bear Formation Protentomodon ursirivalis Simpson, 1928 Leipsanolestes siegfriedti Simpson, 1928 Planetetherium mirabile Simpson, 1928 Carpolestes nigridens Simpson, 1928 Thryptacodon pseudarctos Simpson, 1928 Parapheliscus bjorni* Van Valen, 1967

b. Eocene (55.0-33.7 Ma)

i. Uintan (Middle Eocene: 46.3–39.7 Ma) *Microparamys solis* Dawson et Constenius, 2018 *Tarkadectes montanensis* McKenna, 1990 *Desmatotherium kayi* Hough, 1955

 ii. Duchesnean (Middle Eocene: 39.7–37.0 Ma) Mytonolagus ashcrafti Fostowicz-Frelik et Tabrum, 2009 Spurimus hoffmani Korth et Tabrum, 2017 Metanoiamys norejkoi Korth et Tabrum, 2017 Macrotarsius montanus Clark, 1941

iii. Chadronian (Late Eocene: 37.0-33.7 Ma)

Helodermoides tuberculatus Douglass, 1903 Glyptosaurus montanus* Douglass, 1908c Didelphidectes pumilis Hough, 1961 Peratherium donohoel* Hough, 1961 Peratherium titanelix Matthew, 1903 Ictops acutidens Douglass, 1902 Ictops intermedius* Douglass, 1905 Ictops major Douglass, 1905 Ictops montanus Douglass, 1905 Ictops tenuis* Douglass, 1905 Ictops thomsoni Matthew, 1903 Palaeolagus brachyodon Matthew, 1903 Palaeolagus temnodon Douglass, 1902 Ischyromys douglassi Black, 1968 Table 1—*Continued.*

Ischyromys veterior Matthew, 1903 Sciurus (Prosciurus) vetustus Matthew, 1903 Dakotallomys whitei Korth, 2012 Sciurus jeffersoni Douglass, 1902 Pipestoneomys bisulcatus Donohoe, 1956 Eumys minor* Douglass, 1902 Aulolithomys bounites Black, 1965 Gymnoptychus minimus Matthew, 1903 Namatomys lloydi Black, 1965 Montanamus bjorki Ostrander, 1983 Yoderimys burkei Black, 1965 Pseudocylindrodon medius Burke, 1938 Pseudocylindrodon neglectus Burke, 1935 Ardynomys occidentalis Burke, 1936 Cylindrodon fontis Douglass, 1902 Dolocylindrodon rahnensis Korth et Tabrum, 2016 Dolocylindrodon vukae Korth et Tabrum, 2016 Xenotherium unicum Douglass, 1905 Hyaenodon minutus* Douglass, 1902 Bunaelurus infelix* Matthew, 1903 Cynodictis paterculus* Matthew, 1903 Parictis (Subparictis) montanus Clark et Guensburg, 1972 Centetodon kuenzii Lillegraven et Tabrum, 1983 Micropternodus borealis Matthew, 1903 Kentrogomphios strophensis White, 1954 Cryptoryctes kayi Reed, 1954 Apternodus baladontus Asher et al., 2002 Apternodus mediaevus Matthew, 1903 Domnina thompsoni Simpson, 1941 Stibarus montanus Matthew, 1903 Agriochoerus maximus Douglass, 1902 Agriochoerus minimus Douglass, 1902 Bathygenys alpha Douglass, 1902 Limnenetes anceps Douglass, 1902 Limnenetes platyceps Douglass, 1902 Montanatylopus matthewi Prothero, 1986 Leptotragulus profectus Matthew, 1903 Trigenicus socialis* Douglass, 1903 Pipestoneia douglassi Tabrum et Metais, 2007 Mesohippus latidens Douglass, 1903 Mesohippus montanensis* Osborn, 1904 Mesohippus portentus* Douglass, 1908b Triplopides rieli Radinsky, 1967

c. Oligocene (33.7-23.8 Ma)

i. Orellan (Early Oligocene: 33.7-32.0 Ma) Pseudallomys nexodens Korth, 1992 Brachygaulus leistneri Korth et Tabrum, 2011 Brachygaulus nicholsi Korth et Tabrum, 2011 Brachygaulus xerobothrus Korth et Tabrum, 2011 Eumys cricetodontoides White, 1954 Eumys latidens* White, 1954 Eumvs spokanensis* White, 1954 Scottimus longiquus Korth, 1981 Paradjidaumo spokanensis White, 1954 Heliscomys gregoryi* Wood, 1933 Hyaenodon montanus Douglass, 1902 Oreodon robustum* Douglass, 1902 Eucrotaphus helenae* Douglass, 1902 Oreodon macrorhinus* Douglass, 1903 Schizotheroides parvus Hough, 1955 Anchitherium agreste Leidy, 1873 Hyrachyus priscus* Douglass, 1903 Colodon cingulatus Douglass, 1902

ii. Arikareean (Early Oligocene to Early Miocene: 30.0-18.8 Ma) Testudo copei Koerner, 1940 Megalagus dawsoni Black, 1961b Nialarodon blacki Rensberger, 1981 Niglarodon koerneri Black, 1961b Niglarodon loneyi Rensberger, 1981 Niglarodon progressus Rensberger, 1981 Eutypomys montanensis Wood et Konizeski, 1965 Eumvs eliensis Black, 1961b Gregorymys montanensis Hibbard et Keenmon, 1950 Mesocyon drummondanus* Douglass, 1903 Cynodesmus thooides Scott, 1893 Stenoechinus tantalus Rich et Rasmussen, 1973 Proscalops intermedius Barnosky, 1982 Kukusepasutanka schultzi Macdonald, 1956 Arretotherium acridens Douglass, 1902 Cyclopidius loganensis* Koerner, 1940 Promerycochoerus grandis Douglass, 1907a Promerycochoerus hatcheri* Douglass, 1907a Promerycochoerus hollandi* Douglass, 1907a Promerycochoerus minor* Douglass, 1903 Mesoreodon chelonyx Scott, 1893 Mesoreodon danai* Koerner, 1940 Mesoreodon intermedius* Scott, 1893 Mesoreodon latidens* Douglass, 1907a Mesoreodon longiceps Douglass, 1907b Eucrotaphus montanus* Douglass, 1907a Mesoreodon wheeleri* Koerner, 1940 Eporeodon meagherensis* Koerner, 1940 Ticholeptus bannackensis Douglass, 1907a Ticholeptus brachymelis* Douglass, 1907b Ticholeptus breviceps Douglass, 1907a Leptomeryx transmontanus Douglass, 1903 Pronodens silberlingi Koerner, 1940 d. Miocene (23.8-5.3 Ma) i. Hemingfordian (Early Miocene: 18.8-16.0 Ma) Sciurus angusticeps Matthew et Mook, 1933 Steneofiber hesperus Douglass, 1902 Paciculus montanus Black, 1961b Dikkomys woodi Black, 1961b Mookomys altifluminis Wood, 1931 Brachyerix macrotis Matthew et Mook, 1933 ii. Barstovian (Middle Miocene: 16.0–12.4 mya) Ogmophis arenarum Douglass, 1903 Ansomys hepburnensis Hopkins, 2004 Trilaccogaulus bettae Sutton et Korth, 1995 Mylagaulus pristinus Douglass, 1903 Mylagaulus proximus* Douglass, 1903 Sciurus angusticeps Matthew et Mook, 1933 Palaearctomys macrorhinus* Douglass, 1903 Palaearctomys montanus Douglass, 1903 Sciurus arctomyoides Douglass, 1903 Spermophilus (Otospermophilus) jerae Sutton et Korth, 1995 Steneofiber montanus Scott, 1893 Steneofiber complexus* Douglass, 1902 Steneofiber hesperus Douglass, 1902 Euroxenomys inconnexus Sutton et Korth, 1995 Paciculus montanus Black, 1961b Cotimus alicae Black, 1961a Copemys lindsayi Sutton et Korth, 1995 Dikkomys woodi Black, 1961b Peridiomys halis Sutton et Korth, 1995 Mookomys thrinax Sutton et Korth, 1995

Table 1—*Continued*.

Perognathoides madisonensis Dorr, 1956 Perognathus ancenensis Sutton et Korth, 1995 ?Canis anceps* Scott, 1893 Aelurodon brachygnathus Douglass, 1903 Aelurodon montanensis Wang et al., 2004 Dinocyon ossifragus Douglass, 1903 Mustela minor* Douglass, 1903 Martes kinseyi Gidley, 1927 Hypsoparia bozemanensis* Dorr. 1954 Parvericius montanus Koerner, 1940 Brachyerix macrotis Matthew et Mook, 1933 Mesoscalops montanensis Barnosky, 1981 Talpa? platybrachys Douglass, 1903 Ancenycteris rasmusseni Sutton et Genoways, 1974 Hesperhys vagrans Douglass, 1903 Cyclopidius incisivus* Scott, 1893 Cyclopidius quadratus* Koerner, 1940 Promerycochoerus grinnelli* Koerner, 1940 Promerycochoerus thorpei* Koerner, 1940 Mervcoides cursor Douglass, 1907a Merycochoerus compressidens Douglass, 1901 Merychyus smithi Douglass, 1903 Poatrephes paludicola* Douglass, 1903 Merycochoerus altiramus Douglass, 1901 Merycochoerus elrodi Douglass, 1901 Merycochoerus laticeps Douglass, 1900 Merycochoerus madisonius Douglass, 1901 Procamelus lacustris* Douglass, 1899 Procamelus elrodi Douglass, 1908e Procamelus madisonius* Douglass, 1899 Protolabis montanus Douglass, 1899 Gomphotherium serus Douglass, 1899 Cosoryx agilis* Douglass, 1899 Blastomeryx antilopinus Scott, 1893 Blastomeryx borealis Cope, 1877 Cranioceras kinseyi* Frick, 1937 Palaeomeryx americanus Douglass, 1899 Palaeomeryx madisonius* Douglass, 1899 Achitherium (sic) minimus Douglass, 1899 Anchitherium equinum Scott, 1893 Desmatippus crenidens Scott, 1893 Altippus taxus Douglass, 1908b Merychippus missouriensis Douglass, 1908b Aphelops ceratorhinus* Douglass, 1903 Aphelops montanus* Douglass, 1908a

*Species challenged or no longer considered valid.

Note. Please see Smith and others, volume 1, for Quaternary vertebrate fossils.




Figure 5. Depiction of the marine environment preserved in the Bear Gulch Limestone. The large shark is *Stethacanthus altonensis*, and a pair of *Falcatus falcatus* swim above it. Art by Kari Scannella, with permission.



Figure 6. Paleogeographic map showing North America as it may have looked during the Late Jurassic. Note the embayment reaches northern Montana and the Williston Basin. From Blakey, https://deeptimemaps.com, with permission (Blakey, 2016).

b. Late Jurassic (Tithonian–Kimmerigian: 156–146 Ma) Morrison Formation

The Morrison Formation of Montana is described as an anastomosed fluvial system deposited on a

regressing distal coastal plain (Cooley and Schmitt, 1998). At this time the seaway was regressing to the north and west of southern Montana (fig. 6). Outcrops of the Morrison Formation are sparse in Montana, mostly exposed around the peripheries of mountain ranges, and most often covered by vegetation.

The Morrison Formation in Montana has produced a significant collection of dinosaur remains, but only one holotype, a sauropod named Suuassea emilieae Harris et Dodson, 2004. Suuassea has most recently been confirmed as a member of the sauropod family Dicraeosauridae (Tschopp and others, 2015). Besides Suuassea, other sauropods described from Montana include Camarasaurus (Woodruff and Foster, 2017), Diplodocus (Woodruff and others, 2018; fig. 7), and Amphicoelias (Wilson and Smith, 1996). The stegosaurid *Hesperosaurus miosi* has also been recently described from Park County (Maidment and others, 2018). Unfortunately, the stratigraphic relationships of the various localities in Montana have not been established, nor have their relationships with other localities in the west (Turner and Peterson, 1999). The non-dinosaurian vertebrate fauna has also not vet been described.



Figure 7. Diplodocid (sauropod) bones from the Morrison Formation of Park County. Museum of the Rockies photo, with permission.

Horner and Hanson: Vertebrate Paleontology

Most of the Morrison vertebrate fossils are found as associated skeletons, often with skulls, in the anastomosing channel deposits, but the Mother's Day Site, located in Carbon County, is a bonebed primarily composed of disarticulated elements in a muddy siltstone. Multiple individuals of diplodocid dinosaurs are represented (Myers and Storrs, 2007), possibly revealing aggregate, behavioral characteristics.

c. Early Cretaceous (Aptian–Albian: 120–110 Ma) Kootenai Formation

Disconformably overlying the Morrison Formation in Montana is the Kootenai Formation in the western parts of the State, and the Cloverly Formation in the central and south-central parts. The Kootenai was deposited in the Cordilleran foreland basin, and consists primarily of sediments deposited in fluvial and fluvio-lacustrine environments (DeCelles, 1986; fig. 8). One vertebrate, *Toxolophosaurus cloudi*, a sphenodontid lizard-like reptile, has been described from

the Kootenai Formation in Silver Bow County (Olson, 1960).

d. Early Cretaceous (Aptian–Albian: 120– 110 Ma) Cloverly Formation

The Cloverly Formation has been interpreted as a facies of the Kootenai Formation in south-central Montana, and consists primarily of braided stream deposits (Moberly, 1960). The Cloverly Formation, exposed best in Carbon and Wheatland Counties, produces an extensive vertebrate fauna that Oreska and colleagues (2013) describe as including a variety of fishes of both osteichthyes and chondrichthyes, amphibians, squamates, testudines, crocodilians, dinosaurs, and mammals (table 1). The dinosaurs, which dominate the fauna, were described initially by Ostrom (1969, 1970), and include the theropod Deinonychus antirrhopus, the coelurosaurian dinosaur that Ostrom (1969) highlighted in his study on the origin of birds (Ostrom, 1976). The Cloverly Formation of Montana has also produced an articulated specimen of the plant-eating dinosaur Tenontosaurus tilletti (fig. 9) thought to have been brought down by a group of Deinonychus (Maxwell and Ostrom, 1995), and offering the best evidence to date that dromaeosaurs might have been "pack hunters." The Cloverly of Montana is also the unit from which the best-known North American, Lower Cretaceous ceratopsian, Aquilops



Figure 8. Paleogeographic map showing North America as it may have looked during the Early Cretaceous. The western prong embayment extending into Montana was lake-like. From Blakey, https://deeptimemaps.com, with permission (Blakey, 2016).



Figure 9. The skull of *Tenontosaurus tilletti* from the Cloverly Formation of Carbon County. Museum of the Rockies photo, with permission.

americanus, is found (Farke and others, 2014), providing the earliest evidence of dinosaur migrations between Asia and North America. Dinosaurian egg remains and neonate bones are not uncommon in the Cloverly (Maxwell and Horner, 1994), and suggest the paleolandscape was conducive for nesting.

Rare, triconodont mammals are also described from the Montana beds (Jenkins and Schaff, 1988; Cifelli and others, 1998; Cifelli, 1999; table 1). *Gobiconodon ostromi* (Jenkins and Schaff, 1988) is represented by nearly complete skeletons, a rarity for this time period, and significantly, *Montanalestes keeblerorum* (Cifelli, 1999) is currently the earliest eutherian mammal known from North America.

e. Middle Cretaceous (Albian–Cenomanian: 103–98 Ma) Thermopolis Shale of the Colorado Group

Porter and others (1993) and Lash (2011) state that the Thermopolis Shale or Formation overlies the Kootenai Formation in south-central Montana, although this is also the area where the Cloverly Formation was recognized and described (see Moberly, 1960; Ostrom, 1970). Regardless, the Thermopolis Formation is represented primarily by marine black shale laid down along the western edge of the Western Interior Seaway (in Montana and Wyoming; fig. 10) that extended from the Gulf of Mexico to the Arctic Ocean. The Thermopolis Formation is overlain by the Mowry Shale (Lash, 2011). Lash describes a fossil zone at the bottom of the upper Thermopolis Member, a unit described by Porter and others (1993) as the Muddy Sandstone. Within the fossil zone Lash reported disarticulated remains of fishes (Osteichthyes and Chondrichthyes), testudines, plesiosaurs, and crocodilians, including an articulated marine crocodile (Lash, 2011). The sole described Holotype from the Montana part of the Thermopolis Formation is a polycotylid plesiosaur named *Edgarosaurus muddi* found in Carbon County (Druckenmiller, 2002).

f. Late Cretaceous (Cenomanian: 95 Ma) Blackleaf Formation

Overlying the Kootenai Formation in central and southwestern Montana is the Blackleaf Formation, which yields few vertebrate remains from its central locations, but a unique dinosaur from localities in the southwestern part of the State (Beaverhead County), very near the Idaho border. *Oryctodromeus cubicularis*, a "hypsilophodontid" dinosaur, was discovered to have nested in underground dens (Varricchio and others, 2007). This is the first dinosaur confirmed to have burrowed. A life restoration of *Orytodromeus* and its young in a burrow is on display in the Hall of Giants at the Museum of the Rockies in Bozeman. Other described taxa from this formation include a couple crocodilians, including *Bernissartia*, the cryptodiran



Figure 10. Paleogeographic map showing North America as it may have looked during the Middle Cretaceous, and the deposi-tion of the marine Colorado Group. From Blakey, https://deeptimemaps.com, with permission (Blakey, 2016).

turtle *Glyptops*, and two neopterygian fishes (Ullmann and others, 2012). These animals apparently lived within an intermontane basin.

g. Late Cretaceous (Campanian: 80–74 Ma) Two Medicine Formation

During the Late Cretaceous, the Western Interior Seaway underwent a series of three regressive-transgressive pulses that are recorded in foredeep, clastic wedge sediments exposed along the eastern front of the cordillera (fig. 11). The first regressive terrestrial sequence, following the recession of the marine Colorado transgressive pulse, deposited sediments of the lower Two Medicine Formation proximal to the cordillera, and the Eagle Sandstone more distally. A second transgressive pulse deposited marine shale of the Claggett Formation, which separates the underlying Eagle Sandstone from the overlying terrestrial Judith River Formation. Proximal to the Judith River Formation is the middle lithofacies of the Two Medicine Formation. Overlying the Judith River Formation and the eastern limit of the Two Medicine Formation is the Bearpaw Formation, which represents the third pulse of the seaway. The final regression of the Bearpaw sea from Montana was followed by the deposition of the terrestrial St. Mary River Formation proximal to the cordillera, and the Hell Creek Formation distally.

The Two Medicine Formation is exposed along the Rocky Mountain Front in Glacier, Pondera, Teton, and Lewis and Clark Counties. It is a 650-m-thick wedge of terrestrial sandstones and mudrocks deposited on the western side of the foredeep. The formation is divisible into three lithofacies with distinct faunal elements (see Lorenz and Gavin, 1984; Horner, 1989).

i. The lower lithofacies (top of the lower lithofacies, see fig. 8), dated from ~79 to 80 Ma (Rogers and others, 1993) and best exposed in Teton and Pondera Counties, yields a group of dinosaur taxa that reveal ancestral relationships with more derived taxa from younger sediments. Lower lithofacies dinosaur taxa include the protoceratopsian *Cerasinops* and the hadrosaurids *Avicristatus* and *Gryposaurus latidens* (table 1; Chinnery and Horner, 2007; Gates and others, 2011; Horner, 1992). There is also an undescribed species of *Daspletosaurus* from this horizon that provided information about the digestive tract of tyrannosaurid dinosaurs (Varricchio, 2001), and a provisionally described ceratopsian (Baker and others, 2011). No other taxa have been described.

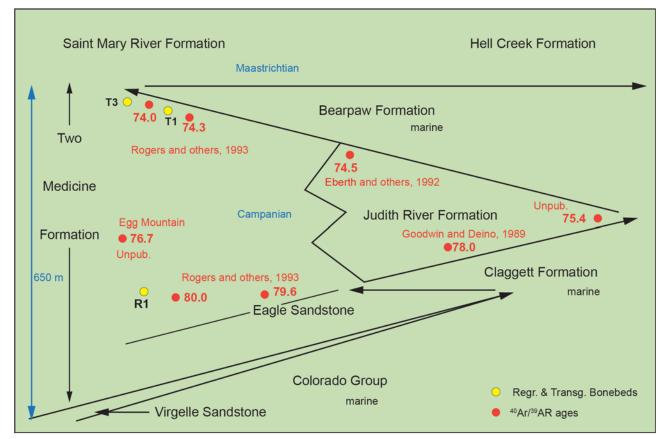


Figure 11. Diagram showing the facies relationships of the Late Cretaceous transgressive-regressive clastic wedge east of the cordillera.

ii. The middle lithofacies dated from ~78-79 Ma and exposed in Teton and Pondera Counties, yields three dinosaur taxa including the "hypsilophodontid" Orodromeus (Horner and Weishampel, 1988), the hadrosaurid Maiasaura (Horner and Makela, 1979; fig. 12), and the troodontid Troodon (see Varricchio and others, 2002). The site that produced the first skeletons of these taxa is the Willow Creek Anticline in Teton County. The 50-m-thick stratigraphic section exposed in the anticline consists of braided and anastomosing stream deposits, mudrocks containing caliche nodules, and lacustrine limestones (Lorenz and Gavin, 1984). The mudrock horizons yield associations of nests referable to Maiasaura, providing clues to dinosaur behavior, including parental care and feeding, colonial nesting, site fidelity, nest construction, and social aggregation, among others (Horner and Makela, 1979; Horner, 1982; Schmitt and others, 2014). The lacustrine sediments have produced an azdarchid pterodactyloid (Padian, 1984). Maiasaura is arguably the most comprehensively known dinosaur (see Woodward and others, 2015) because of the associations of its skeletons, ranging from embryos to full-grown adults, its eggs, nests, coprolites indicating food choice (Chin, 2007), and footprints. Another dinosaur, Troodon formosus, from a lacustrine horizon at the Willow Creek Anticline, is also represented by a plethora of specimens, including eggs, embryos, and skeletons (Varricchio and others, 1999, 2002). The first confirmed dinosaur embryos also came from the Willow Creek Anticline (Horner and Weishampel, 1988),

and are attributed to *Troodon* (Varricchio and others, 2002). *Bambiraptor*, a small saurornitholestine theropod, is also found at this stratigraphic level (Burnham and others, 2000). In addition to the dinosaurs, the mammals *Alphadon* and *Cimexomys*, and a new iguanomorph lizard *Magnuviator ovimonsensis*, have also been described from the Willow Creek Anticline sediments (Montellano, 1988; Montellano and others, 2000; DeMar and others, 2017).

iii. The upper lithofacies (76.5 to 74.5 Ma) is best exposed in Glacier County and yields a very diverse vertebrate fauna, some species apparently indistinguishable from taxa found in the Dinosaur Park Formation of Alberta, and other species new and possibly transitional between Campanian and Maastrichtian taxa (e.g., Horner and others, 1992; Arbour and Currie, 2013; Carr and others, 2017). This upper horizon of the Two Medicine Formation was initially collected by Barnum Brown of the American Museum in New York, around the turn of the 20th century, and a bit later by Charles Gilmore of the Smithsonian Institution. Both early collectors made significant collections, but only Gilmore described new taxa (see Gilmore, 1914). Collection efforts by the Museum of the Rockies during the 1980s produced a wide variety of new taxa (table 1), including three new horned dinosaurs (Sampson, 1995; McDonald and Horner, 2010), and some "new" contested species (Horner, 1992; Prieto-Marquez, 2010; Penkalski, 2013). One new taxon, Hypacrosaurus stebingeri, is represented by eggs, embryos, and a suite of different growth stages, some



Figure 12. The skulls of an adult and juvenile *Maiasaura peeblesorum* (Montana's State Fossil) from the middle lithofacies of the Two Medicine Formation. Museum of the Rockies photo, with permission.

of which are found in extensive bonebeds (Horner and Currie, 1994; Varricchio and Horner, 1993). *Hypacrosaurus stebingeri* is arguably the second most comprehensively represented dinosaur taxon.

In summary, the lower facies of the Two Medicine Formation yields isolated taxa that aid in more clearly understanding the phylogenetic relationships of later Campanian dinosaurs, whereas the middle facies yields nesting grounds and bonebed associations that provide clues to dinosaur behaviors. The upper facies yields both isolated taxa, revealing relationships of some later taxa, and additionally yielding nesting horizons and bonebeds.

h. Late Cretaceous (Campanian: 78 Ma) Claggett Shale

The Claggett Shale represents a trangressive pulse of the marine, Cretaceous intercontinental seaway. The Claggett yields isolated dinosaur remains (Fiorillo, 1990) and has produced a single described bird, *Hesperornis montana* (Shufeldt, 1915).

i. Late Cretaceous (Campanian: 79–74.9 Ma) Judith River Formation

The Judith River Formation is equivalent to the middle lithofacies of the Two Medicine Formation (see fig. 11), and represents the distal part of the regressive-transgressive clastic wedge (Rogers and others, 1993).

The Judith River Formation, exposed at the mouth of the Judith River in Fergus County, produced the first dinosaur fossils described from North America (Leidy, 1856). The specimens had been collected by F.V. Hayden during a geological expedition the preceding year. The collection consisted of isolated teeth, which formed the basis for creating several new dinosaur taxa that are mostly considered *nomen dubium*, although the taxon *Troodon formosus* is still in use.

Following Hayden's expedition, E.D. Cope, working for the Philadelphia Academy of Science, explored the Judith River Formation exposures along the Missouri River in 1876. The story of Cope's expedition is iterated in a book by Charles H. Sternberg (1909), one of Cope's field assistants. Sternberg noted that they had met in Helena in August and proceeded to Fort Benton and the Judith River even though the newspapers had that very month told of the massacre at the Little Bighorn. Cope and his field party were not deterred. Cope, Sternberg, and a fellow named Mr. Issac collected dinosaur remains for the remainder of August, the month of September, and into mid-October. Cope departed on the Josephine, the last steamboat of the year, with hundreds of pounds of fossils. The other two men made their journey home by stage and rail.

More than 10 years passed before John Bell Hatcher, collecting for Othniel Marsh and the Yale Peabody Museum in New Haven, Connecticut, came to Montana to explore the Judith River Formation for vertebrate remains. Hatcher found what Marsh would describe and name *Ceratops montanaus* (Marsh, 1888), based on a single orbital horn that is now considered a *nomen dubium*. The specimen was found in what would become Blaine County.

Asok Sahni, collecting for the American Museum in New York during the early 1970s, described a few new mammalian taxa as well as various vertebrate taxa represented by teeth and small bones recovered from microsite screenings (Sahni, 1972). A more recent summary of the mammalian fauna was published by Montellano (1992).

The first relatively complete dinosaur skeleton from the Judith River Formation was not described until 1986, with the naming of *Avaceratops lammersi* from Wheatland County (Dodson, 1986). Following another hiatus of more than 20 years, a number of new taxa were added from Hill and Fergus Counties. Most dinosaur specimens from the Judith River Formation occur as isolated individuals that have been described recently (e.g., Ryan and others, 2010, 2014; Longrich, 2013; Mallon and others, 2016; Freedman Fowler and Horner, 2015; Arbour and Evans, 2017). Dinosaur nests and embryos have also been described from Hill County (Horner, 1999).

Bonebeds, exquisitely preserved articulated skeletons of *Brachylophosaurus canadensis* (see Prieto-Marquez, 2005) with associated skin impressions and biomolecular preservation, have been described from the distal, eastern parts of the Judithian clastic wedge in Phillips County (see LaRock, 2001; Murphy and others, 2006; Schweitzer and others, 2009). This distal part of the Judith River Formation is called the Parkman Sandstone, which is the shore facies of the regressive Claggett Sea.

j. Late Cretaceous (Campanian–Maastrichtian: 70.5 Ma) Bearpaw Formation

The Bearpaw Formation, the last transgressive pulse of the Cretaceous Western Interior Seaway in Montana (fig. 13), yields a wide variety of vertebrates,



Figure 13. Paleogeographic map showing North America as it may have looked during the Late Cretaceous, and the deposi-tion of the marine Bearpaw Shale. From Blakey, https://deeptimemaps.com, with permission (Blakey, 2016).

but only one described mosasaur, *Plioplatecarpus peckensis* Cuthbertson et Holmes, 2015, and three dinosaurs of questionable identity, which include two hadrosaurids and a nodosaurid (Horner, 1979). It is likely that this unit will produce more skeletal remains with extraordinary preservation, such as skin and soft-tissue impressions, due to preservation of the specimens in concreted limestone nodules.

k. Late Cretaceous (Maastrichtian: 72–66 Ma) St. Mary River Formation

The St. Mary River Formation is exposed most extensively in southwestern Alberta, but a narrow wedge is exposed along the Rocky Mountain Front in Glacier and Lewis and Clark Counties. It is composed of braided stream deposits and mudrocks with caliche limestone lenses. The unit has yielded one described protoceratopsian dinosaur (*Montanoceratops cerorhynchos*), originally described as *Leptoceratops cerorhynchos* by Barnum Brown and Erich Schlaikjer in 1942, and later reassigned to *Montanoceratops cerorhynchos* by Charles Sternberg in 1951. The St. Mary River Formation has also yielded a few mammal taxa (see Hunter and others, 2010).

l. Late Cretaceous (Maastrichtian: 66.8–66 Ma) Hell Creek Formation

The Hell Creek Formation is arguably the most comprehensively collected and studied fossil-bearing unit in Montana. Ever since Barnum Brown collected the first *Tyrannosaurus rex* skeleton at the turn of the 20th century, paleontologists have been scouring the formation for fossil remains for museums and

later testing hypotheses concerning the extinction of dinosaurs. The majority of specimens from this rock unit are curated in the American Museum of Natural History in New York: the Museum of Paleontology at the University of California, Berkeley; the Museum of the Rockies at Montana State University; The University of Washington Burke Museum; and the Burpee Museum in Rockford, Illinois (table 1). Interestingly, nearly all the vertebrate specimens were found as isolated individuals or in microsites. Bonebeds are rare in Montana, but more common in facies farther east in the Dakotas. Based on the most recent dinosaur census data from the formation, Triceratops is the most common (fig. 14), followed by Edmontosaurus and Tyrannosaurus, and then by other ornithischian taxa before additional saurischians (Horner and others, 2011).

Probably the most famous of all taxonomic interactions of any taxa in the fossil record is that between *Tyrannosaurus* and *Triceratops*, which have a long history of illustrations depicting head-to head aggressive conflicts. Here we avoid the argument of how *T*. *rex* might have acquired its meal, showing them simply together in their riverine environment (fig. 15).

Because the dinosaur taxa terminate at the K-Pg boundary, it is the mammalian taxa that provide the best perspectives of the transition between the Mesozoic and Cenozoic. Two hypotheses have prevailed for nearly 40 years: the catastrophic, asteroid hypotheses (Alvarez and others, 1980), and a more gradual extinction (see Archibald, 1982; Wilson and others, 2014). The problem is yet to be resolved.



Figure 14. The skull of a full-grown *Triceratops horridus* from the lower Hell Creek Formation. The skull is 3 m long. Museum of the Rockies photo, with permission.



Figure 15. Depiction of a feathered *Tyrannosaurus rex* and a vividly colored *Triceratops prorsus* on the edge of a river during deposition of the Hell Creek Formation. Art by Kari Scannella, with permission.

(4) CENOZOIC VERTEBRATES

Cenozoic sediments in Montana can be divided into two large-scale sediment regimes, the central and eastern Montana Paleocene–early Eocene regressive sediments, and the western Montana, late Eocene– Pliocene intermontane basin sediments.

a. Paleocene (66-55 Ma)

The early Paleocene sediments of the Fort Union Formation in eastern Montana were deposited contemporaneously with a change in base level apparently coinciding with the advancing Cannonball Sea to the east. This resulted in swamp or fen-like environments in the southeastern part of the State (see Brown, 1993). These swamp environments are now the massive coal deposits in Big Horn, Richland, and Rosebud Counties. In Garfield and McCone Counties, the coal lenses are much thinner and are replaced by braided stream and anastomosed river deposits. Important primitive mammal fossils from the early Paleocene sediments above the K-Pg boundary are the focus of many studies focused on faunal replacement and post extinction

ecology. Farther to the west, middle and late Paleocene deposits in Sweetgrass County have yielded a bounty of mammalian specimens providing important insights concerning the early evolution of mammals. "Three of the best known Paleocene mammalian localities in North America-Silberling Quarry, Gidley Quarry, and Scarritt Quarry-lie on the eastern flank of the Crazy Mountains in south-central Montana" (Gingerich and others, 1983). These localities, together with those in eastern Montana and another locality near Bear Creek in Carbon County, have long been the focus of research exploring the evolution and relationships of our modern groups of mammalian taxa (e.g., Simpson references; Krause and Gingerich, 1983; O'Leary and others, 2013; see table 1). Paleognathus birds have also been reported from Crazy Mountain Basin Paleocene sediments in the Bangtail Hills near Bozeman (see Houde, 1988).

b. Eocene (55.0-33.7 Ma)

Only a few early Eocene fossils have been found in Montana, in the Wasatch Formation outcrops of southeastern Montana, from the early Wasatchian North American Land Mammal Age (NALMA) at about 54 Ma, but none have been described. More records exist for middle Eocene fossils, albeit still relatively uncommon, from the southwestern part of the State in the Sage Creek basin southeast of Dillon, in Beaverhead County (Hough, 1955; Fostowicz-Frelik and Tabrum, 2009; Korth and Tabrum, 2017). Although this area contains probably the most temporally extensive suite of Cenozoic fossils known from any area of Montana (Tabrum, 2001), it is important principally because it provides the only Montana localities containing mid-Eocene fossils, primarily from the Bridgerian and Uintan North American Land Mammal Ages (NALMAs) at about 52 to 40 million years ago (mya), with a few records of Duchesnean and early Chadronian NALMA localities spanning 40 to 35 mya. The first of these mid-Eocene fossils was collected by Earl Douglass in 1897, which he reported on a few years later (Douglass, 1903). His report spurred collecting expeditions to the area through subsequent years, including A.E. Wood of Columbia University and Amherst College, J.L. Kay and Alan Tabrum of the Carnegie Museum, and Jean Hough of the U.S. Geological Survey.

The intermontane basins of southwestern Montana are especially well known for the late Eocene (middle to late Chadronian NALMA) and earliest Oligocene (Orellan NALMA) fossils found there, spanning a time frame from about 34 to 33 Ma. Localities such as Pipestone Springs, Little Pipestone, Thompson Creek, and Easter Lily in Jefferson County are frequently cited in publications (e.g., Douglass, 1901, 1905; Matthew, 1903; Black, 1965; Kuenzi and Fields, 1971; Nichols, 2001; Korth and Tabrum, 2016) discussing this time interval, and have produced an extensive variety of holotypes (table 1). Significant from the paleontological standpoint, these localities, as well as many others of similar age in Montana, have produced abundant small mammals such as rodents, lagomorphs, and artiodactyls, and small and medium sized perissodactyls. This is in contrast to many localities elsewhere that are dominated by large mammal remains.

c. Oligocene (33.7-23.8 Ma)

Very few fossil localities are known in Montana between the early Oligocene Orellan NALMA at about 33 Ma and the late Oligocene Arikareean NALMA at about 30 Ma, presenting difficulties for biostratigraphic correlations here and elsewhere in the United

States. The late Oligocene (early to middle Arikareean NALMA) is, however, well represented in Montana primarily by three nearly contemporaneous areas: the Cabbage Patch deposits near Drummond, Granite County; the outcrops adjacent to Canyon Ferry Reservoir, Broadwater, and Lewis and Clark Counties; and regions near White Sulphur Springs, Meagher County. Additional Oligocene deposits are found in the high buttes in Carter County in southeastern Montana, but these are limited in exposure. The Cabbage Patch deposits consist of numerous small outcrops, often isolated from one another and challenging to correlate at the local level. These deposits have produced fossil leaves and other plant material, freshwater molluscs, fish, amphibian, turtle, bird, and mammal fossils (Calede and Rasmussen, 2015). Showing a long collecting history, the first record of these deposits was published in 1903 by Earl Douglass on three mammal specimens, and Jonathan Calede recently completed his Ph.D. dissertation on the paleontology of these deposits, in which he noted that as many as 30 new species remain to be described from the Cabbage Patch beds (Calede, 2016). The Canyon Ferry outcrops have also produced a variety of fossils of similar diversity, including insects, bird feathers, leaves, petrified wood, and mammals (CoBabe and others, 2012; White, 1954; Douglass, 1907a; Hanson, 2015), although these are found in disparate localities. One research quarry has produced a number of mostly intact Arikareean mammal skulls, including 13 examples of one species of a large oreodont Megoreodon grandis (a pig/sheep-like animal; fig. 16), a beaver, a sabertooth, several rodent taxa, and other significant finds. Another nearby locality contains numerous trackways of a large bird, probably a heron-like wader, and several specimens of two species of small marsupials, rare in other Montana deposits. Earl Douglass' primary Canyon Ferry Lake area locality has produced several additional examples of the same large oreodont, as well as other mammals of the same age. Hanson (2015) and Hanson and Scannella (2016) prepared brief reports on the Canyon Ferry faunas and geology. The fossiliferous outcrops near White Sulphur Springs have, at present, not been studied in a comprehensive manner, but many important specimens have been reported historically, beginning in 1893 by William Berryman Scott (Scott, 1893). For many years, the long time span that the White Sulphur Springs outcrops represent was not fully recognized, leading to some reports lumping together fossils spanning a time period of about 16 million years. The main



Figure 16. The skull of Megoreodon grandis (dorsal view) from the Canyon Ferry mammal Quarry, early Arikareean (Oligocene). Museum of the Rockies photo, with permission.

collecting level, historically termed the Deep River beds in the literature, has produced the majority of the published specimens, but this level is actually middle Miocene in age. The lower, more restricted level is often termed the Fort Logan beds. These lower beds appear to be nearly contemporaneous with the Cabbage Patch and Canyon Ferry localities (Scott, 1893; Koerner, 1940; Black 1961b).

d. Miocene (23.8–5.3 Ma)

A significant hiatus exists between these late Oligocene localities and the middle Miocene in Montana and elsewhere, which lasted in Montana from about 17.3 to 16.7 Ma (Barnosky and others, 2007), before deposition resumed on a broad basis during the latest Hemingfordian into the early Barstovian NALMA. Barstovian-aged sediments are scattered throughout southwestern Montana, often located in more rolling terrain. Very few natural exposures of these sediments occur, so some significant localities are found in highway road cuts, such as the Anceney locality (Dorr, 1956; Sutton and Korth, 1995) that produced the skull of the bear dog tentatively identified as Protepicyon raki (fig. 17; and Wang and others, 1999) and a bat Ancenycteris rasmusseni (Sutton and Genoways, 1974), and a roadcut on Interstate 90 that produced the Holotype and only known specimen of a robust canid Aelurodon montanensis (Wang and others, 2004). The few exceptions include extensive natural exposures of Barstovian-aged sediments in large outcrops of the Hepburn's Mesa Formation in the southern part of the

Paradise Valley in Park County, where several researchers have studied the fossils and sediments (Burbank and Barnosky, 1990; Barnosky and LaBar, 1989), and the high bluffs to the east of the Madison River in Gallatin County, where Earl Douglass collected many fossils in his early years of collecting.

The Flint Creek beds are another area of Barstovian sediments in Granite County (Douglass, 1903; Black, 1961a; Barnosky and others, 2007), and as noted above, the Deep River beds near White Sulphur Springs have produced many important fossils from this time range. The Deep River beds produced some of the early major collections from the middle Miocene, and helped to shape the early understanding of this period (see Scott, 1893; Koerner, 1940; Black, 1961b; Barnosky, 1981, 1982; Rensberger, 1981). Today, the Miocene is best known from Nebraska and California, but the Montana formations, in some cases, contain taxa that are unknown from other locations, indicating a unique environment was probably present in this area during this time.

Since the late Barstovian, after about 13 Ma, deposition of fossiliferous sediments throughout Montana has been sporadic, influenced mainly by modern river course development and glaciation. Late Barstovian-, Clarendonian-, and Hemphillian-aged deposits (13 to 5 Ma) are known or suggested, but these are relatively isolated and contain sparse fossils, and are difficult to age precisely. Many of the recovered fossils have relatively long time ranges, adding to the challenge.



Figure 17. The skull of Protepicyon raki from the Anceney locality, Barstovian (Miocene). Museum of the Rockies photo, with permission.

e. Pliocene-Pleistocene (5.3-0.02 Ma)

Notable deposits near Deer Lodge (Powell County) and Logan (Gallatin County) have produced Pliocene or early Pleistocene animals, including *Gomphotherium*, an early elephantid typically found in deposits of Hemphillian age or younger. Typical Pleistocene faunas have been found in many river sediments, including commercial gravel operations, throughout Montana. Doeden's gravel operations near Miles City (Custer County) have produced a large fauna of early to mid-Pleistocene remains (Wilson, 2003), and isolated finds of fairly complete mammoths have been found in a few places. Some cave deposits have also produced Pleistocene remains. See <u>Smith and</u> <u>others (2020)</u> for more complete information about Quaternary vertebrate fossils.

An important consideration for the Montana Cenozoic deposits is their geographic and topographic relationships with other similarly aged deposits in North America. Fossiliferous late Eocene deposits occur in South Dakota, Nebraska, California, Wyoming, Utah, and the Gulf Coast. Oligocene deposits occur in South Dakota, Nebraska, Oregon, and New Mexico. Miocene fossils are best known from Nebraska, South Dakota, California, and Oregon. Although deposits of these similar ages occur in other areas in North America, often with more extensive vertical and lateral exposures, many of these areas represent paleoenvironments of low relief and corresponding extensive, monotonous landscapes of interior areas. The paleotopography of Oregon and California deposits are more similar to Montana's, but these areas are much closer to the Pacific Ocean, and were probably even closer in those earlier periods. The Montana fossil record, therefore, represents a sampling of a unique region of mountain ranges and valleys with probably a more varied seasonal climate, throughout the Cenozoic.

The scientific literature discussing vertebrate fossil specimens from Montana began with the early descriptions of fragmentary dinosaur remains and isolated teeth by Joseph Leidy and Edwin Drinker Cope, all collected along the Missouri River in what is now Fergus County. William Berryman Scott reported on some fossil mammals from Deep Creek, near Fort Logan in Meager County in 1893. But the true beginnings of paleontological publishing really began with Earl Douglass in 1902. Douglass moved to Montana to teach school in a one-room schoolhouse on the Madison River in 1894. During his free time, he wandered the hillsides near the school. On these walks, he began finding fossil mammals, and a lifelong ambition was born. He reported his finds and was encouraged to continue his searches. Although lacking a geologic or paleontologic background, he

read numerous books and became self-educated on a par with his peers. He enrolled at the University of Montana, and in 1900 received what is reportedly the first ever Masters degree awarded by the University. During that period of time he discovered and collected the first dinosaur skeletons found in Montana. They were collected from the Bearpaw Shale in Wheatland and northern Stillwater Counties (see Horner, 1979). Marcus Farr, a paleontologist at Princeton University, hired Douglass to collect for him in 1900 and 1901, but in 1902, Douglass began to collect for the Carnegie Museum full-time in southwest Montana, as well as in North Dakota, Minnesota, Idaho, and eventually Utah. His most famous find occurred in northeastern Utah in 1908, where he discovered the Carnegie Quarry in the Jurassic Morrison Formation, which became what we now know as Dinosaur National Monument. He continued to explore in Montana for a few more years, before moving to Utah permanently. During his research on Montana paleontology, he published 12 papers describing mammal discoveries in the 10 years between 1899 and 1909. In those publications, as sole author, he erected 71 new taxa of mammals and three lizards from Montana, of which 46 mammals and 2 lizards are still valid species today.

Montana continues to offer great potential for significant new discoveries and research on fossil vertebrates and their paleoecological context. The Sappington Formation (Late Devonian-Early Mississippian) and formations of the Big Snowy Group, particularly facies of the Heath and Tyler Formations (Late Mississippian-early Pennsylvanian), offer exciting future prospects within the Paleozoic record. The Triassic Chugwater Formation in Carbon County, although not well exposed, has yet to produce any vertebrate fossils. The Late Jurassic Morrison Formation has produced a lot of fossil material that simply needs to be described. In the Cretaceous each of the marine units, and in particular the Thermopolis Formation in Carbon County, the Telegraph Creek Formation in Toole County, and the Bearpaw Shale in Phillips, Valley, and Wheatland Counties, deserves much more attention, as do the terrestrial units such as the Livingston Group in Park, Gallatin, and Madison Counties. The 1,500-m-thick Livingston Group, composed of several formations spanning the Late Cretaceous and early Paleocene, contains dinosaur remains, including skeletons, and yet the only described vertebrate specimen is a single fish (Schaeffer, 1949). Middle Eocene and middle Oligocene deposits in southwestern and

southeastern Montana hold promise to produce significant finds, as previous studies have suggested. Montana is ideally suited to contribute important research on the effects of mountain valley paleoenvironments on mammal development and adaptation. There are so many more fossil vertebrate discoveries to be made in Montana.

ACKNOWLEDGMENTS

We thank David Krause (Denver Museum of Nature) for help with the Paleocene taxa, Mark Goodwin (U.C. Berkeley) for help with the types residing in the Museum of Paleontology, Dick Lund for help with the Bear Gulch Limestone taxa, and Greg Liggett (BLM) for sharing his listing of Holotypes from BLM-administered lands in Montana and other support. We are also grateful to David Varricchio (Montana State University) and Greg Wilson (University of Washington) for their helpful reviews, and offer a special thanks to John Metesh (Montana Bureau of Mines and Geology, Butte) for his invitation to participate in the Centennial Volume, and to Susan Vuke for her editorial support.

REFERENCES CITED

- Agnolin, F.L., and Varricchio, D.J., 2012, Systematic reinterpretation of *Piksi barbaruina* Varricchio, 2002 from the Two Medicine Formation (Upper Cretaceous) of western USA (Montana) as a pterosaur rather than a bird: Geodiversitas, v. 34, p. 883–894, doi: https://doi.org/10.5252/ g2012n4a10
- Alvarez, L.W., Alvarez, W., Asaro, F., and Michel, H.V., 1980, Extraterrestrial cause for the Cretaceous–Tertiary extinction: Science, v. 208, p. 1095–1108, doi: https://doi.org/10.1126/science.208.4448.1095
- Arbour, V.M., and Currie, P.J., 2013, *Euoplocephalus tutus* and the diversity of ankylosaurid dinosaurs in the Late Cretaceous of Alberta, Canada, and Montana, USA: PLoS ONE, v. 8, no. 5, 39 p., doi: https://doi.org/10.1371/journal.pone.0062421
- Arbour, V.M., and Evans, D.C., 2017, A new ankylosaurine dinosaur from the Judith River Formation of Montana, USA, based on an exceptional skeleton with soft tissue preservation: Royal Society Open Science, v. 4, no. 5, 28 p., doi: https://doi. org/10.1098/rsos.161086
- Archibald, J.D., 1982, A study of Mammalia across the Cretaceous–Tertiary boundary in Garfield County,

Montana: University of California Publications in Geological Sciences, v. 122, no. xvi, p. 1–286.

- Archibald, J.D., Zhang, Y., Harper, T., and Cifelli, R.L., 2011, *Protungulatum*, confirmed Cretaceous occurrence of an otherwise Paleocene Eutherian (placental?) mammal: Journal Mammalian Evolution, v. 18, p. 153–161.
- Asher, R.J., McKenna, M.C., Emry, R.J., Tabrum, A.R., and Kron, D.G., 2002, Morphology and relationships of Apternodus and other extinct, zalambdodont, placental mammals: Bulletin of the American Museum of Natural History, v. 273, 117 p., doi: https://doi.org/10.1206/0003-0090(20 02)273%3C0001:MAROAA%3E2.0.CO;2
- Baker, K., Scannella, J., Hall, L., and Horner, J., 2011, Biogeographic implications of a partial ceratopsid skeleton from the lower Two Medicine Formation (Campanian), Montana: Journal of Vertebrate Paleontology, Society of Vertebrate Paleontology, Programs and Abstracts, p. 65A–66A.
- Barnosky, A.D., 1981, A skeleton of *Mesoscalops* (Mammalia, Insectivora) from the Miocene Deep River Formation, Montana, and a review of the proscalopid moles: Evolutionary, functional, and stratigraphic relationships: Journal of Vertebrate Paleontology, v. 1, no. 3–4, p. 285–339, doi: https://doi.org/10.1080/02724634.1981.10011904
- Barnosky, A.D., 1982, A new species of *Proscalops* (Mammalia, Insectivora) from the Arikareean Deep River Formation, Meagher County, Montana: Journal of Paleontology, v. 56, no. 5, p. 1103–1111.

Barnosky, A.D., Bibi, F., Hopkins, S.S.B., and Nichols, R., 2007, Biostratigraphy and magnetostratigraphy of the mid-Miocene Railroad Canyon Sequence, Montana and Idaho, and age of the mid-Tertiary unconformity west of the Continental Divide: Journal of Vertebrate Paleontology, v. 27, no. 1, p. 204–224, doi: https://doi.org/10.1671/0272-4634(2007)27[204:BAMOTM]2.0.CO;2

Barnosky, A.D., and LaBar, W.J., 1989, Mid-Miocene (Barstovian) environmental and tectonic setting near Yellowstone Park, Wyoming and Montana: Geological Society of America Bulletin, v. 101, p. 1448–1456, doi: https://doi.org/10.1671/0272-463 4(2007)27[204:BAMOTM]2.0.CO;2

- Black, C.C., 1961a, Additions to the late Miocene Flint Creek local fauna: Annals of the Carnegie Museum, v. 36, p. 69–76.
- Black, C.C., 1961b, Rodents and lagomorphs from the Miocene Fort Logan and Deep River Formations of Montana: Postilla, no. 48, 20 p.
- Black, C.C., 1965, Fossil mammals from Montana, pt.
 2, Rodents from the early Oligocene Pipestone Springs local fauna: Annals of the Carnegie Museum, v. 38, p. 1–48.
- Black, C.C., 1968, The Oligocene rodent *Ischyromys* and discussion of the family Ischyromyidae: Annals of the Carnegie Museum, v. 39, p. 273–305.
- Blob, R.W., Carrano, M.T., Rogers, R.R., Forster, C.A., and Espinoza, N.R., 2001, A new fossil frog from the Upper Cretaceous Judith River Formation of Montana: Journal of Vertebrate Paleontology, v. 21, p. 190–194, doi: https://doi.org/10.167 1/0272-4634(2001)021[0190:ANFFFT]2.0.CO;2
- Brett-Surman, M.K., and Paul, G.S., 1985, A new family of bird-like dinosaurs linking Laurasia and Gondwanaland: Journal of Vertebrate Paleontology, v. 5, p. 133–138, doi: https://doi.org/10.1080/0 2724634.1985.10011851
- Brown, B., 1908, The Ankylosauridae, a new family of armored dinosaurs from the Upper Cretaceous: Bulletin American Museum of Natural History, v. 24, p. 187–201.
- Brown, B., 1933, A gigantic ceratopsian dinosaur, *Triceratops maximus*, new species: American Museum Novitates, v. 649, no. 12, p. 1–9.
- Brown, B., and Schlaikjer, E.M., 1942, The skeleton of *Leptoceratops* with the description of a new species: American Museum Novitates, no. 1169, p. 1–15.
- Brown, J.L., 1993, Sedimentology and depositional history of the Lower Paleocene Tullock Member of the Fort Union Formation, Powder River Basin, Wyoming and Montana: U.S. Geological Survey Bulletin 1917, p. 1–42, doi: https://doi. org/10.3133/b1917L
- Bryant, W.L., 1935, *Cryptaspis* and other Lower Devonian fossil fishes from Beartooth Butte Formation, Wyoming: Proceedings of the American Philosophical Society, v. 75, p. 111–128.

- Bryant, L.J., 1987, A new genus and species of Amiidae (Holostei; Osteichthyes) from the Late Cretaceous of North America, with comments on the phylogeny of the Amiidae: Journal of Vertebrate Paleontology, v. 7, p. 349–361, doi: https://doi.org /10.1080/02724634.1988.10011669
- Bryant, L.J., 1989, Non-dinosaurian lower vertebrates across the Cretaceous–Tertiary boundary in northeastern Montana: University of California Publications in Geological Sciences, v. 134, p. 1–51.
- Buckley, G.A., 1995, The multituberculate *Catopsalis* from the early Paleocene of the Crazy Mountains Basin in Montana: Acta Palaeontologica Polonica, v. 40, p. 389–398.
- Burbank, D.W., and Barnosky, A.D., 1990, The magnetochronology of Barstovian mammals in southwestern Montana and implications for the initiation of Neogene crustal extension in the northern Rocky Mountains: Geological Society of America Bulletin, v. 102, no. 8, p. 1093–1104, doi: https://doi.org/10.1130/0016-7606(1990)102 %3C1093:TMOBMI%3E2.3.CO;2
- Burke, J.J., 1935, *Pseudocylindrodon*, a new rodent genus from the Pipestone Springs Oligocene of Montana: Annals of the Carnegie Museum, v. 25, p. 1–4.
- Burke, J.J., 1936, Ardynomys and Desmatolagus in the North American Oligocene: Annals of the Carnegie Museum, v. 25, p. 135–154.
- Burke, J.J., 1938, A new cylindrodont rodent from the Oligocene of Montana: Annals of the Carnegie Museum, v. 27, p. 255–275.
- Burnham, D.A., Drestler, K.L., Currie, P.J., Bakker, R.T., Zhou, Z., and Ostrom, J.H., 2000, Remarkable new birdlike dinosaur (Theropoda: Maniraptora) from the Upper Cretaceous of Montana: University of Kansas Paleontological Contributions, New Series v. 13, p. 1–14.
- Calede, J.J., 2016, The rise of modern mammalian faunas: Tempo and mode of faunal turnover in western Montana during the Oligocene: Seattle, University of Washington, Ph.D. dissertation, 449 p.
- Calede, J.J., and Rasmussen, D L., 2015, Field guide to the geology and paleontology of the Cabbage Patch beds in the Flint Creek Basin (Renova Formation, Arikareean): Northwest Geology, v. 44, p 157–188.

- Carr, T.E., Varricchio, D.J., Sedlmayr, J.C., Roberts, E.M., and Moore, J.R., 2017, A new tyrannosaur with evidence of anagenesis and crocodile-like facial sensory system: Scientific Reports, v. 7, 11 p., doi: https://doi.org/10.1038/srep44942
- Case, G.R., 1979, Additional fish records from the Judith River Formation (Campanian) of Montana: Geobios, v. 12, p. 223–233, doi: https://doi. org/10.1016/S0016-6995(79)80080-7
- Chin, K., 2007, The paleobiological implications of herbivorous dinosaur coprolites from the Upper Cretaceous Two Medicine Formation of Montana: Why eat wood?: Palaios, v. 22, p. 554–566, doi: https://doi.org/10.2110/palo.2006.p06-087r
- Chinnery, B.J., 2004, Description of *Prenoceratops pieganensis* gen et sp. nov. (Dinosauria: Neoceratopsia) from the Two Medicine Formation of Montana: Journal of Vertebrate Paleontology, v. 24, no. 3, p. 572–590, doi: https://doi.org/10.1671/0272-4634(2004)024[0572:DOPPGE]2.0.CO;2
- Chinnery, B.J., and Horner, J.R., 2007, A new neoceratopsian dinosaur linking North American and Asian taxa: Journal of Vertebrate Paleontology, v. 27, no. 3, p. 625–641, doi: https://doi.org/10.16 71/0272-4634(2007)27[625:ANNDLN]2.0.CO;2
- Cifelli, R.L., 1999, Tribosphenic mammal from the North American Early Cretaceous: Nature v. 401, p. 363–366.
- Cifelli, R.L., Wible, J.R., and Jenkins, F.A., Jr., 1998, Triconodont mammals from the Cloverly Formation (Lower Cretaceous), Montana and Wyoming: Journal of Vertebrate Paleontology, v. 18, p. 237–241, doi: https://doi.org/10.1080/02724634.1 998.10011048
- Cifelli, R.L., and Davis, B.M., 2015, Tribosphenic mammals from the Lower Cretaceous Cloverly Formation of Montana and Wyoming: Journal of Vertebrate Paleontology, v. 35, no. 3, article e920848-1-18, doi: https://doi.org/10.1080/02724 634.2014.920848
- Clark, J., 1941, An anaptomorphid primate from the Oligocene of Montana: Journal of Paleontology, v. 15, p. 562–563.
- Clark, J., and Guensburg, T.E., 1972, Arctoid genetic characters as related to the genus *Parictis*: Fieldiana, v. 26, no. 1, 71 p.

Clemens, W.A., 2006, Early Paleocene (Puercan) peradectid marsupials from northeastern Montana, North American Western Interior: Palaeontographica, v. 277, p. 19–31.

Clemens, W.A., 2011, *Eoconodon* ("Triisodontidae," Mammalia) from the Early Paleocene (Puercan) of northeastern Montana, USA: Palaeontologia Electronica, v. 14, no. 3, 22 p.

Clemens, W.A., 2017, A pantodont (Mammalia) from the latest Puercan North American Land Mammal Age (earliest Paleocene) of the Western Interior, USA: Historical Biology, v. 30, no. 1–2, p. 183– 188, doi: https://doi.org/10.1080/08912963.2016. 1276178

Clemens, W.A., and Wilson, G.P., 2009, Early Torrejonian mammalian local faunas from northeastern Montana, *in* Albright, L.B. III, ed., Papers on geology, vertebrate paleontology, and biostratigraphy in honor of Michael O. Woodburne: Museum of Arizona Bulletin 65, p. 111–158.

CoBabe, E.A., and Fastovsky, D.E., 1987, *Ugrosaurus olsoni*, a new ceratopsian (Reptilia: Ornithischia) from the Hell Creek Formation of eastern Montana: Journal of Paleontology, v. 61, p. 148–154, doi: https://doi.org/10.1017/S0022336000028298

CoBabe, E.A., Chamberlain, K.R., Ivie, M.A., and Giersch, J. J., 2012, A new insect and plant lagerstätte from a Tertiary lake deposit along the Canyon Ferry Reservoir, southwestern Montana: Rocky Mountain Geology, v. 37, p. 13–30, doi: https://doi.org/10.2113/gsrocky.37.1.13

Cooley, J.T., and Schmitt, J.G., 1998, Sedimentology and stratigraphy of an anastomosed fluvial system in the Morrison Formation (Upper Jurassic) of southwest Montana: Modern Geology v. 22, p. 171–208.

Cope, E.D., 1876, On some extinct reptiles and Batrachia from the Judith River and Fox Hills beds of Montana: Proceedings Academy Natural Sciences, Philadelphia v. 28, p. 340–359.

Cope, E.D., 1877, Descriptions of new Vertebrata from the upper Tertiary formations of the West: Proceedings of the American Philosophical Society, v. 17, p. 219–231.

Cope, E.D., 1889, Notes on the Dinosauria of the Laramie: The American Naturalist, v. 23, p. 904–906. Cuthbertson, R.S., and Holmes, R.B., 2015, A new species of *Plioplatecarpus* (Mosasauridae, Plioplatecarpinae) from the Bearpaw Formation of Montana, U.S.A.: Journal of Vertebrate Paleontology, v. 35, 18 p., doi: https://doi.org/10.1080/0272 4634.2014.922980

Dawson, M.R., and Constenius, K.N., 2018, Mammalian fauna of the middle Eocene Kishenehn Formation, Middle Fork of the Flathead River, Montana: Annals of the Carnegie Museum, v. 85, p. 25–60.

DeCelles, P.G., 1986, Sedimentation in a tectonically partitioned, nonmarine foreland basin: The Lower Cretaceous Kootenai Formation, southwestern Montana: Geological Society of America Bulletin, v. 97, no. 8, p. 911–931, doi: https://doi. org/10.1130/0016-7606(1986)97%3C911:SIAT-PN%3E2.0.CO;2

DeMar, D.G., Jr., 2013, A new fossil salamander (Caudata, Proteidae) from the Upper Cretaceous (Maastrichtian) Hell Creek Formation, Montana, U.S.A.: Journal of Vertebrate Paleontology, v. 33, no. 3, p. 588–598, doi: https://doi.org/10.1080/02 724634.2013.734887

DeMar, D.G., Jr., Conrad, J.L., Head, J.J., Varricchio, D.J., and Wilson, G.P., 2017, A new Late Cretaceous iguanodonomorph from North America and the origin of New World Pleurodonta (Squamata, Iguania): Proceedings of the Royal Society, B, v. 284, 7 p., doi: https://doi.org/10.1098/ rspb.2016.1902

Dodson, P., 1986, *Avaceratops lammersi*: A new ceratopsid from the Judith River Formation of Montana: Philadelphia, Proceedings of the Academy of Natural Sciences, v. 138, p. 305–317.

Donohoe, J.C., 1956, New aplodontid rodent from Montana Oligocene: Journal of Mammalogy, v. 37, p. 264–268, doi: https://doi. org/10.2307/1376688

Dorf, E., 1934, Stratigraphy and paleontology of a new Devonian Formation at Beartooth Butte, Wyoming: Journal of Geology v. 42, p. 720–737.

Dorr, J.A., Jr., 1954, *Hypsoparia bozemanensis*; a new genus and species of Leptarctine Mustelid from the late Miocene Madison Valley Formation of Montana: Annals of the Carnegie Museum, v. 33, p. 179–184.

- Dorr, J.A., Jr., 1956, Anceney local mammal fauna, latest Miocene, Madison Valley Formation, Montana: Journal of Paleontology, v. 30, no. 1, p. 62–74.
- Douglass, E., 1899, The Neocene lake beds of western Montana: Missoula, University of Montana, M.S. thesis, 27 p.
- Douglass, E., 1900, New species of *Merycochoerus* in Montana: American Journal of Science, Part I, v. 10, p. 428–438.
- Douglass, E., 1901, New species of *Merycochoerus* in Montana: American Journal of Science, Part II, v. 11, p. 72–83.
- Douglass, E., 1902, Fossil Mammalia of the White River beds of Montana: Transactions of the American Philosophical Society, v. 20, no. 3, p. 237–279.
- Douglass, E., 1903, New vertebrates from the Montana Tertiary: Annals of the Carnegie Museum, v. 2, p. 145–149.
- Douglass, E., 1905, The Tertiary of Montana: Memoirs of the Carnegie Museum, v. 2, p. 203–221.
- Douglass, E., 1907a, Some new Merycoidodonts: Annals of the Carnegie Museum, v. 4, p. 99–109.
- Douglass, E., 1907b, New Merycoidodonts from the Miocene of Montana: Bulletin of the American Museum of Natural History, v. 23, p. 202–222.
- Douglass, E., 1908a, Rhinoceroses from the Oligocene and Miocene deposits of North Dakota and Montana: Annals of the Carnegie Museum, v. 4, no. 3–4, p. 256–266.
- Douglass, E., 1908b, Fossil horses from North Dakota and Montana: Annals of the Carnegie Museum, v. 4, no. 3–4, p. 267–277.
- Douglass, E., 1908c, Some Oligocene lizards: Annals of the Carnegie Museum, v. 4, no. 3–4, p. 278–285.
- Douglass, E., 1908d, Vertebrate fossils from the Fort Union beds: Annals of the Carnegie Museum, v. 5, p. 11–26.
- Douglass, E., 1908e, A description of a new species of *Procamelus* from the upper Miocene of Montana with notes upon *Procamelus madisonius* Douglass: Annals of the Carnegie Museum, v. 5, no. 2–3, p. 159-165.

- Druckenmiller, P.S., 2002, Osteology of a new plesiosaur from the Lower Cretaceous (Albian) Thermopolis Shale of Montana: Journal of Vertebrate Paleontolology, v. 22, no. 1, p. 29–42.
- Eastman, C.R., 1899, Jurassic fishes from Black Hills of South Dakota: Geological Society of America Bulletin, v. 10, p. 397–408, doi: https://doi. org/10.1130/GSAB-10-397
- Elliot, D.K., and Ilyes, R.R., 1996, Lower Devonian vertebrate biostratigraphy of the western United States: Modern Geology, v. 20, p. 253–262.
- Estes, R., 1965, A new fossil salamander from Montana and Wyoming: Copeia 1965, p. 317–331.
- Estes, R., and Hiatt, R., 1978, Studies of fossil phyllodont fishes: A new species of Phyllodus (Elopiformes, Albuloidea) from the Late Cretaceous of Montana: Paleobios, v. 28, p. 1–10.
- Evans, D.C., Larson, D.W., and Currie, P.J., 2013, A new dromaeosaurid (Dinosauria: Theropoda) with Asian affinities from the latest Cretaceous of North America: Naturwissenschaften, v. 100, p. 1041–1049.
- Farke, A.A., Maxwell, W.D., Cifelli, R.L., and Wedel, M.J., 2014, A ceratopsian dinosaur from the Lower Cretaceous of western North America, and the biogeography of Neoceratopsia: PLoS ONE, v. 9, no. 12, 18 p., doi, https://doi.org/10.1371/journal. pone.0112055
- Fiorillo, A.R., 1990, The first occurrence of hadrosaur (Dinosauria) remains from the marine Claggett Formation, Late Cretaceous of south-central Montana: Journal of Vertebrate Paleontology, v. 10, p. 515–517, doi: https://doi.org/10.1080/0272 4634.1990.10011834
- Fiorillo, A.R., 2000, The ancient environment of the Beartooth Butte Formation (Devonian) in Wyoming and Montana: Combining paleontological inquiry with federal management needs: United States Department of Agriculture, Forest Service Proceedings, v. RMRS-P-15-3, p. 160–167.
- Fostowicz-Frelik, L., and Tabrum, A.R., 2009, Leporids (Mammalia, Lagomorpha) from the Diamond O Ranch local fauna, latest middle Eocene of southwestern Montana: Annals of the Carnegie Museum, v. 78, no. 3, p. 253–271.
- Fowler, D.W., Wilson, J.P., Freedman Fowler, E.A., Noto, C.R., Anduza, D., and Horner, J.R., 2020,

Trierarchuncus prairiensis gen. et sp. nov., the last alvarezsaurid: Hell Creek Formation (uppermost Maastrichtian), Montana. Cretaceous Research 104560.

Fox, R.C., Scott, C.S., and Buckley, G.A., 2015, A giant purgatoriid (Plesiadapiformes) from the Paleocene of Montana, USA: Mosaic evolution in the earliest primates: Palaeontology, v. 58, p. 277–291, doi: https://doi.org/10.1111/pala.12141

Freedman Fowler, E.A., and Horner, J.R., 2015, A new Brachylophosaurin Hadrosaur (Dinosauria: Ornithischia) with an intermediate nasal crest from the Campanian Judith River Formation of north central Montana: PLoS ONE, v. 10, no. 11, 55 p., doi: https://doi.org/10.1371/journal.pone.0141304

Frick, C., 1937, Horned ruminants of North America: Bulletin of the American Museum of Natural History, v. 69, 669 p.

Gaffney, E.S., and Hiatt, R., 1971, A new baenid turtle from the Upper Cretaceous of Montana: American Museum Novitates, v. 2443, p. 1–9.

Galton, P.M., 1995, The species of the basal hypsilophodontid dinosaur Thescelosaurus Gilmore (Ornithischia: Ornithopoda) from the Late Cretaceous of North America: Abhandlungen, Neues Jahrbuch für Geologie und Paläontologie, v. 198, no. 3, p. 297–311.

Galton, P.M., and Sues, H.D., 1983, New data on pachycephalosaurid dinosaurs (Reptilia: Ornithischia) from North America: Canadian Journal of Earth Sciences, v. 20, no. 3, p. 462–472, doi: https://doi.org/10.1139/e83-043

Gates, T.A., Horner, J.R., Hanna, R.R. and Nelson, C.R., 2011, New unadorned hadrosaurine hadrosaurid (Dinosauria, Ornithopoda) from the Campanian of North America: Journal of Vertebrate Paleontology, v. 31, no. 4, p. 798–811, doi: https://doi.org/10.1080/02724634.2011.577854

Gidley, J.W., 1909, Notes on the fossil mammalian genus *Ptilodus*, with descriptions of new species: Proceedings of the U.S. National Museum, v. 36, p. 611–626.

Gidley, J.W., 1915, An extinct marsupial from the Fort Union with notes on the Myrmecobidae and other families of this group: Proceedings of the United States National Museum, v. 48, p. 395–402.

Gidley, J.W., 1919, New species of claenodonts from the Fort Union (basal Eocene) of Montana: Bulletin of the American Museum of Natural History, v. 41, p. 541–556.

Gidley, J.W., 1923, Paleocene primates of the Fort Union, with discussion of the relationships of the Eocene primates: Proceedings of the United States National Museum, v. 63, p. 1–38.

Gidley, J.W., 1927, A true martin from the Madison Valley (Miocene) of Montana: Journal of Mammalogy, v. 8, p. 239–242.

Giffin, E.B., Gabriel, D.L., and Johnson, R.E., 1987, A new pachycephalosaurid skull (Ornithischia) from the Cretaceous Hell Creek Formation of Montana: Journal of Vertebrate Paleontology, v. 7, p. 398–407, doi: https://doi.org/10.1080/02724634.1 988.10011672

Gilmore, C.W., 1911, A new fossil alligator from the Hell Creek Beds of Montana, Proceedings of the United States National Museum, v. 41, no. 1860, p. 297–302.

Gilmore, C.W., 1914, A new ceratopsian dinosaur from the Upper Cretaceous of Montana, with note on *Hypacrosaurus*: Smithsonian Miscellaneous Collections v. 63, p. 1–10.

Gilmore, C.W., 1928, Fossil footprints from the Fort Union (Paleocene) of Montana: Proceedings of the United States National Museum, v. 74, p. 1–7.

Gilmore, C.W., 1930, On dinosaurian reptiles from the Two Medicine Formation of Montana: Proceedings of the United States National Museum, v. 77, p. 1–39.

Gilmore, C.W., 1946, A new carnivorous dinosaur from the Lance Formation of Montana: Smithsonian Miscellaneous Collections, v. 106, p. 1–19.

Gingerich, P.D., 1975, New North American Plesiadapidae (Mammalia, Primates) and a biostratigraphic zonation of the middle and upper Paleocene: Contributions from the Museum of Paleontology, University of Michigan, v. 24, p. 135–148.

Gingerich, P.D., Houde, P., and Krause, D., 1983, A new earliest Tiffanian (late Paleocene) mammalian fauna from the Bangtail Plateau, western Crazy Mountain Basin, Montana: Journal of Paleontology v. 57, no. 5, p. 957–970.

Grande, L., and Bemis, W.E., 1991, Osteology and phylogenetic relationships of fossil and recent paddlefishes (Polyodontidae) with comments on

the interrelationships of Acipenseriformes: Journal of Vertebrate Paleontology Memoir 16, v. 11, 121 p.

Grande, L., 2006, An exquisitely preserved skeleton representing a primitive sturgeon from the Upper Cretaceous Judith River Formation of Montana (Acipenseriformes: Acipenseridae: N. gen. and sp.): Journal of Paleontology, v. 80, p. 1–39.

Grogan, E.D., and Lund, R., 1995, Pigment patterns; soft anatomy and relationships of Bear Gulch Chondrichthyes (Namurian E2b; Lower Carboniferous; Montana, USA): Geobios, v. 28, p. 145–146, doi: https://doi.org/10.1016/S0016-6995(95)80102-2

Grogan, E.D., and Lund, R., 2000, *Debeerius ellefseni* (Fam. Nov., Gen. Nov., Spec. Nov.), an autodiastylic chondrichthyan from the Mississippian Bear Gulch Limestone of Montana (USA), the relationships of chondrichthyes, and comments on gnathostome evolution: Journal of Morphology, v. 243, p. 219–245, doi: https://doi.org/10.1002/(SICI)1097-4687(200003)243:3%3C219::AIDJMOR1%3E3.0.CO;2-1

Grogan, E.D., and Lund, R., 2002, The geological and biological environment of the Bear Gulch Limestone (Mississippian of Montana, USA) and a model for its deposition: Geodiversitas, v. 24, p. 295–315.

Grogan, E.D., and Lund, R., 2008, A basal elasmobranch, *Thrinacoselache gracia* n. gen and sp., (Thrinacodontidae, new family) from the Bear Gulch Limestone, Serpukhovian of Montana, USA: Journal of Vertebrate Paleontology, v. 28, p. 970–988, doi: https://doi.org/10.1671/0272-4634-28.4.970

Grogan, E., and Lund, R., 2009, Two new iniopterygians (Chondrichthyes) from the Mississippian (Serpukhovian) Bear Gulch Limestone of Montana with evidence of a new form of chondrichthyan neurocranium: Acta Zoologica v. 90, no. s1, p. 134–151, doi: https://doi.org/10.1111/j.1463-6395.2008.00371.x

Grogan, E.D., Lund, R., and Fath, M., 2014, A new petalodont chondrichthyan from the Bear Gulch Limestone of Montana, USA, with reassessment of *Netsepoye hawesi* and comments on the morphology of homomorphic petalodonts: Paleontological Journal, v. 48, p. 1003–1014. Grogan, E.D., and Lund, R., 2015, Two new Actinopterygii (Vertebrata, Osteichthyes) with cosine from the Bear Gulch Limestone (Heath Formation, Serpukhovian, Mississippian) of Montana USA: Proceedings of the Academy of Natural Sciences of Philadelphia, v. 164, no. 1, p. 111– 132.

Gutschick, R.C., Suttner, L.J., and Switek, M.J., 1962, Biostratigraphy of transitional Devonian-Mississippian Sappington Formation of southwest Montana, *in* Hansen, A.R., and McKeever, J.H., eds., The Devonian System of Montana and adjacent areas: Billings Geological Society, Thirteenth Annual Field Conference Guidebook, p. 79–89.

Hanson, D.A., 2015, An early Arikareean (middle Oligocene) mammal assemblage from west central Montana: Journal of Vertebrate Paleontology, Program and Abstracts, p. 138.

Hanson, D.A., and Scannella, J., 2016, Skull variability within a population of the large oreodont *Megoreodon grandis* from a single locality in west central Montana—A preliminary assessment: Journal of Vertebrate Paleontology, Program and Abstracts, p. 149.

Harris, J.D., and Dodson, P., 2004, A new diplodocid sauropod from the Upper Jurassic Morrison Formation of Montana, USA: Acta Palaeontologica Polonica, v. 49, p. 197–210.

Harris, J.D., and Lacovara, K.J., 2010, Enigmatic fossil footprints from the Sundance Formation (Upper Jurassic) of Bighorn Canyon National Recreation Area, Wyoming: Ichnos, v. 11, p. 151–166, doi: https://doi.org/10.1080/10420940490442304

Hibbard, C.W., and Keenmon, K.A., 1950, New evidence of the lower Miocene age of the Blacktail Deer Creek Formation in Montana: Contributions from the Museum of Paleontology, Ann Arbor, University of Michigan, v. 8, p. 193–204.

Holland, W.J., 1909, *Deinosuchus hatcheri*, a new genus and species of crocodile from the Judith River beds of Montana: Carnegie Museum Annals, v. 6, p. 281–294.

Hopkins, S.S.B., 2004, Phylogeny and biogeography of the genus *Ansomys* Qiu, 1987 (Mammalia: Rodentia: Aplodontidae) and a description of a new species from the Barstovian (mid-Miocene) of Montana: Journal of Paleontology, v. 78, no. 4, p. 731–740, doi: https://doi.org/10.1666/0022-336 0(2004)078%3C0731:PABOTG%3E2.0.CO;2

Horner, J.R., 1979, Upper Cretaceous dinosaurs from the Bearpaw Shale (marine) of south-central Montana, with a checklist of Upper Cretaceous dinosaur remains from marine sediments in North America: Journal of Paleontology, v. 53, p. 566–577.

Horner, J.R., 1982, Evidence of colony nesting and "site fidelity" among ornithischian dinosaurs: Nature, v. 297, p. 675–676.

Horner, J.R., 1985, The stratigraphic position of the Bear Gulch Limestone (mid Carboniferous) of central Montana, in Neuvième Congrès International Stratigraphic and Geological Carbonifière: Compte Rendu v. V, p. 427–436.

Horner, J.R., 1988, A new hadrosaur (Reptilia, Ornithischia) from the Upper Cretaceous Judith River Formation of Montana: Journal of Vertebrate Paleontology v. 8, p. 314–321, doi: https://doi.org /10.1080/02724634.1988.10011714

Horner, J.R., 1989, The Mesozoic terrestrial ecosystems of Montana, *in* French, D.E., and Grabb, R.F., eds., Geologic Resources of Montana:
Montana Geological Society Field Conference Guidebook, Montana Centennial edition, v. 1, p. 153–162.

Horner, J.R., 1992, Cranial morphology of *Prosaurol-ophus* (Ornithischia: Hadrosauridae) with descriptions of two new hadrosaurid species and an evaluation of hadrosaurid phylogenetic relationships: Museum of the Rockies Occasional Paper v. 2, p. 1–119.

Horner, J.R., 1999, Egg clutches and embryos of two hadrosaurian dinosaurs: Journal of Vertebrate Paleontology, v. 19, p. 607–611, doi: https://doi.or g/10.1080/02724634.1999.10011174

Horner, J.R., and Lund, R., 1985, Biotic distribution and diversity in the Bear Gulch Limestone, *in* Neuvième Congrès International Stratigraphic and Geological Carbonifière: Compte Rendu v. V, p. 437–442.

Horner, J.R., Varricchio, D.J., and Goodwin, M.B., 1992, Marine transgressions and the evolution of Cretaceous dinosaurs: Nature, v. 358, p. 59–61.

Horner, J.R., and Currie, P.J., 1994, Embryonic and neonatal morphology and ontogeny of a new species of *Hypacrosaurus* (Ornithischia, Lambeosauridae) from Montana and Alberta, *in* Carpenter, K., Hirsch, K.F., and Horner, J.R., eds., Dinosaur eggs and babies: Cambridge, Massachusetts, Cambridge University Press, p. 312–336.

Horner, J.R., Goodwin, M.B., and Myhrvold, N., 2011, Dinosaur census reveals abundant *Tyrannosaurus* and rare ontogenetic stages in the Upper Cretaceous Hell Creek Formation (Maastrichtian), Montana, USA: PLoS ONE, v. 6, 9 p., doi: https:// doi.org/10.1371/journal.pone.0016574

Horner, J.R., and Makela, R., 1979, Nest of juveniles provides evidence of family structure among dinosaurs: Nature v. 281, p. 296–298.

Horner, J.R., and Weishampel, D.B., 1988, A comparative embryological study of two ornithischian dinosaurs: Nature v. 332, p. 256–257.

Houde, P., 1988, Paleognathus birds from the early Tertiary of the Northern Hemisphere: Publications of the Nuttall Ornithological Club, v. 22, p. 1–148.

Hough, J., 1955, An upper Eocene fauna from the Sage Creek area, Beaverhead County, Montana: Journal of Paleontology, v. 29, no. 1, p. 22–36.

Hough, J.R., 1961, Review of Oligocene didelphid marsupials: Journal of Paleontology, v. 35, no. 1, p. 218–228.

Hutchison, J.H., 2009, New soft-shelled turtles (Plastomeninae, Trionychidae, Testudines) from the Late Cretaceous and Paleocene of North America: PaleoBios, v. 29, no. 2, p. 36–47.

Hutchison, J.H., 2013, New turtles from the Paleogene of North America, *in* Brinkman, D.B., Holroyd, P.A., and Gardner, J.D., eds., Morphology and Evolution of Turtles: Springer, p. 477–497.

Hunter, J.P, Heinrich, R.E., and Weishampel, D.B., 2010, Mammals from the St. Mary River Formation (Upper Cretaceous), Montana: Journal of Vertebrate Paleontology, v. 30, p. 885–898, doi: https://doi.org/10.1080/02724631003763490

Jackson, F., and Varricchio, D.J., 2016, Fossil egg and eggshells from the Upper Cretaceous Hell Creek Formation, Montana: Journal of Vertebrate Paleontology, v. 36, 14 p., doi: https://doi.org/10.1080 /02724634.2016.1185432

Janvier, P., and Lund, R., 1983, *Hardistiella montanensis* n. gen. et sp. (Petromyzontida) from the Lower Carboniferous of Montana, with remarks

on the affinities of the lampreys: Journal of Vertebrate Paleontology v. 2, p. 407–413, doi: https://doi.org/10.1080/02724634.1983.10011943

- Jenkins, F.A., and Schaff, C.R., 1988, The Early Cretaceous mammal *Gobiconodon* (Mammalia, Triconodonta) from the Cloverly Formation in Montana: Journal of Vertebrate Paleontology, v. 8, p. 1–24, doi: https://doi.org/10.1080/02724634.19 88.10011681
- Koerner, H.E., 1940, The geology and vertebrate paleontology of the Fort Logan and Deep River formations of Montana: American Journal of Science, v. 238, no. 12, p. 837–862.
- Korth, W.W., 1981, New Oligocene rodents from western North America: Annals of the Carnegie Museum, v. 50, p. 289–318.
- Korth, W.W., 1992, A new genus of prosciurine rodent (Mammalia: Rodentia: Aplodontidae) from the Oligocene (Orellan) of Montana: Annals of the Carnegie Museum, v. 61, p. 171–175.
- Korth, W.W., 2012, Aplodontid rodents (Mammalia) from the Orellan (early Oligocene) Canyon Ferry fauna of Montana: Paludicola, v. 9, no. 1, p. 1–6.
- Korth, W.W., and Tabrum, A.R., 2011, A new aplodontoid rodent (Mammalia) from the early Oligocene (Orellan) of Montana and a suggested origin for the family Mylagaulidae: Annals of the Carnegie Museum, v. 80, no. 1, p. 67–81.
- Korth, W.W., and Tabrum, A.R., 2016, A new genus of cylindrodontid rodent from the Chadronian (late Eocene) of southwestern Montana and a reassessment of the genus *Pseudocylindrodon* Burke, 1935: Annals of the Carnegie Museum, v. 84, no. 1, p. 75–93.
- Korth, W.W., and Tabrum, A.R., 2017, Rodents (Mammalia) from Diamond O Ranch local fauna, southwestern Montana: Annals of the Carnegie Museum, v. 84, no. 4, p. 301–318.
- Krause, D.W., 1987, *Baiotomeus*, a new ptilodontid multituberculate (Mammalia) from the middle Paleocene of western North America: Journal of Paleontology, v. 61, p. 595–603, doi: https://doi. org/10.1017/S0022336000028766
- Krause, D.W., and Gingerich, P.D., 1983, Mammalian fauna from the Douglas Quarry, earliest Tiffanian (Late Paleocene) of the eastern Crazy Mountain Basin, Montana: Contributions from the Museum

of Paleontology, Ann Arbor, University of Michigan, v. 26, p. 157–196.

- Kuenzi, W.D., and Fields, R.W., 1971, Tertiary stratigraphy, structure, and geologic history, Jefferson Basin, Montana: Geological Society of America Bulletin, v. 82, no. 12, p. 3373–3394, doi: https:// doi.org/10.1130/0016-7606(1971)82[3373:TS-SAGH]2.0.CO;2
- Lash, C.E., 2011, Depositional environment and taphonomy of marine vertebrate biofacies in the Lower Cretaceous (Albian) Thermopolis Shale, south-central Montana: Bozeman, Montana State University, M.S. thesis, 172 p.
- Leidy, J., 1856, Notices of the remains of extinct reptiles and fishes, discovered by Dr. F.V. Hayden in the badlands of the Judith River, Nebraska Territory: Proceedings of the Academy of Natural Sciences v. 8, p. 72.
- Leidy, J., 1873, Contributions to the extinct vertebrate fauna of the Western Territories, *in* Hayden, F.V., ed., Report of the U.S. Geological Survey of the Territories, Part 1, p. 14–358.
- LaRock, J.W., 2001, Sedimentology and taphonomy of a dinosaur bonebed from the Upper Cretaceous (Campanian) Judith River Formation of north central Montana: Bozeman, Montana State University, M.S. thesis, p. 1–61.
- Lillegraven, J.A., and Tabrum, A.R., 1983, A new species of Centetodon (Mammalia, Insectivora, Geolabididae) from southwestern Montana and its biogeographical implications: Contributions to Geology, University of Wyoming, v. 22, p. 57–73.
- Longrich, N.R., 2013, *Judiceratops tigris*, a new horned dinosaur from the Middle Campanian Judith River Formation of Montana: Bulletin of the Peabody Museum of Natural History, v. 54, p. 51–65.
- Lorenz, J.C., and Gavin, W., 1984, Geology of the Two Medicine Formation and the sedimentology of a dinosaur nesting ground, *in* McBane, J.D., and Garrison, P.B., eds., Northwest Montana and adjacent Canada: Montana Geological Society Field Conference Guidebook, p. 175–186.
- Lund, R., 1974, *Stethacanthus altonensis* (Elasmobranchii) from the Bear Gulch Limestone of Montana: Annals of the Carnegie Museum, v. 45, p. 161–178.

Lund, R., 1977a, *Echinochimaera meltoni* new genus and species (Chimaeriformes), from the Mississippian of Montana: Annals of the Carnegie Museum, v. 46, p. 195–221.

Lund, R., 1977b, A new petalodont (Chondrichthyes, Bradyodonti) from the Upper Mississippian of Montana: Annals of the Carnegie Museum, v. 46, p. 129–155.

Lund, R., 1980, Viviparity and intrauterine feeding in a new holocephalan fish from the Lower Carboniferous of Montana: Science v. 209, p. 697–699, doi: https://doi.org/10.1126/science.209.4457.697

Lund, R., 1982, *Harpagofututor volsellorhinus* new genus and species (Chondrichthyes, Chondrenchelyiformes) from the Namurian Bear Gulch Limestone, *Chondrenchelys problematica* Traquair (Visean) and their sexual dimorphism: Journal of Paleontology, v. 56, p. 938–958.

Lund, R., 1983, On a dentition of Polyrhizodus (Chondrichthyes, Petalodontiformes) from the Bear Gulch Limestone: Journal of Vertebrate Paleontology v. 3, p. 1–6, doi: https://doi.org/10.1080/02 724634.1983.10384478

Lund, R., 1984, On the spines of the Stethacanthidae (Chondrichthyes), with a description of a new genus from the Mississippian Bear Gulch Limestone: Geobios, v. 17, p. 281–295, doi: https://doi. org/10.1016/S0016-6995(84)80095-9

Lund, R., 1985, The morphology of *Falcatus falcatus* (St. John and Worthen), a Mississippian stethacantid chondrichthyan from the Bear Gulch Limestone of Montana: Journal of Vertebrate Paleontology, v. 5, p. 1–19, doi: https://doi.org/10. 1080/02724634.1985.10011842

Lund, R., 1986, On *Damocles serratus*, nov. gen. et sp. (Elasmobranchii, Cladodontida) from the Upper Mississippian Bear Gulch Limestone of Montana: Journal of Vertebrate Paleontology, v. 6, p. 12–19, doi: https://doi.org/10.1080/02724634.198 6.10011594

Lund, R., 1988, New Mississippian Holocephali (Chondrichthyes) and the evolution of the Holocephali, *in* Russell, D.E., Santoro, J.P., and Sigogneau-Russell, D., eds., Teeth Revisited: Proceedings of the VII International Symposium on Dental Morphology: Paris, Memoir National Museum Natural History, (serie C) v. 53, p. 195–205.

Lund, R., 1989, New petalodonts (Chondrichthyes) from the Upper Mississippian Bear Gulch Limestone (Namurian E2b) of Montana: Journal of Vertebrate Paleontology v. 9, p. 350–368, doi: https://doi.org/10.1080/02724634.1989.10011767

Lund, R., 1990, Chondrichthyan life history styles as revealed by the 320 million years old Mississippian of Montana: Environmental Biology of Fishes, v. 27, p. 1–19.

Lund, R., 2000, The new actinopterygian order Guildayichthyiformes from the Lower Carboniferous of Montana (USA): Geodiversitas, v. 22, p. 171–206.

Lund, R., Greenfest-Allen, E., and Grogan, E.D., 2012, Habitat and diversity of the Bear Gulch fish: Life in a 318 million year old Mississippian bay: Palaeogeography, Palaeoclimatology, Palaeoecology, v. 342–343, p. 1–16, doi: https://doi. org/10.1016/j.palaeo.2012.04.016

Lund, R., and Grogan, E.D., 1997a, Cochliodonts from the Mississippian Bear Gulch Limestone Heath Formation; Big Snowy Group (Chesterian) of Montana and the relationships of the Holocephali: Dinofest International Symposium, Proceedings for 1997, p. 477–492.

Lund, R., and Grogan, E.D., 1997b, Relationships of the Chimaeriformes and the basal radiation of the Chondrichthyes: Reviews in Fish Biology and Fisheries, v. 7, p. 65–123.

Lund, R., and Grogan, E.D., 2004, Two tenaculum-bearing Holocephalimorpha (Chondrichthyes) from the Bear Gulch Limestone (Chesterian, Serpukhovian) of Montana, USA, part 1, *in* Arratia, G., Wilson, M.V.H., and Cloutier, R., eds., Recent advances in the origin and early radiation of vertebrates: München, Verlag Dr. Friedrich Pfeil, p. 171–188.

Lund, R., and Grogan, E.D., 2013, Fossil fishes of Bear Gulch: http://people.sju.edu/~egrogan/Bear-Gulch/index.html [Accessed_March, 11, 2020].

Lund, R., and Lund, W.L., 1984, New genera and species of coelacanths from the Bear Gulch Limestone (Lower Carboniferous) of Montana (U.S.A.): Geobios, v. 17, p. 237–244, doi: https:// doi.org/10.1016/S0016-6995(84)80145-X

- Lund, R., and Melton, W.G., Jr., 1982, A new actinopterygian fish from the Mississippian Bear Gulch Limestone of Montana: Palaeontology, v. 25, p. 85–498.
- Lund, R., and Poplin, C., 1997, The rhadinichthyids (paleoniscoid actinopterygians) from the Bear Gulch Limestone of Montana: Journal of Vertebrate Paleontology, v. 17, p. 466–486, doi: https://doi.org/10.1080/02724634.1997.10010996
- Lund, R., and Zangerl, R., 1974, *Squatinactis caudispinatus*, a new elasmobranch from the Upper Mississippian of Montana: Annals of the Carnegie Museum, v. 45, p. 43–54.
- Lund, R., Grogan, E.D., and Fath, M., 2014, On the relationships of the Petalodontiformes (Chondrichthyes): Paleontological Journal, v. 48, no. 9, p. 1015–1029.
- MacAlpin, A.J., 1947, *Paleopsephurus wilsoni* a new polyodontid fish from the Upper Cretaceous of Montana, with a discussion of allied fish, living and fossil: Contributions of the Museum of Paleontology, Ann Arbor, University of Michigan, v. 6, p. 167–234.
- Macdonald, J.R., 1956, The North American anthracotheres: Journal of Paleontology, v. 30, no. 3, p. 615–645.
- Maidment, S.C.R., Woodruff, D.C., and Horner, J.R., 2018, A new specimen of the ornithischian dinosaur *Hesperosaurus mjosi* from the Upper Jurassic Morrison Formation of Montana, USA and implications for growth and size in Morrison stegosaurs: Journal of Vertebrate Paleontology, 22 p., doi: https://doi.org/10.1080/02724634.2017.1406366
- Mallon, J.C., Ott, C.J., Larson, P.L., Iuliano, E.M., and Evans, D.C., 2016, *Spiclypeus shipporum* gen. et sp. nov., a boldly audacious new chasmosaurine ceratopsid (Dinosauria: Ornithischia) from the Judith River Formation (Upper Cretaceous: Campanian) of Montana, USA: PLoS ONE, v. 11, no. 5, 40 p., doi: https://doi.org/10.1371/journal. pone.0154218
- Marsh, O.C., 1888, A new family of horned Dinosauria from the Cretaceous: The American Journal of Science, ser. 3, v. 36, p. 477–478.
- Marsh, O.C., 1890, Description of new dinosaurian reptiles: American Journal of Science, ser. 3, v. 34, p. 81–86.

- Matthew, W.D., 1903, The fauna of the Titanotherium beds at Pipestone Springs, Montana: Bulletin of the American Museum of Natural History, v. 19, art. 6, p. 197–226.
- Matthew, W.D., and Mook, C.C., 1933, New fossil mammals from the Deep River beds of Montana: American Museum Novitates, no. 601, 7 p.
- Maxwell, W.D., and Horner, J.R., 1994, Neonate dinosaurian remains and dinosaurian eggshell from the Cloverly Formation, Montana: Journal of Vertebrate Paleontology, v. 14, p. 143–146, doi: https://doi.org/10.1080/02724634.1994.10011547
- Maxwell, W.D., and Ostrom, J.H., 1995, Taphonomy and paleontological implications of *Tenontosaurus-Deinonychus* associations: Journal of Vertebrate Paleontology v. 15, no. 4, p. 707–712, doi: https://doi.org/10.1080/02724634.1995.10011256
- McDonald, A.T., and Horner, J.R., 2010, New material of "*Styracosaurus*" *ovatus* from the Two Medicine Formation of Montana, *in* Ryan, M.J., Chinnery-Allgeier, B.J., and Eberth, D.A., eds., New perspectives on horned dinosaurs: The Royal Tyrrell Museum Ceratopsian Symposium: Bloomington and Indianapolis, Indiana University Press, p. 156–168.
- McKenna, M.C., 1990, Plagiomenids (Mammalia: ?Dermoptera) from the Oligocene of Oregon, Montana, and South Dakota, and middle Eocene of northwestern Wyoming, *in* Bown, T.M. and Rose, K.D.,eds., Dawn of the Age of Mammals in the northern part of the Rocky Mountain interior, North America: Geological Society of America Special Paper 243, p. 211–234.
- Melton, W.G., and Scott, H., 1973, Conodont bearing animals from the Bear Gulch Limestone, Montana: Geological Society of America Special Paper 141, p. 31–65.
- Mickle, K.E., Lund, R., and Grogan, E.D., 2009, Three new palaeoniscoid fishes from the Bear Gulch Limestone (Serpukhovian, Mississippian) of Montana (USA) and the relationships of lower actinopterygians: Geodiversitas, v. 31, p. 623– 668, doi: https://doi.org/10.5252/g2009n3a6
- Moberly, R.M., Jr., 1960, Morrison, Cloverly, and Sykes Mountain Formations, northern Bighorn Basin, Wyoming and Montana: Geological Society of America Bulletin, v. 71, p.1137–1176, doi: https://doi.

org/10.1130/0016-7606(1960)71[1137:MCASM-F]2.0.CO;2

- Montellano, M., 1988, *Alphadon halleyi* (Didelphidae, Marsupialia) from the Two Medicine Formation (Late Cretaceous, Judithian) of Montana: Journal of Vertebrate Paleontology, v. 8, p. 378–382, doi: https://doi.org/10.1080/02724634.1988.10011726
- Montellano, M., 1992, Mammalian fauna of the Judith River Formation (Late Cretaceous, Judithian), north central Montana: Los Angeles, University of California Publications in Geological Sciences, v. 136, p. 1–114.
- Montellano, M., Weil, A., and Clemens, W.A., 2000, An exceptional specimen of *Cimexomys judithae* (Mammalia: Multituberculata) from the Campanian Two Medicine Formation of Montana, and phylogenetic status of *Cimexomys*: Journal of Vertebrate Paleontology, v. 20, no. 2, p. 333–340, doi: https://doi.org/10.1671/0272-4634(2000)020[0333:AESOCJ]2.0.CO;2
- Murphy, N.L., Trexler, D., and Thompson, M., 2006, "Leonardo," a mummified *Brachylophosaurus* from the Judith River Formation, *in* Carpenter, K., Horns and beaks: Ceratopsian and Ornithopod dinosaurs: Bloomington, Indiana University Press, p. 117–133.
- Myers, T.S., and Storrs, G.W., 2007, Taphonomy of the Mother's Day Quarry, Upper Jurassic Morrison Formation, south-central Montana, USA: Palaios, v. 22, p. 651–666, doi: https://doi. org/10.2110/palo.2005.p05-123r
- Nichols, R., 2001, Cenozoic vertebrate paleontology and geology of southwestern Montana and adjacent areas, *in* Guidebook for the Field Trips, Hill, C.L., ed., Guidebook for the Field Trips: Society of Vertebrate Paleontology 61st Annual Meeting, Bozeman, Museum of the Rockies Occasional Paper no. 3, p. 77–144.
- Novacek, M.J., 1977, A review of Paleocene and Eocene Leptictidae (Eutheria: Mammalia) from North America: Paleobios, v. 24, p. 1–24.
- Nydam, R.L., and Cifelli, R.L., 2002, Lizards from the Lower Cretaceous (Aptian–Albian) Antlers and Cloverly Formations: Journal of Vertebrate Paleontology, v. 22, p. 286–298, doi: https://doi. org/10.1671/0272-4634(2002)022[0286:LFTL-CA]2.0.CO;2

- O'Leary, M.A., Bloch, J.I., Flynn, J.J., Gaudin, T.J., Giallombardo, A., Giannini, N.P., Goldberg, S.L., Kraatz, B.P., Luo, Z.-X., Meng, J., Ni, X., Novacek, M.J., Perini, F.A., Randall, Z.S., Rougier, G.W., Sargis, E.J., Silcox, M.T., Simmons, N.B., Spaulding, M., Velazco, P.M., Weksler, M., Wible, J.R., and Cirranello, A.L., 2013, The placental mammal ancestor and the post-K-Pg radiation of placentals: Science, v. 339, p. 662–667, doi: https://doi.org/10.1126/science.1229237
- Olson, E.C., 1960, A Trilophosaurid reptile from the Kootenai Formation (Lower Cretaceous): Journal of Paleontology, v. 34, p. 551–555.
- Oreska, M.P.J., Carrano, M.T., and Dzikiewicz, K.M., 2013, Vertebrate paleontology of the Cloverly Formation (Lower Cretaceous), I: Faunal composition, biostratigraphic relationships, and sampling: Journal of Vertebrate Paleontology, v. 33, no. 2, p. 264–292, doi: https://doi.org/10.1080/02 724634.2012.717567
- Ostrander, G.E., 1983, A new genus of eomyid (Mammalia, Rodentia) from the early Oligocene (Chadronian), Pipestone Springs, Montana: Journal of Paleontology, v. 57, no. 1, p. 140–144.
- Osborn, H.F., 1904, New Oligocene horses: Bulletin of the American Museum of Natural History, v. 20, p. 167–179.
- Osborn, H.F., 1905, *Tyrannosaurus* and other Cretaceous carnivorous dinosaurs: Bulletin of the American Museum of Natural History, v. 21, p. 259–265.
- Ostrom, J.H., 1969, Osteology of *Deinonychus antirrhopus*, an unusual theropod from the Lower Cretaceous of Montana: Bulletin of the Peabody Museum of Natural History, v. 30, p. 1–165.
- Ostrom, J.H., 1970, Stratigraphy and paleontology of the Cloverly Formation (Lower Cretaceous) of the Bighorn Basin area, Wyoming and Montana: Bulletin of the Peabody Museum Natural History, v. 35, p. 1–234.
- Ostrom, J.H., 1976, Archaeopteryx and the origin of birds: Biological Journal of the Linnean Society, v. 8, p. 91–182.
- Padian, K., 1984, A large pterodactyloid from the Two Medicine Formation (Campanian) of Montana:

Journal of Vertebrate Paleontology, v. 4, no. 4, p. 516–524, doi: https://doi.org/10.1080/02724634.1 984.10012027

Padian, K., de Ricqlès, A.J., and Horner, J.R., 1995,
Bone histology determines identification of a new fossil taxon of pterosaur (Reptilia: Archosauria):
Comptes Rendus de l'Academie des Science, serie II, v. 320, p. 77–84.

Parcell, W., and Williams, M., 2005, Mixed sediment deposition in a retro-arc foreland basin: Lower Ellis Group (M. Jurassic), Wyoming and Montana, U.S.A.: Sedimentary Geology, v. 177, no. 3–4, p. 175–194, doi: https://doi.org/10.1016/j. sedgeo.2005.02.007

Parsons, W.L., and Parsons, K.M., 2009, A new ankylosaur (Dinosauria: Ankylosauria) from the Lower Cretaceous Cloverly Formation of central Montana: Canadian Journal of Earth Sciences, v. 46, no. 10, p. 721–738, doi: https://doi.org/10.1139/ E09-045

Penkalski, P., 2013, A new ankylosaurid from the Late Cretaceous Two Medicine Formation of Montana, USA: Acta Palaeontologia Polonica, v. 59, p. 617–634.

Poplin, C., and Lund, R., 2000, Two new deep-bodied actinopterygians from Bear Gulch, (Montana, USA, Lower Carboniferous): Journal of Vertebrate Paleontology, v. 20, no. 3, p. 428–449, doi: https://doi. org/10.1671/0272-4634(2000)020[0428:TNDB-PA]2.0.CO;2

Poplin, C., and Lund, R., 2002, Two Carboniferous fine-eyed paleoniscoids (Pisces, Actinopterygii) from Bear Gulch (USA): Journal of Paleontology, v. 76, no. 6, p. 1014–1028, doi: https://doi. org/10.1017/S002233600005784X

Porter, K.W., Dyman, T.S., Tysdal, R.G., 1993, Sequence boundaries and other surfaces in Lower and lower Upper Cretaceous rocks of central and southwest Montana: A preliminary report, *in* Hunter, L.D., ed., Energy and mineral resources of central Montana: Montana Geological Society Field Conference Guidebook, p. 45–59.

Prieto-Marquez, A., 2005, New information on the cranium of *Brachylophosaurus*, with a revision of its phylogenetic position: Journal of Vertebrate Paleontology, v. 25, no. 1, p. 144–156, doi: https://doi. org/10.1671/0272-4634(2005)025[0144:NIOT-CO]2.0.CO;2

Prieto-Marquez, A., 2010, *Glishades ericksoni*, a new hadrosauroid (Dinosauria: Ornithopoda) from the Late Cretaceous of North America: Zootaxa, v. 2452, no. 1, p. 1–17.

Prothero, D.R., 1986, A new Oromerycid (Mammalia, Artiodactyla) from the early Oligocene of Montana: Journal of Paleontology, v. 60, no. 2, p. 458–465, doi: https://doi.org/10.1017/ S0022336000021983

Radinsky, L.B., 1967, A Review of the Rhinocerotoid Family Hyracodontidae (Perissodactyla): Bulletin of the American Museum of Natural History, v. 136, no. 1, 46 p.

Reed, C.A., 1954, Some fossorial mammals from the Tertiary of western North America: Journal of Paleontology, v. 28, no. 1, p. 102–111.

Rensberger, J.M., 1981, Evolution in a late Oligocene–early Miocene succession of meniscomyine rodents in the Deep River Formation, Montana: Journal of Vertebrate Paleontology, v. 1, no. 2, p. 185–209, doi: https://doi.org/10.1080/02724634.1 981.10011891

Rich, T.H.V., and Rasmussen, D.L., 1973, New North American erinaceine hedgehogs (Mammalia, Insectivora): Occasional Papers of the Museum of Natural History, Lawrence, University of Kansas, v. 21, p. 1–54.

Rogers, R.R, Swisher III, C.C., and Horner, J.R., 1993, ⁴⁰Ar/³⁹Ar age and correlation of the non-marine Two Medicine Formation (Upper Cretaceous), northwestern Montana, USA: Canadian Journal of Earth Sciences, v. 30, p. 1066–1075, doi: https:// doi.org/10.1139/e93-090

Ryan, M.J., Evans, D.C., Currie, P.J., and Loewen, M.A., 2014, A new chasmosaurine from northern Larmidia expands frill disparity in ceratopsid dinosaurs: Naturwissenschaften, v. 101, p. 505–512.

Ryan, M.J., Russell, A.P., and Hartman, S., 2010, A new chasmosaurine ceratopsid from the Judith River Formation, Montana, *in* Ryan, M.J., Chinnery-Allgeier, B.J., and Ebreth, D.A., eds., New Perspectives on Horned Dinosaurs: The Royal Tyrrell Museum Ceratopsian Symposium, Bloomington, Indiana University Press, p. 91–116.

Horner and Hanson: Vertebrate Paleontology

Sahni, A., 1972, The vertebrate fauna of the Judith River Formation, Montana: Bulletin of the American Museum of Natural History, v. 147, no. 6, p. 321–412.

Sampson, S.D., 1995, Two new horned dinosaurs from the Upper Cretaceous Two Medicine Formation of Montana; with a phylogenetic analysis of the Centrosaurinae (Ornithischia: Ceratopsidae): Journal of Vertebrate Paleontology, v. 15, no. 4, p. 743–760, doi: https://doi.org/10.1080/02724634.1 995.10011259

Sandberg, C.A., 1961, Widespread Beartooth Butte Formation of Early Devonian age in Montana and Wyoming and its paleogeographic significance: American Association of Petroleum Geologists Bulletin, v. 45, p. 1301–1309.

Schaeffer, B., 1949, A teleost from the Livingston Formation of Montana: American Museum Novitates, no. 1427, p. 1–16.

Schaeffer, B., and Patterson, C., 1984, Jurassic fishes from the western United States, with comments on Jurassic fish distribution: American Museum Novitates, no. 2796, p. 1–86.

Schmitt, J.G., Jackson, F.D., and Hanna, R.R., 2014,
Debris flow origin of an unusual Late Cretaceous hadrosaur bonebed in the Two Medicine Formation of western Montana, *in* Eberth, D, and Evans,
D., eds., Hadrosaurs: Bloomington, Indiana University Press, p. 486–501.

Schweitzer, M.H., Zheng, W., Organ, C.L., Avci, R., Suo, Z., Freimark, L.M., Lebleu, V.S., Duncan, M.B., Vander Heiden, M.G., Neveu, J.M., Lane, W.S., Cottrell, J.S., Horner, J.R., Cantley, L.C., Kalluri, R., and Asara, J.M., 2009, Biomolecular characterization and protein sequences of the Campanian hadrosaur *B. canadensis*: Science, v. 324, p. 626–631, doi: https://doi.org/10.1126/science.1165069

Scott, 1893, The Mammalia of the Deep River beds: Transactions of the American Philosophical Society, v. 18, no. 2, p. 55–185.

Scott, C.S., and Krause, D.W., 2006, Multituberculates (Mammalia, Allotheria) from the earliest Tiffanian (late Paleocene) Douglass Quarry, eastern Crazy Mountains Basin, Montana: Contributions from the Museum of Paleontology, Ann Arbor, University of Michigan v. 31, no. 10, p. 211–243. Shufeldt, R.W., 1915, The fossil remains of a species of *Hesperornis* found in Montana: The Auk, v. 32, p. 290–294.

Simmons, N.B., 1987, A revision of *Taeniolabis* (Mammalia: Multituberculata), with a new species from the Puercan of eastern Montana: Journal of Paleontology, v. 61, no. 4, p. 794–808, doi: https://doi.org/10.1017/S0022336000029140

Simpson, G.G., 1927, Mammalian fauna of the Hell Creek Formation of Montana: American Museum Novitates, no. 267, p. 1–7.

Simpson, G.G., 1928, A new mammalian fauna from the Fort Union of southern Montana: American Museum Novitates, no. 297, p. 1–15.

Simpson, G.G., 1935, New Paleocene mammals from the Fort Union of Montana: Proceedings of the United States National Museum, v. 83, p. 221– 244.

Simpson, G.G., 1936, A new fauna from the Fort Union of Montana: American Museum Novitates, no. 873, p. 1–27.

Simpson, G.G., 1937, The Fort Union of the Crazy Mountain field, Montana and its mammalian faunas: Washington, D.C., Smithsonian Institution, United States National Museum Bulletin 169, p. 1–287.

Simpson, G.G., 1940, Studies on the earliest primates: Bulletin of the American Museum of Natural History, v. 77, p. 185–212.

Simpson, G.G., 1941, A new Oligocene Insectivore: American Museum Novitates, no. 1150, 3 p.

Sloan, R.E., 1981, Systematics of Paleocene multituberculates from the San Juan Basin, New Mexico, *in* Lucas, S.G., Rigby, J.K. Jr., and Kues, B.S., eds., Advances in San Juan Basin Paleontology: Albuquerque, University of New Mexico Press, p. 127–160.

Sloan, R.E., 1987, Paleocene and latest Cretaceous mammal ages, biozones, magnetozones, rates of sedimentation, and evolution, *in* Fassett, J.E., and Rigby, J.K. Jr., eds., The Cretaceous–Tertiary boundary in the San Juan and Raton Basins: Geological Society of America Special Paper 209, p. 165–204.

Sloan, R.E., and Van Valen, L., 1965, Cretaceous mammals from Montana: Science v. 148, no.

3667, p. 220–227, doi: https://doi.org/10.1126/ science.148.3667.220

- Smith, L.N., Hill, C.L., and Reiten, J., 2020, Quaternary and late Tertiary of Montana: Climate, glaciation, stratigraphy, and vertebrate fossils, *in* Metesh, J.J., and Vuke, S.M., eds., Geology of Montana—Geologic History: Montana Bureau of Mines and Geology Special Publication 122, v. 1, 64 p.
- Sternberg, C.H., 1909, The Life of a fossil hunter: New York, H. Holt, 286 p.
- Sues, H.D., 1980, Anatomy and relationships of a new hypsilophodontid dinosaur from the Lower Cretaceous of North America: Palaeontographica Abteilung a Palaeozoologie-Stratigraphie, v. 169, p. 51–72.
- Sutton, J.F., and Genoways, H.H., 1974, A new vespertilionine bat from the Barstovian deposits of Montana: Lubbock, Texas Tech University Museum, Occasional Papers, no. 20, 8 p.
- Sutton, J.F., and Korth, W.W., 1995, Rodents (Mammalia) from the Barstovian (Miocene) Anceney local fauna: Montana: Annals of the Carnegie Museum, v. 64, p. 267–314.
- Tabrum, A.R., 2001, Tertiary paleontology of southwestern Montana and adjacent Idaho, *in* Hill, C.L., ed., Guidebook for the Field Trips, Society of Vertebrate Paleontology 61st Annual Meeting: Bozeman, Museum of the Rockies, Occasional Paper no. 3, p. 93–112.
- Tabrum, A.R., and Metais, G., 2007, *Pipestoneia douglassi*, A new genus and species of seleno-dont artiodactyl from the Pipestone Springs area, Jefferson County, Montana: Bulletin of the Carnegie Museum of Natural History, Mammalian Paleontology on a Global Stage: Papers in Honor of Mary R. Dawson, v. 39, p. 83–96.
- Tschopp, E., Mateus, O.V., and Benson, R.B.J., 2015, A specimen-level phylogenetic analysis and taxonomic revision of the Diplodocidae (Dinosauridae, Sauropoda): PeerJ, v. 3, 298 p., doi: https:// doi.org/10.7717/peerj.857
- Turner, C.E., and Peterson, F., 1999, Biostratigraphy of dinosaurs in the Upper Jurassic MorrisonFormation of the Western Interior, U.S.A., *in*Gillette, D., ed., Vertebrate Paleontology in Utah:Miscellaneous Publication of the Utah Geological

Survey, 99-1, p. 77-114.

- Ullmann, P.V., Varricchio, D., and Knell, M.J., 2012, Taphonomy and taxonomy of a vertebrate microsite in the mid-Cretaceous (Albian–Cenomanian) Blackleaf Formation, southwest Montana: Historical Biology, v. 24, no. 3, p. 311–328, doi: https:// doi.org/10.1080/08912963.2011.602405
- Van Valen, L., 1965, A middle Palaeocene Primate: Nature, v. 207, p. 435–436.
- Van Valen, L., 1966, Deltatheridia, a new order of mammals: Bulletin of the American Museum of Natural History, v. 132, 126 p.
- Van Valen, L., 1967, New Paleocene insectivores and insectivore classification: Bulletin of the American Museum of Natural History, v. 135, p. 217–284.
- Van Valen, L.M., 1978, The beginning of the age of mammals: Evolutionary Theory, v. 4, p. 45–80.
- Van Valen, L.M., and Sloan, R.E., 1965, The earliest primates: Science, v. 150, no. 3697, p. 743–745, doi: https://doi.org/10.1126/science.150.3697.743
- Van Valen, L.M., 1994, The origin of the plesiadapid primates and the nature of Purgatorius: Evolutionary Monographs, v. 15, p. 1–79.
- Varricchio, D.J., 2001, Gut contents from a Cretaceous tyrannosaurid: Implications for theropod dinosaur digestive tracts: Journal of Paleontology, v. 75, p. 401–406.
- Varricchio, D.J., 2002, A new bird from the Upper Cretaceous Two Medicine Formation of Montana: Canadian Journal of Earth Sciences, v. 39, no. 1, p. 19–26, doi: https://doi.org/10.1139/e01-057
- Varricchio, D.J., and Chiappe, L.M., 1995, A New Enantiornithine bird from the Upper Cretaceous Two Medicine Formation of Montana: Journal of Vertebrate Paleontology, v. 15, no. 1, p. 201–204, doi: https://doi.org/10.1080/02724634.1995.10011219
- Varricchio, D.J., Jackson, F.D., and Trueman, C.N., 1999, A nesting trace with eggs for the Cretaceous theropod dinosaur *Troodon formosus*: Journal of Vertebrate Paleontology, v. 19, no. 1, p. 91–100, doi: https://doi.org/10.1080/02724634.1999.1001 1125
- Varricchio, D.J., and Horner, J.R., 1993, Hadrosaurid and lambeosaurid bone beds from the Upper Cretaceous Two Medicine Formation of Montana:

Taphonomic and biologic implications: Canadian Journal of Earth Sciences, v. 30, no. 5, p. 997–1006, doi: https://doi.org/10.1139/e93-083

Varricchio, D.J., Horner, J.R., and Jackson,
F.D., 2002, Embryos and eggs for the Cretaceous theropod dinosaur *Troodon formosus*: Journal of Vertebrate Paleontology,
v. 22, no. 3, p. 564–576, doi: https://doi. org/10.1671/0272-4634(2002)022[0564:E-AEFTC]2.0.CO;2

Varricchio, D.J., Martin, A.J., and Katsura, Y., 2007, First trace and body fossil evidence of a burrowing, denning dinosaur: Proceedings of the Royal Society B: Biological Sciences, v. 274, p. 1361– 1368.

Wang, X., Tedford, R.H., and Taylor, B.E., 1999,Phylogenetic systematics of the Borophaginae (Carnivora: Canidae): Bulletin of the American Museum of Natural History, v. 243, 391 p.

Wang, X., Wideman, B.C., Nichols, R., and Hanneman, D.L., 2004, A new species of *Aelurodon* (Carnivora, Canidae) from the Barstovian of Montana: Journal of Vertebrate Paleontology, v. 24, no. 2, p. 445–452, doi: https://doi. org/10.1671/2493

Whetstone, K.N., 1978, A new genus of cryptodiran turtles (Testudinoidea, Chelydridae) from the Upper Cretaceous Hell Creek Formation of Montana: Lawrence, University of Kansas Science Bulletin, v. 51, p. 539–563.

White, T.E., 1954, Preliminary analysis of the fossil vertebrates of the Canyon Ferry Reservoir area: Proceedings of the United States National Museum, v. 103, p. 395–438.

Wilimovsky, N.J., 1956, Protoscaphirhynchus squamosus, a new sturgeon from the Upper Cretaceous of Montana: Journal of Paleontology, v. 30, no. 5, p. 1205–1208.

Williams, L.A., 1983, Deposition of the Bear Gulch Limestone: A Carboniferous plattenkalk from central Montana: Sedimentology v. 30, no. 6, p. 843–860, doi: https://doi. org/10.1111/j.1365-3091.1983.tb00714.x

Williamson, T.E., and Carr, T.D., 2003, A new genus of highly derived pachycephalosaurian from western North America: Journal of Vertebrate Paleontology, v. 22, no. 4, p. 779–801, doi: https://doi.or g/10.1671/0272-4634(2002)022[0779:ANGOD-P]2.0.CO;2

Williamson, T.D., Brusatte, S.L., Carr, T.D., Weil, A., and Standhardt, B.R., 2012, The phylogeny and evolution of Cretaceous–Paleogene metatherians: Cladistic analysis and description of new early Palaeocene specimens from the Nacimiento Formation, New Mexico: Journal of Systematic Palaeontology, v. 10, no. 4, p. 625–651, doi: https://doi.org/10.1080/14772019.2011.631592

Wilson, J.A., and Smith, M.B., 1996, New remains of *Amphicoelias* Cope (Dinosauria: Sauropoda) from the Upper Jurassic of Montana and diplodocoid phylogeny: Journal of Vertebrate Paleontology, v. 16, p. 73A.

Wilson, G.P., Clemens, W.A., Horner, J.R., and Hartman, J.H., eds., 2014, Through the end of the Cretaceous in the type locality of the Hell Creek Formation in Montana and adjacent areas: Geological Society of America Special Paper 503, 392 p.

Wilson, M.C., 2003, Pleistocene vertebrates from the Doeden Local Fauna (Illinoian/Sangamonian?), Yellowstone River Valley, eastern Montana: Geological Society of America, Abstracts with Programs, v. 35, no. 5, p. 16.

Wood, A.E., 1931, Phylogeny of the heteromyid rodents: American Museum Novitates, v. 501, 21 p.

Wood, A.E., 1933, A new heteromyid rodent from the Oligocene of Montana: Journal of Mammalogy, v. 14, no. 2, p. 134–141.

Wood, A.E., and Konizeski, R.L., 1965, A new eutypomyid rodent from the Arikareean (Miocene) of Montana: Journal of Paleontology, v. 39, no. 3, p. 492–496.

Woodruff, D.C., 2012, A new titanosauriform from the Early Cretaceous Cloverly Formation of Montana: Cretaceous Research, v. 36, p. 58–66, doi: https://doi.org/10.1016/j.cretres.2012.02.003

Woodruff, D.C., and Foster, J.R., 2017, The first specimen of *Camarasaurus* (Dinosauria: Sauropoda) from Montana: The northernmost occurrence of the genus: PLoS ONE, v. 12, no. 5, 61 p., doi: https://doi.org/10.1371%2Fjournal.pone.0177423

Woodruff, D.C., Carr, T.D., Storrs, G., Waskov, K.A., Scannella, J.B., Norden, K.K., and Wilson, J.P., 2018, The smallest *Diplodocus* skull: Ontoge-

ny recapitulating phylogeny and growth-related dietary changes in the largest dinosaurs: Scientific Reports, v. 8, 61 p., doi: https://doi.org/10.1038/ s41598-018-32620-x

Woodward, H.N., Freedman Fowler, E.A., Farlow, J.O., and Horner, J.R., 2015, *Maiasaura*, a model organism for extinct vertebrate population biology: A large sample statistical assessment of growth dynamics and survivorship: Paleobiology, v. 41, no. 4, p. 503–527, doi: https://doi. org/10.1017/pab.2015.19

Young, G.C., 2010, Placoderms (armored fish): Dominant vertebrates of the Devonian Period: Annual Review of Earth and Planetary Sciences, v. 38, p. 523–550, doi: https://doi.org/10.1146/annurev-earth-040809-152507

Zack, S.P., Penkrot, T.A., Krause, D.W., and Maas, M.C., 2005, A new apheliscine "condylarth" mammal from the late Paleocene of Montana and Alberta and the phylogeny of "hyopsodontids": Acta Palaeontologica Polonica, v. 50, no. 4, p. 809–830.

Zidek, J., 1980, Acanthodes lundi, new species (Acanthodii) and associated coprolites from uppermost Mississippian Heath Formation of central Montana: Annals of the Carnegie Museum, v. 49, p. 49–78.