

*Sunday, December 12

*Sunday, December 19

Thursday, December 23

*Sunday, January 2

*Sunday, January 9



2021 SAN FRANCISCO 49ERS SCHEDULE

PRESEASON

Date	Opponent	Pacific Time	Local Time	Network
Saturday, August 14	Kansas City	5:30 p.m.		KPIX 5
Sunday, August 22	at Los Angeles Chargers	4:30 p.m.		KPIX 5
Sunday, August 29	Las Vegas	1:00 p.m.		KPIX 5
	REGULAR S	SEASON		
Date	Opponent	Pacific Time	Local Time	Network
Sunday, September 12	at Detroit	10:00 a.m.	1:00 p.m.	FOX
Sunday, September 19	at Philadelphia	10:00 a.m.	1:00 p.m.	FOX
Sunday, September 26	Green Bay	5:20 p.m.		NBC
Sunday, October 3	Seattle	1:05 p.m.		FOX
*Sunday, October 10	at Arizona	1:25 p.m.		FOX
Sunday, October 17	BYE			
*Sunday, October 24	Indianapolis	5:20 p.m.		NBC
*Sunday, October 31	at Chicago	10:00 a.m.	12:00 p.m.	FOX
*Sunday, November 7	Arizona	1:25 p.m.		FOX
Monday, November 15	Los Angeles Rams	5:15 p.m.		ESPN
*Sunday, November 21	at Jacksonville	10:00 a.m.	1:00 p.m.	FOX
*Sunday, November 28	Minnesota	1:25 p.m.		FOX
*Sunday, December 5	at Seattle	5:20 p.m.		NBC

"Flexible scheduling" will be used in Weeks 11-18. Additionally, in Weeks 5-10, flexible scheduling may be used in no more than two weeks. In Weeks 5-17, the schedule lists the games tentatively set for Sunday Night Football on NBC. Only Sunday afternoon games are eligible to be moved to Sunday night, in which case the tentatively scheduled Sunday night game would be moved to an afternoon start time.

10:00 a.m.

1:05 p.m.

5:20 p.m.

1:05 p.m.

1:25 p.m.

1:00 p.m.

7:20 p.m.

CBS

CBS

NFLN CBS

FOX

For Week 18, the Sunday night game will be announced no later than six days prior to January 9. The schedule does not list a Sunday night game in Week 18, but an afternoon game with playoff implications will be moved to that time slot. Flexible scheduling ensures quality matchups in all Sunday time slots in those weeks and gives "surprise" teams a chance to play their way into primetime.

Flexible scheduling will not be applied to games airing on Thursday or Monday nights.

49ERS MEDIA GUIDE CREDITS

Editors: Mike Chasanoff, Peter Volmut, Tessa Giammona, Ellie Cross

Editorial Assistants: Roger Hacker, Jacob Fill

at Cincinnati

at Tennessee

at Los Angeles Rams

Atlanta

Houston

Photography: Terrell Lloyd, Meg Williams, Michael Zagaris, Kym Fortino, Associated Press

Historical Photography: Bill Fox, Jeff Bayer, Frank Rippon, Dennis Desprois, Dave Beronio



1



TABLE OF CONTENTS

RECORDS

ORGANIZATION	
2021 Schedule	1
Table of Contents	2
Club Directory	3-4
Denise DeBartolo York & John York - Co-Chairmen	5-8
Jed York - Chief Executive Officer	
John Lynch - General Manager	11-12
Paraag Marathe - President of 49ers Enterprises &	
Executive Vice President of Football Operations	13
Al Guido - President	14-15
Alex Chang - Chief Marketing Officer	16
Hannah Gordon - Chief Administrative Officer &	
General Counsel	17
Moon Javaid - Chief Strategy Officer	18
Brano Perkovich - Chief Investment Officer	19
Brent Schoeb - Chief Revenue Officer	20
Executives & Vice Presidents	21-39
LACCULIVES & VICE I TESIGETIES	2133
LEVI'S® STADIUM	
Levi's® Stadium Media Guide	40-59
COACHES & FOOTBALL STAFF	
Kyle Shanahan - Head Coach	60-63
All-Time 49ers Head Coaching Records	64
Coaching Staff	65-105
Pronunciation Guide	106
All-Time 49ers Coaches	
Player Personnel & Scouting	
Football Administration	123
Football Operations	
Player Health & Performance	125-131
Alumni Relations	131
Equipment	132-134
Football Communications	134-135
Groundskeeping	136-137
Logistics	137-138
Player Engagement	139
Video Operations	
PLAYERS	
Alphabetical Roster	142
Veteran Player Bios	143-401
2021 Rookie Bios	402-411
2020 SEASON REVIEW	
2020 Regular Season Statistics	412-413
2020 Player Participation	414
2020 Game-by-Game Starters & Inactives	415
2020-21 Transactions	416-421
2020 Game-by-Game Team Statistics	422-433
Last Times	
2020 Game Summaries	442-457

Individual Records Opponent Individual Records Team Records	496
POSTSEASON Postseason History Individual Postseason Records Team Postseason Records Postseason Game Summaries	503-509
All-TIME RESULTS 49ers Composite Results. 1946-49 Schedule & Results Year-by-Year Results & Statistics Record vs. Opponents Primetime Games Monday Night Football Records Offensive and Defensive Rankings Overtime Games Preseason Results Home/Away Records NFC West Standings	
INI C WEST Stationings	
HISTORY Anthony J. Morabito - 49ers Founder	

TRAINING FACILITY AND BUSINESS OFFICE

SAP PERFORMANCE FACILITY 4949 MARIE P. DEBARTOLO WAY SANTA CLARA, CA 95054 PHONE: (408) 562-4949

VISA BOX OFFICE

LEVI'S® STADIUM 4900 MARIE P. DEBARTOLO WAY SANTA CLARA, CA 95054 PHONE: (408) 579-4449

49ERS OFFICIAL WEBSITE

www.49ers.com

49ERS ON INSTAGRAM

@49ers

49ERS ON TWITTER

@49ers @49ersPR

49ERS ON FACEBOOK

www.facebook.com/SANFRANCISCO49ERS

49ERS ON SNAPCHAT

@SF49ers

49ERS ON YOUTUBE

San Francisco 49ers

LEVI'S® STADIUM WEBSITE

www.levisstadium.com

LEVI'S® STADIUM ON TWITTER

@LevisStadium

LEVI'S® STADIUM ON INSTAGRAM

@LevisStadium

LEVI'S® STADIUM ON FACEBOOK

www.facebook.com/levisstadium

STADIUM OPERATIONS

LEVI'S® STADIUM 4900 MARIE P. DEBARTOLO WAY SANTA CLARA, CA 95054 PHONE: (408) 673-2100

COLORS

49ERS RED (PANTONE 187C) 49ERS GOLD (PANTONE 872C METALLIC)

FOUNDED

1946. JOINED NFL IN 1950

Please visit the 49ers media site to find the digital version of the media guide, as well as updated statistics, rosters, transcriptions, audio files and much more at https://49ers.1rmg.com.



SAN FRANCISCO 49ERS DIRECTORY

OWNERSHIP	
Denise DeBartolo York	
John York	Co–Chairman
Jed York	Chief Executive Officer
John M. Sobrato	Co-Owner
Mark Wan	Co-Owner
Gideon Yu	Co-Owner
EXECUTIVE MANAGEMENT	
EXECUTIVE MANAGEMENT John Lynch	General Manager
Paraag Marathe Pre	esident of 49ers Enterprises &
Evecutive Vice Pro	esident of Football Operations
Al Guido	President
Alex Chang	
Hannah Gordon	Chief Administrative Officer 9
паннан богоон	
Moon Javaid	General Counsel
Moon Javaid	Chief Strategy Officer
Brano Perkovich	Chief Investment Officer
Brent Schoeb	
Rahul Chandhok	Executive Vice President,
Cor	mmunications & Public Affairs
Patty Inglis	Executive Vice President
Jim Mercurio	Executive Vice President &
Ger	neral Manager, Levi's Stadium
COACHING STAFF	<i>5 7</i>
Kyle Shanahan	Head Coach
Richard Hightower	Special Teams Coordinator
Mike McDaniel	Offensive Coordinator
DeMeco Ryans	
Jon EmbreeAssi	intent Head Cooch/Tight Ende
Butch BarryAssi	Aggistant Offangiya Lina
James Betcher	Caniar Defensive Assistant/
James Betcher	Senior Defensive Assistant/
	Running Game Specialist
Daniel Bullocks Brian Fleury	Safeties
Brian Fleury	Offensive Quality Control
Chris Foerster	Offensive Line
Leonard Hankerson	Offensive Quality Control
Matthew Harper	Assistant Special Teams
Andrew Hayes-Stoker	Defensive Quality Control
Johnny Holland	Linebackers
Kris Kocurek	Defensive Line
Klay Kubiak	
August Mngin	Special Teams Quality Control
Rich Scangarello	Ouarterhacke
Bobby Slowik Offer	noive Descina Come Cassielist
Darryl Tapp	Assistant Defensive Line
Dahart Turnar Ir	Dunning Pools
Robert Turner Jr.	
Cory Undlin Defens	
Wes Welker	Secondary
Wes Welker	Wide Receivers
Zach Yenser	
Nick Kray	Chief of Staff/Coaching
Patrick Hagedorn	Assistant to the Head Coach
PLAYER PERSONNEL & SCOU	TING
Adam Peters	Assistant General Manager
Ethan WaughVice	President of Player Personnel
Ran Carthon	Director of Player Personnel
RJ Gillen	Director of Pro Personnel
Fred Gammage II	
Thomas Tuna	Pro Scout
Thomas Tupa Crowley Hanlon	Pro Personnel Coordinator
Tariq Ahmad	Director of College Secuting
Idiiq Allilidu	Director of College Scouting
Justin Chabot	National Scout
Chip Flanagan	National Scout
Salli Clavelle	
Dominic DeCicco	
Ryan Kessenich	
Steve Rubio	Area Scout
Steve Slowik	Area Scout
Josh Williams	Area Scout
Travis Dauro	College Scouting Coordinator
Todd Nielson Special Pi	rojects - Coaching/Personnel
Demitrius Washington	Manager Football R&D
Matthew Ploenzke	Football R&D Analyst
Warren Ball	Scouting Assistant
Hayden Frey	Scouling Assistant
Jessi Seumalo	Scouting Assistant

FOOTBALL ADMINISTR	ATION
	Vice President &
Sei	nior Advisor to the General Manager
	Assistant to the General Manager
FOOTBALL OPERATIONS	
Brian HamptonVic	e President, Football Administration
loff Diamond	Manager, Football Administration Manager, Salary Cap
Steve Wagner	Manager, Football Systems
	Software Developer
Dyng Au	Software Developer
	ead of Player Health & Performance
Athletic Training	
Dustin Little	Head Athletic Trainer
	Assistant Head Athletic Trainer
	Assistant Athletic TrainerRehabilitation Coordinator
	Physical Therapist
Functional Performance	
Elliott Williams	Director, Functional Performance
	Functional Performance Therapist
Nutrition	•
	Director, Nutrition
Strength & Conditioning	
Dustin Perry	Head Strength & ConditioningDirector, Performance Monitoring/
Snea Thompson	Director, Performance Monitoring/
Aaron Hill	Assistant Strength & Conditioning Assistant Strength & Conditioning
Gregory Segrove	Assistant Strength & Conditioning
ALUMNI RELATIONS	Assistant outlight & conditioning
	Director of Alumni Relations
Carri Kimball	Alumni Relations Assistant
	Alumni Coordinator
Dan Bunz	Alumni Coordinator
Jesse Sapolu	Alumni Coordinator
Eric Wright	Alumni Coordinator
	49ers/NFL Hall of Fame Consultant
DOCTORS Anthony Coglimboni MC	Primary Care/Internal Medicine
	Head Team Physician/
Tilli WoAdallis, WD	Orthopaedic Surgeon
Geoffrey Abrams, MD	Orthopaedic Surgeon
	Orthopaedic Surgeon
	Chiropractor
	Dentist
	Ophthalmologist
EQUIPMENT	D
Jay Brunetti	Director, Equipment Operations
Donovan "Doc" Dressier	Equipment Manager Assistant Equipment Manager
Robert I lovd	Assistant Equipment Manager
Allen Lina	Assistant Equipment Manager
FOOTBALL COMMUNIC	
Corry Rush Vice Pr	esident of Football Communications
Mike Chasanoff Senior	Manager, Football Communications
	Manager, Football Communications
	ordinator, Football Communications
GROUNDSKEEPING	
Matt Greiner Sen	ior Manager & Head Groundskeeper
Collador Paraigo	Manager, Groundskeeper
	Lead Groundskeeper Groundskeeper
Francisco Arrezola Roias	Groundskeeper
LOGISTICS	sui ouliuskeepei
	rector, Team Logistics & Operations
Michael Slap	Director, Operations
Stephen Spencer	Coordinator, Team Logistics
PLAYER ENGAGEMENT	
Austin Moss II	Director of Player Engagement
Shelby Soltau	Player Engagement Coordinator
VIDEÓ OPERATIONS	Director Video Onevetiene
Rrad Clark	Director, Video Operations Manager, Video Operations
Joe Cosarove	Video Operations Assistant
	Video Operations Assistant
,	1

	49ERS ENTERPRISES/INVESTMENTS
	Collin MeadorVice President, 49ers Enterprises
	ACCOUNTING & FINANCE
	Accounting
	Esther ChiVice President, Controller
	Chris Steele Director, Accounting
	Darren Wong
	Larry MacNeil
	Val Alexander
	Erin Fernandez
	Jennifer Phan
	Caitlin RitchieSenior Accountant
!	Rosemary GonzalezPayroll Specialist
	Amy MartinezPayroll Specialist
	Alyssa KutzAccounts Payable Lead
	Jeremiah LagascaAccounts Payable Lead
	Leo Perez JrAccounting Specialist
	Finance
	Jeff FongVice President, Finance
	Hasan KhanzadaDirector, Finance
	Alex Acton
	Jake Cosenza Senior Analyst, Financial Systems
	ADMINISTRATION
	Angele CoryDirector, Office of the CEO
1	Niela Ameld Frequency Assistant to the DE
	Nicky Arnold Executive Assistant to the President
	Angela Banister Executive Administrative Assistant
	Lauren Cannon Executive Administrative Assistant
	Joseph Gonzalez Executive Administrative Assistant
	Bridgette Harper Executive Administrative Assistant
	Vinette Ly Executive Administrative Assistant
	Brittney Scott Executive Administrative Assistant
	BUSINESS STRATEGY & ANALYTICS
	Sean KunduVice President, Corporate Development
	Umesh JohariVice President,
	Business Strategy & Analytics
	Business Strategy & Analytics Alison Lu Director, Business Strategy & Analytics
	Noele CrooksSenior Manager, BI & CRM
	Paul Lockhart–KorrisSenior Manager, Business
	Strategy & Analytics
	Strategy & Analytics Esther Hong Analyst, CRM
,	Illiana ValorAnalyst, Business Intelligence
	COMMUNITY IMPACT
	Jenni LukeVice President, Community Impact
	49ers EDU & Museum
	Jesse Lovejoy
	Beth Atlas Senior Manager, 49ers Museum & Curator
	Beth AtlasSenior Manager, 49ers Museum & Curator
	Missy Morrill Coordinator, Museum Operations
	Sofy Navarro Senior Manager, 49ers EDU
	Todd ValentineSenior Coordinator, 49ers EDU
•	RosAnne NandanSenior Educator, 49ers EDU
	Emilio Cortez Lead Educator, 49ers EDU
	Sara JinLead Educator, 49ers EDU
	49ers Foundation
	Justin Prettyman Executive Director,
	San Francisco 49ers Foundation
	Austin Fleishour Assistant Director, Strategic Partnerships
	Peggy Bradley
S	49ers Foundation Accounting
•	Lindsay MappSenior Manager, Operations & Events
	Kathryn LunaManager, Strategic Partnerships
	Annie LoewenCoordinator, Logistics & Operations
	49ers PREP Proof Mysels Director 40ers PREP & Fan Engagement
	Jared MuelaDirector, 49ers PREP & Fan Engagement
	Tucker BaksaSenior Manager of 49ers PREP &
	Fan Engagement
	Nick Clarke Manager, Fan Engagement
,	Nezam Etemadi Manager, 49ers PREP Flag Football
	Ryan DillardCoordinator, 49ers PREP
	Community Relations
	Stacy McCorkleDirector, Community Relations
	Michelle Beck Senior Manager, Community Relations
	Saya Lindsay Senior Manager, Community Relations
;	Rena Abu-Gharbiyeh Coordinator, Community Relations

Rena Abu-Gharbiyeh......Coordinator, Community Relations



SAN FRANCISCO 49ERS DIRECTORY

FACILITY SERVICES
Bill Howell Director, Facilities
Raul Sandoval Maintenance Supervisor
Rafael HerreraFacilities Coordinator
Eduardo SandovalCustodian
Erik Lozano BernalCustodian
Gael BasilioCustodian
Miguel SandovalCustodian
Santiago JimenezCustodian
Santiago Higareda Banuelos Maintenance Worker
HUMAN RESOURCES
Harpreet Basran Vice President, Human Resources
Cristina HernandezDirector, Human Resources
Christina JeffersonDirector, Diversity, Equality & Inclusion
Emily Bird Manager, Human Resources
Mykela Deranleau Manager, Human Resources
Surena MitchellManager, Talent Acquisition
Rona BalingitCoordinator, Human Resources
Amy Kao Office Assistant
LEGAL AFFAIRS
Jihad Beauchman Vice President, Deputy General Counsel
Jodi MarvetRisk Manager
Myka BellAssociate Counsel
MARKETING & CORPORATE COMMUNICATIONS
Roger Hacker Vice President, Corporate Communications
Aron Kennedy Vice President, Gameday Production &
Broadcast Operations
Meghan RyanVice President, Digital and Social
Joshua Conner Director, Production

Allie DickenDirector, Brand Marketing

ADMINISTRATION

Laura Johnson Director, Game Presentation & Live Events Aaron Llavore Director, Art
Terrell LloydDirector, Photography Services
Keiana MartinSenior Reporter
Derrick SanchezSenior Manager, Digital Marketing
Johnny VolkSenior Manager, Social Media
Christine ZambettiSenior Manager, Graphic Design
DC Abramson Manager, Mascot Programming
Billy Barnes
& Live Event Operations
Justin Drum Manager, Live Events & Associate Producer
AJ Murray Manager, Stadium and Motion Graphics
Nate Steele Manager, Production & Media Assets
Meg WilliamsManager, Photography &
Asset Management
Nick Schebetta
Steven GarceaProducer
Tyler Killingsworth Senior Coordinator, Brand Marketing
Patricia Quan Senior Coordinator, Social Media Content
Phillip Testa Senior Coordinator, Marketing Operations
Grace Homer
Noah Hammerman
Brandon Tam Graphic Designer
Haley JonesDigital Managing Editor
Jacob FillAssistant, Corporate Communications
PUBLIC AFFAIRS & STRATEGIC COMMUNICATIONS
Jas SajjanDirector, Communications & Public Affairs

STADIUM MANAGEMENT COMPANY DIRECTORY

Celeste Anaya Executive Administrative Assistant
Bernadette Garcia Executive Administrative Assistant
Mary PiresAdministrative Engineering Coordinator
CORPORATE PARTNERSHIPS
Kevin Hilton Vice President of Corporate Partnerships
Nikki Hawkins Director, Partnership Activation
Ryan Connors Director, Partnership Sales
Bob SargentDirector of Broadcast Partnerships
Cassandra Trujillo Senior Manager,
Partnership Activation
Matt SiertSenior Manager, Partnership Sales
Safia DiabSenior Manager, Partnership Activation
Cameron O'TooleSenior Manager, Partnership Sales
Aaron Luther Manager, Partnership Sales
Ryan McCabeManager, Partnership Sales
Geneva AzevedoManager, Partnership Activation
Adrianne Bright Manager, Partnership Activation
Robbie LoebSenior Coordinator, Partnership
Creativity & Strategy
ENGINEEDING

ENGINEERING	
Ryan van Maarth Vice Presid	ent, Stadium Operations &
	Strategic Planning
Roger Elu	
Damon Andrews	Assistant Chief Engineer
Omar Garcia	Stationary Engineer
Eric Gunsberg	Stationary Engineer
Daniel Lee	Stationary Engineer
Douglas Lopez	Stationary Engineer
Clinton Meyerhoff	Stationary Engineer
Rick Narayan	
Dominic Peruzzaro	Stationary Engineer
Justin Rhodes	Stationary Engineer
Chuckie Robinette Jr	
Christopher Scallan	
Scott Sotelo	

GUEST SERVICES	
Angie Nix	Director, Guest Services
PREMIUM SALES	······································
Carly Townsend	Director, Premium & Suite Sales
	Manager, SBL Sales
Corey Schwartz	Manager, Suite Sales
Katie Furev	Manager, Suite Sales
Katie Conrov	Manager, Suite Sales
Nick Ortiz	Premium Sales Consultant
Kyle Toy	Senior Consultant, SBL Sales
Ahimael Cruz III	Senior Consultant, SBL Sales
Lauren Streicher	Senior Consultant, SBL Sales
Kathleen Pittman	Senior Consultant, Group Sales
	Consultant, Group Sales
Iaquill Scott	
Spencer Knapple	Consultant, SBL Sales
Tori Trinkkallar	Consultant, SBL Sales
PREMIUM SERVICE	Consultant, ODL Sales
	Vice President, Sales,
Dustiii Albei tsoii	Service & Ticketing
Brandon Lohmann	Director, Membership Service
Moagan Schroiner	Director, Suite Activation
Hillory Wolloob	Manager, Suite Activation
Dashalla Hill	Manager, Mina Tailgate &
nachelle fill	Membership Service
Duan Coorlett	
Alovio Spoliotio	. Manager, Membership Service Coordinator, Suite Activation
Christoph Done	Consultant Mambarahin Carriage
	Consultant, Membership Service
Dalla Nuutika	Consultant, Membership Service

SPECIAL EVENTS SALES & SERVICE
Patricia Ernstrom Vice President &
Executive Director of BAHC
Catherine LentzDirector, Special Events
Vickie EigesSenior Manager, Special Event Sales &
Business Development
Emily Eskin Manager, Special Events Sales
STADIUM OPERATIONS & LOGISTICS
Nelson Ferreira Vice President, Stadium &
Event Operations
Dale MoulDirector, Stadium & Event Operations
Julian Caleti Director Ctadium Operational egiptica
Julian Sakti Director, Stadium Operations Logistics
Daniel Carvajal Senior Manager, Stadium Logistics
Ryan Osenton Senior Project Manager
Cameron Lacson Manager, Event Operations
Camila HammerManager, Stadium & Event Operations
Jesse Richmond Manager, A/V & Broadcast Services
Meera D'CostaManager, Stadium Operations Projects
Sean DiazManager, IPTV
Vincent Sotto Manager, Warehouse & Loading Dock
Sam SugarmanManager, Stadium & Event Operations
Brandi Allan Project Coordinator, Stadium Operations
Carlos Monroy
D. D
DJ RobinsonCoordinator, A/V & Broadcast Services
Jason LarracasCoordinator, Loading Dock

SPECIAL EVENTS SALES & SERVICE





DENISE DEBARTOLO YORK & JOHN YORK

CO-CHAIRMEN

Denise and John York bring long and distinguished careers in sports and business to their roles as Co-Chairs of the San Francisco 49ers, where they combine their passion for building a championship team with their commitment to being the best possible business partners and community citizens.

A FORTY-FOUR-YEAR LEGACY IN BUSINESS AND PROSPORTS

Since Denise's father, Edward J. DeBartolo Sr., purchased the 49ers in 1977, she has been an integral part of four decades of 49ers football, including 47 playoff contests and five Super Bowl victories. Earlier in her career, Denise served as President of the Pittsburgh Penguins hockey team. Under her leadership, the Penguins were revitalized and transformed into a championship team, winning the organization's first Stanley Cup in 1991. In doing so, she became just the third women to have her name engraved on hockey's famed championship trophy.

A successful entrepreneur, John spent years as Senior Vice President/Director of Racing Operations for the DeBartolo Corporation, instituting programs designed to enhance the fan experience and raise the profile of thoroughbred horse racing. John, a noted pathologist, began his business career in 1982 as Founder of DeYor Laboratories in Youngstown, Ohio. From three employees, he molded the company into a 500-person operation with facilities in three states before selling the company to Corning, Inc., in 1993.

As co-chairs of the 49ers, Denise and John provide the resources and guidance to uphold the 49ers celebrated history and oversee the team's relationship with the Commissioner of the National Football League and other team owners.



THE YORKS' GOLDEN NUGGETS

- Denise is an active member of the Pro Football Hall of Fame Committee.
- John is Chairman of the NFL's Health & Safety Advisory Committee. He is also a member of the League's Audit, Health & Safety Medical and International committees, the latter of which he previously served as Chairman.
- The 49ers were named the 2017 ESPN Sports Humanitarian Team of the Year and the 2017 Pop Warner Little Scholars Team of the Year. The 49ers and the 49ers Foundation were previously recognized as Beyond Sport's 2015 Sport Team of the Year for Outstanding Philanthropic Sports Organization and the 2013 winner of the prestigious Robert Wood Johnson Foundation Steve Patterson Award for Sports Philanthropy.
- For the past 30 years, the 49ers Foundation has educated and empowered Bay Area youth through a host of innovative, community-based strategies. The 49ers Foundation has distributed more than \$50 million back into the community.
- In 2014, the 49ers were among the first professional sports organizations to develop and deliver STEAM learning concepts for youth with the launch of the Denise DeBartolo York Education Center at Levi's Stadium.
- The ongoing commitment to promote education is also demonstrated in the 49ers STEM Leadership Institute (SLI), a collaborative education venture in cooperation with Chevron, the Santa Clara Unified School District and the Silicon Valley Education Foundation. The SLI program provides over 300 hours of rigorous STEM curriculum to cohorts of 60 high-achieving 7th through 12th graders each year from Cabrillo Middle School and Santa Clara High School.
- In 2020, Denise and John's impact on Bay Area youth reached another milestone. This year's SLI graduating class is the first cohort to complete the program from start to finish, with 100 percent of the senior class graduating in May and heading off to four-year universities.
- The SLI program has also garnered several awards including the California School Board Association's highest honor, the Golden Bell award for Expanded Learning and Engagement.
- Denise served as President of the Pittsburgh Penguins hockey team and became just the third woman to have her name engraved on the Stanley Cup.
- John spent years as Senior Vice President/Director of Racing Operations for the DeBartolo Corporation, instituting programs designed to enhance the fan experience and raise the profile of thoroughbred horse racing.
- John began his business career in 1982 as Founder of DeYor Laboratories in Youngstown, OH.

TAKING A LEADERSHIP ROLE IN THE NFL

Denise and John's dedication to the sport of football extends to the top levels of the NFL.

Denise is an active member of the Pro Football Hall of Fame Committee, where she helps to oversee the League's ongoing support of the museum that pays tribute to the triumphs of professional football's greatest stars, including 28 legendary members of the San Francisco 49ers.

John is Chairman of the NFL's Health & Safety Advisory Committee, which was established in 2011. He is also a member of the League's Audit, Health & Safety Medical and International committees, the latter of which he previously served as Chairman. Under his leadership, the 49ers became the first team to play a regular season game outside the borders of the United States, taking on the Arizona Cardinals in front of 100,000 fans at Azteca Stadium in Mexico City. Under his direction, the League expanded its presence abroad with regular season games at Wembley Stadium in London, England. San Francisco has played in London twice, defeating the Denver Broncos in 2010 and the Jacksonville Jaguars in 2013.

CELEBRATING THE TEAM'S LEGENDARY HISTORY

Denise and John have played a pivotal role in fostering tremendous relationships with former players and coaches to help celebrate more than seven monumental decades of 49ers football. Over the past decade, Denise and John have brought back every Hall of Fame enshrinee from the 49ers to be honored for their tremendous contributions to Bay Area sports.

Levi's Stadium opened in 2014 with one of the premiere features of the venue being the 49ers Museum, which houses the Edward J. DeBartolo Sr. 49ers Hall of Fame. The two-level, 20,000 square foot space is dedicated to showcasing the past, present and future of the 49ers organization and its commitment to education and innovation.

Under the guidance of Denise and John, the team hosts its annual alumni weekend event to give all players who have donned the red and gold throughout the team's history a chance to catch up with old friends. They have also worked with players like Joe Montana and the late Dwight Clark, and the members of the 1981 49ers defense to re-enact and commemorate some of the team's most famous plays such as "The Catch" and the goal line stand that propelled the team to its first Super Bowl victory. As the team said goodbye to Candlestick Park in 2013, the 49ers commemorated many great memories by honoring the Top 10 moments in the storied history of the venue by welcoming back the alumni who helped make them all possible.

ENHANCING THE FAN EXPERIENCE

Denise and John are dedicated to embracing the passion of 49ers fans everywhere. They are committed to giving fans an opportunity to experience the excitement of 49ers football year-round, and have made it their mission to embrace the Faithful as family.

Levi's Stadium is the culmination of their vision to create an unparalleled game day experience for 49ers fans. The venue not only provides fans the ultimate place to enjoy 49ers football, but it also plays host to a number of world-class sports and entertainment events throughout the year. Through the integration of innovative technology, sustainable practices and groundbreaking design elements, Levi's Stadium accurately reflects the best of the Bay Area while bringing fans closer to the game.

Visitors to Levi's Stadium immediately notice wider, open concourses that look back into the lower bowl so fans don't miss a minute of the action while waiting for food. A significant increase in the number of points of sale for concessions and merchandise and in the number of restrooms was done to limit congestion. From their seats, and visitors can marvel at more than 19,000 square-feet of video board space. Those who visit the NRG Solar Terrace on the roof of the stadium's suite tower are treated to unbelievable views, while being shaded by 49 solar panel arrays that helped make the venue the first stadium home to an NFL team to open with LEED Gold certification. Levi's Stadium is also the first home of a NFL team to earn dual LEED Gold certifications, achieving its second distinction for operations and maintenance of an existing building in 2016.

Levi's Stadium features three signature locations - The 49ers Museum, Michael Mina's Bourbon Steak and Bourbon Pub restaurants, and the 49ers Team Store. Packaged with the venue's special events programs, these elements make Levi's Stadium a year-round destination.

Levi's Stadium garnered international recognition by receiving the prestigious honor of Sports Business Journal's 2015 Sports Facility of the Year and the 2015 Sports Venue of the Year at the StadiumBusiness Awards in Barcelona, Spain. The venue has also received several recognitions from the sustainability industry - including the 2017 StadiumBusiness Environmental Award - for its environmentally friendly design and operations plan, both of which were mandated by the York family.

MAKING A DIFFERENCE IN THE LIVES OF OTHERS

Under the leadership of Denise and John, 49ers Community Impact and the 49ers Foundation are recognized among the most impactful in all of professional sports. The 49ers were named the 2017 ESPN Sports Humanitarian Team of the Year and the 2017 Pop Warner Little Scholars Team of the Year. The 49ers were also previously recognized as Beyond Sport's 2015 Sport Team of the Year for Outstanding Philanthropic Sports Organization and the 2013 winner of the prestigious Robert Wood Johnson Foundation Steve Patterson Award for Sports Philanthropy.

For the past 29 years, the 49ers Foundation has educated and empowered Bay Area youth through a host of innovative, community-based strategies, including direct programming and supporting the 49ers Academy, Fresh Lifelines for Youth, City Year of San Jose, and Tipping Point. The 49ers Foundation has distributed over \$50 million back into the community. The York family believes that, if a child can learn to learn, they will continue to educate themselves for the rest of their lives.



- × × × × ×

Within the 49ers Foundation's direct programming, 49ers EDU is a direct reflection of the York family's passion and commitment to providing and improving educational opportunities for young people in the Bay Area. The program provides myriad opportunities to engage learners, teachers and families in standards-aligned and community-building educational programming-all free of charge. In 2014, the 49ers were among the first professional sports organizations to develop and deliver STEAM learning concepts for youth with the launch of the Denise De-Bartolo York Education Center at Levi's Stadium, and the corresponding field trip program that welcomes students through its doors. When operating, the STEAM Field Trip program offers free on-site STEAM education programming for students in grades K-8 by integrating innovative concepts that support classroom learning in the community and beyond. In response to the COVID-19 pandemic, 49ers EDU unveiled several new virtual offerings including the 49ers EDU Digital Playbook (in English and Spanish), the Digital Playbook Review Series, and the Virtual Lesson Series. To date, 49ers EDU virtual offerings have impacted nearly 55,000 students across 96 school districts.

Since its inception, 49ers EDU has engaged more than 300,000 students in STEAM conversations through its standards-aligned field trip program - at no cost. The mission of 49ers EDU is simple: to show students and teachers in kindergarten through eighth grade that education can go beyond textbooks and traditional lessons, and to light a fire for young people for STEAM concepts, so they have a stronger proclivity to pursue these subjects throughout their education. Fortified with a team of dedicated educators, 49ers EDU teaches students the principles of STEAM through something they love -- football. The program also hosts a professional development program for teachers and has a family learning series that brings parents and kids together to explore STEAM. In addition to welcoming students and educators to Levi's Stadium, the 49ers EDU team developed the Virtual Lesson Series, where on-staff educators virtually visit real classrooms to lead a STEAM lesson. This program was designed in response to the COVID-19 pandemic and effectively brings the Levi's Stadium field trip experience directly to classrooms across the state.

The ongoing commitment to promote education is also demonstrated in the 49ers STEM Leadership Institute (SLI), a collaborative education venture in cooperation with Chevron, the Santa Clara Unified School District and the Silicon Valley Education Foundation funded by the 49ers Foundation. The SLI program provides over 300 hours of rigorous STEM curriculum to cohorts of 60 high-achieving 7th through 12th graders each year from Cabrillo Middle School and Santa Clara High School. Each student selected into SLI gains access to the six-year program, which is meant to strengthen students STEM related skills to prepare them for eventual entry to top-tier colleges. In fall 2016, the program expanded to Santa Clara High School (SCHS) and now serves over 360 students from 7th through 12th grade.

In 2020, Denise and John's impact on Bay Area youth reached another milestone. This year's graduating class is the first cohort to complete the SLI program from start to finish, with 100 percent of the senior class graduating in May and heading off to four-year universities. Many of the students intend on pursuing STEM-related degrees, achieving the York's goal to create educational opportunities for youth to pursue their passions. The SLI program has also garnered several awards including the 2019 California School Board Association's highest honor, the Golden Bell award for Expanded Learning and Engagement.

Football has been in the York family for over 40 years and 49ers PREP presented by U.S. Bank, a direct service program of the 49ers Foundation, is the evolution of the family's continuing efforts to promote health and wellness through the game of football. 49ers PREP is more than just football, it's the 49ers Foundation's boots-on-the-ground approach to serving Bay Area youth through sport. The direct impact of 49ers PREP can be seen in the over 100,000 participants who have engaged in their free in-school programming since 2014. 49ers PREP offers more than 200 non-contact, co-ed football camps, clinics and events to kids of all ages, teaching the importance of health and wellness. 49ers PREP additionally launched a free flag football program for girls and boys ahead of the 2018 season. As 2020 forced business to go virtual, 49ers PREP shifted their X's and O's to a virtual playing field. Online 49ers PREP Flag Football Certification Courses were created to help leagues stay up to date on safety guidelines. To date, over 300 coaches, referees and league commissioners have participated in the program. Furthermore, the team developed a novel Virtual Fitness Program to help young people stay active and fit during the pandemic, which has impacted over 69,000 Bay Area youth. The goal set forth by the York family - unaltered by the pandemic - is to continue to teach more children the importance of teamwork, goal-setting and how to live a healthy lifestyle in a fun, safe and educational environment.

In recognition of their community involvement, Denise and John have been honored with a number of accolades including the Children Discovery Museum's Legacy for Children Award, City Year's Service Leadership Award, Silicon Valley Exemplary Community Leadership Award by Silicon Valley FACES, Outstanding Corporate Philanthropy Award at the Catholic Charities/Catholic Youth Organization's Loaves and Fishes Dinner, and annual inclusion on the Top Corporate Philanthropists list for the San Jose/Silicon Valley Business Journal.

Through the York's family foundation, an excess of \$3 million over the past three years has been donated to support programs under the broad categories of Education and Literacy, Religious (multi-denominational), Underprivileged, Healthcare, Elderly, Diversity (including ethnic, LGBTQ+, gender and others).





Their passion for community involvement extends beyond the Bay Area as well. John has been honored with Loyola University's Stritch Medal - the highest honor awarded by the school - for his ongoing contributions to his alma mater. The couple was honored with the Youngstown Hearing and Speech Center's Great Communicators Award in recognition of their philanthropic leadership. They continue to support the Boys and Girls Club of Youngstown, Making Kids Count and the Mahoning Valley United Way, while also being intimately involved with the Edward J. DeBartolo Memorial Scholarship Foundation, which awards college scholarships to deserving Youngstown area high school seniors.

Denise continues to provide mentoring and tuition assistance for at-risk youth throughout all levels of education. This past year, along with her usual contribution, Denise "adopted" Williamson Elementary School in Youngstown through the United Way Success after Six program, and her donation sponsored the after school program. She also works with the local food bank and supports Rescue Mission, Akron Children's Hospital Mahoning Valley, Easterseals, Beatitude House, Youngstown Neighborhood Development, Angels for Animals, YWCA Scholarship Program, Women in Entrepreneurship Program at Youngstown Business Incubator and made a substantial contribution to the new Youngstown State University Veteran's Resource Center. Over the last few years, and again this year, Denise has been the sponsor of the Ohio Nonviolence Week in conjunction with the Simeon Booker Courage Award. Denise is also passionate about cancer-related causes, including The Serenity Garden at the Joanie Abdu Comprehensive Breast Care Center.

Through the guidance and leadership of Denise and John, the 49ers organization has been highly regarded for its corporate philanthropy. In 2019, players volunteered 900 hours of their time across 412 events, serving 136 organizations that benefited over 6,000 youth. In addition to players, 49ers staff and family donated over 2,000 hours to better their surrounding communities.

PUTTING FAMILY FIRST

Though Denise and John have accomplished much in their professional careers, they first define themselves as husband, wife, and parents.

Their eldest son, Jed, now carries on the family's legacy -- begun by his grandfather Edward J. DeBartolo Sr., his Uncle Eddie DeBartolo Jr., and his parents -- by serving as CEO of the 49ers. Their twin daughters, Jenna and Mara, have worked in the Napa Valley wine industry for several years and are active participants with the 49ers Community Impact efforts. Their son, Tony, was an entrepreneur whose true passion lied in philanthropy, which led him to support a number of non-profit efforts and work closely with incarcerated youth. The York children share their parents' passion for community service and are very active in the 49ers Foundation. Denise and John, have two grandchildren, Jaxon and Brixton, the sons of Jed and his wife, Danielle.







JED YORK

CHIEF EXECUTIVE OFFICER

17TH NFL SEASON × 17TH WITH 49ERS

BUILDING A CHAMPIONSHIP TEAM

As chief executive officer of the San Francisco 49ers, Jed York oversees all aspects of the organization. Now in his 17th year with the team and 12th as CEO, York has been a driving force behind the 49ers success on and off the field during that time. York recognizes and shares the ongoing passion of the team's faithful fans.

During York's tenure, the team has experienced great success having won three NFC West Division titles (2011-12 & 2019), advanced to four NFC Championship Games (2011-13 & 2019) and two Super Bowls (Super Bowl XLVII & Super Bowl LIV). His strong leadership was also instrumental in providing the team and its fans a state-of-the-art new home. On April 19, 2012, the Santa Clara Stadium Authority broke ground on Levi's Stadium and enlisted the 49ers to manage the construction process, which achieved a ribbon cutting just two years later.

Designed to set a new standard for the stadium experience, Levi's Stadium has become known as one of the most iconic sports and entertainment venues in the world. The building has garnered international acclaim having been named 2015 Sports Venue of the Year by the *Sports Business Journal* and Venue of the Year at the 2015 StadiumBusiness Awards in Barcelona, Spain. Leveraging technology and sustainability, Levi's Stadium has also generated international acclaim for its environmental responsibility. For its green innovation – inclusive of being the first NFL stadium to twice be LEED certified – Levi's Stadium was named the 2016 Green Sports Alliance Environmental NFL Innovators of the Year and the 2017 StadiumBusiness Awards Environmental Stadium of the Year.

In its first seven years of operation, Levi's Stadium has already successfully hosted an NFC Championship game, Super Bowl 50, WrestleMania 31, the Copa America Centenario and CONCA-CAF Gold Cup, the 2015 NHL Stadium Series, the International Championship Cup featuring soccer powers such as Manchester United and FC Barcelona, multiple Pac-12 Football Championship Games, and stadium concert tours headlined by Beyoncé and U2. The venue also hosted the 2019 College Football Playoff National Championship Game.

RECOGNIZING THE 49ERS FAITHFUL

A 49ers fan since birth, York recognizes that the success of the 49ers hinges on the team's faithful fans, and he is committed to honoring them for their passion and enthusiasm. Most recently, York recognized the unique opportunities Levi's Stadium presented the team and its fans, and he directed the organization to capitalize.

YORK'S GOLDEN NUGGETS

- During his tenure, the 49ers have won three NFC West Division titles (2011-12 & 2019), advanced to four NFC Championship Games (2011-13 & 2019) and two Super Bowls (Super Bowl XLVII & Super Bowl LIV).
- On April 19, 2012, the Santa Clara Stadium Authority broke ground on Levi's Stadium. The 49ers managed the construction process and the stadium was completed in two years.
- Under his leadership, the team established the Edward J. De-Bartolo, Sr. 49ers Hall of Fame in 2009. The 49ers Hall of Fame is located inside the 49ers Museum at Levi's Stadium.
- The Denise DeBartolo York Education Center, which is also located inside the 49ers Museum, provides learning platforms that connect, inspire and engage 60,000 K-8 Santa Clara and greater Bay Area students annually.
- Currently serves on the Stadium, Media 0&0 (NFL's owned and operated media businesses) as well as Fan Engagement and Major Events Committees with the NFL.
- Serves as a board member at Tipping Point Community, Chegg, Dignity Health Foundation, Bay Area Council, Silicon Valley Leadership Group, Operation HOPE and the University of Notre Dame Advisory Council.
- Began his career as a financial analyst at Guggenheim Partners, a diversified financial services firm.



From the time Levi's Stadium was just a concept, creating the ultimate game day experience for 49ers fans was at the core of the York family's vision. The unique approach taken to designing the venue and bringing that vision to life incorporated one of the Bay Area's most notable natural resources – innovative technology. As York has repeatedly stated, Levi's Stadium may not be the biggest stadium, but it will be the smartest.

With technology woven into its backbone, the building not only allows visitors to customize their own individual experience through the use of the Levi's Stadium App, but it is also able to seamlessly evolve throughout the decades to come. In addition to groundbreaking design elements that bring fans closer to the game, the venue is a showcase for the region's sustainable efforts and world-class wine and cuisine. Fans have also come to recognize Levi's Stadium as a year-round destination that features a restaurant headlined by an award-winning chef and a museum dedicated to honoring the team's storied history, while also using football as a means to educate Bay Area youth.



 \times \times \times \times

Under York's leadership, the team established the Edward J. De-Bartolo, Sr. 49ers Hall of Fame in 2009, to commemorate the significant accomplishments of some of the team's biggest stars and key contributors. Named for his grandfather and the beloved patriarch of the 49ers, the Hall of Fame automatically inducted those 49ers greats that have either had their jersey numbers retired by the team or have been inducted into the Pro Football Hall of Fame. York, shortly thereafter, announced the Hall of Fame's inaugural inductee, his uncle, Edward J. DeBartolo, Jr., who was enshrined during the 2009 season. The 49ers Hall of Fame now has a home inside the 49ers Museum at Levi's Stadium.

Also located inside the 49ers Museum is the Denise DeBartolo York Education Center, which provides learning platforms that connect, inspire and engage 60,000 K-8 Santa Clara and greater Bay Area students annually. Featuring content-rich lessons in science, technology, engineering, art and mathematics, the highly interactive center promotes physical activity and valuable life skills. Since the program's inception in 2014, the program has provided trajectory and mindset-changing experiences to more than 300,000 participants.

CARRYING ON THE FAMILY'S LEGACY

York's roots with the 49ers run deep. He is the oldest child of Denise and John York, the co-chairmen of the team. York's uncle and godfather, Eddie DeBartolo, also known to fans as "Mr. D", has long served as a mentor.

York began his career as a financial analyst at Guggenheim Partners, a diversified financial services firm. He worked in the firm's New York office in several areas, including private wealth management, hedge funds risk analysis, and collateralized debt obligations. York currently serves on three key committees, Stadium, Media O&O (NFL's owned and operated media businesses) as well as Fan Engagement and Major Events, assigned to address facets of National Football League business.

Born and raised in Youngstown, OH, York was a student athlete at Cardinal Mooney High School where he was captain of the baseball team as well as student body president. After high school, York decided to carry on a family tradition by attending the University of Notre Dame, where he earned a degree in both finance and history. York was a member of Phi Alpha Theta, the National History Honors Society.

York credits his parents, his uncle Eddie, and his grandfather Edward DeBartolo, Sr. as being positive role models and for teaching him character values such as integrity, a strong work ethic, and respect for others. He is pleased to carry on his family's commitment to community by serving as a board member at Tipping Point Community, Chegg, Dignity Health Foundation, Bay Area Council, Silicon Valley Leadership Group, Operation HOPE, as well as the University of Notre Dame Advisory Council.

Besides his tremendous passion for the 49ers, York enjoys traveling, fishing, and playing cards, which he learned from his grandfather.

Jed lives in the Bay Area with his wife, Danielle, and two sons, Jaxon and Brixton.







JOHN LYNCH

GENERAL MANAGER

20TH NFL SEASON (15 PLAYING/5 FRONT OFFICE) * 5TH WITH 49ERS

One of the most respected players to ever play the game of football, and a member of the Pro Football Hall of Fame's Class of 2021, John Lynch is in his fifth season as the team's General Manager following a 15-year playing career and more than eight seasons as an NFL analyst. In August of 2020, Lynch signed a multi-year contract extension with the 49ers.

Since coming to San Francisco, Lynch has been vigilant in seeking and acquiring the players that embody the team's culture on the field and in the community. While working hand-in-hand with head coach Kyle Shanahan and the coaching staff, Lynch and his personnel staff continue to add players through all available avenues. Following a 13-3 regular season record and a trip to Super Bowl LIV, Lynch was named the 2019 Executive of the Year by the Pro Football Writers of America after his third season as the team's general manager.

Lynch and the 49ers, along with the entire NFL, went into the 2021 offseason facing a new challenge with a reduced salary cap. San Francisco navigated the adjustment and retained core players who played vital roles for the team. The team was able to re-sign All-Pro T Trent Williams to six-year extension and Pro Bowl FB Kyle Juszczyk to a five-year deal, while also re-signing key pieces of their defense with DL D.J. Jones, CB Emmanuel Moseley, S Jaquiski Tartt, CB Jason Verrett and CB K'Waun Williams. Additionally, the team was able to sign All-Pro C Alex Mack, who is a member of 2010's All-Decade Team, along with DL Samson Ebukam. The 49ers also acquired the number three overall pick in the 2021 NFL Draft from the Miami Dolphins, which was used to select QB Trey Lance.

In 2020, San Francisco signed TE George Kittle to a five-year extension and re-signed a pair of key pieces of their defense in DL Arik Armstead and DB Jimmie Ward. Lynch and his staff then addressed the departures of key veterans, with the selection of first-round draft choices, DT Javon Kinlaw and WR Brandon Aiyuk, and the acquisition of All-Pro and Pro Bowl selection, Trent Williams, in a draft-day trade with Washington. That season, Lynch and the 49ers leadership steered their way through the COVID-19 pandemic, a situation that included the relocation of the team's football operations to Arizona for the final month of the season.

Following the 2018 season, Lynch continued to improve the 49ers roster through trades, free agency and the 2019 NFL Draft. The offseason started with the 49ers acquiring DL Dee Ford via trade and signing him to a five-year contract followed by the signing of free agent LB Kwon Alexander. The 49ers added eight players to the roster during the 2019 NFL Draft, including DL Nick Bosa with the second overall selection, who went on to be named the 2019 AP NFL Defensive Rookie of the Year. Lynch continued to add to the roster during the season as the 49ers acquired WR Emmanuel Sanders via trade, a move that proved integral to the team winning the NFC Championship.

LYNCH'S GOLDEN NUGGETS

- Lynch was selected as a member of the Pro Football Hall of Fame's Class of 2021.
- In 2019, Lynch was named Executive of the Year by the Pro Football Writers of America.
- Lynch is a member of the Tampa Bay Buccaneers Ring of Honor (2016) and the Denver Broncos Ring of Fame (2016).
- One of seven players in NFL history to make at least four Pro Bowls with multiple teams (Tampa Bay – 5; Denver – 4). His nine Pro Bowl selections rank second in NFL history among safeties, behind Pro Football Hall of Fame S Ken Houston (10).
- A four-time AP All-Pro selection (1999-2002), Lynch also won Super Bowl XXXVII as a member of the Buccaneers.
- Attended Stanford University (1989-92) where he played both football and baseball. He earned Second-Team All-American and First-Team All-Pac-10 Conference honors as a senior while playing for Hall of Famer and former 49ers head coach Bill Walsh.
- Selected in the second round (66th overall) of the 1992 Major League Baseball Draft by the Florida Marlins.
- In August of 2000, he and his wife, Linda, formed the "John Lynch Foundation" to provide "encouragement and positive alternatives for young people."
- In 2019, Lynch received the prestigious Wender Weis Change Maker Award, which is given annually to a current or former professional athlete who has used their sports platform to improve the lives of underserved youth.

In 2018, Lynch bolstered the 49ers offensive line with the additions of C Weston Richburg through free agency and T Mike Mc-Glinchey in the first round of the 2018 NFL Draft. Richburg went on to start 15 games at center while McGlinchey started all 16 games at right tackle and earned All-Rookie Team honors from the Pro Football Writers of America and ESPN. San Francisco also selected LB Fred Warner in the third round of that year's draft. Warner would later become AP First-Team All-Pro and earn his first selection to the Pro Bowl following the 2020 season.

In his first season with San Francisco, Lynch brought in several key players through free agency, including K Robbie Gould and FB Kyle Juszczyk, who impacted the team immediately. Gould led the NFL with a career-high 39 made field goals and a career-high 145 points and Juszczyk was selected to the Pro Bowl. That year's NFL Draft saw San Francisco select TE George Kittle in the fifth round, as Kittle has since earned First-Team All-Pro honors (2019), been selected to two Pro Bowls (2019-20) and set the then-NFL record for the most receiving yards by a tight end at the time with 1,377 in 2018.



Lynch was also responsible for acquiring G Laken Tomlinson and QB Jimmy Garoppolo in trades. Tomlinson was acquired on August 31, 2017 and started the final 15 games of the season at left guard. He was rewarded with a three-year contract extension through the 2021 season on June 22, 2018. Garoppolo, who was traded to San Francisco on October 30, 2017, started the final five games of the season and posted a 5-0 record while setting the franchise record for most passing yards in the first five starts with the team (1,542 yards). On February 8, 2018, Garoppolo signed a five-year contract extension through the 2022 season and is now 19-5 in the regular season (2-1 in the postseason) as the 49ers starting quarterback.

Lynch joined the 49ers in February of 2017 after serving as a color analyst for FOX Sports from 2009-16. In his final season of 2016 with FOX, he manned the number two broadcast crew alongside play-by-play announcer Kevin Burkhardt.

Prior to his time at FOX, Lynch constructed one of the all-time great NFL careers while with the Tampa Bay Buccaneers (1993-2003) and the Denver Broncos (2004-07). A four-time All-Pro and nine-time Pro Bowl selection, he played in 224 games (191 starts) and registered 1,277 tackles, 13.0 sacks, 26 interceptions, 16 forced fumbles, eight fumble recoveries and 100 passes defensed. Lynch also started all 12 playoff games in which he appeared and tallied 71 tackles, two interceptions and 12 passes defensed. He was a Buccaneers team captain as the squad achieved the crown jewel of team sports, a victory in Super Bowl XXXVII, and has been inducted into the Ring of Honor in both Tampa Bay and Denver.

Lynch attended Stanford University where he excelled in both football and baseball. On the football field, he earned Second-Team All-American and First-Team All-Pac-10 Conference honors as a senior, while playing for Hall of Fame head coach Bill Walsh. Lynch was later selected in the third round (82nd overall) of the 1993 NFL Draft by Tampa Bay. Following his career on the diamond for the Cardinal, he was selected in the second round (66th overall) of the 1992 Major League Baseball Draft by the Florida Marlins.

In addition to his stellar play on the field, Lynch is also a pillar of the community. He and his wife, Linda, formed the John Lynch Foundation, which is committed to inspiring young people to become leaders through scholarship, sport participation and community involvement. The Foundation is committed to developing leaders by encouraging dreams, providing programs that assist and motivate, and recognizing achievement and excellence.

Lynch was the recipient of the 2006 Bart Starr Award, which is voted upon by players throughout the NFL and recognizes a player who shows outstanding character and leadership in the home, on the field and in the community. He was also presented with The Byron "Whizzer" White Award, which is given annually to the NFL player who serves his team, community and country in the spirit of Bryon Raymond White. In 2019, Lynch received the prestigious Wender Weis Change Maker Award, which is given annually to a current or former professional athlete who has used their sports platform to improve the lives of underserved youth. Additionally, Lynch was the 2019 recipient of the Excellence in Leadership Award from the Positive Coaching Alliance and the Ireland Funds 2020 Distinguished Leadership Award recipient.

John and his wife, Linda, have four children - Jake, Lindsay, Lilly and Leah.

SALUTE TO SERVICE AWARD NOMINEE

O SERVICE

One of the most respected players to ever play the game of football, and a member of the Pro Football Hall of Fame's Class of 2021, San Francisco 49ers General Manager **John Lynch** has a longstanding appreciation for the United States military.

As someone whose grandfather and great uncle volunteered for the Army the day after the deadly attacks on Pearl Harbor in December 1941, Lynch has the utmost respect for our military service men and women and has committed time and resources towards supporting the United States Armed Forces for decades.

Since 1998, Lynch has frequented various Air Force bases and military hospitals to personally thank those serving in the military, including MacDill Air Force Base in Tampa, FL, Walter Reed Hospital in Bethesda, MD, and various visits to Fort Carson and Peterson Air Force Base in Colorado. In 2002, the John Lynch Foundation hosted the 'Salute the Stars & Stripes' fundraiser honoring then United States Army Commander of U.S. Central Command Tommy Franks.

"Through my foundation, we've been involved in military appreciation for a long, long time," said Lynch. "Military appreciation is so important to me, because we understand that the unbelievable freedoms, ideals and realities that make America – in my mind – the greatest country in the world are given to us because a lot of people sacrificed for them. To me, no one does so more than the military."

During his last season playing in the NFL (2007), Lynch hosted troops from Buckley Air Force Base (Aurora, CO) during the Denver Broncos training camp at Dove Valley. He visited with and shared a meal with military personnel who had either recently returned from serving in Iraq or were preparing for overseas deployment.

Lynch's military appreciation continues to this day. Every year since 2011, he has hosted military families at the annual Lynch Christmas Party in Colorado and during his inaugural training camp as 49ers general manager, Lynch hosted service men and women during the team's Military Appreciation Day.







PARAAG MARATHE

PRESIDENT OF 49ERS ENTERPRISES & EXECUTIVE VICE PRESIDENT OF FOOTBALL OPERATIONS

21ST NFL SEASON × 21ST WITH 49ERS

Paraag Marathe is in his 21st year with the 49ers, currently serving as both President of 49ers Enterprises & Executive Vice President of Football Operations.

On the football side, Marathe continues in his long-respected role as the team's chief contract negotiator and salary cap architect, while overseeing the team's football analytics department, among other football duties. He is responsible for the 49ers compliance with the NFL's collective bargaining agreement and works alongside general manager John Lynch and head coach Kyle Shanahan on all aspects of the club's football operations.

Marathe has played an integral role in rebuilding the 49ers current roster, negotiating contract extensions in recent years with a number of key players, including All-Pros TE George Kittle, LB Fred Warner and T Trent Williams, as well as Pro Bowl FB Kyle Juszczyk. In 2021, he helped navigate a unique offseason with a decreased salary cap as the team was able to re-sign Pro Bowl CB Jason Verrett, along with DT D.J. Jones, CB Emmanuel Moseley, S Jaquiski Tartt and CB K'Waun Williams. Marathe's work during free agency has helped to land accomplished veteran players, such as All-Pro and Pro Football Hall of Fame 2010s All-Decade C Alex Mack as well as DL Samson Ebukam. Over the years, Marathe has consistently kept the club in a competitive salary cap position.

While serving as 49ers team president from 2014-16 and COO from 2010-13, Marathe oversaw the development of Levi's Stadium and helped bring to life the vision of an unparalleled fan experience at the venue. Using the Bay Area as inspiration, the club focused on bringing technology, sustainability, and culture to the stadium experience. His leadership was critical during the club's transition from Candlestick Park to Levi's Stadium, as he set the vision and hired many of the current executive team members. He also played a critical role on the small team that founded and incubated VenueNext, a technology company that is setting new standards for the live event experience.

In addition to 49ers games, the venue has hosted a myriad of non-NFL events such as the 2019 College Football Playoff National Championship, Super Bowl 50, WrestleMania 31, the 2015 NHL Stadium Series, multiple PAC 12 Championship Games, the RedBox Bowl, concerts, and international soccer. Under Marathe's leadership, the stadium garnered industry acclaim, most notably the prestigious honor of *Sports Business Journal* 2015 Sports Facility of the Year and Venue of the Year at the 2015 Stadium Business Awards in Barcelona, Spain.

Within 49ers Enterprises, Marathe oversees outside business ventures, advisory efforts, and major investment opportunities for the organization. Marathe leads 49ers Enterprises' minority ownership position in Leeds United as the Vice Chairman and board member of the English Premier League club. The 49ers increased their stake in Leeds United to 37 percent in January 2021 after making its original investment in 2018 when the historic football club competed in the Championship League. Leeds United completed its 16-year climb back to the top level of English soccer in 2020, earning automatic promotion back to the Premier League by winning the Championship outright. The club fell just shy of promotion in 2019, the first year of 49ers Enterprises' involvement with Leeds United, advancing to the Championship playoff semi-final match.

Marathe was named the Chairman of USA Cricket in October 2018 and moved quickly to ensure USA Cricket earned recognition by the International Cricket Council (ICC) as the organization's 105th member and develop a world-class T2O professional cricket league in the United States.

Beyond the 49ers, Marathe is actively involved in the Bay Area community with organizations and causes that are personally important to him. He currently sits on the Board of Directors for Andrea's Voice and Project HEAL, two nonprofits that are focused on bringing awareness and funding, respectively, for fighting eating disorders. He serves on the Board of the Sequoia Hospital Foundation, where both of his daughters were born. Marathe is a faculty member at Stanford's Graduate School of Business, where he is a Lecturer in Management and co-teaches MBA courses on Negotiation Dynamics in Sports, Entertainment and Media. In 2015, he was selected as a member of the Sports Business Journal's Forty Under 40 class. Marathe is a two-time recipient (2012 & 2019) of the Fritz Pollard Alliance's Johnnie L. Cochran Salute to Excellence Award, which honors individuals and organizations who display outstanding performances on the field, in front offices and across the United States by exemplifying diversity, courage and meritorious performance. Marathe is also the co-chair of the NFL's Future of Football committee.

A native of Saratoga, CA, Marathe's passion for the 49ers was instilled at a very young age. As an avid Bay Area sports fan, he has rarely missed any 49ers games since he was six years old. Marathe's Bay Area roots run deep, having received his bachelor's degree with high honors from the Haas School of Business at the University of California-Berkeley and his MBA from Stanford University's Graduate School of Business.

Marathe, his wife, Jennifer, and two daughters, Juniper and Maren, live in Los Altos, CA.





AL GUIDO

PRESIDENT

15TH NFL SEASON × 8TH WITH 49ERS

In his role as President of the San Francisco 49ers, Al Guido is responsible for all strategic initiatives and business operations for the five-time Super Bowl-winning NFL franchise and Levi's Stadium. Guido concurrently serves as Chairman and CEO of Elevate Sports Ventures, a best-in-class sports and entertainment consulting firm that provides innovative solutions to organizations across the global sports and entertainment landscape. More than 20 years leading NFL, NHL, and NBA franchises and award-winning industry consultancies have established Guido as one of the industry's leading operators. Driven by his signature mission of fostering innovation with responsibility, Guido remains dedicated to leveraging the platform and brand power of sports and entertainment to generate positive impact across the globe.

Named to his current position on February 15, 2016, Guido previously served as the team's chief operating officer from 2014-16. During his tenure, the storied franchise has garnered global praise for business initiatives steeped in technology, analytics, and innovation, as well as for its corporate culture and community outreach. The organization has annually been recognized among the Best Places to Work in the Bay Area by the Bay Area News Group and was named ESPN's 2017 Sports Humanitarian Team of the Year. Notably, the 49ers front office has recorded franchise records for sales and renewals of season ticket memberships, suite and premium seating memberships, and corporate partnerships during that time. Levi's Stadium, the most-awarded and booked outdoor NFL stadium since opening in 2014, was designed, constructed, and completed on time and under budget under Guido's supervision, and boasts an impressive collection of industry awards, earning recognition for architectural greatness as 2015 Sports Venue of the Year from SBJ's Sports Business Awards and the Stadium Business Awards.

Innovation and technology, inspired by Guido's dedication to operational detail and fan experience at Levi's Stadium, has likewise garnered industry acclaim for Levi's Stadium. Most recently, the venue's Executive Huddle powered by SAP earned international recognition as the most innovative venue technology from the 2019 Leaders Sports Awards and 2020 StadiumBusiness Awards. Guido and the 49ers executive management team developed a strategy for Levi's Stadium that focused on leveraging technology and innovation to create an enhanced gameday experience that would influence sports venues across North America and around the world. That approach garnered best-in-class recognition from the 2015 White House Smart Cities Initiative, 2016 Depart of Homeland Security's SAFETY Act Designation, and the 2019 NCS4 Stadium Security Award. Leveraging technology with sustainability, Levi's Stadium also generated notoriety for its green efforts, most notably being the first NFL stadium to twice earn LEED Gold certification by the U.S. Green Building Council. For its green innovation and implementation, Levi's Stadium was named the Environmental Stadium of the Year by the Green Sports Alliance in 2016 and the StadiumBusiness Awards in 2017.

Guido's supervision of Levi's Stadium, and the extraordinary operational and revenue success it has produced, came after his 5 years as a senior leader at sports agency, Legends, where he established himself as a preeminent expert in the field of sports venue, brand, and team consultancy. As a founding member of Legends, he spearheaded major stadium development and sales projects such as the 49ers and Levi's Stadium while playing a critical role in the agency's initial international growth. Guido always maintained a passion for consulting on transformative projects around the world and in 2018 – fueled by demand in the sports and live event industry for a truly connected, results-driven, and innovative agency – he aligned the interests and ambitions of the 49ers and partners Harris Blitzer Sports & Entertainment, Live Nation | Ticketmaster, and Oak View Group to found Elevate Sports Ventures.

Under Guido's leadership, and within three years of launch, Elevate has amassed more than 70 clients in 21 states, 3 countries, and seven professional sports leagues. Named a finalist in *Sports Business Journal's* acclaimed Sports Business Awards the last two years, Elevate recently launched Elevate Insights and Elevate Marketplace to support front office data and analytics and ticketing verticals respectively. Today, Elevate taps into the extensive resources, relationships, and expertise of its partners to innovate and execute comprehensive strategies and solutions in Venue Renovations, Sales and Marketing, Stadium Licenses, Premium Ticketing, Corporate Hospitality, Customer Research, Strategy and Analytics, Sales Training, and more. In addition to providing best-in-class sales and marketing services since launching in 2018, Elevate leverages data-based analysis to identify new revenue opportunities while bringing innovative ideas to market.

In 2016, Guido was recognized in the Forty Under 40 lists of both the *Sports Business Journal* and *San Francisco Business Times* for demonstrating industry excellence and innovation in his position. Guido was named to SBJ's list of "Power Players: Ticketing" in 2018. His ongoing impact in professional sports was again recognized by SBJ in 2019 with a selection to their Forty Under 40 list.

Guido's innovation and inspiring management style have earned him a place at the podium at some of the largest industry conferences in the world, delivering keynotes at events such as Leaders in Sport, *Sports Business Journal's* World Congress of Sport, the IEG Pivot Conference, the World Football Summit, Venues Now, Bloomberg Power Players and more. Guido's unique perspective on the sports and entertainment ecosystem and use of pioneering technology sports business have made him a recurring guest on Bloomberg, CNBC, FOX Business Network, and more.



 \cdot \times \times \times \times

Before coming to the 49ers, Guido led efforts of the Dallas Cowboys to open AT&T Stadium, breaking industry records for PSL sales, totaling over \$600 million. Additionally, Guido served in senior leadership roles with the NHL's Phoenix Coyotes, during which time he achieved the first revenue increases in the 10-year history of the franchise and finished in the top five in the NHL for new business sales. He began his career with Comcast-Spectacor, then-owner and operator of the NBA's Philadelphia 76ers, NHL's Philadelphia Flyers, AHL's Philadelphia Phantoms, Comcast SportsNet, and the Wachovia Complex.

A Board Member of City Year San Jose/Silicon Valley, a contributor to the Navy Seal Foundation, Board Member of the Coach K/Fuqua School of Business, and serving on the Advisory Board at the San Jose State Institute for Study of Sport, Society & Social Change, and the Advisory Council at the Positive Coaching Alliance, Guido received his Bachelor of Business Administration from the College of New Jersey, where he played wide receiver for the school's football program.

A native of Washington Township, NJ, Guido and his wife, Thea, have three daughters, Estella, Sloane, and Tatum who reside in Los Gatos, CA with their dog Rocky.







ALEX CHANG

CHIEF MARKETING OFFICER

3RD NFL SEASON × 3RD WITH 49ERS

Alex Chang is in his third season with the 49ers and serves as chief marketing officer. In his role with the team, Chang leads all areas of marketing including brand strategy, creative, media, social, digital, content production, game presentation, events and corporate communications.

A veteran of two decades in major brand marketing, Chang is an influential player in the sports marketing industry. Prior to joining the 49ers, he served as the head of partnership marketing for Samsung. Prior to that, Chang worked at elite marketing agencies. He was vice president at Wasserman where he advised global brands on their sports and entertainment partnerships. He also served as vice president at IMG College.

Chang became an industry expert while at American Express, where he spent 13 years in various marketing roles including vice president of sports and entertainment marketing and vice president of U.S. advertising. He also served on the executive leadership team at American Express which created Small Business Saturday. Chang began his career at Ernst & Young as a senior strategy consultant.

Chang was named to the *Sports Business Journal's* "Forty Under 40" list, recognizing the most promising executives in the sports industry. He's also been named to SBJ's Power Players list. Most recently, Chang was awarded an Adweek CMO Vanguard Award. His work has been underscored by multiple awards from organizations including the Cannes Lions, Effies, CLIOs, Event Marketer and Business Marketing Association. Chang is currently on the board for PRO Sports Assembly, a non-profit trade group focused on increasing diversity and inclusion across professional sports.

Chang is a native of North Carolina and earned both his bachelor's and master's degrees from Emory University in Atlanta. He and his wife, Menaka, have three children and reside in Silicon Valley.







HANNAH GORDON

CHIEF ADMINISTRATIVE OFFICER AND GENERAL COUNSEL

13TH NFL SEASON × 11TH WITH 49ERS

Hannah Gordon is in her 11th season with the 49ers and fourth as chief administrative officer and general counsel.

In her role, Gordon oversees Legal, Public Affairs and Strategic Communications, Risk Management, Community Relations, Fan Engagement, the 49ers Museum, and the 49ers Foundation, including its award-winning direct programs, 49ers EDU which excites youth about STEAM through football, and 49ers PREP which promotes wellness for youth, including through free in-school programming and free co-ed flag football leagues around the Bay Area. Under her guidance, the 49ers have been named the ESPN Sports Humanitarian Team of the Year, Pop Warner Little Scholars Team of the Year, and *Silicon Valley Business Journal* Community Impact Award winner.

Gordon advises on all legal issues involving both the football team and Levi's® Stadium. She is also the Secretary of the Bay Area Host Committee and has been involved with events such as Super Bowl 50, WrestleMania 31, Beyoncé's Formation World Tour, the Copa America Centenario, and the 2019 College Football Playoff National Championship. Gordon is active in league-wide matters, has served on multiple intra-league working groups, and the NFL Player Tuition Assistance Plan and the NFL Severance Pay Plan.

Under her leadership, the 49ers launched the first fan engagement community for LGBTQ+ fans and allies in professional sports to national acclaim. Fan Engagement also relaunched WON, the official women's club of the Forty Niners, doubling membership and creating a monthly digital magazine.

Gordon joined the 49ers in 2011 as director of legal affairs, a role she held for four seasons, before becoming the vice president of legal and government affairs in 2015, then general counsel from 2016-17. Gordon came to the 49ers from the NFL Management Council where she worked on NFL player contracts, salary cap compliance, the 2011 NFL collective bargaining agreement, and labor issues, including the 2011 lockout. Prior to the NFL, Gordon practiced at Latham & Watkins LLP and earlier in her career worked for the athletic department at the University of California at Berkeley.

Gordon was named to the *Sports Business Journal's* Forty Under 40 list in 2021 and ICA Cristo Rey gave her its Leader in Mission Award. Gordon is a member of the 2020 Class of Presidential Leadership Scholars, co-selected by the Clinton Foundation and the George W. Bush Presidential Center. In 2020, she was also named to PureWow's "20 in '20 Up-and-Coming Leaders Working to Better Our World. In 2019, Gordon was named to the Silicon Valley Business Journal's 100 Women of Influence. In 2017, she received the *Silicon Valley Business Journal* and *San Francisco Business Times*' Corporate Counsel Diversity Champion of the Year award for the work she did along with 49ers ownership on restructuring the 49ers Denise DeBartolo York Fellowship and making the 49ers the first team in the NFL to implement a diverse slate interviewing policy. In 2015, Gordon was named to the Legal 500's GC Powerlist - U.S. Rising Stars.

Gordon has served on the boards of the Silicon Valley Leadership Group Foundation Board, San Jose State's Institute for the Study of Sport, Society, and Social Change, and the Santa Clara University Institute for Sports Law and Ethics.

A native of Oakland, California, Gordon earned her B.A. summa cum laude from UCLA where she was the first female football beat writer for The Daily Bruin. Gordon holds a J.D. from Stanford, where she previously served as a Lecturer In Law.







MOON JAVAID

CHIEF STRATEGY OFFICER

9TH NFL SEASON × 9TH WITH 49ERS

Moon Javaid is in his ninth season with the 49ers and currently serves as the chief strategy officer. In his role, Javaid oversees business intelligence, CRM and fan feedback; manages the retail and concessionaire relationships; corporate development and the drive for outside revenue; and aids other business aspects of the organization with strategic and analytical support.

Under Javaid's guidance, the 49ers built a data warehouse that processed millions of records per day, became the first sports organization to deploy Happy or Not Terminals, launched the award-winning Executive Huddle, the first real-tie analytics control room on NFL game days. Executive Huddle's recent awards of note include being named the Leader in Innovation by Leaders in Sports, and Best Venue Tech by TheStadiumBusiness. Javaid also drove the launch of the Member Inclusive Menu, [explain MIM here] and the 49ers move to frictionless technologies [cashless, frictionless entry]. Finally, Javaid has been awarded several prestigious professional awards, including being named to the 2021 National Diversity & Leadership Conference's Top 50 Diverse Leaders in Sports, and the Leaders in Sports' 2020 Class of Leaders Under 40. He is also a member of the inaugural Leaders Under 40 Advisory Board.

Javaid has also collaborated with ticket operations to break NFL records for highest revenue in a regular season game, and secured bids for WrestleMania 31 and the Gold Cup Final. Under his leadership, the organization has acquired Cal-Hi Sports, the Emmy award-winning high school program, launched three sports medicine facilities and 49ersFIT and started the first conference in sports dedicated to business strategy, the Horizon Summit.

Previously, Javaid worked at Linden LLC, a healthcare-focused private equity fund and L.E.K. Consulting, a global management consulting firm.

A Cleveland native, Javaid graduated from Northwestern University with degrees in Psychology and Economics and later earned his MBA from University of Chicago, Booth School of Business.

Javaid currently resides with his wife, Marnie, in Willow Glen, CA.







BRANO PERKOVICH

CHIEF INVESTMENT OFFICER

8TH NFL SEASON × 8TH WITH 49ERS

Brano Perkovich is in his sixth season as the San Francisco 49ers chief investment officer. Perkovich previously served as an executive vice president with the 49ers and a managing partner at Aurum Partners LLC, the family office fund affiliated with the owners of the San Francisco 49ers.

Perkovich focuses on new strategic business initiatives and early stage/growth equity investment opportunities in sports, technology and strategically adjacent consumer markets where the portfolio companies can leverage the 49ers access and network to help drive product adoption and accelerate growth.

Before joining the 49ers, Perkovich was a technology investment banker in Menlo Park and London where he advised technology clients on a variety of corporate financing and strategic advisory transactions. He completed numerous M&A, private and public equity and debt transactions with \$15-plus billion in aggregate value.

Perkovich also spent several years with the Boston Consulting Group in Chicago, working on corporate strategy and business development assignments for Fortune 500 companies.

Perkovich holds a B.S. in electrical engineering and computer science from the University of California at Berkeley and an MBA from Stanford Business School.

Originally from Bosnia, Perkovich lives with his wife, Melissa, and their daughters, Katarina and Emilia, and son Maksim, in Menlo Park, CA.







BRENT SCHOEB

CHIEF REVENUE OFFICER

11TH NFL SEASON × 11TH WITH 49ERS

Brent Schoeb is in his 11th season with the San Francisco 49ers and fourth as chief revenue officer. In his role, Schoeb is charged with overseeing corporate partnership sales, corporate partnership activation, broadcast partnerships, suite/premium sales, suite/premium activation, membership sales, membership services and ticketing for the 49ers. He also oversees public and special events at Levi's® Stadium, which was voted the *Sports Business Journal's* Sports Facility of the Year in 2015. Across each of Schoeb's revenue generation verticals, the 49ers rank as a top NFL team and in turn are one of the world's most valuable sports franchises according to Forbes.

Previously, Schoeb served as the 49ers vice president of corporate partnerships. The 49ers have more million dollar corporate partnerships than any other NFL team and partner with some of the most recognizable brands in the world.

A Minnesota native, Schoeb is a graduate of St. Cloud State University and later completed his MBA and Masters of Sports Administration at Ohio University. Schoeb serves as a National Sports Forum and NFL Club Sponsorship steering committee member. Schoeb has won several awards over the years including *Sports Business Journal* Forty Under 40, Leaders Under 40 and *Silicon Valley Business Journal* 40 under 40.

Schoeb resides with his wife, Jessica, daughter, Taetum, and son, Braxton, in San Jose, CA.









RAHUL CHANDHO

EXECUTIVE VICE PRESIDENT OF PUBLIC AFFAIRS & STRATEGIC COMMUNIC

8TH NFL SEASON × 8TH WITH 49ERS

Rahul Chandhok is in his eighth season with the 49ers and first as executive vice president of public affairs & strategic communications.

Chandhok is responsible for issues impacting the team's business and reputation, public policy, legislative and regulatory issues, development, land use, cross-functional initiatives, strategic internal and external communications, and serves as a team spokesperson.

Chandhok chairs the committee to return both players and fans to the stadium for the 2021 season. His work includes overseeing the 49ers Medical and Economic Advisory Committees, working with government officials, health leaders, media, and the community to establish a standard for a safe return of fans to Levi's Stadium.

Most recently, Chandhok lead efforts in transforming Levi's Stadium into California's largest vaccination site. He was also instrumental in converting Levi's Stadium into a voting center for the 2020 November Election.

Chandhok joined the 49ers in 2014 as manager of government affairs, a role he held for two seasons, and then served as director of external affairs for two seasons. Prior to joining the 49ers, he was influential in the public-private partnership to prevent the relocation of the NBA's Sacramento Kings, and the development of Golden 1 Center.

Chandhok is active in the community, serving on the boards of the San Francisco Chamber of Commerce, Joint Venture Silicon Valley, Beyond Differences, and San Jose Library Foundation.

He holds a B.A. from U.C. Irvine and a J.D. from U.C. Davis School of Law.

Chandhok, his partner, Tanya, and their dog, Duncan, reside in San Francisco.





JIM MERCURIO

EXECUTIVE VICE PRESIDENT & GENERAL MANAGER, LEVI'S STADIUM

28TH NFL SEASON × 28TH WITH 49ERS

Jim Mercurio is in his 28th year with the San Francisco 49ers and his third as executive vice president & general manager, Levi's Stadium. Previously, he served six years as vice president, stadium operations & general manager. In his current role, Mercurio oversees all aspects of stadium & event operations including executive oversight of the food and beverage operations, engineering, grounds, guest services, janitorial services, operations & logistics, parking and transportation. He additionally manages all police, safety & security services, including 24/7 stadium security operations, and game & event day medical services at Levi's Stadium.

Within the past year, Mercurio has been instrumental in turning Levi's Stadium into a voting center and a mass COVID-19 vaccination site. Levi's Stadium has been recognized as the largest mass vaccination site in the State of California with an estimated 200K+ people are likely to have been vaccinated by June 2021

Mercurio worked with design firm HNTB and builder TDJV Turner/ Devcon to get Levi's Stadium designed, built and fully operational ahead of schedule and under budget. Levi's Stadium has played host to high profile events including the 2019 College Football Playoff National Championship, the NHL Stadium Series, Wrestle-Mania 31, Copa America Centenario, and Super Bowl 50. Mercurio was instrumental in working with the bid committee to get the Super Bowl's golden anniversary to the Bay Area in February 2016, which is billed as one of the most successful Super Bowls in NFL history and has set records across the board including transferring 10.1 TB of data Super Bowl Sunday. Under Mercurio's leadership, Levi's Stadium has garnered international recognition, most notably the prestigious *Sports Business Journal* 2015 Sports Facility of the Year award, as well as a number of green and sustainability honors.

Prior to being named vice president in 2009, Mercurio spent four years as the director of stadium operations for the 49ers at Candlestick Park.

During his 49ers tenure, Mercurio has become an NFL leader in security and stadium management. He developed the stadium emergency evacuation video for the 49ers that has since been mirrored by arenas and stadiums affiliated with the NFL, MLB, NBA, NHL, and NCAA.

In August 2005, Mercurio was influential in aiding the California Department of Homeland Security officials in the first Large Stadium Initiative Program (LSI). Having taken part in the development of the Best Practices for NFL Security, he presented to security and operational professionals affiliated with large stadiums and arenas in the State of California.

Born in San Francisco, CA, Mercurio graduated from Pacifica's Oceana High School in 1989, before attending Canada College in Redwood City, where he earned an AA degree in 1991. A graduate of the University of Pacific in 1993, he obtained his B.A. degree in public relations with a minor in broadcasting. Mercurio went on to earn a master's degree in sport administration and management from Canisius College in Buffalo, NY, in May of 2001. In 2005, Mercurio was selected to complete an NFL Executive Program for Managers at Stanford University. He served on the Santa Clara Board of Visitors and Convention Bureau from 2012-2015. He is currently a member of the Stadium Manager's Association and is an inductee into the Pacifica Sports Hall of Fame. Mercurio's industry expertise is also utilized in his role as a Founding Distinguished Fellow for the Innovation Institute for Fan Experience (IIFX), which provides direction for industries that depend on how well they can safely gather fans, especially after the COVID-19 pandemic. In July 2016, Mercurio was honored with the prestigious National Center for Spectator Sports Safety and Security (NCS4) Professional of the Year Award, which recognizes a professional in the field who has enhanced venue safety and security operations. Then in 2021, he was the recipient of the NCS4 Distinguished Leadership Award, recognizing his constant contributions to the industry throughout his career. Mercurio currently serves on the NCS4 Board of Directors and concurrently serves as the Chair of the NFL's Stadium Security Committee.

Mercurio and his wife, Teri, reside in Vacaville, CA.







DUSTIN ALBERTSON

VICE PRESIDENT OF SALES, SERVICE & TICKETING

15TH NFL SEASON × 15TH WITH 49ERS

Dustin Albertson is in his second season as the 49ers vice president of sales, service & ticketing. In this role, Albertson is responsible for premium, suite, season ticket & group sales, suite activation, membership service, and ticketing. His team is also responsible for identifying, negotiating and signing public events for Levi's® Stadium.

A 15-year veteran of the 49ers sales and service teams, Albertson has held many titles within the organization from his start as a ticket operations assistant to his current role as vice president. Some of his previous titles include manager of ticket operations, senior manager of membership service and director of membership service & suite activation. Before entering the NFL and beginning his tenure with the 49ers, Albertson served as a ticket sales representative for the Golden State Warriors from 2005-07.

In his previous role as director of membership service & suite activation, Albertson's team was highlighted as an NFL Best Practice Leader in 2016-18. Thanks to his leadership, the 49ers Service Team has been highlighted in 11 case studies by the NFL over the last four years.

Albertson currently serves as the Chair of the South Bay Local Area Board for JUMA Ventures, a local non-profit striving to break cycles of poverty by paving the way to work, education and financial stability for youth across America.

Originally from Danville, Albertson earned his B.A. in Political Science from UC Santa Barbara. He and his wife, Trina Barton, currently reside in Santa Cruz.







HARPREET BASRAN

VICE PRESIDENT, HUMAN RESOURCES

9TH NFL SEASON × 9TH WITH 49ERS

Harpreet Basran is in her ninth season with the 49ers and currently serves as the vice president, human resources. In her role, she manages the human resources department, which handles all aspects of the employee life cycle including employee relations, benefits administration, compensation analysis, onboarding, employee engagement, and diversity, equity & inclusion for the team and the stadium management company.

Basran initially joined the 49ers as a human resources generalist in 2013, and held positions of increasing responsibility during her tenure with the franchise.

Before joining the 49ers, Basran was with Foster Farms where she managed employee relations at one of the manufacturing plants in Fresno, CA.

Basran is originally from Turlock, CA, and received her BS in Business Administration and MBA from California State University, Stanislaus. She now resides in San Jose, CA.







JIHAD BEAUCHMAN

VICE PRESIDENT, DEPUTY GENERAL COUNSEL

8TH NFL SEASON × 8TH WITH 49ERS

Jihad F. Beauchman joined the San Francisco 49ers in 2014 as corporate counsel for the 49ers and the management company for Levi's® Stadium. He was promoted to vice president, deputy general counsel in 2019.

Beauchman most recently worked for the international law firm of Covington & Burling in Washington, D.C., from 2009-14. While there, he represented numerous clients in the sports and technology industries in complex business transactions and high-stakes litigation matters.

Beauchman earned his Bachelor of Arts in Economics from Yale University in 2006, where he was an All-American high jumper on the Men's Track and Field team. He currently holds the Yale school records for outdoor high jump and indoor triple jump.

Beauchman then attended Harvard Law School, where he earned his J.D. in the spring of 2009. During his time at Harvard, Beauchman was the legal intern for the 2008 NBA Champion Boston Celtics.

Beauchman was born in San Francisco, CA, raised in San Jose, CA, and attended Bellarmine College Preparatory in San Jose, CA for high school.

Beauchman and his corgi, Ronnie, reside in San Jose.







ESTHER CHI

VICE PRESIDENT, CONTROLLER

21ST NFL SEASON × 21ST WITH 49ERS

Esther Chi is in her 21st season with the 49ers and currently serves as the vice president, controller. In her role, she manages the accounting department, which handles all accounting and payroll functions for the team and the stadium management company.

Chi initially joined the 49ers as a staff accountant where she was responsible for revenue and billing for the football team. Over the years, her role expanded to include financial reporting, hiring and managing the accounting staff, stadium construction accounting, and the integration of multiple systems to promote efficiencies.

Before joining the 49ers, Chi was with Quokka Sports in San Francisco. In addition to her day job in accounting, she learned html coding when she helped with updating real-time stats on the official website for the 2000 Sydney Olympics.

Chi graduated from the University of California, Berkeley and now resides in San Jose, CA.







PATRICIA ERNSTROM

VICE PRESIDENT & EXECUTIVE DIRECTOR OF BAHC

5TH NFL SEASON × 5TH WITH 49ERS

Patricia Ernstrom is in her fifth season with the 49ers. In her role, Ernstrom led the overwhelmingly successful 2019 College Football Playoff National Championship and is now leading the Bay Area's bid to be one of the host communities for the 2026 FIFA World CupTM. In June 2018, FIFA awarded the opportunity to host the event to the United Bid of Canada, Mexico and the United States. The Bay Area and Levi's Stadium are among 17 candidate host communities among the three countries – with final cities to be selected at a later date.

Before Ernstrom joined the 49ers, she worked at the San Jose Sports Authority for nearly 20 years. As executive director, Ernstrom oversaw all aspects of the Sports Authority's operations, events, strategic planning, and partnership development as well as the year-round and annual programs operated by the Sports Authority, including the San Jose Sports Hall of Fame and the REACH Youth Scholarship Program.

As part of her efforts at the Sports Authority, Ernstrom worked closely with Levi's Stadium and Forty Niners Stadium Management Company representatives throughout the history of the building. She played a pivotal role in Super Bowl 50, WrestleMania 31, the 2015 NHL Stadium Series, the Copa America Centenario, as well as bringing the Gold Cup Final and 2019 College Football Playoff National Championship Game to Levi's Stadium.

Prior to joining the Sports Authority, Ernstrom spent seven years in Bay Area television first in promotions and marketing and later as the producer for local programming at KPIX 5.

Ernstrom was inducted to the Sports Events & Tourism Association Hall of Fame in 2019, honored as a "Women of Influence" Award Winner by the Silicon Valley Business Journal and has been named to the San Jose Mercury News' "Bay Area Sports' Power Players" list.

A graduate of Santa Clara University, she has served on the Bronco Bench Foundation Board of Directors, The Institute for Sports Law and Ethics, and as a member of the Bay Area Sports Organizing Committee.







NELSON FERREIRA

VICE PRESIDENT, STADIUM & EVENT OPERATIONS

8TH NFL SEASON × 8TH WITH 49ERS

Nelson Ferreira is in his eighth season with the San Francisco 49ers and serves as vice president, stadium & event operations. Nelson is responsible for the management of stadium and event operations. This includes oversight of logistics, guest services, event operations and technical services.

While Nelson's priority is to execute world class events, his duty is to serve 49ers staff, partners and fan base with the highest level of integrity and satisfaction. This includes providing memorable experiences for guests attending football games, soccer games, concerts and all events.

Nelson has been involved in managing such events as Super Bowl 50, WrestleMania 31, Copa America Centenario, 2019 College Football Playoff National Championship and many concerts.

Previously, Nelson served as director, technical operations, overseeing project management and technical operations at Levi's Stadium. Prior to working with the San Francisco 49ers, Nelson consulted with the San Francisco Giants managing their broadcast engineering and operations. Nelson was a broadcast integration specialist with Yahoo Sports.

Nelson holds a B.A. in Broadcast Electronic Communication Arts with honors from San Francisco State University.

Nelson grew up in the San Francisco Bay Area and currently resides in San Francisco.







JEFF FONG

VICE PRESIDENT OF FINANCE

8TH NFL SEASON × 8TH WITH 49ERS

Jeff Fong is in his eighth season with the 49ers and currently serves as the vice president of finance. In his role, he manages the financial operations and long term financial planning for the team and stadium-related entities, reporting to the chief financial officer.

Fong started as the first financial planning and analysis hire in 2014, and has since built out the finance team, developed the budgeting and forecasting framework, and upgraded the financial planning and reporting systems the organization uses. Fong is also the executive sponsor of the 49ers Asian American Pacific Islander Employee Resource Group.

Fong came to the 49ers from Juniper Networks, where he was the finance business partner to the chief marketing officer. He has also held various finance roles at Agilent Technologies and began his career in Ernst & Young LLP's audit practice in San Jose where he became a CPA.

He holds a B.S. in business administration and a M.B.A. from the University of California at Berkeley, Haas School of Business. Fong lives in San Jose, CA, with his wife, Stephanie and his Shiba Inu, Ari.







ROGER HACKER

VICE PRESIDENT, CORPORATE COMMUNICATIONS

15TH NFL SEASON × 8TH WITH 49ERS

Roger Hacker is in his eigth season leading communications for all corporate enterprises related to the 49ers including, the management of Levi's Stadium and affiliated team businesses such as 49ers Enterprises and Elevate Sports Ventures. Owning two decades of communications experience on behalf of teams, leagues, governing bodies, agencies, and brands, Hacker leads the team that manages the organization's communications strategy for key organizational business initiatives, non-49ers events at Levi's Stadium, and various strategic partners. In this position, he serves as the team's lead spokesman and media liaison on all non-football matters with local, national and international media.

Hacker and his team also provide internal communications support to the 49ers HR department for their efforts around workplace culture development and diversity, equity and inclusion. His team is also responsible for promoting the charitable activities of the 49ers Foundation and its direct-funding programs, 49ers EDU and 49ers PREP. Throughout his time with the 49ers, Hacker has also led communications for the local organizing committee of Wrestle-Mania 31, the 2019 College Football Playoff National Championship, the Redbox Bowl, and, currently, the bid for Levi's Stadium to serve as a host venue of the 2026 FIFA World Cup.

Hacker began his NFL career with the Chicago Bears, spending seven seasons (2000-06) as a member of the team's football media relations staff, culminating in the team's historic run to Super Bowl XLI. He then moved to the global headquarters of international communications firm FleishmanHillard in St. Louis, where he spent five years developing and executing media relations campaigns and strategic counsel for dozens of sports properties and consumer brands on behalf of the FH Sports Marketing team.

The opportunity to manage the brand communications strategy for Visa's sponsorships of the NFL, International Olympic Committee, and FIFA brought Hacker to the Bay Area in 2012. During two years at Visa, Hacker activated direct brand and marketing communications for the digital payment company's presence at the London 2012 Olympic Games and Sochi 2014 Olympic Winter Games, the 2013 FIFA Confederations Cup in Brazil, and Super Bowls XLVII and XLVIII.

A native of Belleville, IL, Hacker graduated from the University of Illinois at Urbana-Champaign in 2000 with a degree in media studies. Hacker served as the press officer for the USA Baseball Junior National Team in 2000 and as an ice hockey venue press liaison at the Salt Lake City 2002 Olympic Winter Games.

Hacker and his wife, Marisa, reside in Alameda, CA with their son, Ronan, and dog, Oakleigh.







KEVIN HILTON

VICE PRESIDENT, CORPORATE PARTNERSHIPS

7TH NFL SEASON × 7TH WITH 49ERS

Kevin Hilton is in his seventh season with the 49ers and currently serves as the vice president, corporate partnerships. In his role, he oversees the partnership sales and activation teams which develop and implement fully integrated marketing platforms designed around the 49ers, College Bowl Game, 49ers Enterprise properties, and other major Levi's Stadium events.

During his time with the 49ers, Hilton has utilized the rich tradition of the 49ers brand and the organization's innovative mentality to establish impactful partnerships with several reputable companies. Through these innovative relationships, he has successfully designed programs that have helped showcase partners' brands and technologies in a way that uniquely tells their brand story while also improving the overall fan experience.

Before joining the 49ers, Hilton was with the San Jose Sharks and Sacramento River Cats. He graduated from California State University, Sacramento and now resides in Dublin, California where he enjoys playing golf and spending time with his wife and two kids.







UMESH JOHARI

VICE PRESIDENT, BUSINESS STRATEGY & ANALYTICS

9TH NFL SEASON × 9TH WITH 49ERS

Umesh Johari is in his ninth season with the San Francisco 49ers Business Strategy & Analytics department, where he oversees business intelligence, fan analytics, strategic projects, and retail operations. He is also heavily involved in consulting projects, internal strategy, and acquisitions for Elevate Sports Ventures and supports business development for a variety of the 49ers affiliated businesses. Johari started with the 49ers in 2013, leading the build out of the team's retail business and supporting strategic projects in association with the development of Levi's Stadium.

Prior to joining the 49ers, Johari was a consultant with the Boston Consulting Group's San Francisco office, where he worked on strategic and operational projects in the technology and industrial goods industries. He also worked as an economic consultant in Analysis Group's Los Angeles office, estimating damages for intellectual property, securities fraud, and breach of contract litigation.

Johari received his bachelor's degree in economics from the University of Southern California and his MBA from the University of Chicago's Booth School of Business.

Raised in the Bay Area, Johari is a life-long 49ers fan and currently lives in San Jose. He is a proud uncle, avid photographer and amateur cook.







ARON KENNEDY

VICE PRESIDENT, GAME DAY PRODUCTION & BROADCAST OPERATIONS

19TH NFL SEASON × 8TH WITH 49ERS

Aron Kennedy is in his eighth season with the 49ers, and his second season as vice president of game day production & broadcast operations. He previously served as the director of game day production & broadcast operations. In his current role, he oversees a team of nearly 200 game-day employees required to execute the game day entertainment and in-stadium production at Levi's Stadium.

During every 49ers home games, Kennedy and his team work behind the scenes to produce all of the content for the video boards and sound system, including team intros, instant replays, and celebration packages. Their expertise enables seamless transitions between the action on the field and in-venue entertainment aspects such as the Gold Rush cheerleaders, Niner Noise, Hype Team, Sourdough Sam and the Flag Team. Kennedy also serves as the Engineer in Charge (EIC) for other world-class events held at Levi's Stadium inclusive of Super Bowl 50, the 2019 CFP National Championship Game, and the 2015 NHL Stadium Series. Thanks to his leadership, the 49ers continue to innovate and push limits of technology such as their first-of-its-kind 8K video replay system installed and implemented over the last two years.

Before moving to the Bay Area, Kennedy worked as the director of game day production for the Philadelphia Eagles for 11 seasons where he was also a four-time Emmy Award winner, as well as a Promax Award winner, thanks to his audio design and production achievements with the Eagles.

Kennedy is thankful to be associated with one of the most storied and successful NFL franchises, and considers working every day at Levi's Stadium, one of the world's most technologically advanced stadiums, one of his brightest career highlights.

In his free time, Kennedy plays bass guitar after traveling the country in a band for 10 years. A native of the Philadelphia area, he graduated from Temple University with a BA in Communication Studies and a minor in Electrical Engineering. Kennedy and his wife, Catarina, currently reside in San Jose.







SEAN KUNDU

VICE PRESIDENT, CORPORATE DEVELOPMENT

9TH NFL SEASON × 9TH WITH 49ERS

Sean Kundu is in his ninth season with the San Francisco 49ers Enterprises group, where he oversees corporate development for the team's affiliated businesses including Elevate Sports Ventures, 49ersFit, Horizon Summit and Michael Mina's Tailgate, as well as managing the legal affairs of 49ers Enterprises, including the investments in Leeds United. He is highly involved in the 49ers award-winning high school sports highlights show, 49ers Cal-Hi Sports, and helped expand the enterprise to Sacramento with a new show, 49ers Sac-Hi Sports. He is also supports the team's Strategy and Analytics team on various technology and innovation projects.

Kundu started with the 49ers in 2013, providing legal and strategic management on establishing people operations for the team's new entities and scaling the team operations and business staff by over tenfold in preparation for opening Levi's Stadium.

Prior to this, Kundu was at Morgan Lewis and Fisher & Phillips, where he represented and counseled Fortune 500 companies in finance, technology and retail industries. He also worked for several years for CGI Group, providing strategic advice related to technology and operations for some of its largest clients in the U.S.

Kundu received a bachelor's degree in applied mathematics and economics from the University of California at Berkeley and a J.D. from USC's School of Law.

A New Jersey native, Kundu lives with his wife, Megan, and their daughters, Ilika, Ahana and Siona, in Mountain View, CA.







JENNI LUKE

VICE PRESIDENT, COMMUNITY IMPACT

3RD NFL SEASON × 3RD WITH 49ERS

Jenni Luke is in her third season with the San Francisco 49ers as vice president, community impact.

In her role, Luke oversees the 49ers Community Impact department which is comprised of Community Relations; the 49ers Foundation, including its award-winning direct programs; 49ers EDU which teaches the principles of STEAM education through the sport of football; and 49ers PREP which provides opportunities to young people to be active and encourages them to live a healthy lifestyle. Luke supports the 49ers work in educating and empowering Bay Area youth through the various philanthropic arms of the 49ers Foundation and community engagement efforts. Luke is also responsible to oversseing the 49ers Museum and Fan engagement department.

Prior to joining the 49ers, Luke was the CEO of Step Up, a nonprofit that works with high school girls in after-school and weekend programs on becoming confident, college-bound, career-focused, and ready to join the next generation of professional women. In this role, she led one of the nation's most sought-after mentorship organizations and significantly grew the organization's reach over her tenure. Luke oversaw offices in Chicago, Dallas, Los Angeles and New York, and directed the organization's objective of propelling girls living or going to school in under-resourced communities to fulfill their potential.

In 2014, Luke was named to Marie Claire's list of 20 Women Changing the Ratio and in 2016 she was named one of SmartCEO's Brava Award winner. Luke has also spoken on several panels and conferences on various topics such as gender equality, workplace issues, social capital, leadership and nonprofit administration. She has served as a guest speaker for American Express, Samsung, the American Marketing Association, the espnW Summit, Delta Zeta Sorority's Carolyn Barnes Gullatt Symposium, and Los Angeles magazine's CityThink Series. Additionally, Luke was also a member of the college and career readiness working group of Clinton Global Initiative America and sat on Forbes' Nonprofit Council, an invitation-only organization for chief executives representing successful nonprofits. She also serves on boards for the Silicon Valley Leadership Group Foundation and City Year San Jose/Silicon Valley.

Luke worked at Step Up for 10 years, having also worked with The Alliance for Children's Rights and the ACLU of Southern California. Luke holds a J.D. from the University of Colorado School of Law and a B.A. from UC San Diego.







COLLIN MEADOR

VICE PRESIDENT, 49ERS ENTERPRISES

7TH NFL SEASON × 7TH WITH 49ERS

In his seventh season with the 49ers, Collin Meador is responsible for sourcing, evaluating, executing investments and management consulting services with partners adjacent to the team's assets. Once engaged as shareholders, Meador executes business development opportunities with all external stakeholders of 49ers Enterprises. He also serves as a resource for the team's sports performance technology strategy.

After playing an integral role in executing the investment in Leeds United, he has continued to serve as an acting Board Observer for the past three seasons and has close relationships with ownership and executives. He often acts as a liaison between the two sports franchises, empowering and executing operational challenges. In addition to the investment in Leeds United, Meador is also responsible for the team's seed stage investments.

Meador also spent over three years consulting for Sacramento Republic Football Club's MLS expansion team bid and 20,000-capacity soccer-specific stadium in downtown Sacramento. Meador and his team execute a similar role with American Cricket Enterprises, as the collective group prepares to launch a new professional league - Major League Cricket - in the United States.

At the 49ers, Meador is heavily involved in sports strategy, where he played an active role in shaping the team's sports performance department. He studied different models across the world to inform the current structure and sourced the hiring of Head of Player Health & Performance, Ben Peterson. Given his active presence in Silicon Valley's ecosystem, he also activates the player performance technology vertical where he scouts technology deployed at the team to improve player health and safety.

Prior to the 49ers, Meador spent almost four years in the Principal Investment Area of Goldman, Sachs & Co. In 2017, Collin was named to the *Forbes* 30 Under 30 List.

A Cleveland native, Meador received a bachelor's degree in finance from Georgetown University, where he played Division 1-AA football for four years.







CORRY RUSH

VICE PRESIDENT, FOOTBALL COMMUNICATIONS

19TH NFL SEASON × 1ST WITH 49ERS

Corry Rush is in his 19th season in the NFL and first as vice president, football communications for the 49ers. He joined the 49ers after spending the previous seven seasons (2014-20) with the New York Giants as vice president of communications (2016-21) and director of communications (2014-2016).

He joined the Giants after spending seven seasons with the NFL's Communications and Public Affairs department, originally joining the league office as AFC Information Manager before being promoted to director of AFC Communications in 2011. Rush was responsible for generating all football publicity for the National Football League's American Football Conference, while serving as the primary liaison for local and national media outlets and broadcast partners that cover the AFC clubs. Additionally, Rush worked on publicity efforts for the Pro Football Hall of Fame Induction Ceremony, AFC Championship Game, Pro Bowl, Super Bowl, Scouting Combine, Regional Combine, NFL Draft, Rookie Symposium, NFL-USO Tour (Afghanistan) and the International Series (London).

Rush began his NFL career as a community relations intern with the Tennessee Titans in 2003 before working as a public relations intern with the Denver Broncos in 2004. He spent the 2004 regular season as a gameday assistant in the public relations department with the Houston Texans, before returning to Tennessee to work in the Titans public relations department (2005-07).

Rush earned a baseball scholarship at Texas Southern University, where he received his bachelor's degree in Marketing. He also earned a MBA at TSU, while working in the school's sports information department. He is a member of Kappa Alpha Psi Fraternity Inc.

A native of Memphis, Rush and his wife, Nadia, have one son, Pierce.







MEGHAN RYAN

VICE PRESIDENT, DIGITAL AND SOCIAL

7TH NFL SEASON × 7TH WITH 49ERS

Meghan Ryan is in her seventh season with the 49ers and her second as vice president, digital and social. She previously served as the director of digital and social. Currently, she is responsible for all content and digital and social strategy for the 49ers, as well as Levi's® Stadium and ancillary businesses.

Ryan oversees content creation including production and photography services and manages a creative team of talented shooters, editors, photographers to develop and execute content for distribution across a variety of mediums. Her team's work is featured across all owned channels including email communication, team and stadium social channels, websites and the official 49ers mobile app. Her editorial oversight includes publication of thousands of pieces of written content, podcasts, photo galleries, short and long form video series and social copy. Ryan and her team collaborate across the organization to engage with the next generation of Faithful by delivering relevant content and personalized communication across all channels. Her team is constantly looking to drive partnership value and revenue through creative executions while constantly seeking ways to improve Levi's Stadium's renowned fan experience. Thanks to her leadership, the 49ers digital team currently ranks in the top quartile across the NFL for social traffic, engagement and revenue metrics. She was also instrumental in leading the efforts as the beta club for the NFL Club Sites platform launch in the spring of 2018.

Adding to her already notable resume, Ryan also serves as vice president of marketing for Elevate Sports Ventures, best-in-class sports and entertainment consulting firm, providing proven, innovative solutions to organizations across the global sports and entertainment landscape. Formed in partnership between the San Francisco 49ers and Harris Blitzer Sports & Entertainment (HBSE) in 2018, Elevate welcomed Oak View Group (OVG) and Ticketmaster and Live Nation as partners in June 2018.

A sports digital marketing veteran of 10 years, Ryan's experience dates back to her time with the Boston Red Sox. Prior to moving across the country and joining the 49ers in 2015, she spent five seasons in Boston building the organization's social content strategy from the ground up. She was also part of Fenway Sports Management's platform development team on global sports marketing partnership sales. Ryan is a proud owner of a championship ring, thanks to the Red Sox 2013 World Series victory.

Ryan graduated from Trinity College with a BA in Economics where she served as captain of the women's field hockey team in 2009. She also served on the academic board of ISDI Digital University, the first native digital business school offering a comprehensive Master's degree in Internet business. Recently Ryan was recognized as a member of the 2021 Class of SVBJ Women of Influence honorees.

Originally from Boston, Ryan currently resides in San Francisco.







RYAN VAN MAARTH

VICE PRESIDENT, STADIUM OPERATIONS & STRATEGIC PLANNING

2ND NFL SEASON × 2ND WITH 49ERS

Ryan van Maarth is in his second season in the NFL and currently serves as the vice president of stadium operations and strategic planning. In his role, van Maarth is responsible for producing sound operational strategy in order to execute world class events. This operational strategy includes overseeing engineering, maintenance, grounds, utility management, capital planning, project management and construction for Levi's Stadium.

Prior to joining the 49ers, van Maarth worked in the MLB as the senior director of construction, planning, engineering & maintenance for the Seattle Mariners. During his six-year tenure with the Mariners, van Maarth managed a staff of over 200 employees and was responsible for the overall management and direction of all major capital projects to continually drive T-Mobile Park to be one of the safest, cleanest and friendliest parks in Major League Baseball. He also managed the design and installation of the MLB's first LED field light system, which improved light quality, intensity, uniformity and event capabilities, while reducing system energy consumption by 60 percent.

Each year from 2014-2019, van Maarth's team was responsible for securing the American League Green Glove Award, which recognizes the sustainability initiatives and waste diversion rate. In 2017, the Mariners won the MLB Green Glove Award.

van Maarth also served as a project manager for Atkinson Construction from 2006-14, where he managed the design, construction, operation and maintenance of the \$99M congestion relief ExpressLanes Project that spans over 40 miles of freeway in the heart of Los Angeles. His project resulted in five prestigious awards, including the Caltrans Excellence in Transportation Award and the California Transportation Foundation Annual Award.

Before his time at Atkinson Construction, van Maarth served in the United States Air Force for five years. He was stationed at Elgin Air Force Base in Florida and McChord Air Force Base in Washington state, where he served as Captain, Logistics Readiness Officer. van Maarth's leadership and expertise in logistical planning and strategy were immediately apparent, as he received the Company Grade Officer of the Quarter Award after his first quarter on station at McChord.

A native of Burlington, CO, van Maarth received his Bachelor of Science in Management from the United States Air Force Academy and his Master of Science in Operations Management from the University of Arkansas. van Maarth, along with his wife, Heather, and daughter, Olivia, currently reside in Danville.





ABOUT LEVI'S® STADIUM

Heading into its eighth year of operations, Levi's® Stadium has become the premier outdoor destination for sports and entertainment on the West Coast. Hosting over 125 major events to date with an average of 21 events per year (pre-pandemic), Levi's® Stadium has provided entertainment for fans across numerous platforms. Despite being only eight years old, the facility has already garnered numerous awards from around the globe.

Levi's® Stadium boasts a seating capacity of 68,500 with the ability to expand to more than 75,000 for special events, and is best known as the home of the five-time Super Bowl champion San Francisco 49ers. Drawing more fans closer to the experience than ever before, Levi's® Stadium features nearly 45,000 seats, or roughly two-thirds of stadium capacity, in the lower bowl. Overall, the stadium includes 1.85-million-square-feet of space and offers 9,000 club seats and 170+ suites that provide a distinctively California experience.

For 49ers games, Levi's® Stadium features unique tailgating options designed to enhance the game day experience, highlighted by Michael Mina's Tailgate, the Faithful Mile presented by Global Syn-Turf and the Red Zone Rally at the Great America Pavilion. Michael Mina's Tailgate is an exclusive, members-only experience housed within the Bourbon Steak and Bourbon Pub restaurants located inside the venue. The Tailgate is tailor-made for 49ers season ticket holders and features an upscale, five-course menu themed for each opponent. The Faithful Mile, a 60,000-square-foot tailgating area accessible to all 49ers ticket holders free of charge, features bars presented by Bud Light, regular rotation of food trucks and entertainment. Red Zone Rally is an all-inclusive pregame party for all 49ers home games, providing pass-holders top-of-the-line food and beverage offerings inside a private, air-conditioned space with free access to ride the Flight Deck roller coaster.

One of the most technologically advanced stadiums in the world, Levi's® Stadium is a showcase for innovation in Silicon Valley. Accompanied by its own mobile app, the 49ers App, the venue brings the comforts of watching a game at home right to your seat. In

addition to mobile ticketing and parking, in-seat delivery for food and beverages for club seat holders, and the ability to watch video replays in real-time on a handheld device, the stadium features a best-in-class cellular and Wi-Fi infrastructure that allows guests to stay connected throughout their visit.

Levi's® Stadium is home to over 200 original pieces of art and more than 500 original historic photographs. The museum-quality artwork featured through the club and suite levels of the venue is comprised of mixed mediums such as acrylic, charcoal, enamel, oil, pastel, pen and ink, stencil, metals and sculptures. Of the 23 original artists showcased in the Levi's® Stadium collection, 20 hail locally from California. The photographs in the collection are from the archives of the 49ers and their esteemed group of team photographers along with many local libraries and historic centers.

In July 2016, Levi's® Stadium was awarded LEED Gold Certification for Operations and Maintenance of an Existing Building after opening the stadium in 2014 with LEED Certification as New Construction, making the venue the only one of its kind to twice be recognized for achieving the industry standard for sustainable design and construction. Equipped with a green roof, state-of-the-art solar elements made up of 1,162 photovoltaic panels throughout the venue, low-flow plumbing fixtures and the first rooftop farm at an NFL stadium, the stadium has been widely recognized as a leader in sustainable design. Additionally, Levi's® Stadium has established a new standard for sports and entertainment venues by using 85 percent recycled water for all of its non-potable water needs.

Levi's Stadium® was awarded the 2017 Facility of Merit by the NFL and the National Center for Spectator Sports Safety and Security for its efforts in performing above and beyond normal operations to demonstrate an innovative approach to enhancing safety and security. Previously, Levi's Stadium was recognized by the *Sports Business Journal* as the 2015 Sports Facility of the Year and by The StadiumBusiness Awards as 2015 Venue of the Year over an international field of facilities.

LEVI'S STADIUM MILESTONES Public vote to First 49ers Game: First 49ers Playoff Game: approve Santa Levi's® Stadium Preseason 49ers vs. Divisional Round vs. Clara site passes **Ribbon Cutting** Super Bowl 50 **Broncos** Minnesota Vikings **JUNE 8, 2010 JULY 17, 2014 AUGUST 17, 2014 FEBRUARY 7, 2016 JANUARY 11, 2020** JANUARY 7, 2019 **AUGUST 2, 2014 APRIL 19, 2012 SEPTEMBER 14, 2014 JANUARY 19, 2020** College Football Playoff Official Ground First Event: San Jose First Regular Season First 49ers NFC National Championship **Breaking** Earthquakes vs. Game 49ers vs. Bears Championship Game: vs. Seattle Sounders Green Bay Packers

OUTSIDE EVENTS

Heading into its seventh year of operations, Levi's® Stadium has earned its place as the premier outdoor destination for sports and entertainment on the West Coast. Hosting over 125 major events to

date, Levi's® Stadium has proven itself as a 360-degree entertainment venue hosting a variety of local and world-class events since its opening in 2014.

TOP OUTSIDE EVENT ATTENDANCE

76,976

WrestleMania 31 March 29. 2015

75,496

Grateful Dead Concert

June 27, 2015

74,947

Grateful Dead Concert

June 28, 2015

74,814

College Football Playoff National Championship

Jan. 7, 2019

71,008

Super Bowl 50 Feb. 7, 2016

70,547

Copa America: Mexico vs. Chile *June 18, 2016*

70,205

NHL: San Jose vs. Los Angeles *Feb. 21, 2015*

69,451

Copa America: Argentina vs. Chile *June 6, 2016*

68,917

Mexican National Team vs. Ireland

March 23, 2018

68,416

ICC: Manchester United vs. FC Barcelona *July 25, 2015*

67,439

Copa America: USMNT vs. Colombia June 3, 2016

67,175

International Soccer: Mexico vs. Chile Spet. 6, 2014

65,109

ICC: Manchester United vs. Real Madrid
July 23, 2017

63,032

Concacaf Gold Cup Final: USA vs. Jamaica *July 26, 2017*



2019 COLLEGE FOOTBALL PLAYOFF NATIONAL CHAMPIONSHIP

On January 7, 2019 the College Football Playoff National Championship came to Levi's® Stadium. More than 74,00 fans filled the stands to watch the Clemson Tigers take on the Alabama Crimson Tide. Clemson was crowned the 2019 National Champions after a 44-16 win over Alabama.



ALL-TIME 49ERS GAME ATTENDANCE

72,211

NFC Championship Game vs. Green Bay Packers Levi's® Stadium - January 19, 2020

71,649

Divisional Playoff Game vs. Minnesota Vikings Levi's® Stadium - January 11, 2020

71,500

Sunday Night Football vs. Green Bay Packers Levi's® Stadium - November 24, 2019 71,404

Monday Night Football vs. Seattle Seahawks

Levi's® Stadium - November 11. 2019

70,806

Regular Season Game vs. Chicago Bears Levi's® Stadium - December 23. 2018

70,585

Monday Night Football vs. Cleveland Browns Levi's® Stadium - October 7, 2019



2020 NFC CHAMPIONSHIP GAME

On January 19, 2020, the 49ers hosted their first NFC Championship game at Levi's® Stadium and set an all-time franchise attendance record. More than 72,000 fans in attendance saw the 49ers beat the Green Bay Packers, 37-20, for the franchise's seventh Super Bowl berth.

LEVI'S® STADIUM AWARDS

Facility, sustainability, technology and security awards earned by Levi's® Stadium since opening include:

FACILITY AWARDS

- Best of the Best Silicon Valley Concierge Association's Awards for Best Attraction - (2016)
- · Sports Business Journal Sports Facility of the Year (2015)
- The StadiumSportsBusiness Awards Venue of the Year (2015)
- Citation Award for Interior Architecture from Kansas City Chapter of the Institute of Architects: Levi's 501 Club - (2015)
- Event Marketer Gold Experience Design Award for Best Permanent Corporate or Retail Installation: Bud Light Patio - (2015)

SECURITY ACCOLADES

- Friends of National Center for Spectator Sports Safety and Security (NCS4) Award - (2019)
- NFL Facility of Merit by the National Football League and the National Center for Spectator Sports Safety and Security - (2017)
- Department of Homeland Security's Science and Technology Directorate SAFETY Act Designation: Forty Niners Stadium Management Company's "The Technology" - (2016)

SUSTAINABILITY AWARDS

- TheStadiumBusiness Environmental Stadium of the Year (2017)
- Green Sports Alliance Environmental Innovators of the Year Award - (2016)
- IMEX GMIC Green Supplier Award (2016)
- Acterra Business Environmental Award for Sustainability (2016)
- LEED Gold Certification for Operations and Maintenance of an Existing Building - (2016)
- California WaterReuse Association Recycled Water Agency of the Year - (2014)
- LEED Gold Certification for a New Construction (2014)
- Forest Stewardship Council US Special Recognition Award (2014)

TECHNOLOGY AWARDS

- TheStadiumBusiness Best Venue Tech: Executive Huddle (2020)
- Leaders In Sports' Leader in Innovation: Executive Huddle (2019)
- Stadium Sports Business Awards Venue Technology of the Year: VenueNext - (2015)



















TECHNOLOGY

Levi's® Stadium is a showcase for innovation in the Silicon Valley through partnerships with local, national and international technology providers that help deliver world-class Wi-Fi capability, mobile connectivity, IPTV, digital displays, HD scoreboard and video displays, and paperless ticketing.

- Levi's® Stadium's innovation extends all the way to its own app. The
 49ers App is the best way to access, manage and scan your tickets
 and parking passes. Guests can easily transfer tickets to friends and
 family with a few taps. You can also watch live streaming games (in
 market and Primetime games only) and access exclusive content,
 breaking news, and interactive fan experiences.
- XFINITY by Comcast provides free Wi-Fi to guests throughout the stadium. When a fan is in their seat, they are never too far from a Wi-Fi signal thanks to the venue's ground-breaking infrastructure of Internet access points strategically positioned beneath seats throughout the seating bowl — one access point for every 100 seats.

NETWORK INFRASTRUCTURE

- Over 400 miles of data cable connects the stadium, including 70 miles of cable to support Wi-Fi.
- More than 12,000 physical network ports have been installed.
- Levi's® Stadium features a backbone of 40Gb/s of available Internet bandwidth, easily scalable to event attendance, which is four times greater than the standard for NFL stadiums recommended by the National Football League for 2017.
- The stadium contains more than 1,300 Wi-Fi access-points supporting 2.4 and 5GHz channels and the most current Wireless standards including 802.11ac; Wi-Fi is accessible in every location and free to all.

IN-STADIUM "BROADCAST"

- The in-stadium "Broadcast" rivals that of a Network TV broadcast, featuring 19 stadium cameras (seven operated cameras, seven PTZ cameras and five 8K cameras). The stadium has the ability to share camera feeds with the broadcasting TV network. At least six different replay angles can be viewed at any given time. The game day production team consists of 50-plus people.
- In 2020, the 49ers and Levi's® Stadium unveiled the first-ever 8K video replay system presented by Foxconn Industrial Internet (Fii). Thanks to five 8K cameras (capturing 120 frames per second) positioned around the stadium, the incomparable new replay system provides views of all goal lines and sidelines that can be zoomed in on without pixilation or motion blur. A true technological feat, the 49ers new video replay system is able to ingest the highest amounts of data for any existing stadium to produce video in 8K. This data is sent to the Levi's® Stadium scoreboard control room, the hub of the system, where the gameday production team is able to route and distribute the signals to different areas of the stadium. Most importantly, those areas include the two 200x48 foot video boards which can make even the smallest on-field details crystal clear.
- The stadium is equipped with two HD 13 video boards at the North and South ends of the stadium that measure 200 feet by 48 feet, producing more than 19,000 square feet of viewing space. They are among the largest in the NFL. The boards also feature tremendously sharp, cutting-edge LEDs. The boards can be sectioned and layered in order to show multiple pieces of content simultaneously. The result is producing two shows simultaneously, an A show and a B show, to maximize fan engagement.
- 2200 4K screens are connected to the stadium's IPTV system, which allows for incredible flexibility and customization throughout the venue. Content includes menu boards, game broadcasts, statistics and other important information as deemed necessary.

49ERS MOBILE APP

MOBILE TICKETING

Access, manage and scan your tickets and parking passes using the Official 49ers app. Guests can easily transfer tickets to friends and family via text or email. 49ers tickets and other Levi's® Stadium event tickets all live in the same place. Make sure you have the latest version of the app downloaded form the Apple or Google Play Stores and sign in with your Ticketmaster account. Once logged in, add your tickets to your mobile wallet before arriving for the fastest entry at the gates. Each person should have their own individual ticket on their own mobile device.

MOBILE PAYMENT

New for 2021, all events at Levi's® Stadium will be contactless and cashless for all concessions and retail purchases. Simply use your mobile phone's camera to scan a QR code the view the menu at your selected stand. From there, complete the steps to purchase using a credit card, or Apple/Google Pay. Make sure you are logged on to your Season Ticket Member Account to access your Member Inclusive Menu on several of the most popular food and beverage items across the stadium.

TEAM

View the 49ers roster, team depth chart, player bios and season statistics using the Team Tab.

SCHEDULE

Check out the team schedule and opponents for the upcoming season using the Schedule Tab and purchase official single game tickets directly from the app.

49ERS NEWS

Receive the latest breaking news and updates, including live player and coach press conference coverage, featured articles, photo galleries, and more. Be sure to opt-in to push notifications, as well as enable location services to access exclusive offers and features.

LEVI'S® STADIUM

A separate Levi's® Stadium app is a thing of the past. All the great features are now available by tapping the Levi's® Stadium icon in the footer navigation of the 49ers App. Be the first to know about the latest events and ticket offers, as well as mobile concession ordering, stadium maps, Ask Sourdough chatbot and more.




- x x x x x

Receive the Latest Breaking News and Updates





Follow the Team



Know When and Where the Team is Playing

xxxxx



Manage Tickets for Levi's Stadium Events & Get the Latest Ticket Offers



Personalize Your App Experience ×××××





SUSTAINABILITY



In August 2014, Levi's® Stadium became the first professional football stadium to open with LEED Gold Certification for New Construction, the recognized standard for measuring sustainability for design and construction. Less than two years later in July 2016, Levi's® Stadium continued to set benchmarks as the leading sports venue in sustainability by achieving LEED Gold Certification for Operations and Maintenance of an Existing building – making it the first-ever NFL stadium to be LEED Gold certified under the two respective rating systems.

The stadium is designed to reduce energy demand and generate more electricity annually, via on-site photovoltaic (PV) systems, than is consumed during the 10 scheduled 49ers games each season.



SUSTAINABLE DESIGN ELEMENTS

- NRG, the exclusive sustainable power provider of the San Francisco 49ers and Levi's® Stadium, installed a number of state-of-the-art solar elements that account for 1,162 SunPower photovoltaic panels throughout the venue.
- The NRG Solar Terrace, the venue's 27,000-square-foot "green roof," is located atop the stadium's SAP Tower which houses a majority of the venue's 173 suites. This living roof features 16 species of vegetation native to the Bay Area to lower the building's cooling and heating needs by regulating ambient temperatures in SAP Tower.
- In 2016 Levi's® Stadium partnered with Farmscape California's largest urban farming company to bring the first-ever rooftop farm to an NFL stadium: The Faithful Farm. The nearly 9,000 sq. ft. rooftop farm located on the NRG Solar Terrace supports nearly 40 rotational crops including tomatoes, summer squash, peppers, eggplants herbs and more generating an annual yield of more than 7,500 pounds, all of which are harvested and used for dishes served at Levi's® Stadium. Excess produce from the Faithful Farm also contributes to the stadium's humanitarian efforts with Hunger at Home and the Salvation Army, helping to provide healthy, vegetable-based dishes to individuals in need.
- Electrical vehicle charging stations (NRG EV Charging Stations) are located on the west side of the stadium to power maintenance and operations electrical vehicles year-round. NRG is currently building the nation's first comprehensive, privately funded electric vehicle charging network and the charging stations are available to Levi's® Stadium guests on event days.
- The playing field is surrounded by a 23,000-square-foot artificial turf track that reduces watering needs by approximately 20 percent and reduces the amount of natural grass needed for each field resurfacing.
- The stadium's sustainable initiatives also include public transit access (Caltrain, ACE & Capitol Corridor - VTA, Amtrak), convenient bicycle parking and a walking path from the San Tomas Creek Trail.
- Construction materials utilized contained more than 40 percent recycled content overall, based on cost. More than 75 percent of construction waste was recycled and diverted from landfills.
- Three SunPower solar array-covered bridges, the NRG Energy Bridges, are the first of their kind in the NFL.





SUSTAINABLE STADIUM OPERATIONS PROGRAMS

- The Solid Waste Management Reduction Program is a comprehensive waste diversion program that is striving for netzero landfill. All garbage, recycling and compostable materials from inside the venue and the surrounding parking areas are sorted on-site and placed into compactors to be processed.
- **The Building Management System** allows the venue to conserve energy usage through HVAC monitoring, lighting distribution and the use of automatic sensors.
- The Preventative Maintenance Program tracks all equipment and systems to enact their manufacturer's recommendations and scheduled preventative plans.
- The Ongoing Commissioning Program ensures that the venue operates under the LEED existing building guidelines for new projects and build outs.
- The Green Cleaning Program ensures that the janitorial contractor, ABM, uses sustainable green certified products for all cleaning essentials and equipment.
- The Sustainable Purchasing Program for ongoing consumables, foodstuffs, durable goods ensures that local, organic, recycled and compostable items will be purchased from yendors.

- The Integrated Pest Management Program uses only green-materials pest eradication products.
- The Indoor Air Quality Management Program consists of perpetual monitoring of indoor air quality based on the LEEDapproved HVAC system.
- The Landscape Management Program includes using native, drought-resistant plants that are hydrated with 100 percent recycled water.
- The Exterior Hardscape Management Program utilizes cleaning equipment when washing the exterior skin of the building and sidewalks. All organic materials collected are composted.
- The Energy Metering & Benchmarking Program utilizes a comprehensive, live-time electrical metering building management system, that allows the stadium to load-shed as needed through the use of motion sensors and pre-programmed computer BMS control.
- The Recycled Water Program is setting a new standard for stadiums. Recycled water accounts for about 85 percent of all water used in Levi's® Stadium and is used for playing field irrigation, the "green roof," flushing toilets, and cooling tower make-up water.







SANTA CLARA COMMUNITY ASSET

Owned by the Santa Clara Stadium Authority, Levi's® Stadium has served as a valuable asset to the Santa Clara community since opening in 2014. The 49ers and its stadium management company take great pride in making the venue accessible to everyone beyond the 68,500 people who are able to attend 49ers games 10-12 times per year. Levi's Stadium annually hosts more than 60,000 Bay Area youth each year for the 49ers EDU STEAM Field Trip program and the venue's community room is available for private event bookings by any Santa Clara organization.

COVID-19 VACCINATION SITE

• Throughout 2020 and into 2021, the COVID-19 pandemic halted the world in its tracks. Professional sports, usual models of perseverance and strength, were also forced to surrender to the deadly virus; however, large sports venues like Levi's® Stadium stepped up in a significant effort to defeat COVID-19. In February 2021, after playing an entire NFL season without a single fan in attendance at Levi's® Stadium, the 49ers partnered with the County of Santa Clara to transform Levi's Stadium into the largest COVID-19 vaccination site in California. The site was operated by the County of Santa Clara Health System, while the Levi's® Stadium Operations team assisted with pulling off the major logistical feat of administering 15,000 shots per day. As of June 2021 when the vaccination site closed, the 49ers and Santa Clara County had administered over 350,000 vaccine shots.

VOTING CENTER

In September 2020, the 49ers announced a multi-lateral partnership to make Levi's® Stadium a voting center for the November 3rd general election in conjunction with the organization's ongoing voter awareness initiatives. The team and stadium joined California Secretary of State Alex Padilla, the Santa Clara County Registrar of Voters, More Than A Vote, and founding partner Levi's® to ensure Santa Clara County residents had a safe and easily accessible location to drop off their ballots, participate in early voting or vote in-person on election day. The operations took place with the SAP Tower atrium while free parking was provided directly outside the stadium. During the early voting period, Santa Clara County totaled over half a million votes, doubling the number of votes cast during the same period in 2016. 49ers Executive Vice President and Stadium General Manager Jim Mercurio - a sports business executive for nearly 30 years - said managing the voting center in 2020 was one of the most fulfilling projects he has ever been a part of.



LEVI'S® STADIUM VOTING CENTER





BUD LIGHT PATIO

STADIUM DESIGN

- Featuring over 45,000 seats, Levi's® Stadium's lower bowl is one of the largest in the NFL (roughly two-thirds of stadium capacity). The seating is designed this way to bring the majority of fans closer to the field.
- · The design also eliminates the traditional club mezzanine level, which brings fans sitting in the upper deck lower to the field.
- The location of Levi's® Stadium offers convenience to patrons in both access and parking. There are 13 freeway interchanges located near the stadium's site, which means fans have ample access points to the freeway.
- There are more than 20,000 parking spaces located within a short walking distance from the stadium. Tailgating is an integral part of the game day experience in Santa Clara and Levi's® Stadium provides the most diverse tailgating lineup in the NFL with access to the multifaceted Faithful Mile presented by Global Syn-Turf, the all-inclusive Red Zone Rally at Great America Pavilion and the upscale, members-only Michael Mina Tailgate located within the Bourbon Steak and Bourbon Pub restaurants.

PLAZAS

• The main entry, Intel Plaza at the northwest corner of the stadium, is open to the public year-round and provides direct access to the Levi's® Stadium Fanwalk and the 49ers Team Store presented by Visa. In the northeast corner, Toyota Plaza is the main entry for guests of Michael Mina's Bourbon Steak & Bourbon Pub restaurants and the 49ers Museum presented by Foxconn Industrial Internet. Dignity Health Plaza, featuring the Dignity Health Kids' Zone, at the southwest corner of the stadium is another primary entry gate for fans and media on event days.

CONCOURSE

- Concourses at Levi's® Stadium are among the widest in the NFL and have more than 600 individual concessions points of sale, allowing for easy pedestrian access and creating a more pleasant, less congested atmosphere around vendors. The Upper Concourse Level offers access to all 300 and 400 level seating.
- Concourses also feature open field views so fans can watch the game even while they purchase refreshments and navigate the building.
 Coined in 2018, the term "Levi's® Loud" has become synonymous with the thunderous roar of the Faithful as they create the ultimate

PARTY DECKS

 Expansive party decks featuring both concessions and specialty food and beverage stands are located under each scoreboard. The Pepsi Fan Deck above the north end zone and Bud Light Patio above the south end zone are available year-round and offer a unique stage for many types of events.

STADIUM TRADITIONS

FOG HORNS

- Levi's® Stadium is home to two fog horns. The first is atop the north video board that sounds 90, 60 and 30 minutes prior to team intros, as well as other key moments - prior to kickoff, at the beginning of the second half, and of course on every 49ers touchdown and field goal.
- The second fog horn is located adjacent to the Gold Mine fan supporters section, on the main concourse atop the Dignity Health Plaza, located near Gate C. Since the inaugural season at Levi's® Stadium, the pregame act of energizing the fog horn to start the game has become a beloved tradition. Celebrities, alumni and other notable figures and special guests are invited to take part in sounding the fog horn right before kickoff and to start the second half.

LEVI'S® LOUD

Coined in 2018, the term "Levi's" Loud" has become synonymous
with the thunderous roar of the Faithful as they create the ultimate
home field advantage at Levi's" Stadium. It's not enough to simply
get loud on third downs or big defensive plays, the Faithful get
"Levi's" Loud" and take their passion and enthusiasm to another
level.





IN-STADIUM ATTRACTIONS

FAITHFUL MILE PRESENTED BY GLOBAL SYN-TURF

 The official pregame destination, the Faithful Mile is a 60,000-square-foot tailgating area accessible to all 49ers ticket holders free of charge. This entertainment hub is located in front of SAP Tower, in between Intel Gate A and Dignity Health Gate C, and includes a Bud Light Bar, live music and entertainment at the Pepsi Stage, and several unique activations every game day.

DIGNITY HEALTH PLAY KIND ZONE

- Located at Gate C, the Play Kind Zone has a variety of activities for 49ers fans of all ages. Kids 14 and under are invited to pick up their own customized "My First 49ers Game" credential, sign up for the 49ers Kids Club, and participate in beginner level football drills. The littlest Faithful can sign up for the 49ers Crib Club and enjoy the thrill of riding down the giant football slide, climbing over giant NFL cleats, as well as X's and O's. Everyone can stand next to life-sized 49ers players on the Measure-Up Wall, and get a complimentary red & gold face paint and hair spray.
- Fans looking to connect even more with the Niners can sign up for programs like Women of the Niners (WON) and 49ers PRIDE.

GOLD MINE SUPPORTERS SECTION

 To create the best home-field advantage at every 49ers home game, we are selecting the loudest and most passionate fans to represent all of the Faithful, and help our game day entertainment team lead in-game traditions, chants, and cheers. You/your group has the opportunity to join our entertainment team to lead the fans at Levi's® Stadium in bringing the noise, energy and leading team cheers heard throughout the building.

49ERS RING OF HONOR

• The 49ers Ring of Honor, located on the SAP Tower at Levi's® Stadium, features the jersey numbers of all Edward J. DeBartolo, Sr. San Francisco 49ers Hall of Fame inductees. The Ring of Honor also highlights the jersey numbers of Alumni who have had their numbers retired by the 49ers. Retired jersey numbers are denoted with a white circular border, and all numbers are displayed in numerical order. In 2021, fans can look forward to an induction ceremony for 49ers Hall of Fame Class of 2020 inductee, Bryant Young, as well as an induction ceremony for the Class of 2021.





THE 49ERS MUSEUM PRESENTED BY FOXCONN INDUSTRIAL INTERNET









Featuring 11 unique gallery and exhibit spaces, the 49ers Museum is a 20,000-square-foot facility dedicated to the 49ers past, present and future. The museum is dedicated to its values of education, innovation and heritage, and is committed to serving as an exciting and engaging home for fans of all ages. Visit www.LevisStadium.com/Museum for information on hours and admission, or contact museum@49ers.com.

MUSEUM VIRTUAL TOUR

 Continuing the trend of bringing award-winning programming to the Faithful, the 49ers Museum offers a completely virtual tour of its unique facility. This new feature offers fans, wherever they are, a chance to experience the greatest 49ers moments from the last 75 years. To view this tour, visit LevisStadium.com/ Museum-Virtual-Tour.



MUSEUM GALLERIES

TRENDING

Step into our "You Are a Niner" augmented reality experience and take your place beside current and former players or take part in our Trending Display, which features information about what's happening in the museum as well as recently curated artifacts.

MORABITO THEATER

Inside the theater—which seats 90 people, and features a 50 feet by 18 feet screen and 4K technology—you'll be inspired by the story of the 49ers told through film.

EDWARD J. DeBARTOLO, SR. 49ERS HALL OF FAME

Stand next to and around life-sized statues of the 49ers 28 Hall of Famers in their signature poses. Snap a photo next to coach Bill Walsh and Joe Montana, or put yourself in the huddle with the Million Dollar Backfield.

TEAM GALLERY

Here you will hear first-person stories from 49ers alumni about everything from nicknames and practical jokes to what it was like to play for the team. You will also find an interactive database that will allow visitors to find information on every person that ever wore a 49ers uniform.

BILL WALSH INNOVATION

A homage to one of the most influential people the NFL has ever known, this re-creation of Coach Walsh's Redwood City office serves as both a treasure trove of artifacts and the home of a signature film on coach Walsh as told from the eyes of players, friends and others. Also located in this space, the Bill Walsh Coaching Universe is an interactive exhibit that illuminates the coach's vast impact on the coaching ranks of professional football.





HERITAGE

The Heritage Gallery is an era-by-era experience made up of historical items, stories, interactive exhibits and one-of-a-kind artifacts. Spanning the years from 1946 to the present day, guests will leave the Heritage Gallery with a deep appreciation for the history and tradition that are so important to the 49ers organization.

SPIRIT

The 49ers have long been known as innovators when it comes to the fan experience. Here, guests can take in the history behind the team's mascots, in-game entertainment and other joyful elements of football. A feature film is on display featuring fans, players and others talking about the significance of the 49ers.

DENISE DeBARTOLO YORK EDUCATION CENTER

The pillar around the industry-leading 49ers EDU program, this state of the art classroom serves more than 60,000 Bay Area children annually using an innovative curricula focusing on science, technology, engineering, art and mathematics (STEAM).

IN THE GAME

Get ready to engage with the game of football. In the Game offers multiple interactive challenges and exhibits, like Be the Broadcaster—a real-life booth where fans can call the team's most iconic plays—and the Gridiron Challenge, a series of gesture-based challenges that bring out the athlete, cheerleader, uniform designer and touchdown scorer in everyone.

EDWARD J. DeBARTOLO JR. SUPER BOWL GALLERY

Celebrate Eddie D's extraordinary achievements as the architect of the San Francisco 49ers five Super Bowl championships with the Edward J. DeBartolo, Jr. Super Bowl Gallery. The exhibit holds the team's five Lombardi Trophies and corresponding championship rings, and highlights DeBartolo as a mentor, leader, owner, and family man.









49ERS EDU & THE DENISE DeBARTOLO YORK EDUCATION CENTER

The 49ers EDU program is committed to education and innovation and has served over 300,000 participants at the end of its seventh year in operation, plus thousands more with virtual programming. The program is unique in many ways, but perhaps the most compelling is the fact that the program is funded by the 49ers Foundation and completely free to its participants. This program is not only unrivaled in the NFL, but in all of professional sports. The Denise DeBartolo York Education Center is a four classroom learning venue, including the state-of-the-art Chevron STEM Zone, housed in Levi's® Stadium. In its inaugural year, the 49ers Denise DeBartolo York Education Center consisted of only one innovative and creative space located inside the 49ers Museum. With the STEAM program's popularity, increasing demand, and ownership's commitment to providing accessible STEAM programing, the 49ers expanded their learning venue outside the museum and into the stadium. The additional space can be used as one classroom or be divided into three separate learning venues designed to seamlessly mirror the aesthetic of the original classroom and its intent to drive student-centered learning.

INSPIRE THROUGH EDUCATION

49ers EDU provides learning platforms that connect, inspire, and engage students in grades K-8. Our programming uses football as a platform to:

- Teach content-rich lessons in Science, Technology, Engineering, Art and Mathematics (STEAM)
- Ingrain invaluable life skills
- · Encourage physical activity

THE CURRICULUM

As one of the first professional sports organizations to dedicate a full in-house STEAM program for K-8 students, the 49ers EDU team is constantly evolving and enhancing students' experiences to reflect the most relevant concepts to support classroom learning. By working closely with a board of local advisory educational partners, all programs have been specially aligned to state Common Core and Next Generation Science standards that promote leading instructional practices. Additionally, the 49ers EDU program curricula:

- Aligns to National & California Common Core and Next Generation Science Standards.
- Engages students in a variety of student-centered and technologyrich learning experiences that can be adapted to various development levels and learning audiences.
- Integrates STEAM learning through project-based activities that transfer student knowledge and skills to real-world problems.
- Aligns to 21st Century Learning Skills (Critical Thinking, Problem-Solving, Communication, Collaboration and Creativity).
- Drives student interest and understanding of STEAM concepts.







VIRTUAL OFFERINGS

DIGITAL PLAYBOOK

 In 2019, 49ers EDU presented by Chevron launched their Digital Playbook to provide STEAM lessons and activities to students at the K-8 level. To tackle the digital divide, the EDU team also handdelivered over 10,500 printed versions of the Playbook to teachers whose students did not have access to computers. A Playbook Video Review series is also available on 49ers.com/digitalhuddle, which features 49ers EDU staff teaching lessons from the Playbook and providing real-world examples of how STEAM exists in everyday life.

VIRTUAL LESSON SERIES

• The Virtual Lesson Series was developed as an extension of the Levi's Stadium STEAM field trip experience, which was completely halted in 2020 due to the COVID-19 pandemic. In the series, 49ers EDU staff visit virtual classrooms and teach lessons directly to K-8 classes. As of May 2021, the three lessons are: "Art, Match and Football," "Career Connections," and "Environmental Sustainability."



THE FIELD TRIP EXPERIENCE

LEVI'S® STADIUM TOUR

 Students tour and learn about how the stadium is a showcase for technology innovation and environmental sustainability.

GUIDED MUSEUM EXPLORATION

 Students experience the 49ers history and the game of football through an interactive experience built with state-of-the-art technology.

GRADE-SPECIFIC. PROJECT-BASED LESSONS

 Students are challenged to work both independently and in teams to understand how STEAM concepts are tied to football through interactive hands-on learning experiences.

MOVEMENT LAB

 Students participate in a kinesthetic movement lab to support physical activity and to get students excited about exercising all the while exploring STEAM concepts.





LEVI'S $^{f B}$ STADIUM DINING & HOSPITALITY

The 49ers and Levi's® Stadium partner with Levy to make dining on gameday an amazing and memorable experience for fans. Levy is best known for creating incredible dining experiences at many of the world's most iconic sports and entertainment venues, including the Kentucky Derby, US Open, Wrigley Field, PGA Championship, and countless NBA, MLB, NHL, and MLS All-Star Games, among others. This season, 49ers fans will notice an infusion of Bay Area favorite restaurants and new signature dishes spanning the wide range of flavors that define dining in The Bay. Several concessions and club dining destinations have also been refreshed with new dining concepts, and fans can take advantage of new self-service technology at a redesigned concession stand on the main concourse.

LEVI'S® STADIUM'S CHEF, JON SEVERSON

Jon Severson is a senior executive chef for Levy and leads the Levi's® Stadium culinary team. Chef Severson has served fans in many of the nation's top sports venues and his passion for seasonal, local products shines through on menus across concessions, suites, and clubs, where he harvests fresh produce from the stadium's one-of-akind rooftop garden.

STADIUM CONCESSION VENDORS

Levi's® Stadium is packed with novel restaurants that double as stadium concession vendors. The stadium has 26 concessions vendor stands throughout the 300 and 700 levels, including the following local Bay Area restaurant vendor stands:

Super Duper Burger Konj Sauced BBQ Starl Burgess Brothers Igua Smoking Pig BBQ Blue Curry Roots The

Sandi's Cobblers Salt & Straw

Chicken Guy

Konjoe Burger Bar

Starbird Iguana's Blueline Pizza The Chairman The Organic Coup

Tony G's
The Shop by Chef Rodney Baca

MEMBER INCLUSIVE MENU

In October of 2019, the 49ers and Levi's® Stadium continued the organization's focus on fan satisfaction by becoming the first sports team to include food and beverage items as a benefit for its Season Ticket Member base. The 49ers worked with hospitality partner Levy, and technology and analytics company E15 Group to curate the menu and fan experience.

The Member Inclusive Menu will feature the most popular concessions items based on fan surveys and in-game purchase patterns. Fan favorites on the menu include: chicken tenders, Silva's hot dogs and Polish Sausages, vegan dogs, nachos (regular & loaded), fries (regular & garlic), pretzels, popcorn, peanuts, candy, Pepsi Products, Aquafina Water, Peet's Coffee and hot chocolate. Although members are allowed to return for more MIM items at any time up until halfway through the 3rd quarter, there is a 4-item limit per concession stand visit. Items not on the MIM menu will be available for purchase at standard prices. This Levi's Stadium® feature is only available for 49ers Season Ticket Members and their guests. Single game and secondary market ticket buyers will continue to purchase food and beverages on an a la carte basis. Members will redeem their orders using the 49ers App and are encouraged to utilize the app's mobile ordering feature.

ADDITIONAL LEVI'S® STADIUM MENU AND HIGHLIGHTS

- Suite and club menus featuring seasonal dishes made with produce from Levi's Stadium's Rooftop Faithful Farm, including chives, garlic, cucumbers and more.
- The Tap Room (main concourse at the 50-yard line) features 40 craft, import and domestic beers, seasonal craft selections and California wines on tap.
- Best-in-class live-fire action kitchen in premium clubs.
- Vegan and vegetarian menus, and offerings for those avoiding gluten available in concessions, premium clubs and suites.
- 100 percent of food and beverage packaging and service-ware is recyclable, compostable or biodegradable.
- 100 percent of seafood menu items certified by the Monterey Bay Aquarium Seafood Watch List.
- 90 percent of food suppliers located in California.





49ERS TEAM STORE PRESENTED BY VISA

The 49ers Team Store is located in Levi's® Stadium at Intel Gate A and is open to the public on non-event days.

The Levi's® Stadium Team Store Presented by Visa Non- 200 Plaza Level **Event Hours:**

- Sunday Monday: 11 a.m. 4 p.m.
- · Tuesday Wednesday: CLOSED
- Thursday Saturday: 11 a.m. 4 p.m.

On event days, the following retail locations are located throughout Levi's® Stadium to purchase 49ers merchandise:

Great America Parking Lot

Trailer (2)

Tasman Drive/Gate F

Trailer (1)

100 Level

Inside Foxconn Industrial Internet Club

Main Team Store Presented by Visa - Intel Gate A Kiosks (2) - Between Gates B & C

300 Level (Lower Level Concourse)

Toyota Gate F Team Store - Between Sections 106-107 Dignity Health Gate C Team Store - Section 130 United Club Team Store - Section 135 Kiosks (2) - Between Sections 109-110 and 121-123 Kiosks (2) - Located in Breezeway at Section 124-125

Kiosks (2) - Located at Stadium Terrace and Section 108

700 Level (Upper Level Concourse)

Pepsi Fan Deck Team Store - Section 305 Bud Light Patio Team Store - Section 324



CLUB AND SUITE OVERVIEW

CLUBS

There are 12 premium club areas located throughout Levi's® Stadium. Only ticketed guests with proper access are allowed into the clubs. These clubs remain open for approximately one hour following the end of the event.


Of the different club spaces in Levi's® Stadium, six are traditional and four are suite-based.

- Traditional Club Spaces (club ticket based) are accessed by the 9.000 club seats in the stadium:
 - · BNY Mellon Club East & West
 - · Foxconn Industrial Internet Club
 - Levi's 501 Club
 - United Club
 - Yahoo! Fantasy Football Lounge
- The IdentoGO by IDEMIA Green Room is situated in the area of Levi's® Stadium that served as the green room for concert tours, and is accessed exclusively on gamedays by field-level seat members. The space showcases Levi's Stadium concert posters for artists such as Coldplay, Taylor Swift, and the Grateful Dead.
- The Cache Creek Club is the newest club at Levi's® Stadium and is situated inside the tunnel between the visiting team locker room and the field. Accessed exclusivelt by north endzone field-level seat members, the club offers views of the walkway where the visiting team will pass through to enter and exit the field on gamedays.
- Suite-based Club Spaces are accessed by approximately 70 suites on the 500 level horseshoe:
 - · Citrix Owners Club
 - Cisco Lounge (North) & Black Oak Casino Resort Club (South)
- NRG Solar Terrace is accessible for all executive suite lease holders in the SAP Tower and by all NRG Sky Suite patrons.

SUITES

Luxury Suites at Levi's® Stadium provide the finest premium seating opportunities at the world's top sporting venue including fully upholstered theater seating, incredible sightlines, multiple flat screen monitors, internet access, upscale catering and a dedicated suite attendant. Fans interested in learning more about the suite rental options at Levi's Stadium can visit 49ers.com/tickets/suites , call 415-GO-49ERS , or email suites@49ers.com.














PUBLIC TRANSIT & PARKING

PUBLIC TRANSPORTATION

Guests are encouraged to take public transportation. For additional information regarding public transportation, visit www.levisstadium. com or any of the following websites listed below:

Valley Transportation Authority (VTA)

VTA provides light rail and bus service throughout Santa Clara County.

Customers can access Levi's® Stadium for all events and museum, team store and restaraunt visits using VTA bus and light rail services.

For more information about riding VTA to Levi's® Stadium, visit try.vta. org/levis, email customer.service@vta.org or call (408) 321-2300

Altamont Corridor Express (ACE)

ACE Trains provide services to Levi's® Stadium from Stockton, Lathrop/Manteca, Tracy, Vasco, Livermore, Pleasanton and Fremont. For more information please visit www.acerail.com or call 209-944-6220.

Capitol Corridor

Capitol Trains provides services to Levi's® Stadium from Auburn, Rocklin, Roseville, Sacramento, Davis, Suisun/Fairfield, Martinez, Richmond, Berkeley, Emeryville, Oakland, Hayward and Fremont/ Centerville. For more information please visit www.capitolcorridor. org, or call 877-974-3322.

Caltrain

Caltrain provides services from San Francisco to South San Jose with stops all along the Peninsula. On event day, Caltrain transports passengers from all locations to connect with VTA Light Rail Trains or buses at the Mountain View Transit Center, located at Evelyn Avenue and Castro Street. For more information please visit www.caltrain. com, or call 1 (800) 660-4287.













PARKING & TAILGATING MAP



PARKING + TAILGATING MAP



TAILGATING PERMITTED WITH OPEN FLAME BBQ

- Premium Red Lot VIP
- Premium Red Lot 1
- Premium Red Lot 3
- Premium Green Lot 1
- Premium Green Lot 2
- Green Lot 4
- Blue Lot 1
- RV Blue Lot

TAILGATING NOT PERMITTED

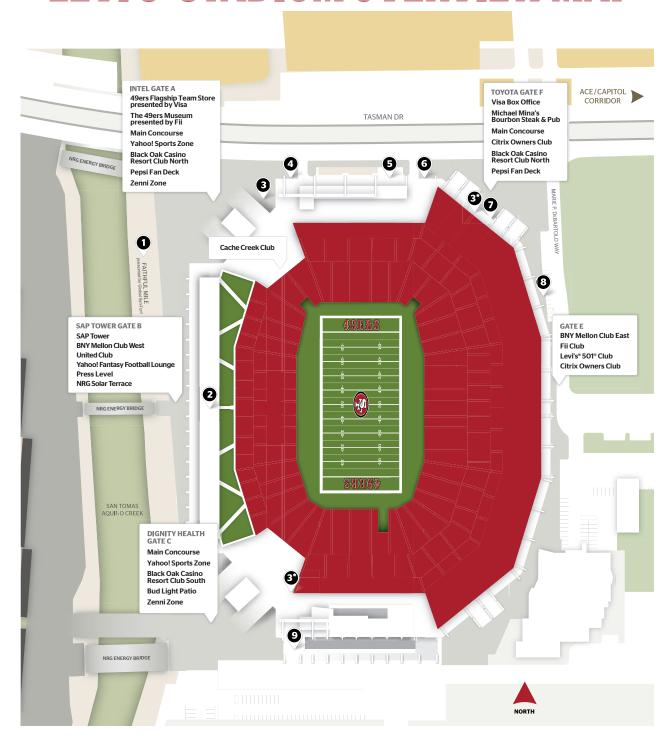
- Red Lot 5
- Red Lot 7
- Orange Lot 1
- Premium Green Lot 2
- Green Lot 3
- Green Lot 5
- RV Green Lot
- Premium
 Yellow Lot VIP
- Premium Yellow Lot 1

(R) Light Rail /VTA

Heavy Rail /
ACE Capitol Corridor



LEVI'S STADIUM OVERVIEW



- FAITHFUL MILE presented by Global Syn-Turf
- 2 SAP TOWER
- 49ERS FLAGSHIP TEAM STORE presented by Visa
 - *Alternate Team Store locations open on gameday only
- 49ERS MUSEUM presented by Fii
- 5 NBC SPORTS BAY AREA STUDIO
- 6 VISA BOX OFFICE

- BOURBON STEAK & BOURBON PUB
- 8 MICHAEL MINA'S TAILGATE
- 9 RAMP TO ALL LEVELS





KYLE SHANAHAN

HEAD COACH

18TH NFL SEASON × 5TH WITH 49ERS

Kyle Shanahan was named the 20th head coach of the San Francisco 49ers on February 6, 2017. Shanahan signed a multi-year contract extension with the 49ers on June 15, 2020.

The 2020 San Francisco 49ers were led by AP First-Team All-Pro and Pro Bowl selection LB Fred Warner, who registered a team-high 125 tackles to go along with 1.0 sack, two interceptions, two fumble recoveries, one forced fumble and six passes defensed. San Francisco had two additional players selected to the Pro Bowl in FB Kyle Juszczyk, who set career highs in carries (17), rushing yards (64) and rushing touchdowns (two) while adding 19 receptions for 202 yards and tied his career high with four receiving touchdowns, and T Trent Williams, who started all 14 games in which he appeared after the team acquired him in a trade with The Washington Football Team in the offseason.

San Francisco's offense also featured rookie WR Brandon Aiyuk, who led the team with 60 receptions for 748 yards and five touchdowns to go along with six carries for 77 yards and two touchdowns on the ground. Aiyuk became the first rookie to lead the team in receptions and receiving yards since WR Gene Washington in 1969. His 60 receptions were the second-most by a rookie in franchise history and his 748 receiving yards were the third-most by a rookie in franchise history. WR Kendrick Bourne set career highs in receptions (49) and receiving yards (667), while TE George Kittle added 48 receptions for 634 yards and two touchdowns. RB Jeff Wilson Jr. led the team with career highs in rushing attempts (126), rushing yards (600) and rushing touchdowns (seven), while also adding 13 receptions for 133 yards and three touchdowns. RB Raheem Mostert also notched 104 carries for 521 yards and two touchdowns on the season.

The 49ers defense allowed 314.4 yards per game, ranking fifth in the NFL, while allowing just 207.9 passing yards per game, which ranked fourth in the league. On the ground, the defense allowed 12 rushing touchdowns on the season, which was tied for the fourth-fewest in the NFL. San Francisco's defense also ranked fourth in the NFL in 3rd-down defense (35.5 percent allowed) and three-and-out drives forced (41).

Along with Warner, the 49ers defense featured DL Kerry Hyder Jr., who led the team with a career-high 8.5 sacks while also adding 49 tackles, 10 tackles for loss and one fumble recovery. Rookie DT Javon Kinlaw tallied 33 tackles, 1.5 sacks, three tackles for loss, one interception (returned for a touchdown) and four passes defensed. LB Dre Greenlaw notched 83 tackles, seven tackles for loss, 1.0 sack and one pass defensed. The secondary was led by DB Jimmie Ward, who registered 71 tackles, two forced fumbles and four passes defensed, and CB Jason Verrett, who tallied 60 tackles, two tackles for loss, two interceptions and seven passes defensed.

SHANAHAN'S GOLDEN NUGGETS

- In 2019, Shanahan was named Coach of the Year by Sporting News and NFC Coach of the Year by the Committee of 101.
- Shanahan led the 49ers to a nine-win improvement from 2018 to 2019 which was the largest win improvement from one season to the next in franchise history.
- Shanahan was named Assistant Coach of the Year by the Associated Press, Coordinator of Year by Sporting News and Assistant Coach of the Year by the Pro Football Writers of America in 2016.
- In six of his nine seasons as an offensive coordinator (2008-09, 2012-13 and 2015-16), Shanahan's offense has ranked in the top 10 in the NFL in yards gained.
- Shanahan was 26 years old when he was named the wide receivers coach of the Houston Texans, becoming the youngest position coach in the NFL at that time. At 28 years old, he was named the offensive coordinator of the Texans and was the youngest coordinator in the NFL.
- Shanahan served as a ball boy for the 49ers when his father, Mike, was the offensive coordinator for the team from 1992-94. Mike helped guide the 49ers to a 49-26 victory in Super Bowl XXIX.





In 2019, he was named Coach of the Year by *Sporting News* and NFC Coach of the Year by the Committee of 101 after leading the 49ers to a 13-3 regular season record, the NFC West Division Title and an appearance in Super Bowl LIV. San Francisco's nine-win improvement from 2018 to 2019 was the largest win improvement from one season to the next in franchise history. The 49ers became one of three teams since the NFL switched to a 12-team playoff format in 1990 to finish 4-12 or worse one season followed by earning the number one seed in its conference the next season (1999 St. Louis Rams & 2016 Dallas Cowboys).

San Francisco's offense in 2019 ranked first in the NFL in rushing touchdowns (23), second in points per game (29.9) and rushing yards per game (144.1) and fourth in total offense (381.1 yards per game). The 49ers finished the regular season with 479 total points, tied for the second-most in franchise history and the most since 1994 (505). San Francisco also had 13 different players with at least one touchdown reception on the season, which tied the NFL record for the most players with a touchdown reception in a single season.

QB Jimmy Garoppolo completed 329 of 476 attempts (69.1 percent) for 3,978 yards and 27 touchdowns with a passer rating of 102.0, earning Comeback Player of the Year honors from Sporting News. His 69.1 completion percentage in 2019 ranked tied for fourth in the NFL (min. 200 attempts) and his 27 passing touchdowns ranked tied for fifth. TE George Kittle's game continued to improve as he was named Associated Press First-Team All-Pro, PFWA All-NFL and All-NFC and was selected as a starter in the Pro Bowl. Kittle led the team with 85 receptions for 1,053 yards and five touchdowns. He became just the fifth player in franchise history, and the first tight end, to have multiple 1,000-yard seasons, joining WR Jerry Rice (12), WR Terrell Owens (5), WR Anguan Boldin (2) and WR John Taylor (2). Rookie WR Deebo Samuel registered 57 receptions for 802 yards and three touchdowns while also adding 14 carries for 159 yards (11.4 average) and three touchdowns. His 57 receptions and 802 receiving yards each ranked second among all rookies in franchise history. The 49ers ground attack featured three players with 500-or-more rushing yards in a single season (RB Raheem Mostert - 772; RB Matt Breida - 623; RB Tevin Coleman - 544) for just the second time in franchise history (1954 - three players).

On the defensive side of the ball, the 49ers ranked second in the NFL in total yards allowed per game (281.8), the fewest total yards allowed per game by the team since 1997 (250.8). San Francisco ranked first in the NFL in passing yards allowed per game (169.2), the fewest passing yards allowed per game in the NFL since 2009 (NYJ - 153.7). It marked the first time San Francisco led the NFL in passing yards allowed per game since 1987 (165.6). The 49ers ranked tied for second in the NFL in third-down percentage allowed (33.3) and tied for fifth in the NFL in sacks (48.0), the most by the team in a single season since 1998 (51.0). San Francisco also ranked seventh in both opponent completion percentage (61.3) and opponent quarterback rating (83.0).

Rookie DL Nick Bosa, who played in all 16 games (14 starts) and registered 47 tackles, 9.0 sacks, one interception, one forced fumble, two fumble recoveries and two passes defensed, was named Defensive Rookie of the Year by the Associated Press and the PFWA, and Rookie of the Year by Sporting News, PFWA and Pepsi. He was also named to the PFWA All-Rookie Team and was named a starter in the Pro Bowl. With DLs Arik Armstead (10.0), Bosa (9.0), DeForest Buckner (7.5) and Dee Ford (6.5), the 49ers were the only team in the NFL to have four-or-more players with 6.5-or-more sacks in 2019. LB Fred Warner started all 16 games and led the team with 118 tackles, while also adding 3.0 sacks, one interception (returned for a touchdown), three forced fumbles, one fumble recovery and nine passes defensed. Rookie LB Dre Greenlaw played in all 16 games (10 starts) and tallied 87 tackles, 1.0 sack, one interception and two passes defensed as he was named to the PFWA All-Rookie team. The secondary was led by CB Richard Sherman, who registered 57 tackles, three interceptions (one returned for a touchdown) and 11 passes defensed and was named Associated Press Second-Team All-Pro.

During his second season at the helm of the 49ers, the 2018 team overcame adversity early in the season after top free agent acquisition RB Jerick McKinnon tore his ACL prior to Week 1, as did starting QB Jimmy Garoppolo in Week 3, putting an end to both of their seasons. Despite the setback, Shanahan, his coaches and the young core of the team stepped up to the challenge and endured the ups and downs of the season. Second-year TE George Kittle set an NFL record for most receiving yards by a tight end in a single season (1,377) while recording the most yards after catch by any player in the NFL since 2010 (870). Kittle earned AP Second-Team All-Pro honors, as well as his first Pro Bowl selection, after his historic season. Following injuries to both Garoppolo and QB C.J. Beathard, undrafted QB Nick Mullens was able to fill the void and excel for San Francisco's offense after being promoted to the active roster from the team's practice squad on September 26. Mullens started the final eight games of the season and accumulated the fourth-most passing yards by a quarterback in his first eight career games since 1970 (Patrick Mahomes, KC; Andrew Luck, Ind.; Cam Newton, Car.). On the defensive side of the ball, DL DeForest Buckner earned his first Pro Bowl appearance after leading the pass rushing unit with a career-high 12.0 sacks, which was the second-most among NFL DTs and the fourth-most by a member of the 49ers since 2000.

In his first season as head coach, Shanahan led the team to a 6-10 record, which was a four-game improvement from the previous year. After a difficult stretch to start the season, the 49ers won six of their final seven games, including victories in five-straight games to close out the season. With six wins on the season, San Francisco set the NFL record for the most wins by a team in NFL history that started 0-9. The 49ers closed the season as one of the hottest teams in the NFL, posting a perfect 5-0 record in December. San Francisco was the only team in the league to have a perfect record over the last month of the regular season as Shanahan became the fourth rookie NFL head coach in franchise history (Buck Shaw - 1950; Frankie Albert - 1956 & George Seifert - 1989), and the first in the NFL since Tony Sparano in 2008, to go undefeated in the month of December.



San Francisco's offense reached new heights under Shanahan in 2017. The 49ers ranked 12th in the NFL, averaging 349.2 yards per game, the highest output by the team since 2012 (361.8 - 11th). The team also finished the year with 3,925 net passing yards, the most in a single season since 2000 (4,239). QB Jimmy Garoppolo, who went 5-0 as a starter and engineered four, second half comeback wins, set the franchise record for most passing yards in his first five starts. QB C.J. Beathard set the single-season franchise record for attempts (224), completions (123) and passing yards (1,430) by a rookie quarterback. The offense also featured WR Marquise Goodwin who set career highs in both receptions (56) and receiving yards (962), as well as Pro Bowl selections for FB Kyle Juszczyk (second) and T Joe Staley (sixth).

Defensively, San Francisco battled through multiple injuries that left several key 49ers on the Injured Reserve List early in the season, but the 49ers defense improved as the season progressed. Over the final six weeks of the season, San Francisco held opponents to an average of 87.7 rushing yards per game while allowing 100 rushing yards just once in that span. The defense was led by DL DeForest Buckner who tallied 61 tackles and tied for second on the team with 3.0 sacks. The defense also had good productivity from rookies, including DL Solomon Thomas, who led the team with 10 tackles for loss while notching 3.0 sacks, and CB Ahkello Witherspoon, who tied for the team lead with two interceptions.

Special teams lived up to its name for the 49ers in 2017. K Robbie Gould had a career year, leading the NFL with a career-high 39 made field goals and finishing third in the NFL with a career-high 145 points. Gould's 39 made field goals were the second-most in a single-season in franchise history (K David Akers - 44 made field goals in 2011) and tied for the third-most in a single-season in NFL history. P Bradley Pinion set a career high with a 41.3 net punting average and the punt coverage unit ranked second in the NFL, allowing only 4.2 yards per return.

Prior to being named head coach of the 49ers, Shanahan had 15 seasons of coaching experience at the NFL level, including nine as an offensive coordinator for the Atlanta Falcons (2015-16), Cleveland Browns (2014), Washington (2010-13) and Houston Texans (2008-09). In six of his nine seasons as an offensive coordinator (2008-09, 2012-13 and 2015-16), Shanahan directed an offense that ranked in the top 10 in the NFL in yards gained.

Following the 2016 season, Shanahan was named Associated Press Assistant Coach of the Year, Coordinator of the Year by *Sporting News* and Assistant Coach of the Year by the Pro Football Writers of America after a record-setting performance by the Falcons offense en route to capturing the NFC South division title and an appearance in Super Bowl Ll. Under Shanahan, the 2016 Falcons set franchise records in yards per game (415.8), points scored (540), net passing yards per game (295.3) and average yards per play (6.7).

Atlanta QB Matt Ryan, who was named Associated Press Most Valuable Player, Associated Press Offensive Player of the Year, Most Valuable Player/Offensive Player of the Year by the Pro Football Writers of America and FedEx Air Player of the Year, threw for a single-season franchise record and career-high 4,944 passing yards and 38 touchdowns, ranking second in the NFL in both categories, in 2016. He led the NFL with a passer rating of 117.1 on the season and threw a career-low seven interceptions. WR Julio Jones recorded 83 receptions for 1,409 yards (17.0 average) and six touchdowns in 14 games played. His 1,409 receiving yards were the second-most in the NFL that season. Both Jones and Ryan earned Associated Press First-Team All-Pro and 2017 Pro Bowl honors.

On the ground, Atlanta averaged 120.5 rushing yards per game and tallied 20 rushing touchdowns in 2016. RB Devonta Freeman registered 227 carries for a career-high 1,079 yards and 11 touchdowns, on his way to earning his second-consecutive Pro Bowl appearance.

In Shanahan's first year in Atlanta, the Falcons offense ranked seventh in the NFL, averaging 374.1 yards per game, ranked sixth with a 273.7 passing yards per game average and led the league in time of possession (32:19) in 2015. Julio Jones led the NFL with a career-high 1,871 receiving yards, while notching a career-high 136 receptions to share the League high with the Steelers WR Antonio Brown. Jones' receiving yards marked the second-highest total in a single season in NFL history, behind WR Calvin Johnson's 1,964-yard performance in 2012.

Shanahan joined the Falcons after spending 2014 as offensive coordinator of the Cleveland Browns. That year, his offense averaged 324.6 total yards and 108.0 rushing yards per game. Under Shanahan's direction, RBs Isaiah Crowell and Terrance West combined to rush for 1,280 yards on 319 carries (4.0 average), while WR Andrew Hawkins posted career highs in receptions (63) and receiving yards (824).

Prior to his stint in Cleveland, Shanahan spent four seasons (2010-13) as offensive coordinator of Washington. In 2013, Washington finished ninth in the NFL in total offense (369.7) and fifth in rushing yards per game (135.3). Second-year QB Robert Griffin III threw for 16 touchdowns and a career-high 3,203 passing yards, while WR Pierre Garçon set a franchise record and led the NFL with 113 receptions for a career-high 1,346 yards. RB Alfred Morris also rushed for 1,200-or-more yards for the second-consecutive season (1,275).

Washington won the NFC East division championship in 2012 as they became the first team in NFL history to register 3,400-or-more passing yards (3,422) and 2,700-or-more rushing yards (2,709) in the same season. Washington led the NFL, averaging 169.3 rushing yards per game and finished second in rushing touchdowns (22). Griffin won the 2012 Associated Press Offensive Rookie of the Year Award after setting NFL rookie records in passer rating (102.4), interception percentage (1.27), and rushing yards by a rookie quarterback (815). He completed 258 of his 393 passes (65.6 completion percentage) for 3,200 yards and 20 touchdowns. Fellow rookie Alfred Morris ranked second in the NFL with a single season franchise-record 1,613 yards and 13 touchdowns.

In 2011, Shanahan worked with QB Rex Grossman, who finished with the second-best statistical season of his career, having thrown for 3,151 yards, 16 touchdowns and a career-high 57.9 completion percentage. WR Santana Moss also had his best professional season in 2010 under Shanahan, notching a career-high 93 receptions for 1,115 yards and six touchdowns.



- x x x x x

Before joining Washington, Shanahan spent four seasons (2006-09) with the Houston Texans, including the final two as the team's offensive coordinator. In 2009, he worked with QB Matt Schaub, who registered career highs in completions (396), completion percentage (67.9), passing yards (4,770), touchdowns (29) and passer rating (98.6). His completions and passing yard totals led the NFL that season. Additionally, WR Andre Johnson led the NFL in receiving yards in both 2008 (1,575) and 2009 (1,569) and led the NFL with 115 receptions in 2008. TE Owen Daniels registered career highs in both receptions (70) and receiving yards (862) with Houston in 2008. Shanahan spent his first season with Houston (2006) as the team's wide receivers coach and moved to coach the quarterbacks in 2007 prior to his promotion to offensive coordinator in 2008. He broke into the NFL with the Tampa Bay Buccaneers in 2004 where he served as an offensive quality control coach for two seasons (2004-05). His first coaching experience came as a graduate assistant at UCLA in 2003.

Born December 14, 1979, in Minneapolis, MN, Shanahan played wide receiver at Duke University before transferring to the University of Texas in 2000, where he spent two seasons. He and his wife, Mandy, have three children – Stella, Carter and Lexi. Shanahan's father, Mike, who served as the 49ers offensive coordinator from 1992-94, was the head coach of the Denver Broncos (1995-2008) and Washington (2010-13), where he accumulated an overall win total of 178 victories (eight postseason), including victories in Super Bowls XXXII and XXXIII.

SHANAHAN'S BACKGROUND			
YEARS	COACHING BACKGROUND	HEAD COACH	
2017-current	Head Coach, San Francisco 49ers		
2015-16	Offensive Coordinator, Atlanta Falcons	Dan Quinn	
2014	Offensive Coordinator, Cleveland Browns	Mike Pettine	
2010-13	Offensive Coordinator, Washington	Mike Shanahan	
2008-09	Offensive Coordinator, Houston Texans	Gary Kubiak	
2007	Quarterbacks, Houston Texans	Gary Kubiak	
2006	Wide Receivers, Houston Texans	Gary Kubiak	
2004-05	Offensive Quality Control, Tampa Bay Buccaneers	Jon Gruden	
2003	Graduate Assistant, UCLA	Karl Dorrell	
2001-02	*Wide Receiver, University of Texas	Mack Brown	

^{*} Player



ALL-TIME 49ERS HEAD COACHING RECORDS						
		REGULAR				
COACH Lawrence Shaw	SEASONS 9	YEARS 1946–54	WINS 71	LOSSES 39	TIES 4	WIN PCT. .640
Norman Strader	1	1955	4	8	0	.333
Frank Albert	3	1956–58	19	16	Ĭ	.542
Howard Hickey*	5	1959–63	27	27	1	.500
Jack Christiansen*	5	1963–67	26	38	3	.411
Dick Nolan Monte Clark	8 1	1968–75 1976	54 8	53 6	5 0	.504 .571
Ken Meyer	i	1977	5	9	0	.357
Pete McCulley#	1	1978	1	8	0	.111
Fred O'Connor#	1	1978	1	6	0	.143
Bill Walsh George Seifert	10 8	1979–88 1989–96	92 98	59 30	0	.609 .766
Steve Mariucci	6	1997–02	57	39	0	.594
Dennis Erickson	2	2003-04	9	23	Ö	.281
Mike Nolan %	4	2005-08	18	37	0	.327
Mike Singletary %	3 4	2008–10 2011–14	18 43	22 19	0	.450 .690
Jim Harbaugh Jim Tomsula &	2	2011–14 2010, 2015	43 6	11	0	.353
Chip Kelly	1	2016	ž	14	ő	.125
Kyle Shanahan	4	2017-current	29	35	0	.453
		tiansen coached the final 11.				
#McCulley coached the firs %Nolan coached the first s	seven games of '08, Sing	letary coached the final 9.				
& Singletary coached the fi	ii st 10 yaiiles 01 10, 101	nsula coached the final 1. POSTS I	FASON			
COACH	SEASONS	YEARS	WINS	LOSSES	TIES	WIN PCT.
Lawrence Shaw	9	1946-54	1	1	0	.500
Frank Albert	3 8	1956–58 1968–75	0 2	1	0 0	.000
Dick Nolan Bill Walsh	o 10	1979–88	10	3 4	0	.400 .714
George Seifert	8	1989–96	10	5	Ő	.667
Steve Mariucci	6	1997-02	3	4	0	.429
Jim Harbaugh	4 4	2011–14	5 2	3 1	0 0	.625
Kyle Shanahan	4	2017–current PRESE	-	'	U	.667
COACH	SEASONS	YEARS	WINS	LOSSES	TIES	WIN PCT.
Lawrence Shaw	9	1946–54	28	9	2	.766
Norman Strader	1	1955	5	1	0	.833
Frank Albert Howard Hickey	3 5	1956–58 1959–63	11 12	7 15	0 0	.611 .444
Jack Christiansen	5	1963–67	5	14	1	.263
Dick Nolan	8	1968–75	15	32	1	.319
Monte Clark	1	1976	4	2	0	.667
Ken Meyer Pete McCulley	1	1977 1978	1	5 3	0 0	.167 .250
Bill Walsh	10	1979–88	22	20	1	.524
George Seifert	8	1989–96	25	12	1	.676
Steve Mariucci	6	1997–02	10	14	0	.417
Dennis Erickson Mike Nolan	2 4	2003–04 2005–08	3 7	5 9	0 0	.375 .438
Mike Singletary	2	2009–10	7	1	0	.875
Jim Harbaugh	4	2011–14	10	6	0	.625
Jim Tomsula	2	2010, 2015	2	2	0	.500
Chip Kelly Kyle Shanahan	1 4	2016 2017–current	2 6	2 6	0 0	.500 .500
, oananan	Ŧ	OPENING D	_			1000
COACH	SEASONS	YEARS	WINS	LOSSES	TIES	WIN PCT.
Lawrence Shaw	9	1946–54	7	2	0	.778
Norman Strader Frank Albert	1 3	1955 1956–58	0 1	1 2	0 0	.000 .333
Howard Hickey	5 5	1959–63	2	3	0	.333 .400
Jack Christiansen	5	1963–67	2	1	1	.667
Dick Nolan	8	1968–75	3	5	0	.375
Monte Clark	1	1976 1977	1 0	0	0 0	1.000 .000
Ken Meyer Pete McCulley	1	1977	0	1	0	.000
Bill Walsh	10	1979–88	4	6	0	.400
George Seifert	8	1989–96	7	1	0	.875
Steve Mariucci	6	1997–02	3	3	0	.500
Dennis Erickson Mike Nolan	2 4	2003–04 2005–08	1 2	1 2	0 0	.500 .500
Mike Singletary	1	2009–10	1	1	0	.500
Jim Harbaugh	4	2011–14	4	Ó	0	1.000
Jim Tomsula	2 1	2010, 2015	1	0 0	0 0	1.000
Chip Kelly Kyle Shanahan	4	2016 2017–current	1	0 3	0	1.000 .250
.,	• ·	2077 94119111	•	_		.250





RICHARD HIGHTOWER

SPECIAL TEAMS COORDINATOR

15TH NFL SEASON × 6TH WITH 49ERS

Richard Hightower is in his 15th season in the NFL and fifth as the 49ers special teams coordinator. He returned to San Francisco in 2017 after previously serving as assistant special teams coach with the team in 2015.

From 2017-20, the 49ers kicking unit ranked tied for second in the NFL in made field goals (124) and fifth in field goal percentage (88.6). In addition, San Francisco's punt coverage ranked second over that timespan, holding opponent punt returns to an average of 6.2 yards per return (Ind. – 5.7).

In 2020, Hightower helped P Mitch Wishnowsky record the ninthmost punts inside the 20-yard line (25) in the NFL while finishing in the Top 12 in both net (41.6, 12th) and gross (46.9, 11th) average. K Robbie Gould converted 19 of 23 (82.6 pct.) field goal attempts and earned NFC Special Teams Player of the Week honors in Week 12.

In 2019, Hightower led the 49ers special teams unit that had an average starting field position of the 32.1 yard line in 2019, ranking second in the NFL (NE - 32.7). San Francisco also held opponents to an average starting field position of the 24.7 yard line, which ranked seventh. K Robbie Gould connected on 23 of 31 field goal attempts and finished the season with 110 points, marking his third-consecutive 100-or-more point season with the 49ers. He was also named Special Teams Player of the Month for December for the third-consecutive season since joining the 49ers in 2017. Rookie P Mitch Wishnowsky registered a 44.9 punt average which ranked second among all rookies in franchise history (min. 20 punts). WR Richie James Jr. ranked seventh in the NFL in punt return average (8.0) and 10th in kickoff return average (21.4).

Under Hightower's tutelage in 2018, San Francisco's special teams units flourished. K Robbie Gould set the 49ers single-season franchise record for field goal percentage (97.1), as he connected on 33 of 34 field goal attempts and finished the season with 126 points. He also set the franchise record for most consecutive field goals made (33) and finished the season connecting on each of his final 23 attempts. Gould was named NFC Special Teams Player of the Month for December and was a two-time recipient of the NFC Special Teams Player of the Week Award (Week 2 & 15). Rookie WR Richie James Jr. was named All-NFC kick returner by the PFWA as he averaged 25.2 yards per kickoff return, which ranked seventh in the NFL. James Jr. also registered the team's first kickoff return for a touchdown (97 yards) since 2011.

In 2017, the 49ers special teams units excelled under Hightower's guidance. In his first season with the 49ers, veteran K Robbie Gould had a career year, leading the NFL with a career-high 39 made field goals and finishing third in the NFL with a career-high 145 points. Gould's 39 made field goals were the second-most in a single-season in franchise history (K David Akers – 44 made field goals in 2011) and tied for the third-most in a single-season in NFL history. P Bradley Pinion set a career high with a 41.3 net punting average and the punt coverage unit ranked second in the NFL, allowing 4.2 yards per return. The 4.2 opponent punt return average was the eighth-best in the NFL since 2001.



As an assistant special teams coach with Chicago in 2016, the Bears kickoff coverage team finished seventh in the NFL in opponent drive start average. Deonte Thompson led the NFL in kickoff returns with 35 and ranked second with 810 yards. Punt returner Eddie Royal scored on a 65-yard touchdown on Monday Night Football against the Philadelphia Eagles, while Sherrick McManis led the Bears in special teams tackles and finished top 10 in the NFL, recording 13 stops.

In 2015, Hightower first joined San Francisco as an assistant special teams coach. That season, Hightower helped the 49ers punt coverage unit rank eighth in the NFL allowing just 6.4 yards per return, while working with rookie P Bradley Pinion. K Phil Dawson was 10th in the NFL with an 88.9 field goal percentage (tied for the fourth highest percentage of his 17-year career at the time).

Hightower spent the 2014 season working on offense in Cleveland assisting the wide receivers after working as an assistant special teams coach for four seasons in Washington (2010-13). With Washington, he worked under longtime special teams coordinator Danny Smith. Hightower also spent two seasons (2012-13) as the assistant defensive backs coach with Washington. Over his four seasons in Washington, they ranked third in the NFL in kickoff coverage, allowing just 21.2 yards per return, including leading the league in 2010 and 2011. Hightower's coaching on special teams helped Lorenzo Alexander lead the NFL with 21 special teams tackles en route to being named the NFC's special teams player in the Pro Bowl, in 2012. Hightower was also instrumental in the development of first-year kicker Kai Forbath, who broke an NFL record by hitting his first 17 field goal attempts and led the NFL with a 94.4 field goal percentage.



- × × × × ×

As assistant defensive back coach, Hightower helped the unit rank sixth in the NFL in interceptions (37) and tied for second in the NFL in interception returns for touchdowns (seven) over the two-year span. DeAngelo Hall led the NFL in defensive touchdowns (three). In 2012, Washington ranked first in the NFC in passes defensed and had four returned touchdowns.

From 2006-08, Hightower was on Houston's coaching staff as a coaching assistant (2006-07) before being elevated to special teams assistant (2008). In Houston, he served under widely respected then-special teams coordinator Joe Marciano, who had more than 30 years of experience coaching special teams at the time. In 2008, Houston was 11th in the NFL in kickoff coverage (22.3 yards per return). Punt returner Jacoby Jones finished fifth in the NFL and second in Texans single-season annals with a 12.1 average, including a franchise single-season record two punt return touchdowns. Kicker Kris Brown set franchise records for points (124), field goals made (29) and field goal percentage (87.9). In 2007, the kickoff return unit featuring Jerome Mathis and Andre Davis became only the fourth team in NFL history to score four touchdowns on kickoff returns in a single season.

In between his time in Houston and Washington, Hightower spent the 2009 season as wide receivers coach at the University of Minnesota. Under his tutelage, Eric Decker was named a First-Team All-Big Ten selection that season before being selected by the Denver Broncos in the third round (87th overall) of the 2010 NFL Draft.

A native of Houston, TX, Hightower earned his BA in marketing from the University of Texas where he was a three-year letterman and special teams standout for the Longhorns. He went to Austin as an academic scholar and later earned an athletic scholarship after walking on. Following his senior season, then-head coach Mack Brown and his staff voted Hightower the D. Harold Byrd Leadership Award winner.

Hightower and his wife, Lanet, have two sons Jaxson and Kaden and a daughter, Reagan.

HIGHTOWER'S BACKGROUND			
YEARS	COACHING BACKGROUND	HEAD COACH	
2017-current	Special Teams Coordinator, San Francisco 49ers	Kyle Shanahan	
2016	Assistant Special Teams, Chicago Bears	John Fox	
2015	Assistant Special Teams, San Francisco 49ers	Jim Tomsula	
2014	Offensive Quality Control, Cleveland Browns	Mike Pettine	
2012-13	Assistant Special Teams/Assistant Defensive Backs, Washington	Mike Shanahan	
2010-11	Assistant Special Teams, Washington	Mike Shanahan	
2009	Wide Receivers, University of Minnesota	Tim Brewster	
2008	Special Teams Assistant, Houston Texans	Gary Kubiak	
2006-07	Coaching Assistant, Houston Texans	Gary Kubiak	
1999-2002	*Wide Receiver, University of Texas	Mack Brown	

^{*} Player





MIKE MCDANIEL

OFFENSIVE COORDINATOR

15TH NFL SEASON × 5TH WITH 49ERS

Mike McDaniel is in his fifth season with the 49ers and first as the team's offensive coordinator. He spent the previous three seasons (2018-20) as the 49ers run game coordinator and served as the team's run game specialist in 2017.

In 2020, the 49ers rushed for 1,889 yards and 19 touchdowns on 437 carries. The 19 rushing touchdowns ranked tied for 10th in the NFL. RB Jeff Wilson Jr. led the team with a career-high 600 rushing yards and seven touchdowns on 126 carries (4.8 avg.). RB Raheem Mostert added 104 carried for 521 yards and two touchdowns. Additionally, FB Kyle Juszczyk tallied 17 carries for 64 yards and two touchdowns on the ground while adding 19 receptions for 202 yards and four touchdowns en route to his fifth-consecutive Pro Bowl selection.

While working with running backs coach Robert Turner Jr. and offensive line coach John Benton, the 2019 San Francisco 49ers led the NFL with 23 rushing touchdowns and ranked second in rushing yards per game (144.1). The 49ers ground attack featured three players with 500-or-more rushing yards in a single season (RB Raheem Mostert - 772; RB Matt Breida - 623; RB Tevin Coleman - 544) for just the second time in franchise history (1954 - three players). In 1954, three of the four members of the "Million Dollar Backfield" had more than 500 rushing yards in Joe Perry (1,049), John Henry Johnson (681) and Hugh McElhenny (515). FB Kyle Juszczyk was selected to the Pro Bowl for the fourth-consecutive season. In the postseason, the 49ers averaged 204.0 rushing yards per game as Mostert led the way with 336 yards and five touchdowns on 36 carries (6.3 average).

In 2018, with Turner Jr., McDaniel helped guide the 49ers ground game as the team rushed for 1,902 yards and seven touchdowns on 423 carries. San Francisco's 118.9 rushing yards per game ranked 13th in the NFL and seventh in the NFC in 2018. RB Matt Breida led the team with 153 carries for 814 yards (5.3 average) and three touchdowns. His 5.3 average yards per carry ranked fourth in the NFL and was the highest rushing average by a 49ers running back (minimum 100 carries) since 2006 (RB Frank Gore – 5.4 average). Additionally, FB Kyle Juszczyk earned Pro Bowl honors for the third-consecutive season.

Working with Turner Jr. in 2017, McDaniel helped the 49ers rush for 1,662 yards and 15 touchdowns on 408 carries. San Francisco ranked tied for seventh in the NFL in both rushing touchdowns (15) and carries of 10-or-more yards (53). FB Kyle Juszczyk was named to the Pro Bowl for the second-consecutive season and his first time as a member of the 49ers and rookie RB Matt Breida averaged 4.43 yards per carry, ranking 10th in the NFL (minimum 100 carries).



McDaniel came to San Francisco after two years with the Atlanta Falcons. With Atlanta in 2016, McDaniel worked with wide receivers coach Raheem Morris, as WR Julio Jones reached 1,000 receiving yards for the third-consecutive season. Additionally, WRs Taylor Gabriel and Mohamed Sanu each reached career highs in their first season with the team, as Gabriel caught a career-high six touchdown passes while Sanu registered a career-high 59 receptions.

During the 2015 season, Atlanta's offense saw Jones pass former 49ers WR Jerry Rice for second all-time in the single-season receiving yards list, with 1,871 yards. Jones also finished with 136 receptions, tied for the most in the NFL.

McDaniel joined Atlanta following one season (2014) as the Cleveland Browns wide receivers coach. Under McDaniel, WR Andrew Hawkins posted career highs with 63 receptions for 824 yards and two touchdowns. McDaniel also helped Gabriel during his rookie year finish second on the team with 621 receiving yards on 36 receptions.

Before his year in Cleveland, McDaniel spent three seasons with Washington, first as an offensive assistant (2011-12) and later moved to wide receivers coach in 2013. In his lone season as wide receivers coach, McDaniel worked with WR Pierre Garçon, who led the NFL and set a franchise record with 113 receptions. His total surpassed Hall of Fame WR Art Monk's mark of 106, which lasted 29 years.

From 2009-10, McDaniel served as running backs coach for the UFL's Sacramento Mountain Lions. With the Mountain Lions, RB Cory Ross earned UFL Offensive Player of the Year honors in 2010. Prior to Sacramento, he spent three seasons as an offensive assistant with the Houston Texans (2006-08). McDaniel first entered coaching in the NFL in 2005 as an intern with the Denver Broncos.

A native of Greeley, CO, McDaniel played collegiately at Yale University where he earned a degree in history. McDaniel and his wife, Katie, have one daughter.

2005

Coaching Intern, Denver Broncos



McDANIEL'S BACKGROUND			
YEARS	COACHING BACKGROUND	HEAD COACH	
2021-current	Offensive Coordinator, San Francisco 49ers	Kyle Shanahan	
2018-20	Run Game Coordinator, San Francisco 49ers	Kyle Shanahan	
2017	Run Game Specialist, San Francisco 49ers	Kyle Shanahan	
2015-16	Offensive Assistant, Atlanta Falcons	Dan Quinn	
2014	Wide Receivers, Cleveland Browns	Mike Pettine	
2013	Wide Receivers, Washington	Mike Shanahan	
2011-12	Offensive Assistant, Washington	Mike Shanahan	
2009-10	Running Backs, Sacramento Mountain Lions (UFL)	Dennis Green	
2006-08	Offensive Assistant, Houston Texans	Gary Kubiak	

Mike Shanahan





Demeco Ryans

DEFENSIVE COORDINATOR

15TH NFL SEASON (10 PLAYING/5 COACHING) × 5TH WITH 49ERS

DeMeco Ryans is in his fifth season with the 49ers and first as the team's defensive coordinator. He spent the previous three seasons (2018-20) as the 49ers inside linebackers coach. Ryans also served as the team's defensive quality control coach in 2017.

Ryans helped the 49ers defense rank fifth in the NFL total yards allowed per game (359.0) and seventh in rush defense (118.9) in 2020. LB Fred Warner earned Associated Press First-Team All-Pro honors and was selected to his first Pro Bowl as he led the team with a career-high 125 tackles, while adding 1.0 sack, a career-high two interceptions, two fumble recoveries, one forced fumble and six passes defensed.

In 2019, Ryans helped guide San Francisco's defense which ranked second in the NFL in total yards allowed per game (281.8), the fewest total yards allowed per game by the team since 1997 (250.8). The 49ers defense also ranked first in the NFL in forced fumbles (21) and sixth in takeaways (27). LB Fred Warner started all 16 games and led the team with 118 tackles, while also adding 3.0 sacks, one interception (returned for a touchdown), three forced fumbles, one fumble recovery and nine passes defensed.

Under Ryans' guidance in 2018, Warner started all 16 games as a rookie and led the team with 123 tackles, while adding one forced fumble, one fumble recovery and six passes defensed. His 123 tackles ranked third among all rookies and 12th in the NFL. Warner also became the first rookie since 2000 to begin his career with 10-ormore tackles in four consecutive games, according to Gamebook Statistics. Additionally, Ryans worked with LB Elijah Lee, who set career highs in tackles (67), sacks (1.0), forced fumbles (one) and passes defensed (two).

Originally drafted in the second round (33rd overall) by the Houston Texans in the 2006 NFL Draft, Ryans played for Houston (2006-11) and the Philadelphia Eagles (2012-15). He appeared in 140 games (139 starts) throughout his career and registered 735 tackles, 46 passes defensed, 13.5 sacks, 10 fumble recoveries and seven interceptions.



During his 10-year career, Ryans was named AP Defensive Rookie of the Year and PFWA Rookie of the Year in 2006, First-Team All-Pro in 2007 and was selected to the Pro Bowl in 2007 and 2009.

A native of Bessemer, AL, Ryans played linebacker at the University of Alabama (2002-05). As a senior, he was a unanimous All-American selection, SEC Defensive Player of the Year and earned First-Team All-SEC honors in 2005. Ryans also earned defensive MVP honors in the 2006 Cotton Bowl and was selected as the 2005 Lott Trophy recipient for his combination of athletic excellence and off-the-field achievements.

Ryans and his wife, Jamila, have three children: two sons, MJ and Micah, and one daughter, Xia.

RYANS' BACKGROUND			
YEARS	COACHING BACKGROUND	HEAD COACH	
2021-current	Defensive Coordinator, San Francisco 49ers	Kyle Shanahan	
2018-20	Inside Linebackers, San Francisco 49ers	Kyle Shanahan	
2017	Defensive Quality Control, San Francisco 49ers	Kyle Shanahan	
2012-15	*Linebacker, Philadelphia Eagles	Chip Kelly/Andy Reid	
2006-11	*Linebacker, Houston Texans	Gary Kubiak	
2002-05	*Linebacker, University of Alabama	Mike Shula/Dennis Franchione	

^{*} Player





JON EMBREE

ASSISTANT HEAD COACH/TIGHT ENDS

16TH NFL SEASON (3 PLAYING/13 COACHING) × 5TH WITH 49ERS

Jon Embree is in his fifth season as the 49ers assistant head coach/tight ends coach.

In 2020, TE George Kittle ranked third on the team with 48 receptions for 634 yards and two touchdowns, whiel TE Jordan Reed tallied 26 receptions for 231 yards and four touchdowns. TE Ross Dwelley played in all 16 games (nine starts) and set single-season career-highs in receptions (19) and receiving yards (245).


Under Embree's guidance, TE George Kittle's game continued to improve in 2019 as he was named Associated Press First-Team All-Pro, PFWA All-NFL and All-NFC and was selected as a starter in the Pro Bowl. Kittle led the team with 85 receptions for 1,053 yards and five touchdowns. He became just the fifth player in franchise history, and the first tight end, to have multiple 1,000-yard seasons, joining WR Jerry Rice (12), WR Terrell Owens (5), WR Anquan Boldin (2) and WR John Taylor (2). Kittle also set the NFL record for the most receiving yards by a tight end through their first three seasons (2,945), surpassing TE Mike Ditka (2,774), who held the record since 1963.

In 2018, TE George Kittle was named Associated Press Second-Team All-Pro and selected to the Pro Bowl in only his second season as he led the team with 88 receptions for 1,377 yards and five touchdowns, setting the NFL record for the most receiving yards in a single season by a tight end. Kittle also became the first tight end in franchise history to surpass 1,000 receiving yards in a single season. His 88 receptions also set the franchise record for the most receptions by a tight end in a single season.

In 2017, the 49ers tight ends combined for 66 receptions for 866 yards and six touchdowns. Rookie TE George Kittle led the tight end group with 43 receptions for 515 yards and two touchdowns. His 515 receiving yards ranked second in the NFL among rookie tight ends and were the most by a 49ers rookie tight end since the merger in 1970. Additionally, TE Garrett Celek set a new single-season career high with four touchdown receptions.

Embree came to San Francisco following three seasons (2014-16) with the Tampa Bay Buccaneers. In 2016 with Tampa Bay, Embree helped TE Cameron Brate establish career highs in three major categories with 57 receptions for 660 yards and eight touchdowns, which tied for the most in the NFL among tight ends. Combined with one touchdown each from TE Austin Seferian-Jenkins, TE Brandon Myers and TE Alan Cross, Buccaneers tight ends caught 11 touchdowns, the most for the team since 1985 when Tampa Bay tight ends combined for 13 touchdown receptions.

In 2015, Seferian-Jenkins was limited to seven games, but still improved his receiving numbers from his rookie season, recording 21 receptions for 338 yards and four touchdowns. Seferian-Jenkins' 16.1 receiving average was the second-highest of any tight end in the NFL (New England TE Rob Gronkowski – 16.3 yards per reception) with at least 20 receptions. Embree also oversaw the development of Brate in his first year, who started the season on the team's practice squad but finished the year with 23 receptions for 288 yards and three touchdowns.



In 2014, Embree worked with Seferian-Jenkins who recorded 21 receptions for 221 yards and two touchdowns in nine games. His reception total and receiving yards were the fourth-most ever by a Buccaneers rookie tight end, while his two touchdown receptions tied for the third-most.

Prior to Tampa Bay, Embree spent the 2013 season as the tight ends coach with the Cleveland Browns. With Embree's guidance, TE Jordan Cameron earned a Pro Bowl berth and ranked second in the NFL in receiving yards (917) by a tight end behind New Orleans Saints TE Jimmy Graham (1,215) and third in receptions (80) by a tight end behind Graham (86) and Atlanta Falcons TE Tony Gonzalez (80).

Embree joined the Browns after spending two years (2011-12) as head coach at the University of Colorado and one season (2010) as the tight ends coach for Washington. That season, TE Chris Cooley ranked second in the NFL in receptions (77) by a tight end behind Dallas Cowboys TE Jason Witten (94) and third in receiving yards (849) by a tight end behind Witten (1,002) and San Francisco 49ers TE Vernon Davis (914).

Embree first entered the NFL coaching ranks in 2006, where he spent three seasons (2006-08) as the tight ends coach for the Kansas City Chiefs. In 2008, TE Tony Gonzalez paced all NFL tight ends with 96 receptions for 1,058 yards and 10 touchdowns. In 2007, Gonzalez led all tight ends with 99 receptions for 1,172 yards while adding five touchdowns. In 2006, Gonzalez ranked second among all tight ends in both receptions (73) and receiving yards (900). Gonzalez was named to the Pro Bowl and All-Pro in each of his three seasons working with Embree.

Prior to joining the NFL, Embree spent 13 years at the collegiate level, including three seasons at UCLA, where he served as assistant head coach/wide receivers (2003) and assistant head coach/tight ends (2004-05).





From 1993-2002, Embree was at the University of Colorado where he spent 10 years serving in a variety of roles. He was the tight ends coach for two seasons (1993-94) before moving to defensive ends coach for four years (1995-98). Embree returned to his role as tight ends coach for two years in 1999 before spending two seasons as the wide receivers/kickers coach (2001-02).

Embree began his coaching career at Colorado as a volunteer assistant coach in 1991 before spending one year as the receivers/tight ends coach at Douglas County (CO) High School.

Originally a sixth-round pick (166th overall) of the Los Angeles Rams in 1987, Embree appeared in 13 games over two seasons with LA before suffering a career-ending elbow injury in 1989 while with the Seattle Seahawks.

A native of Englewood, CA, Embree lettered four seasons (1983-86) as a tight end at the University of Colorado and ended his career in the top five in both career receptions (80) and yards (1,116) along with five touchdowns. He graduated with a degree in communications in 1987. Embree and his wife, Natalyn, have three children: two sons, Taylor and Connor, and one daughter, Hannah.

EMBREE'S BACKGROUND			
YEARS	COACHING BACKGROUND	HEAD COACH	
2017-current	Assistant Head Coach/Tight Ends, San Francisco 49ers	Kyle Shanahan	
2014-16	Tight Ends, Tampa Bay Buccaneers	Dirk Koetter/Lovie Smith	
2013	Tight Ends, Cleveland Browns	Rob Chudzinski	
2011-12	Head Coach, University of Colorado		
2010	Tight Ends, Washington	Mike Shanahan	
2006-08	Tight Ends, Kansas City Chiefs	Herm Edwards	
2004-05	Assistant Head Coach/Tight Ends, UCLA	Karl Dorrell	
2003	Assistant Head Coach/Wide Receivers, UCLA	Karl Dorrell	
2001-02	Wide Receivers/Kickers, University of Colorado	Gary Barnett	
1999-2000	Tight Ends, University of Colorado	Gary Barnett	
1995-98	Defensive Ends, University of Colorado	Rick Neuheisel	
1993-94	Tight Ends, University of Colorado	Bill McCartney	
1992	Receivers/Tight Ends, Douglas County (CO) High School		
1991	Volunteer Assistant Coach, University of Colorado	Bill McCartney	
1989	*Tight End, Seattle Seahawks	Chuck Knox	
1987-88	*Tight End, Los Angeles Rams	John Robinson	
1983-86	*Tight End, University of Colorado	Bill McCartney	

^{*} Player





BUTCH BARRY

ASSISTANT OFFENSIVE LINE

6TH NFL SEASON × 1ST WITH 49ERS

Butch Barry is in his first season as an 49ers assistant offensive line coach. He joined the 49ers after spending the 2020 season as a senior analyst with the Green Bay Packers.

The 2020 Green Bay Packers saw five offensive players earn selections to the Pro Bowl, including T David Bakhtiari and G Elgton Jenkins. Bakhtiari, along with C Corey Linsley, also earned Associated Press First-Team All-Pro honors last season. Green Bay finished the season ranked eighth in the NFL, averaging 132.4 rushing yards per game.

Barry went to Green Bay after spending the 2019 season as the offensive line coach at the University of Miami. With Miami, the Hurricanes offense saw freshman QB Jarren Williams become the first Miami QB to throw for more than 2,000 yards (2,187) since QB Brad Kaaya accomplished the feat in 2014. Barry's offensive line paved the way for a pair of 500-yard rushers in RBs DeeJay Dallas (693) and Cam'Ron Harris (576), with Dallas later being drafted by the Seattle Seahawks in the fourth round of the 2020 NFL Draft.

Barry joined Miami after four seasons (2015-18) as the assistant offensive line coach with the Tampa Bay Buccaneers. The Buccaneers finished in the top 10 in total offense in three of his four seasons, including the 2018 season as Tampa Bay ranked third in the NFL averaging 415.5 yards per game and set a single-season club record with 6,648 total yards. Tampa Bay's offensive line helped the 2017 Buccaneers rank fourth in the NFL in passing yards per game (272.9) and ninth in total yards per game (363.5).

In 2015, the Buccaneers ranked fifth in the NFL in rushing yards per game (135.1) and second in yards per carry after finishing with a team record 4.75 average. RB Doug Martin finished the season with 1,402 rushing yards, the third-best total in team history and the second-most in the NFL. Tampa Bay's offensive line also protected QB Jameis Winston, who became the third rookie in NFL history to throw for more than 4,000 yards (4,042) and 20 touchdowns (22). Additionally, in 2015, Tampa Bay finished tied for the fourth-fewest sacks allowed in the NFL with 27 after ranking tied for 29th in that same category the season prior.

Prior to his time in Tampa Bay, Barry spent five seasons on the coaching staff at Central Michigan University, spending four years as tight ends coach (2010-13) and one season as offensive line coach (2014). In 2014, Central Michigan's offensive line helped RB Thomas Rawls rush for 1,103 yards and 10 touchdowns on 210 attempts (5.3 average). As tight ends coach, Barry worked with TE David Blackburn, who earned Second-Team All-Mid-American Conference honors as a senior in 2011 as he became the first Chippewas tight end to earn all-conference honors since 1996. That season, Blackburn set career highs in receptions (34), receiving yards (479) and touchdown receptions (five).



In 2009, Barry served as the offensive coordinator/offensive line coach/recruiting coordinator at North Greenville University, helping the Crusaders rank sixth national in fewest sacks allowed (nine). From 2006-08, Barry worked at Michigan Technological University, coaching offensive line all three seasons and also serving as the offensive coordinator for his final two seasons (2007-08). The Huskies rushed for more than 2,000 yards in each of his three seasons and averaged 30.1 points per game and 414.1 yards of offense per game in 2007.

Barry went to Michigan Tech after two seasons as the offensive line coach at Southwest Minnesota State (2004-05). In his first season in 2004, the Mustangs offense rushed for 1,770 yards and 22 touchdowns on 441 carries (4.0 average), including two games with 200-or-more yards and five touchdowns on the ground. He began his coaching career at CMU as a graduate assistant, a position he held for two seasons (2002-03).

Barry was a three-time letterman at Central Michigan, earning Academic All-Mid-American Conference honors in 2000 as a member of the Chippewas offensive line. A native of Sturgeon Bay, WI, he and his wife, Andrea, have two daughters, Aislin and Bridget, and one son, Finn.



~	~	×	~	

BARRY'S BACKGROUND			
YEARS	COACHING BACKGROUND	HEAD COACH	
2021-current	Assistant Offensive Line, San Francisco 49ers	Kyle Shanahan	
2020	Senior Analyst, Green Bay Packers	Matt LaFleur	
2019	Offensive Line, University of Miami	Manny Diaz	
2015-18	Assistant Offensive Line, Tampa Bay Buccaneers	Dirk Koetter/Lovie Smith	
2014	Offensive Line, Central Michigan University	Dan Enos	
2010-13	Tight Ends, Central Michigan University	Dan Enos	
2009	Offensive Coordinator/Offensive Line/Recruiting Coordinator, North Greenville University	Jamey Chadwell	
2007-08	Offensive Coordinator/Offensive Line, Michigan Technological University	Tom Kearly	
2006	Offensive Line, Michigan Technological University	Tom Kearly	
2004-05	Offensive Line, Southwest Minnesota State	Eric Eidsness	
2002-03	Graduate Assistant, Central Michigan University	Mike DeBord	
1996-2000	*Offensive Lineman, Central Michigan University	Mike DeBord/Dick Flynn	

^{*} Player





JAMES BETTCHER

SENIOR DEFENSIVE ASSISTANT/RUNNING GAME SPECIALIST

9TH NFL SEASON × 1ST WITH 49ERS

James Bettcher is in his first season as the 49ers senior defensive assistant/running game specialist. He joined the 49ers after spending five of the previous six seasons as a defensive coordinator with the New York Giants (2018-19) and Arizona Cardinals (2015-17).

The 2019 Giants defense was led by LB Markus Golden, who signed with the team as a free agent and registered a team-high 10.0 sacks. Golden became the first Giants player to reach double-digit sacks in a season since 2014. In Bettcher's first year with the Giants in 2018, the defense improved in total yards allowed, rushing yards allowed and passing yards allowed from the year prior. That season, S Landon Collins and LB Olivier Vernon were each selected to the Pro Bowl.

Bettcher joined the Giants after five seasons with the Arizona Cardinals (2013-17), including three as the team's defensive coordinator (2015-17). As defensive coordinator, the Cardinals finished the 2015 season ranked fifth in the NFL in yards per game allowed (321.7), second in 2016 (305.2) and sixth in 2017 (310.9). Arizona also finished those seasons ranked in the top 10 in the NFL in rushing yards allowed per game [sixth in 2015 (91.3); ninth in 2016 (94.9); sixth in 2017 (89.6)]. From 2015-17, the Cardinals led the NFL by allowing 3.67 yards per rushing attempt and third in the league by yielding an average of 4.99 yards per play. Arizona also had the fourth-most takeaways (82) and tied for fourth-most defensive touchdowns (11) over that same span.

In 2017, Arizona's defense ranked fourth in the NFL yards per play allowed (4.9) and third in rushing yards per attempt allowed (3.5). That season, the Cardinals had 37.0 sacks, including 17.0 by OLB Chandler Jones, which led the NFL. Jones and CB Patrick Peterson were each selected to the Pro Bowl.

The 2016 Cardinals defense finished the season ranked second in the NFL, allowing 305.2 yards per game, the highest single-season ranking in franchise history. The Cardinals led the NFL with 48.0 sacks that year, with OLB Markus Golden (12.5) and Jones (11.0) each reaching double-digit sacks, marking just the third time in team history (1983-84) the Cardinals had multiple players with 10.0-or-more sacks in a season. DT Calais Campbell led the defensive line with 8.0 sacks, marking his franchise-record seventh season with at least 6.0 sacks.

In Bettcher's first season as defensive coordinator in 2015, Arizona ranked seventh in points allowed per game (19.6), as the Cardinals also registered 33 takeaways, ranking second in the NFL. Peterson, Campbell and S Tyrann Mathieu were selected to the Pro Bowl and Peterson and Mathieu were both named Associated Press First-Team All-Pro.



Bettcher was hired by the Cardinals as their outside linebackers coach in 2013. That season, Arizona finished with 47.0 sacks and allowed just 84.4 rushing yards per game, ranking first in the NFL. OLB John Abraham was selected to his fifth Pro Bowl after registering a team-high 11.5 sacks. In 2014, Bettcher worked with LB Alex Okafor, who finished with 8.0 sacks in just 13 games played. Arizona's defense allowed an average of 18.7 points per game, ranking fifth in the NFL and gave up 20-or-fewer points in 13 games. The Cardinals allowed fewer than 300 points (299) in a season for the first time since 1994 (267).

Bettcher first entered the NFL in 2012 as the special assistant to Indianapolis Colts head coach Chuck Pagano and then Bruce Arians, who served as interim head coach for 12 games while Pagano was receiving treatment for leukemia and was later named 2012 NFL Coach of the Year. Bettcher worked with the Colts outside linebackers, as LB Robert Mathis earned his first Pro Bowl selection at that position, and his fifth Pro Bowl selection of his career.

Before joining the Colts, Bettcher spent nine years coaching at the collegiate level. In 2011, he served as linebackers/special teams coach at the University of New Hampshire, where he coached the NCAA FCS leading tackler and 2011 Buck Buchanan Award Winner, given to the FCS National Defensive Player of the Year, LB Matt Evans. Bettcher coached defensive ends and special teams at Ball State University in 2010, where he helped tutor DE Robert Eddins, who led the team in sacks and earned Second-Team Mid-American honors.



 \times \times \times \times

Bettcher served as a defensive assistant/defensive graduate assistant at the University of North Carolina from 2007-09, working with linebackers and special teams and helping the 2009 Tar Heels finish sixth in the nation in overall defense. At UNC, Bettcher worked with DL Robert Quinn, who was later drafted 14th overall in the 2011 NFL Draft, to go along with LBs Bruce Carter and Quinton Coples. He went to North Carolina after spending the 2006 season as a defensive graduate assistant at Bowling Green State University, working with the secondary and special teams units.

Bettcher began his coaching career at his alma mater, the University of St. Francis (IN), from 2003-05 as special teams coordinator and defensive line coach. He also worked with the strength and conditioning staff and was the head track coach (2003-04). The Cougars made three trips to the NAIA playoffs during his time at St. Francis, including two national championship game appearances.

Bettcher was an offensive lineman at St. Francis, where he was named NAIA All-America and All-Mid-States Football Association three times, as well as a two-time NAIA Coaches All-America and Don Hansen's All-America selection. He also earned all-conference honors three times and was the recipient of the Silver Helmet Award for leadership, coachability and performance on the field in 2002. Bettcher also participated in the school's track & field team, as he was an All-America choice five times for the Cougars. He placed second in the shot put at the 2001 NAIA Championships for St. Francis. He was inducted into the University of St. Francis Hall of Fame in 2012. A native of Lakeville, IN, Bettcher and his wife, Erica, have one son, Colton and one daughter, Addison.

BETTCHER'S BACKGROUND			
YEARS	COACHING BACKGROUND	HEAD COACH	
2021-current	Senior Defensive Assistant/Running Game Specialist, San Francisco 49ers	Kyle Shanahan	
2018-19	Defensive Coordinator, New York Giants	Pat Shurmur	
2015-17	Defensive Coordinator, Arizona Cardinals	Bruce Arians	
2013-14	Outside Linebackers, Arizona Cardinals	Bruce Arians	
2012	Special Assistant to the Head Coach, Indianapolis Colts	Bruce Arians/Chuck Pagano	
2011	Linebackers/Special Teams, University of New Hampshire	Sean McDonnell	
2010	Defensive Ends/Special Teams, Ball State University	Stan Parrish	
2007-09	Graduate Assistant, University of North Carolina	Butch Davis	
2006	Graduate Assistant, Bowling Green State University	Gregg Brandon	
2003-05	Special Teams Coordinator/Defensive Line, University of St. Francis (IN)	Kevin Donley	
1999-2002	*Offensive Lineman, University of St. Francis (IN)	Kevin Donley	

^{*} Player







DANIEL BULLOCKS

SAFETIES

11TH NFL SEASON (5 PLAYING/6 COACHING) × 5TH WITH 49ERS

Daniel Bullocks is in his fifth season with the 49ers and third as the team's safeties coach. He spent the previous two seasons (2017-18) as the 49ers assistant defensive backs coach.

Bullocks helped the 49ers defense rank fifth in the NFL in total defense (314.4 yards per game allowed) and fourth in passing defense (207.9 passing yards per game allowed) in 2020. Along with leading the NFL in passing defense in 2019 (169.2 passing yards allowed per game), it marked the first time the 49ers defense ranked in the top five in the NFL in passing defense in consecutive seasons since 1976 (fourth – 126.9) and 1977 (fourth – 113.4). DB Jimmie Ward started a career-high 14 games and registered a career-high 71 tackles, two forced fumbles and four passes defensed. DB Tarvarius Moore played in all 16 games (career-high eight starts) and tallied a career-high 49 tackles and one forced fumble, one fumble recovery and one pass defensed.

In 2019, Bullocks helped the 49ers defense rank first in the NFL in passing yards allowed per game (169.2), the fewest passing yards allowed per game in the NFL since 2009 (NYJ - 153.7). It also marked the first time San Francisco led the NFL in passing yards allowed per game since 1987 (165.6). The 49ers defense also ranked second in the NFL in total yards per game allowed (281.8) and seventh in both opponent completion percentage (61.3) and opponent quarterback rating (83.0). Ward started all 13 games in which he appeared and registered 60 tackles, 1.0 sack and eight passes defensed. S Jaquiski Tartt started a career-high 12 games and tallied 44 tackles, 0.5 sack, two passes defensed, one forced fumble and a career-high two fumble recoveries.

In 2018, working alongside defensive backs coach Jeff Hafley, the 49ers secondary improved from 22nd in the NFL in passing yards allowed per game in 2017 to 11th in the league in 2018 (233.3). The 49ers also ranked 10th in the NFL in opponent completion percentage (63.5), improving from 20th in the NFL the year prior. In his first season with San Francisco, CB Richard Sherman helped lead the 49ers secondary as he registered 37 tackles, 1.0 sack and four passes defensed while CB K'Waun Williams led the secondary with 45 tackles.

In 2017, the 49ers secondary continued to improve throughout the season. Rookie CB Ahkello Witherspoon started the final nine games and finished the season with 32 tackles and he tied for the team-lead in both interceptions (two) and passes defensed (seven). Rookie DB Adrian Colbert started each of the last six games he played and finished with 32 tackles, two forced fumbles, one fumble recovery and five passes defensed. In his first season with San Francisco, Williams set a career high with 54 tackles while adding his first career interception, two forced fumbles, one fumble recovery and five passes defensed.



In 2016, Bullocks served as the assistant defensive backs coach with the Jacksonville Jaguars where he worked with defensive backs coach DeWayne Walker and helped the Jaguars pass defense rank third in fewest yards allowed per pass attempt (6.58) and fifth in fewest passing yards per game allowed (215.3). CB Jalen Ramsey, selected fifth overall in the 2016 NFL Draft, started all 16 games for Jacksonville while leading the team and all rookies with 14 passes defensed en route to being named to the PFWA All-Rookie team.

Prior to Jacksonville, Bullocks spent one season (2015) as assistant coach/cornerbacks at Eastern Michigan University. Bullocks helped EMU improve from 11th in pass defense in 2014 (274.8 pass yards allowed per game) to second in pass defense (202.8 pass yards allowed per game) in 2015 among Mid-American Conference teams.

Prior to Eastern Michigan, Bullocks spent three seasons (2012-14) at the University of Northern Iowa where he served as assistant coach/secondary. In three seasons at UNI, Bullocks helped the Panthers reach new heights, spending a combined 23 weeks ranked in the Football Championship Subdivision (FCS) polls.

During the 2014 campaign, Bullocks' secondary totaled 17 interceptions and three players from his defensive backfield were recognized by the Missouri Valley Football Conference (MVFC) for all-conference accolades. UNI ranked second in scoring defense (19.9 points per game allowed), second in total defense (313.6 yards per game allowed) and fifth in passing defense (206.6 pass yards allowed per game) among all MVFC teams.

In 2013, Northern Iowa ranked second in scoring defense (18.8 points per game allowed), third in total defense (334.5 yards per game allowed) and fifth in passing defense (202.9 pass yards allowed per game) among all MVFC teams. Under Bullocks' guidance, CB Ray Mitchell ranked second in the conference with four interceptions.

proved Player Award.



Originally a second-round pick (40th overall) by the Detroit Lions in the 2006 NFL Draft, Bullocks appeared in 31 games (22 starts) and totaled 115 tackles, four passes defensed, three fumble recoveries, one forced fumble and 1.0 sack during his four-year (2006-09) NFL career with Detroit. In 2008, he was the team's Ed Block Courage

Award winner and was the recipient of the Chuck Hughes Most Im-

Bullocks played collegiately at the University of Nebraska (2001-05), where he appeared in 48 games at safety. In 2005, he earned Second-Team All-Big 12 honors and was named to the Big 12 Fall Commissioner's Academic Roll in 2005. He earned his degree in sociology in 2005.

A native of Chattanooga, TN, Bullocks is the founder of the Bullocks Foundation, which mentors and establishes scholarships for student-athletes to further education in his hometown. Bullocks and his wife, Vanessa, have four children: Bella, Thalia, Starlet and Liv.

BULLOCKS' BACKGROUND			
YEARS	COACHING BACKGROUND	HEAD COACH	
2019-current	Safeties, San Francisco 49ers	Kyle Shanahan	
2017-18	Assistant Defensive Backs, San Francisco 49ers	Kyle Shanahan	
2016	Assistant Defensive Backs, Jacksonville Jaguars	Doug Marrone/Gus Bradley	
2015	Assistant Coach/Cornerbacks, Eastern Michigan University	Chris Creighton	
2013-14	Assistant Coach/Secondary, University of Northern Iowa	Mark Farley	
2006-10	*Safety, Detroit Lions	Jim Schwartz/Rod Marinelli	
2001-05	*Safety, University of Nebraska	Bill Callahan/Frank Solich	

^{*} Player





BRIAN FLEURY

OFFENSIVE QUALITY CONTROL

9TH NFL SEASON × 3RD WITH 49ERS

Brian Fleury is in his third season with the 49ers and second as an offensive quality control coach. He spent the 2019 season as a defensive quality control coach with the team. He joined San Francisco after spending the previous three years with the Miami Dolphins as the team's football research analyst (2016) and director of football research (2017-18).

In his roles with the Dolphins, Fleury worked closely with defensive coordinator Matt Burke to help prepare for upcoming opponents and follow NFL trends. He assisted the team's defensive backs in 2018 after assisting the defensive line in 2017 and linebackers in 2016.

Fleury joined Miami from the Cleveland Browns, where he was the team's outside linebackers coach in 2015 and assistant linebackers coach in 2014. In 2015, OLBs Armonty Bryant (5.5) and Christian Kirksey (3.5) set career highs in sacks. In his first season with the Browns, Fleury helped coach Paul Kruger to the most productive season of his career, as he set career highs in tackles (53), sacks (11.0) and forced fumbles (four). Kruger's 11.0 sacks tied for the fifthmost in team history at the time and were the most by a member of the Browns since 2006. In addition, the Browns finished second in the NFL with 21 interceptions, while also finishing tied for fourth in takeaways (29).

Prior to his time in Cleveland, Fleury spent the 2013 season as a quality control coach for the Buffalo Bills, working with the line-backers. He helped develop rookie LB Kiko Alonso, who registered 159 tackles, four interceptions, 2.0 sacks, four passes defensed, two fumble recoveries and one forced fumble and was named PFWA NFL Defensive Rookie of the Year. The Bills set a franchise record with 57 sacks, the second-most in the NFL in 2013. Buffalo's defense also finished 10th in the NFL in total defense (333.4 yards per game).



Before Buffalo, Fleury spent four seasons (2009-12) at Towson University where he served as the special teams coordinator/defensive backs coach. He helped the team achieve top-10 national rankings in kickoff return yardage (24.28 yards per return) in 2011 and punt return defense (3.46 yards per return) in 2010. Towson won the Colonial Athletic Association (CAA) in 2011 and earned a share of the conference title in 2012.

Fleury was an assistant at Sacred Heart University for four seasons, spending one year (2005) as secondary coach and the following three (2006-08) as defensive coordinator. In 2008, the Pioneers posted an 8-3 record, which ranked as the third-highest win total in the history of the school. Fleury began his coaching career as an intern and graduate assistant at the University of Maryland from 2003-04. In 2003, the Terrapins went 10-3, earned a victory in the Gator Bowl and finished 17th in the nation in the final poll.

Fleury began his collegiate career at Maryland before transferring to Towson, where he played quarterback for four years (1999-2002) and earned a degree in sport management from the school in 2002. He and his wife, Natasha, have one daughter, Nadia.

FLEURY'S BACKGROUND			
YEARS	COACHING BACKGROUND	HEAD COACH	
2020-current	Offensive Quality Control, San Francisco 49ers	Kyle Shanahan	
2019	Defensive Quality Control, San Francisco 49ers	Kyle Shanahan	
2017-18	Director of Football Research, Miami Dolphins	Adam Gase	
2016	Football Research Analyst, Miami Dolphins	Adam Gase	
2015	Outside Linebackers, Cleveland Browns	Mike Pettine	
2014	Assistant Linebackers, Cleveland Browns	Mike Pettine	
2013	Defensive Quality Control, Buffalo Bills	Doug Marrone	
2009-12	Special Teams Coordinator/Secondary, Towson University	Rob Ambrose	
2006-08	Defensive Coordinator, Sacred Heart University	Paul Gorham	
2005	Secondary, Sacred Heart University	Paul Gorham	
2004	Graduate Assistant, University of Maryland	Ralph Friedgen	
2003	Offensive Intern, University of Maryland	Ralph Friedgen	
1999-2002	*Quarterback, Towson University	Gordy Combs	





CHRIS FOERSTER

OFFENSIVE LINE

29TH NFL SEASON × 7TH WITH 49ERS

Chris Foerster is in his fourth season as an offensive line coach with San Francisco. He previously served as the team's offensive line coach from 2008-09 and 2015. Foerster spent the 2020 season as the 49ers assistant offensive line coach after serving as a consultant with the 49ers for two seasons (2018-19).

In 2020, the 49ers offensive line was anchored by All-Pro T Trent Williams, who named to his eighth Pro Bowl, and G Laken Tomlinson, who started all 16 games. The 49ers offense averaged 370.1 yards per game (118.1 rushing yards; 252.1 passing yards) and ranked tied for 10th in the NFL with 19 rushing touchdowns.

Prior to returning to San Francisco, Foerster spent two seasons (2016-17) with the Miami Dolphins as the run game coordinator/offensive line coach (2017) and offensive line coach (2016). In 2016, the offensive line was critical to Miami's four-win turnaround from 2015. After starting the season 1-4, the Dolphins won nine of their final 11 games to earn a playoff berth and their first winning season since 2008. During those 11 games, the team's offensive line helped the Dolphins rank third in the NFL with 132.9 rushing yards per game and tied for third with just 13 sacks allowed.

In 2014, Foerster's unit assisted RB Alfred Morris to reach 1,000 yards for the third consecutive season (1,074) and earned a trip to the 2015 Pro Bowl. His offensive line aided one of the NFL's top rushing attacks during the 2012-13 seasons as well. Washington ran for a league-leading 4,873 yards in that two-season span and was one of only two teams to average at least five yards per carry across those two years (5.01). In 2013, Foerster's unit powered Washington to the fifth-most rushing yards in the league (2,164) and helped the team rush for 2,000 yards in consecutive seasons for the first time since 2005-06. Those seasons led to Pro Bowl honors for T Trent Williams, the first two of his career.

In 2012, Foerster led a unit that helped Washington rush for a team-record 2,709 yards, ranking first in the NFL in that category for the first time since 1933. The team's offensive line was a major part of Washington's first NFC East Championship since 1999, blocking for the team's young backfield that featured rookie QB Robert Griffin III and rookie RB Alfred Morris. Morris set a new single-season team high in rushing yards with 1,613, while Griffin III led all quarterbacks with 815 rushing yards that season.



Foerster helped groom two rookies as starters in 2011, as undrafted free agent T Willie Smith and seventh-round pick G Maurice Hurt started a combined 11 games for Washington in Weeks 9-16. The offensive line featured 10 different starting combinations that season. During the 2010 season, Foerster's offensive line featured four new starters that helped Washington lead the league in receptions of 50-or-more yards (nine).

Prior to joining Washington, Foerster spent two years (2008-09) working with the offensive line of the 49ers. In 2008, he was originally brought on as co-offensive line coach before being named offensive line coach in Week 8 of the season. In 2009, Foerster's unit helped RB Frank Gore rush for 1,120 yards, his fourth consecutive 1,000-yard season. Gore set a career high with 10 rushing touchdowns that season and was selected to the Pro Bowl. During his time with San Francisco, he also assisted in the development of perennial Pro Bowl T Joe Staley.

From 2005 to 2007, Foerster was the offensive line coach and assistant head coach for the Baltimore Ravens. Under Foerster, 2013 Pro Football Hall of Fame inductee T Jonathan Ogden made the Pro Bowl in all three seasons. In 2007, RB Willis McGahee rushed for 1,207 yards, the second-highest total of his career, and earned a trip to the Pro Bowl. In 2006, the Ravens offense set team records for fewest sacks allowed (17) and most wins in a season (13) with Foerster.



 \times \times \times \times

Before joining the Ravens, Foerster was the offensive coordinator for the Miami Dolphins (2004), tight ends coach for the Indianapolis Colts (2002-03) and offensive line coach for the Tampa Bay Buccaneers (1996-2001). While in Tampa Bay, Foerster helped three players make a combined five Pro Bowl appearances – C Tony Mayberry (1997-99), C Jeff Christy (2000) and G Randall McDaniel (2000). As the assistant offensive line/tight ends coach for the Minnesota Vikings (1993-95), Foerster helped tutor 2009 Pro Football Hall of Fame inductee G Randall McDaniel, who earned Pro Bowl appearances in all three seasons.

Foerster also worked in the collegiate ranks, serving as the offensive line coach for the University of Minnesota (1992), assistant offensive line/special teams coach at Stanford University (1988-91) and offensive line coach for Colorado State University (1983-87). He began his coaching career in 1982 as a graduate assistant at Colorado State. Foerster graduated with a degree in history after a successful playing career with CSU as a center from 1979 to 1982, starting as a walk-on before earning a scholarship as a sophomore.

Foerster and his wife, Michelle, have three children: Kathleen, Jake and Micah.

	FOERSTER'S BACKGROUND			
YEARS	COACHING BACKGROUND	HEAD COACH		
2021-current	Offensive Line, San Francisco 49ers	Kyle Shanahan		
2020	Assistant Offensive Line, San Francisco 49ers	Kyle Shanahan		
2018-19	Consultant, San Francisco 49ers	Kyle Shanahan		
2017	Run Game Coordinator/Offensive Line, Miami Dolphins	Adam Gase		
2016	Offensive Line, Miami Dolphins	Adam Gase		
2015	Offensive Line, San Francisco 49ers	Jim Tomsula		
2010-14	Offensive Line, Washington	Jay Gruden/Mike Shanahan		
2008-09	Offensive Line, San Francisco 49ers	Mike Singletary/Mike Nolan		
2005-07	Offensive Line/Assistant Head Coach, Baltimore Ravens	Brian Billick		
2004	Offensive Coordinator, Miami Dolphins	Jim Bates/Dave Wannstedt		
2002-03	Tight Ends, Indianapolis Colts	Tony Dungy		
1996-2001	Offensive Line, Tampa Bay Buccaneers	Tony Dungy		
1993-95	Assistant Offensive Line/Tight Ends, Minnesota Vikings	Dennis Green		
1992	Offensive Line, University of Minnesota	Jim Wacker		
1988-91	Assistant Offensive Line/Special Teams, Stanford University	Jack Elway/Dennis Green		
1983-87	Offensive Line, Colorado State	Leon Fuller		
1982	Graduate Assistant, Colorado State	Leon Fuller		
1979-82	*Center, Colorado State	Leon Fuller/Chester Caddas/		
		Sark Arslanian		

^{*}Player







LEONARD HANKERSON

OFFENSIVE QUALITY CONTROL

6TH NFL SEASON (5 PLAYING/1 COACHING) × 1ST WITH 49ERS

Leonard Hankerson is in his first season as a 49ers offensive quality control coach. He joined the 49ers after spending two seasons (2019-20) as the outside wide receivers coach at Stephen F. Austin State University.

In 2020, Hankerson worked with a Lumberjack offense that averaged 25.9 points per game. WR Xavier Gipson led the team in receptions (52), receiving yards (841) and receiving touchdowns (nine), while WR Remi Simmons added 22 catches for 413 yards (18.8 average) and four touchdowns. In his first season at SFA, Hankerson coached Gipson, who started all 12 games as a freshman and finished the season with 52 receptions for 934 yards and seven touchdowns, as he earned Second-Team All-Southland honors.

Prior to his time at Stephen F. Austin, Hankerson spent two years at the University of Massachusetts as the school's wide receivers coach (2018) and as an offensive graduate assistant (2017). In 2018, Hankerson coached WR Andy Isabella, who was named a Biletnikoff Award Finalist and First-Team All-American after leading the FBS with a single-season school-record 1,698 receiving yards. Isabella also ranked second in the country with 102 receptions and tied for fifth with 13 touchdown receptions. As a graduate assistant in 2017, Hankerson saw Isabella register 65 receptions for 1,020 yards and 10 touchdowns. He began his coaching career at Palmer Trinity School (Miami, FL) in 2016, working with the school's wide receivers and tight ends.



Hankerson was drafted by the Washington Football Team in the third round (79th overall) of the 2011 NFL Draft. Throughout his five-year NFL career with Washington (2011-14), Atlanta Falcons (2015), Buffalo Bills (2015) and New England Patriots (2015), he appeared in 41 games (14 starts) and registered 107 receptions for 1,408 yards and nine touchdowns. He also saw action in one postseason contest where he registered two receptions for 27 yards.

A native of Fort Lauderdale, FL, Hankerson spent four years (2007-10) at the University of Miami, where he appeared in 41 games (30 starts) and registered 134 receptions for 2,160 yards and 22 touchdowns. He is married to his wife, Kayla, and has five children: daughters Kienarria, Zara and Zoe, and sons Leonard III and Lenaris.

YEARS	COACHING BACKGROUND	HEAD COACH
2021-current	Offensive Quality Control, San Francisco 49ers	Kyle Shanahan
2019-20	Outside Wide Receivers, Stephen F. Austin State University	Colby Carthel
2018	Wide Receivers, University of Massachusetts	Mark Whipple
2017	Graduate Assistant, University of Massachusetts	Mark Whipple
2016	Wide Receivers/Tight Ends, Palmer Trinity School (Miami, FL)	Mark Reese
2015	*Wide Receiver, New England Patriots	Bill Belichick
2015	*Wide Receiver, Buffalo Bills	Rex Ryan
2015	*Wide Receiver, Atlanta Falcons	Dan Quinn
2011-14	*Wide Receiver, Washington Football Team	Jay Gruden/Mike Shanaha
2007-10	*Wide Receiver, University of Miami	Jeff Stoutland/Randy Shannor

^{*} Player





MATTHEW HARPER

ASSISTANT SPECIAL TEAMS

9TH NFL SEASON × 1ST WITH 49ERS

Matthew Harper is in his first season as the 49ers assistant special teams coach. He joined the 49ers after spending the previous eight seasons (2013-20) on the Philadelphia Eagles coaching staff.

Harper served as an assistant wide receivers coach with the Eagles from 2019-20. In 2020, he coached WR Travis Fulgham, who registered 38 receptions for a team-high 539 yards and four touchdowns. WR Greg Ward, who signed with the Eagles as an undrafted free agent the year prior, led the team with six touchdown receptions to go along with 53 catches for 419 yards. In 2019, Harper worked with Ward, who had the most receptions (28) and receiving yards (254) among wide receivers over the final six games of the regular season.

Prior to becoming an assistant wide receivers coach, Harper spent five seasons (2013-14 and 2016-18) as the Eagles assistant special teams coach. Working alongside special teams coordinator Dave Fipp, Harper helped P Cameron Johnston set single-season franchise records in both gross punting average (48.2) and net punting average (42.7), as he ranked third and fourth in the NFL in both categories in 2018. In 2017, rookie K Jake Elliott kicked the longest field goal in franchise history and NFL rookie history in both the regular season [61 yards vs. NYG (9/24/17)] and postseason [53 yards vs. Atl. (NFC-D) (1/13/18)]. Elliott also kicked the two longest field goals by a rookie in Super Bowl history (42 and 46 yards) as Philadelphia earned a 41-33 victory over the New England Patriots in Super Bowl LII.

The Eagles ranked second in the NFL in 2016 as the team averaged a franchise-record 27.3 yards per kickoff return, led the league with five kickoff returns of 50-or-more yards and were the only team to record multiple kickoff returns for touchdowns (two). Additionally, Philadelphia ranked second in the NFL in punt return average (12.9) that season. K Caleb Sturgis connected on a career-high 35 field goals, marking the most in single-season franchise history in his first full season as the Eagles kicker.

The 2014 Eagles special teams accounted for a franchise-best and NFL-leading seven touchdowns (three blocked punt returns, two kickoff returns and two punt returns) and a league-high six blocked kicks. That season, PR Darren Sproles earned Associated Press Second-Team All-Pro and Pro Bowl honors for the first time in his career after leading the NFL in punt return average (13.0), punt return yards (506) and punt returns for touchdowns (two). Rookie K Cody Parkey registered the most points in a single season by a rookie in franchise history (150) as he finished second in the NFL. Along with Sproles, Parkey and LS Jon Dorenbos also earned Pro Bowl honors that season. In 2013, P Donnie Jones set team records in net punting average (40.5), single-game net punting average (50.7) and punts downed inside the 20 (33). Throughout the season, Jones was named NFC Special Teams Player of the Week honors in consecutive games.



Harper also worked as Philadelphia's assistant defensive backs coach in 2015, as he was part of a defensive staff that had the 10th-ranked unit in total takeaways (26) and interceptions (15). S Malcolm Jenkins, who earned his first trip to the Pro Bowl in 2015 after posting career and team highs in tackles (120), passes defensed (15) and forced fumbles (three).

Before joining Philadelphia, Harper spent four years with the University of Oregon as a graduate assistant (2012) and coaching intern (2009-11) with the school. As a coaching intern he worked with the school's wide receivers and special teams unit for three seasons and later worked with tight ends and special teams following a move to graduate assistant in 2012. Harper began his coaching career at City College of San Francisco as safeties coach in 2008.

A native of Union City, CA, Harper attended Oregon for two years (2006-07), where he registered 98 tackles, 12 passes defensed, three interceptions, 2.0 sacks and two forced fumbles as a defensive back for the Ducks. He transferred to Oregon after spending two years at City College of San Francisco (2004-05). In 2005, he earned First-Team All-Nor-Cal Conference and All-America honors after picking up 95 tackles and seven interceptions. Harper is the son of LB Willie Harper, who was originally drafted by San Francisco in the second round (41st overall) of the 1973 NFL Draft. He spent 11 seasons with the 49ers, is a member of the 49ers Ten-Year Club and was a part of the Super Bowl XVI Championship team.



THE BAY	
HARPER'S BACKGROUND	

HARPER'S BACKGROUND			
YEARS	COACHING BACKGROUND	HEAD COACH	
2021-current	Assistant Special Teams, San Francisco 49ers	Kyle Shanahan	
2019-20	Assistant Wide Receivers, Philadelphia Eagles	Doug Pederson	
2016-18	Assistant Special Teams, Philadelphia Eagles	Doug Pederson	
2015	Assistant Defensive Backs, Philadelphia Eagles	Pat Shurmur/Chip Kelly	
2013-14	Assistant Special Teams, Philadelphia Eagles	Chip Kelly	
2012	Graduate Assistant, University of Oregon	Chip Kelly	
2009-11	Coaching Intern, University of Oregon	Chip Kelly	
2008	Safeties, City College of San Francisco	George Rush	
2006-07	*Defensive Back, University of Oregon	Mike Bellotti	
2004-05	*Defensive Back, City College of San Francisco	George Rush	

^{*} Player







ANDREW HAYES-STOKER

DEFENSIVE QUALITY CONTROL

10TH NFL SEASON × 1ST WITH 49ERS

Andrew Hayes-Stoker is in his first season as a 49ers defensive quality control coach. He joined the 49ers after spending the previous five seasons (2016-20) as the wide receivers coach at the University of Illinois.

The 2020 Fighting Illini averaged 349.0 total yards per game as WR Josh Imatorbhebhe led the team with 22 receptions for 297 yards and three touchdowns. In 2019, Hayes-Stoker helped Illinois reach the 2019 Redbox Bowl held at Levi's Stadium, marking the school's first trip to a bowl game in five years. Illinois averaged 26.7 points per game that season, as Imatorbhebhe finished the season with 33 catches for 634 yards and nine touchdowns. His nine touchdown receptions were the second-most in Illinois history. Hayes-Stoker helped Illinois offense move up 64 spots nationally in total yards per game average (408.7) in 2018. In his second year at Illinois in 2017, Hayes-Stoker coached freshman WR Ricky Smalling, who finished the season with 33 receptions for 406 yards and five touchdowns, becoming the fourth true freshman in program history to lead the Illini in receiving yards. In 2016, he helped WR Malik Turner lead the team in receptions (48), receiving yards (712) and receiving touchdowns (six). Turner's six touchdown receptions ranked seventh in the Big Ten that season.

Hayes-Stoker joined Illinois after two seasons (2014-15) as the wide receivers coach with the Tampa Bay Buccaneers. The 2015 Buccaneers wide receivers were led by second-year player WR Mike Evans. Evans finished the season with 74 receptions for 1,206 yards (16.3 average) and three touchdowns. His 1,206 receiving yards ranked 11th in the NFL and fifth in the NFC that season.

In 2014, Hayes-Stoker coached multiple record-breaking performances from Buccaneers wide receivers. As a rookie, Evans recorded 68 receptions for 1,051 yards and 12 touchdowns. His 12 receiving touchdowns were a franchise record and tied for the fourth-most in the NFL that season, while tying for the third-most by a rookie since the 1970. Evans' 1,051 receiving yards were the second-most ever by a Buccaneers rookie and the ninth-most by a rookie since the merger. He became one of 15 rookies to break the 1,000-yard receiving mark during that time span. WR Vincent Jackson finished the season with a team-high 70 receptions for 1,002 yards and two touchdowns. Evans and Jackson became the first Buccaneers teammates to each have 1,000-or-more receiving yards in the same season.



Prior to his time in Tampa Bay, Hayes-Stoker spent the 2013 season at Florida International University as running backs coach. He first entered the NFL after spending seven seasons under Lovie Smith with the Chicago Bears as a football operations assistant (2006-09), offensive quality control coach (2010-11) and the offensive assistant/wide receivers coach (2012). Hayes-Stoker began his coaching career as an offensive quality control graduate assistant at Texas A&M (2005) after spending 2004 as a recruiting assistant at his alma mater, Texas Christian University.

A native of Arlington, TX, Hayes-Stoker played running back at TCU (1999-2002), where he was a two-time team captain and earned All-American academic honors. He graduated from the school with a bachelor's degree in business administration and a master's degree in education.



	V	X	~	V	~
_	\sim	\sim	\sim	\sim	\sim

HAYES-STOKER'S BACKGROUND			
YEARS	COACHING BACKGROUND	HEAD COACH	
2021-current	Defensive Quality Control, San Francisco 49ers	Kyle Shanahan	
2016-20	Wide Receivers, University of Illinois	Rod Smith/Lovie Smith	
2014-15	Wide Receivers, Tampa Bay Buccaneers	Lovie Smith	
2013	Running Backs, Florida International University	Ron Turner	
2012	Offensive Assistant/Wide Receivers, Chicago Bears	Lovie Smith	
2010-11	Offensive Quality Control, Chicago Bears	Lovie Smith	
2006-09	Football Operations Assistant, Chicago Bears	Lovie Smith	
2005	Graduate Assistant, Texas A&M University	Dennis Franchione	
2004	Recruiting Assistant, Texas Christian University	Gary Patterson	
1999-2002	*Running Back, Texas Christian University	Gary Patterson/Dennis Franchion	

^{*} Player





JOHNNY HOLLAND

LINEBACKERS

30TH NFL SEASON (7 PLAYING/23 COACHING) × 5TH WITH 49ERS

Johnny Holland is in his fifth season with the 49ers and second as the team's linebackers coach. He previously served as the team's linebackers coach in 2017. Holland served as the 49ers run game specialist/outside linebackers coach from 2018-20.

Holland helped the 49ers defense rank fifth in the NFL total yards allowed per game (359.0) and seventh in rush defense (118.9) in 2020. LB Dre Greenlaw ranked second on the team with 83 tackles, while adding 1.0 sack and one pass defensed. LB Azeez Al-Shaair played in all 16 games (five starts) and set career-highs in tackles (34), sacks (1.0), interceptions (one), forced fumbles (one) and passed defensed (two).

In 2019, Holland helped guide San Francisco's defense which ranked second in the NFL in total yards allowed per game (281.8), the fewest total yards allowed per game by the team since 1997 (250.8). Rookie LB Dre Greenlaw played in all 16 games (10 starts) and tallied 87 tackles, 1.0 sack, one interception and two passes defensed as he was named to the PFWA All-Rookie team. In his first season with the 49ers, LB Kwon Alexander started all eight games in which he appeared and registered 34 tackles, 0.5 sack, one interception, one forced fumble and two passes defensed.

In 2018, Holland helped the 49ers run defense rank seventh in the NFL in rushing yards allowed per play (4.09). The defense also improved from tied for 21st in the NFL in 2017 to 14th in rushing yards allowed per game (113.4). The 113.4 rushing yards allowed per game were the fewest allowed by the team since 2014 (100.8). Under Holland's tutelage, LB Mark Nzeocha set career highs in tackles (17), sacks (1.0), forced fumbles (one) and passes defensed (one).

Holland worked with the 49ers linebackers in 2017, passing on wisdom from his seven-year playing career and almost two decades of coaching experience. Rookie LB Reuben Foster finished second on the team with 72 tackles and LB Brock Coyle played in all 16 games, setting career highs in starts (10), tackles (62), forced fumbles (one) and passes defensed (one), while also adding 0.5 sack.

In 2016, Holland was the inside linebackers coach with the Cleveland Browns. He worked with a linebacking corps that was led by LBs Christian Kirksey and Demario Davis. In his first season as a full-time starter, Kirksey registered a career-high 143 tackles, the fifth-most in the NFL according to Gamebook Statistics. After signing with the Browns as a free agent, Davis finished second on the team with 99 tackles.

Holland went to Cleveland following three seasons (2013-15) in the Canadian Football League (CFL). He served as the linebackers coach with the B.C. Lions from 2014-15 and the Saskatchewan Roughriders in 2013, helping guide the Roughriders to a Grey Cup win in his lone season with the team.

Before his time in the CFL, Holland was linebackers coach with the Oakland Raiders (2012) after one season (2011) with the Virginia Destroyers of the United Football League (UFL), helping the team win the league championship.



Holland served as linebackers coach for five seasons (2006-10) with the Houston Texans. Under Holland's tutelage, LB DeMeco Ryans (2006) and LB Brian Cushing (2009) each earned Associated Press Defensive Rookie of the Year honors. In 2009, Cushing registered 133 tackles, according to Gamebook Statistics, four sacks and four interceptions as the Texans reached nine wins, the highest total in franchise history at the time. In 2006, Ryan finished with 156 tackles, according to Gamebook Statistics, the most by an NFL rookie in 20 years.

Prior to working in Houston, Holland spent three seasons with the Detroit Lions. He began with Detroit as a defensive assistant from 2003-04 before moving to linebackers coach in 2005. He also spent three seasons with the Seattle Seahawks as the team's assistant special teams/assistant strength and conditioning coach (2000) and linebackers coach (2001-02).

Holland began coaching in the NFL as a defensive quality control coach with the Green Bay Packers from 1995-97. In 1998, he coached the Packers special teams and later spent one season (1999) as the team's linebackers coach. He was part of Green Bay's staff that won back-to-back NFC Championships, including a victory in Super Bowl XXXI.

Originally a second-round (41st overall) draft pick by the Packers in the 1987 NFL Draft, Holland played seven seasons (1987-93) with the Packers where he registered 100-or-more tackles in each of his final six seasons. In 1992, he led Green Bay with 145 tackles and helped the team to its first playoff victory in 11 years. Holland was inducted in the Packers Hall of Fame in 2001.

A native of Hempstead, TX, Holland was a four-year letterman (1983-86) at Texas A&M University where he led the Aggies in tackles in each of his final three seasons. He was enshrined in the Texas A&M Hall of Fame in 1993 as well as the Cotton Bowl Hall of Fame in 2000.

Holland and his wife, Faith, have two children: son, Jordan, and daughter, Joli.



	X	

HOLLAND'S BACKGROUND				
YEARS	COACHING BACKGROUND	HEAD COACH		
2021-current	Linebackers, San Francisco 49ers	Kyle Shanahan		
2018-20	Run Game Specialist/Outside Linebackers, San Francisco 49ers	Kyle Shanahan		
2017	Linebackers, San Francisco 49ers	Kyle Shanahan		
2016	Inside Linebackers, Cleveland Browns	Hue Jackson		
2014-15	Linebackers, BC Lions (CFL)	Jeff Tedford/		
		Mike Benevides		
2013	Linebackers, Saskatchewan Roughriders (CFL)	Corey Chamblin		
2012	Linebackers, Oakland Raiders	Dennis Allen		
2011	Linebackers, Virginia Destroyers (UFL)	Marty Schottenheimer		
2006-10	Linebackers, Houston Texans	Gary Kubiak		
2005	Linebackers, Detroit Lions	Dick Jauron/Steve Mariucci		
2003-04	Defensive Assistant, Detroit Lions	Steve Mariucci		
2001-02	Linebackers, Seattle Seahawks	Mike Holmgren		
2000	Assistant Special Teams/Assistant Strength & Conditioning, Seattle Seahawks	Mike Holmgren		
1999	Linebackers, Green Bay Packers	Ray Rhodes		
1998	Special Teams, Green Bay Packers	Mike Holmgren		
1995-97	Defensive Quality Control, Green Bay Packers	Mike Holmgren		
1987-93	*Linebacker, Green Bay Packers	Mike Holmgren/Lindy		
		Infante/Forrest Gregg		
1983-86	*Linebacker, Texas A&M University	Jackie Sherrill		

^{*} Player





KRIS KOCUREK

DEFENSIVE LINE

15TH NFL SEASON (2 PLAYING/13 COACHING) × 3RD WITH 49ERS

Kris Kocurek (KO-SIR-ick) is in his third season as the 49ers defensive line coach. He joined San Francisco after spending the 2018 season as the defensive line coach with the Miami Dolphins.

Kocurek helped the 49ers defense rank fifth in the NFL total yards allowed per game (359.0) and seventh in rush defense (118.9) in 2020. Rookie Javon Kinlaw registered 33 tackles, 1.5 sacks, one interception (which was returned for a touchdown) and four passes defensed. DL Arik Armstead tallied 49 tackles, 3.5 sacks and a career-high three passes defensed, while DL Kerry Hyder Jr. set career highs in tackles (49) and sacks (8.5).

In 2019, Kocurek helped the 49ers defense rank second in the NFL in total yards allowed per game (281.8), the fewest total yards allowed per game by the team since 1997 (250.8). San Francisco also ranked tied for fifth in the NFL in sacks (48.0), the most by the team in a single season since 1998 (51.0). With DLs Arik Armstead (10.0), Nick Bosa (9.0), DeForest Buckner (7.5) and Dee Ford (6.5), the 49ers were the only team in the NFL to have four-or-more players with 6.5-or-more sacks in 2019. Bosa, who played in all 16 games (14 starts) and registered 47 tackles, 9.0 sacks, one interception, one forced fumble, two fumble recoveries and two passes defensed, was named Defensive Rookie of the Year by the Associated Press and the PFWA, and Rookie of the Year by Sporting News, PFWA and Pepsi. He was also named to the PFWA All-Rookie Team and was named a starter in the Pro Bowl.

With the Dolphins, Kocurek coached DE Robert Quinn and DE Cameron Wake who registered 6.5 and 6.0 sacks respectively. Quinn's 6.5 sacks in his first season with Miami were his second-most in a single season since 2015.

Prior to Miami, Kocurek spent nine years with the Detroit Lions, first as the team's assistant defensive line coach (2009), followed by eight seasons as defensive line coach (2010-17). In his first season leading the defensive line, Kocurek played a vital role in DT Ndamukong Suh's Defensive Rookie of the Year award and helped develop him into a three-time AP First-Team All-Pro (2010 & 2013-14) and three-time Pro Bowl (2011 & 2013-14) selection. Suh's 36.0 sacks as a member of the Lions are the most in franchise history among defensive tackles.

While Kocurek was the Lions defensive line coach from 2010-17, Detroit's defensive linemen registered 250.0 sacks, which was the fourth-most by a defensive line in the NFL during that timespan. His defensive linemen also ranked fourth in forced fumbles (57) and ninth in passes defensed (82) over that eight-year period as well.

Under Kocurek's tutelage in 2017, DE Ezekiel Ansah tied for eighth in the NFL with 12.0 sacks. During that same year, DE Anthony Zettel started all 16 games and finished with a career-high 6.5 sacks in his second NFL season, while DT A'Shawn Robinson ranked eighth among NFL interior defensive linemen with 53 tackles and tied for the league lead with six passes defensed.



The 2016 Lions earned an NFC Wild Card berth as Kocurek helped develop undrafted free agent DE Kerry Hyder into the team leader with 8.0 sacks in 16 games played.

In 2015, Ansah set a career high with 14.5 sacks for the Lions. His sack total led the NFC and ranked third in the NFL, as Ansah earned his first Pro Bowl selection and AP Second-Team All-Pro honors. Ansah also forced four fumbles, which was tied for second in the NFL.

In 2014, Kocurek assisted a Lions defense that finished the season ranking first in the NFL in rushing yards allowed per game (69.3). Detroit's 69.3 rushing yards allowed per game was the second-lowest in the NFL over the previous 10 seasons, trailing Pittsburgh's 2010 defense (62.8). The Lions ranked eighth in the NFL with 42.0 sacks that season as Detroit earned an NFC Wild Card berth after an 11-5 finish.

Suh earned AP First-Team All-Pro honors and a Pro Bowl selection in 2013 after ranking second among NFL defensive tackles with six passes defensed to go along with 5.5 sacks. The Lions defense allowed 99.8 rushing yards per game, ranking sixth in the NFL. Ansah led all NFL rookies with a team-high 8.0 sacks.

In 2012, Suh was second among NFL interior defensive linemen with 8.0 sacks and earned AP Second-Team All-Pro honors and his second Pro Bowl selection, while DE Cliff Avril led the team with 9.5 sacks.

The 2011 Lions finished tied for 10th in the NFL with 41.0 sacks. Detroit went 10-6 and earned an NFC Wild Card spot. Suh again earned AP First-Team All-Pro honors as Avril led the team and tied for 11th in the NFL with 11.0 sacks. His sack total was the second-highest of Avril's career in a single season.



Kocurek was promoted to defensive line coach in 2010, where he helped the Lions finish sixth in the NFL with 44.0 sacks, an improvement from 29th in the league (26.0 sacks) the year prior. He worked closely with Detroit's first-round pick, Suh, who led the team and all NFL defensive tackles with 10.0 sacks that season, the most by an NFL rookie interior defensive lineman since 2003, when Minnesota's Kevin Williams registered 10.5. Suh's 10.0 sacks were the most by a Lions defensive tackle since Henry Thomas had 10.5 in 1995. Suh's 66 tackles were fourth on the team and fifth among NFL defensive tackles. He became the first rookie defensive tackle to ever earn AP All-Pro honors and the first rookie defensive lineman to do so since Tennessee's Jevon Kearse in 1999. He was also named AP Defensive Rookie of the Year, becoming the sixth defensive tackle to win the honor and first since Miami's Tim Bowens in 1994.

Kocurek originally entered the NFL in 2009 as Detroit's assistant defensive line coach. He helped DT Sammie Hill start as a rookie after being a fourth-round selection from Division II Stillman College. Hill finished the season with 26 tackles and two fumble recoveries in 13 games.

Prior to Detroit, Kocurek served as the defensive line coach at Stephen F. Austin State University (2008), assistant head coach/defensive line coach at West Texas A&M University (2007) and defensive line coach at Texas A&M University-Commerce (2006). At West Texas A&M in 2007, the Buffaloes won the Lone Star Conference and led the league in scoring defense (19.5 points per game). At Texas A&M University-Commerce in 2006, Kocurek helped the team's defense lead the LSC in scoring and total yards allowed. He began his coaching career as a graduate assistant at Texas A&M University-Kingsville (2004-05) and a graduate assistant at Texas Tech (2003).

A native of Rockdale, TX, Kocurek was originally drafted in the seventh-round (237th overall) of the 2001 NFL Draft by the Seattle Seahawks as a defensive lineman. Following his release from the Seahawks prior to the 2001 season, he was signed to the Tennessee Titans practice squad and was later promoted to the team's active roster and appeared in one game with Tennessee in 2001 before spending the 2002 season on the Injured Reserve List. Kocurek played collegiately at Texas Tech, where he was a three-time All-Big 12 selection (1998-2000). He was selected team captain and named the team's defensive player of the year as a senior in 2000. He earned his bachelor's degree from Texas Tech and his master's from Texas A&M University-Kingsville. Kocurek and his wife, Amy, have one daughter, Presley.

KOCUREK'S BACKGROUND					
YEARS	COACHING BACKGROUND	HEAD COACH			
2019-current	Defensive Line, San Francisco 49ers	Kyle Shanahan			
2018	Defensive Line, Miami Dolphins	Adam Gase			
2010-17	Defensive Line, Detroit Lions	Jim Caldwell/Jim Schwartz			
2009	Assistant Defensive Line, Detroit Lions	Jim Schwartz			
2008	Defensive Line, Stephen F. Austin State University	J.C. Harper			
2007	Assistant Head Coach/Defensive Line, West Texas A&M University	Don Carthel			
2006	Defensive Line, Texas A&M University-Commerce	Scotty Conley			
2004-05	Graduate Assistant, Texas A&M University-Kingsville	Richard Cundiff			
2003	Graduate Assistant, Texas Tech Univeristy	Mike Leach			
2001-02	*Defensive Lineman, Tennessee Titans	Jeff Fisher			
1997-2000	*Defensive Lineman, Texas Tech Univeristy	Mike Leach/Spike Dykes			

^{*}Player





KLAY KUBIAK

DEFENSIVE QUALITY CONTROL

1ST NFL SEASON × 1ST WITH 49ERS

Klay Kubiak is in his first season as a 49ers defensive quality control coach. He joined the 49ers after spending the previous three years (2018-20) as the head coach at Strake Jesuit College Preparatory (Houston, TX). He also served as the school's offensive coordinator from 2013-15 and for the 2017 season.

During his three seasons as head coach at Strake Jesuit, Kubiak led the Crusaders to a 24-11 record and a playoff appearance in each season. Kubiak is the only coach in the school's history to win double-digit games as part of the University Interscholastic League (UIL), which Jesuit joined in 2003.

Kubiak attended Colorado State University where he was a quarterback for the Rams from 2007-10. He majored in English at the school and would later earn a master's degree in the subject from Texas Christian University in 2013. Kubiak used his educational background to teach English at Strake Jesuit College Preparatory.

A native of Houston, TX, Kubiak is the son of longtime NFL coach, and former 49ers quarterbacks coach, Gary Kubiak. His brother, Klint, is the offensive coordinator of the Minnesota Vikings. Kubiak is married to his wife, Marissa.



KUBIAK'S BACKGROUND					
YEARS COACHING BACKGROUND HEAD COACH					
2021-current	Defensive Quality Control, San Francisco 49ers	Kyle Shanahan			
2018-20	Head Coach, Strake Jesuit College Preparatory (Houston, TX)				
2017	Offensive Coordinator, Strake Jesuit College Preparatory (Houston, TX)	Mark Modeste			
2013-15	Offensive Coordinator, Strake Jesuit College Preparatory (Houston, TX)	James Clancy			
2007-10	*Quarterback, Colorado State University	Steve Fairchild/Sonny Lubick			

^{*} Player





AUGUST MANGIN

SPECIAL TEAMS QUALITY CONTROL

1ST NFL SEASON × 1ST WITH 49ERS

August Mangin is in his first season as the 49ers special teams quality control coach. He joined the 49ers after spending the previous two seasons (2019-20) as a lead defensive analyst at Louisiana State University.

Last season, LSU's defense was led by freshman CB Eli Ricks who registered a team-high four interceptions to go along with 20 tackles. Senior OLB Andre Anthony also added 5.5 sacks and 24 tackles. In his first season with LSU in 2019, Mangin and the Tigers capped off a memorable season with a 42-25 victory over the University of Clemson to win the CFP National Championship. LSU finished 15-0, as the team allowed an average of 21.9 points per game and just 222.7 passing yards per game.

Mangin went to LSU following one season (2018) as a special teams analyst at the University of Alabama. The Crimson Tide finished the season with a 14-1 record, which included a trip to the College Football Playoff. Alabama averaged 45.6 points per game and allowed just 18.1 points per game on the year.

From 2014-17, Mangin served as the special teams coordinator and a different position coach each season at Northwestern State University, his second stint with the school, having coached as a graduate assistant special teams/tight ends in 2011. Throughout his time with the Demons, Mangin coached special teams players WR Ed Eagan and K Chris Moore. In 2014, Eagan set single-season school records in kickoff returns (45) and kickoff return yardage (1,045) and earned Associated Press Second-Team All-America honors as an all-purpose player and Special Teams Player of the Year honors from the College Sports Network. Eagan also finished his career as Northwestern State's all-time leader in kickoff return yardage (2,125). As a junior in 2014, Moore set school single-season records for field goal attempts (26), made extra points (42) and extra point attempts (43). As a senior in 2015, Moore connected on 16 of 19 field goal attempts and 35 of 37 extra points. He finished his career as Northwestern State's all-time leading scorer (248 points) and set the school record for career field goals (45). Northwestern State's punt coverage unit led the NCAA in punt return defense during Mangin's first season back with the school in 2014, allowing nine punt return yards all season. From 2014-15, the Demons allowed a total of 85 punt return yards.



Prior to joining Northwestern State for the second time, Mangin spent the 2012-13 seasons as a graduate assistant special teams/tight ends coach at LSU under longtime NFL special teams coach Thomas McGaughey. The Tigers saw future NFL Draft choices WR Odell Beckham, Jr. and S Tyrann Mathieu earn All-America honors as returners, with K Drew Alleman being named Second-Team All-SEC in 2012.

A native of Lewisville, TX, Mangin spent five years (2005-09) at LSU as a walk-on fullback. He graduated from LSU with a degree in education (K-12) with a concentration in kinesiology. He later earned his master's degree in sport administration from Northwestern State in 2012.

MANGIN'S BACKGROUND						
YEARS	COACHING BACKGROUND	HEAD COACH				
2021-current	Special Teams Quality Control, San Francisco 49ers	Kyle Shanahan				
2019-20	Lead Defensive Analyst, Louisiana State University	Ed Orgeron				
2018	Special Teams Analyst, University of Alabama	pecial Teams Analyst, University of Alabama Nick Saban				
2017	Special Teams Coordinator/Defensive Ends, Northwestern State University Jay Thomas					
2016	Special Teams Coordinator/Tight Ends, Northwestern State University	Jay Thomas				
2015	Special Teams Coordinator/Linebackers, Northwestern State University	Jay Thomas				
2014	Special Teams Coordinator/Safeties, Northwestern State University	Jay Thomas				
2012-13	Graduate Assistant Special Teams/Tight Ends, Louisiana State University	Les Miles				
2011	Graduate Assistant Special Teams/Tight Ends, Northwestern State University	Bradley Dale Peveto				
2005-09	*Fullback, Louisiana State University	Les Miles				

^{*} Player





RICH SCANGARELLO

QUARTERBACKS

7TH NFL SEASON × 3RD WITH 49ERS

Rich Scangarello is in his seventh season in the NFL and third as the 49ers quarterbacks coach. He returns to San Francisco in 2021 after previously serving as the team's quarterbacks coach from 2017-18.


Scangarello spent the 2020 season as a senior offensive assistant with the Philadelphia Eagles. Philadelphia's offense was led by second-year players in WR Greg Ward, who led the Eagles with six touchdown receptions, and RB Miles Sanders, who finished the season with 164 carries for 867 yards and six touchdowns on the ground.

Scangarello went to Philadelphia following one season (2019) with the Denver Broncos as the team's offensive coordinator. Scangarello worked with QB Drew Lock, who completed 100 or 156 passes for 1,020 yards and seven touchdowns as a rookie. He became the seventh rookie quarterback in NFL history to win four of their first five starts. Lock was paired with fellow rookie TE Noah Fant, who finished with the most receptions (40) and receiving yards (562) by a rookie tight end in franchise history. WR Courtland Sutton registered 72 receptions for 1,112 yards and six touchdowns through the air and RB Phillip Lindsay tallied 224 carries for 1,011 yards and seven touchdowns on the ground.

Prior to his time in Denver, Scangarello spent two seasons (2017-18) as the 49ers quarterbacks coach. In 2018, he worked closely with QB Nick Mullens, who saw extended action for the first time in his NFL career. Mullens started all eight games in which he appeared and completed 176 of 274 attempts for 2,277 yards and 13 touchdowns for a QB rating of 90.8. He joined Hall of Famers Fran Tarkenton (1961) and Jim Kelly (1986) as the only players in NFL history to throw for 250-or-more yards, three-or-more touchdowns and zero interceptions in their NFL debut. His 2,277 passing yards in his first eight career games are the 4th-most by a quarterback since 1970.

In his first season with San Francisco in 2017, Scangarello worked with rookie QB C.J. Beathard and mid-season acquisition QB Jimmy Garoppolo, helping both set franchise records. Beathard, who played in seven games (five starts), set the single-season franchise record for attempts (224), completions (123) and passing yards (1,430) by a rookie quarterback. He also set the franchise record for the longest completion by a rookie quarterback on an 83-yard touchdown pass to WR Marquise Goodwin. Garoppolo, who started the last five games of the season, became the first 49ers quarterback since the merger in 1970 to win each of his first five starts with the team and set the franchise record for the most passing yards in his first five starts with the 49ers (1,542). His 1,542 passing yards also ranks fourth among all quarterbacks in their first five starts with a new team since the merger in 1970.

Scangarello spent the 2016 season as the offensive coordinator at Wagner College. He joined Wagner following one season (2015) as an offensive quality control coach with the Atlanta Falcons. In Atlanta, he assisted the offensive line with run-game preparation and coordinated the defensive scout team for the offense.



Before his year with the Falcons, Scangarello spent three seasons (2012-14) as offensive coordinator and quarterbacks coach at Northern Arizona University. In 2013, the Lumberjacks offense completed 235 of 387 passing attempts (60.7 completion percentage), and finished with 2,425 passing yards and 14 touchdowns.

In 2012, Scangarello worked with QB Cary Grossart at NAU, who finished his career with the top completion percentage in school history at 66.3. He also registered the second-best completion percentage in a single season with 66.7. The Lumberjacks averaged 31.6 points per game that season, finishing tied for 27th in the nation.

Prior to his time at NAU, Scangarello served as the offensive coordinator, assistant head coach and quarterbacks coach two seasons at Millsaps (Jackson, MS) College (2010-11), where he saw QB Garrett Pinciotti earn Second-Team All-SCAC honors in 2011, after throwing for 2,200 yards and 23 touchdowns.

Scangarello originally entered the NFL in 2009 with the Oakland Raiders as an offensive quality control coach. He went to Oakland following four years (2005-08) at UC-Davis, which included one year (2008) as the school's co-offensive coordinator. That season, the Aggies offense ranked 11th in the Football Championship Subdivision (FCS) in total offense, averaging 426.5 yards per game and 28.5 points per game.

He originally joined Davis as passing game coordinator and wide receivers coach, serving in that role from 2004-07. In 2005, he coached All-American WR Tony Kays, who led the NCAA and set a school single-season record with 93 receptions.

Scangarello worked at the University of Idaho in 2000 as an offensive graduate assistant and spent the 2002-03 seasons as the school's quarterbacks coach. He began his coaching career at UC-Davis in 1998 and 1999, working with consecutive consensus Division II All-Americans, Kevin Daft and J.T. O'Sullivan, who both went drafted in the NFL.

A native of Roseville, CA, Scangarello earned a degree in business administration from Sacramento State University in 1996.





SCANGARELLO'S BACKGROUND				
YEARS	COACHING BACKGROUND	HEAD COACH		
2021-current	Quarterbacks, San Francisco 49ers	Kyle Shanahan		
2020	Senior Offensive Assistant, Philadelphia Eagles	Doug Pederson		
2019	Offensive Coordinator, Denver Broncos	Vic Fangio		
2017-18	Quarterbacks, San Francisco 49ers	Kyle Shanahan		
2016	Offensive Coordinator/Quarterbacks, Wagner College	Jason Houghtaling		
2015	Offensive Assistant, Atlanta Falcons	Dan Quinn		
2012-14	Offensive Coordinator/Quarterbacks, Northern Arizona University	Jerome Souers		
2010-11	Offensive Coordinator/Assistant Head Coach/Quarterbacks, Millsaps College	Aaron Pelch		
2009	Offensive Quality Control/Assistant Quarterbacks, Oakland Raiders	Tom Cable		
2008	Co-Offensive Coordinator/Quarterbacks, University of California-Davis	Bob Biggs		
2004-07	Passing Game Coordinator/Wide Receivers, University of California-Davis	Bob Biggs		
2002-03	Quarterbacks, University of Idaho	Tom Cable		
2001	Offensive Coordinator/Quarterbacks, Carleton (Northfield, MN) College	Chris Brann		
2000	Graduate Assistant, University of Idaho	Tom Cable		
1998-99	Graduate Assistant, University of California-Davis	Bob Biggs		





BOBBY SLOWIK

OFFENSIVE PASSING GAME SPECIALIST

9TH NFL SEASON × 5TH WITH 49ERS

Bobby Slowik is in his ninth year in the NFL and first as San Francisco's offensive passing game specialist. He spent the previous two seasons (2019-20) as a 49ers offensive assistant after serving as the team's defensive quality control coach for two years (2017-18). Slowik has also worked in the NFL with Washington as a defensive assistant (2011-13) and video assistant (2010).

With Washington, Slowik worked closely with OLBs Rob Jackson and Ryan Kerrigan. Jackson started 14 games in 2012 after replacing OLB Brian Orakpo who suffered a season-ending injury. That season, Jackson registered career highs in tackles (35), sacks (4.5) and interceptions (four). That same season, Kerrigan earned his first career Pro Bowl selection after finishing with a then career-high 8.5 sacks and also picked up his second career interception return for a touchdown.

Slowik assisted Washington's defense in 2011 as the unit allowed 339.8 yards per game, ranking fifth in the NFC. Washington also ranked fourth in the NFC, giving up 221.1 passing yards per game.

He first entered the NFL as a video assistant with Washington in 2010 and was responsible for the breakdown of upcoming opponents. He helped the video department's operations, which included assisting the coaching and scouting staff.



A native of Green Bay, WI, Slowik attended Michigan Tech University, where he played wide receiver for the Huskies and earned All-GLIAC honors in 2008. His brother, Steve, is an area scout with the 49ers and his father, Bob, is a former defensive coordinator in the NFL and current defensive coordinator for the Montreal Alouettes of the CFL.

SLOWIK'S BACKGROUND				
YEARS	COACHING BACKGROUND	HEAD COACH		
2021-current	Offensive Passing Game Specialist, San Francisco 49ers	Kyle Shanahan		
2019-20	Offensive Assistant, San Francisco 49ers	Kyle Shanahan		
2017-18	Defensive Quality Control, San Francisco 49ers	Kyle Shanahan		
2011-13	Defensive Assistant, Washington	Mike Shanahan		
2010	Video Assistant, Washington	Mike Shanahan		
2005-09	*Wide Receiver, Michigan Tech University	Tom Kearly		

^{*} Player





DARRYL TAPP

ASSISTANT DEFENSIVE LINE

13TH NFL SEASON (12 PLAYING/1 COACHING) × 1ST WITH 49ERS

Darryl Tapp is in his first season as the 49ers assistant defensive line coach. He joined the 49ers after spending the 2020 season as the co-defensive line coach at Virginia Tech.

The 2020 Hokies defense finished the year with 36.0 sacks, as DL Amaré Barno and DL Justus Reed tied for the team lead with 6.5 sacks apiece. Barno, who transitioned from linebacker to the defensive line that season, also added 43 tackles, 16.0 tackles for loss, two passes defensed, two forced fumbles and one fumble recovery and earned Honorable Mention All-ACC honors.

Tapp joined Virginia Tech after spending the 2019 season as a special teams quality control coach at Vanderbilt University. The Commodores punt team averaged 42.2 yards per punt, with the field goal units connecting on 10 of 12 attempts on the season. He first entered the collegiate coaching ranks at Central Michigan University in 2018, where he was a defensive quality control coach. The CMU defense allowed an average of 27.3 points per game that season and registered 29.0 sacks and 12 fumble recoveries. DL Mike Danna led the team with 9.5 sacks to go along with 66 tackles, three forced fumbles, three fumble recoveries and one pass defensed and earned First-Team All-Mid-American honors.

Prior to his time at Central Michigan, Tapp began coaching as an intern with the New Orleans Saints in 2017. Working with the team's defensive line, Tapp saw DE Cameron Jordan set a then-career high with 13.0 sacks to go along with 11 passes defensed which were the most in the NFL among defensive linemen. Jordan was selected to the Pro Bowl and was named Associated Press First-Team All-Pro for the first time in his career.



Tapp was drafted by the Seattle Seahawks in the second round (63rd overall) of the 2006 NFL Draft. Throughout his 12-year NFL career with the Seahawks (2006-09), Philadelphia Eagles (2010-12), Washington Football Team (2013), Detroit Lions (2014-15), New Orleans Saints (2016) and Tampa Bay Buccaneers (2017), he appeared in 165 games (39 starts) and registered 316 tackles, 29.0 sacks, 20 passes defensed, 11 forced fumbles, 10 fumble recoveries and two interceptions (one returned for a touchdown). He also appeared in six postseason contests (two starts) and added 15 tackles, 2.0 sacks and two forced fumbles.

A native of Chesapeake, VA, Tapp spent four years (2002-05) at Virginia Tech, where he appeared in 53 games and registered 187 tackles and 23.5 sacks and earned a degree in marketing. He was inducted into the Virginia Tech Sports Hall of Fame in 2018. He is married to his wife, Tiffany, and has one daughter, Taylor, and one son, Duece.

TAPP'S BACKGROUND				
YEARS	COACHING BACKGROUND	HEAD COACH		
2021-current	Assistant Defensive Line, San Francisco 49ers	Kyle Shanahan		
2020	Co-Defensive Line, Virginia Tech	Justin Fuente		
2019	Special Teams Quality Control, Vanderbilt University	Derek Mason		
2018	Defensive Quality Control, Central Michigan University	John Bonamego		
2017	Coaching Intern, New Orleans Saints	Sean Payton		
2017	*Defensive Lineman, Tampa Bay Buccaneers	Dirk Koetter		
2016	*Defensive Lineman, New Orleans Saints Sean Payton			
2014-15	*Defensive Lineman, Detroit Lions	Jim Caldwell		
2013	*Defensive Lineman, Washington Football Team	Mike Shanahan		
2010-12	*Defensive Lineman, Philadelphia Eagles	Andy Reid		
2006-09	*Defensive Lineman, Seattle Seahawks	Jim Mora Jr./Mike Holmgrer		
2002-05	*Defensive Lineman, Virginia Tech	Frank Beamer		

^{*} Player





ROBERT TURNER JR.

RUNNING BACKS

26TH NFL SEASON × 5TH WITH 49ERS

Robert Turner Jr. is in his fifth season as the 49ers running backs coach after spending the previous two seasons (2015-16) in the same capacity with the Atlanta Falcons. A veteran of 24 NFL seasons, Turner is responsible for overseeing three of the top nine rookie rushing seasons in the NFL since 1970 [Alfred Morris - 1,613 rushing yards in 2012 (fourth); Clinton Portis - 1,508 rushing yards in 2002 (seventh); Mike Anderson - 1,500 rushing yards in 2000 (eighth)].

In 2021, Turner was the recipient of The PFWA's Paul "Dr. Z" Zimmerman Award given for lifetime achievement as an assistant coach in the NFL. The award is named for Zimmerman, who covered the NFL for 29 years as Sports Illustrated's lead pro football writer.

In 2020, the 49ers rushed for 1,889 yards and 19 touchdowns on 437 carries. The 19 rushing touchdowns ranked tied for 10th in the NFL. RB Jeff Wilson Jr. led the team with a career-high 600 rushing yards and seven touchdowns on 126 carries (4.8 avg.). RB Raheem Mostert added 104 carried for 521 yards and two touchdowns. Additionally, FB Kyle Juszczyk tallied 17 carries for 64 yards and two touchdowns on the ground while adding 19 receptions for 202 yards and four touchdowns en route to his fifth-consecutive Pro Bowl selection.

The 2019 San Francisco 49ers led the NFL with 23 rushing touch-downs and ranked second in rushing yards per game (144.1). The 49ers ground attack featured three players with 500-or-more rushing yards in a single season (RB Raheem Mostert – 772; RB Matt Breida – 623; RB Tevin Coleman – 544) for just the second time in franchise history (1954 - three players). In 1954, three of the four members of the "Million Dollar Backfield" had more than 500 rushing yards in Joe Perry (1,049), John Henry Johnson (681) and Hugh McElhenny (515). FB Kyle Juszczyk was selected to the Pro Bowl for the fourth-consecutive season. In the postseason, the 49ers averaged 204.0 rushing yards per game as Mostert led the way with 336 yards and five touchdowns on 36 carries (6.3 average).

In 2018, the 49ers rushed for 1,902 yards and seven touchdowns on 423 carries. The team's 118.9 rushing yards per game ranked 13th in the NFL and seventh in the NFC in 2018. RB Matt Breida led the team with 153 carries for 814 yards (5.3 average) and three touchdowns. His 5.3 average ranked fourth in the NFL in 2018 and was the highest rushing average by a 49ers running back (minimum 100 carries) since 2006 (RB Frank Gore – 5.4 average). Additionally, FB Kyle Juszczyk earned Pro Bowl honors for the third-consecutive season.

In 2017, the 49ers rushed for 1,662 yards and 15 touchdowns on 408 carries. San Francisco ranked tied for seventh in the NFL in both rushing touchdowns (15) and carries of 10-or-more yards (53). FB Kyle Juszczyk was named to the Pro Bowl for the second-consecutive season and first time as a member of the 49ers and rookie RB Matt Breida averaged 4.43 yards per carry, ranking 10th in the NFL (minimum 100 carries).



In 2016, the Falcons ranked fifth in the league in rushing yards per game (120.5) and tied for third in the NFL with 20 rushing touchdowns. RB Devonta Freeman registered 1,079 rushing yards and 13 total touchdowns, the fifth most among running backs, to earn his second consecutive Pro Bowl selection. Freeman also ranked fifth among running backs with 54 receptions for 462 yards. Part of a two-pronged attack, RB Tevin Coleman registered 520 rushing yards, 421 receiving yards and 11 total touchdowns on the year.

In 2015, Freeman earned his first All-Pro and Pro Bowl selections as he was one of seven players to eclipse the 1,000 rushing yard mark (1,056) and tied for the NFL lead with 11 rushing touchdowns. Freeman's 1,634 total yards from scrimmage ranked fifth among all players during the 2015 season.

Prior to Atlanta, Turner spent four years (2010-13) as assistant head coach and running backs coach for Washington. In 2013, Washington ranked fifth in the NFL with 135.3 rushing yards per game and finished with 61 rushes of 10-or-more yards, the fourth most in the league. Morris finished the year ranked fourth in the NFL with 1,275 rushing yards to earn his first career Pro Bowl berth.

In 2012, Washington set a franchise record with 2,709 rushing yards, led the NFL 169.3 rushing yards per game and ranked second in yards per carry (5.22) and rushing touchdowns (22). Turner helped Morris set a franchise record with 1,613 rushing yards, as a rookie. Morris' 1,613 rushing yards were the fourth most by rookie in NFL history (Eric Dickerson – 1,808 yards in 1983; George Roberts – 1,674 yards in 1981; Ezekiel Elliot – 1,631 yards in 2016).

In 2011, Turner oversaw the development of rookie RBs Roy Helu and Evan Royster. Helu finished the year as the team's leading rusher with 640 yards, the second-highest yardage total among rookies that season. In Weeks 12-14, Helu became the first rookie running back in Washington history to post three consecutive 100-yard games. In weeks 16 and 17, Royster rushed for more than 100 yards in each game, making Helu and Royster the first rookie running back tandem in NFL history to each post consecutive 100-yard rushing games in a season.



- x x x x x

During his first season in Washington, Turner helped develop RB Ryan Torain into a feature back as he posted career highs in attempts (164), rushing yards (742) and touchdowns (four). Under Turner, Torain ran for 172 yards against Tampa Bay in Week 14, the 10th-highest total in Washington's history.

Turner came to Washington after spending the previous 15 seasons (1995-2009) as the running backs coach of the Denver Broncos, where he was part of teams that earned two Super Bowl championships (Super Bowl XXXII and Super Bowl XXXIII), three AFC West titles (1996, 1998, 2005) and seven playoff berths (1996-98, 2000, 2003-05).

Turner worked with 2017 NFL Hall of Fame inductee RB Terrell Davis, who was named AP Most Valuable Player (1998) and AP Offensive Player of the Year (1996, 1998) while helping lead the Broncos to back-to-back Super Bowl titles. During his 7-year (1995-2001) NFL career, all under Turner's tutelage, Davis rushed for 7,607 yards and 60 touchdowns, while delivering 1,140 rushing yards and 12 touchdowns in only eight playoff games.

Davis' 97.5 rushing yards per game in the regular season is the third-highest total in league history among running backs who recorded rushing attempts in at least 75 games, while his 142.5 rushing yards per game in the postseason is the highest average in league history for running backs who had registered rushing attempts in at least five playoff games.

During his 15 seasons in Denver, the Broncos produced the most rushing yards (32,829) and the most total yards (86,523) in the NFL. Over that span, six different running backs rushed for at least 1,000 yards in a single season, including Davis (four times), Tatum Bell, Reuben Droughns, Clinton Portis (twice), Mike Anderson (twice) and Olandis Gary. Additionally, Turner helped Denver become the only franchise since the inception of the common NFL Draft in 1967 to have two undrafted rookies reach 500 rushing yards in the first season with Selvin Young (2007) and Mike Bell (2008) accomplishing the feat in back-to-back seasons.

Turner helped the Broncos record 11 individual 1,000-yard rushing seasons during his tenure, a total that includes a four-year streak of having a different 1,000-yard rusher each year (2003-06). Under Turner, the Broncos ranked among the NFL's top five in rushing during 10 of his 15 seasons, with 16 different running backs posting at least one 100-yard rushing game in the regular season or playoffs.

In 2005, the trio of Mike Anderson, Tatem Bell and Ron Dayne helped Denver rank second in the NFL in runs of 50 yards-or-more (four) and fourth in the league in runs of 10 yards-or-more (60), while setting a franchise record for most rushing first downs (145).

Before his arrival in Denver, Turner was assistant head coach, offensive coordinator and running backs coach for four seasons (1991-94) at Purdue. During his tenure, the Boilermakers running game and entire offense improved each season, going from 106th in the nation in 1990 to 12th in 1994, a season in which the team rushed for a school record 36 rushing touchdowns. That year, Turner guided All-Big Ten second-team selection Mike Alstott (1,188 yards and 14 TDs), the school's first 1,000-yard rusher since 1976. In 1991, Turner coached the Big Ten Freshman of the Year RB Corey Rogers.

Prior to Purdue, Turner served as the running backs coach for two seasons (1989-90) at Ohio State University, during which time the Buckeyes went to two bowl games and had one of the most prolific running games in the Big Ten.

Turner's 1990 backfield was highlighted by Big Ten and National Freshman of the Year Robert Smith, who finished the season with 1,126 yards and eight touchdowns. In 1989, the Buckeyes led the Big Ten in rushing yards per game (241.0), total offense (418.1 yards per game) and scoring (29.5).

Before his stint at Ohio State, Turner coached the running backs at Fresno State (1983-88) and at his alma mater, Indiana State (1975-82). At Fresno State, he coached future pros RB Lavale Thomas (Packers), RB Anthony Mosley (Bears) and RB Aaron Craver (Dolphins, Broncos, Chargers, Saints).

Turner began his collegiate coaching career at Indiana State, where he spent eight years (1975-82) on staff. He began as running backs and quarterbacks coach while also working as the team's strength and conditioning coordinator in 1975. In 1976, Turner became defensive backs coach in addition to strength and conditioning coordinator for two seasons before working as the team's running backs coach and special teams coordinator for four years (1978-81). During his final year at Indiana State in 1982, he coached defensive backs and served as special teams coordinator.

During his tenure on Indiana State's coaching staff, Turner recruited and coached two All-American defensive backs in Wayne Davis (1984) and Vencie Glenn (1985), both of whom went on to be second round draft picks. He also helped ISU running back Vincent Allen post a 1,000-yard rushing season (1,022) in 1975.

Turner began his coaching career at Haworth (Kokomo, IN) High School as an assistant with the football and basketball teams from 1972-74.

A native of East Chicago, IN, Turner was an all-conference defensive back at Indiana State, where he played both football and basketball. Turner ranks tied for second in school history with 16 career interceptions (returning two for touchdowns), including nine in 1969, which is tied for second most in a single season in school history. He earned his bachelor's degree from Indiana State in health and physical education in 1972 before receiving his master's degree from the school in education/administration in 1976.

Turner attended East Chicago Washington High School, where he played four sports (football, basketball, baseball and track). In 1993 he was inducted into the Indiana High School Basketball Hall of Fame Silver Anniversary Team and was selected to the East Chicago Sports Hall of Fame in 1999.

Turner and his wife, Kimberly, have three daughters: Nacole, Krishana and Kiaana.



TURNER JR.'S BACKGROUND				
YEARS	COACHING BACKGROUND	HEAD COACH		
2017-current	Running Backs, San Francisco 49ers	Kyle Shanahan		
2015-16	Running Backs, Atlanta Falcons	Dan Quinn		
2010-13	Assistant Head Coach/Running Backs, Washington	Mike Shanahan		
1995-2009	Running Backs, Denver Broncos	Josh McDaniels/Mike		
		Shanahan		
1991-94	Assistant Head Coach/Offensive Coordinator/Running Backs, Purdue University	Jim Colletto		
1989-90	Running Backs, Ohio State University	John Cooper		
1983-88	Running Backs, Fresno State	Jim Sweeney		
1982	Defensive Backs/Special Teams Coordinator, Indiana State University	Dennis Raetz		
1979-81	Running Backs/Special Teams Coordinator, Indiana State University	Dennis Raetz/Dick		
		Jamieson		
1978	Running Backs, Indiana State University	Dick Jamieson		
1976-77	Defensive Backs/Strength & Conditioning Coordinator, Indiana State University	Tom Harp		
1975	Running Backs/Quarterbacks/Strength & Conditioning Coordinator, Indiana State University	Tom Harp		
1972-74	Assistant Coach, Haworth (Kokomo, IN) High School	John Bingaman		
1968-71	*Defensive Back, Indiana State	Jerry Huntsman		

^{*} Player





CORY UNDLIN

DEFENSIVE PASSING GAME SPECIALIST/SECONDARY

18TH NFL SEASON × 1ST WITH 49ERS

Cory Undlin is in his first season as the 49ers defensive passing game specialist/secondary coach. He joined the 49ers after spending the 2020 season as the defensive coordinator of the Detroit Lions.

In his one season with Detroit in 2020, Undlin worked with DE Romeo Okwara, who finished the year with 10.0 sacks. He was one of four players in the NFL to have at least 10.0 sacks, 10 tackles for loss (11), three forced fumbles and one fumble recovery on the season. LB Jamie Collins Sr. was one of three players in the NFL to produce at least 100 tackles, three forced fumbles, 1.0 sack and an interception in 2020.

Undlin joined the Lions after spending the previous five seasons (2015-19) as the defensive backs coach of the Philadelphia Eagles. In 2019, Undlin's defensive backs registered 82 passes defensed, the sixth-most in the NFL. CB Avonte Maddox (10) and CB Sidney Jones (eight) finished with career highs in the category, with each appearing in 12 games that season. The defensive backs as a whole also racked up 7.5 sacks, which were tied for the most among safeties and cornerbacks. The 2018 Eagles defensive backs were led by S Malcom Jenkins, who was selected to the Pro Bowl after he registered 93 tackles, eight passes defensed, three forced fumbles, one fumble recovery, one interception and 1.0 sack.

In 2017, the Eagles defense accounted for the fourth-most take-aways (31) and interceptions (19) in the NFL as Philadelphia defeated the New England Patriots, 41-33, in Super Bowl LII. The year prior, Philadelphia ranked sixth in the NFL in first downs allowed (300) and returned three interceptions for touchdowns, which was tied for the third-most in the NFL. Undlin coached S Rodney McLeod, who in his first season with the team led the Eagles with a career-high 117 tackles, to go along with career-highs in interceptions (three) and passes defended (10).

In Undlin's first year in Philadelphia in 2015, the Eagles defense ranked 10th in the NFL in total takeaways (26) and interceptions (15). Jenkins earned his first trip to the Pro Bowl after posting a team-high 120 tackles, 15 passes defensed along with three forced fumbles. The Eagles were also one of just five teams to have three defensive backs (Jenkins, CB Byron Maxwell and CB Nolan Carroll) register at least 10 passes defensed on the year.

Prior to his time with the Eagles, Undlin was the defensive backs (2013-14) and defensive quality control coach (2012) with the Denver Broncos. In 2014, the Broncos finished the regular season ranked third in total defense (305.2 yards per game), with CB Chris Harris Jr., CB Aqib Talib and S T.J. Ward each earning selections to the Pro Bowl. Denver ranked first in the NFL in opponent's yards per attempt (6.02) and fourth in passes defensed (91) that season. The 2013 Broncos defense recorded the fourth-most passes defensed (97) in the NFL, as Denver reached Super Bowl XLVIII. In 2012, Undlin worked as a quality control coach with the Broncos defense, which finished third in the NFL in pass defense (199.6 yards per game) and was the only unit in the NFL that did not allow a 300-yard passer.



Undlin went to Denver following three years with the Jacksonville Jaguars, starting as a defensive assistant (2009) before being promoted to defensive backs coach (2010-11). He also spent four seasons with the Cleveland Browns as the team's defensive quality control coach (2005-06), secondary/assistant special teams coach (2007) and defensive backs coach (2008). As the defensive backs coach in 2008, the Browns defense finished second in the League with 23 interceptions.

Undlin first entered the NFL with the New England Patriots in 2004 as a defensive assistant, working with the team's secondary. Undlin was part of the Patriots staff that finished with a 14-2 record and defeated the Philadelphia Eagles, 24-21, in Super Bowl XXXIX.

From 1998-99, Undlin first entered the coaching ranks as the line-backers coach at his alma mater, California Lutheran University, before he was promoted to defensive coordinator for three seasons (2000-02). He then joined the Fresno State staff as a graduate assistant (2003) where he coached defensive backs.

Undlin played defensive back at California Lutheran from 1990-94 and registered 12 interceptions, the third-most in school history. In 1993, he was part of a California Lutheran team that finished third in the Southern California Intercollegiate Athletic Conference (SCI-AC) for the first time in school history. A native of Sauk Centre, MN, Undlin and his wife, Amy, have one son, Caden, and two daughters, Brooke and Taylor.



UNDLIN'S BACKGROUND				
YEARS	COACHING BACKGROUND	HEAD COACH		
2021-current	Defensive Passing Game Specialist/Secondary, San Francisco 49ers	Kyle Shanahan		
2020	Defensive Coordinator, Detroit Lions	Darrell Bevell/Matt Patricia		
2015-19	Defensive Backs, Philadelphia Eagles	Doug Pederson/ Pat Shurmur/Chip Kelly		
2013-14	Defensive Backs, Denver Broncos	John Fox		
2012	Defensive Quality Control, Denver Broncos	John Fox		
2010-11	Defensive Backs, Jacksonville Jaguars	Mel Tucker/Jack Del Rio		
2009	Defensive Assistant, Jacksonville Jaguars	Jack Del Rio		
2008	Defensive Backs, Cleveland Browns	Romeo Crennel		
2007	Secondary/Assistant Special Teams , Cleveland Browns	Romeo Crennel		
2005-06	Defensive Quality Control, Cleveland Browns	Romeo Crennel		
2004	Defensive Assistant, New England Patriots	Bill Belichick		
2003	Defensive Backs, Fresno State	Pat Hill		
2000-02	Defensive Coordinator, California Lutheran University	Scott Squires		
1998-99	Linebackers, California Lutheran University	Scott Squires		
1990-94	*Defensive Back, California Lutheran University	Joe Harper		

^{*} Player





WES WELKER

WIDE RECEIVERS

17TH NFL SEASON (12 PLAYING/5 COACHING) × 3RD WITH 49ERS

Wes Welker is in his third season as the 49ers wide receivers coach. He joined San Francisco after spending the previous two years (2017-18) with the Houston Texans as the team's offensive/special teams assistant.

Welker's guidance helped rookie WR Brandon Aiyuk lead the team with 60 receptions for 748 yards and five touchdowns, while rushing for 77 yards and two touchdowns on six carries. His seven total touchdowns are the third-most by a 49ers rookie since 1970 [RB Roger Craig (1983) – 12 touchdowns; RB Earl Cooper (1980) – nine touchdowns]. Aiyuk's 60 receptions and 748 receiving yards ranked second and third, respectively, among rookies in franchise history. WR Deebo Samuel notched 33 receptions for 391 yards and one touchdown.

In 2019, the 49ers receiving corps was led by rookie WR Deebo Samuel, who registered 57 receptions for 802 yards and three touchdowns while also adding 14 carries for 159 yards (11.4 average) and three touchdowns. His 57 receptions and 802 receiving yards each ranked second among all rookies in franchise history. Samuel also became the first wide receiver in franchise history to record three rushing touchdowns in a single season. WR Emmanuel Sanders, who was acquired in a trade prior to Week 8, notched 36 receptions for 502 yards and three touchdowns, while WR Kendrick Bourne tallied 30 receptions for 358 yards and a career-high five touchdowns.

The 2018 Texans finished the season with the fifth-most punt return yards (327) in the NFL and ranked tied for seventh after averaging 24.4 yards per kick return. WR DeAndre Hopkins registered career highs in receptions (115) and receiving yards (1,572) to go along with 11 touchdown receptions. He receiving yardage total ranked second in the NFL as he also averaged 98.3 receiving yards per game.

In his first season on the Texans staff in 2017, Hopkins was named Associated Press First-Team All-Pro for the first time in his career after finishing with 96 receptions for 1,378 yards and a franchise-record 13 touchdowns, making him one of 14 players in NFL history, at that time, to post those numbers in a season and the third-youngest ever to do so. Hopkins finished the season ranked sixth in the NFL in receptions (96), fourth in receiving yards (1,378), first in receiving touchdowns (13), fourth in receiving first downs (69), first in receptions of 25-or-more yards (17) and third in 100-yard receiving games (five).

In 2017, Hopkins (13 receiving touchdowns) and WR Will Fuller V (seven) combined for 20 receiving touchdowns, which was the most by any pair of teammates in the NFL on the season and the most by any pair of teammates in franchise history. The Texans had two receivers with seven-or-more touchdown receptions in a season one other time in franchise history (2008). Fuller V registered 28 receptions for 423 yards (15.1 average) and a single-season career-high seven touchdowns in 10 games. He scored a touchdown on seven of his first 11 receptions of the season. WR Braxton Miller also had a career year with the Texans in 2017, setting career highs in receptions (19), receiving yards (162), receiving average (8.5) and tied his career high in touchdowns (one) in 11 games.



The Texans scored 30-or-more points six times in 2017, which tied the franchise record for the most games with 30-or-more points in a season (2012). Houston also threw for the third-most passing touchdowns in a single season in franchise history (28) and the most completions of 25-or-more yards in a single season in franchise history (38).

Welker played 12 seasons in the NFL with the San Diego Chargers (2004), Miami Dolphins (2004-06), New England Patriots (2007-12), Denver Broncos (2013-14) and St. Louis Rams (2015). He appeared in 175 games (102 starts) and registered 903 receptions for 9,924 yards and 50 touchdowns. On special teams, he returned 183 kickoffs for 4,138 yards (22.6 average) and one touchdown along with 264 punts for 2.584 yards. He also saw action in 13 postseason contests (11 starts) and added 88 receptions for 866 yards and five touchdowns. One of the most decorated undrafted players of all time, Welker was a four-time AP All-Pro [First-Team (2009 & 2011) & Second-Team (2007-08)] honoree, selected to the Pro Bowl five times (2009-13) and led the NFL in receptions three times (2007, 2009 & 2011). He also holds the record for most receptions by an undrafted wide receiver in NFL history (903) to go along with 9,924 career receiving yards and 50 career receiving touchdowns. Welker appeared in three Super Bowls (XLII, XLVI & XLVIII) throughout his career and registered 26 receptions for 247 yards.

Welker was selected to the Pro Bowl or All-Pro Team in every season with the Patriots. He holds numerous franchise records for New England, including the five highest single-season reception totals in Patriots history (2007-09 & 2011-12) and the franchise record for receiving yards in a season (1,569 in 2011). Additionally, he holds the franchise records for most receptions in a single game (16), most receiving yards in a single game (217), longest reception (99 yards) and most career receptions (672). Welker was the first player in NFL history to put together five seasons with 100-or-more receptions and is still the only player in NFL history with five years with 110-or-more receptions.



 $- \times \times \times \times$

From 2004-06, Welker put up the second most all-purpose yards (6,216) in NFL history in a player's first three seasons, trailing only Gale Sayers, and still holds the Dolphins all-time records for total kickoff returns (166), kickoff return yardage (3,756) and total punt returns (127). Welker spent the 2013 and 2014 seasons with the Broncos, where he participated in his third Super Bowl, and then played eight games for the Rams in 2015 before retiring from the NFL.

Welker attended Texas Tech University where he registered 259 receptions for 3,019 yards and 21 touchdowns to go along with 79 rushes for 456 yards and two touchdowns. As a punt returner, he scored eight touchdowns in his college career, which was tied for the NCAA record. In 2003, Welker won the Mosi Tatupu Award, given annually to the best special teams player in college football, and was named to the Sports Illustrated All-Decade Team as a punt returner. Welker and his wife, Anna, have two children: son, Carter, and daughter, Caroline.

WELKER'S BACKGROUND				
YEARS	COACHING BACKGROUND	HEAD COACH		
2019-current	Wide Receivers, San Francisco 49ers	Kyle Shanahan		
2017-18	Offensive/Special Teams Assistant, Houston Texans	Bill O'Brien		
2015	*Wide Receiver, St. Louis Rams	Jeff Fisher		
2013-14	*Wide Receiver, Denver Broncos	John Fox		
2007-12	*Wide Receiver, New England Patriots	Bill Belichick		
2004-06	*Wide Receiver, Miami Dolphins	Nick Saban/Jim Bates/Dave Wannstedt		
2004	*Wide Receiver, San Diego Chargers	Marty Schottenheimer		
2000-03	*Wide Receiver, Texas Tech University	Mike Leach		

^{*}Player





ZACH YENSER

ASSISTANT OFFENSIVE LINE

3RD NFL SEASON × 3RD WITH 49ERS

Zach Yenser is in his third season as the 49ers assistant offensive line coach. He joined San Francisco after spending three of the previous four seasons (2015-17) as the run game coordinator/offensive line coach at the University of Kansas. Yenser spent the 2018 season as an offensive quality control coach at Southern Methodist University.

In 2020, the 49ers offensive line was anchored by All-Pro T Trent Williams, who named to his eighth Pro Bowl, and G Laken Tomlinson, who started all 16 games. The 49ers offense averaged 370.1 yards per game (118.1 rushing yards; 252.1 passing yards) and ranked tied for 10th in the NFL with 19 rushing touchdowns.

In 2019, while working with offensive line coach John Benton, the 49ers offensive line showcased their toughness and depth throughout the season. San Francisco's offense ranked second in the NFL in rushing yards per game (144.1) and fourth in the NFL in total offense (381.1 yard per game). The 144.1 rushing yards per game were the fourth-most by the team since 1990. The offense also had three players rush for over 500 yards for just the second time in franchise history and first time since 1954. The team success on the ground continued in the postseason, as the 49ers offense rushed for an average of 204.0 yards per game. The offensive line faced its share of adversity, as four different starters along the line missed time due to injury, but newcomers OL Daniel Brunskill, OL Ben Garland and rookie OL Justin Skule each stepped in at different points throughout the season.

In 2017 at the University of Kansas, the Jayhawks averaged 102.6 rushing yards per game and finished with 11 touchdowns on the ground under Yenser's leadership. In 2016, his second season at KU, his unit paved the way for an average of 119.1 rushing yards per game and 11 touchdowns, while RB Ke'aun Kinner rushed for 738 yards and three touchdowns on 140 carries (5.3 average). Kansas finished the 2015 season averaging 112.9 rushing yards per game and finished with 10 rushing touchdowns.

Prior to his time at Kansas, Yenser spent two seasons (2013-14) as the offensive line coach at the University of California. In 2014, the Bears registered single-season records for passing yards (4,152), passing touchdowns (37), average total yards per game (495.2) and passing first downs (188). Yenser developed sophomore OL Chris Borrayo into Honorable Mention All-Pac-12 honors.

In 2013, Cal's offense finished the regular season ranked third in the Pac-12, averaging 331.4 yards per game. The 5,443 yards of total offense by the Bears was the third-highest in school history and its 453.6 average yards per game ranked fourth all-time. Over the team's final five games of the season, the Bears averaged 37.8 more rushing yards per game than it had the first seven games.



Before arriving at Cal, Yenser spent three seasons at Louisiana Tech University, first as a graduate assistant working with the offensive line (2010-11), followed by one season (2012) as the team's assistant offensive line coach. In 2012, Louisiana Tech finished with a 9-3 record and led the NCAA in both points per game (51.5) and total offense (577.9 yards per game) in addition to ranking third in passing yards per game (350.8). Yenser helped three players earn First-Team All-WAC honors during his three seasons at Louisiana Tech, with OL Stephen Warner earning the recognition twice (2011-12) and OL Kris Cavitt (2011) and OL Jordan Mills (2012) each being named First-Team once. OL Oscar Johnson and OL Kevin Sia added Second-Team All-WAC honors in 2012.

In 2009, Yenser was an assistant coach at Colquitt County (Norman Park, GA) High School, where he helped guide the Packers to an 11-3 record and an appearance in the Georgia 5-A state semifinals. The year prior, he was as an offensive line coach at Henderson State University.

Yenser began his coaching career as a graduate assistant at Troy University in 2007, working with the offensive line and special teams. He helped the Trojans earn a share of the Sun Belt Conference title with an 8-4 record. The Trojans led the Sun Belt in both points per game (34.0) and yards per game (452.8).

A native of Fort Mitchell, KY, Yenser was a four-year starter as an offensive lineman at Troy (2003-06). He appeared in 42 consecutive games during his career as he helped the Trojans win the Sun Belt Conference and the New Orleans Bowl as a senior in 2006 when he was a team captain and First-Team All-Sun Belt selection. He graduated from the school with a bachelor's degree in communication and fine arts in 2007 and later earned his master's degree in science with a concentration in sports performance from Louisiana Tech in 2012. He and his wife, Beth, have two sons: Graham and Max.





YENSER'S BACKGROUND				
YEARS	COACHING BACKGROUND	HEAD COACH		
2019-current	Assistant Offensive Line, San Francisco 49ers	Kyle Shanahan		
2018	Offensive Quality Control, Southern Methodist University	Sonny Dykes		
2015-17	Offensive Line/Run Game Coordinator, University of Kansas	David Beaty		
2013-14	Offensive Line, University of California	Sonny Dykes		
2012	Assistant Offensive Line, Louisiana Tech University	Sonny Dykes		
2010-11	Graduate Assistant, Louisiana Tech University	Sonny Dykes		
2009	Assistant Coach, Colquitt County (Norman Park, GA) High School	Rush Propst		
2008	Offensive Line, Henderson State University	Scott Maxfield		
2007	Graduate Assistant, Troy University	Larry Blakeney		
2003-06	*Center, Troy University	Larry Blakeney		
2002	*Center, East Tennessee State University	Paul Hamilton		

^{*}Player







NICK KRAY

CHIEF OF STAFF/COACHING

5TH NFL SEASON × 5TH WITH 49ERS

Nick Kray is in his fifth season with the 49ers and first as the chief of staff/coaching. He spent the previous four seasons (2017-20) as the 49ers administrative assistant to the head coach.

Kray joined San Francisco after serving as the assistant director of football operations at North Carolina State University for two seasons (2015-16). Prior to his time at NC State, Kray was director of football operations and player development at Ball State University in 2014.

Kray has also spent time as director of football operations at Yale University (2012-13), as an offensive and special teams assistant at Villanova (2010-11) and as the defensive ends and defensive quality control coach at Eastern Illinois (2008-09).

A native of Glendale Heights, IL, Kray played collegiately as a defensive lineman at Eastern Illinois University where he was a member of two Ohio Valley Conference championship squads and three Football Championship Subdivision playoff teams while serving as a team captain in 2006 and 2007.



PATRICK HAGEDORN

ASSISTANT TO THE HEAD COACH

5TH NFL SFASON × 5TH WITH 49FRS

Patrick Hagedorn is in his fifth season with the 49ers and first as the assistant to the head coach. He spent the previous four seasons (2017-20) as the 49ers assistant to the coaching staff.

Hagedorn joined San Francisco after serving as the director of football operations at Elon University for two seasons (2015-16). Prior to his time at Elon, he was the graduate assistant for operations and recruiting at Ball State University.

Hagedorn also worked as an undergraduate student football manager while attending Ball State (2012-2013).

A native of Tell City, IN, Hagedorn graduated from Ball State with a degree in sport administration.



 \times \times \times \times \times

SAN FRANCISCO 49ERS PRONUNCIATION GUIDE					
<u>PLAYERS</u>	<u>PRONUNCIATION</u>	<u>PLAYERS</u>	PRONUNCIATION	<u>COACHES</u>	<u>PRONUNCIATION</u>
Brandon Aiyuk	EYE-yook	Raheem Mostert	MOZE-tert	Brian Fleury	FLURRY
Azeez Al-Shaair	uh-ZEEZ, all-SHY-urr	Kai Nacua	nuh-K00-uh	Chris Foerster	FURR-stir
River Cracraft	CRAY-craft	MyCole Pruitt	my-COLE	Kris Kocurek	KO-SIR-ick
Samson Ebukam	EH-boo-kahm	Justin Skule	SK00L		
Robbie Gould	GOLD	Kentavius Street	ken-TAY-vee-us		
JaMycal Hasty	juh-MY-kuhl	Jaquiski Tartt	juh-KWAH-skee		
Talanoa Hufanga	tal-uh-NOE-uh, who-FAWN-guh	Ambry Thomas	AM-bree		
Jalen Hurd	JAY-len	Nsimba Webster	sim-buh		
Kyle Juszczyk	Y00Z-check	K'Waun Williams	KAY-wahn		
Senio Kelemete	SENN-ee-oh, KEL-uh-MEH-tay	Tavon Wilson	TAY-von		
Javon Kinlaw	juh-VONN	Mitch Wishnowsky	wish-NOW-ski		
Deommodore Len	oir dee-AH-mo-door, luh-NOOR	Charlie Woerner	WER-ner		
Tarvarius Moore	tarr-VEAR-ee-us				



ALL-TIME COACHES

ALBERT, Frank C., (Frankie) - (Stanford)

Head Coach - 1956-58

Assistant/Backfield Tutor - 1955

ALSMAN, Ed - (Washington)

Special Teams - 1976-77

ANDERSON, Roy – (Howard)

Assistant Defensive Backs - 2016

ATKINS, Bill - (Auburn)

Defensive Secondary - 1976

ATTAWAY, Jerry – (Sacramento State)

Physical Development Coordinator - 1983-2004

AUSTIN, Miles – (Monmouth)

Offensive Quality Control - 2019

AZZINARO, Jerry - (American International)

Defensive Line – 2016

BANASZEK, Cas - (Northwestern)

Assistant Offensive Line - 1981

BARNES, Michael - (New York-Cortland)

Strength Development - 1994-2000

BARRY, Butch - (Central Michigan)

Assistant Offensive Line - 2021-Current

BARRY, Joe - (Southern California)

Defensive Quality Control - 2000

BATTA, Tom - (Kent State)

Tight Ends - 1999-2002

BEAKE, Chris – (Air Force)

Offensive Assistant - 2010

Offensive Assistant - 2003

Defensive Assistant - 2000-02

Defensive Quality Control - 1999

BEARD. Ed - (Tennessee)

Linebackers – 1974–77

Special Teams/Asst. Linebackers - 1973

BENGSTON, Phil - (Minnesota)

Defensive Coach - 1951-58

BENTON, John – (Colorado State)

Offensive Line – 2017–20

BETTCHER, James - (St. Francis (IN))

Senior Defensive Assistant/Running Game Specialist

- 2021-Current

BIBLE, Dana - (Cincinnati)

Senior Analyst - 2016

BICKNELL, Bob - (Boston College)

Wide Receivers – 2016

BOARD, Dwaine - (North Carolina A&T)

Defensive Line - 1994-2002

Defensive Line Asst. - 1990-93

BOLDIN, D.J. – (Wake Forest)

Offensive Assistant - 2014-15

BOWDEN, Joe – (Oklahoma)

Inside Linebackers - 2016

BROOKS, Rich - (Oregon State)

Special Teams/Defensive Backs - 1974-75

BROWN, Greg - (UTEP)

Defensive Backs - 1999

BROWN, Ray - (Arkansas State)

Assistant Offensive Line – 2010

BROWN, Scott - (Adams State)

Defensive Line - 2015

BULLOCKS, Daniel – (Nebraska)

Assistant Defensive Backs - 2017-2018

Safeties - 2019-Current

CARLISLE, Duane – (Maryland)

Strength & Conditioning - 2008-10

Asst. Strength & Conditioning - 2005-07

CARR, Jimmy - (Morris Harvey)

Defensive Backs - 1978

CARROLL, Pete - (Pacific)

Defensive Coordinator - 1995-96

CAVANAUGH, Matt - (Pittsburgh)

Quarterbacks - 1996

CHRISTIAN, Jamie – (Central Washington)

Defensive Quality Control - 2003-04

CHRISTIANSEN, Jack - (Colorado State)

Head Coach - 1963-67

Defensive Backs – 1959–63

CHRISTIANSON, Michael - (Western Oregon)

Offensive Ast./Coord. Football Technology – 2012

Coord. Football Information/Quality Control - 2011

CHRISTOFF, A. J. - (Idaho)

Secondary - 2005

CHRYST, GEEP – (Princeton)

Offensive Coordinator - 2015

Quarterbacks - 2011-14

CIGNETTI, Frank - (Indiana University (PA))

Quarterbacks - 2007

CLARK, Monte - (Southern California)

Head Coach - 1976

CLAY, Michael - (Oregon)

Assistant Special Teams - 2016, 2018-20

Assistant Strength & Conditioning – 2017

COLCHICO, Dan - (San Jose State)

Assistant Coach - 1967

COSLET, Bruce - (Pacific)

Tight Ends - 1980

COZZETTO, Dan - (Idaho)

Tight Ends - 2004

CURRY, Ronald - (North Carolina)

Wide Receivers - 2015

Offensive Assistant - 2013-14

DAHLEN, Neal - (San Jose State)

Coaching Administrator - 1979-95

DAVID, Jim - (Colorado State)

Defensive Backs - 1964-66

DAVIS, Billy - (Cincinnati)

Defensive Coordinator – 2005–06

DAVIS, Reggie - (Washington)

Offensive Line – 2014 Tight Ends - 2011-13

DAY, Ryan - (New Hampshire)

Quarterbacks - 2016

DAY, Shane – (Kansas State)

Quality Control - 2007-09

Quarterbacks - 2019-20

DEHAVEN, Bruce - (Southwestern College)

Special Teams - 2000-02

DONATELL, Ed - (Glenville State)

Secondary - 2011-14

DREVNO, Tim - (Cal State Fullerton)

Offensive Line – 2011–13

DUNCAN, Mark - (Denver)

Defensive Backs - 1955-62 **EMANUEL**, Gary – (Plymouth State)

Defensive Line - 2005-06

EMBREE, Jon - (Colorado)

Assistant Head Coach/Tight Ends - 2017-Current

EMBREE, Taylor – (UCLA)

Offensive Quality Control - 2017-19

ENGRAM, Bobby – (Penn State)

Offensive Assistant -2011

ENRIGHT, Dick - (Southern California)

Offensive Line – 1976 ERBER, Lew - (Montana State)

Blocking/Kicking – 1975

ERDELATZ, Eddie – (St. Mary's) Assistant - 1948-49

ERICKSON, Dennis - (Montana State)

Head Coach - 2003-04

EVEREST, AI – (Southern Methodist)

Special Teams Coordinator - 2007-09

EVERO, Ejiro – (UC-Davis)

Defensive Assistant - 2014-15

Offensive Assistant - 2012-13

Quality Control - 2011

FANGIO, Vic – (East Stroudsburg)

Defensive Coordinator - 2011-14

FIPP, Dave – (Arizona)

Assistant Special Teams - 2008-10

FISHER, Jeff - (Southern California)

Defensive Backs – 1992–93 FLAHERTY, Pat – (East Stroudsburg)

Offensive Line – 2016

FLEURY, Brian - (Towson)

Offensive Quality Control - 2020-Current

Defensive Quality Control - 2019

FLOWERS, Richmond - (Duke)

Offensive Assistant - 2014

FOERSTER, Chris - (Colorado State)

Offensive Line – 2021 – Current

Assistant Offensive Line - 2020

Offensive Line - 2015

Offensive Line - 2008-09

FRANKLIN, Aubrayo – (Tennessee)

Defensive Assistant - 2015

FRANKLIN, Chet - (Utah)

Defensive Backs - 1974 Special Teams - 1971-73

GANSZ, Frank - (Navy)

Special Teams - 1978

GASE, Adam - (Michigan State) Offensive Assistant - 2008

GERHART, Doug - (Occidental)

Quarterbacks/Running Backs - 1977

Quarterbacks/Receivers - 1976 GIDDINGS, Mike - (California)

Linebackers - 1968-73

GREEN, Dennis – (lowa) Receivers - 1986-88

Receivers/Special Teams - 1979 GRUDEN, Jon - (Dayton)

Offensive Quality Control - 1990

HACKETT, Paul – (UC Davis)

Quarterbacks/Receivers - 1983-85 HAFLEY, Jeff - (Siena)

Defensive Backs – 2016–18 HAMILTON, Pep – (Howard)

HANSEN, Peter- (Arizona)

Offensive Assistant/Quarterbacks coach - 2006

HANKERSON, Leonard - (Miami)

Offensive Quality Control - 2021-Current

Defensive Assistant/Outside Linebackers - 2013 Defensive Assistant/Quality Control – 2011–12

HARBAUGH, Jim - (Michigan)

Head Coach - 2011-14

HARPER, Matthew - (Oregon) Assistant Special Teams – 2021–Current

HARRIS, Al – (Arizona State)

Pass Rush Specialist - 2009-10 HARRIS, Bishop - (North Carolina College)

Running Backs - 2005-07

HART, Tommy - (Morris Brown) Defensive Assistant - 1983-1991

HAYES-STOKER, Andrew - (Texas Christian)

Defensive Quality Control – 2021–Current

HECKER, Norb - (Baldwin-Wallace) Linebackers - 1980-86

Defensive Backs - 1979

HEINRICH, Don – (Washington) Quarterbacks/Receivers - 1974-75

Defensive Secondary – 1971–73

2021 MEDIA GUIDE 107 SAN FRANCISCO 49ERS



ALL-TIME COACHES

HENRY, Adam - (McNeese State)

Wide Receivers – 2015

HICKEY, W., Howard "Red" - (Arkansas)

Head Coach - 1959-63

Offensive Backs/Ends - 1955-58

HIGHTOWER, Richard – (Texas)

Special Teams Coordinator - 2017-Current

Assistant Special Teams – 2015

HILL, Jaime - (San Francisco State)

Defensive Quality Control - 1997-98

HOENER, Pete – (Bradley)

Tight Ends – 2005–10

HOLLAND, Johnny – (Texas A&M)

Linebackers - 2021-Current

Run Game Specialist/Outside Linebackers - 2018-20

Linebackers - 2017

HOLLWAY, Bob - (Michigan)

Defensive Line - 1975

HOLMGREN, Mike – (Southern California)

Offensive Coordinator/Quarterbacks - 1989-91

Quarterbacks - 1986-88

HOLMOE, Tom – (Brigham Young)

Defensive Backs – 1994–95

HOLOVAK, Mike - (Boston College)

Offensive Backfield - 1969

HOSTLER, Jim - (Indiana, PA)

Quarterbacks - 2005-06

Offensive Coordinator - 2007

HUGHES, Ed – (Tulsa)

Chief of Offense/Backs - 1968-70

JACKSON, Carl - (Prairie View A&M)

Running Backs - 1992-96

JACKSON, Greg - (Lousiana State)

Assistant Secondary - 2011-14

JACKSON, Milt - (Tulsa)

Special Teams/Wide Receivers - 1980-82

JOHNSON, Bill – (Tyler JC)

Chief of Offense – 1955–67 JOHNSON, Brian – (Lousiana State)

Strength & Conditioning Assistant – 2015–16 JOHNSON, Marquis - (Prairie View A&M)

Assistant Strength & Conditioning - 2017-18

JOHNSON, Mike - (Akron)

Offensive Coordinator - 2010

Quarterbacks - 2009-10

JOHNSON, Taylor - (UC-Davis)

Strength & Conditioning Assistant – 2015–16

JONES, Terrell – (San Jose State)

Strength Development Coordinator - 2000-04

JOSEPH, Vance - (Colorado)

Secondary Assistant - 2005-10

KELLY, Chip – (New Hampshire) Head Coach – 2016

KIFFIN, Chris - (Colorado State)

Pass Rush Specialist - 2018-19

KIRKSEY, Larry - (Eastern Kentucky)

Receivers - 1994-99

KNAPP, Greg - (Sacramento State)

Offensive Coordinator - 2001-03

Quarterbacks - 1998-2000

Offensive Quality Control - 1995-97

KOCUREK. Kris – (Texas Tech)

Defensive Line - 2019-Current

KUBIAK, Gary - (Texas A&M)

Quarterbacks - 1994

KUBIAK, Klay - (Colorado State)

Defensive Quality Control – 2021–Current

KWAN, Stan - (San Diego State)

Assistant Special Teams - 2017-20

LaFLEUR, Mike - (Elmhurst)

Passing Game Coordinator – 2019–20

Wide Receivers/Passing Game Coordinator - 2018

Wide Receivers/Passing Game Specialist – 2017

LAPPANO, Tim – (Idaho)

Running Backs - 2003-04

LAVAN, AI - (Colorado State)

Running Backs - 1989-90

LAWSON, Jim - (Stanford)

Assistant - 1946-54

LEAVITT, Jim - (Missouri)

Linebackers – 2011–14

LEGGETT, Earl - (Louisiana State)

Defensive Line - 1978

LEWIS, Sherman - (Michigan State)

Receivers - 1989-91

Running Backs - 1983-88

LEWIS, Tim - (Pittsburgh)

Secondary – 2015

LITTLE, Steve - (lowa State)

Physical Development Asst. - 1993

LOGAN, Steve - (Tulsa)

Quarterbacks - 2015

LOMBARDI, Mick - (Fordham)

Offensive Quality Control - 2016

Defensive Assistant - 2015

Offensive Assistant - 2014

LOWRY, Alan - (Texas)

Special Teams - 1992-95

LUKABU, Tem - (Colgate)

Defensive Quality Control - 2016-17

LYNN, Johnnie – (UCLA)

Special Asst. to Head Coach/Secondary - 2009-10

Secondary – 2006–08

Defensive Backs - 1996 LYNN, Ron - (Mount Union)

Secondary – 2004

MAC DUFF, Larry – (Oklahoma)

Special Teams Coordinator – 2003–06

MANGIN, August - (Louisiana State)

Special Teams Quality Control - 2021-Current

MANGINI, Eric – (Wesleyan)

Defensive Coordinator - 2015

Tight Ends – 2014

Senior Offensive Consultant - 2013

MANUSKY, Greg (Colgate)

Defensive Coordinator - 2007-10

MARIUCCI, Steve - (Northern Michigan)

Head Coach - 1997-02

MARSHALL, John - (Washington State)

Defensive Coordinator - 1997-98

Linebackers - 1994-96

Defensive Line - 1989-93 MARTZ, Mike - (Fresno State)

Offensive Coordinator - 2008

MATTHEWS, Billie - (Southern)

Running Backs – 1979–82 MAXIE, Brett - (Texas Southern)

Secondary - 2002-03

Assistant Secondary - 2000-01

Defensive Assistant - 1999

McADOO, Ben - (Indiana, PA) Assistant Offensive Line/Quality Control - 2005

McCARTHY, Mike - (Baker)

Offensive Coordinator - 2005

McCARTNEY, T.C. – (Lousiana State) Offensive Assistant – 2015, 2017–18

McCULLEY, Pete – (Louisiana Tech) Head Coach - 1978

McDANIEL, Mike - (Yale)

Offensive Coordinator – 2021–Current

Run Game Coordinator - 2018-20

Run Game Specialist - 2017

McGAUGHEY, JR., Thomas – (Houston) Special Teams Coordinator - 2015

McKITTRICK, Bobb - (Oregon State)

Offensive Line - 1979-99

McMACKIN, Greg - (Southern Oregon)

Associate Head Coach/Linebackers - 2003-04

McPHERSON, Bill - (Santa Clara)

Linebackers/Defensive Line/

Defensive Coordinator/Asst. Head

Coach/Defensive Asst. - 1979-98

MEYER, Ken – (Denison)

Head Coach - 1977

Offensive Backfield - 1968

MICHAEL, Jason - (Western Kentucky)

Quarterbacks - 2010

Offensive Assistant - 2009-10

MILLER, Burnie - (Wofford)

Defensive Backs - 1970

MODKINS, Curtis – (Texas Christian)

Offensive Coordinator - 2016

MORA, Jim - (Washington)

Defensive Coordinator - 1999-2003

Defensive Backs - 1997-98 MORNHINWEG, Marty - (Montana)

Offensive Coordinator – Quarterbacks – 1997–98

MORRIS, Pat - (Southern California) Offensive Line - 1999-03

Tight Ends/Assistant Offensive Line – 1997–98 MORTON, John - (Western Michigan)

Wide Receivers - 2011-14 MUDD, Howard - (Hillsdale)

Offensive Line - 1977

MYERS, Jack - (UCLA)

Assistant - 1963

NATHAN, Tony – (Alabama) Running Backs – 2008

NIXON, Jeff - (Penn State)

Tight Ends - 2016

NOLAN, Dick - (Maryland) Head Coach - 1968-75

NOLAN, Mike - (Oregon)

Head Coach – 2005–08 NORI, Mark (Boston College)

Offensive Assistant/Offensive Line - 2007

O'CONNELL, Kevin - (San Diego State)

Special Projects – 2016

O'CONNOR, Fred - (East Stroudsburg State)

Head Coach (final seven games) - 1978 Offensive Coordinator - 1978

O'NEIL, Jim - (Towson)

Defensive Coordinator - 2016

ODEN, Tony - (Baldwin-Wallace)

Defensive Backs/Cornerbacks – 2020

OGHOBAASE, Vince - (Duke) Assistant Defensive Line - 2016-17

OLSON, Greg – (Central Washington) Quarterbacks - 2001

OLSON, Rich - (Washington State)

Quarterbacks - 2004 PARIANI, Brian - (UCLA)

Offensive Coaches Assistant - 1992-94 PARKER, Johnny - (Mississippi)

Strength and Conditioning – 2005–07 PELINI, Mark (Bo) - (Ohio State)

Defensive Assistant - 1994-96 PENDERGAST, Clancy - (Arizona)

SAN FRANCISCO 49ERS

Linebackers – 2015

2021 MEDIA GUIDE 108



ALL-TIME COACHES

PERRY, Dustin - (Western Michigan)

Head Strength & Conditioning - 2019-Current Assistant Strength & Conditioning - 2017-18

PERRY, Joe – (Compton JC)

Kicking/Game Scout - 1968-69

PETERS, Floyd - (San Francisco State)

Defensive Line - 1976-77

QUINN, Dan - (Salisbury State)

Defensive Line – 2003–04

Defensive Quality Control - 2001-02

RADAKOVICH, Dan - (Penn State)

Defensive Coordinator/Linebackers - 1978

RATHMAN, Tom - (Nebraska)

Running Backs - 2009-16

Running Backs - 1997-2002

Running Backs/Tight Ends Asst. - 1996

RAYE, Jimmy – (Michigan State)

Offensive Coordinator - 2009-10

Receivers - 1977

REESE, Floyd - (UCLA)

Strength & Conditioning – 1978

RHODES, Ray - (Tulsa) Defensive Coordinator - 1994

Defensive Backs - 1983-91

Asst. Defensive Backs - 1981-82

ROBINSON, Willy - (Fresno State)

Defensive Coordinator - 2004

RODGERS, Jeff - (North Texas)

Special Teams Assistant - 2003-07

ROMAN, Greg - (John Carroll)

Offensive Coordinator - 2011-14

RUFFO, AI - (Santa Clara)

Assistant Coach - 1946-47

RUTENBERG, Mike - (Cornell)

Passing Game Specialist - 2020

RYANS, DeMeco – (Alabama)

Defensive Coordinator - 2021-Current

Inside Linebackers - 2018-20

Defensive Quality Control - 2017

SALEH, Robert - (Northern Michigan)

Defensive Coordinator - 2017-20

SCANGARELLO, Rich - (Sacramento State)

Quarterbacks - 2021-Current

Quarterbacks - 2017-18

SCHMIDT, Kurt - (Wisconsin-Lacrosse)

Strength, Conditioning & Nutrition Asst. -2013-16

SCHOLZ, Dave - (Wisconsin-Milwaukee)

Strength, Nutrition & Conditioning Asst. - 2012

SCHOTTHENHEIMER, Kurt – (Miami)

Special Teams Coordinator – 2010

SCOLA, Joe – (Dartmouth)

Offensive Assistant - 2015

SCOVIL, Doug - (Pacific)

Offensive Backs - 1971-75

Special Teams - 1970

SEELY, Brad - (South Dakota State)

Asst. HC/Special Teams Coordinator - 2011-14

SEIFERT, George – (Utah)

Head Coach - 1989-96

Defensive Coordinator - 1983-88

Secondary - 1980-82

SHANAHAN, Kyle - (Texas)

Head Coach - 2017-Current

SHANAHAN, Mike - (Eastern Illinois)

Offensive Coordinator/Quarterbacks - 1992-94

SHAW, Bob - (Ohio State)

Assistant Coach - 1959

SHAW, Lawrence "Buck" - (Notre Dame)

Head Coach - 1946-54

SHERMAN, Ray - (Fresno State)

Receivers - 1992-93

Running Backs - 1991

SHOFNER, Jim – (Texas Christian)

Defensive Backs - 1977

Receivers/Quarterbacks - 1970-73

Defensive Backs - 1967-69

SIMMONS, AI - (Cal State-Hayward)

Secondary - 2004

Assistant Secondary - 2003

SINGLETARY, Mike - (Baylor)

Head Coach - 2009-10

Assistant Head Coach/Linebackers - 2005-08

SINGLETARY, Vantz - (Kansas State)

Inside Linebackers - 2009-10

SLOWIK, Bobby - (Michigan Tech)

Offensive Passing Game Specialist - 2021-Current

Offensive Assistant - 2019-20

Defensive Quality Control - 2017-18

SMITH, Gregg - (Idaho)

Assistant Head Coach/Offensive Line - 2004

Assistant Head Coach/Tight Ends - 2003

SMITH, Richard - (Fresno State)

Linebackers - 1997-02

SMITH, Tracy - (Lousiana State)

Special Teams Assistant - 2012-14

SOLARI, Mike - (San Diego State)

Offensive Line - 2010-2014

Tight Ends/Asst. Offensive Line - 1992-96

SOWERS, Katie – (Central Missouri)

Offensive Assistant - 2018-20

Seasonal Offensive Assistant - 2017

SPARANO, Tony - (New Haven)

Tight Ends – 2015

SPAVITAL, Jim - (Oklahoma State)

Running Backs - 1976

STANFEL, Dick - (San Francisco)

Offensive Coordinator/Offensive Line - 1971-75

STECKEL, Les - (Kansas)

Receivers - 1978

STENAVICH, Adam - (Michigan)

Assistant Offensive Line - 2017-18

STEWART, George – (Arkansas)

Receivers - 2000-02

Special Teams Coordinator - 1996-99

STILES, Lynn - (Utah)

Special Teams/TEs/Offensive Line Asst. - 1987-91

STRADER, Norman P., "Red" - (St. Mary's)

Head Coach - 1955

Asst. Coach/Chief Scout - 1952

STUDLEY, Chuck - (Illinois)

Defensive Coordinator - 1979-82

SUGARMAN, Andy - (California) Offensive Assistant - 2000-02

Offensive Quality Control - 1998-99

SULLIVAN, Jerry – (Florida State)

Wide Receivers/Senior Assistant - 2005-10

SWARTZ, Scott – (San Jose State)

Offensive Quality Control - 2004

SWINTON II, Derius - (Hampton)

Special Teams Coordinator - 2016

TALLEY, Robert - (Boston University) Special Assistant to the Head Coach - 2005-2006

TAPP, Darryl – (Virginia Tech)

Assistant Defensive Line - 2021-Current

TARVER, Jason - (Santa Clara)

Senior Defensive Assistant - 2017

Outside Linebackers - 2016

Senior Defensive Assistant/Linebackers - 2015

Outside Linebackers - 2009-10

Defensive Asst./Outside Linebackers - 2005-08

Assistant Running Backs/Offensive Assistant - 2004

Offensive Quality Control – 2001–03

TAYLOR, Chuck - (Stanford)

Assistant Coach - 1950

TITTLE, Y.A. - (Louisiana State)

Offensive Consultant - 1965-69

TOLBERT, Kevin - (Navy) Assistant Strength and Conditioning - 2011-14

TOLLNER, Ted - (Cal Poly SLO)

Quarterbacks/Assistant to Head Coach - 2008 Offensive Assistant - 2007

Offensive Coordinator - 2004

Quarterbacks - 2002-03

TOMEY, Dick - (DePauw)

Defensive Assistant - 2003

TOMSULA, Jim (Catawba)

Head Coach - 2015

Defensive Line - 2007-14

Interim Head Coach - 2010 TRESTMAN, Marc - (Minnesota)

Offensive Coordinator - 1995-96

TURNER, Norv - (Oregon)

Offensive Coordinator - 2006 TURNER JR., Robert - (Indiana State)

Running Backs – 2017–Current **UNDLIN, Cory – (California Lutheran)** Defensive Passing Game Specialist/Secondary -

2021-Current

UYEYAMA, Mark - (Utah)

Director of Human Performance - 2015-16

Head Strength & Conditioning - 2011-14

Asst. Strength & Conditioning - 2008-10

VERMEIL, AI - (Utah State) Strength & Conditioning - 1979-82

VETRANO, Joe – (Southern Mississippi)

Assistant Coach/Chief Scout - 1953-56

VON APPEN, Fred – (Linfield)

Defensive Line - 1987-88 Special Teams/Asst. Offensive Line/TE - 1983-86

VORIS, Dick - (San Jose State)

Assistant Coach - 1963-67

WALSH, Bill - (San Jose State) Asst. to Coaching Staff - 1996

Head Coach - 1979-88

WARHOP, George - (Cincinnati)

Offensive Line - 2005-09 WELKER, Wes - (Texas Tech)

Wide Receivers - 2019-Current

WHITE, Mike - (California)

Administrative Asst./Offensive Line - 1978-79

WHITECOTTON, Aaron - (UNC Charlotte) Assistant Defensive Line - 2020

WILSON, Billy - (San Jose State)

Offensive End Coach - 1964-67 Assistant Coach - 1961-62

WIGGIN, Paul - (Stanford)

Defensive Coordinator/Line - 1974 Defensive Line - 1968-73 WOLFORD, Eric - (Kansas State)

Asssistant Offensive Line - 2015-16 WOODS, Joe - (Illinois State)

Defensive Backs/Passing Game Coordinator - 2019



- x x x x x

ALL-TIME COACHES

WRIGHT, Eric - (Missouri)

Defensive Backs Assistant – 1991–93

WRIGHT, Ray - (Duke)

Head Strength & Conditioning – 2017–18
WULFF, PAUL – (Washington State)

Senior Offensive Assistant – 2012–13

WYCHE, Sam - (Furman)

Quarterbacks - 1979-82

YARBER, Eric – (Idaho)

Wide Receivers – 2003–04 YENSER, Zach – (Troy)

Assistant Offensive Line – 2019–Current

YOUNG, David - (Idaho)

Strength & Conditioning Assistant – 2015–16 **ZEMAN, Bob – (Wisconsin)**

Linebackers – 1989–93

ZGONINA, Jeff – (Purdue) Defensive Line – 2017–18

ZWAHLEN, Ernie – (Oregon State)

Offensive Line – 1968–70







ADAM PETERS

ASSISTANT GENERAL MANAGER

19TH NFL SEASON × 5TH WITH 49ERS

Adam Peters is in his 19th season in the NFL and first as the 49ers assistant general manager. Previously, Peters spent four seasons as vice president of player personnel for the 49ers. He joined San Francisco after spending eight seasons (2009-16) with the Denver Broncos.

In 2016, Peters was named the Broncos director of college scouting after spending two seasons as the team's assistant director of college scouting (2014-15). Peters spent three years as a national scout (2011-13) after originally joining the Broncos as a regional scout in 2009.

As a member of Denver's personnel department, Peters helped the team acquire 27 players through the draft and college free agency that were vital members of the Super Bowl 50 championship roster.

Peters joined the Broncos after spending six years (2003-08) with the New England Patriots. In his first two seasons with the Patriots as a scouting assistant, he was a part of two Super Bowl championship teams (XXXVIII in 2003 and XXXIX in 2004). In 2005, Peters handled pro scouting duties for the team before serving as an area scout in his final three seasons (2006-08) with the Patriots.

Prior to the NFL, Peters spent one season (2002) as a football operations graduate assistant at UCLA after playing defensive end for the Bruins from 1999-2001. He transferred to UCLA from West Valley Junior College (Saratoga, CA), where he played tight end for two seasons (1997-98) and earned all-conference honors.

A native of Cupertino, CA, Peters attended Monta Visa High School where he was a two-sport standout in football and baseball during his prep career. Peters is married to his wife, Jennifer, and the couple has two daughters, Alexandra and Emilia.







ETHAN WAUGH

VICE PRESIDENT OF PLAYER PERSONNEL

18TH NFL SEASON × 18TH WITH 49ERS

Ethan Waugh is in his 18th year with the 49ers and first as the vice president of player personnel. In his role, Waugh oversees the college and pro scouting staff and the daily operations of the department

Waugh served as the college scouting director for three seasons (2018-20) and a senior player personnel coordinator for three seasons (2015-17) where he worked with all aspects of player personnel. He also spent three seasons (2012-14) as the team's senior personnel assistant. Waugh spent four seasons (2008-11) as the team's midwest regional scout.

Prior to being promoted to an area scout in 2008, Waugh served as the team's personnel assistant where he was involved in a variety of areas, including the evaluation and scouting of college and professional players and working extensively with the 49ers scouting database.

Waugh joined the 49ers after spending two seasons at Illinois Wesleyan University, where he served as the offensive coordinator, quarterbacks coach and recruiting coordinator.

Prior to his time at Illinois Wesleyan, Waugh served as an assistant at Western Carolina University from 1997-2001. While with the Catamounts, he coached on both the offensive and defensive sides of the ball and assisted with special teams.

Waugh grew up in Vernon Hills, IL, and played defensive back for two years at Lake Forest College before transferring to Lawrence University where he played the slot and quarterback positions. He is a 1997 graduate of Lawrence with a bachelor's degree in history and earned a master's degree in American History from Western Carolina in 1999.

Waugh hails from a football family. His father, Maury, recently retired after coaching for over 50 years. Waugh's brother, Tucker, coaches the slotbacks at Army, and another brother, Adam, coaches at Calvary Christian HS in Clearwater, FL.

He and his wife, Allison, reside in Spartanburg, SC with their four sons.







RAN CARTHON

DIRECTOR OF PRO PERSONNEL

17TH NFL SEASON (3 PLAYING/14 FRONT OFFICE) × 5TH WITH 49ERS

Ran Carthon enters his first season as director of personnel after serving five seasons as the director of pro personnel with the 49ers. In his role, Carthon manages the pro scouting department in evaluating players among the professional leagues while continuing his duties of advance scouting of the 49ers upcoming opponents. In addition, he prepares the club for acquisitions through free agency, trades and the daily waiver wire.

In 2013 & 2018, Carthon was selected to participate in the NFL Career Development Symposium at the Wharton School of Business in Philadelphia.

Carthon joined the 49ers after spending five seasons (2012-16) as the director of pro personnel with the St. Louis/Los Angeles Rams. Carthon also spent four seasons (2008-11) as a pro scout with the Atlanta Falcons.

Prior to his time in Atlanta, Carthon enjoyed a three-year playing career in the NFL. He broke into the league as an undrafted rookie with the Indianapolis Colts in 2004 and played with the club through the 2006 campaign.

Carthon was a standout running back at the University of Florida (1999-2003) where he competed in five bowl games over his collegiate career and was part of the Gators 2000 SEC Championship team.

Carthon's father, Maurice, played in the NFL with the New York Giants and Indianapolis Colts. His father also held coaching positions with the New England Patriots, New York Jets, Detroit Lions, Dallas Cowboys, Cleveland Browns, Arizona Cardinals and Kansas City Chiefs.







RJ GILLEN

DIRECTOR OF PRO PRESONNEL

7TH NFL SEASON × 7TH WITH 49ERS

RJ Gillen is in his seventh season with the 49ers and first as director of pro personnel after serving five years as a pro personnel scout. He previously served as an assistant in the 49ers scouting department from 2015-16.

In his role, Gillen manages the daily operations of the pro scouting department and their evaluations of players among the various professional leagues to help prepare the club for acquisitions through free agency, trades and the daily player transactional movement. Gillen also assists the coaching staff in preparation for the 49ers upcoming opponents through his advance scouting.

Prior to joining the 49ers, Gillen was a college football scout with the National Collegiate Scouting Association where he helped college coaches identify future collegiate athletes and also evaluated players for the high school all-star camps and games circuit. He has previous experience in the NBA front office with the San Antonio Spurs where he assisted the team in preparation for the NBA draft and free agency.

Gillen began his career working in sports at Shapiro Negotiations Institute in Baltimore, MD where he assisted in consulting and deal coaching for NBA, NFL, and MLB front offices.

A native of Memphis, TN, Gillen graduated from Marquette University School of Law with a focus on sports law in May of 2014. He is a member of the Texas Bar and Wisconsin Bar. Gillen earned his bachelor of science in sports administration and leadership from Louisiana State University where he was a member of the LSU football team from 2007-10 and won a BCS National Championship in 2007.







FRED GAMMAGE III

PRO SCOUT

3RD NFL SEASON × 3RD WITH 49ERS

Fred Gammage III is in his third season with the 49ers as a pro scout. He joined San Francisco from Arizona State University where he served as an assistant director of player personnel for the 2018 season.

In 2017, Gammage was an intern with the football management staff at Arizona State. In his role, he assisted in planning and coordinating recruiting strategies and operations along with the evaluation of potential student athletes.

A native of Tempe, AZ, Gammage graduated from ASU in May of 2016 with a degree in exercise and wellness. A wide receiver for the Sun Devils, he registered 52 receptions for 537 yards and three touchdowns from 2013-16.



THOMAS TUPA

PRO SCOUT

4TH NFL SEASON × 4TH WITH 49ERS

Thomas Tupa is in his fourth season with the 49ers and first as a pro personnel scout after serving the previous three seasons as a scouting assistant with the personnel department.

Prior to joining the 49ers, Tupa served as a quality control/wide receivers assistant at the University of Tennessee-Chattanooga in 2017.

Tupa graduated from Miami (OH) University where was a member of the Redhawks football team from 2013-16. Following his time at Miami, he attended graduate school at John Carroll University.

A native of Cleveland, OH, Tupa's father, Tom, spent 18 years in the NFL as a punter and quarterback.







CROWLEY HANLON

PRO PERSONNEL COORDINATOR

7TH NFL SEASON × 6TH WITH 49ERS

Crowley Hanlon is in his sixth season with the 49ers and third as the team's pro personnel coordinator. He spent the previous two seasons (2017-18) as the team's special assistant to player personnel. In that role, Hanlon assisted in roster evaluation, college evaluations, creating player cut ups, monitoring roster moves and coordinating free agent visits.

In 2016, Hanlon was a coaching assistant on the 49ers staff after serving as the logistics coordinator for the Philadelphia Eagles in 2015.

Prior to the NFL, Hanlon worked as an undergraduate assistant coach while attending the University of Oregon (2010-14). As a part of coaching staff that went to four consecutive bowl games, he also broke down game and practice film and managed time during practice.

A Portland, OR native, Hanlon graduated from Oregon with a degree in advertising.







TARIQ AHMAD

DIRECTOR OF COLLEGE SCOUTING

8TH NFL SEASON × 8TH WITH 49ERS

Tariq Ahmad is in his first season as director of college scouting after serving two seasons as the team's assistant director of college scouting. He previously spent five seasons (2015-19) as an area scout after one season (2014) as an assistant in the 49ers scouting department.

Ahmad joined the team following four seasons as director of football recruiting operations at Rutgers University and seven seasons overall as a member of the Scarlet Knights program. During his time at Rutgers, Ahmad received his master's degree in education administration. Ahmad previously served as an offensive graduate assistant coach at his alma mater, Ithaca College, working with the running backs on game strategies and techniques. Prior to becoming a coach, he was a three-sport athlete for the Bombers, participating in football, basketball and outdoor track at his alma mater. In 2017, Ahmad was inducted into the Ithaca College Athletic Hall of Fame. A native of Holmdel, NJ, he graduated from Ithaca College in 2005, with a degree in health and physical education.

Ahmad and his wife, Shavon, have two boys, T.J. and Zafar, and one daughter, Nasreen.







JUSTIN CHABOT

NATIONAL SCOUT

19TH NFL SEASON (1 PLAYING/18 FRONT OFFICE) × 18TH WITH 49ERS

Justin Chabot is in his 18th year with the 49ers and his ninth as the team's national scout. In his current role, he is responsible for cross-checking college football's top prospects throughout the country. Chabot had previously scouted the midwest, southwest and southeast regions for the team.

Prior to joining the 49ers, Chabot spent five years as the director of football operations at Northwestern. As part of his role with the Wildcats, Chabot served as the pro liaison to visiting college talent scouts from the NFL. Chabot was extremely familiar with Northwestern's football program, having starred as an offensive lineman on the 1995 and 1996 Big Ten Championship teams.

Chabot recorded 41 career starts on the Northwestern offensive line, including starts on the 1996 Rose Bowl and the 1997 Citrus Bowl teams. A four-year letterwinner and captain of the 1996 squad, Chabot was named first-team All-Big Ten by the media and coaches as a senior. He was also named to the Academic All-Big Ten list, in 1993.

Born in Washington, D.C., Chabot was raised in Oxford, OH. He graduated from Northwestern in 1996 with a degree in sociology and played professionally during the 1997 season with the Pittsburgh Steelers and the New York Giants.

Chabot resides in Houston, TX, with his twin sons, Walker and Brant.



CHIP FLANAGAN

NATIONAL SCOUT

18TH NFL SEASON × 10TH WITH 49ERS

Chip Flanagan is in his 10th season with the 49ers and fifth as the team's national scout. He previous served as a regional scout for the club from 2012-16.

In his current role, Flanagan is responsible for cross-checking college football's top prospects throughout the country.

Prior to joining the team, Flanagan spent eight seasons with Washington. He served as an area scout for Washington from 2007-11, where he was responsible for evaluating college prospects at schools located in the southwest region (2007-10) and southeast region (2011).

Prior to working as an area scout, Flanagan served as a college scouting assistant with Washington for two seasons (2005-06). He originally entered the NFL in 2004 as an intern in Washington's personnel department.

Flanagan was a three-time letterman in football at outside linebacker and a team captain with Bowdoin College in Brunswick, ME. He also lettered in baseball. A Lowell, MA, native, Flanagan received a degree in mathematics and a minor in economics in 2000. He also received a master's degree in sport management from Massachusetts-Amherst in 2004.

Flanagan and his wife, Lisa, reside in Virginia Beach, Va. The couple has a daughter, Kylie, and a son, Zack.







SALLI CLAVELLE

AREA SCOUT

4TH NFL SEASON × 4TH WITH 49ERS

Salli Clavelle is in her fourth season with the 49ers and first as an area scout after serving three seasons as a pro personnel analyst. In addition to school visits and player evaluations, Clavelle provides all-star game evaluations and pro day evaluations in preparation for the NFL Draft.

As a pro personnel analyst, Clavelle assisted the pro scouting department in their evaluation of NFL talent to prepare the club for acquisitions through free agency, trades and the daily waiver wire. During the season, Clavelle assisted the coaching staff in preparation for the 49ers upcoming opponents through his advance scouting. During the offseason, she assisted in evaluating the team's roster prior to free agency.

In her role as a scouting assistant, Clavelle assisted the college and pro scouting departments in their evaluation of NFL talent. For college, she was responsible for evaluating talent on the Northeast Region. In-season, she attended college games and watched film on all the prospects in the draft. For pro, she assisted on miscellaneous tasks such as updated the prospect boards, prepared cut-ups on prospects that are available at the end of the season, maintained the prospect database, and assisted with meeting organization.

Prior to joining the 49ers, Clavelle was the Director of On-Campus Recruiting at Tulane University from 2016-2018, where she managed the prospect database of potential high school prospects to Tulane and also players with the ability to play collegiately.

A native of New Orleans, LA, Clavelle graduated from Edna Karr High School, and continued her higher education at Sam Houston State University in Huntsville, TX. Clavelle earned a Master's degree in Sports Management in December of 2016, and an undergraduate degree in Science in May of 2015 from Sam Houston State University where she was a member of the SHSU Women's basketball team from 2011-2016. Her uncle, Shannon Clavelle Sr. – went to the University of Colorado and later drafted to the Buffalo Bills in 1995. He played in the NFL with the Green Bay Packers – winning the Super Bowl in 1996, and the Kansas City Chiefs in 1997.



DOMINIC DECICCO

AREA SCOUT

8TH NFL SEASON (3 PLAYING/5 FRONT OFFICE) × 5TH WITH 49ERS

Dominic DeCicco is in his fifth season with the 49ers and fourth as the team's area scout. He spent the 2017 season as an assistant in the scouting department. In 2016, he interned during training camp through the Nunn-Wooten fellowship.

A native of Pittsburgh, PA, DeCicco graduated from the University of Pittsburgh with a degree in communications and a minor in computer science. A two-time all-Big East selection and voted team captain as a senior.

DeCicco signed as an undrafted free agent with the Chicago Bears in 2011, where he spent 2 seasons as a reserved linebacker and special team's player appearing in 20 games. Also spent time with the Tampa Bay Buccaneers before finishing his career with the Minnesota Vikings in 2015.

DeCicco currently resides in Denver, CO, with his wife Danielle. The couple has a son, Dominic, and daughter, Demi.







RYAN KESSENICH

AREA SCOUT

13TH NFL SEASON × 3RD WITH 49ERS

Ryan Kessenich is in his third season with the 49ers as an area scout. He joined San Francisco after spending 2018 as a consultant of Northwestern University's football team and the Reese's Senior Rowl

Kessenich previously worked with the Chicago Bears as a pro/college scout (2013-14) and a national college scout (2015-17). In his roles, he evaluated top college players throughout the country and worked in multiple aspects of draft preparation. Prior to joining the Bears, Kessenich spent four seasons (2009-12) as a Midwest area college scout with the Kansas City Chiefs.

Before his time with Kansas City, Kessenich spent three seasons at Northwestern as a quality control/assistant recruiting coordinator (2006-07) and the director of player personnel/player development (2008). He first entered the NFL in a full-time capacity as a pro personnel assistant with Washington in 2005 following time as a training camp coordinator in 2003 and 2004 with the Chiefs.

Kessenich received a degree in finance and marketing from the University of Wisconsin-Milwaukee in 2006. He also received a master's degree in sport management from Northwestern in 2008.

Kessenich and his wife, Ashley, reside in Madison, WI. The couple has two daughters, Kendall and Jordyn.



STEVE RUBIO

AREA SCOUT

10TH NFL SEASON × 10TH WITH 49ERS

Steve Rubio is in his 10th year with the 49ers and ninth as the club's area scout. He spent the 2012 season as a scouting assistant.

Rubio served as the director of player personnel for the University of Tennessee's football program from 2010-11, after originally joining the team in 2009 as a recruiting intern. In his previous capacity, he oversaw all recruiting board material while handling the initial evaluation of high school and junior college prospects.

The Fort Lauderdale, FL, native graduated from the University of Central Florida with a degree in sports administration, in 2007. Rubio worked in various roles on the Knights football staff over a span of six years. He spent the last 12 months of his tenure as UCF's director of player personnel, after having spent time as a defensive graduate assistant and as the recruiting and operations graduate assistant. Rubio also served as a volunteer coach at his high school, St. Thomas Aguinas, from 2003-04.

Rubio resides in Newnan, GA, and has one daughter, Grace.







STEVE SLOWIK

AREA SCOUT

3RD NFL SEASON × 3RD WITH 49ERS

Steve Slowik is in his third season with the 49ers and second as an area scout. He spent the 2019 season as an assistant in the scouting department.

Prior to joining the 49ers, Slowik served as an analyst at Pro Football Focus for three years (2016-18), where his main responsibilities included entering data and grading NFL and NCAA games. He also spent three seasons as the wide receivers coach at Horizon (Scottsdale, AZ) High School.

A native of Highlands Ranch, CO, Slowik attended Michigan Tech University where he earned a bachelor's degree in physical education and spent two seasons as a cornerback on the Huskies football team. His brother, Bobby, is an offensive assistant with the 49ers and his father, Bob, is a former defensive coordinator in the NFL and current defensive coordinator for the Montreal Alouettes of the CFL.



JOSH WILLIAMS

AREA SCOUT

11TH NFL SEASON × 11TH WITH 49ERS

Josh Williams is in his 11th season with the 49ers and fifth as an area scout. He previously served as the team's National Football Scouting representative in 2016.

Williams spent three seasons (2013-15) as a pro personnel scout and two seasons (2011-12) as an assistant in the 49ers scouting department.

A four-year wide receiver for the Columbia University Lions, Williams worked in the financial industry in New York City as a business analyst of investment products at TD Ameritrade. A native of Santa Rosa, CA, he graduated from St. Ignatius College Preparatory in San Francisco in 2005 then earned a bachelor's degree in psychology from Columbia University in 2010.





TRAVIS DAURO

COLLEGE SCOUTING COORDINATOR

5TH NFL SEASON × 5TH WITH 49ERS

Travis Dauro is in his fifth season with the 49ers and third as the team's college scouting coordinator. In his role, he will assist with the overall management and coordination of the college scouting department.

Dauro spent the previous two seasons (2017-18) as a scouting assistant with the 49ers personnel department.

A native of McDonough, GA, Dauro graduated from the University of Georgia with a degree in business management. While there, he assisted the Bulldogs recruiting department in four consecutive top-10 recruiting classes (2014-17).



WARREN BALL

SCOUTING ASSISTANT

3RD NFL SEASON × 3RD WITH 49ERS

Warren Ball is in his third season with the 49ers as a scouting assistant.

Prior to joining the 49ers, Ball served as the academic coordinator for the football and rifle teams at the University of Akron. He earned his master's degree in sports administration from Akron in 2017 and was a member of the Zips football team for two seasons

(2016-17) after transferring to the school from Ohio State University.

Ball graduated from Ohio State with a bachelor's degree in sports industry. He was a member of the Buckeyes football team from 2012-15 and was a member of the first College Football Playoff National Championship team in 2014.





KEENA TURNER

VICE PRESIDENT & SENIOR ADVISOR TO THE GENERAL MANAGER

36TH NFL SEASON (11 PLAYING/25 FRONT OFFICE) × 36TH WITH 49ERS

Keena Turner is in his 25th season in the front office of the 49ers and his fourth as vice president & senior advisor to the general manager.

For more than three decades, Turner has been a part of the 49ers as both a player and member of the team's front office. He has spent the previous 10 seasons (2008-17) as the vice president of football affairs. Turner has held several roles throughout his career including director of alumni coordinators (2006-07), an alumni coordinator (2004-05) and player development director (2001-03). He also worked in the player relations department (1998-2001) and the player and community relations department (1991).

Prior to joining the 49ers, Turner spent three seasons (1992-94) as the linebackers coach at Stanford University under head coach Bill Walsh. Upon leaving Stanford, Turner embarked on his radio and television career, while also working in community relations for De-Bartolo Entertainment. He went on to serve as a color analyst for 49ers preseason games for 15 years (1995-2009) and was a co-host for the 49ers Preview Show. He also was the radio/TV color analyst for the San Jose SaberCats (IFL) for 15 seasons.

Originally selected in the second round (39th overall) in the 1980 NFL Draft by San Francisco, Turner played in 153 games (118 starts) with the 49ers over 11 seasons (1980-90). A member of the 49ers 10-year Club, Turner was selected to the Pro Bowl in 1985 and is a four-time Super Bowl champion (XVI, XIX, XXIII and XXIV).

Following his playing career, Turner was inducted into the Purdue University Intercollegiate Hall of Fame in 2011 and the Jewish Sports Hall of Fame Northern California in 2012. In 2019, he was also inducted into the Bay Area Sports Hall of Fame.

Turner's dedication to excellence has not been limited to the playing field. He has been a constant supporter of Family House in San Francisco for over 30 years and he created, implemented and judged a student essay contest for the Tracy Middle School system emphasizing the importance of academics. Turner has also hosted The Keena Turner Boys and Girls Clubs Golf Tournament for each of the last 25 years and the event has raised over \$5 million.

Turner and his wife, Linda, have three children - Sheena, Ella and Miles.







BRIAN HAMPTON

VICE PRESIDENT, FOOTBALL ADMINISTRATION

18TH NFL SEASON × 18TH WITH 49ERS

Brian Hampton is in his 18th season with the 49ers and second as the vice president, football administration. He spent the previous 10 seasons (2010-19) as the director of football administration and analytics. Hampton also served as the team's manager of football operations for two seasons and as an analyst before that. He originally joined the 49ers as a football operations intern in late 2003.

In his current role, Hampton is responsible for contract negotiations, strategic planning and management of the club's player compensation budget and salary cap. His various other daily football operations duties include overseeing the budgets for all football departments, compliance with league rules and scheduling. Hampton built the club's football R&D program, finding and developing new ways to gain advantages in both scouting decision making and game management strategy. Hampton also provides frequent analysis on special projects for the owner, head coach, general manager and president.

Born and raised in Oakley, CA, Hampton earned a M.A. in sport management from the University of San Francisco and a B.A. in business economics from UC-Santa Barbara. While attending UCSB, Hampton worked for the Santa Barbara Foresters Baseball Club and the UCSB athletic department. Hampton also spent two years directing the UCSB sports fan club and also was elected and served as President of the Associated Students for one year.

Hampton resides in Mountain View, CA, with his wife and children. He is an avid tri-athlete and runner, and has completed a number of events, including marathons and Ironman triathlons.



BEN PETERSON

HEAD OF PLAYER HEALTH & PERFORMANCE

3RD NFL SEASON × 3RD WITH 49ERS

Ben Peterson is in his third season with the 49ers as head of player health & performance, overseeing athletic training, functional performance, nutrition and strength & conditioning. In his role, he manages and orchestrates all available resources to ensure 49ers players are provided the best standard of care, with the goal of maximizing their availability.

He joined the 49ers after spending more than two years as the director of sports science with the Philadelphia Flyers of the National Hockey League. In his role with the Flyers, he helped integrate strength and conditioning, sports medicine, physical therapy and nutrition.

Prior to his time in Philadelphia, Peterson was the director of research and analytics for Catapult, a global category-leader in elite sports technology. At Catapult, he worked with teams in every major professional league around the world, helping them identify and evaluate contextual analytics by measuring training loads and biomarkers to improve the performance outcomes and reduce soft tissue injuries of their athletes.

A native of Plymouth, MN, Peterson received his PhD in applied exercise physiology from the University of Minnesota and his bachelor's degree from Northwestern University. He spent three years as a graduate research assistant at Minnesota, while working as director of performance at P3, which brings a data-driven approach to understanding athlete movement and development for performance optimization.

Peterson and his wife, Michelle, have one son, Beckett, and one daughter, Brinley.



DUSTIN LITTLE

HEAD ATHLETIC TRAINER

8TH NFL SFASON × 3RD WITH 49FRS

Dustin Little is in his third season with the 49ers as head athletic trainer. He joined the 49ers after spending more than five years with the Denver Broncos as an assistant athletic trainer/physical therapist (2014-15) and director of rehabilitation (2016-18). He also spent the summer of 2013 as an intern with the team's medical department.

A native of Castlewood, SD, Little earned his bachelor's degree from the University of South Dakota where he played for the school's basketball and football teams. He went on to earn his master's degree from South Dakota State and later his doctor of physical therapy (DPT) from South Dakota.

A member of the Professional Football Athletic Trainers Society (PFATS), Little is also a certified strength and conditioning specialist (CSCS) and has a certification in applied functional science (CAFS).

Little and his wife, Bailey, have four children, Mason, Landon, Lauren and Lawson.





MANNY RIVERA

ASSISTANT HEAD ATHLETIC TRAINER

18TH NFL SEASON × 18TH WITH 49ERS

Manny Rivera is in his eighth year as an assistant head athletic trainer with the 49ers after spending the previous 10 years as an assistant athletic trainer. This is Rivera's second stint with San Francisco after serving as an intern athletic trainer during the 2001 season.

Prior to being hired full time in San Francisco, Rivera spent a year working with the United States Olympic Committee. With the USOC, he provided medical coverage for hundreds of Olympic and Paralympic hopefuls in track and field, softball, baseball, soccer, volleyball and rugby.

After interning with the 49ers, Rivera served as a graduate assistant athletic trainer for the Indiana University football team. While at Indiana, he was directly responsible for the emergency medical supplies, training supplies and inventory, packing for team travel, as well as game day medical logistics. Rivera was also responsible for supervision, instruction and evaluation of undergraduate athletic training curriculum students. Rivera graduated from Indiana with a Master of Science degree in kinesiology in 2003.

Rivera began his career in athletic training, serving as a student athletic trainer at the University of the Pacific, where he earned a bachelor's degree in sports medicine, in 2001. He is a certified member of the NATA.

Rivera, his wife, Lauren, daughter, Alexis, and son, Tyler, reside in San Ramon, CA.



LAURA MCCABE

ASSISTANT ATHLETIC TRAINER

7TH NFL SEASON × 7TH WITH 49ERS

Laura McCabe is in her seventh season with the 49ers as the team's assistant athletic trainer. Before joining San Francisco, McCabe was the head athletic trainer for the women's soccer team at Texas Tech University.

McCabe is part of the California Concussion Institute and a member of Professional Football Athletic Trainers Society (PFATS).

Starting in 2008 at Texas Tech, McCabe was responsible for the prevention, evaluation, care and rehabilitation of athletic injuries for all soccer players. She was also involved in the mental health program for student athletes and was responsible for the inventory and purchasing.

A native of Prairie Village, KS, McCabe earned her master's degree in Human Resource Development from Clemson University in 2008. During her time at Clemson, she served as a graduate assistant to all 21 intercollegiate sports while working primarily with the women's soccer program during her graduate assistantship. McCabe graduated from Kansas State University in 2004 with a duel bachelor's degree in Kinesiology and Athletic Training. While at Kansas State, she worked with the football team as a student trainer.







RYAN DONAHUE

RECONDITIONING COORDINATOR

7TH NFL SEASON × 7TH WITH 49ERS

Ryan Donahue is in his seventh year with the 49ers as the team's reconditioning coordinator. Donahue is a licensed physical therapist through the American Physical Therapy Association, as well as a Board Certified Sports Physical Therapist (SCS) via the American Board of Physical Therapy Specialties and a Certified Strength and Conditioning Specialist (CSCS) through the National Strength & Conditioning Association.

Before joining the 49ers, Donahue spent the previous three years as a physical therapist at the Andrews Institute for Orthopedics and Sports Medicine in Gulf Breeze, FL where he provided rehabilitation for athletes in the NFL, NBA, MLB, Olympic Teams as well as US Special Forces and general population.

Prior to the Andrews Institute, Donahue received his doctorate in physical therapy from Northeastern University in 2012, while also serving as assistant director of strength & conditioning for the university's Sports Performance department. In addition to Northeastern, he has held previous affiliations with EXOS (formerly Athletes' Performance) in a physical therapy role, as well as strength & conditioning affiliations with the University of Connecticut, University of North Carolina at Chapel Hill, and Mike Boyle Strength & Conditioning. In 2008, Donahue received a bachelor of science in exercise science from the University of Connecticut with a concentration in strength & conditioning.

A native of Andover, MA, Donahue and his wife, Bridgette, have two sons. Carter and Charlie.



MIKE SOLA

PHYSICAL THERAPIST

5TH NFL SEASON × 5TH WITH 49ERS

Mike Sola is his third year as a physical therapist with the 49ers. This is Sola's second stint with the 49ers after serving as a seasonal athletic training intern for two seasons (2013-14). He is a certified athletic trainer and licensed physical therapist.

After completing his seasonal athletic training internships with the 49ers, Sola received his doctorate of physical therapy degree from Duke University. During physical therapy school Sola served as an assistant athletic trainer to Orange High School in Hillsborough, NC.

Prior to joining the 49ers, Sola was a seasonal athletic training assistant with the University of Arkansas in 2012. He was responsible for the health and safety of the university's football team. Sola graduated from the University of Arkansas with a master's in athletic training in 2012.

Sola attended Arkansas Tech University where he received a bachelor's degree in physical education with a concentration in wellness science.







ELLIOTT WILLIAMS

DIRECTOR OF FUNCTIONAL PERFORMANCE

5TH NFL SEASON × 5TH WITH 49ERS

Elliott Williams is in his fifth season with the 49ers as the director of functional performance. In his role, Williams is focused on each player in an individualized way, creating corrective, alignment based exercise routines to restore a symmetrical and more efficient athlete.

Posture, how it results in injury, pain & performance is the focus. Creating a more aligned athlete results in efficient & balanced movement in the gym as well as on the field.

Prior to joining the 49ers, Williams spent seven educational & experiential years (2011-17), mentoring with Pete Egoscue in San Diego, CA at The Egoscue Method Headquarters. His role allowed him the ability to work with many of the NFL's elite, especially as their injuries creeped up on them, later in their careers.

Williams & his staff work side by side with the strength & conditioning staff, as well as the athletic training staff, collaborating on valuable performance information gathered by this triangle of health. Focusing on posture and joint alignment is the priority when evaluating a player, allowing him to take a "global-view" to re-establishing balance and function.

Williams is also certified by the Egoscue University and has earned PAS, AET & ETI certifications.



TOM ZHENG

FUNCTIONAL PERFORMANCE THERAPIST

3RD NFL SEASON × 3RD WITH 49ERS

Tom Zheng is in his third season as the functional performance therapist for the 49ers. In his role, Zheng takes a systematic view on the athlete and is focused on helping them improve biomechanics and become more hip driven athletes.

Prior to joining the 49ers, Zheng spent over four years in the clinical setting, helping numerous people return to active healthy lifestyles.

Zheng received his undergraduate degree in Human Biology and Psychology from the University of California San Diego and holds certifications as a Corrective Exercise Specialist and Posture Alignment Specialist. He is currently working on his Masters and PhD in Applied Exercise Science from Concordia University of Chicago.





JORDAN MAZUR

DIRECTOR OF NUTRITION

6TH NFL SEASON × 5TH WITH 49ERS

Jordan Mazur is in his sixth season in the NFL and first as the director of nutrition after serving the previous four seasons as the 49ers coordinator of nutrition. In 2015, he spent the year with the Philadelphia Eagles in the Gatorade Sports Nutrition Immersion Program.

Prior to joining the 49ers, Mazur served as the director of sports nutrition at the University of California, where he was responsible for overseeing all nutrition and dietitian related services for student-athletes. While working with members of all coaching staffs, the strength and conditioning staff, the sports medicine staff and related student-athlete service providers during his time in Berkeley, he helped implement a collaborative and comprehensive approach to training, nutrition and recovery, as well as aided in the treatment of diet and nutritional related medical issues.

Before his time at California, Mazur worked at Mazur Nutrition Coaching in 2016, a private practice focused on consultation, nutrition evaluation and healthy lifestyle support.

He joined the Eagles organization in August on 2015, where he spent the season working closely with the strength and conditioning staff on all aspects of athlete nutrition and recovery.

Prior to his time with the Eagles, Mazur earned a master's degree in exercise science from Florida State University in 2015. While at FSU, he worked as a performance nutrition intern at EXOS, where he learned how to evaluate and understand the fundamental needs of athletes based on their goals and how to apply those needs to an integrated approach to athlete care.

In 2012, Mazur graduated from the University of Connecticut with a bachelor's degree in nutritional sciences. During his time in Connecticut, he worked as a nutrition assistant at Manchester Memorial Hospital and as a diet technician at Connecticut Children's Medical Center, where he provided nutrition counseling and assisted patients with specialized diets.



DUSTIN PERRY

HEAD STRENGTH & CONDITIONING

5TH NFL SEASON × 5TH WITH 49ERS

Dustin Perry is in his fifth season with the 49ers and third as the team's head strength & conditioning coach. He spent the previous two seasons (2017-18) as an assistant strength & conditioning coach with the 49ers.

Prior to joining the 49ers, Perry spent four seasons (2012-16) as an assistant strength & conditioning coach at the University of Minnesota. During his time at Minnesota, he assisted in developing offseason and in-season programs, rehabilitation and supplementation.

Perry initially joined the Golden Gophers in 2010, where he spent two seasons as a football strength & conditioning intern and graduate assistant. As a GA, he assisted the head & strength conditioning coach in program design and aided all athletes, specifically freshman, in the execution of proper sprinting and lifting techniques.

During the summer of 2010, Perry served as the head strength & conditioning coach at Josh Heupel's 14 Foundation Day of Champions, where he coached high school students in strength and conditioning techniques specific to football performance.

Perry graduated from Western Michigan University in 2009 with a bachelor of science in physical education and a minor in health education. He later earned his master's degree in applied kinesiology with a minor is sport and exercise science at the University of Minnesota in 2014. Perry is a certified strength & conditioning specialist by the National Strength and Conditioning Association.

A native of Marcellus, MI, Perry is married to his wife, Adrienne.





SHEA THOMPSON

DIRECTOR OF PERFORMANCE MONITORING/ASSISTANT STRENGTH & CONDITIONING

5TH NFL SEASON × 2ND WITH 49ERS

Shea Thompson is in his third season with the 49ers as director of performance monitoring/assistant strength & conditioning. He spent the previous three seasons (2016-18) with the Cincinnati Bengals strength & conditioning department as a sports scientist. During his time in Cincinnati, Thompson also served as a sports science specialist with Ignition Athletic Performance Group.

Prior to his time with the Bengals, Thompson spent four years (2012-15) as an assistant strength & conditioning coach at the University of Minnesota. Before joining the Gophers, Thompson interned at the United States Olympic Training Center in Colorado Springs, CO, in 2011. Thompson also served as the head of athletic physical preparation at Fit2Live Gym out of Iowa City, IA, in 2011.

Prior to Fit2Live Gym, Thompson served as an assistant strength & conditioning coach at Northern Illinois University from 2008-10. After serving as a volunteer football strength & conditioning coach at the University of Nebraska in 2006, he was promoted to assistant strength & conditioning coach and spent two years in that role (2007-08).

A native of Woodbine, IA, Thompson played linebacker at Buena Vista University for four years (2003-06) where he earned his bachelor's in exercise science from the school. He later earned his master's in kinesiology from Northern Illinois University in 2009. Thompson is a certified strength & conditioning specialist through the National Strength and Conditioning Association and also holds a blue belt in Gracie Jiu-Jitsu. In 2019, he began working on his Doctorate in Elite Performance through the University of Central Lancashire in England.

Thompson and his wife, Brynja, have two sons, Wylder and Oakes.



AARON HILL

ASSISTANT STRENGTH & CONDITIONING

3RD NFL SEASON × 3RD WITH 49ERS

Aaron Hill is in his third season with the 49ers as an assistant strength & conditioning coach after spending the previous four years (2015-18) as an assistant strength & conditioning coach at Vanderbilt University.

During his time at Vanderbilt, Hill assisted head strength coach James Dobson and his staff with all aspects of the University's football program, both during the football season and offseason training.

Hill joined the Commodores following an offseason internship in the strength & conditioning department of the Carolina Panthers in 2015. He also served as a strength & conditioning intern at the University of Minnesota in 2014-15.

Hill played linebacker at the University of Minnesota where he appeared in 47 games and registered 192 tackles, five forced fumbles and four interceptions in five years (2009-13). The former walk-on was a two-time recipient of Minnesota's Butch Nash Award for competitiveness on and off the field. He later signed with the St. Louis Rams as an undrafted free agent in 2014 and was waived following training camp.

Hill graduated from the University of Minnesota in 2013 with a bachelor of science in kinesiology sport and exercise science. He later earned his master's degree from the school in applied kinesiology-sport and exercise science the following year. He is certified through both the Collegiate Strength and Conditioning Coaches Association (CsCCa), and National Strength and Conditioning Association (NSCA). He is also certified in First Aid/CPR/AED through the American Red Cross.

A native of St. Charles, MO, Hill is married to his wife, Lexi, and the couple has one daughter, Olivia.







GREGORY SEGROVE

ASSISTANT STRENGTH & CONDITIONING

1ST NFL SEASON × 1ST WITH 49ERS

Gregory Segrove is in his first season with the 49ers as an assistant strength & conditioning coach.

Prior to joining the 49ers, Segrove spent nearly three years (2018-20) at EXOS, using research, testing and experience to help individuals, teams and organizations reach higher levels of performance and training. Before his time at EXOS, Segrove served as the lead assistant athletic performance coach at San Jose State University in 2018 after five years with the school as an assistant athletic performance coach (2013-17) and one year (2012) as a strength and conditioning graduate assistant.

At San Jose State, Segrove worked closely with the men's basketball, women's soccer and men's golf programs in addition to assisting with the Spartans football team. Segrove first entered the NFL as a strength and conditioning intern with the then-Oakland Raiders for two seasons (2010-11). He is certified by the National Strength and Conditioning Association (NSCA) as a Certified Strength and Conditioning Specialist and the American Red Cross in CPR (cardiopulmonary resuscitation) and AED (automated external defibrillator).

A native of South San Francisco, CA, Segrove earned his bachelor's in kinesiology from San Jose State in 2011 and later his master's in kinesiology with an emphasis in exercise physiology from the University in 2014. He and his wife, Katrina, have two daughters, Maya and Malia.



GUY MCINTYRE

DIRECTOR OF ALUMNI RELATIONS

32ND NFL SEASON (13 PLAYING/19 FRONT OFFICE) × 29TH WITH 49ERS

Guy McIntyre is in his 19th season in the front office of the 49ers and his 12th as director of alumni relations.

In his role, McIntyre coordinates alumni events, gameday responsibilities for the team's four alumni coordinators (Steve Bono, Dan Bunz, Jesse Sapolu and Eric Wright) and both Alumni Weekend and Hall of Fame Weekend. He also distributes information from the NFL and works with alumni on the different NFL programs that are specifically geared to alumni.

Prior to joining the 49ers, McIntyre was an offensive line coach with the Rhine Fire of the World League in 2002 and at Menlo College from 2004-06.

A third-round pick (73rd overall) in the 1984 NFL Draft by San Francisco, McIntyre saw action in 145 games (97 starts) with the 49ers over 10 seasons (1984-93). A three-time Super Bowl champion (1984, 1988-89), McIntyre earned All-Pro and Pro Bowl honors in five consecutive seasons (1989-93) throughout his time with the 49ers.

McIntyre is married to his wife, Kimberly, and has five children, Dejon, Mallory, Arial, Alexa and Bailey, and four grandchildren, Amariah, Averey, Kellen and Andrew.





JAY BRUNETTI

DIRECTOR, EQUIPMENT OPERATIONS

45TH NFL SEASON × 5TH WITH 49ERS

Jay Brunetti is in his fifth season with San Francisco and second as the director, equipment operations. He spent the previous three seasons with the 49ers as the team's equipment manager. He is responsible for the many details that go into filling an NFL team's daily needs. These needs include outfitting players and coaches in safe and advanced equipment, as well as ordering and maintaining all of the team's equipment and sideline apparel. Brunetti and his staff also transport team equipment to and from all games, as well as assist coaches with daily practice needs.

Prior to joining the 49ers, Brunetti served as director of equipment services with the Houston Texans from 2001-14. With Houston, Brunetti's responsibilities included purchasing, upkeep and repair of all player and coach equipment while overseeing the transportation of equipment to away games.

Brunetti joined the Texans from Washington, where he spent 26 years with the team. He originally joined Washington's organization on a part-time basis in 1975 as a freshman in high school. Brunetti became a full-time assistant in 1979 before becoming the youngest equipment manager in the NFL in 1981 at the age of 19. During his tenure with Washington, the team advanced to four Super Bowls and won three World Championships with Brunetti heading the equipment staff. His distinguished career includes working with 20 members of the Pro Football Hall of Fame.

Brunetti is also a charter member of the Professional Football Equipment Managers Society (PFEMS).

Brunetti and his wife, Linda, have three children: two sons, Jimmy and Drew, and a daughter, Tori.



DONOVAN "DOC" DRESSLER

EQUIPMENT MANAGER

23RD NFL SEASON × 21ST WITH 49ERS

Donovan "Doc" Dressler is in his 21st season with the 49ers and first as equipment manager. He spent the previous 20 seasons as an assistant equipment manager.

Doc originally joined the 49ers as a training camp and partial season intern with the equipment department in the summer of 2000, before taking on the head equipment manager duties from 2000-01 for the Las Vegas Outlaws of the XFL. Doc returned to San Francisco in 2001 as an intern and was brought on shortly after in a full-time capacity to assist with the team's apparel and on-field equipment needs.

In 2015, Doc served as a member of the host team assigned to the both the Carolina Panthers and Denver Broncos prior to Super Bowl 50, and assisted the Broncos on game day. He also assisted with events at the NFL Experience.

Doc got his start in the NFL with the Miami Dolphins, where he interned at different times in the equipment department during 1998 and 2000. During that time, he also had a stint as the head equipment manager at Northwestern Louisiana State from 1999-00.

Doc was born and raised in Stillwater, OK, where he attended Stillwater High School. He then attended Oklahoma State University and served as the Cowboys' student equipment manager for six years.

Doc has been a member of the Athletic Equipment Manager's Association since 1995 and received his certification, in 1999. He is also a charter member of the Professional Football Equipment Managers Society (PFEMS).

Doc has two sons, Jacob and Rocco.



JEFF GILBERT

ASSISTANT EQUIPMENT MANAGER

15TH NFL SEASON × 10TH WITH 49ERS

Jeff Gilbert is in his 11th year as an assistant equipment manager with the 49ers.

In his first stint with San Francisco, Gilbert served as the assistant equipment manager for the team from 2005-08. He later joined Riddell as a Northern California sales representative in 2008 where he remained until 2012. Gilbert made his way back to the NFL that year as an assistant equipment manager for the Oakland Raiders and remained with the team until he returned to San Francisco in 2014. In addition to maintaining the team's helmets and shoulder pads, Gilbert works with the defense at practice and assists with logistics.

In 2015, Gilbert served as a member of the host team assigned to the both the Carolina Panthers and Denver Broncos prior to Super Bowl 50, and assisted the Broncos on game day. He also assisted with events at the NFL Experience. Gilbert started his career with the Seattle Seahawks as a season-long intern during the 2003 and 2004 seasons.

Gilbert was born and raised in Santa Cruz, CA, where he attended San Lorenzo Valley High School. He received his undergraduate degree from Bethany Bible College and later earned his master's degree in sports management from the University of San Francisco. He has been a member of the Athletic Equipment Manager's Association since 2006 and is a charter member of the Professional Football Equipment Managers Society (PFEMS).

Gilbert and his wife, Theresa, live in Felton, CA, with their daughter, Kiana, and son, Indy.



ROBERT LLOYD

ASSISTANT EQUIPMENT MANAGER

9TH NFL SEASON × 9TH WITH 49ERS

Robert Lloyd is in his sixth season with the 49ers as an assistant equipment manager after spending the previous three seasons (2013-15) as an equipment manager intern.

Lloyd began his equipment managing career at the University of Arizona, where he served as a student equipment manager for the football program. As a senior at the University of Arizona, Lloyd served as the head student equipment manager, where he led a group of 15 student managers. After graduating with a degree in sociology, with a minor in sports management, Lloyd joined the 49ers as an intern in 2013.

As a charter member of the Professional Football Equipment Managers Society (PFEMS), Lloyd serves on the Committee for Health and Safety focusing on lower extremities and footwear. A native of Foster City, CA Lloyd attended St. Ignatius College Preparatory in San Francisco, CA. He now resides in Santa Clara, CA.





ALLEN LUNA

ASSISTANT EQUIPMENT MANAGER

6TH NFL SEASON × 6TH WITH 49ERS

Allen Luna is in his first season with the 49ers as an assistant equipment manager after spending the previous five seasons (2016-20) as an equipment manager intern.

Luna began his equipment managing career at San Jose State University, where he served as a student manager for the football program and several Olympic Sports (M/W basketball, volleyball and soccer). After graduating from San Jose State in kinesiology with an emphasis in sport management, Luna joined the 49ers as a training camp equipment intern in 2014.

A native of Hayward, CA, Luna attended Mount Eden High School (Hayward, CA). He currently resides in Hayward, CA.



MIKE CHASANOFF

SENIOR MANAGER, FOOTBALL COMMUNICATIONS

16TH NFL SEASON × 13TH WITH 49ERS

Mike Chasanoff is in his 13th season with the 49ers and 16th season in the NFL.

Chasanoff is responsible for facilitating interview requests for players, coaches and front office staff, while also overseeing the production of the annual media guide and the team's media materials. Chasanoff has been a member of the 49ers PR staff that has twice been named finalists for the coveted Pro Football Writers of America Pete Rozelle Award, in 2011 and 2012.

Prior to joining the 49ers, Chasanoff spent the 2008 season as the public relations coordinator for the Tampa Bay Buccaneers. He also interned in the public relations departments of the Houston Texans (2007) and Buccaneers (2006). In the spring of 2007, Chasanoff served as the public relations assistant for the Amsterdam Admirals of NFL Europa.

A native of Bradenton, FL, Chasanoff graduated from Flagler College with a degree in sport management and business in 2006. While in school, Chasanoff was an assistant coach for the Flagler College men's basketball team, and also served as the public relations manager for the Sarasota Red Sox, the Class-A affiliate of the Boston Red Sox.

Chasanoff resides in Los Gatos, CA, with his wife, Kate, and son, JJ, and a daughter, Lilia.





PETER VOLMUT

MANAGER OF FOOTBALL COMMUNICATIONS

9TH NFL SEASON × 9TH WITH 49ERS

Peter Volmut is in his third season with the 49ers as the manager of football communications. He previously spent two years (2017-18) as the coordinator of football communications, two seasons (2015-16) as a football communications assistant and two seasons (2013-14) as a public relations intern with the team.

Volmut aids in the production of the team's weekly publications along with the facilitation of player interview requests. He is responsible for the creation and distribution of team-related/player transaction press releases in addition to statistical and historical information on the San Francisco 49ers.

In 2019, Volmut and the 49ers communications department executed main broadcasting needs for all NFL and local partners in the lead-up to San Francisco's appearance in Super Bowl LIV at Hard Rock Stadium. The list included the coordination of player needs for the NFL's Opening Night, pregame shows and video board materials for both internal, local and national outlets.

Prior to joining the 49ers, Volmut spent the 2013 offseason as the public relations/community communications intern with the Tampa Bay Buccaneers. Before entering the NFL, he served as the public relations summer intern with the Milwaukee Admirals of the American Hockey League (AHL) in 2010. He also worked with the Community Leadership department of S.C. Johnson & Son, Inc. in Racine, WI, from 2007-08.

A native of Racine, WI, Volmut received his degree from Valparaiso University in public relations, with a minor in sports promotions and currently resides in San Jose with his wife, Rhiannon, and their two daughters, Sloane and Taryn.



TESSA GIAMMONA

COORDINATOR OF FOOTBALL COMMUNICATIONS

8TH NFL SEASON × 7TH WITH 49ERS

Tessa Giammona is in her second season as the team's coordinator of football communications after previously serving two seasons (2018-19) as the team's coordinator of cooperate communications, two seasons (2016-17) as a corporate communications assistant and one season (2015) as a corporate communications intern with the team.

Giammona manages communications around the 49ers community relations efforts in addition to overseeing credentials, assisting with publications and more. Previously, Giammona spearheaded the communications strategy surrounding 49ers Community Impact and college football, including the RedBox Bowl, as well as other outside sporting events hosted at Levi's Stadium.

Prior to joining the 49ers, Giammona spent the 2014 season as a communications intern with the Kansas City Chiefs. Before entering the NFL, she served as the public relations intern for the Salina Bombers of the Champions Indoor Football (CIF) in 2012.

A native of Santa Rosa, CA, Giammona received her sports management degree from Kansas Wesleyan University where she was a member of the basketball team. She currently resides in Campbell, CA.







MATT GREINER

SENIOR MANAGER & HEAD GROUNDSKEEPER

14TH NFL SEASON × 13TH WITH 49ERS

Matt Greiner is in his 13th year with the 49ers and his 10th as the senior manager & head groundskeeper.

In his role, Greiner is tasked with overseeing the maintenance of all playing surfaces and landscaping at Levi's Stadium and the team's Santa Clara training facility. He originally joined the 49ers as an assistant groundskeeper in 2009, and was later promoted to his current position in 2011.

Greiner began his career as a member of the Ohio State University grounds crew in 2005, remaining with the Buckeyes until 2007. He spent 2007 with the Arsenal Football Club, before transitioning to the Minnesota Vikings for the 2008 season.

The Sylvania, OH, native attended Northview High School, before earning a degree in Turfgrass Science from Ohio State University.

Greiner and his wife, Heidi, live in Willow Glen, CA, with their daughter, Haleigh.



COLBY GARLICK

MANAGER, GROUNDSKEEPER

7TH NFL SEASON × 7TH WITH 49ERS

Colby Garlick is in his seventh season with the 49ers and second as the team's manager, groundskeeper. He spent the previous five seasons (2015-19) as a groundskeeper. In his role, Garlick is responsible for the maintenance of the playing surfaces and landscape at Levi's Stadium and the SAP Performance Facility.

Garlick began his career with the University of Minnesota as an intern in 2013. He spent two years (2014-15) with Shwaders Sports Turf Management and the Minnesota Twins grounds crew.

A native of Granada, MN, Garlick received degrees from the University of Minnesota and Anoka Technical College.

Garlick lives in Sunnyvale, CA, and enjoys hiking and lifting weights.







SALVADOR BARAJAS

LEAD GROUNDSKEEPER

5TH NFL SEASON × 5TH WITH 49ERS

Salvador Barajas in his fifth year with the 49ers and first as lead groundskeeper.

In his role, Barajas is tasked with the maintenance of all playing surfaces and landscaping at Levi's Stadium and the SAP Performance Facility.

Barajas began his career at Colony Landscape grounds crew in 2008. From 2008-16, he maintained and setup athletic fields at Santa Clara University, Stanford University and Avaya Soccer Stadium.

Originally from Jalisco, México, Barajas attended the Republica of Yugoslavia Educational Center in Jalisco, Mexico.

Barajas and his wife, Claudia, live in San José, CA, with their son, Salvador, and daughters, Ayleen and Aiyana.



STEVE RISSER

DIRECTOR OF TEAM LOGISTICS & OPERATIONS

20TH NFL SEASON × 20TH WITH 49ERS

Steve Risser is in his 20th season with the San Francisco 49ers and first as director of team logistics & operations after serving six years as the director of team logistics. He spent the previous eight seasons (2008-15) as the team logistics manager.

In 2020, the 49ers logistics department was named the NFL's Travel Department of the Year for the second consecutive season. This award is voted on by all of the major hotel brands (Ritz Carlton, Four Seasons, Marriott, Hyatt, Hilton, etc.), as well as individual properties throughout the country. The award is given to the NFL Travel Department that best represents their respective club in a first-class manner and embodies professionalism, strong work-ethic, communication, ease of doing business, etc. Risser and his staff also won the award in 2015.

Risser joined the 49ers in 2002, as a community relations intern. Throughout his internship, Risser also assisted with special projects for both the public relations and marketing departments.

In 2005, Risser made the transition to the team logistics department where he assisted with team travel and logistical needs, as well as overseeing the team's training camp operation.

Born in Santa Clara, CA, Risser grew up in Fremont and attended Moreau Catholic High School, where he was a two-year letter-winner in baseball.

A graduate of Cal State Hayward, Risser and his small business owner wife, Shannon, have twins - a daughter, Ashlyn, and a son, Blake.





MICHAEL SLAP

DIRECTOR OF OPERATIONS

12TH NFL SEASON × 12TH WITH 49ERS

Michael Slap is in his 12th year with the San Francisco 49ers and his first as the director of operations after serving six years as the team logistics manager.

In 2020, the 49ers logistics department was named the NFL's Travel Department of the Year for the second consecutive season. This award is voted on by all of the major hotel brands (Ritz Carlton, Four Seasons, Marriott, Hyatt, Hilton, etc.), as well as individual properties throughout the country. The award is given to the NFL Travel Department that best represents their respective club in a first-class manner and embodies professionalism, strong work-ethic, communication, ease of doing business, etc. Slap was also part of the 49ers logistics department that won the award in 2015.

Slap originally joined the 49ers as a training camp intern in the logistics department, in 2010. He returned in 2011 in the same capacity, and remained with the team throughout the entire season. After graduating from the University of California, Davis in 2012, Slap was

hired full-time as the team logistics assistant.

Slap has also assisted the NFL Football Operations Department for Super Bowl 50, Super Bowl LI, Super Bowl LII, and Super Bowl LIII.

As an undergraduate at UC Davis, Slap worked all four years for the University's Intercollegiate Athletics program as a student event manager, public address announcer and a football operations intern/team manager.

Born in Chico, CA, Slap grew up in Danville where he attended Monte Vista High School. Slap currently resides in Palo Alto, CA.



STEPHEN SPENCER

TEAM LOGISTICS COORDINATOR

9TH NFL SEASON × 7TH WITH 49ERS

Stephen Spencer is in his third season as the 49ers team logistics coordinator. He spent the previous two seasons (2017-18) as the team logistics assistant after spending two seasons (2015-16) as a team logistics intern.

In 2020, the 49ers logistics department was named the NFL's Travel Department of the Year for the second consecutive season. This award is voted on by all of the major hotel brands (Ritz Carlton, Four Seasons, Marriott, Hyatt, Hilton, etc.), as well as individual properties throughout the country. The award is given to the NFL Travel Department that best represents their respective club in a first-class manner and embodies professionalism, strong work-ethic, communication, ease of doing business, etc. Spencer was also part of the 49ers logistics department that won the award in 2015.

Spencer began his career in the NFL with the Cleveland Browns, where he served as a team operations intern for two seasons (2013-14). In that role, he helped with the planning and execution of training camp, mini-camps, offseason workouts and team travel.

Originally from North Olmsted, OH, Spencer graduated from Baldwin Wallace University with a degree in sport management and a minor in public relations in May of 2015. While at Baldwin Wallace, Spencer was a crew chief for their sports information department and also worked Cleveland Cavaliers home games in several capacities from 2012-15. He now resides in Santa Clara, CA and enjoys golfing in his spare time.







AUSTIN MOSS I

DIRECTOR OF PLAYER ENGAGEMENT

10TH NFL SEASON × 4TH WITH 49ERS

Austin Moss II is in his fourth season with the 49ers as the director of player engagement. In this role, he provides tailored personal and professional development programming designed to support the growth of players both on and off the field. Moss II oversees the 49ers rookie development program, veteran programming, mental health and wellness, and social justice initiatives for the team. He is responsible for creating, developing, and nurturing trust with the players while enhancing the overall team culture. Moss II also helps players with the transition process both into and out of the NFL through continuing education, financial education, and providing assistance in dealing with personal and family matters through player programs.

Moss II joins the 49ers after more than six years with the National Football League in multiple roles. He began his career with the NFL as a PREP program and social media intern in 2012 and was later named manager of NFL Player Engagement in August of 2013 before moving to his final NFL role of senior manager, football administration and development beginning in 2016. With the NFL, Moss II oversaw the administration and execution of all PREP programs and managed social media and digital content. He served as a liaison to Senior Vice President Troy Vincent Sr. and coordinated all logistics/planning for PREP programs.

Throughout his time with the NFL, Moss II oversaw and implemented the League's College Relations Program, which included creating awareness and supporting the development of college student-athletes, coaches, and administrators. In addition, he was heavily involved in the development of the NFL PREP Academy & NFL PREP 100 Series for elite high school student-athletes.

Moss II attended the University of Kentucky (2006-09), where he was a three-year letterman after walking on. He later earned a full athletic scholarship his Junior year and contributed as a reserve defensive end and on special teams. He was named Academic All-SEC for three consecutive years and inducted to the University of Kentucky's Frank G. Ham Society of Character which recognizes student-athletes who give their best towards everything they do.

A native of Hopkinsville, KY, Moss II earned his bachelor's degree from Kentucky in Business Marketing and earned his MBA and Masters in Sport Management from the University of Central Florida's DeVos School of Sport Business Management. Moss II currently resides in San Jose, CA and enjoys listening to music and spending time with family and friends. He is the youngest of four children (Kiyon, Naeeta and Ravi) and was raised by his mother and father, Austin and Teresa Moss Sr. His brother, Ravi, was part of the University of Kentucky's Basketball team for four seasons (2002-06)...



SHELBY SOLTAU

PLAYER ENGAGEMENT COORDINATOR

9TH NFL SEASON × 8TH WITH 49ERS

Shelby Soltau is in her fourth season as the 49ers player engagement coordinator after spending the previous five seasons interning in various departments throughout the organization including the 49ers Museum, Event Marketing and Football Affairs.

Soltau assists current players in their personal and professional achievements while providing tools needed to succeed in the transition into and out of the NFL. Her responsibilities include coordinating Rookie Success Programs and providing assistance in continuing education, career development, financial education. The 49ers Player Engagement department educates and empowers individuals to reach their full potential both on and off the field.

A Bay Area native, Soltau has also worked part time for Stanford Football, in Event Presentation for the San Jose Sharks and as the Community Grants Assistant for the Golden State Warriors.

Soltau graduated from Santa Clara University in 2016 with a degree in communication. She currently resides in Santa Clara, CA.







MICHAEL BRACKEN

DIRECTOR OF VIDEO OPERATIONS

11TH NFL SEASON × 11TH WITH 49ERS

Michael Bracken is in his 11th year with the 49ers video operations department.

Bracken oversees all daily video operations responsibilities, including the production and editing of all practice and game films for team personnel. Additionally, Bracken and his staff coordinate film exchanges with other teams and NFL Films, as well as maintain the 49ers NFL and collegiate video library.

With the evolution of technology, Bracken's video department manages content on various video platforms, allowing players, coaches and staff to watch film in different locations on their iPads, laptops and other electronic/mobile devices.

Bracken is also a member of the NFL Video Director's Committee, working closely with various NFL Football Operations, NFL Information Technology and other League departments, while helping implement the league's cutting-edge and ever-changing gameday technology.

Prior to joining the 49ers, Bracken spent four years as the assistant video coordinator for the Florida State University athletic department, where he serviced 16 intercollegiate sports. While completing his undergraduate studies at Florida State, he served as a student assistant in the school's video department since 2003.

Bracken, and his wife, Erika, reside in Campbell, CA.



BRAD CLARK

VIDEO OPERATIONS MANAGER

4TH NFL SEASON × 4TH WITH 49ERS

Brad Clark is in his fourth year as the 49ers video operations manager.

Before joining the 49ers, Clark spent seven years as a support manager for DVSport, Inc. He was responsible for managing video editing platforms and networks for several NFL, CFL, and NCAA teams. Prior to his stint at DVSport, Clark spent two years as the video coordinator for the Menlo College football team. He was responsible for the production and editing of their practice and game film.

Clark graduated from Menlo College in Atherton, CA with a bachelor's degree in management. Originally from Lancaster, CA, Clark and his wife, Trang, currently reside in San Jose, CA.







JOE COSGROVE

VIDEO OPERATIONS ASSISTANT

8TH NFL SEASON × 6TH WITH 49ERS

Joe Cosgrove is in his fifth season with the 49ers as a video operations assistant after spending the 2016 season as an intern with the video department.

Cosgrove assists with all team video operations and game analysis for the football coaching staff. He also manages the partnership with DVSport and other game analysis and network software.

Cosgrove began his career in the NFL with the Philadelphia Eagles, where he served as a video department intern for two seasons (2014-15). In that role, he helped with the filming and editing of training camp and practice. He also worked both home and road games assisting with the Microsoft Surface Tablets for coaches both on the field and in the booth.

Originally from Ocean City, NJ, Cosgrove graduated from Ocean City High School before earning a degree in communication with a minor in film studies in 2015 from La Salle University (Philadelphia, PA). He now resides in Santa Clara, CA.



CORY MADDOCKS

VIDEO OPERATIONS ASSISTANT

8TH NFL SEASON × 6TH WITH 49ERS

Cory Maddocks is in his fifth season with the 49ers as a video operations assistant after spending the 2016 season as an intern with the video department.

Maddocks assists with all team video operations and game analysis for the football coaching staff. He also is filming from the endzone on game days. He also played a role in the new partnership of installing the DVSport Software in the building.

Maddocks began his career in the NFL with the Cleveland Browns, where he served as the video operations intern for two seasons (2014-15). In that role, he helped film practices, cut up film and operate the stillshot computer for the coaches' tablets on game day.

Originally from Olmsted Falls, OH, Maddocks graduated from Ohio University with a bachelor's degree in sports sciences in May of 2014. While at Ohio University, he was the student video coordinator for more than two years with the football team. He now resides in Santa Clara, CA and enjoys rooting for his other two favorite sports teams, the Cleveland Indians and the Cleveland Cavaliers.



2021 SAN FRANCISCO 49ERS ALPHABETICAL ROSTER

11	Aiyuk, Brandon	WR	6-0	200	2	85	Kittle, George	TE	6-4	250	5
51	Al-Shaair, Azeez	LB	6-2	228	3	5	Lance, Trey	QB	6-4	224	R
91	Armstead, Arik	DL	6-7	290	7	38	Lenoir, Deommodore	DB	5-10	200	R
65	Banks, Aaron	OL	6-5	325	R	50	Mack, Alex	С	6-4	311	13
64	Barrett, Alex	DL	6-2	250	2	7	Mayden, Jared	S	6-0	205	2
17	Benjamin, Travis	WR	5-10	175	9	69	McGlinchey, Mike	T	6-8	310	4
97	Bosa, Nick	DL	6-4	266	3	68	McKivitz, Colton	OL	6-6	301	2
64	Brendel, Jake	OL	6-4	299	4	49	Mitchell, Elijah	RB	5-10	200	R
60	Brunskill, Daniel	OL	6-5	300	3	76	Moore, Jaylon	OL	6-4	311	R
48	Burgess Jr., James	LB	6-0	230	5	33	Moore, Tarvarius	DB	6-2	200	4
78	Coleman, Shon	T	6-5	310	5	4	Moseley, Emmanuel	CB	5-11	190	4
66	Compton, Tom	OL	6-6	315	9	31	Mostert, Raheem	RB	5-10	205	7
86	Cracraft, River	WR	6-0	198	3	43	Nacua, Kai	S	6-0	205	4
65	Daniels, Darrion	DL	6-3	311	2	83	Pederson, Josh	TE	6-5	235	R
82	Dwelley, Ross	TE	6-5	235	4	46	Pepper, Taybor	LS	6-4	245	4
56	Ebukam, Samson	DL	6-3	245	5	88	Pruitt, MyCole	TE	6-2	245	6
25	Fields II, Mark	CB	5-10	180	2	3	Rosen, Josh	QB	6-4	226	3
45	Flannigan-Fowles, Demetrius	LB	6-2	223	2	19	Samuel, Deebo	WR	6-0	215	3
55	Ford, Dee	DL	6-2	252	8	18	Sanu Sr., Mohamed	WR	6-2	210	10
4	Fowler, Bennie	WR	6-1	218	7	28	Sermon, Trey	RB	6-0	215	R
22	Gallman II, Wayne	RB	6-0	216	5	61	Shepley, Dakoda	OL	6-5	290	2
10	Garoppolo, Jimmy	QB	6-2	225	8	81	Sherfield, Trent	WR	6-1	219	4
90	Givens, Kevin	DL	6-1	285	2	95	Street, Kentavius	DL	6-2	287	3
9	Gould, Robbie	K	6-0	190	17	7	Sudfeld, Nate	QB	6-6	227	6
57	Greenlaw, Dre	LB	6-0	230	3	59	Sullivan, Elijah	LB	6-0	215	R
53	Griffith, Jonas	LB	6-4	250	1	26	Tartt, Jaquiski	S	6-1	215	7
77	Gutierrez, Alfredo	OL	6-9	332	R	20	Thomas, Ambry	CB	6-0	190	R
35	Harris Jr., Tim	СВ	6-1	205	2	75	Tomlinson, Laken	OL	6-3	315	7
36	Harris, Marcell	LB	6-0	215	4	2	Verrett, Jason	CB	5-10	188	8
23	Hasty, JaMycal	RB	5-8	205	2	1	Ward, Jimmie	DB	5-11	195	8
58	Hilliard, Justin	LB	6-1	231	R	54	Warner, Fred	LB	6-3	230	4
40	Hokit, Josh	FB	6-1	225	1	7	Watkins Jr., Austin	WR	6-3	210	R
29	Hufanga, Talanoa	S	6-0	200	R	40	Webster, Ken	СВ	5-11	191	3
14	Hurd, Jalen	WR	6-5	230	3	6	Webster, Nsimba	WR	5-10	180	3
96	Hurst, Maurice	DL	6-2	291	4	84	White, Kevin	WR	6-3	216	5
13	James, Richie	WR	5-9	185	4	63	Williams, Isaiah	OL	6-3	296	2
41	Jefferson II, Tony	S	5-11	211	8	24	Williams, K'Waun	CB	5-9	185	7
15	Jennings, Jauan	WR	6-3	212	1	71	Williams, Trent	T	6-5	320	12
27	Johnson, Dontae	СВ	6-2	200	8	94	Willis, Jordan	DL	6-4	270	5
93	Jones, D.J.	DL	6-0	305	5	30	Wilson Jr., Jeff	RB	6-0	213	4
44	Juszczyk, Kyle	FB	6-1	235	9	32	Wilson, Tavon	S	6-0	208	10
62	Kaufusi, Corbin	OL	6-9	275	1	6	Wishnowsky, Mitch	P	6-2	220	3
58	Kelemete, Senio	OL	6-3	301	9	89	Woerner, Charlie	TE	6-5	241	2
92	Kerr, Zach	DL	6-2	334	8						
98	Key, Arden	DL	6-5	240	4		_	l Reserve			-
99	Kinlaw, Javon	DT	6-5	319	2	67	Skule, Justin	OL	6-6	315	3





BRANDON AIYUK





3.17.98 * RENO, NV * 2ND YEAR * ACQUIRED D-1B IN '20

AWARDS & HONORS

2020: Pepsi Zero Sugar Rookie of the Week (Week 3)

CAREER HIGHLIGHTS

With 10 recepts. vs. Was. (12/13/20), tied the franchise's rookie single-game record for most recepts. [WR Jerry Rice – 10 recepts. vs. LAR (12/9/85); RB Earl Cooper – 10 recepts. at NO (9/7/80)].

GOLDMINE

· Though he grew up in Nevada, Aiyuk has roots in Northern California. He attended Sierra (Rocklin, CA) College from 2016-17, where the 49ers spent training camp from 1981-1997. Additionally, Aiyuk began supporting the 49ers at a young age, thanks to his mom. "My mom's been a huge 49ers fan her whole life, so that kind of bled on me a little bit when I was younger," said Aiyuk. When he got the call informing him that he would be a member of the team, Aiyuk realized a childhood dream that he wasn't sure would come true. "There were a lot of people telling me before today and all week that it



was going to happen. So, it's crazy that it actually did happen."

AIYUK'S GOLDEN NUGGETS

- His last name is pronounced EYE-yook.
- Though he stands at 6-foot-0, Aiyuk recorded an 81-inch wingspan, equivalent to 6-foot-9.
- Aiyuk is only the second alum from a Northern Nevada high school to become a first-round NFL draft pick. Former DT Shawn Knight (Reed HS, NV) was drafted by the New Orleans Saints 11th overall in the 1987 NFL Draft.

GOLDMINE (CONTINUED)

• During his time at Sierra College and later Arizona State, Aiyuk was known for his work ethic on and off the field. Ben Noonan, who coached Aiyuk at Sierra College, found Aiyuk in the weight room constantly, improving his squat from 275 pounds coming out of high school to 500 pounds by May 2017. That drive carried over to the practice field, where Aiyuk routinely stayed for 30 minutes after every practice working on routes in the Rocklin heat. "It gets up to a good 110 degrees, and then he's out there until the daylight is gone with the quarterbacks after a four-hour day," Noonan said. "And demanding that the quarterbacks stay, you know, whether their arm was falling off or not."



AIYUK'S CAREER STATISTICS

					R	ECEIVING			RUSHING								
YEAR	TEAM	<u>GP</u>	GS	NO	<u>YDS</u>	AVG	<u>LG</u>	<u>TD</u>	ATT	YDS	<u>AVG</u>	<u>LG</u>	TD				
2020	SF	12	11	60	748	12.5	49	5	6	77	12.8	38t	2				
TOTALS		12	11	60	748	12.5	49	5	6	77	12.8	38t	2				

Additional Statistics:

Tackles - 3: 2020 (3)

Fumble Recoveries – 1: 2020 (1) Punt Returns – 2: 2020 (2) Punt Return Yards – 26: 2020 (26)

Milestones:

NFL Debut: at NYJ (9/20/20); **First Start:** at NYJ (9/20/20); **First Reception:** at NYJ (9/20/20 – 8–yd. pass from QB Jimmy Garoppolo); **First TD Reception:** vs. LAR (10/18/20 – 2–yd. TD pass from QB Jimmy Garoppolo); **First Rushing TD:** at NYG (9/27/20 – 19–yds.); **100–yd. Games:** 2, Last vs. Was. (12/13/20 – 119–yds.); **First Punt Return:** vs. Buf. (12/7/20 – 16–yd. PR)

AIYUK'S CAREER 100-YARD RECEIVING GAMES (2)	2)
---------------------------------------------	----

Date	0pp	Rec	Yds	Avg	TD	Date	Орр	Rec	Yds	Avg	TD
10/25/20	at NE	6	115	19.2	0	12/13/20	vs. Was.	10	119	11.9	0

AIYUK'S CAREER HIGHS

Receptions: 10 vs. Was. (12/13/20) **Receiving Yards:** 119 vs. Was. (12/13/20) **Long Reception:** 49 vs. Buf. (12/7/20)

Receiving TDs: 1 (5 times) Last at Dal. (12/20/20)

Rushes: 3 at NYG (9/27/20) **Rushing Yards:** 38 vs. Phi. (10/4/20) Long Rush: 38t vs. Phi. (10/4/20)

Rushing TDs: 1 (2 times) Last vs. Phi. (10/4/20) **Punt Returns:** 1 (2 times) Last vs. Was. (12/13/20)

Punt Return Yards: 16 vs. Buf. (12/7/20) **Long Punt Return:** 16 vs. Buf. (12/7/20)

AIYUK'S TRANSACTIONS

Originally the second of two 1st_round (25th overall) draft choices by SF in 2020...Placed on the Reserve/COVID_19 List on 11/4/20...Activated from the Reserve/COVID_19 List on 11/6/20...Placed on the Reserve/COVID_19 List on 11/20/20...Activated from the Reserve/COVID_19 List on 12/2/20.







2020

- Played in 12 games (11 starts) and recorded 60 recepts. for 748 yds. and 5 TDs to go along with 6 carries for 77 yds. and 2 TDs on the
- · Hauled in 5 recepts. for 70 yds. and added 3 carries for 31 yds. and 1 TD at NYG (9/27). His 19-yd. TD run marked the first TD of his career. According to the Elias Sports Bureau, became the first 49ers WR since 1970 whose first career TD was a rushing TD.
- With 1 rushing TD at NYG (9/27) and 1 rushing TD vs. Phi. (10/4), became the 1st 49ers WR to record a rushing TD in back-to-back games since WR Deebo Samuel in 2019 [1 vs. LAR (12/21/19) & 1 at Sea. (12/29/19)]. Also joined WR Tyreek Hill (Weeks 15-16, 2016) & Samuel as the only WRs with rush TDs in consecutive games in the last 5 seasons. His 38-yd.TD run is the longest by a 49ers WR since WR Terrell Owens in 2002 [38-yd. TD run vs. Was. (9/22/02)].
- Hauled in a 2-yd. TD recept. on 3rd-and-goal vs. LAR (10/18), marking his first career TD recept.
- Recorded 6 recepts, for a then career-high 115 yds. (19.2 avg.) at NE (10/25), marking his 1st career 100-yd. rec. game.
- With 7 total TDs on the season (5 rec. & 2 rush), finished with the 3rd-most total TDs by a 49ers rookie since 1970.

MOST TOTAL TDS SCORED BY A 49ERS ROOKIE, SINCE 1970														
Player Season Total TDs Rec. TDs Rush TDs														
1.	RB Roger Craig	1983	12	4	8									
2.	RB Earl Cooper	1980	9	4	5									
3.	WR Brandon Aiyuk	2020	7	5	2									
4.	WR Deebo Samuel	2019	6	3	3									
5.	RB William Floyd	1994	6	0	6									

With 10 recepts. and 119 yds. vs. Was. (12/13), became 1 of 3 49ers rookies since 1970 with 8-or-more recepts. and 100-or-more rec. yds. in a single game.

49ERS ROOKIES WITH 8-OR-MORE RECEPTS. & 100-OR-MORE REC. YDS. IN A SINGLE GAME, SINCE 1970 **TDs** Plaver Opp. Yds. Date Recepts. WR Brandon Aiyuk 12/13/20 vs. Was. 10 119 0 WR Deebo Samuel 11/17/19 134 n vs. Arz. WR Deebo Samuel 11/10/19 112 vs. Sea. WR Jerry Rice 12/9/85 vs. LAR 10 241

- Finished the game vs. Was. (12/13) with career-highs in recepts. (10) and rec. yds. (119), marking his 2nd career game with 100-ormore rec. yds. According to the Elias Sports Bureau, his 2 games with 100-or-more rec. yds. were tied for 2nd in a single season by a rookie in franchise history.
- With 748 rec. yds. on the season, ranked 3rd in franchise history for the most rec. yds. by a rookie.

MOST REC. YDS. IN A SINGLE SEASON BY A ROOKIE, FRANCHISE HISTORY													
	<u>Player</u>	<u>Year</u>	<u>Yds.</u>										
1.	Jerry Rice	1985	927										
2.	Deebo Samuel	2019	802										
3.	Brandon Aiyuk	2020	748										
4.	Gene Washington	1969	711										
5.	Dave Parks	1964	703										

2020 (CONTINUED)

• Registered 60 recepts. on the season, ranking 2nd in franchise history for the most recepts. by a rookie.

	MOST RECEPTS. IN A SINGLE SEASON BY A ROOKIE, FRANCHISE HISTORY													
	<u>Player</u> <u>Year</u> <u>Recepts.</u>													
1.	Earl Cooper (RB)	1980	83											
2.	Brandon Aiyuk	2020	60											
3.	Deebo Samuel	2019	57											
4.	Gene Washington	1969	51											
5.	Jerry Rice	1985	49											

COLLEGE

Appeared in 25 games in two seasons (2018-19) at Arizona State and registered 98 recepts. for 1,666 yds. and 11 TDs. Also recorded 28 KORs for 760 yds. (27.1 avg.) and 25 PRs for 293 yds. (11.7 avg.) and 1 TD. As a senior in 2019, earned Third-Team All-America honors. He appeared in 12 games and recorded 65 recepts. for 1,192 yds. and 8 TDs. Also added 14 KORs for 446 yds. (31.9 avg.) and 14 PRs for 226 yds. (16.1 avg.) and 1 TD. Played in all 13 games as a junior in 2018 after transferring to Arizona State, recording 33 recepts, for 474 yds, and 3 TDs, Added 14 KORs for 314 yds, (22.4 avg.) and 11 PRs for 67 yds. (6.1 avg.). Played two seasons (2016-17) at Sierra (Rocklin, CA) College where he appeared in 20 games and recorded 89 recepts., 1,533 rec. yds. and 19 TDs. Appeared in 10 games as a sophomore in 2017, registering 60 recepts. for 960 yds. and 14 TDs. As a freshman in 2016, recorded 29 recepts. for 573 yds. and 5 TDs in 10 games.

PERSONAL

- · Attended Robert McQueen (Reno, NV) HS where he was named first team All-Northern Nevada as a senior.
- Born Brandon Aiyuk (3/17/98) in Reno, NV.

INJURY REPORT

2020: Inactive vs. Arz. (9/13) with a hamstring injury. Inactive vs. Sea. (1/3/21) with an ankle injury.

	AIYUK'S GAME-BY-GAME												
2020													
Date	Орр	W/L	P/S	Rec	Yds	Avg	Lg	TD					
Sep 13	Arz	L	-	-INA	CTIVE (Hams	string)–	_	_					
Sep 20	at NYJ	W	1/1	2	21	10.5	13	0					
Sep 27	at NYG	W	1/1	5	70	14.0	20	0					
Oct 4	Phi	L	1/1	2	18	9.0	14	0					
Oct 11	Mia	L	1/1	3	44	14.7	20	0					
Oct 18	LAR	W	1/1	2	12	6.0	10	1					
Oct 25	at NE	W	1/1	6	115	19.2	35	0					
Nov 1	at Sea	L	1/1	8	91	11.4	33	1					
	PLACED ON RESERVE/COVID-19 ON 11/4												
Nov 5	GB	L	-	-RE	SERVE/COVI	D-19-	_	_					
		AC	TIVATED	FROM	RESERVE/C	OVID-19 0	N 11/6						
Nov 15	at NO	L	1/1	7	75	10.7	22	1					
			PLACE	ON RE	ESERVE/COV	ID-19 ON 1	11/20						
Nov 29	at LAR	W	-	-RE	SERVE/COVI	D-19-	-	_					
		AC	TIVATED	FROM	RESERVE/C	OVID-19 0	N 12/2						
Dec 7	Buf	L	1/0	5	95	19.0	49	1					
Dec 13	Was	L	1/1	10	119	11.9	19	0					
Dec 20	at Dal	L	1/1	9	73	8.1	26	1					
Dec 26	at Arz	W	1/1	1	15	15.0	15	0					
Jan 3	Sea	L	_	– IN	ACTIVE (Ank	le) –	_						
TOTALS			12/11	60	748	12.5	49	5					





AZEEZ AL-SHAAIR





6-2 × 228 × FLORIDA ATLANTIC

8.4.97 * TAMPA, FL * 3RD YEAR * ACQUIRED FA IN '19

AWARDS & HONORS

2019: 49ers Community Relations Rookie Player Award

GOLDMINE

Al-Shaair grew up in a family of nine, with his mother, Naadhirah, supporting him and his seven siblings. In 2012, struggling to make ends meet, the family moved into their grandmother's home in Tampa, FL. One night, Al-Shaair awoke to the smell of smoke encompassing the house. He was able to wake up and lead the rest of his family to safety, as they watched the house burn down. The family moved from place to place before settling in a longstay motel. Al-Shaair chose to



sleep on the floor, as the family had to fit into one room. He trekked two hours by bus each day to attend school and football practice, often only eating once a day, making sure any leftover food went to his mom and siblings. His work ethic on and off the field grew in that adversity. "My mom always told me, 'What's meant for you is meant for you," Al-Shaair said. "All you can do is put forth the effort, and I believe that I've done that."

While at Florida Atlantic, Al-Shaair decided to move his two younger brothers, Abdul-Lateef and Abdur-Rahmaan, into his Boca Raton apartment. Constantly worrying about whether they were eating or getting into trouble, Al-Shaair began to serve as the father figure of the household. "They were doing bad in school with their grades. I moved them here to put them in a different environment," said Al-Shaair.




AL-SHAAIR'S GOLDEN NUGGETS

- His name is pronounced uh-ZEEZ, all-SHY-urr.
- Recipient of the N4A Wilma Rudolph Student-Athlete Achievement Award, which honors any collegiate student-athlete who has overcome great personal, academic, and/or emotional odds to achieve academic success while participating in intercollegiate athletics.

GOLDMINE (CONTINUED)

- During Week 13 of the 2020 season, 49ers players wore custom cleats as a part of the NFL's annual My Cause, My Cleats campaign. Al-Shaair and his teammates highlighted their respective causes, with Al-Shaair representing the Multiple Sclerosis Society.
- In November of 2019, the 49ers teamed up with Martha's Kitchen of San Jose to serve Thanksgiving dinner



to over 300 people in need. Members of the team served food, bussed tables and refilled beverages. The team also provided toiletries and giveaways to all those in attendance.







GOLDMINE (CONTINUED)

 Prior to Week 2's matchup in Cincinnati during the 2019 season, the 49ers spent time in Youngstown, OH, where they participated in the Community Blitz. Al-Shaair and some of his teammates visited Easter Seals Center for Rehabilitation. The players spent time painting and playing games with several seniors at the facility.



 The 49ers LBs welcomed eight foster youth from Unity Care to Levi's Stadium in December of 2019. This group received gifts and much needed resources, like bedding and new shoes, this holiday season. The linebackers chose to support foster youth to honor teammate Dre Greenlaw who is a former foster youth.



Al-Shaair participated in the 49ers Annual Community Day, helping pack more than 31,000 nutritious meals in collaboration with Feeding Children Anywhere. The meals, along with groceries and backpacks, were distributed to those most in need in East San Jose.

AL-SHAAIR'S CAREER STATISTICS

TACKLES									INTERCEPTIONS					FUMBLES		
YEAR	TEAM	<u>GP</u>	GS	TOT	<u>SOL</u>	AST	SACKS	<u>YDS</u>	INT	YDS	<u>LG</u>	<u>TD</u>	<u>PD</u>	FF	FR	YDS
2019	SF	15	4	11	6	5	0.0	0.0	0	0	-	0	0	0	0	0
2020	SF	16	5	34	21	13	0.0	0.0	1	0	_	0	2	1	0	0
TOTALS		31	9	45	27	18	0.0	0.0	1	0	-	0	2	1	0	0

PLAYOFFS

TACKLES										ll ll	FUMBLES					
YEAR	TEAM	<u>GP</u>	<u>GS</u>	<u>TOT</u>	<u>S0L</u>	<u>AST</u>	SACKS	YDS	<u>INT</u>	YDS	<u>LG</u>	<u>TD</u>	<u>PD</u>	FF	<u>FR</u>	YDS
2019	SF	0	0	0	0	0	0.0	0.0	0	0	-	0	0	0	0	0
TOTALS		0	0	0	0	0	0.0	0.0	0	0	_	0	0	0	0	0

Additional Statistics:

Special Teams Tackles - 10: 2019 (8); 2020 (2)

Milestones:

NFL Debut: at TB (9/8/19); First Start: vs. GB (11/24/19); First INT: Regular Season – vs. Phi. (10/4/20 – QB Carson Wentz); First FF: Regular Season – at NE (10/25/20 – FB Jakob Johnson)

AL-SHAAIR'S CAREER HIGHS

Total Tackles: Regular Season – 9 vs. Sea. (1/3/21)

Solo: Regular Season – 7 vs. Sea. (1/3/21)

Assists: Regular Season – 3 (2 times) Last vs. GB (11/5/20)

Passes Defensed: Regular Season – 1 (2 times) Last vs. Sea. (1/3/21)

Interceptions: Regular Season – 1 vs. Phi. (10/4/20) Forced Fumbles: Regular Season – 1 at NE (10/25/20)

AL-SHAAIR'S TRANSACTIONS

Originally signed as an undrafted free agent by SF on 5/3/19.



2020

- Played in all 16 games (5 starts) and recorded career-highs in tackles (34), INTs (1), PDs (2) and FFs (1).
- Intercepted an Eagles QB Carson Wentz pass that was tipped by DT Javon Kinlaw vs. Phi. (10/4), marking his 1st career INT.
- Forced a Patriots FB Jakob Johnson fumble at NE (10/25), his 1st career FF.

2019

 Played in 15 games (4 starts) and registered 11 tackles. Also ranked t-3rd on the team with 8 special teams tackles.

COLLEGE

Appeared in 43 games (42 starts) during his four-year career at Florida Atlantic and registered 397 tackles, 32.5 TFLs, 8 PDs, 7.5 sacks, 2 FFs and 1 INT (returned for a TD). In 2018, earned the Wilma Rudolph Student-Athlete Achievement Award presented by the National Association of Academic and Student-Athlete Development Professionals (N4A), which honors student-athletes who have overcome great personal, academic, and/or emotional odds to achieve academic success while participating in intercollegiate athletics. Started all 6 games in which he appeared and tallied 43 tackles, 2.5 TFLs, 1.5 sacks and 1 PD. As a junior, earned First-Team Conference-USA honors after starting 13 games and recording a Conference USA-high 147 tackles, to go along with 11 TFLs, 4 PDs, 2.5 sacks and 1 FF. In 2016, was named Conference USA Honorable Mention, started 12 games and notched 113 tackles, 12 TFLs, 2.0 sacks, 1 INT (returned for a TD) and 1 PD. As a freshman, earned Freshman All-America honors by USA Today and was named to Conference USA's All-Freshman team after playing in 12 games (11 starts) and registering 94 tackles, 7 TFLs, 2 PDs, 1.5 sacks and 1 FF.

PERSONAL

- Attended Hillsborough (Tampa, FL) HS where he was a two-time all-state, all-county and all-conference selection after finishing his career with 236 tackles, 15.0 sacks, 5 FFs and 2 INTs. Also blocked 8 FGAs on special teams.
- · Son of Naadhirah Lennon.
- Born Azeez Al-Shaair (8/4/97) in Tampa, FL.
- · Majored in public safety administration at Florida Atlantic.

INJURY REPORT

2019: Inactive vs. Arz. (11/17) with a concussion.

AL-SHAAIR'S GAME-BY-GAME

2020 Date

Opp

2019														
Date	Орр	W/L	P/S	Tot	Sol	Ast	Sk	Yds	Int	Yds	PD	FF	FR	Yds
Sep 8	at TB	W	1/0	0	0	0	0.0	0.0	0	0	0	0	0	0
Sep 15	at Cin	W	1/0	1	0	1	0.0	0.0	0	0	0	0	0	0
Sep 22	Pit	W	1/0	0	0	0	0.0	0.0	0	0	0	0	0	0
Oct 7	Cle	W	1/0	0	0	0	0.0	0.0	0	0	0	0	0	0
Oct 13	at LAR	W	1/0	0	0	0	0.0	0.0	0	0	0	0	0	0
Oct 20	at Was	W	1/0	0	0	0	0.0	0.0	0	0	0	0	0	0
Oct 27	Car	W	1/0	0	0	0	0.0	0.0	0	0	0	0	0	0
Oct 31	at Arz	W	1/0	0	0	0	0.0	0.0	0	0	0	0	0	0
Nov 11	Sea	L	1/0	0	0	0	0.0	0.0	0	0	0	0	0	0
Nov 17	Arz	W	_	_	INAC	CTIVE	(Cor	icuss	ion)	_	_	_	_	_
Nov 24	GB	W	1/1	1	0	1	0.0	0.0	0	0	0	0	0	0
Dec 1	at Bal	L	1/1	3	2	1	0.0	0.0	0	0	0	0	0	0
Dec 8	at NO	W	1/0	0	0	0	0.0	0.0	0	0	0	0	0	0
Dec 15	Atl	L	1/1	1	1	0	0.0	0.0	0	0	0	0	0	0
Dec 21	LAR	W	1/0	2	1	1	0.0	0.0	0	0	0	0	0	0
Dec 29	at Sea	W	1/1	3	2	1	0.0	0.0	0	0	0	0	0	0
TOTALS			15/4	11	6	5	0.0	0.0	0	0	0	0	0	0

Duto	ОРР	**/ -	.,.	101	<u> </u>	7101	<u> </u>	<u> </u>		1 40				1 40
Sep 13	Arz	L	1/0	0	0	0	0.0	0.0	0	0	0	0	0	0
Sep 20	at NYJ	W	1/0	2	1	1	0.0	0.0	0	0	0	0	0	0
Sep 27	at NYG	W	1/0	1	1	0	0.0	0.0	0	0	0	0	0	0
Oct 4	Phi	L	1/1	3	2	1	0.0	0.0	1	0	1	0	0	0
Oct 11	Mia	L	1/0	0	0	0	0.0	0.0	0	0	0	0	0	0
Oct 18	LAR	W	1/0	0	0	0	0.0	0.0	0	0	0	0	0	0
Oct 25	at NE	W	1/1	5	2	3	0.0	0.0	0	0	0	1	0	0
Nov 1	at Sea	L	1/0	1	1	0	0.0	0.0	0	0	0	0	0	0
Nov 5	GB	L	1/1	4	1	3	0.0	0.0	0	0	0	0	0	0
Nov 15	at NO	L	1/0	0	0	0	0.0	0.0	0	0	0	0	0	0
Nov 29	at LAR	W	1/0	0	0	0	0.0	0.0	0	0	0	0	0	0
Dec 7	Buf	L	1/0	0	0	0	0.0	0.0	0	0	0	0	0	0
Dec 13	Was	L	1/0	5	4	1	0.0	0.0	0	0	0	0	0	0
Dec 20	at Dal	L	1/0	4	2	2	0.0	0.0	0	0	0	0	0	0
Dec 26	at Arz	W	1/1	0	0	0	0.0	0.0	0	0	0	0	0	0
Jan 3	Sea	L	1/1	9	7	2	0.0	0.0	0	0	1	0	0	0
TOTALS			16/5	34	21	13	0.0	0.0	1	0	2	1	0	0

W/L P/S Tot Sol Ast Sk Yds Int Yds PD FF FR Yds

2019 Postseason

Date	Орр	W/L	P/S	Tot	Sol Ast	Sk	Yds	Int	Yds	PD	FF	FR	Yds
Jan 11	Min	W	_	_	INACTIVE	_	_	_	_	_	_	_	_
Jan 19	GB	W	_	_	INACTIVE	_	_	_	_	_	_	_	_
Feb 2	at KC	L	_	_	INACTIVE	_	_	_	_	_	_	_	
TOTALS			0/0	0	0 0	0.0	0.0	0	0	0	0	0	0





ARIK ARMSTEAD





6-7 × 290 × OREGON

11.15.93 * ELK GROVE, CA * 7TH YEAR * ACQUIRED D-1 IN '15

AWARDS & HONORS

2020: NFLPA Community MVP (Week 10)

2020: 49ers Walter Payton NFL Man of the Year Nominee, Perry/Yonamine Unity Award

GOLDMINE

• In May of 2020, Armstead donated \$50,000 to Sacramento's Mercy Housing for students to be able to participate in distance learning. The donation will provide 350 Chromebooks to students, as well as one-year of pre-paid internet service for those families, many of whom have multiple students in their households. Also included in the donation were education kits consisting of learning activities, books, supplies and even healthy snacks benefiting children of all ages who remain physically at home, unable to visit their schools because of the coronavirus pandemic. "These are things that people should have access to, these are things that students in other communities do have access to, so this is just a baseline of essential needs for them to be successful in the classroom," said Armstead. "I think people need to realize that some of the things we're experiencing right now maybe the new norm, even when the virus calms down." Armstead took the time to personally deliver the Chromebooks to the recipients of the donation. "A lot of students had been disengaged before the pandemic, but even more so with school getting canceled and having to learn virtually and not having the technology and access," said Armstead. "I'm happy that I launched the foundation last year so that I could try to address some of these issues in my community."



Armstead returned to his hometown of Sacramento during the 2019 offseason to host the second charity weekend for his foundation, Armstead Academic Project, which promotes equal opportunities through education. The festivities kicked off as teammates Ronald Blair III, Richard Sherman, Jaquiski Tartt and Ahkello Witherspoon joined Armstead for a charity gala and silent auction which raised more than \$100,000. Armstead then led a youth camp the following morning, where the children were able to get hands-on lessons from the NFL players. Throughout the day, Armstead stressed the importance of hard work, sportsmanship and teamwork.

ARMSTEAD'S GOLDEN NUGGETS

- Named the 49ers representative for the Walter Payton Man of the Year Award in 2020, which recognizes an NFL player for his excellence on and off the field.
- Named the Perry/Yonamine Unity Award recipient in 2020. The award is presented to the 49ers player who exhibits an exceptional commitment to promoting unity within the team and in their community. The Perry/Yonamine Unity Award is named for the former 49ers players and pioneers of unity and diversity, Joe "The Jet" Perry and Wally Yonamine, and is voted on by the players.
- \infty Lists his parents, Guss and Christa, as the most influential people in his life. He also gives credit to his grandfather, Willie B. Armstead, an Air Force veteran, for instilling the value of integrity that his parents have passed along to him. "A lot of things he instilled in my dad have carried down to me. Having a family member who is more courageous than you can imagine and who served his country is a huge honor."
- Played both basketball and football at Oregon before focusing only on football in 2014.
- During Super Bowl 50's Media Day, Armstead joined Sacramento's ABC10 sports team as a reporter to learn what it is like to cover NFL players during one of the most hectic events of the year. Held at SAP Center in San Jose, Armstead interviewed former teammates, fans, media members and Miss Universe. "It's like a feeding frenzy - everyone running around, and being part of that frenzy was a unique experience," said Armstead during the event.

GOLDMINE (CONTINUED)

· During the 2020 offseason, Armstead began implementing several installments of Story time with Arik Armstead using virtual platforms. For Earth Day, Armstead surprised a virtual classroom of 20 second-grade students with a story time, Q&A and conversations about the environment. For Mother's Day, he and his mom, Christa, read "Guess How Much I Love You" on the 49ers Instagram account. Education is at the forefront of Armstead's commitment to the



Bay Area, as the defensive lineman founded the Armstead Academic Project to ensure every student, no matter their socioeconomic status, has direct access to a quality education through a positive learning environment and resources needed in order to thrive and be successful.



GOLDMINE (CONTINUED)

 NFL players had the opportunity to participate in the NFL's annual My Cause, My Cleats campaign during Week 14 of the 2019 season. Armstead and his teammates represented their respective causes with custom-designed cleats in an effort to raise awareness and funding. In choosing the foundation Arik Armstead Academic Project which focuses on education equity, "I play for all children to have the right to quality education," said Armstead.

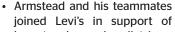


Members of the 49ers defensive line spent time with 25 local youth from the Fam 1st Foundation at Shoe Palace for a special holiday shopping experience on December 16, 2019. The Fam 1st Foundation is based in Oakland and focuses on underserved youth, aiming to build new generations of innovative thinkers to create solutions for the future of Oakland and beyond.



- If Armstead wasn't in the NFL, he would be playing basketball. He was a three-year starter in basketball at Pleasant Grove High School in Sacramento and played two years at the University of Oregon before focusing solely on football for the 2014 season. He entered his high school senior season listed as the number three prospect in NorCalPrep.com's Top 40 rankings for the class of 2012. "A big part of the recruiting pitch from Oregon was they were going to let me play two sports. We only lost 5 games during my time there. I wanted to go somewhere with the chance to win and be a part of something special."
- In 2017, Armstead returned to his hometown of Sacramento to hold his Annual free youth football camp. The camp was held in Elk Grove, CA and sponsors made it possible for 200 scholarships to be offered to interested kids. The kids participated in both football and conditioning drills with the players and then were allowed to ask questions to discuss not only football, but school, healthy choices, and other topics. Armstead's goal was to provide campers with a unique experience on the football field, as well as insight into the hard work and dedication that are needed to make it to the NFL. "I want the kids to enjoy themselves while also coming away learning that they can do whatever they put their mind to," said Armstead. "I want to teach them the things that helped me get where I am now like the importance of education, work ethic, and faith."

- Armstead's brother, Armond, was forced to retire before ever playing a down in the NFL. After playing collegiately at USC, Armond became an All-Star for the Toronto Argonauts of the Canadian Football League, helping the team win the league's 100th Grey Cup. He went on to sign with the New England Patriots in 2013, but medical issues forced him to hang up his cleats. "The biggest thing he has told me through this process is, 'at the end of the day, it's just football.' Having a brother who played at this level makes everything less overwhelming."
- In April of 2018, Armstead worked with Leataata Floyd Elementary and 916 Ink to host a trip to the Imaginarium, where the young students developed their artistic abilities, while learning how to be better at communicating. The event was in conjunction with Armstead's foundation, which focuses on assisting at-risk youth, particularly through the means of education.





breast, colon and pediatric cancer warriors at the Crucial Catch Fashion Show presented by Dignity Health in October of 2018. 49ers players and cancer warriors took to the runway to show off their attire and share their stories of strength and courage with the audience.





ARMSTEAD'S CAREER STATISTICS

					TACKLES					II	NTERCEP'	TIONS		F	UMBLES	
YEAR	TEAM	<u>GP</u>	<u>GS</u>	TOT	SOL	<u>AST</u>	SACKS	YDS	<u>INT</u>	YDS	<u>LG</u>	<u>TD</u>	PD	<u>FF</u>	FR	YDS
2015	SF	16	1	19	13	6	2.0	12.0	0	0	-	0	0	0	0	0
2016	SF	8	4	21	11	10	2.5	4.5	0	0	_	0	0	1	0	0
2017	SF	6	6	16	8	8	1.5	8.5	0	0	_	0	1	0	0	0
2018	SF	16	16	48	33	15	3.0	19.0	0	0	_	0	0	0	0	0
2019	SF	16	16	54	32	22	10.0	73.0	0	0	-	0	2	2	1	0
2020	SF	16	16	49	29	20	3.5	25.5	0	0	_	0	3	0	0	0
TOTALS		78	59	207	126	81	22.5	142.5	0	0	_	0	6	3	1	0

PLAYOFFS

					TACKLES	5				II.	NTERCEP	TIONS		F	UMBLES	i
YEAR	TEAM	<u>GP</u>	<u>GS</u>	TOT	SOL	<u>AST</u>	SACKS	YDS	INT	YDS	<u>LG</u>	<u>TD</u>	PD	FF	FR	YDS
2019	SF	3	3	8	7	1	2.0	15.0	0	0	_	0	0	1	0	0
TOTALS		3	3	8	7	1	2.0	15.0	0	0	_	0	0	1	0	0

Additional Statistics:

Special Teams Tackles - 1: 2020 (1)

Milestones:

NFL Debut: vs. Min. (9/14/15); First Start: vs. StL (1/3/16); First Sack: Regular Season – at Arz. (9/27/15 – QB Carson Palmer); Postseason – vs. Min. (1/11/20 – QB Kirk Cousins); First FF: Regular Season – at Buf. (10/16/16 – QB Tyrod Taylor); Postseason – vs. GB (1/19/20 – QB Aaron Rodgers); First FR: Regular Season – at LAR (10/13/19 – QB Jared Goff); First Multi–Sack Game: Regular Season – vs. Car. (10/27/19 – 2.0; QB Kyle Allen); Multi–Sack Games: Regular Season – 4, Last at Dal. (12/20/20 – 2.0; QB Andy Dalton)

ARMSTEAD'S CAREER MULTI-SACK GAMES (4)

Date	Орр	Sacks	Yds	QB	1	Date	Орр	Sacks	Yds	QB
10/27/19	vs. Car.	2.0	11.0	Kyle Allen (2.0)		11/24/19	vs. GB	2.0	13.0	Aaron Rodgers (2.0)
11/11/19	vs. Sea.	1.5	12.0	Russell Wilson (1.5)		12/20/20	at Dal.	2.0	17.0	Andy Dalton (2.0)

ARMSTEAD'S CAREER HIGHS

Total Tackles: Regular Season - 8 (2 times) Last at Dal. (12/20/20);

Postseason – 3 (2 times) Last at KC (2/2/20)

Solo: Regular Season -5 (2 times) Last at Dal. (12/20/20); Postseason -3

vs. GB (1/19/20)

Assists: Regular Season - 4 (3 times) Last at LAC (9/30/18); Postseason -

1 at KC (2/2/20)

Sacks: Regular Season -2.0 (3 times) Last at Dal. (12/20/20); Postseason -1.0 (2 times) Last vs. GB (1/19/20)

Forced Fumbles: Regular Season – 1 (3 times) Last vs. Sea. (11/11/19);

Postseason – 1 vs. GB (1/19/20)

Fumble Recoveries: Regular Season – 1 at LAR (10/13/19)

Passes Defensed: Regular Season – 1 (5 times) Last vs. LAR (10/18/20)

ARMSTEAD'S TRANSACTIONS

Originally a 1st—round (17th overall) draft choice by SF in 2015...Placed on the Injured Reserve List on 11/8/16...Placed on the Injured Reserve List on 10/17/17... Signed a five—year extension through 2024 with SF on 3/16/20...Placed on the Reserve/COVID—19 List on 11/16/20...Activated from the Reserve/COVID—19 List on 11/25/20.





2020

- Started all 16 games and registered 49 tackles, 3.5 sacks and 3 PDs.
- Brought down Jets QB Sam Darnold at NYJ (9/20) for a 6-yd. loss, marking his first sack of the season and 20th of his career. Finished the game with 3 tackles, 1.0 sack and 1 PD.
- Combined with DL Kerry Hyder Jr. to bring down Eagles QB Carson Wentz for 0.5 sack vs. Phi. (10/4).
- Finished the game at Dal. (12/20) with 8 tackles and 2.0 sacks, marking his 4th career multi-sack game and first since 2019 [2.0 vs. GB (11/24/19)].

2019

- Started all 16 games and registered single-season career-highs in tackles (54), sacks (10.0), FFs (2) and FRs (1). Also started all 3 postseason games and notched 8 tackles, 2.0 sacks and 1 FF.
- Sacked Buccaneers QB Jameis Winston at TB (9/8).
- On the first play of the game, brought down Bengals QB Andy Dalton for an 8-yd. loss at Cin. (9/15). Registered at least 1.0 sack in back-to-back games for the 2nd time in his career.
- Late in the 4th Qtr. with the 49ers trailing 17-20 vs. Pit (9/22), forced a Steelers RB James Conner fumble, marking his 2nd career FF [at Buf. (10/16/16)]. The fumble was recovered by DL DeForest Buckner, and the takeaway led to the game-winning TD pass from QB Jimmy Garoppolo to WR Dante Pettis.
- On the first play of the 2nd half at LAR (10/13), recovered a Rams fumble, marking the 1st FR of his career. The FR led to QB Jimmy Garoppolo's 1-yd. TD run. Also registered 0.5 sack on the day and tied his career-high with 6 tackles.
- Brought down Washington QB Case Keenum for a 9-yd. loss at Was. (10/20).
- Recorded 2.0 sacks vs. Car. (10/27), his first career multi-sack game. Registered at least 1.0 sack in back-to-back games for the 3rd time in his career.
- Notched 1.5 sacks and 1 FF vs. Sea. (11/11). It marked his 2nd FF of the season 3rd of his career.
- Brought down Cardinals QB Kyler Murray vs. Arz. (11/17) for an 11yd. loss. Has registered at least 1.0 sack in back-to-back games for the 4th time in his career and 3rd time this season.
- Registered 2.0 sacks vs. GB (11/24). This marked his 3rd game with at least 1.5 sacks. Has registered at least 1.0 sack in three consecutive games for the first time in his career.
- Made his postseason debut vs. Min. (1/11/20 NFC-D) and registered 1.0 sack of Vikings QB Kirk Cousins and 2 tackles. Helped the 49ers defense hold the Vikings to 147 total net yds. (21 rushing and 126 passing). The 147 total net yds. allowed are the fewest allowed in a postseason game in franchise history. It also marked the fewest total net yds. allowed in an NFL postseason game since 1/3/15 [Carolina held Arz. to 78 total net yds. (27 rushing and 51 passing)]. The 21 rushing yds. allowed by the 49ers defense is the fewest allowed in a postseason game in franchise history.
- Notched 3 tackles and a strip-sack of Packers QB Aaron Rodgers vs. GB (1/19/20 - NFC-C), marking his first postseason FF.

2018

- Started all 16 games and set single-season career highs in games started (16), tackles (48) and sacks (3.0).
- Sacked Chiefs QB Patrick Mahomes at KC (9/23) for his 1st sack of
- Notched a career-high five solo tackles and brought down Rams QB Jared Goff for 1.0 sack vs. LAR (10/21).
- Brought down Cardinals QB Josh Rosen for a 9-yd. loss at Arz. (10/28), marking his 3rd sack of the season and 9th of his career. Registered at least 1.0 sack in consecutive games for the first time in his career.

- · Started all 6 games in which he appeared and registered 16 tackles, 1.5 sacks and 1 PD before being placed on the Injured Reserve List on 10/17.
- · Brought down Seahawks QB Russell Wilson for an 8-yd. loss at Sea. (9/17).
- · Along with LB Brock Coyle, shared a 1-yd. sack of Colts QB Jacoby Brissett at Ind. (10/8).

2016

- Appeared in 8 games (4 starts) and recorded 21 tackles, 2.5 sacks and 1 FF before being placed on the Injured Reserve List on 11/8.
- As a part of a 49ers defense that registered the 1st shutout on opening day in franchise history, recorded his 3rd career sack vs. LAR (9/12), taking down QB Case Keenum for a 4-yd. loss.
- · Recorded 1.0 sack and the 1st FF of his career at Buf. (10/16), stripping the ball from Bills QB Tyrod Taylor.

2015

- · Appeared in all 16 games (1 start) during his rookie season and totaled 19 tackles and 2.0 sacks.
- Registered 3 tackles and the 1st sack of his NFL career at Arz. (9/27), bringing down Cardinals QB Carson Palmer for a 4-yd. loss.
- · Part of a defensive line unit that held the Falcons to 17 yds. rushing on 14 carries (1.2 avg.) vs. Atl. (11/8). This marked the 4th fewest rushing yds. allowed in a game by the 49ers since 2001.

COLLEGE

Played in 39 games and totaled 87 tackles, 4.0 sacks, 10.0 TFLs, 2 FRs, 1 FF and 2 PDs in his career. As a junior, earned All-Pac 12 Honorable Mention honors where he played in 13 games and registered 46 tackles, 2.5 sacks, 5.5 TFLs, 2 FRs and 1 FF. In 2013, played in 13 games and notched 15 tackles, 1.0 sack, 2.5 TFLs and 2 PDs. As a freshman, played in 13 games and tallied 16 tackles, 0.5 sack and 2.0 TFLs.

PERSONAL

- · Majored in general social science.
- · As a freshman at Oregon, joined the men's basketball team following the completion of the football season, redshirting for the program that claimed the Pac-12 Conference Tournament title and advanced to the Sweet 16 in the NCAA tournament.
- A two-way standout on the defensive and offensive lines at Pleasant Grove (Elk Grove, CA) HS, he participated in the U.S. Army All-American Game. As a senior, registered 42 tackles and 3.5 sacks.
- Armstead's father, Guss, played basketball at Sacramento State and his brother, Armond, played football at USC and spent a season with the New England Patriots before retiring from football in 2014.
- Born Arik Armstead (11/15/93) in Sacramento, CA.
- · Married to the former Mindy Harwood.

INJURY REPORT

2016: Placed on the Injured Reserve List on 11/8 with a shoulder injury.

2017: Placed on the Injured Reserve List on 10/17 with a hand injury.

TOTALS



ARMSTEAD'S GAME-BY-GAME

2015														
Date	Орр	W/L	P/S	Tot	Sol	Ast	Sk	Yds	Int	Yds	PD	FF	FR	Yds
Sep 14	Min	W	1/0	0	0	0	0.0	0.0	0	0	0	0	0	0
Sep 20	at Pit	L	1/0	0	0	0	0.0	0.0	0	0	0	0	0	0
Sep 27	at Arz	L	1/0	3	3	0	1.0	4.0	0	0	0	0	0	0
Oct 4	GB	L	1/0	2	1	1	0.0	0.0	0	0	0	0	0	0
Oct 11	at NYG	L	1/0	0	0	0	0.0	0.0	0	0	0	0	0	0
Oct 18	Bal	W	1/0	1	1	0	0.0	0.0	0	0	0	0	0	0
Oct 22	Sea	L	1/0	0	0	0	0.0	0.0	0	0	0	0	0	0
Nov 1	at StL	L	1/0	0	0	0	0.0	0.0	0	0	0	0	0	0
Nov 8	Atl	W	1/0	2	2	0	0.0	0.0	0	0	0	0	0	0
Nov 22	at Sea	L	1/0	5	2	3	0.0	0.0	0	0	0	0	0	0
Nov 29	Arz	L	1/0	0	0	0	0.0	0.0	0	0	0	0	0	0
Dec 6	at Chi	W	1/0	0	0	0	0.0	0.0	0	0	0	0	0	0
Dec 13	at Cle	L	1/0	1	1	0	1.0	8.0	0	0	0	0	0	0
Dec 20	Cin	L	1/0	2	0	2	0.0	0.0	0	0	0	0	0	0
Dec 27	at Det	L	1/0	2	2	0	0.0	0.0	0	0	0	0	0	0
Jan 3	StL	W	1/1	1	1	0	0.0	0.0	0	0	0	0	0	0
TOTALS				19	13	6	2.0	12.0	0	0	0	0	0	0

2016														
Date	Opp	W/L	P/S	Tot	Sol	Ast	Sk	Yds	Int	Yds	PD	FF	FR	Yds
Sep 12	LAR	W	1/0	1	1	0	1.0	4.0	0	0	0	0	0	0
Sep 18	at Car	L	1/0	2	1	1	0.0	0.0	0	0	0	0	0	0
Sep 25	at Sea	L	1/0	1	1	0	0.0	0.0	0	0	0	0	0	0
Oct 2	Dal	L	1/0	2	0	2	0.0	0.0	0	0	0	0	0	0
Oct 6	Arz	L	1/1	6	2	4	0.0	0.0	0	0	0	0	0	0
Oct 16	at Buf	L	1/1	3	3	0	1.0	0.0	0	0	0	1	0	0
Oct 23	TB	L	1/1	4	3	1	0.5	0.5	0	0	0	0	0	0
Nov 6	NO	L	1/1	2	0	2	0.0	0.0	0	0	0	0	0	0
		PL	ACED	II NO	NJUF	RED F	RESE	RVE	(Sho	ulde	r) 01	111	/8	

8/4 21 11 10 2.5 4.5 0 0 0 1 0 0

2017 Date	Opp	W/L	P/S	Tot	Sol	Ast	Sk	Yds	Int	Yds	PD	FF	FR	Yds
Sep 10	Car	L	1/1	3	3	0	0.0	0.0	0	0	0	0	0	0
Sep 17	at Sea	L	1/1	4	1	3	1.0	8.0	0	0	0	0	0	0
Sep 21	LAR	L	1/1	1	1	0	0.0	0.0	0	0	0	0	0	0
Oct 1	at Arz	L	1/1	0	0	0	0.0	0.0	0	0	0	0	0	0
Oct 8	at Ind	L	1/1	5	1	4	0.5	0.5	0	0	1	0	0	0
Oct 15	at Was	L	1/1	3	2	1	0.0	0.0	0	0	0	0	0	0
		PL	ACED	ON II	NJUR	ED F	RESE	RVE	(Han	d) 01	110	/17		
TOTALS			6/6	16	8	8	1.5	8.5	0	0	1	0	0	0

2018														
Date	Орр	W/L	P/S	Tot	Sol	Ast	Sk	Yds	Int	Yds	PD	FF	FR	Yds
Sep 9	at Min	L	1/1	5	3	2	0.0	0.0	0	0	0	0	0	0
Sep 16	Det	W	1/1	3	3	0	0.0	0.0	0	0	0	0	0	0
Sep 23	at KC	L	1/1	2	2	0	1.0	1.0	0	0	0	0	0	0
Sep 30	at LAC	L	1/1	5	1	4	0.0	0.0	0	0	0	0	0	0
Oct 7	Arz	L	1/1	3	3	0	0.0	0.0	0	0	0	0	0	0
Oct 15	at GB	L	1/1	3	3	0	0.0	0.0	0	0	0	0	0	0
Oct 21	LAR	L	1/1	5	5	0	1.0	9.0	0	0	0	0	0	0
Oct 28	at Arz	L	1/1	3	2	1	1.0	9.0	0	0	0	0	0	0
Nov 1	0ak	W	1/1	2	2	0	0.0	0.0	0	0	0	0	0	0
Nov 12	NYG	L	1/1	2	2	0	0.0	0.0	0	0	0	0	0	0
Nov 25	at TB	L	1/1	1	1	0	0.0	0.0	0	0	0	0	0	0
Dec 2	at Sea	L	1/1	2	1	1	0.0	0.0	0	0	0	0	0	0
Dec 9	Den	W	1/1	4	3	1	0.0	0.0	0	0	0	0	0	0
Dec 16	Sea	W	1/1	5	2	3	0.0	0.0	0	0	0	0	0	0
Dec 23	Chi	L	1/1	1	0	1	0.0	0.0	0	0	0	0	0	0
Dec 30	at LAR	L	1/1	2	0	2	0.0	0.0	0	0	0	0	0	0
TOTALS			16/16	48	33	15	3.0	19.0	0	0	0	0	0	0

2019														
Date	Орр	W/L	P/S	Tot	Sol	Ast	Sk	Yds	Int	Yds	PD	FF	FR	Yds
Sep 8	at TB	W	1/1	5	2	3	1.0	5.0	0	0	0	0	0	0
Sep 15	at Cin	W	1/1	3	2	1	1.0	8.0	0	0	0	0	0	0
Sep 22	Pit	W	1/1	1	1	0	0.0	0.0	0	0	0	1	0	0
Oct 7	Cle	W	1/1	5	3	2	0.0	0.0	0	0	0	0	0	0
Oct 13	at LAR	W	1/1	6	3	3	0.5	4.0	0	0	0	0	1	0
Oct 20	at Was	W	1/1	3	2	1	1.0	9.0	0	0	0	0	0	0
Oct 27	Car	W	1/1	3	3	0	2.0	11.0	0	0	0	0	0	0
Oct 31	at Arz	W	1/1	2	1	1	0.0	0.0	0	0	0	0	0	0
Nov 11	Sea	L	1/1	3	2	1	1.5	12.0	0	0	0	1	0	0
Nov 17	Arz	W	1/1	2	1	1	1.0	11.0	0	0	0	0	0	0
Nov 24	GB	W	1/1	5	2	3	2.0	13.0	0	0	0	0	0	0
Dec 1	at Bal	L	1/1	4	1	3	0.0	0.0	0	0	0	0	0	0
Dec 8	at NO	W	1/1	4	3	1	0.0	0.0	0	0	0	0	0	0
Dec 15	Atl	L	1/1	3	2	1	0.0	0.0	0	0	1	0	0	0
Dec 21	LAR	W	1/1	4	4	0	0.0	0.0	0	0	1	0	0	0
Dec 29	at Sea	W	1/1	1	0	1	0.0	0.0	0	0	0	0	0	0
TOTALS			16/16	54	32	22	10.0	73.0	0	0	2	2	1	0

2019 P0	stseas	on												
Date	Opp	W/L	P/S	Tot	Sol	Ast	Sk	Yds	Int	Yds	PD	FF	FR	Yds
Jan 11	Min	W	1/1	2	2	0	1.0	8.0	0	0	0	0	0	0
Jan 19	GB	W	1/1	3	3	0	1.0	7.0	0	0	0	1	0	0
Feb 2	at KC	L	1/1	3	2	1	0.0	0.0	0	0	0	0	0	0
TOTALS			3/3	8	7	1	2.0	15.0	0	0	0	1	0	0

2020														
<u>Date</u>	Opp	W/L	P/S	Tot	Sol	Ast	Sk	Yds	Int	Yds	PD	FF	FR	<u>Yds</u>
Sep 13	Arz	L	1/1	1	0	1	0.0	0.0	0	0	0	0	0	0
Sep 20	at NYJ	W	1/1	3	1	2	1.0	6.0	0	0	1	0	0	0
Sep 27	at NYG	W	1/1	3	2	1	0.0	0.0	0	0	0	0	0	0
Oct 4	Phi	W	1/1	5	4	1	0.5	2.5	0	0	0	0	0	0
Oct 11	Mia	L	1/1	2	1	1	0.0	0.0	0	0	0	0	0	0
Oct 18	LAR	W	1/1	2	0	2	0.0	0.0	0	0	1	0	0	0
Oct 25	at NE	W	1/1	1	1	0	0.0	0.0	0	0	0	0	0	0
Nov 1	at Sea	L	1/1	5	4	1	0.0	0.0	0	0	0	0	0	0
Nov 5	GB	L	1/1	0	0	0	0.0	0.0	0	0	0	0	0	0
Nov 15	at NO	L	1/1	2	2	0	0.0	0.0	0	0	0	0	0	0
Nov 29	at LAR	W	1/1	4	2	2	0.0	0.0	0	0	0	0	0	0
Dec 7	Buf	L	1/1	4	2	2	0.0	0.0	0	0	0	0	0	0
Dec 13	Was	L	1/1	2	1	1	0.0	0.0	0	0	0	0	0	0
Dec 20	at Dal	L	1/1	8	5	3	2.0	17.0	0	0	0	0	0	0
Dec 26	at Arz	W	1/1	5	3	2	0.0	0.0	0	0	0	0	0	0
Jan 3	Sea	L	1/1	2	1	1	0.0	0.0	0	0	1	0	0	0
TOTALS			16/16	49	29	20	3.5	25.5	0	0	3	0	0	0





ALEX BARRETT





6-2 × 250 × SAN DIEGO STATE

3.6.94 * MESA, AZ * 2ND YEAR * ACQUIRED FA IN '20

GOLDMINE

• In May of 2018, Barrett's father, Audry, passed away after a battle with Stage Four liver cirrhosis. Barrett and his father bonded over a love of football from the start. After stints with the Detroit Lions and the San Diego Fleet in the former AAF, Barrett was working for another shot in the NFL. On April 5, 2019, his hard work paid off as the then Oakland Raiders signed the defensive lineman. Not only did he join his late father's favorite team, but the day he signed happened to be his parents' wedding anniversary. "It was my parents' anniversary, so it was really weird and special," he said. "It's been the first year, well, my father passed away in May of 2018, so it's pretty much my parents first anniversary not together. Just being able to call my mom on that day was crazy."



BARRETT'S GOLDEN NUGGET

In addition to playing football, he lettered in track at Desert Ridge (Mesa, AZ) HS. He finished second in state in the shot put his senior season.

GOLDMINE (CONTINUED)

 Members of the 49ers defensive line spent time with 25 local youth from the Fam 1st Foundation at Shoe Palace for a special holiday shopping experience in December of 2019. The Fam 1st Foundation is based in Oakland and focuses on underserved youth, aiming to build new generations of innovative thinkers to create solutions for the future of Oakland and beyond.





- x x x x x

BARRETT'S CAREER STATISTICS

					TACKLES					II	NTERCEP	TIONS		F	UMBLES	3
YEAR	TEAM	<u>GP</u>	GS	<u>TOT</u>	SOL	<u>AST</u>	SACKS	YDS	INT	YDS	<u>LG</u>	<u>TD</u>	<u>PD</u>	FF	FR	YDS
2017	DET	2	0	1	0	1	0.0	0.0	0	0	_	0	0	0	0	0
2018	DET	_	_	_	PRA	CTICE SC	UAD —	_	-	_	_	_	_	-	_	_
2019	SF	_	_	_	PRA	CTICE SC	UAD –	-	_	_	_	_	_	_	_	_
2020	SF	7	0	5	0	5	0.0	0.0	0	0	_	0	0	0	0	0
TOTALS		9	0	6	0	6	0.0	0.0	0	0	_	0	0	0	0	0

PLAYOFFS

					TACKLES					ll ll	NTERCEP'	TIONS		F	UMBLES	
YEAR	TEAM	<u>GP</u>	<u>GS</u>	<u>TOT</u>	<u>SOL</u>	<u>AST</u>	SACKS	YDS	INT	YDS	<u>LG</u>	<u>TD</u>	<u>PD</u>	FF	<u>FR</u>	YDS
2019	SF	_	_	-	PR/	ACTICE SQ	UAD –	-	-	-	-	_	-	-	_	_
TOTALS		0	0	0	0	0	0.0	0.0	0	0	_	0	0	0	0	0

Milestones:

NFL Debut: vs. Arz. (9/10/17)

BARRETT'S CAREER HIGHS

Total Tackles: 1 (6 times) Last vs. Sea. (1/3/21)

Assists: 1 (6 times) Last vs. Sea. (1/3/21)

BARRETT'S TRANSACTIONS

Originally signed as an undrafted free agent with Det. on 5/12/17...Waived by Det. on 9/20/17...Signed to Det. practice squad on 9/22/17...Signed to Reserve/ Future contract with Det. on 1/1/18...Waived by Det. on 9/1/18...Signed to Det. practice squad on 9/2/18...Released by Det. on 9/19/18...Signed to Det. practice squad on 9/2/18...Released by Det. on 11/6/18...Signed a one—year deal with Oak. on 4/5/19...Waived/Injured by Oak. on 8/30/19...Signed to SF practice squad on 11/27/19...Signed a two—year deal with SF on 2/11/20...Waived by SF on 7/30/20...Re—signed with SF on a one—year deal on 8/2/20...Waived by SF on 9/5/20...Signed to SF practice squad on 9/23/20...Promoted to SF active roster on 10/7/20...Waived by SF on 10/26/20...Signed to SF practice squad on 11/28/20...Promoted to SF active roster on 12/12/20...Waived by SF on 12/14/20...Signed to SF practice squad on 12/16/20... Activated from the SF practice squad on 12/25/20...Reverted back to S

2020 (SAN FRANCISCO)

Spent time between the practice squad and active roster. Saw action in 7 games and finished with 5 tackles.

2019 (SAN FRANCISCO)

 Signed to the team's practice squad on 11/27 where he spent the remainder of the season.

2019 (AAF - SAN DIEGO FLEET)

 Signed with the Fleet where he registered 15 tackles, 2.0 sacks and 2 PDs in 8 games.

2018 (DETROIT)

Signed to Det. practice squad on 9/2 and was released on 9/18. Resigned to the Lions practice squad on 10/31 and was later released on 11/6.

2017 (DETROIT)

- Appeared in 2 games and registered 1 tackle. Signed to the Det. practice squad on 9/22 where he spent the remainder of the season.
- Made his NFL debut vs. Arz. (9/10), where he registered 1 tackle.

COLLEGE

Played in 50 games (38 starts) and recorded 169 tackles, 19.0 sacks, 40 TFLs, 2 INTs and 3 FFs at San Diego State. Named team captain as a senior in 2016 and a First-Team All-Mountain West selection after he appeared in 14 games (14 starts) and registered 53 tackles, 13.0 TFLs and 7.5 sacks. Started 14 games as a junior in 2015, recording 62 tackles, 13.0 TFLs, 5.5 sacks, 2 INTs and 2 FF, earning First-Team All-Mountain West honors. Started all 10 games in which he appeared as a sophomore in 2014, finishing with 39 tackles, 9.0 TFLs, 3.0 sacks and 1 FF. Appeared in 12 games as a freshman in 2013, registering 15 tackles, 5.0 TFLs and 3.0 sacks. Redshirted in 2012.

PERSONAL

- Attended Desert Ridge (Mesa, AZ) HS, where he was a two-time all-state selection. Named First-Team all-region on defense and East Valley all-region on both sides of the ball as a junior.
- · Majored in social science at San Diego State.
- Son of Audry and Elena Barrett.
- Born Alejandro Barrett (3/6/94) in Yuma, AZ.

BARRETT'S GAME-BY-GAME

2020

2017 (D	etroit)												
Date	Opp	W/L	P/S	Tot	Sol Ast	Sk	Yds	Int	Yds	PD	FF	FR	Yds
Sep 10	Arz	W	1/0	1	0 1	0.0	0.0	0	0	0	0	0	0
Sep 18	at NYG	W	1/0	0	0 0	0.0	0.0	0	0	0	0	0	0
				W	AIVED BY	DET	ONS	9/20					
		SI	GNED	TO DI	ET PRACT	ICE:	SQUA	D O	N 9/2	22			
Sep 24	Atl	L	_	_	PRACT	ICE S	QUA) —	_	_	_	_	_
Oct 1	at Min	W	_	_	PRACT	ICE S	QUA) —	_	_	_	_	_
Oct 8	Car	L	_	_	PRACT	ICE S	QUA) —	_	_	_	_	_
Oct 15	at NO	L	_	_	PRACT	ICE S	QUA) —	_	_	_	_	_
Oct 29	Pit	L	_	_	PRACT	ICE S	QUA) —	_	_	_	_	_
Nov 6	at GB	W	_	_	PRACT	ICE S	QUA) —	_	_	_	_	_
Nov 12	Cle	W	_	_	PRACT	ICE S	QUA) —	_	_	_	_	_
Nov 19	at Chi	W	_	_	PRACT	ICE S	QUA) —	_	_	_	_	_
Nov 23	Min	L	_	_	PRACT	ICE S	QUA) —	_	_	_	_	_
Dec 3	at Bal	L	_	_	PRACT	ICE S	QUA) —	_	_	_	_	_
Dec 10	at TB	W	_	_	PRACT	ICE S	QUA) —	_	_	_	_	_
Dec 16	Chi	W	_	_	PRACT	ICE S	QUA) —	_	_	_	_	_
Dec 24	at Cin	L	_	_	PRACT	ICE S	QUA) –	_	_	_	_	_
Dec 31	GB	W	_	_	PRACT	ICE S	QUA) –	_	_	_	_	
TOTALS			2/0	1	0 1	0.0	0.0	0	0	0	0	0	0

Date	Орр	W/L	P/S	Tot	Sol	Ast	Sk	Yds	Int	Yds	PD	FF	FR	Yds
		SI	GNED	TO SF	PR/	ACTI	CE S	QUAD	ON	9/23	}			
Sep 27	at NYG	W	_	-PI	RACT	ICE :	SQUA	D-	l –	_	_	_	_	_
Oct 4	Phi	L	_	-PI	RACT	ICE	SQUA	D-	_	_	_	_	_	_
		PR	ОМОТ	ED T	0 SF	ACT	IVE F	ROST	ER C	N 10	/7			
Oct 11	Mia	L	1/0	1	0	1	0.0	0.0	0	0	0	0	0	0
Oct 18	LAR	W	1/0	0	0	0	0.0	0.0	0	0	0	0	0	0
Oct 25	at NE	W	1/0	1	0	1	0.0	0.0	0	0	0	0	0	0
			WA	IVED	BY S	SF 0	N 10/	26						
		SI	GNED	TO SF	PR/	ACTI	CE S	QUAD	ON	10/2	8			
Nov 1	at Sea	L	_	-PI	RACT	ICE	SQUA	D-	–	_	_	_	_	_
Nov 5	GB	L	_	-Pl	RACT	ICE	SQUA	D-	_	_	_	_	_	_
Nov 15	at NO	L	_	-Pl	RACT	ICE	SQUA	D–	_	_	_	_	_	_
		AC	TIVAT	ED FI	ROM	SF F	PRAC	TICE	SQU	IAD 0	N 1	1/28	3	
Nov 29	at LAR	W	1/0	1	0	1	0.0	0.0	0	0	0	0	0	0
		RE	VERT	ED B <i>P</i>	ACK 1	TO S	F PR	ACTIO	CE S	QUAD	ON (11/	30	
Dec 7	Buf	L	_	-PI	RACT	ICE	SQUA	D–	l –	_	_	-	_	_
		PR	COMO	ED T	0 SF	ACT	IVE F	ROST	ER C)N 12	/12			
Dec 13	Was	L	1/0	0	0	0	0.0	0.0	0	0	0	0	0	0
			WA	IVED	BY S	SF 0	N 12/	14						
		SI	GNED	TO SF	PR/	ACTI	CE S	QUAD	ON (12/1	6			
Dec 20	at Dal	L	_	-PI	RACT	ICE	SQUA	D–	l –	_	_	_	_	_
		AC	TIVAT	ED FI	ROM	SF F	PRAC	TICE	SQU	IAD 0	N 12	2/25	5	
Dec 26	at Arz	W	1/0	1	0	1	0.0	0.0	0	0	0	0	0	0
		RE	VERT	ED B <i>A</i>	ACK 1	ro s	F PR	ACTIO	CE S	QUAE	ON (12/	28	
		PR	ROMOT	ED T	0 SF	ACT	IVE I	ROST	ER C)N 1/	1/21			
Jan 3	Sea	L	1/0	1_	0	1	0.0	0.0	0	0	0	0	0	0
TOTALS			7/0	5	0	5	0.0	0.0	0	0	0	0	0	0





TRAVIS BENJAMIN





5-10 × 175 × MIAMI

12.29.89 × BELLE GLADE, FL × 9TH YEAR × ACQUIRED FA IN '20

AWARDS & HONORS

2012: AFC Special Teams Player of the Week (Week 14)
2013: AFC Special Teams Player of the Week (Week 5)
2015: AFC Special Teams Player of the Week (Week 2)
2017: AFC Special Teams Player of the Week (Week 7)

GOLDMINE

• NFL players had the opportunity to participate in the NFL's annual My Cause, My Cleats campaign during a designated home game between Weeks 13-15 of 2018. Benjamin and his teammates represented their respective causes with custom-designed cleats in an effort to raise awareness and funding. Benjamin raised awareness for the Susan G. Komen Foundation. In 2018, he served as the Honorary Race Chair for the Susan G. Komen Race for the Cure in Orange County. Benjamin also co-hosted the Susan G. Komen Race for the Cure in 2016 in San Diego. He has been active in breast cancer awareness and research since the start of his career, as his mother and grandmother are survivors.



Growing up, Benjamin was raised primarily by his mother, Cynthia, and his grandmother, Jacquelyn. Cynthia worked hard to raise her family, and sometimes held multiple jobs to provide for her three kids. "My mother is my inspiration," Benjamin said. "She gave me a mindset that the only way you get where you want is with hard work. We never wanted to let her down." He grew close with his grandmother, Jacquelyn, who was always in the kitchen. Eventually, he could be the one found making the meals for the family. "When my mom and grandma were at work, I was the chef," said Benjamin. The tight-knit family grew closer, as Benjamin learned his grandmother was battling breast cancer. "It started out when I was in high school. My grandma had it first," said Benjamin. "She was diagnosed two times with breast cancer, but God bless her, because she's beaten it." The reprieve was shortlived, as Benjamin's mother, Cynthia, was diagnosed with the same form of cancer. "As I got toward college, either my freshman or sophomore year, my mom was diagnosed with it." After enduring treatment and chemotherapy, Cynthia was deemed cancer free to the relief of her family. "Those women are very strong. I think they're the toughest of the tough because their bodies change and their lives change. But (now they get to) wake up each and every morning knowing that God has given them another day to live."

BENJAMIN'S GOLDEN NUGGETS

- Lettered two years in track & field at Glades Central (Belle Glade, FL) HS. Ran the 100-meter dash along with the 4x100 and 4x400 relays. Also ran track at Miami.
- Comes from a family of athletes, as younger brother, Troy Stewart, played collegiately at Bethune-Cookman. Benjamin's cousin, Alphonso Marshall, played CB for the Chicago Bears from 2004-05.
- As a child, one of Benjamin's nicknames was 'Rabbit,' because he would chase rabbits that were escaping from burning cane fields. He credits the practice for his speed and agility. He estimates that he's caught about 10 over the years. "It is a special feeling when you catch that first one," he said.
- When he and his wife, Africa, got married in the summer of 2016, the couple had two ceremonies back in Miami, Florida: an American wedding and a traditional African wedding to honor Africa, who is Eritrean. "I respect her family and they respect me," Benjamin said. "And when she came to me and said we h



when she came to me and said we have to do the traditional African wedding, I was all in."

Benjamin grew up in Florida and became a fan of freshwater fishing at an early age.

GOLDMINE (CONTINUED)

• In June of 2017, Benjamin hosted the Travis Benjamin Youth Football camp in his hometown of Belle Glade, Florida, which allowed over 200 young football players to improve their skills with the help of other Belle Glade NFL players. The free camp also gave out a free backpack with school supplies to each child in attendance. "I love working with kids, knowing I was at that point in my life at one time where I needed help," said Benjamin. "Coming from here, everyone wants to play football, and the work and the grind you put into it pays off."





BENJAMIN'S CAREER STATISTICS	BENJ	AMIN'S	CAREER	STATISTICS	
------------------------------	------	--------	--------	------------	--

					R	ECEIVING				R	USHING		
YEAR	TEAM	<u>GP</u>	<u>GS</u>	NO NO	<u>YDS</u>	AVG	<u>LG</u>	<u>TD</u>	<u>ATT</u>	YDS	<u>AVG</u>	<u>LG</u>	<u>TD</u>
2012	CLE	14	3	18	298	16.6	69t	2	6	66	11.0	35	0
2013	CLE	8	3	5	105	21.0	39	0	1	45	45.0	45	0
2014	CLE	16	0	18	314	17.4	43	3	3	11	3.7	10	0
2015	CLE	16	15	68	966	14.2	61	5	4	12	3.0	10	0
2016	SD	14	8	47	677	14.4	54	4	2	-3	-1.5	-1	0
2017	LAC	16	3	34	567	16.7	62t	4	13	96	7.4	22	0
2018	LAC	12	3	12	186	15.5	46t	1	7	41	5.9	19	0
2019	LAC	5	2	6	30	5.0	13	0	0	0	_	_	0
2020	SF	-	-	_	RESI	ERVE/OPT-0	DUT -	-	-	-	-	-	_
TOTALS		101	37	208	3,143	15.1	69t	19	36	268	7.4	45	0

PLAYOFFS

					R	ECEIVING				R	USHING		
YEAR	TEAM	<u>GP</u>	<u>GS</u>	<u>NO</u>	<u>YDS</u>	<u>AVG</u>	<u>LG</u>	<u>TD</u>	<u>ATT</u>	<u>YDS</u>	<u>AVG</u>	<u>LG</u>	<u>TD</u>
2018	LAC	2	0	3	11	3.7	8	0	0	0	_	-	0
TOTALS		2	0	3	11	3.7	8	0	0	0	_	_	0

Additional Statistics:

Fumbles – Lost – 15–8: 2012 (1–1); 2013 (2–1); 2014 (2–1); 2015 (3–2); 2016 (5–3); 2017 (2–0)

Fumble Recoveries - 2: 2012 (1); 2014 (1)

Special Teams Fumble Recoveries – 5: 2013 (1); 2014 (1); 2015 (1); 2017 (2)

Tackles - 14: 2012 (2); 2013 (2); 2014 (1); 2015 (2); 2016 (4); 2017 (1); 2018 (1); 2019 (1)

Forced Fumbles - 1: 2014 (1)

Passing Attempts/Completions - 1/0: 2016 (1/0)

Special Teams Tackles - 1: 2015 (1)

Punt Returns – 109: 2012 (3); 2013 (22); 2014 (15); 2015 (28); 2016 (9); 2017 (27); 2018 (5)

Punt Return Yards - 1,189: 2012 (149); 2013 (257); 2014 (127); 2015 (324); 2016 (59); 2017 (257); 2018 (16)

Punts Returned for a TD – 4: 2012 (1); 2013 (1); 2015 (1); 2017 (1)

Kickoff Returns - Regular Season - 19: 2012 (3); 2013 (3); 2014 (12); 2018 (1) Postseason - 1: 2018 (1)

Kickoff Return Yards - Regular Season - 485: 2012 (86); 2013 (146); 2014 (246); 2018 (17) Postseason - 6: 2018 (6)

Milestones:

NFL Debut: vs. Phi. (9/9/12); First Start: at Den. (12/23/12); First Reception: Regular Season – vs. Phi. (9/9/12 – 12–yd. pass from QB Brandon Weeden); First TD Reception: Regular Season – vs. Buf. (9/23/12 – 22-yd. pass from QB Brandon Weeden); First Multi-TD Game: Regular Season – at Ten. (10/5/14 - 2 TDs); 100-yd. Games: Regular Season - 6, Last vs. KC (9/24/17 - 105 yds.); First Kickoff Return: Regular Season - at Bal. (9/27/12 - 24-yd. KOR); First Punt Return: Regular Season – at Bal. (9/27/12 – 40–yd. PR)

Date	Орр	Rec	Yds	Avg	TD	Date	Орр	Rec	Yds	Avg	TD
9/20/15	vs. Ten.	3	115	38.3	2	9/18/16	vs. Jax.	6	115	19.2	2
10/18/15	vs. Den.	9	117	13.0	0	10/9/16	at Oak.	7	117	16.7	0
11/15/15	at Pit.	7	113	16.1	0	9/24/17	vs. KC	5	105	21.0	0

BENJAMIN'S CAREER HIGHS

Receptions: Regular Season – 9 vs. Den. (10/18/15); Postseason – 3 at

Bal. (1/6/19)

Receiving Yards: Regular Season – 117 (2 times) Last at Oak. (10/9/16);

Postseason – 11 at Bal. (1/6/19)

Long Reception: Regular Season – 69t vs. Was. (12/16/12); Postseason –

8 at Bal. (1/6/19)

TD Receptions: Regular Season – 2 (3 times) Last vs. Jax. (9/18/16) **Rushes:** Regular Season – 2 (3 times) Last vs. Oak. (12/31/17) **Rushing Yards:** Regular Season – 45 vs. Det. (10/13/13)

Long Rush: Regular Season – 45 vs. Det. (10/13/13) **Punt Returns:** Regular Season – 7 vs. Buf. (10/3/13)

Punt Return Yards: Regular Season – 179 vs. Buf. (10/3/13) **Long Punt Return:** Regular Season – 93t vs. KC (12/9/12)

Kick Returns: Regular Season – 5 vs. Ind. (12/7/14); Postseason – 1 at

Bal. (1/6/19)

Kick Return Yards: Regular Season – 99 vs. Ind. (12/7/14); Postseason – 6 at Bal. (1/6/19)

Kick Return Long: Regular Season – 86 at GB. (10/20/13)

BENJAMIN'S TRANSACTIONS

Originally a 4th-round (100th overall) draft choice by Cle. in 2012...Placed on the Injured Reserve List on 10/30/13...Signed a four-year deal with SD on 3/10/16...Re-signed with LAC on a two-year contract on 4/15/19...Placed on the Injured Reserve List on 10/17/19...Signed a one-year deal with SF on 4/3/20... Placed on the Reserve/Opt—Out List on 8/5/20.

158







2019 (LOS ANGELES CHARGERS)

• Appeared in 5 games (2 starts) and recorded 6 recepts. for 30 yds. before being placed on the Injured Reserve List on 10/17.

2018 (LOS ANGELES CHARGERS)

- Appeared in 12 games (3 starts) and registered 12 recepts. for 186 yds. and 1 TD to go along with 7 rushes for 41 yds. Also added 1 KOR for 17 yds. (17.0 avg.) and 5 PRs for 16 yds (3.2 avg.) on special teams.
- Saw action in 2 postseason games and recorded 3 recepts. for 11 yds.in addition to 1 KOR for 6 yds (6.0 avg.) on special teams.
- Recorded 2 recepts. for 44 yds. and 1 TD at Pit. (12/2).

2017 (LOS ANGELES CHARGERS)

- Saw action in all 16 games (3 starts) and recorded 34 recepts. for 567 yds. and 4 TDs. Added a career-high 13 carries for 96 yds. Also returned a career-high 25 punts for 257 yds. (9.5 avg.) with 1 returned for a TD on special teams.
- Recorded 3 recepts. for 43 yds. and 1 TD at Den. (9/11).
- Registered 5 recepts. for 105 yds. vs. KC (9/24), his first 100-yd. game of the season.
- Hauled in 1 recept. for 42 yds. and 1 TD vs. Den. (10/22). With a 42 yd. TD recept. and a 65-yard PR for a TD, became the 2nd member of the Chargers in team history to score a TD on a recept. and PR in the same game, joining WR Eric Metcalf (11/30/97 vs. Den.).
- Notched 5 recepts. for 64 yds. and 1 TD at NE (10/29).
- Recorded 4 recepts. for 96 yds. and 1 TD vs. Oak. (12/31).

2016 (SAN DIEGO CHARGERS)

- Appeared in 14 games (8 starts) and recorded 47 recepts. for 677 yds. and 4 TDs. Returned 9 punts for 59 yds. (6.6 avg.) on special teams.
- Recorded 6 recepts. for 115 yds. and 2 TDs vs. Jax. (9/18), his first multi-TD game of the season.
- Registered 7 recepts. for a season-high 117 yds. at Oak. (10/9).
- Hauled in 3 recepts. for 44 yds. and 1 TD at Den. (10/30).
- Notched 2 recepts. for 56 yds. and 1 TD vs. Oak (12/18).

2015 (CLEVELAND)

- Saw action in all 16 games (15 starts) and registered a career-high 68 recepts. for 966 yds. and 5 TDs in addition to 4 carries for 12 yds. Returned 28 punts for 324 yds. (11.6 avg.) with 1 returned for a TD on special teams.
- Recorded 3 recepts. for 89 yds. and 1 TD at NYJ (9/13).
- Registered 3 recepts. for 115 yds. and 2 TDs vs. Ten. (9/20), marking his first career 100-yd. game. Also returned a punt for 78 yds. and a TD. With a 60-yd. TD recept. and 50-yd. TD recept, became the 2nd player in NFL history to post a PR TD and 2 TD recepts. of 50-or-more yds. in a game.
- Notched 4 recepts. for 45 yds. and 1 TD vs. Oak (9/27).
- Recorded a career-high 9 recepts. for 117 yds. vs. Den (10/18).
- Registered 7 recepts. for 113 yds. at Pit. (11/15).
- Hauled in 6 recepts. for 90 yds. and 1 TD vs. Bal (11/30).

2014 (CLEVELAND)

- Appeared in all 16 games and recorded 18 recepts. for 314 yds. and 3 TDs to go along with 3 carries for 11 yds. on the ground. Returned 15 punts for 127 yds. (8.5 avg.). and 12 KOs for 246 yds. (20.5 avg.) on special teams.
- Registered 2 recepts. for 20 yds. and 1 TD at Pit. (9/7).
- Registered a season-high 4 recepts. for 48 yds. and 2 TDs, marking his first career multi-TD game.

2013 (CLEVELAND)

- Saw action in 8 games (3 starts) and recorded 5 recepts. for 105 yds. and 1 rush for 45 yds. before being placed on the Injured Reserve List on 10/30. Returned 22 punts for 257 yds. (11.7 avg.) and 1 TD and 3 KORs for 146 yds. (48.7 avg.).
- Returned a punt for 79 yds. and a TD vs. Buf. (10/3).

2012 (CLEVELAND)

- As a rookie, saw action in 14 games (2 starts) and recorded 18 recepts. for 298 yds. and 2 TDs as well as 6 carries for 66 yds. on the ground. Returned 3 punts for 149 yds. (49.7 avg.) with 1 returned for a TD and recorded 3 KORs for 76 yds. (25.3 avg.) on special teams.
- Made NFL debut vs. Phi. (9/9).
- Registered 2 recepts. for 44 yds. and 1 TD vs. Buf (9/23), marking his first career TD recept.
- Returned a punt for 93 yds. and a TD vs. KC (12/9), becoming the first rookie in Browns history with a PR TD.
- Caught a 69-yd. TD pass from QB Brandon Weeden vs. Was. (12/16), his 2nd TD recept. of the season.
- Made 1st career start at Den. (12/23).

COLLEGE

Appeared in 49 games during his four-year career (2008-11) at Miami and recorded 131 recepts. for 2,146 yds. and 13 TDs. As a senior in 2011, appeared in 11 games and registered 41 recepts. for 609 yds. and 3 TDs. As a junior in 2010, appeared in 13 games and recorded 43 recepts. for 743 yds. and 3 TDs. Played in 13 games as a sophomore in 2009, registering 29 recepts. for 501 yds. and 4 TDs. As a freshman in 2008, appeared in 12 games and recorded 18 recepts. for 293 yds. and 3 TDs in addition to 5 carries for 42 yds. and 1 TD on the ground.

PERSONAL

- Attended Glades Central (Belle Glade, FL) HS, where he was a twotime All-Palm Beach County honoree and led the Raiders to a state championship as a junior. Lettered three years.
- · Majored in sports management at Miami.
- · Married to the former Africa Stefanos.
- Born Travis Jayvinski Benjamin (12/29/89) in Pahokee, FL.

INJURY REPORT

- **2012:** Inactive 2 games [at NYG (10/7) and vs. Cin. (10/14)] with a hamstring injury.
- **2013:** Placed on the Injured Reserve List on 10/30 with a knee injury.
- 2016: Inactive vs. Mia. (11/13) with a knee injury.
- **2018:** Inactive 4 games [at Buf. (9/16), at LAR (9/23), vs. Oak. (10/7) and at Cle. (10/14)] with a foot injury.
- **2019:** Inactive at Mia. (9/29) with a hip injury. Placed on the Injured Reserve List on 10/17 with a quad injury.



						BEN	JAMII	N'S G	AME-B	Y-GAI	ME						
2012 (Cle	eveland)								2015 (Cle								
<u>Date</u>	Орр	W/L	P/S	Rec	Yds	Avg	Lg	<u>TD</u>	<u>Date</u>		W/L	P/S	Rec	Yds	Avg	Lg	TD
Sep 9	Phi	L	1/0	1	12	12.0	12	0	Sep 13	at NYJ	L	1/1	3	89	29.7	54t	1
Sep 16	at Cin	L	1/1	0	0	-	_ 	0	Sep 20	Ten	W	1/1	3	115	38.3	60t	2
Sep 23 Sep 27	Buf at Bal	L L	1/0 1/0	2 2	44 26	22.0 13.0	22t 14	1 0	Sep 27 Oct 4	0ak at SD	L L	1/0 1/1	4 6	45 79	11.3 13.2	17 18	1 0
Oct 7	at NYG		1/U —		ACTIVE (Ham		-	_	Oct 4	at Bal	W	1/1	6	79 83	13.2	25	0
Oct 14	Cin	W	_		ACTIVE (Ham		_	_	Oct 18	Den	L	1/1	9	117	13.0	47	0
Oct 14	at Ind	Ľ	1/0	3	33	11.0	12	0	Oct 15	at StL	Ĺ	1/1	4	47	11.8	21	0
Oct 28	SD	W	1/0	0	0	_	_	0	Nov 1	Arz	Ĺ	1/1	3	26	8.7	17	0
Nov 4	Bal	Ë	1/0	1	19	19.0	19	Ö	Nov 5	at Cin	Ĺ	1/1	3	22	7.3	9	0
Nov 18	at Dal	Ĺ	1/0	0	0	_	_	0	Nov 15	at Pit	Ĺ	1/1	7	113	16.1	61	0
Nov 25	Pit	W	1/0	0	0	_	0	0	Nov 30	Bal	L	1/1	6	90	15.0	42t	1
Dec 2	at Oak	W	1/0	1	6	6.0	6	0	Dec 6	Cin	L	1/1	0	0	_	_	0
Dec 9	KC	W	1/0	0	0	_	_	0	Dec 13	SF	W	1/1	4	41	10.3	24	0
Dec 16	Was	L	1/0	1	69	69.0	69t	1	Dec 20	at Sea	L	1/1	3	26	8.7	13	0
Dec 23	at Den	L	1/1	3	46	15.3	21	0	Dec 27	at KC	L	1/1	2	20	10.0	12	0
Dec 30	at Pit	L	1/1	4	43	10.8	13	0	Jan 3	Pit	L	1/1	5	53	10.6	15	0
TOTALS			14/3	18	298	16.6	69t	2	TOTALS			16/15	68	966	14.2	61	5
2013 (Cle	eveland)								2016 (Sa								
<u>Date</u> `		W/L	P/S	Rec	Yds	Avg	Lg	TD	<u>Date</u>	Орр	W/L	P/S	Rec	Yds	Avg	Lg	TD
Sep 8	Mia	L	1/1	3	44	14.7	20	0	Sep 11	at KC	L	1/1	7	32	4.6	8	0
Sep 15	at Bal	L	1/1	1	22	22.0	22	0	Sep 18	Jax	W	1/1	6	115	19.2	45t	2
Sep 22	at Min	W	1/0	0	0	_	0	0	Sep 25	at Ind	L	1/0	4	82	20.5	43	0
Sep 29	Cin	W	1/1	1	39	39.0	39	0	Oct 2	NO .	L	1/1	4	48	12.0	25	0
Oct 3	Buf	W	1/0	0	0	_	0	0	0ct 9	at Oak	L	1/0	7	117	16.7	54	0
Oct 13	Det	L	1/0	0	0	_	0	0	Oct 13	Den	W	1/1	3	17	5.7	8	0
Oct 20	at GB	L	1/0	0	0	_	0	0	Oct 23	at Atl	W	1/0	4	54	13.5	21	0
Oct 27	at KC	L	1/0	0	0 DED DECEDI	— //F ///\ 0	0	0	Oct 30	at Den	L	1/0	3	44	14.7	18	1
TOTALS		PL	8/3		RED RESERY	<u>VE (Knee) U</u> 21.0		0	Nov 6 Nov 13	Ten Mia	W	1/1	1	5 NACTIVE (Kne	5.0	5	0
IUIALS			0/3	5	105	21.0	39	U	Nov 13	at Hou	L W	_ 1/0	- II	NACTIVE (KITE 8	e) – 8.0	- 8	0
2014 (Cle	(hnelove								Dec 4	TB	L	1/0	2	24	12.0	18	0
Date	Opp	W/L	P/S	Rec	Yds	Avg	Lg	TD	Dec 11	at Car	Ĺ	1/0	0	0	-	-	0
Sep 7	at Pit	L	1/0	2	20	10.0	11	1	Dec 18	0ak	Ĺ	1/1	2	56	28.0	47	1
Sep 14	NO	W	1/0	1	6	6.0	6	0	Dec 24	at Cle	Ĺ	1/1	3	75	25.0	50	Ö
Sep 21	Bal	ï	1/0	i	43	43.0	43	0	Jan 1	KC	ī	_	_	INACTIVE	_	_	_
Oct 5	at Ten	W	1/0	4	48	12.0	21	2	TOTALS			14/8	47	677	14.4	54	4
Oct 12	Pit	W	1/0	1	31	31.0	31	0									
Oct 19	at Jax	L	1/0	0	0	_	_	0	2017 (Lo	s Angeles	s Cha	rgers)					
Oct 26	0ak	W	1/0	0	0	_	_	0	<u>Date</u>	Орр	W/L	P/S	Rec	Yds	Avg	Lg	TD
Nov 2	TB	W	1/0	2	52	26.0	31	0	Sep 11	at Den	L	1/0	3	43	14.3	38t	1
Nov 6	at Cin	W	1/0	3	46	15.3	22	0	Sep 17	Mia	L	1/0	1	11	11.0	11	0
Nov 16	Hou	L	1/0	1	23	23.0	23	0	Sep 24	KC	L	1/0	5	105	21.0	44	0
Nov 23	at Atl	W	1/0	0	0	_	_	0	Oct 1	Phi	L	1/0	2	21	10.5	19	0
Nov 30	at Buf	L	1/0	0	0	_	_	0	Oct 8	at NYG		1/0	2	18	9.0	12	0
Dec 7	Ind	L	1/0	1	27	27.0	27	0	Oct 15	at Oak		1/1	0	0	-	-	0
Dec 14	Cin	L	1/0	1	9	9.0	9	0	Oct 22	Den	W	1/0	1	42	42.0	42t	1
Dec 21	at Car	L	1/0	0	0	_	_	0	Oct 29	at NE	L	1/1	5	64	12.8	24t	ı
Dec 28	at Bal	L_	1/0	10	9	9.0	9	0	Nov 12 Nov 19	at Jax	L	1/0	0	0	- 21.0	_ 21	0
TOTALS			16/0	18	314	17.4	43	3		Buf	W	1/0	1	21	21.0	21 46	0
									Nov 23 Dec 3	at Dal Cle	W W	1/0 1/1	3 4	50 68	16.7 17.0	46 39	0 0
									Dec 3 Dec 10	Was	W	1/1	2	21	10.5	39 14	0
									Dec 16	at KC	L	1/0	1	7	7.0	7	0
									Dec 16 Dec 24	at NYJ	W	1/0	0	0	7.0 —	_	0
									Dec 24	0ak	W	1/0	4	96	24.0	62t	1
									TOTALS	Jun		16/3	34	567	16.7	62t	4
									· JIMLO			. 5, 6	-	551	. 0.1	021	7



BENJAMIN'S GAME-BY-GAME

2018 (Los	Angele	s Cha	raers)					
Date `	Орр	W/L	P/S	Rec	Yds	Avg	Lg	TD
Sep 9	KC	L	1/1	1	1	1.0	1	0
Sep 16	at Buf	W	_	_	INACTIVE (Foot)	_	_	-
Sep 23	at LAR	L	_	_	INACTIVE (Foot)	_	_	_
Sep 30	SF	W	1/0	1	2	2.0	2	0
Oct 7	0ak	W	_	_	INACTIVE (Foot)	_	_	-
Oct 14	at Cle	W	_	_	INACTIVE (Foot)	_	_	-
Oct 21	Ten	W	1/0	1	13	13.0	13	0
Nov 4	at Sea	W	1/0	0	0	_	_	0
Nov 11	at Oak	W	1/0	0	0	_	_	0
Nov 18	Den	L	1/0	0	0	_	_	0
Nov 25	Arz	W	1/0	3	47	15.7	27	0
Dec 2	at Pit	W	1/1	2	44	22.0	46t	1
Dec 9	Cin	W	1/1	1	11	11.0	11	0
Dec 13	at KC	W	1/0	2	57	28.5	31	0
Dec 22	Bal	L	1/0	1	11	11.0	11	0
Dec 30	at Den	W	1/0	0	0		_	0
TOTALS			12/3	12	186	15.5	46t	1

2019 (Los	Angele	s Cha	rgers)					
Date `	Орр	W/L	P/S	Rec	Yds	Avg	Lg	TD
Sep 8	Ind	W	1/1	2	12	6.0	10	0
Sep 15	at Det	L	1/0	0	0	_	_	0
Sep 22	Hou	L	1/1	2	5	2.5	12	0
Sep 29	at Mia	W	_	_	INACTIVE (Hip)	_	_	_
Oct 6	Den	L	1/0	1	13	13.0	13	0
Oct 13	Pit	L	1/0	1	0	0.0	_	0
		PL/	ACED (ON INJU	JRED RESERVE	(Quad)	ON 10/17	
TOTALS			5/2	6	30	5.0	13	0

2018 Doct	season (Los	salannA s	Chargere)
ZUTO POSI	season n o	s Alloeles	Charnersi

		•	-	-	,			
Date	0pp	W/L	P/S	Rec	Yds	Avg	Lg	TD
Jan 6	at Bal	W	1/0	3	11	3.7	8	0
Jan 13	at NE	L	1/0	0	0	_	_	0
TOTALS			2/0	3	11	3.7	8	0





NICK BOSA





6-4 × 266 × OHIO STATE

10.23.97 × FORT LAUDERDALE, FL × 3RD YEAR × ACQUIRED D-1 IN '19

AWARDS & HONORS

2019: AP NFL Defensive Rookie of the Year, Pepsi Rookie of the Year, *Sporting News* Rookie of the Year, PFWA Rookie of the Year, PFWA Defensive Rookie of the Year, PFWA All-Rookie Team, NFC Pro Bowl, NFC Defensive Player of the Month (October), Defensive Rookie of the Month (October), NFC Defensive Player of the Week (Week



tober), NFC Defensive Player of the Week (Week 5 and Week 8)


CAREER HIGHLIGHTS

 Registered 9.0 sacks in his rookie season, the 4th-most by a 49ers rookie since 1982.

MOST SACKS IN A SINGLE SEASON BY A 49ERS ROOKIE, SINCE 1982												
	<u>Player</u>	<u>Year</u>	<u>Sacks</u>									
1.	LB Aldon Smith	2011	14.0									
2.	LB Charles Haley	1986	12.0									
3.	DT Dana Stubblefield	1993	10.5									
4.	DL Nick Bosa	2019	9.0									
5.	DE Andre Carter	2001	6.5									

GOLDMINE

 Bosa's father, John, a former member of the Miami Dolphins, encouraged sons Nick and Joey to try other sports like tennis, golf and baseball. However, Nick only had one sport in mind, and he let his parents know it. "Nick threw temper tantrums," John said. After successfully convincing his parents to let him play foot-



ball, Nick gave everything he had to the sport. Even as a kid on the field, he wasn't afraid to speak his mind. Early in his football career, Cheryl watched from the sideline at practice as Nick approached a coach. "I find out later they'd put Nick with the offense," she recalled. "And he walked up to this guy, totally by himself, tugged on his shirt and said, 'I don't want to play offense. I want to play defense."

BOSA'S GOLDEN NUGGETS

His father, John, was selected 16th overall by the Miami Dolphins in the 1987 NFL Draft. The following season, Miami chose his future uncle, Eric Kumerow, also 16th overall.



- The San Diego Chargers selected his brother, Joey, 3rd overall in the 2016 NFL Draft.
- The Bosa brothers had nicknames growing up, with Joey's being Big Bear and Nick's as Smaller Bear.
- In 2017, was the winner of the Big Ten's Smith-Brown Defensive Lineman of the Year Award, becoming the fourth-consecutive member of Ohio State to win the award, following his brother, Joey (2014-15) and Indianapolis Colts DE Tyquan Lewis (2016).



GOLDMINE (CONTINUED

Participated in the 49ers Annual Community Day, helping pack more than 31,000 nutritious meals in collaboration with Feeding Children Anywhere. The meals, along with groceries and backpacks, were distributed to those most in need in East San Jose.





	•															
	BOSA'S CAREER STATISTICS															
					TACKLES						NTERCEP	ZIONS		-	UMBLES	
YEAR TEAM GP GS TOT SOL AST SACKS									INT	YDS "	LG	<u>TD</u>	PD	<u>FF</u>	FR	YDS
2019	SF	16	14	47	32	15	9.0	<u>YDS</u> 77.0	1	46	46	0	2	1	2	6
2020	SF	2	2	6	3	3	0.0	0.0	0	0	_	0	0	1	0	0
TOTALS		18	16	53	35	18	9.0	77.0	1	46	46	0	2	2	2	6
PLAYOFI	FS															
					TACKLES					II	NTERCEP	TIONS		F	UMBLES	
YEAR	TEAM	<u>GP</u>	<u>GS</u>	<u>TOT</u>	<u>SOL</u>	<u>AST</u>	SACKS	<u>YDS</u>	<u>INT</u>	YDS	<u>LG</u>	<u>TD</u>	<u>PD</u>	<u>FF</u>	FR	YDS
2019	SF	3	3	15	11	4	4.0	35.0	0	0	-	0	2	1	0	0
TOTALS		3	3	15	11	4	4.0	35.0	0	0	_	0	2	1	0	0

Milestones:

NFL Debut: at TB (9/8/19); First Start: vs. Pit. (9/22/19); First Sack: Regular Season – at TB (9/8/19 – QB Jameis Winston); Postseason – vs. Min. (1/11/20 - QB Kirk Cousins); First FF: Regular Season - vs. Cle. (10/7/19 - QB Baker Mayfield); Postseason - at KC (2/2/20 - QB Patrick Mahomes); First FR: Regular Season – vs. Cle. (10/7/19 – QB Baker Mayfield); First Multi-Sack Game: Regular Season – vs. Cle. (10/7/19 – 2.0; QB Baker Mayfield); Postseason – vs. Min. (1/11/20 – 2.0; QB Kirk Cousins); Multi-Sack Games: Regular Season – 2, Last vs. Car. (10/27/19 – 3.0; QB Kyle Allen); Postseason – 1, vs. Min. (1/11/20 - 2.0; QB Kirk Cousins); First INT: Regular Season - vs. Car. (10/27/19 - QB Kyle Allen)

	BOSA'S CAREER MULTI-SACK GAMES (3)													
Орр	Sacks	Yds	QB	Date	Орр	Sacks	Yds	QB						
vs. Cle.	2.0	21.0	Baker Mayfield (2.0)	1/11/20*	vs. Min.	2.0	15.0	Kirk Cousins (2.0)						

10/27/19 *Postseason vs. Car.

Date

10/7/19

BOSA'S CAREER HIGHS

Total Tackles: Regular Season – 8 vs. Sea. (11/11/19); Postseason – 6 vs.

25.0

3.0

Solo: Regular Season – 5 (2 times) Last at Sea. (12/29/19); Postseason – 6 vs. Min. (1/11/20)

Assists: Regular Season – 5 vs. Sea. (11/11/19); Postseason – 2 (2 times)

Last at KC (2/2/20)

Sacks: Regular Season – 3.0 vs. Car. (10/27/19); Postseason – 2.0 vs.

Min. (1/11/20)

Fumble Recoveries: Regular Season – 1 (2 times) Last vs. GB (11/24/19) **Forced Fumbles:** Regular Season – 1 (2 times) Last vs. Arz. (9/13/20);

Postseason – 1 at KC (2/2/20)

Passes Defensed: Regular Season – 1 (2 times) Last at NO (12/8/19);

Postseason – 1 (2 times) Last at KC (2/2/20)

Interceptions: Regular Season – 1 vs. Car. (10/27/19)

BOSA'S TRANSACTIONS

Originally a 1st-round (2nd overall) draft choice by SF in 2019...Placed on the Injured Reserve List on 9/23/20.

Kyle Allen (3.0)



2020

- Started 2 contests before being placed on the Injured Reserve List on 9/23.
- Notched 6 tackles and 1 FF vs. Arz. (9/13), knocking the ball loose from Cardinals RB Chase Edmunds, marking his 2nd career FF.

2019

- Appeared in all 16 games (14 starts) and registered 47 tackles, 9.0 sacks, 1 INT, 1 FF and 2 FRs. Started all 3 postseason games and notched 15 tackles, 4.0 sacks, 2 PDs and 1 FF.
- Took down Buccaneers QB Jameis Winston for his 1st career sack in his NFL debut at TB (9/8).
- Named NFC Defensive Player of the Week as he registered 2.0 sacks, 1 FF and 1 FR vs. Cle. (10/7), marking his first career FF, FR and multi-sack game. According of ESPN Stats & Info, Bosa is the only 49ers player to register 2.0 sacks, 1 FF and 1 FR in a single-game in the last 25 years.
- Registered 7 tackles, 4 TFLs and 1.0 sack at Was. (10/20).
- Registered 3.0 sacks of Panthers QB Kyle Allen vs. Car. (10/27). He also added 4 tackles, 3 TFLs and his first career INT, which he returned 46 yds. to help set up 20-yd. FG by K Robbie Gould. Bosa joined Vikings DE/DT Kevin Williams (12/28/03) and Panthers DE Julius Peppers (10/13/02) as the only rookies to have at least 3.0 sacks and an interception in a single game since 1982. Bosa is the 6th player since 1982 to record at least 7.0 sacks through his first 7 career games.
- The 3.0 sacks vs. Car. (10/27) were the most by a member of the 49ers since LB Aldon Smith registered 5.5 sacks vs. Chi (11/19/12).
- At 22 years and 4 days old, became the 2nd-youngest player since sacks became an official statistic in 1982 to notch 3.0-or-more sacks in a game vs. Car. (10/27) [Colts LB Vernon Maxwell- 21 years and 321 days old; 3.0 sacks vs. Den. (9/11/83)].
- With 3.0 sacks in the 1st half vs. Car. (10/27), joined LB Aldon Smith [vs. Chi. (11/19/12)] and DE Bryant Young [vs. StL (9/11/05)] as the only member of the 49ers since 1991 with 3.0-or-more sacks in the 1st half of a game.
- Recovered a Packers QB Aaron Rodgers fumble vs. GB (11/24), marking the 2nd FR of his career. The takeaway set up a 2-yd. TD run by RB Tevin Coleman on the next play. Also sacked Rodgers for a 9-yd. loss.
- Made 2 tackles and 1.0 sack of Falcons QB Matt Ryan vs. Atl. (12/15).
- Made his postseason debut vs. Min. (1/11/20 NFC-D) and registered 2.0 sacks of Vikings QB Kirk Cousins and 6 tackles. Joined DT Dana Stubblefield [2.0 sacks vs. NYG (1/15/94) and NT Michael Carter [2.0 sacks vs. Chi. (1/6/85)] as the only 49ers rookies since 1982 to have 2.0 sacks-or-more in a postseason game. Helped the 49ers defense hold the Vikings to 147 total net yds. (21 rushing and 126 passing). The 147 total net yds. allowed are the fewest allowed in a postseason game in franchise history. It also marked the fewest total net yds. allowed in an NFL postseason game since 1/3/15 [Carolina held Arz. to 78 total net yds. (27 rushing and 51 passing)]. The 21 rushing yds. allowed by the 49ers defense is the fewest allowed in a postseason game in franchise history.

- Registered 4 tackles and 1.0 sack of Packers QB Aaron Rodgers vs. GB (1/19/20 NFC-C). Became the first 49ers rookie to register 3.0-or-more sacks in his first 2 postseason games, since sacks became an official statistic in 1982. Became the first rookie in the NFL with 3.0-or-more sacks in a single postseason since Texans DE J.J. Watt (3.5) and LB Brooks Reed (3.5) in 2011.
- Registered 5 tackles, 1.0 sack, 1 FF and 1 PD at KC (2/2/20 SB). Became the first rookie in the NFL with 4.0-or-more sacks in a single postseason since Patriots DE Garin Veris (4.0) in 1985 and just the 3rd rookie with 4.0-or-more sacks in a postseason, since 1982.

		IN A SINGLE	
	POSTSEASON BY A	RUUKIE, SINC	E 1982
	<u>Player</u>	<u>Year</u>	<u>Sacks</u>
1.	Greg Townsend, LAR	1983	4.5
2t.	Nick Bosa, SF	2019	4.0
	Garin Veris, NE	1985	4.0

COLLEGE

Appeared in 30 games (10 starts) in three seasons at Ohio State (2016-18) and registered 77 tackles, 17.5 sacks, 29 TFLs, 2 PDs, 2 FFs and 2 FRs. As a junior in 2018, started all 3 games in which he appeared and finished the season with 14 tackles, 6 TFLs, 4.0 sacks, 2 FRs and 1 FF, earning All-Big Ten Honorable Mention honors. In 2017, was named Big Ten Smith-Brown Defensive Lineman of the Year and an All-American by the American Football Coaches Association after appearing in 14 games (7 starts) and registering 34 tackles, 16 TFLs, a team-high 8.5 sacks and 1 FF. As a freshman in 2016, earned Freshman All-American honors by ESPN after appearing in 13 games for the Buckeyes and finishing with 29 tackles, 7 TFLs and 5.0 sacks.

PERSONAL

- Attended St. Thomas Aquinas (Fort Lauderdale, FL) HS where he was a two-time first-team 7A all-state honoree.
- As a senior in 2015, finished with 21 tackles, 13.5 TFLs and 5.0 sacks following his junior season with 56 tackles, 29.5 TFLs and 5.0 sacks.
- Studied communications at Ohio State.
- · Son of Cheryl and John Bosa.
- Born Nicholas John Bosa (10/23/97) in Fort Lauderdale, FL.

INJURY REPORT

2020: Placed on the Injured Reserve List on 9/23 with a knee injury.



BOSA'S GAME-BY-GAME

2019														
<u>Date</u>	Орр	W/L	P/S	Tot	Sol	Ast	Sk	Yds	Int	Yds	PD	FF	FR	Yds_
Sep 8	at TB	W	1/0	3	2	1	1.0	9.0	0	0	0	0	0	0
Sep 15	at Cin	W	1/0	0	0	0	0.0	0.0	0	0	0	0	0	0
Sep 22	Pit	W	1/1	1	1	0	0.0	0.0	0	0	0	0	0	0
0ct 7	Cle	W	1/1	4	4	0	2.0	21.0	0	0	0	1	1	0
Oct 13	at LAR	W	1/1	1	0	1	0.0	0.0	0	0	0	0	0	0
Oct 20	at Was	W	1/1	7	5	2	1.0	11.0	0	0	0	0	0	0
Oct 27	Car	W	1/1	4	4	0	3.0	25.0	1	46	1	0	0	0
Oct 31	at Arz	W	1/1	1	1	0	0.0	0.0	0	0	0	0	0	0
Nov 11	Sea	L	1/1	8	3	5	0.0	0.0	0	0	0	0	0	0
Nov 17	Arz	W	1/1	3	1	2	0.0	0.0	0	0	0	0	0	0
Nov 24	GB	W	1/1	3	2	1	1.0	9.0	0	0	0	0	1	6
Dec 1	at Bal	L	1/1	1	1	0	0.0	0.0	0	0	0	0	0	0
Dec 8	at NO	W	1/1	2	2	0	0.0	0.0	0	0	1	0	0	0
Dec 15	Atl	L	1/1	3	1	2	1.0	2.0	0	0	0	0	0	0
Dec 21	LAR	W	1/1	0	0	0	0.0	0.0	0	0	0	0	0	0
Dec 29	at Sea	W	1/1	6	5	1_	0.0	0.0	0	0	0	0	0	0
TOTALS			16/14	47	32	15	9.0	77.0	1	46	2	1	2	6

2020 Date	Орр	W/L	P/S	Tot	Sol	Ast	Sk	Yds	Int	Yds	PD	FF	FR	Yds
Sep 13	Arz	L	1/1	6	3	3	0.0	0.0	0	0	0	1	0	0
Sep 20	at NYJ	W	1/1	0	0	0	0.0	0.0	0	0	0	0	0	0
		PL	ACED	ON II	IJUF	RED F	RESE	RVE ((Kne	e) 01	19/2	23		
TOTALS				6									0	0

2019 Postseason

Date	Opp	W/L	P/S	Tot	Sol	Ast	Sk	Yds	Int	Yds	PD	FF	FR	Yds
Jan 11	Min	W	1/1	6	6	0	2.0	15.0	0	0	1	0	0	0
Jan 19	GB	W	1/1	4	2	2	1.0	13.0	0	0	0	0	0	0
Feb 2	at KC	L	1/1	5	3	2	1.0	7.0	0	0	1	1	0	0
TOTALS			3/3	15	11	4	4.0	35.0	0	0	2	1	0	0





JAKE BRENDEL





6-4 × 299 × UCLA

9.10.92 * PLANO, TX * 4TH YEAR * ACQUIRED FA IN '20

GOLDMINE

· NFL players had the opportunity to participate in the NFL's annual My Cause, My Cleats campaign during the 2018 season. Brendel represented the foundation, "Living for Zachary," named for former high school teammate Zachary Schraw, who passed away in 2009 on the Plano East High School football field. He died suddenly of cardiac arrest. "If there was an AED (automated external defibrillator) nearby, it could have saved Zachary's life, might have brought his heart back to life," Brendel



said. "The foundation is trying to make sure the next time that happens, a life can be saved."



BRENDEL'S GOLDEN NUGGET

- Growing up, Brendel's family was involved in local musical theater. During a production of "Annie," Brendel's dad, Bill, played "Daddy Warbucks," his mom was the musical director and Lauren and Jake played two background actors. "Jake was the dancer. The kid could dance and sing," said Bill.
- Enjoys fishing, particularly for bass, bluegills and walleye.
- Spent much of his childhood participating in various sports, such as football, basketball, baseball, lacrosse, wrestling and was a competitive swimmer in the backstroke and breaststroke.

GOLDMINE (CONTINUED)

• As a senior at UCLA in 2015, Brendel and his teammates suited up to play in their senior game at the Rose Bowl. He was joined by his entire family, including older sister, Lauren. Lauren had officially made captain in the Air Force the week before, and decided to skip her ceremonial pinning in order to watch her brother play. "It was great to have her there, especially being Military Appreciation Day," Jake said. "She loved every single aspect of it." Lauren, through her various assignments in the Air Force, was forced to miss a majority of her brother's games, but knew she wanted to be there for this one. "My feeling was, I'll be pinned for major, the next promotion, and then my family can be there," Lauren said. "Senior night was a one and only type thing for Jake. I couldn't miss that ceremony."





 $- \times \times \times \times$

BRENDEL'S CAREER STATISTICS

GAMES/STARTS – 21/3: 2016 (1/0); 2017 (16/0); 2018 (4/3); 2019 (0/0) **POSTSEASON GAMES/STARTS – 1/0:** 2016 (1/0)

Additional Statistics:

Tackles - 1: 2018 (1)

Milestones:

NFL Debut: vs. SF (11/27/16); **First Start:** at GB (11/11/18)

BRENDEL'S TRANSACTIONS

Originally signed as an undrafted free agent by Dal. on 5/6/16...Waived by Dal. on 9/3/16...Signed to Dal. practice squad on 9/4/16...Placed on practice squad Injured Reserve List on 9/22/16...Released by Dal. on 9/29/16...Signed to Mia. practice squad on 10/11/16...Promoted to Mia. active roster on 11/19/16...Signed a one—year deal with Mia. on 4/4/18...Placed on the Injured Reserve List on 9/2/18...Activated from the Injured Reserve List on 11/2/18...Placed on the Injured Reserve List on 12/12/18...Signed a one—year deal with Den. on 4/18/19...Waived by Den. on 8/31/19...Signed a one—year deal with SF on 2/7/20...Placed on the Reserve/Opt—Out List on 8/7/20.





2019 (DENVER/BALTIMORE)

• After spending training camp with Denver, was waived on 8/31. Later signed with Bal. on 11/27 and was waived on 11/30.

2018 (MIAMI)

- Was placed on the Injured Reserve List on 9/2 and later activated on 11/2.
- Appeared in 4 games (3 starts) before being placed on the Injured Reserve List on 12/12.
- Made first career start at GB (11/11) and recorded his first career tackle.

2017 (MIAMI)

· Appeared in all 16 games.

2016 (MIAMI)

- Appeared in 1 game after spending a majority of the season on the practice squad. Saw action in 1 postseason game.
- Made his NFL debut vs. SF (11/27).

COLLEGE

Started 52 games at C in five years at UCLA (2011-15). In 2015, started all 13 games as a team co-captain. Named second-team All-Conference selection and earned Second-Team All-Pac-12 honors. As a junior in 2014, started all 12 games in which he appeared and was named team co-captain for the second year and earned Second-Team All-Pac-12 honors. Started all 13 games in 2013 as a team co-captain. As a freshman in 2012, started all 14 games at C and was named First-Team Freshman All-America by *The Sporting News*. Redshirted in 2011.

PERSONAL

- Attended Plano (TX) East Senior HS, where he was named all-district first-team as an offensive lineman as a junior and senior.
- · Named a team captain as a junior and a senior.
- Began his high school career as a member of the DL before transitioning to OL for his junior and senior seasons.
- · Son of Bill Brendel and Carol Koch. Has one older sister, Lauren.
- Born Jacob William Brendel (9/10/92) in Madison, WI.
- · Majored in economics at UCLA.

INJURY REPORT

2018: Placed on the Injured Reserve List on 9/2 with a calf injury. Placed on the Injured Reserve List on 12/12 with a calf injury.





DANIEL BRUNSKILL





6-5 × 300 × SAN DIEGO STATE

1.27.94 * VALLEY CENTER, CA * 3RD YEAR * ACQUIRED FA IN '19

AWARDS & HONORS

2019: 49ers Community Relations Youth Football Ambassador Award

2020: 49ers Community Relations Veteran Player Award

GOLDMINE

· In February of 2020, Brunskill joined current and former NFL players in Budapest, Hungary, where the group conducted two days of free football camps for men, women and children, while additionally hosting community activities. The camps are organized by American Football Without Barriers, a



nonprofit foundation that was co-created by former NFL tight end Gary Barnidge. Its mission is to teach American football to those all around the globe. While abroad, Brunskill got to experience the culture of Hungary, including taking a picture with a falcon at Budapest Castle. "It was an amazing culture and I got to experience some pretty rich history over there," Brunskill said. "They don't have a big group playing, but they have a lot of fans. They're definitely coming along. It was interesting to see how many people actually cared about the NFL over there and love the game."



The 49ers hosted the third annual Crucial Catch Fashion Show presented by Dignity Health in October of 2019, featuring cancer warriors representing all cancers as they modeled apparel donated by Levi's. Brunskill and his teammates were paired with each of the warriors to share their stories of strength and courage with the audience and walk the runway.



BRUNSKILL'S GOLDEN NUGGETS

🧼 Walked on at San Diego State where he began his career as a tight end. Prior to his senior season, made the switch to his high school position of offensive lineman for the Aztecs and went on to start all 14 games at right tackle.

As a member of the Alliance of American Football's (AAF) San Diego Fleet in 2019, was coached by former NFL head coach. Mike Martz.

GOLDMINE (CONTINU

- During Week 13 of the 2020 season, 49ers players wore custom cleats as a part of the NFL's annual My Cause, My Cleats campaign. Brunskill and his teammates highlighted their respective causes, with Brunskill representing Wishes for Warriors.
- Prior to Week 2's matchup in Cincinnati during the

2019 season, the 49ers spent time in Youngstown, OH, where they participated in the Community Blitz. Brunskill and some of his teammates joined the students at Williamson Elementary School to talk about inclusion and anti-bullying. The players spoke at an assembly before helping the kids write compliment cards and discuss how to be kind to one another.









GOLDMINE (CONTINUED)

 NFL players had the opportunity to participate in the NFL's annual My Cause, My Cleats campaign during Week 14 of the 2019 season. Brunskill and his teammates represented their respective causes with custom-designed cleats in an effort to raise awareness and funding. Brunskill chose the Melanoma Research Foundation and Vietnam Veterans of America, saying, "I play for my cousins battling melanoma, and for Vietnam veterans like my uncle."



BRUNSKILL'S CAREER STATISTICS

GAMES/STARTS - 30/23: 2019 (14/7); 2020 (16/16) **POSTSEASON GAMES/STARTS - 3/0:** 2019 (3/0)

Additional Statistics:

Tackles - 1: 2019 (1)

Milestones:

NFL Debut: vs. Pit. (9/22/19); **First Start:** at LAR (10/13/19)

BRUNSKILL'S TRANSACTIONS

Originally signed as an undrafted free agent with Atl. on 5/1/17...Waived by Atl. on 9/2/17...Signed to Atl. practice squad on 9/3/17...Signed to Reserve/Future contract with Atl. on 1/15/18...Waived by Atl. on 9/1/18...Signed to Atl. practice squad on 9/2/18...Signed a one—year deal with SF on 4/12/19...Re—signed with SF on a one—year deal on 3/20/20...Re—signed with SF on a one—year deal on 4/13/21.



2020 (SAN FRANCISCO)

- · Started all 16 games on the offensive line.
- Helped the team rush for 122 yds. on 37 carries and did not allow a sack on 33 pass atts. by QB Jimmy Garoppolo vs. LAR (10/18).
- Part of an offensive line that did not allow a sack as QB Nick Mullens threw for 316 yds. on 39 pass attempts vs. Buf. (12/7).

2019 (SAN FRANCISCO)

- Played in 14 games (7 starts) along the offensive line. Also appeared in 3 postseason games.
- Helped the 49ers rush for 275 yds. and 2 TDs on 40 carries (6.9 avg.) vs. Cle. (10/7), the most rushing yds. by the team in a single game since 12/20/14 (355 vs. SD).
- Helped the 49ers rush for 232 yds. and 5 TDs on 38 carries (6.1 avg.) vs. Car. (10/27). The 5 rushing TDs were the most by the 49ers in a single-game since 10/18/92 vs. Atl. (5 rushing TDs).
- Helped the 49ers offense rush for 186 yds. and 2 TDs on 47 carries vs. Min. (1/11/20 - NFC-D). The 47 rushing atts. are the most in a postseason game in franchise history and the 186 rushing yds. are the 5th-most in a postseason game in franchise history.

2019 (AAF - SAN DIEGO FLEET)

· Signed with the Fleet where he started 8 games at tackle.

2018 (ATLANTA)

Spent the entire season on the Falcons practice squad after signing on 9/2.

2017 (ATLANTA)

• Signed with Atl. as an undrafted free agent on 5/1 and later spent the entire season on the team's practice squad.

COLLEGE

Appeared in 54 games (32 starts) at San Diego State after switching from TE to OL prior to his senior season. Finished his career with 15 recepts. for 143 yds. and 3 TDs as a TE. In 2016, earned Second-Team All-Mountain West honors after starting all 14 games at RT. As a junior in 2015, started all 14 games where he finished with 10 recepts. for 112 yds. and 2 TDs. In 2014, appeared in 13 games (4 starts) and registered 5 recepts. for 31 yds. and 1 TD. Appeared in 13 games in 2013 following a redshirt season in 2012.

PERSONAL

- Attended Valley Center (CA) HS where he was selected first-team all-CIF, first-team all-Valley League, first-team all-North County and second-team all-state as a senior in 2011.
- Majored in civil engineering at San Diego State.
- Born Daniel Zachary Brunskill (1/27/94) in San Diego, CA.





JAMES BURGESS JR.






6-0 × 230 × LOUISVILLE

3.9.94 * HOMESTEAD, FL * 5TH YEAR * ACQUIRED FA IN '21

GOLDMINE

 Burgess comes from an athletic family as in addition to his father, James Sr., who spent two seasons (1997-98) in the NFL with the San Diego Chargers, and also playing in the XFL and CFL, his mother, Lakeisha, was an all-state basketball player. His uncle on his mother's side, Willie Middlebrooks, was a cornerback in the NFL for six seasons with the Denver Broncos (2001-04) and San Francisco 49ers (2005) after being drafted by the Broncos 24th overall in 2001 out of the University of Minnesota.



BURGESS JR.'S GOLDEN NUGGETS

His last name is pronounced burr-GESS.

His father, James Sr., spent two seasons (1997-98) in the NFL with the San Diego Chargers. He also went on to play in the XFL and CFL.

GOLDMINE (CONTINUED)

 Having been a part of nine NFL franchises since signing with the Miami Dolphins as an undrafted rookie free agent in 2016, Burgess is well aware of life in the NFL. Said Burgess, "It was a long journey my rookie year. I was living out of a suitcase traveling from team to team, state to state, hotel to hotel. I could never really get settled and get an apartment since I was bouncing around so much. It was a struggle, but it just makes me so much more thankful."

BURGESS JR.'S CAREER STATISTICS

TACKLES									INTERCEPTIONS FUMBLES							
YEAR	TEAM	<u>GP</u>	<u>GS</u>	TOT	<u>S0L</u>	<u>AST</u>	SACKS	YDS	INT	YDS	<u>LG</u>	<u>TD</u>	PD	<u>FF</u>	FR	YDS
2016	MIA/SD	/BAL/J	AX/CLE	_	PRA	CTICE SQ	UAD –	-	_	-	_	-	-	-	-	_
2017	CLE	14	9	70	44	26	4.0	23.0	0	0	_	0	3	1	0	0
2018	CLE	3	2	7	5	2	0.0	0.0	0	0	_	0	0	0	0	0
2019	NYJ	10	10	80	51	29	0.5	5.0	1	2	2	0	5	1	1	-4
2020	ATL/GB	4	0	0	0	0	0.0	0.0	0	0	_	0	0	0	0	0
TOTAL	S	31	21	157	100	57	4.5	28.0	1	2	2	0	8	2	1	-4

Additional Statistics:

Special Teams Tackles - 9: 2017 (5); 2018 (1); 2020 (3)

Milestones:

NFL Debut: vs. Pit. (9/10/17); First Start: vs. Cin. (10/1/17); First INT: at Buf. (12/29/19 – QB Matt Barkley); First FF: at Ind. (9/24/17 – TE Jack Doyle); First FR: vs. Oak, (11/24/19 – QB Mike Glennon): First Sack: at Bal. (9/17/17 – QB Joe Flacco)

BURGESS JR.'S CAREER HIGHS

Total Tackles: 15 vs. Jax. (11/19/17)

Solo: 9 vs. Mia. (12/8/19) **Assists:** 8 vs. Jax. (11/19/17)

Passes Defensed: 1 (8 times) Last at Buf. (12/29/19)

Interceptions: 1 at Buf. (12/29/19)

Forced Fumbles: 1 (2 times) Last vs. Mia. (12/8/19)

Fumble Recoveries: 1 vs. 0ak. (11/24/19)

BURGESS JR.'S TRANSACTIONS

Originally signed as an undrafted free agent by Mia. on 5/6/16...Waived by Mia. on 9/3/16...Signed to Mia. practice squad on 9/5/16...Released by Mia. on 9/13/16...Signed to SD practice squad on 11/1/16...Released by SD on 11/14/16...Signed to Bal. practice squad on 11/23/16...Released by Bal. on 11/29/16... Signed to Jax. practice squad on 12/7/16...Released by Jax. on 12/16/16...Signed to Cle. practice squad on 12/20/16...Signed to Reserve/Future contract with Cle. on 1/2/17...Placed on the Injured Reserve List on 10/17/18...Waived/Injured by Cle. on 10/20/18...Signed to Mia. practice squad on 12/4/18...Signed to Reserve/Future contract with Mia. on 1/1/19...Waived by Mia. on 5/23/19...Claimed off waivers by NYJ on 5/28/19...Waived by NYJ on 8/31/19...Signed to NYJ practice squad on 9/11/19...Promoted to NYJ active roster on 10/26/19...Re—signed with NYJ on a one—year deal on 3/23/20...Placed on the Reserve/COVID—19 List on 8/5/20...Activated from the Reserve/COVID—19 List on 8/13/20...Released by NYJ on 9/4/20...Signed to Atl. practice squad on 10/13/20...Signed a one—year deal with SF on 6/2/21.





2020 (ATLANTA/GREEN BAY)

- Spent time on the Atlanta Falcons practice squad prior to signing to the Green Bay Packers active roster on 10/20.
- Appeared in 4 games for GB and was later placed on the Injured Reserve List on 11/25.

2019 (NEW YORK JETS)

- Started 10 games and finished with a career-high 80 tackles to go along with 5 PDs, 1 INT, 1 FF, 1 FR and 0.5 sacks.
- Registered his first career INT at Buf. (12/29), intercepting Bills QB Matt Barkley.
- Recovered a Raiders QB Mike Glennon fumble vs. Oak. (11/24), marking his first career FR.

2018 (CLEVELAND/MIAMI)

- Appeared in 3 games (2 starts) and added 7 tackles with Cleveland prior to being waived/injured by the team on 10/20.
- Spent the final 4 weeks of the season on Mia. practice squad.

2017 (CLEVELAND)

- Saw action in a career-high 14 games (9 starts) and finished with 70 tackles, 4.0 sacks, 3 PDs and 1 FF.
- Made his NFL debut vs. Pit. (9/10).
- Registered 5 tackles in his first NFL start vs. Cin. (10/1).

2016 (MIAMI/SAN DIEGO/BALITMORE/JACK-SONVILLE/CLEVELAND)

 After signing with Mia. as an undrafted free agent on 5/6, went on to spend time on the practice squads of Mia., SD, Bal., Jax. and Cle.

COLLEGE

Appeared in 49 games (43 starts) during his four-year career at Louisville and registered 261 tackles, 13 PDs, 7 INTs, 4.0 sacks and 3 FRs. Started 42-consecutive games to finish his career. As a senior in 2015, started all 13 games and finished with 92 tackles, 4 PDs, 2 FRs and 1. Started all 13 games as a junior in 2014, where he recorded 71 tackles, 5 PDs, 3 INTs and 3.0. As a sophomore in 2013, started all 13 games and added 71 tackles, 4 PDs, 1 INT, 1.0 sack and 1 FR. Played in 10 games (4 starts) as a freshman in 2012 and registered 27 tackles and 2.

PERSONAL

- Attended Homestead (FL) HS where he earned high school All-American honors as a senior and captained the defense at the Semper Fidelis All-American Bowl.
- Born James Burgess Jr. (3/9/94) in Homestead, FL.

INJURY REPORT

- **2017:** Inactive 2 games [at Hou. (10/15) and vs. Ten. (10/22) with a knee injury.
- **2018:** Inactive vs. Pit. (9/9) with a concussion. Inactive 2 games [at Oak. (9/30) and vs. Bal. (10/7)] and was later placed on the Injured Reserve List on 10/17 with a knee injury.
- **2020:** Placed on the Injured Reserve List on 11/25 with a hamstring injury.

BURGESS JR.'S GAME-BY-GAME

2017 (Cleveland)														
Date `	Opp	W/L	P/S	Tot	Sol	Ast	Sk	Yds	Int	Yds	PD	FF	FR	Yds
Sep 10	Pit	L	1/0	0	0	0	0.0	0.0	0	0	1	0	0	0
Sep 17	at Bal	L	1/0	2	2	0	1.0	9.0	0	0	0	0	0	0
Sep 24	at Ind	L	1/0	3	2	1	0.0	0.0	0	0	0	1	0	0
Oct 1	Cin	L	1/1	5	2	3	0.0	0.0	0	0	0	0	0	0
Oct 8	NYJ	L	1/1	6	5	1	1.0	4.0	0	0	1	0	0	0
Oct 15	at Hou	L	_	-IN	IACT	IVE (Ł	(nee)	-	_	_	_	_	_	_
Oct 22	Ten	L	_	-IN	IACT	IVE (Ł	(nee)	_	_	_	_	_	_	_
Oct 29	Min	L	1/0	1	1	0	0.0	0.0	0	0	1	0	0	0
Nov 12	at Det	L	1/0	2	0	2	0.0	0.0	0	0	0	0	0	0
Nov 19	Jax	L	1/1	15	7	8	1.0	7.0	0	0	0	0	0	0
Nov 26	at Cin	L	1/1	6	4	2	0.0	0.0	0	0	0	0	0	0
Dec 3	at LAC	L	1/1	4	2	2	0.0	0.0	0	0	0	0	0	0
Dec 10	GB	L	1/1	9	5	4	0.0	0.0	0	0	0	0	0	0
Dec 17	Bal	L	1/1	7	6	1	0.0	0.0	0	0	0	0	0	0
Dec 24	at Chi	L	1/1	9	7	2	1.0	3.0	0	0	0	0	0	0
Dec 31	at Pit	L	1/1	1	1	0	0.0	0.0	0	0	0	0	0	0
TOTALS			14/9	70	44	26	4.0	23.0	0	0	3	1	0	0

2018	(CI	eve	land	/Miai	mi)

	<u>Date</u>	Opp	W/L	P/S	Tot	Sol A	<u>st Sk</u>	Yds	Int	Yds	PD	FF	FR	<u>Yds</u>
		• • •				WIT	H CLE							
	Sep 9	Pit	W	_	-IN	IACTIV	E (Conc	ussio	n)—	_	_	_	_	_
	Sep 16	at NO	L	1/1	3	2		0.0	0	0	0	0	0	0
	Sep 20	NYJ	W	1/1	3	2	1 0.0	0.0	0	0	0	0	0	0
	Sep 30	at 0ak	L	_	-IN	IACTIV	E (Knee) —	–	_	_	_	-	_
	Oct 7	Bal	W	_	-IN	IACTIV	E (Knee) —	_	_	_	_	_	_
	Oct 14	LAC	L	1/0	1	1 (0.0	0.0	0	0	0	0	0	0
	PLACED ON INJURED RESERVE (Knee) ON 10/1													
WAIVED/INJURED BY CLE ON 10/20														
			SIC	GNED	TO M	ia pr <i>i</i>	CTICE	SQUA	4D 0	N 12/	4			
	Dec 9	NE	W	_	_	PRA	CTICE S	SQUA	D —	_	_	_	_	_
	Dec 16	at Min	L	_	_	PRA	CTICE S	SQUA	D —	_	_	_	_	_
	Dec 23	Jax	L	_	_	PRA	CTICE S	SQUA	D —	_	_	_	_	_
	Dec 30	at Buf	L	_	_	PRA	CTICE S	SQUA	D —	_	_	_	_	_
	TOTALS			3/2	7	5 :	2 0.0	0.0	0	0	0	0	0	0

2019	(New York	(Jets)
Data	Onn	W/I

Date	Орр	W/L	P/S	Tot	Sol	Ast	Sk	Yds	Int	Yds	PD	FF	FR	<u>Yds</u>
SIGNED TO NYJ PRACTICE SQUAD ON 9/11														
Sep 16	Cle	L	_	_	PF	RACT	ICE S	QUAE) —	_	_	_	_	_
Sep 22	at NE	L	_	_	PF	RACT	ICE S	QUAE) —	_	_	_	_	_
Oct 6	at Phi	L	_	_	PF	RACT	ICE S	QUAE) —	_	_	_	_	_
Oct 13	Dal	W	_	_	PF	RACT	ICE S	QUAE) —	_	_	_	_	_
Oct 21	NE	L	_	_	PF	RACT	ICE S	QUA) —	_	_	_	_	_
PROMOTED TO NYJ ACTIVE ROSTER ON 10/26														
Oct 27	at Jax	L	1/1	5	2	3	0.0	0.0	0	0	0	0	0	0
Nov 3	at Mia	L	1/1	6	4	2	0.0	0.0	0	0	0	0	0	0
Nov 10	NYG	W	1/1	7	4	3	0.5	5.0	0	0	1	0	0	0
Nov 17	at Was	W	1/1	8	5	3	0.0	0.0	0	0	0	0	0	0
Nov 24	0ak	W	1/1	9	6	3	0.0	0.0	0	0	1	0	1	-4
Dec 1	at Cin	L	1/1	9	7	2	0.0	0.0	0	0	0	0	0	0
Dec 8	Mia	W	1/1	12	9	3	0.0	0.0	0	0	1	1	0	0
Dec 12	at Bal	L	1/1	7	5	2	0.0	0.0	0	0	1	0	0	0
Dec 22	Pit	W	1/1	8	2	6	0.0	0.0	0	0	0	0	0	0
Dec 29	at Buf	W	1/1	9	7	2	0.0	0.0	1	2	1	0	0	0
TOTALS			10/10	80	51	29	0.5	5.0	1	2	5	1	1	-4

2020 (Atlanta/Green Bay)														
Date	Opp	W/L	P/S	Tot	Sol	Ast	Sk	Yds	Int	Yds	PD	FF	FR	Yds
		SI	GNED	TO AT	TL PF	RACT	ICE :	SQUA	D O	N 10/	13			
Oct 18	at Min	W	_	_	PF	RACT	ICE S	SQUAI) –	_	_	_	_	_
SIGNED BY GB ON 10/20														
Oct 25	at Hou	W	_	_	R	OSTE	R EX	EMP T	ION	_	_	_	_	_
Nov 1	Min	L	1/0	0	0	0	0.0	0.0	0	0	0	0	0	0
Nov 5	at SF	W	1/0	0	0	0	0.0	0.0	0	0	0	0	0	0
Nov 15	Jax	W	1/0	0	0	0	0.0	0.0	0	0	0	0	0	0
Nov 22	at Ind	L	1/0	0	0	0	0.0	0.0	0	0	0	0	0	0
PLACED ON INJURED RESERVE (Hamstring) ON 11/25														
TOTALS			4/0	0	0	0	0.0	0.0	0	0	0	0	0	0





SHON COLEMAN





6-5 × 310 × AUBURN

11.25.91 • OLIVE BRANCH, MS • 5TH YEAR • ACQUIRED TR IN '18 - CLE

GOLDMINE

Coleman was diagnosed with leukemia in the spring of 2010. After undergoing treatment at St. Jude's Children's Research Hospital, he was eventually cleared to return to the field in 2012. Coleman returned to the hospital in 2016 for his Draft party, where he watched the Draft with patients and medical staffers. "There's a lot of young kids that went through the same things I went through that look up to me," Coleman said. "They are also an inspiration to me. My engine is still running to let people know you can beat the odds and dreams never fade."




COLEMAN'S GOLDEN NUGGET

After defeating acute lymphoblastic leukemia, Coleman was invited to announce a draft selection in the 2014 NFL Draft. As he left the stage, Roger Goodell told him, "I know I'll see you back here in a couple of years." Two years later, Goodell's words came true, as he was drafted by the Cleveland Browns in 2016.

GOLDMINE (CONTINUED)

 Coleman and his teammates joined Levi's in support of breast, colon and pediatric cancer warriors at the Crucial Catch Fashion Show presented by Dignity Health in October of 2018. 49ers players and cancer warriors took to the runway to show off their attire and share their stories of strength and courage with the audience.



COLEMAN'S CAREER STATISTICS

GAMES/STARTS – 23/16: 2016 (7/0); 2017 (16/16); 2018 (0/0); 2019 (IR) **POSTSEASON GAMES/STARTS – 0/0:** 2019 (IR)

Milestones:

NFL Debut: at Ten. (10/16/16); First Start: vs. Pit. (9/10/17)

COLEMAN'S TRANSACTIONS

Originally a 3rd—round (76th overall) draft choice by Cle. in 2016...Traded to SF on 8/31/18...Placed on the Injured Reserve List on 8/12/19...Placed on the Reserve/Opt—Out List on 8/7/20.





2019 (SAN FRANCISCO)

• Placed on the Injured Reserve List on 8/12.

2018 (SAN FRANCISCO)

 Was inactive for all 16 games with the 49ers after being traded to the team on 8/31.

2017 (CLEVELAND)

- Started all 16 games at RT for the Browns.
- Made his first career start vs. Pit. (9/10).

2016 (CLEVELAND)

- As a rookie, saw action in seven games in a reserve role.
- Made his NFL debut at Ten. (10/16).

COLLEGE

Played in 32 games (25 starts) in his five years (2011-15) at Auburn. Named Second-Team All-SEC in 2015 after starting 12 games at T for an offense that generated 2,553 rushing yds. In 2014, started all 13 games on an offensive line that paved the way for 3,321 rushing yds. on the year. Appeared in 7 games as a freshman in 2013. Spent time away from football as he underwent treatment at St. Jude's from 2011-12 after being diagnosed with leukemia in 2010.

PERSONAL

- Attended Olive Branch (MS) HS where he earned first-team allstate honors as a senior.
- · Participated in the 2010 Army All-American Bowl.
- Graduated with a bachelor's degree in public administration and a master's degree in adult education.
- Born Shon De'mere Coleman (11/25/91) in Olive Branch, MS.

INJURY REPORT

2019: Placed on the Injured Reserve List on 8/12 with a right ankle injury.





TOM COMPTON





6-6 × 315 × SOUTH DAKOTA

5.10.89 * ROSEMOUNT, MN * 9TH YEAR * ACQUIRED FA IN '20

GOLDMINE

• In an effort to give back to the community, Compton donated \$75,000 to Hope Fieldhouse in his hometown of Rosemount, MN, a community center seeking to enhance and enrich the lives of children and their families within the community by providing a quality athletic facility that is purposeful, safe and fun. His donation helped contribute to the funding needed to complete the athletic center. "The first I heard about it was from my friend growing up," Compton said in April of 2019. "He reached out to me about what they were trying to get done and as soon as he told me about it, I was immediately intrigued and wanted to help out as much as I could because I think it's a great idea. I feel like that's been a need in Rosemount for a long time. Just having enough field space for youth sports is huge and especially with our weather here, having something indoors is always nice. It just made sense."



COMPTON'S GOLDEN NUGGETS

- Had a part in the movie Sharknado 3, playing the role of a TV reporter stationed in front of the White House.
- Prafted by Washington in the 6th round (193rd overall) of the 2012 NFL Draft, Compton was the first player from the University of South Dakota to be drafted since 1990 (RB David Elle).





 During the 2019 holiday season, Compton and his teammates, in conjunction with the NYPD, spent an evening at Dick's Sporting Goods in East Hanover, NJ to provide a shopping spree for children from Brooklyn. The players and NYPD officers spent the night picking out gifts and spending time with the children.

COMPTON'S CAREER STATISTICS

GAMES/STARTS – 106/37: 2012 (0/0); 2013 (15/0); 2014 (16/9); 2015 (13/1); 2016 (16/0); 2017 (11/5); 2018 (14/14); 2019 (14/5); 2020 (7/3) **POSTSEASON GAMES/STARTS – 4/0:** 2015 (1/0); 2016 (3/0)

Milestones:

NFL Debut: vs. Phi. (9/9/13); First Start: at Dal. (10/27/14)

COMPTON'S TRANSACTIONS

Originally a 6th-round (193rd overall) draft choice by Was. in 2012...Waived by Was. on 8/31/12...Signed to Was. practice squad on 9/3/12...Promoted to Was. active roster on 12/5/12...Re-signed with Was. on a one-year contract on 2/27/15...Signed a one-year deal with Atl. on 3/16/16...Signed a one-year deal with Chi. on 3/11/17...Signed a one-year deal with Min. on 3/22/18...Signed a one-year deal with NYJ on 3/18/19...Placed on the Injured Reserve List on 12/28/19... Signed a one-year deal with SF on 4/3/20...Placed on the Injured Reserve List on 12/12/20...Activated from the Injured Reserve List on 1/2/21...Re-signed with SF on a one-year deal on 4/28/21.





2020 (SAN FRANCISCO)

- Appeared in 7 games (3 starts) on the offensive line.
- Part of an offensive line that did not allow a sack as QB Nick Mullens threw for 316 yds. on 39 pass attempts vs. Buf. (12/7).

2019 (NEW YORK JETS)

· Appeared in 14 games (5 starts).

2018 (MINNESOTA)

- · Started 14 games at LT.
- Part of an offensive line that helped the offense pass for over 4,000 yds.

2017 (CHICAGO)

- Appeared in 11 games, making 5 starts at both RG and LG.
- · Helped Bears RB Jordan Howard rush for over 1,000 yds.

2016 (ATLANTA)

- Appeared in all 16 regular season games and 3 postseason contests.
- Part of an offensive line that helped the offense finish 2nd in the NFL in total yds. (6,653).

2015 (WASHINGTON)

- Appeared in 13 games with 1 start at RT in addition to 1 postseason appearance.
- Part of an offensive line that blocked for an offense that averaged 255.9 passing yds. per game.

2014 (WASHINGTON)

- Appeared in all 16 games and started the final 9 contests.
- Made 1st career start at RT at Dal. (10/27).

2013 (WASHINGTON)

· Appeared in 15 games on offense and special teams.

2012 (WASHINGTON)

 Spent a majority of the season on the practice squad before being promoted to the active roster on 12/5. Did not see game action.

COLLEGE

Started 43 consecutive games at South Dakota (2007-11). As a senior in 2011, started all 11 games. Started all 11 games in 2010 and earned First-Team All-Great West Conference First-Team honors. Received USD's Most Valuable Lineman Award. Started all 10 games as a sophomore in 2009, where he was named All-Great West Conference Honorable Mention. Started all 11 games at RT as a freshman in 2008. Redshirted in 2007.

PERSONAL

- Attended Rosemount (MN) HS, where he was a two-year starter on the offensive line and led his team to the section championship and a state semifinal appearance as a senior.
- · Son of John and Karen Compton.
- Majored in political science at South Dakota.
- Born Thomas Compton (5/10/89) in Rosemount, MN.

INJURY REPORT

- **2015:** Inactive 2 games [vs. Mia. (9/13) and vs. StL (9/20)] with a calf injury.
- **2017:** Inactive 3 games [vs. GB (11/12), vs. Det. (11/19) and at Phi. (11/26)] with an ankle injury. Inactive vs. Cle. (12/24) with a concussion.
- **2018:** Inactive 2 games [vs. NO (10/28) and vs. Det. (11/4)] with a knee injury.
- **2019:** Inactive vs. Pit. (12/22) with a calf injury. Placed on the Injured Reserve List on 12/28 with a calf injury.
- **2020:** Inactive at LAR (11/29) and later placed on the Injured Reserve List on 12/12 with a concussion.







RIVER CRACRAFT





GOLDMINE

· NFL players had the opportunity to participate in the NFL's annual My Cause, My Cleats campaign during a designated home game between Weeks 13-15 of 2018. Cracraft and his teammates represented their respective causes with custom-designed cleats in an effort to raise awareness and funding. Cracraft represented Hilinski's Hope, which was founded in 2018 by Mark and Kym Hilinski to honor the life of their son, Tyler. Hilinski, Cracraft's friend and former teammate at Washington State, passed away by suicide in January of 2018. "My college teammate, QB Tyler Hilinski, was one of the happiest guys I knew," Cracraft said. "Nobody would have ever thought he battled depression or struggled. He died by suicide this past year and I want to honor him and his family, and help raise awareness about mental health." Hilinki's Hope is a nonprofit organization formed to promote awareness and education of mental health and wellness for student athletes. The Foundation's mission is to educate, advocate, and remove the stigma associated with mental illness, while funding programs that provide student-athletes with the tools and resources that support their mental health and wellness.

CRACRAFT'S GOLDEN NUGGETS

- His last name is pronounced CRAY-craft.
- Father, Tracy, played baseball at Taft Junior College.
- Participated in football, baseball and track & field at Santa Margarita (CA) HS.
- Originally born Tanner Cracraft, he has gone by the name "River" since he was six-months old. The name "River" is inspired by actor River Phoenix.





CRACRAFT'S CAREER STATISTICS

					R	ECEIVING		RUSHING					
YEAR	TEAM	<u>GP</u>	GS	<u>NO</u>	YDS	<u>AVG</u>	<u>LG</u>	<u>TD</u>	ATT	YDS	<u>AVG</u>	<u>LG</u>	TD
2017	DEN	-	-	-	PRAG	CTICE SQUA	D –	_	-	-	-	-	_
2018	DEN	8	0	1	44	44.0	44	0	0	0	_	_	0
2019	DEN/PHI	1	0	0	0	-	-	0	0	0	-	-	0
2020	SF	9	1	6	41	6.8	12	0	0	0	_	_	0
TOTALS		18	1	7	85	12.1	44	0	0	0	_	_	0

Additional Statistics:

Special Teams Tackles - 3: 2020 (3) Punt Returns - 17: 2018 (12); 2020 (5) Punt Return Yards - 80: 2018 (40); 2020 (40) Kickoff Returns - 3: 2018 (3)

Kickoff Returns Yards - 43: 2018 (43)

Milestones:

NFL Debut: vs. Hou. (11/4/18); First Start: vs. GB (11/5/20); First Reception: vs. LAC (12/30/18 - 44-yd. pass from QB Case Keenum)

CRACRAFT'S CAREER HIGHS

Receptions: 2 (3 times) Last vs. Sea. (1/3/21) **Receiving Yards:** 44 vs. LAC (12/30/18)

Long Reception: 44 vs. LAC (12/30/18)

CRACRAFT'S TRANSACTIONS

Originally signed as an undrafted free agent to Den. practice squad on 10/18/17... Waived by Den. on 10/20/17... Signed to Den. practice squad on 12/19/17... Signed to Reserve/Future contract with Den. on 1/5/18...Waived by Den. on 9/1/18...Signed to Den. practice squad on 9/2/18...Waived by Den. on 9/10/18... Signed to Den. practice squad on 9/19/18...Promoted to Den. active roster on 11/2/18...Waived by Den. on 9/1/19...Signed a two-year deal with Den. on 9/11/19...Waived by Den. on 9/24/20...Signed to Phi. practice squad on 12/24/19...Signed to Reserve/Future contract with Phi. on 1/6/20...Waived by Phi. on 4/30/20...Signed a one-year deal with SF on 8/27/20...Waived by SF on 9/5/20...Signed to SF practice squad on 9/6/20...Activated from SF practice squad on 10/31/20...Reverted back to SF practice squad on 11/2/20...Activated from SF practice squad on 11/5/20...Reverted back to SF practice squad on 11/6/20... Promoted to SF active roster on 11/9/20...Signed a one-year contract extension through 2021 with SF on 2/2/21.



2020 (SAN FRANCISCO)

Appeared in 9 games (1 start) and recorded recepts. for 41 yds.

2019 (DENVER/PHILADELPHIA)

 After signing with Den. on 9/11, appeared in 1 game. Waived by Den. on 9/24. Signed to Phi. practice squad on 12/24 where he spent the remainder of the season.

2018 (DENVER)

 Appeared in 8 games and recorded 1 recept. for 44 yds. after spending the first 8 games of the season on the practice squad.

2017 (DENVER)

• Signed to the Broncos practice squad on 10/18. Waived by Den. on 10/20 and later re-signed to the Broncos practice squad on 12/19.

COLLEGE

Appeared in 41 games (36 starts) in four years (2013-16) at Washington State and registered 218 recepts. for 2,701 yds. and 20 TDs. As a senior in 2016, appeared in 10 games (9 starts) and notched 53 recepts. for 701 yds. and 5 TDs and selected Honorable Mention All-Pac-12. Started all 9 games in which he appeared as a junior in 2015 and recorded 53 recepts. for 615 yds. and 4 TDs. As a sophomore in 2014, appeared in 9 games (8 starts) and tallied 66 recepts. for 771 yds. and 8 TDs,. Appeared in all 13 games (10 starts) as a freshman and had 46 recepts. for 614 yds. and 3 TDs.

PERSONAL

- Attended Rancho Santa Margarita (CA) HS where he recorded 56 recepts. for 935 yds. and 9 TDs as a senior, earning all-trinity league honors and trinity league offensive player of the year.
- · Son of Tracy and Tracy Cracraft.
- Born Tanner Cracraft (11/1/94) in Rancho Santa Margarita, CA.

																•	
						CRA	CRAF	T'S G	AME-B	Y-GAN	1E						
2018 (De	nver)								2020 (Sa	n Francis	co)						
Date	Орр	W/L	P/S	Rec	Yds	Ava	Lg	TD	Date		W/L	P/S	Rec	Yds	Ava	La	TD
		SI	GNED T	O DEN P	RACTICE SQ	UAD ON 9/					SIC	NED T	O SF PR	ACTICE SQL	IAD ON 9/6		
Sep 9	Sea	W	_	PR	ACTICE SQUA	۸D –	_	_	Sep 13	Arz	L	_	PR/	ACTICE SQU	AD –	_	_
				WAIVE	D BY DEN ON	l 9/10			Sep 20	at NYJ	W	_	PR/	ACTICE SQU	AD –	_	_
		;	SIGNED	TO DEN	PRACTICE S	QUAD ON 9	9/19		Sep 27	at NYG	W	_	PR/	ACTICE SQU	AD –	_	_
Sep 23	at Bal	L	_	PR	ACTICE SQUA	۸D –	_	_	Oct 4	Phi	L	_	PR/	ACTICE SQU	AD –	_	_
Oct 1	KC	L	_	PR	ACTICE SQUA	۸D –	_	_	Oct 11	Mia	L	_	PR/	ACTICE SQU	AD –	_	_
Oct 7	at NYJ	L	_	PR	ACTICE SQUA	\D -	_	_	Oct 18	LAR	W	_	PR/	ACTICE SQU	AD –	_	-
Oct 14	LAR	L	_	PR	ACTICE SQUA	\D -	_	_	Oct 25	at NE	W	_	PR/	ACTICE SQU	AD –	_	-
Oct 18	at Arz	W	_		ACTICE SQUA		_	_			ACTI		FROM S	F PRACTICE	SQUAD ON	10/31	
Oct 28	at KC	L	_		ACTICE SQUA		_	_	Nov 1	at Sea	L	1/0	0	0	_	_	0
		PF		ED TO DE	N ACTIVE R	OSTER ON	11/2				REVE	RTED	BACK TO	SF PRACT	ICE SQUAD (ON 11/2	
Nov 4	Hou	L	1/0	0	0	_	_	0			ACTI	VATED	FROM S		SQUAD ON	11/5	
Nov 18	at LAC		1/0	0	0	-	_	0	Nov 5	GB	L	1/1	2	13	6.5	8	0
Nov 25	Pit	W	1/0	0	0	_	_	0			REVE	RTED	BACK TO	SF PRACT	ICE SQUAD (ON 11/6	
Dec 2	at Cin	W	1/0	0	0	_	_	0			PROI		TO SF A	CTIVE ROS	TER ON 11/9)	
Dec 9	at SF	L	1/0	0	0	_	_	0	Nov 15	at NO	L	1/0	0	0	_	_	0
Dec 15	Cle	L	1/0	0	0	_	_	0	Nov 29	at LAR	W	1/0	0	0	_	_	0
Dec 24	at 0ak	L	1/0	0	0	_	_	0	Dec 7	Buf	L	1/0	0	0	_	_	0
Dec 30	LAC	L	1/0	1	44	44.0	44	0	Dec 13	Was	L	1/0	0	0	_	_	0
TOTALS			8/0	1	44	44.0	44	0	Dec 20	at Dal	L	1/0	2	11	5.5	8	0
									Dec 26	at Arz	W	1/0	0	0	_	_	0
2019 (De	nver)								Jan 3	Sea	_L_	1/0	2	17	8.5	12	0_
<u>Date</u>	Орр	W/L	P/S	Rec	Yds	Avg	Lg	TD	TOTALS			9/1	6	41	6.8	12	0
					D BY DEN O	N 9/11											
Sep 15	Chi	L	1/0	0	0	-	_	0									
Sep 22	at GB	L	-	-	INACTIVE	-	_	-									
					<u>ed by den o</u>	N 9/24											
TOTALS			1/0	0	0	-	_	0									





DARRION DANIELS





6-3 × 311 × NEBRASKA

12.4.97 × DALLAS, TX × 1ST YEAR × ACQUIRED FA IN '20

GOLDMINE

• After transferring as a graduate student from Oklahoma State to Nebraska, Daniels joined younger brother, Damion, on the Cornhusker's defensive line. The elder Daniels came to Nebraska specifically to play with his younger brother and help him with his training. At home in Dallas on summer break, the brothers woke every day at 7 a.m. to run. The competitive spirit drove them both to out-work the other. "He's hard on me with conditioning," Damion said. "I don't joke around and play in the weight room. But conditioning, my brother wants me to go that extra rep, carry my attitude from the weight room onto the field." Parents Tony and Rhonda Daniels appreciated the opportunity to watch both sons on the same field. "That's all they talked, the opportunity to be on the field together and playing on the same team," said Tony Daniels.



DANIELS' GOLDEN NUGGETS

- Father, Tony, was an All-American defensive lineman at Texas Tech and played for the Green Bay Packers.
- Growing up, Daniels loved academics and gaining knowledge in different subjects. "I would consider myself a nerd growing up," he says. After earning a bachelor's degree in marketing from Oklahoma State, he pursued a master's degree in applied science at Nebraska.

GOLDMINE (CONTINUED)

 Known for his vocal abilities, Daniels participated in show choir at Bishop Dunne High School and was named Male Vocalist of the Year in the Dallas/Fort Worth area as a high school freshman. While at Nebraska, he even sang the national anthem for a crowd at the Husker Road Race in 2019. "I've actually been singing for some time," Daniels said. "I've always sung in gospel choir in church.



My mother made us growing up." Known for singing around the house, Daniels' mom, Rhonda, was a primary reason for Daniels to pursue this gift. "I've got a very musical family," said Daniels. "If you ever met my momma, she sings everything. She really is the main reason why I found out I could sing."



× THE BAY -----

TACKLES FUMBLES INTERCEPTIONS SACKS YDS YDS YEAR TEAM GP GS TOT **SOL AST YDS** INT <u>LG</u> TD PD FF <u>FR</u> 2020 4 0 4 2 2 0.0 0.0 0 0 0 0 0 0 0 **TOTALS** 4 2 2 0.0 0.0 0 0 0 0 0 0 0 0

DANIELS' CAREER STATISTICS

Milestones:

NFL Debut: at LAR (11/29/20)

DANIELS' CAREER HIGHS

Total Tackles: 2 at Arz. (12/26/20) **Assists:** 1 (2 times) Last vs. Sea. (1/3/21)

Solo: 1 (2 times) Last at Arz. (12/26/20)

DANIELS' TRANSACTIONS

Originally signed as an undrafted free agent by SF on 4/28/20...Waived by SF on 9/5/20...Signed to SF practice squad on 9/6/20...Activated from SF practice squad on 10/17/20...Reverted back to SF practice squad on 10/19/20...Activated from SF practice squad on 11/28/20...Reverted back to SF practice squad on 12/14/20...Promoted to SF active roster on 12/25/20.



 \times \times \times \times

2020

· Appeared in 4 games and recorded 4 tackles as a rookie.

COLLEGE

Started 11 games at Nebraska in 2019 as a graduate transfer from Oklahoma State. Earned Honorable Mention All-Big Ten honors after finishing with 34 tackles, 4 TFLs, 1.5 sacks and 1 INT with the Huskers. In four years at Oklahoma State (2015-18), appeared in 40 games (4 starts) and notched 64 tackles, 2.0 sacks, 3 PDs and 1 INT. In 2018, started 4 games and tallied 7 tackles and 1.0 sack and was later granted a medical redshirt. In 2017, started all 10 games in which he appeared, finishing with 26 tackles, 0.5 sack and 2 PDs. As a sophomore, appeared in 13 games recorded 15 tackles and 1 PD. In 2015, saw action in 13 games and finished with 16 tackles, 0.5 sacks.

PERSONAL

- Attended Bishop Dunne (Dallas, TX) HS and registered 67 tackles, 28 TFLs and 8.0 sacks as a senior.
- Graduated with a bachelor's degree in marketing from Oklahoma State in 2018. Majored in applied science at Nebraska.
- · Son of Tony and Rhonda Daniels.
- Born Darrion Daniels (12/4/97) in Dallas, TX.

DANIELS' GAME-BY-GAME

2020														
Date	Орр	W/L	P/S	Tot	Sol	<u>Ast</u>	Sk	Yds	Int	Yds	PD	FF	FR	Yds
		SIC	GNED	TO SF	PR/	CTI	CE S	QUAD	ON	9/6				
Sep 13	Arz	L	_	-PF	RACT	ICE	SQUA	۱D–	-	_	_	_	_	_
Sep 20	at NYJ	W	_	-PF	RACT	ICE	SQUA	۸D–	_	_	_	_	_	_
Sep 27	at NYG	W	_	-PF	RACT	ICE	SQUA	۸D–	_	_	_	_	_	_
Oct 4	Phi	L	_	-PF	RACT	ICE	SQUA	۱D–	_	_	_	_	_	_
Oct 11	Mia	L	_	-PF	RACT	ICE	SQUA	ND-	_	_	_	_	_	_
		AC	TIVAT	ED FF	ROM	SF I	PRAC	TICE	SQU	IAD 0	N 10)/17	,	
Oct 18	LAR	W	_	_	IN	ACT	IVE	_	I —	_	_	_	_	_
		RE	VERT	ED BA	CK T	0 S	F PR	ACTIO	CE S	QUAD	ON	10/	19	
Oct 25	at NE	W	_	-PF	RACT	ICE	SQUA	ND-	–	_	_	_	_	_
Nov 1	at Sea	L	_	-PF	RACT	ICE	SQUA	۸D–	_	_	_	_	_	_
Nov 5	GB	L	_	-PF	RACT	ICE	SQUA	۸D–	_	_	_	_	_	_
Nov 15	at NO	L	_	-PF	RACT	ICE	SQUA	ND-	_	_	_	_	_	_
		AC	TIVAT	ED FF	ROM	SFI	PRAC	TICE	SQU	IAD 0	N 11	1/28	}	
Nov 29	at LAR	W	1/0	0	0	0	0.0	0.0	0	0	0	0	0	0
		RE	VERT	ED BA	CK T	0 S	F PR	ACTIO	CE S	QUAD	ON	11/	30	
Dec 7	Buf	L	_	-PF	RACT	ICE	SQUA	۸D–	_	_	_	_	_	_
		AC	TIVAT	ED FF	ROM	SF I	PRAC	TICE	SQU	IAD 0	N 12	2/12	2	
Dec 13	Was	L	1/0	1	1	0	0.0	0.0	0	0	0	0	0	0
		RE	VERT	ED BA	ICK 1	0 S	F PR	ACTIO	CE S	QUAD	ON	12/	14	
Dec 20	at Dal	L	_	-Pl	RACT	ICE	SQUA	۸D–	l –	_	_	_	_	_
		PR	OMO	TED TO	O SF	AC1	TIVE I	ROST	ER C)N 12	/25			
Dec 26	at Arz	W	1/0	2	1	1	0.0	0.0	0	0	0	0	0	0
Jan 3	Sea	L	1/0	1	0	1	0.0	0.0	0	0	0	0	0	0
TOTALS			4/0	4	2	2	0.0	0.0	0	0	0	0	0	0





ROSS DWELLEY





6-5 × 235 × SAN DIEGO

1.26.95 * EL DORADO HILLS, CA * 4TH YEAR * ACQUIRED FA IN '18

GOLDMINE

NFL players had the opportunity to participate in the NFL's annual My Cause, My Cleats campaign during Week 14 of the 2019 season. Dwelley and his teammates represented their respective causes with custom-designed cleats in an effort to raise awareness and funding. Dwelley chose the Autism Tree Project Foundation and said, "I play for Autism awareness."



The 49ers and their families hosted 450 underserved boys and girls from the Bay Area for the first-ever 49ers Hope for the Holidays event. Each child had a once-in-a-lifetime experience traveling through Levi's Stadium and left with a brand new bike, helmet, lock, haircut, shoes, toys, glasses, backpack, dinner and more.



 Fellow TE George Kittle partnered with the Jessie Rees Foundation to pass out JoyJars filled with toys and games at a local children's hospital. Dwelley attended the event and was joined by several of his teammates including, TE Garrett Celek, TE Daniel Helm, QB Nick Mullens and LB Fred Warner who helped him spread holiday cheer and lift the spirits of everyone they met.



DWELLEY'S GOLDEN NUGGETS

- Owelley became the seventh player (WR Jamal Agnew, DE Eric Bakhtiari, WR Michael Gasperson, QB Josh Johnson, WR Matt Maslowski, WR John Matthews) from the University of San Diego to make an NFL roster, and the fourth to suit up for the 49ers.
- Dwelley graduated from San Diego with a degree in industrial systems engineering. "I've always had a fascination with space." Dwelley said. "My education is definitely important to me. I'm really proud of graduating."

GOLDMINE (CONTINUED)

 On November 26th, 2019, the 49ers teamed up with Martha's Kitchen of San Jose to serve Thanksgiving dinner to over 300 people in need. Members of the team served food, bussed tables and refilled beverages. The team also provided toiletries and giveaways to all those in attendance.



 The 49ers hosted a flag football clinic for local first responders and their children at the team facility in October of 2018. Dwelley and his teammates taught the children the fundamentals of the game before hitting the field for drills and games. The 100-plus guests also had the opportunity to try on equipment and participate in a photoshoot.



 The 49ers worked alongside the humanitarian-relief organization Convoy of Hope in December of 2018, and hosted 1,500 guests inneed from Bay Area nonprofits and schools at Levi's® Stadium for a free holiday resource fair. Dwelley and his 49ers teammates distributed groceries, toys, books, shoes and other holiday offerings to the guests. The attendees also received haircuts, utilized health resources and took family portraits or professional headshots.



	DWELLE SCARLER STATISTICS														
				R	ECEIVING				RI	USHING					
TEAM	<u>GP</u>	<u>GS</u>	NO NO	<u>YDS</u>	<u>AVG</u>	<u>TD</u>	ATT	<u>YDS</u>	AVG	<u>LG</u>	<u>TD</u>				
SF	11	0	2	14	7.0	8	0	0	0	-	-	0			
SF	16	6	15	91	6.1	25	2	0	0	_	_	0			
SF	16	9	19	245	12.9	36	1	0	0	_	_	0			

36

PLAYOFFS

TOTALS

					R	ECEIVING				R	USHING		
YEAR	TEAM	<u>GP</u>	<u>GS</u>	NO	YDS	<u>AVG</u>	<u>LG</u>	<u>TD</u>	<u>ATT</u>	YDS	<u>AVG</u>	<u>LG</u>	<u>TD</u>
2019	SF	3	0	0	0	-	_	0	0	0	-	-	0
TOTALS		3	0	0	0	_	_	0	0	0	_	_	0

9.7

Additional Statistics:

Special Teams Tackles - 8: 2018 (2); 2019 (3); 2020 (3)

43

36

15

350

Tackles - 1: 2019 (1)

Special Teams Forced Fumbles - 1: 2019 (1)

Kick Returns – 1: 2020 (1) Kick Return Yards - 20: 2020 (20)

Milestones:

NFL Debut: at GB (10/15/18); First Start: at LAR (10/13/19); First Reception: Regular Season - vs. Oak. (11/1/18 - 8-yd. pass from QB Nick Mullens); First TD Reception: Regular Season – vs. Arz. (11/17/19 – 4–yd. TD pass from QB Jimmy Garoppolo); First Multi–TD Game: Regular Season – vs. Arz. (11/17/19 2 TDs); First FF: Regular Season – vs. Atl. (12/15/19 – RB Kenjon Barner)

DWELLEY'S CAREER HIGHS

Receptions: Regular Season - 4 (3 times) Last at NYG (9/27/20) Receiving Yards: Regular Season - 52 vs. GB (11/5/20) Long Reception: Regular Season – 36 vs. GB (11/5/20) **TD Receptions:** Regular Season – 2 vs. Arz. (11/17/19)

Kickoff Returns: Regular Season – 1 vs. GB (11/5/20) Kickoff Return Yards: Regular Season - 20 vs. GB (11/5/20) **Long Kickoff Return:** Regular Season – 20 vs. GB (11/5/20)

0

0

0

DWELLEY'S TRANSACTIONS

Originally signed as an undrafted free agent by SF on 4/30/18...Waived by SF on 9/1/18...Signed to SF practice squad on 9/2/18...Promoted to SF active roster on 10/15/18...Re-signed with SF on a one-year deal on 3/24/20...Signed a one-year contract extension through 2021 with SF on 3/5/21.





2020

- Appeared in all 16 games (9 starts) and set career-highs in recepts. (19) and yds. (245) to go along with 1 TD.
- Tied his career high with 4 recepts. for a career-high 49 yds. at NYG (9/27).
- Caught a 16-yd. TD recept. at Sea. (11/1), marking his 1st TD of the season and 3rd of his career.

2019

- Played in all 16 games (6 starts) and registered 11 recepts., 91 yds. and 2 rec. TDs in 16 games (6 starts). Also appeared in all 3 postseason games.
- Hauled in a career-high 4 recepts. for 29 yds. at Arz. (10/31), including an 11-yd. recept. on 3rd down late in the 4th Qtr. to seal the win.
- Tied his career-high with 4 recepts. for 14 yds. and 2 TDs vs. Arz. (11/17), the first TD recepts. of his career. Became the first member of the 49ers with 2-or-more TD recepts. in a game since WR Dante Pettis registered 2 TD recepts. at Sea. (12/2/18). Became the first 49ers TE with 2-or-more TD recepts. in a game since TE Garrett Celek registered 2 TD recepts. vs. Atl. (11/8/15).
- On punt coverage vs. Atl. (12/15), registered his first-career special teams FF, knocking the ball loose from Falcons RB Kenjon Barner.
 The fumble was recovered by FB Kyle Juszczyk and led to a TD two plays later.

2018

- Promoted to the active roster from the team's practice squad on 10/15, appeared in 11 games and registered 2 recepts. for 14 yds.
- Hauled in his first-career recept. for 8 yds. vs. Oak. (11/1).

COLLEGE

Appeared in 47 games (44 starts) and totaled 197 recepts. for 2,305 yds. and 26 TDs during his five years at San Diego. As a senior, earned First-Team All-Pioneer Football League honors. Appeared in all 12 games (10 starts) and registered 50 recepts. for 663 yds. and 10 TDs. In 2016, started all 11 games and recorded a team-high 70 recepts. for 843 yds. and 10 TDs to earn Second-Team All-Pioneer Football League honors. In 2015, appeared in 12 games (11 starts) and earned Second-Team All-Pioneer Football League honors after totaling a team-high 54 recepts. for 580 yds. and 3 TDs. Made starts in 12 games in 2014 and notched 23 recepts. for 219 yds. Redshirted in 2013.

PERSONAL

- Attended Oak Ridge (El Dorado Hills, CA) HS, where he registered 43 recepts. for 568 yds. and 5 TDs.
- Graduated from San Diego with a degree in industrial systems engineering.
- · Born Ross Dwelley (1/26/95) in Sonora, CA.

						DWE	ELLEY	"S G/	AME-BY	-GAM	E
2018 Date	Opp	W/L	P/S	Rec	Yds	Avg	Lg	TD	2019 Pos Date	tseason Opp	W/I
Duit	орр				ACTICE SQU				Jan 11	Min	W
Sep 9	at Min	L	_		ACTICE SQUA		_	_	Jan 19	GB	W
Sep 16	Det	W	_		ACTICE SQUA		_	_	Feb 2	at KC	Ĺ
Sep 23	at KC	L	_		ACTICE SQUA		_	_	TOTALS		
Sep 30	at LAC	L	_		ACTICE SQUA		_	_			
0ct 7	Arz	L	_		ACTICE SQUA		_	_	2020		
		PR	ROMOTE		ACTIVE ROS		/15		Date	Орр	W/
Oct 15	at GB	L	1/0	0	0	_	_	0	Sep 13	Arz	L
Oct 21	LAR	L	1/0	0	0	_	_	0	Sep 20	at NYJ	W
Oct 28	at Arz	L	1/0	0	0	_	_	0	Sep 27	at NYG	W
Nov 1	0ak	W	1/0	1	8	8.0	8	0	Oct 4	Phi	L
Nov 12	NYG	L	1/0	0	0	_	_	0	Oct 11	Mia	L
Nov 25	at TB	L	1/0	0	0	_	_	0	Oct 18	LAR	W
Dec 2	at Sea	L	1/0	0	0	_	_	0	Oct 25	at NE	W
Dec 9	Den	W	1/0	0	0	_	_	0	Nov 1	at Sea	L
Dec 16	Sea	W	1/0	0	0	_	_	0	Nov 5	GB	L
Dec 23	Chi	L	1/0	0	0	_	_	0	Nov 15	at NO	L
Dec 30	at LAR	L	1/0	11	6	6.0	6	0	Nov 29	at LAR	W
TOTALS			11/0	2	14	7.0	8	0	Dec 7	Buf	L
									Dec 13	Was	L
2019									Dec 20	at Dal	L
Date	Орр	W/L	P/S	Rec	Yds	Avg	Lg	TD	Dec 26	at Arz	W
Sep 8	at TB	W	1/0	0	0	-	_	0	Jan 3	Sea	L
Sep 15	at Cin	W	1/0	0	0	-	_	0	TOTALS		
Sep 22	Pit	W	1/0	0	0	-	_	0			
0ct 7	Cle	W	1/0	2	-3	-1.5	_	0			
Oct 13	at LAR	W	1/1	0	0	-	_	0			
Oct 20	at Was		1/1	1	2	2.0	2	0			
Oct 27	Car	W	1/1	0	0	-	_	0			
Oct 31	at Arz	W	1/1	4	29	7.3	11	0			
Nov 11	Sea	L	1/1	3	24	8.0	10	0			
Nov 17	Arz	W	1/1	4	14	3.5	5t	2			
Nov 24	GB	W	1/0	0	0	-	_	0			
Dec 1	at Bal	L	1/0	0	0	_	_	0			
Dec 8	at NO	W	1/0	0	0	-	_	0			
Dec 15	Atl	L	1/0	0	0	-	_	0			
Dec 21	LAR	W	1/0	1	25	25.0	25	0			
<u>Dec 29</u>	at Sea	W	1/0	0	0			0			
TOTALS			16/6	15	91	6.1	25	2			

2019 Pos	tseason							
Date	Орр	W/L	P/S	Rec	Yds	Avg	Lg	TD
Jan 11	Min	W	1/0	0	0	_	_	0
Jan 19	GB	W	1/0	0	0	_	_	0
Feb 2	at KC	L	1/0	0	0	_		0
TOTALS			3/0	0	0	-	-	0
2020								
Date	Орр	W/L	P/S	Rec	Yds	Avg	Lg	TD
Sep 13	Arz	L	1/0	0	0	_	_	0
Sep 20	at NYJ	W	1/1	1	5	5.0	5	0
Sep 27	at NYG	W	1/1	4	49	12.3	20	0
Oct 4	Phi	L	1/0	0	0	_	_	0
Oct 11	Mia	L	1/0	0	0	_	_	0
Oct 18	LAR	W	1/0	0	0	_	_	0
Oct 25	at NE	W	1/0	0	0	_	_	0
Nov 1	at Sea	L	1/1	1	16	16.0	16t	1
Nov 5	GB	L	1/1	3	52	17.3	36	0
Nov 15	at NO	L	1/1	1	22	22.0	22	0
Nov 29	at LAR	W	1/1	1	3	3.0	3	0
Dec 7	Buf	L	1/1	2	29	14.5	17	0
Dec 13	Was	L	1/1	2	20	10.0	14	0
Dec 20	at Dal	L	1/1	2	28	14.0	19	0
Dec 26	at Arz	W	1/0	0	0	_	_	0
Jan 3	Sea	L	1/0	2	21	10.5	13	0
TOTALS			16/9	19	245	12.9	36	1





SAMSON EBUKAM





6-3 × 245 × EASTERN WASHINGTON

5.9.95 * PORTLAND, OR * 5TH YEAR * ACQUIRED FAIN '21

GOLDMINE

· Ebukam was born "Nnamaka Samson Ebukam" on the banks of the Niger River just behind the Nile and the Congo as the youngest of seven siblings. The Ebukam family values education and betterment. From a young age, Ebukam watched as his father and siblings began leaving Nigeria for America in search of new opportunities. Ebukam became accustomed to living away from his family for years, until at the age of nine, his father Tobias



sent for him to make the trek to America. "They had to sacrifice their own happiness just to make sure we had a better future, and for that I'm eternally grateful," Ebukam said. He would later learn English from his mother.

 With the only sport he knew being soccer, it wasn't until coach Dan Wood at David Douglas (Portland, OR) HS witnessed Ebukam's explosiveness and begged him to join the football team. Although it took his parents some convincing, the dream of college football and a free education took precedence. Receiving two scholarship offers out of high school, Ebukam fell in love with Eastern Washington and became a standout in the FCS.

EBUKAM'S GOLDEN NUGGETS

Last name is pronounced EH-boo-kahm.

Learned how to play football in high school after years of playing soccer in his hometown of Onitsha, Nigeria. "I didn't even know what basketball was," Ebukam said. "I didn't know what football was. I knew about track & field, but that was just called running."

GOLDMINE (CONTINUED)

 Ebukam beams with pride when he thinks about his journey and hometown. He founded the T&S Foundation, named after his parents Tobias and Ebukam who provided every resource to get him to where he is today. The mission of his foundation is to fulfill basic humanitarian needs for the people of Nigera and aims to aid displacement, food insecurity.



climate-related issues, disease outbreaks, domestic violence and more. Ebukam partners with companies such as Adidas, Kellogg's, Baller Bellys, FIJI Water and the NFLPA to make a difference in his home country.



EBUKAM'S CAREER STATISTICS

					TACKLES	3				1	NTERCEP'	TIONS		F	UMBLES	
YEAR	TEAM	<u>GP</u>	GS	TOT	SOL	<u>AST</u>	SACKS	<u>YDS</u>	INT	YDS	<u>LG</u>	<u>TD</u>	PD	<u>FF</u>	FR	YDS
2017	LAR	16	2	22	20	2	2.0	21.0	0	0	_	0	0	1	0	0
2018	LAR	16	14	39	24	15	3.0	11.0	1	25	25t	1	1	3	2	11t
2019	LAR	16	5	47	26	21	4.5	32.0	0	0	_	0	4	1	2	0
2020	LAR	16	14	27	14	13	4.5	20.0	0	0	_	0	1	1	0	0
TOTALS	3	64	35	135	84	51	14.0	84.0	1	25	25t	1	6	6	4	11t

PLAYOFFS

					TACKLES					ll ll	NTERCEP	TIONS		F	UMBLES	5
YEAR	TEAM	<u>GP</u>	GS	<u>T0T</u>	SOL	AST	SACKS	<u>YDS</u>	INT	YDS	<u>LG</u>	TD	PD	FF	FR	YDS
2017	LAR	1	0	1	1	0	0.0	0	0	0	_	0	0	0	0	0
2018	LAR	3	2	8	7	1	0.0	0	0	0	_	0	1	1	0	0
2020	LAR	2	0	1	1	0	0.0	0	0	0	-	0	0	0	0	0
TOTALS		6	2	10	9	1	0.0	0	0	0	-	0	1	1	0	0

Additional Statistics:

Special Teams Tackles – 15: 2017 (9); 2018 (1); 2019 (1); 2020 (4) **Special Teams Forced Fumbles – Postseason – 1:** 2020 (1)

Milestones:

NFL Debut: vs. Ind. (9/10/17); First Start: at Arz. (12/3/17); First Sack: Regular Season – vs. Hou (11/12/17); First FF: Regular Season – vs. Hou (11/12/17); First FF: Regular Season – vs. KC (11/19/18 – QB Patrick Mahomes); First Multi–Sack Game: Regular Season – vs. Sea. (12/8/19 – 2.0; QB Russell Wilson); Multi–Sack Games: Regular Season – 3, Last vs. Arz (1/3/21 – QBs Kyler Murray and Chris Streveler); First TD: Regular Season – vs. KC (11/19/18 – QB Patrick Mahomes)

EBUKAM'S CAREER MULTI-SACK GAMES (3)

Date	Орр	Sacks	Yds	QB	Date	Орр	Sacks	Yds	QB
11/25/19	vs. Bal.	1.5	9	Lamar Jackson (1.5)	1/3/21	vs. Arz.	2.0	9	Kyler Murray (1.0);
12/8/19	vs. Sea.	2.0	18	Russell Wilson (2.0)					Chris Streveler (1.0)

EBUKAM'S CAREER HIGHS

Total Tackles: Regular Season - 7 vs. Bal (11/25/19); Postseason - 3 (2 times) Last vs. NE (2/3/19)

Solo: Regular Season - 5 at Arz. (12/3/17); Postseason - 3 vs. NE (2/3/19) **Assists:** Regular Season - 4 (2 times) Last vs. Bal. (11/25/19); Postseason

- 1 at NO (1/20/19)

Sacks: Regular Season – 2 (2 times) Last vs. Arz. (1/3/21)

Passes Defensed: Regular Season – 1 (6 times) Last vs. SF (11/29/20);

Postseason – 1 vs. Dal. (1/12/19)

Forced Fumbles: Regular Season – 1 (6 times) Last vs. NYJ (12/20/20); 1 at NO (1/20/19)

Fumble Recoveries: Regular Season – 1 (4 times) Last vs. Arz. (12/29/19)

Interceptions: Regular Season – 1 vs. KC (11/19/18)

Interception Yards: Regular Season – 25 vs. KC (11/19/18)

 $\textbf{Long Interception Return:} \ \text{Regular Season} - 25 \text{t vs. KC } (11/19/18)$

Interception Returns for TD: Regular Season — 1 vs. KC (11/19/18)

EBUKAM'S TRANSACTIONS

Originally a 4th-round (125th overall) draft choice by LAR in 2017...Signed a two-year deal with SF on 3/19/21.



2020 (LOS ANGELES RAMS)

- Appeared in 16 games (14 starts) and registered 27 tackles, 4.5 sacks, 1 FF and 1 PD. Also added 1 tackle and 1 FF in 2 postseason contests.
- Recorded 4 tackles and 0.5 sack of Giants QB Daniel Jones vs. NYG (10/4).
- Registered 3 tackles and 1.0 sack of Buccaneers QB Tom Brady at TB (11/23).
- Registered 1.0 sack and 1 FF of Jets QB Sam Darnold vs. NYJ (12/20). It marked the 3rd game of his career with at least 1.0 sack and 1 FF.
- Tallied 2.0 sacks vs. Arz. (1/3/21), marking the 2nd game of his career with 2.0-or-more sacks.
- Registered 1 FF on special teams, forcing a Seahawks PR D.J. Reed Jr. fumble at Sea. (1/9/21 - NFC-WC).

2019 (LOS ANGELES RAMS)

- Appeared in all 16 games (5 starts) and recorded 47 tackles, 4.5 sacks, 4 PDs, 2 FRs and 1 FF.
- In the season opener at Car. (9/8), forced and recovered a Panthers QB Cam Newton fumble.
- Recorded 7 tackles and 1.5 sacks of Ravens QB Lamar Jackson vs. Bal. (11/25).
- Posted his first-career multi-sack game, bringing down Seahawks QB Russell Wilson 2 times vs. Sea. (12/8).
- Recovered a Cardinals QB Kyler Murray fumble vs. Arz. (12/29).

2018 (LOS ANGELES RAMS)

- Appeared in 16 games (14 starts) and registered 39 tackles, 3.0 sacks, 3 FFs, 2 FRs and 1 INT (returned for a TD). Also saw action in 3 postseason contests and added 8 tackles, 1 PD and 1 FF.
- Brought down Cardinals QB Sam Bradford for a 7-yd. sack vs. Arz. (9/16).
- Registered 1.0 sack and 1 FF at SF (10/21), for the 2nd FF of his career.
- Became the first player with at least 1.0 sack, 1 INT and multiple TDs in a single game since sacks became an official statistic in 1982 vs. KC (11/19). Intercepted Chiefs QB Patrick Mahomes for a 25-yd. TD return, sacked him for a 3-yd. loss and notched a FR for a 11-yd. TD return.
- Picked up 1 FR in back-to-back games for the first time in his career, recovering a Lions QB Matthew Stafford fumble at Det. (12/2).
- Registered his 1st postseason FF, stripping Saints QB Drew Brees at NO (1/20/19 - NFC-C).

2017 (LOS ANGELES RAMS)

- Appeared in all 16 games (2 starts) and recorded 22 tackles, 2.0 sacks and 1 FF.
- Made his NFL debut vs. Ind. (9/10).
- Registered the first sack and FF of his career vs. Hou. (11/12), bringing down Texans QB Tom Savage for a 10-yd. loss.
- Sacked QB Drew Brees for an 11-yd. loss vs. NO (11/26).
- Made his first career NFL start and registered a season-high 5 tackles at Arz. (12/3).
- Made his NFL postseason debut vs. Atl. (1/6/18 NFC-WC) and recorded 1 tackle.

COLLEGE

Appeared in 53 games (38 starts) in four years (2013-16) at Eastern Washington and registered 188 tackles, 24.0 sacks, 2 FFs, 4 FRs, 6 PDs and 2 INTs (1 returned for a TD. His 24.0 sacks ranks sixth in school history at the time. Named to the Big Sky Conference All-Academic Team all four years. As a senior in 2016, started all 14 games and recorded career highs in tackles (71), sacks (9.5), FFs (2) and FRs (3) to go along with 1 INT and 2 PDs. Earned four All-America honors as a senior, including First-Team All-America by the AFCA, along with Third-Team All-America honors by the Associated Press. Appeared in 11 games as a junior in 2015 and tallied 44 tackles, 4.0 sacks, 2 PDs and 1 FR and was named 2015 Second-Team All-Big Sky Conference by the league's coaches for the second-consecutive season. As a sophomore, appeared in 13 games and registered 45 tackles, 7.5 sacks on defense to go along with 2 blocked kicks on special teams. Earned Second-Team All-Big Sky Conference honors for the first time. Appeared in all 15 games as a freshman and recorded 28 tackles, 3.0 sacks, 2 PDs and 1 INT (returned for a TD).

PERSONAL

- Attended David Douglas (Portland, OR) HS and was selected to the All-Mount Hood Conference First-Team as a DL and honorable mention as a TE. Two-way starter for the scots that also played FB.
- Also lettered in basketball and track & field at David Douglas.
- Placed second as a senior in both the javelin (school-record 205-6) and the shot put at the State 6A Track Championships.
- Majored in communications studies at Eastern Washington.
- · Son of Tobias and Stella Ebukam.
- Born Nnamaka Samson Ebukam (5/9/95) in Onitsha, Nigeria.



EBUKAM'S GAME-BY-GAME

2017 (Lo	2017 (Los Angeles Rams)														
Date	Opp	W/L		Tot	Sol	Ast	Sk	Yds	Int	Yds	PD	FF	FR	Yds	
Sep 10	Ind	W	1/0	1	1	0	0	0	0	0	0	0	0	0	
Sep 17	Was	L	1/0	1	1	0	0	0	0	0	0	0	0	0	
Sep 21	at SF	W	1/0	0	0	0	0	0	0	0	0	0	0	0	
Oct 1	at Dal	W	1/0	0	0	0	0	0	0	0	0	0	0	0	
Oct 8	Sea	L	1/0	0	0	0	0	0	0	0	0	0	0	0	
Oct 15	at Jax	W	1/0	2	2	0	0	0	0	0	0	0	0	0	
Oct 22	Arz	W	1/0	0	0	0	0	0	0	0	0	0	0	0	
Nov 5	at NYG	W	1/0	1	1	0	0	0	0	0	0	0	0	0	
Nov 12	Hou	W	1/0	1	1	0	1	10	0	0	0	1	0	0	
Nov 19	at Min	L	1/0	2	2	0	0	0	0	0	0	0	0	0	
Nov 26	NO	W	1/0	2	1	1	1	11	0	0	0	0	0	0	
Dec 3	at Arz	W	1/1	5	5	0	0	0	0	0	0	0	0	0	
Dec 10	Phi	L	1/0	4	4	0	0	0	0	0	0	0	0	0	
Dec 17	at Sea	W	1/0	0	0	0	0	0	0	0	0	0	0	0	
Dec 24	at Ten	W	1/0	0	0	0	0	0	0	0	0	0	0	0	
<u>Dec 31</u>	SF	L	1/1	3	2	1_	0	0	0	0	0	0	0	0	
TOTALS			16/2	22	20	2	2	21	0	0	0	1	0	0	

Sep 8	at Car	W	1/0	1	1	0	0	0	0	0	0	1	1	0
Sep 15	NO	W	1/0	1	1	0	0	0	0	0	0	0	0	0
Sep 22	at Cle	W	1/0	3	2	1	0	0	0	0	1	0	0	0
Sep 29	TB	L	1/0	3	1	2	0	0	0	0	0	0	0	0
Oct 3	at Sea	L	1/0	1	0	1	0	0	0	0	0	0	0	0
Oct 13	SF	L	1/1	6	2	4	0	0	0	0	0	0	0	0
Oct 20	at Atl	W	1/1	2	0	2	0	0	0	0	0	0	0	0
Oct 27	Cin	W	1/1	3	2	1	0	0	0	0	1	0	0	0
Nov 10	at Pit	L	1/0	2	1	1	0	0	0	0	0	0	0	0
Nov 17	Chi	W	1/0	4	3	1	0	0	0	0	1	0	0	0
Nov 25	Bal	L	1/1	7	3	4	1.5	7	0	0	0	0	0	0
Dec 1	at Arz	W	1/0	4	2	2	0	0	0	0	0	0	0	0
Dec 8	Sea	W	1/1	5	4	1	2	18	0	0	0	0	0	0
Dec 15	at Dal	L	1/0	3	2	1	0	0	0	0	0	0	0	0
Dec 21	at SF	L	1/0	1	1	0	1	7	0	0	0	0	0	0
Dec 29	Arz	W	1/0	1_	1_	0	0	0	0	0	1	0	1	0
TOTALS			16/5	47	26	21	4.5	12.5	0	0	4	1	2	0

Date Opp W/L P/S Tot Sol Ast Sk Yds Int Yds PD FF FR Yds

Date	Opp	W/L	P/S	Tot	Sol	Ást	Sk	Yds	Int	Yds	PD	FF	FR	Yds
Jan 6	Atl	L	1/0	1	1	0	0	0	0	0	0	0	0	0
TOTALS			1/0	1	1	0	0	0	0	0	0	0	0	0

2020	(Los	Ange	les	Rams)	١

2019 (Los Angeles Rams)

Date	Орр	W/L	P/S	Tot	Sol	Ast	Sk	Yds	Int	Yds	PD	FF	FR	Yds
Sep 13	Dal	W	1/1	4	2	2	0	0	0	0	0	0	0	0
Sep 20	at Phi.	W	1/0	0	0	0	0	0	0	0	0	0	0	0
Sep 27	at Buf	L	1/1	0	0	0	0	0	0	0	0	0	0	0
Oct 4	NYG	W	1/1	4	1	3	0.5	1	0	0	0	0	0	0
Oct 11	at Was	W	1/1	1	1	0	0	0	0	0	0	0	0	0
Oct 18	at SF	L	1/1	1	1	0	0	0	0	0	0	0	0	0
Oct 26	Chi	W	1/1	0	0	0	0	0	0	0	0	0	0	0
Nov 1	at Mia	L	1/1	3	1	2	0	0	0	0	0	0	0	0
Nov 15	Sea	W	1/0	2	1	1	0	0	0	0	0	0	0	0
Nov 23	at TB	W	1/1	3	3	0	1	7	0	0	0	0	0	0
Nov 29	SF	L	1/1	1	0	1	0	0	0	0	1	0	0	0
Dec 6	at Arz	W	1/1	2	1	1	0	0	0	0	0	0	0	0
Dec 10	NE	W	1/1	0	0	0	0	0	0	0	0	0	0	0
Dec 20	NYJ	L	1/1	3	1	2	1	3	0	0	0	1	0	0
Dec 27	at Sea	L	1/1	1	0	1	0	0	0	0	0	0	0	0
Jan 3	Arz	W	1/1	2	2	0	2	9	0	0	0	0	0	0
TOTALS			16/14	27	14	13	4.5	20	0	0	1	1	0	0

2018 (Los Angeles Rams)

<u>Date `</u>	Opp O	W/L	P/S	Tot	Sol	Ast	Sk	Yds	Int	Yds	PD	FF	FR	Yds
Sep 10	at Oak	W	1/1	4	3	1	0	0	0	0	0	0	0	0
Sep 16	Arz	W	1/1	1	1	0	1	7	0	0	0	0	0	0
Sep 23	LAC	W	1/1	1	0	1	0	0	0	0	0	0	0	0
Sep 27	Min	W	1/1	2	1	1	0	0	0	0	0	0	0	0
0ct 7	at Sea	W	1/1	4	2	2	0	0	0	0	0	0	0	0
Oct 14	at Den	W	1/1	2	1	1	0	0	0	0	0	1	0	0
Oct 21	at SF	W	1/1	3	3	0	1	1	0	0	0	1	0	0
Oct 28	GB	W	1/1	4	2	2	0	0	0	0	0	0	0	0
Nov 4	at NO	L	1/1	2	2	0	0	0	0	0	0	1	0	0
Nov 11	Sea	W	1/1	3	2	1	0	0	0	0	0	0	0	0
Nov 19	KC	W	1/0	3	2	1	1	3	1	25	1	0	1	11t
Dec 2	at Det	W	1/1	2	2	0	0	0	0	0	0	0	1	0
Dec 9	at Chi	L	1/1	2	2	0	0	0	0	0	0	0	0	0
Dec 16	Phi	L	1/0	3	0	3	0	0	0	0	0	0	0	0
Dec 23	at Arz	W	1/1	0	0	0	0	0	0	0	0	0	0	0
Dec 30	SF	W	1/1	3	1	2	0	0	0	0	0	0	0	0
TOTALS			16/14	39	24	15	3	11	1	25	1	3	2	11t

2020 Postseason (Los Angeles Rams)

Date	Орр						Sk	Yds	Int	Yds	PD	FF	FR	Yds
Jan 9	at Sea	W	1/0	0	0	0	0	0	0	0	0	0	0	0
<u>Jan 16</u>	at GB	L	1/0	1	1	0	0	0	0	0	0	0	0	0
TOTAL S			2/0	1	1	0	0	0	0	0	0	0	0	0

2018 Postseason (Los Angeles Rams)

<u>Date</u>	Opp	W/L	P/S	Tot	Sol	<u>Ast</u>	Sk	Yds	Int	Yds	PD	FF	FR	<u>Yds</u>
Jan 12	Dal	W	1/1	2	2	0	0	0	0	0	1	0	0	0
Jan 20	at NO	W	1/0	3	2	1	0	0	0	0	0	1	0	0
Feb 3	NE	L	1/1	3	3	0	0	0	0	0	0	0	0	0
TOTALS			3/2	8	7	1	0	0	0	0	1	1	0	0





MARK FIELDS II






5-10 × 180 × CLEMSON

10.10.96 ***** Cornelius, NC ***** 2ND year ***** Acquired w in '21 - Hou.

GOLDMINE

• Fields comes from an athletic background, as his father, Mark Fields, was an NFL LB from 1995-2004. Throughout his NFL career, Fields made the Pro Bowl twice (2000 & 2004) and was a member of the New Orleans Saints (1995-2000), St. Louis Rams (2001) and Carolina Panthers (2002-04). At Washington State, he was named Pac-10 Defensive Player of the Year in 1994. He was drafted 13th overall in the 1995 NFL Draft by the Saints.



FIELDS II'S GOLDEN NUGGETS

- Was the first-ever U.S. Army All-American Bowl selection from his high school and won the "Fastest Man" competition at The Opening.
- Was part of two National Championships at Clemson, following the 2016 and 2019 seasons.

FIELDS II'S CAREER STATISTICS

					TACKLES					1	NTERCEP	TIONS		ı	FUMBLES	3
YEAR	TEAM	<u>GP</u>	<u>GS</u>	<u>T0T</u>	<u>S0L</u>	AST	SACKS	YDS	INT	YDS	<u>LG</u>	<u>TD</u>	PD	FF	FR	YDS
2019	MIN	1	0	0	0	0	0.0	0.0	0	0	-	0	0	0	0	0
2020	MIN/HOU	l 4	0	1	1	0	0.0	0.0	0	0	_	0	0	0	0	0
TOTALS		5	0	1	1	0	0.0	0.0	0	0	_	0	0	0	0	0

PLAYOFFS

					TACKLES					II	NTERCEP	TIONS		F	UMBLES	•
YEAR	TEAM	<u>GP</u>	<u>GS</u>	TOT	<u>SOL</u>	<u>AST</u>	SACKS	<u>YDS</u>	INT	YDS	<u>LG</u>	<u>TD</u>	<u>PD</u>	FF	FR	YDS
2019	MIN	_	_	_	_	-PF	RACTICE SQUA	AD –	_	_	_	_	_	-	_	_
TOTALS		0	0	0	0	0	0.0	0.0	0	0	_	0	0	0	0	0

Additional Statistics:

Special Teams Tackles - 1: 2020 (1)

Milestones:

NFL Debut: vs. Atl. (9/8/19)

FIELDS II'S CAREER HIGHS

Total Tackles: 1 at GB (11/1/20) **Solo:** 1 at GB (11/1/20)

FIELDS II'S TRANSACTIONS

Originally signed as an undrafted free agent with KC on 5/4/19...Traded to Min. on 8/31/19...Waived by Min. on 9/14/19...Signed to Min. practice squad on 9/16/19...Signed to Reserve/Future contract with Min. on 1/12/20...Waived by Min. on 9/5/20...Signed to Min. practice squad on 9/6/20...Activated from Min. practice squad on 9/26/20...Reverted back to Min. practice squad on 9/28/20...Promoted to Min. active roster on 10/26/20...Placed on the Injured Reserve List on 11/6/20...Activated from the Injured Reserve List on 12/15/20...Waived by Min. on 12/16/20...Claimed off waivers by Hou. on 12/17/20...Waived by Hou. on 3/2/21...Claimed off waivers by SF on 3/3/21.



2020 (MINNESOTA/HOUSTON)

 Appeared in 2 games and recorded 1 tackle with Min. before being waived on 12/16. Claimed off waivers by Hou. on 12/17 and went on to appear in 2 games.

2019 (MINNESOTA)

- Appeared in 1 game and spent a majority of the season on the practice squad.
- · Made NFL debut vs. Atl. (9/8).

COLLEGE

Appeared in 47 games (6 starts) in four years (2015-18) at Clemson and registered 42 tackles, 5.0 TFLs, 1.0 sack and 1 INT. Appeared in 12 games (1 start) as a senior in 2018 and recorded 7 tackles. As a junior in 2017, appeared in 8 games (4 starts) and registered a career-high 16 tackles and 3.0 TFLs. In 2016, saw action in 14 games (1 start) and recorded 14 tackles, 2.0 TFLs and 1 INT. As a freshman in 2015, appeared in 13 games and recorded 5 tackles.

PERSONAL

- Attended William A. Hough (Cornelius, NC) HS where he recorded 45 tackles and 2 INTs as a senior and 32 tackles and 3 INTs as a junior.
- Majored in parks, recreation and tourism management at Clemson.
- Born Mark Fields II (10/10/96) in Charlotte, NC.

INJURY REPORT

2019: Placed on the Injured Reserve List on 11/6 with a chest injury.

FIELDS II'S GAME-BY-GAME

2019 (M	linnesot	a)													2020 (N	linnesot	a/Ho	uston)									
Date	Орр	Ŵ/L	P/S	Tot	Sol	Ast	Sk	Yds	Int	Yds	PD	FF	FR	Yds	Date	Орр	W/L	P/S	Tot	Sol A	st S	k Yd:	s Int	Yds	PD	FF	FR'	Yds
Sep 8	Atl	W	1/0	0	0	0	0.0	0.0	0	0	0	0	0	0				SIG	NED	TO MI	N PR/	CTIC	E SQL	IAD 0	N 9/	6		
			WA	IVED	BY N	IIN (ON 9/	14							Sep 13	GB	L	_	-Pl	RACTIO	CE SQ	UAD-	-	_	-	ı –	-	_
		SI	GNED	TO M	IN PR	AC1	TICE S	SQUA	D O	N 9/1	6				Sep 20	at Ind	L	_	-Pl	RACTIO	CE SQ	UAD-	_	_	_	ı —	-	_
Sep 15	at GB	L	_	-PF	RACTI	CE S	SQUA	D-	_	_	_	_	_	_				PR	омот	ED TO	MIN	ACTIV	/E RO	STER	ON	9/26	6	
Sep 22	0ak	W	_	-PF	RACTI	CE S	SQUA	D-	_	_	_	_	_	_	Sep 27	Ten	L	1/0	0	0	0 0	0.0	0 (0	0	0	0	0
Sep 29	at Chi	L	_	-PF	RACTI	CE S	SQUA	D-	_	_	_	_	_	_			RI	EVERT	ED B <i>i</i>	ACK TO	MIN (PRAC	TICE	SQU/	4D 0	N 9/	28	
Oct 6	at NYG	W	_	-PF	RACTI	CE S	SQUA	D-	_	_	_	_	_	_	Oct 4	at Hou	W	_	-Pl	RACTIO	CE SQ	UAD-	-	_	-	ı –	-	_
Oct 13	Phi	W	_	-PF	RACTI	CE S	SQUA	D-	_	_	_	_	_	_	Oct 11	at Sea	L	_	-Pl	RACTIO	CE SQ	UAD-	-	_	-	ı –	-	_
Oct 20	at Det	W	_	-PF	RACTI	CE S	SQUA	D-	_	_	_	_	_	_	Oct 18	Atl	L	_	-P	RACTIO	CE SQ	UAD-	_	_	_	ı —	-	_
Oct 24	Was	W	_	-PF	RACTI	CE S	SQUA	D-	_	_	_	_	_	_				PR	омот	ED TO	MIN	ACTIV	/E R0	STER	ON	10/3	31	
Nov 3	at KC	L	-	-PF	RACTI	CE S	SQUA	D-	_	_	_	_	_	_	Nov 1	at GB	W	1/0	1	1	0 0	0.0) 0	0	0	0	0	0
Nov 10	at Dal	W	_	-PF	RACTI	CE S	SQUA	D-	-	_	_	_	_	_			PI	LACED	ON II	NJURE	D RES	SERVE	(Che	st) 0	N 11	/6		
Nov 17	Den	W	_	-PF	RACT	ICE S	SQUA	D-	-	_	_	_	-	_	Nov 8	Det	W	_	-IN	IJUREI) RES	ERVE	(Ches	t) —	-	ı –	-	_
Dec 2	at Sea	L	-	-PI	RACT	ICE S	SQUA	.D-	_	_	_	_	_	_	Nov 16	at Chi	W	-	-IN	IJUREI) RES	ERVE	(Ches	t) —	-	ı —	_	_
Dec 8	Det	W	_	-PI	RACT	ICE S	SQUA	D-	-	_	_	_	-	_	Nov 22	Dal	L	_	-IN	IJUREI) RES	ERVE	(Ches	t) —	-	ı –	-	_
Dec 15	at LAC	W	_	-PI	RACT	ICE S	SQUA	D-	-	_	_	_	-	_	Nov 29	Car	W	_	-IN	IJUREI) RES	ERVE	(Ches	t) —	-	ı –	-	_
Dec 23	GB	L	_	-PI	RACT	ICE S	SQUA	D-	-	_	_	_	-	_	Dec 6	Jax	W	_	-IN	IJUREI) RES	ERVE	Ches	t) —	-	ı –	-	_
Dec 29	Chi	L	_	-PI	RACT	ICE S	SQUA	D-	_	_	_	_	-		Dec 13	at TB	L	_	-IN	IJUREI) RES	ERVE	(Ches	t) —	_ !	ı —	-	_
TOTALS			1/0	0	0	0	0.0	0.0	0	0	0	0	0	0			A	CTIVAT	ED F	ROM II	NJUR	ED RE	SERV	E ON	12/1	15		
																			W	AIVED	BY N	IN ON	12/1	6	ļ	I		
2019 Po	stseaso	n (M	innesc	ota)														CL	AIMEI	O OFF	WAIV	ERS B	Y HO	U ON	12/1	17		
<u>Date</u>	Орр	W/L	P/S	Tot	Sol	Ast	Sk	Yds	Int	Yds	PD	FF	FR	<u>Yds</u>	Dec 20	at Ind	L	-	-R	OSTER	EXEN	/IPTI0I	- V	_	_	ı –	-	_
Jan 5	at NO	W	-	-PI	RACT	ICE S	SQUA	D-	-	_	_	_	_	_	Dec 27	Cin	L	1/0	0	0	0 0	0.0	0 (0	0	0	0	0
<u>Jan 11</u>	at SF	L	_	-PI	RACT	ICE S	SQUA	D-	_	_	_	_	_		<u>Jan 3</u>	Ten	L	1/0	0	0	0 0	0.0	0 (0	0	0	0	0
TOTALS			0/0	0	0	0	0.0	0.0	0	0	0	0	0	0	TOTALS			4/0	1	1	0 0	.0 0.0	0 0	0	0	0	0	0





DEMETRIUS FLANNIGAN-FOWLES





6-2 × 210 × ARIZONA

9.4.96 × TUCSON, AZ × 2ND YEAR × ACQUIRED FA IN '19

AWARDS & HONORS

2020: Thomas Herrion Memorial Award

GOLDMINE

- Took part in the 49ers Annual Community Day, helping pack more than 31,000 nutritious meals in collaboration with Feeding Children Anywhere. The meals, along with groceries and backpacks, were distributed to those most in need in East San Jose.
- In November of 2019, the 49ers teamed up with Martha's Kitchen of San Jose to



serve Thanksgiving dinner to over 300 people in need. Members of the team served food, bussed tables and refilled beverages. The team also provided toiletries and giveaways to all those in attendance.

FLANNIGAN-FOWLES' GOLDEN NUGGETS

- In 2020, named the recipient of the 49ers Thomas Herrion Memorial Award, which was established in 2005 by 49ers owners Denise and John York and is presented to a rookie or first-year player who best represents the dream of Thomas Herrion. The recipient has taken advantage of every opportunity, turned it into a positive situation and made their dream turn into a reality. The award is voted on by the coaches.
- Flannigan-Fowles describes himself as a "momma's boy." While growing up, he and his mom, Kurtisha, would regularly have "date nights" and spend time together.
- Began playing football at the age of 6, when his uncle, Harold, signed him up for flag football.



FLANNIGAN-FOWLES' CAREER STATISTICS

					TACKLES					II	NTERCEP	TIONS		F	UMBLES	
YEAR	TEAM	<u>GP</u>	<u>GS</u>	<u>TOT</u>	<u>SOL</u>	AST	SACKS	YDS	<u>INT</u>	YDS	<u>LG</u>	<u>TD</u>	PD	FF	FR	YDS
2019	SF	_	_	_	PRA	CTICE SQ	UAD –	_	_	-	_	-	-	_	-	_
2020	SF	11	0	4	3	1	0.0	0.0	0	0	_	0	0	0	0	0
TOTALS		11	0	4	3	1	0.0	0.0	0	0	_	0	0	0	0	0

Additional Statistics:

Special Teams Tackles - 5: 2020 (5)

Milestones:

NFL Debut: at NYG (9/27/20)

FLANNIGAN-FOWLES' CAREER HIGHS

Total Tackles: 2 at NYG (9/27/20) **Assists:** 1 vs. Sea. (1/3/21) **Solo:** 2 at NYG (9/27/20)

FLANNIGAN-FOWLES' TRANSACTIONS

Originally signed as an undrafted free agent by SF on 5/3/19...Waived by SF on 8/31/19...Signed to SF practice squad on 9/1/19...Placed on the practice squad Injured Reserve List on 12/10/19...Signed a two-year deal with SF on 2/5/20.

2021 MEDIA GUIDE

SAN FRANCISCO 49ERS



 \times \times \times \times \times

2020

 Appeared in 11 games and recorded 4 tackles to go along with 5 tackles on special teams.

2019

Spent the majority of the season on the team's practice squad before being placed on the practice squad Injured Reserve List on 12/10.

COLLEGE

Played in 50 games (36 starts) in four seasons with Arizona and registered 243 tackles, 10 TFLs, 22 PDs, 6 INTs, 3 FFs and 2 FRs. In 2018, appeared in 12 games (10 starts) and notched 56 tackles, 5 TFLs, 7 PDs, 2 FFs and 1.0 sack. As a junior, started all 13 games and tallied 81 tackles, 6 PDs, 3 INTs and 2 FRs. In 2016, started all 12 games in which he appeared and finished with 78 tackles, 4 TFLs, 8 PDs and 2 INTs. As a freshman, appeared in 13 games (1 start) and registered 28 tackles, 1 TFL, 1 INT, 1 PD and 1 FF.

PERSONAL

- Graduated from Mountain View (AZ) HS after playing at Tucson (AZ) HS for two seasons, earning first-team All-Southern Arizona honors.
- Majored in general studies at Arizona.
- Born Demetrius Flannigan-Fowles (9/4/96) in Tucson, AZ.

INJURY REPORT

2019: Placed on the practice squad Injured Reserve List on 12/10 with a foot injury.

2020: Inactive 3 games [vs. GB (11/5), at NO (11/15) and at LAR (11/29)] with a hamstring injury.

FLANNIGAN-FOWLES' GAME-BY-GAME

2020														
Date	Орр	W/L	P/S	Tot	Sol	Ast	Sk	Yds	Int	Yds	PD	FF	FR	Yds
Sep 13	Arz	L	_	_	IN	ACTI	VE	_	_	_	_	_	_	_
Sep 20	at NYJ	W	_	_	IN	ACTI	VE	_	_	_	_	_	_	_
Sep 27	at NYG	W	1/0	2	2	0	0.0	0.0	0	0	0	0	0	0
Oct 4	Phi	L	1/0	0	0	0	0.0	0.0	0	0	0	0	0	0
Oct 11	Mia	L	1/0	0	0	0	0.0	0.0	0	0	0	0	0	0
Oct 18	LAR	W	1/0	0	0	0	0.0	0.0	0	0	0	0	0	0
Oct 25	at NE	W	1/0	1	1	0	0.0	0.0	0	0	0	0	0	0
Nov 1	at Sea	L	1/0	0	0	0	0.0	0.0	0	0	0	0	0	0
Nov 5	GB	L	_	_	IN.	ACTI	VE (H	lamst	ring)) —	_	_	_	_
Nov 15	at NO	L	_	_				lamst			_	_	_	_
Nov 29	at LAR	W	_	_	IN.	ACTI	VE (H	lamst	ring)) —	_	_	_	_
Dec 7	Buf	L	1/0	0	0	0	0.0	0.0	0	0	0	0	0	0
Dec 13	Was	L	1/0	0	0	0	0.0	0.0	0	0	0	0	0	0
Dec 20	at Dal	L	1/0	0	0	0	0.0	0.0	0	0	0	0	0	0
Dec 26	at Arz	W	1/0	0	0	0	0.0	0.0	0	0	0	0	0	0
Jan 3	Sea	L	1/0	1	0	1_	0.0	0.0	0	0	0	0	0	0
TOTALS			11/0	4	3	1	0.0	0.0	0	0	0	0	0	0





DEE FORD





6-2 × 252 × AUBURN

3.19.91 × ODENVILLE, AL × 8TH YEAR × ACQUIRED TR IN 19 - KC

AWARDS & HONORS

2018: AFC Pro Bowl, AFC Defensive Player of the Month (October), AFC Defensive Player of the Week (Week 8)



CAREER HIGHLIGHTS

- As a member of the Kansas City Chiefs in 2018, registered a career-high 13.0 sacks, ranking t-7th in the NFL and t-5th in the AFC and was named to the 2019 Pro Bowl.
- Finished the 2018 season with a career-high 7
 FFs, tied for the most in

MC	IST FFs IN THE N	FL, 2018
	<u>Player</u>	<u>FFs</u>
1t.	Dee Ford, KC	7
	J.J. Watt, Hou.	7
3t.	Khalil Mack, Chi.	6
	T.J. Watt, Pit.	6
5.	Justin Houston, KC	5

the NFL. His 7 FFs ranked t-2nd in a single season in Chiefs history (Derrick Thomas - 8 FFs in 1992 & Jared Allen - 7 FFs in 2005).

GOLDMINE

- Instead of spending opening night of the 2014 NFL Draft in New York City with fellow draft hopefuls, Ford was in Anniston, AL, gathered with family and friends just singing gospel and spending time together. The night was about more than Dee, as the entire Ford family was celebrating. His mother, Debbie, was recently certified as a registered nurse, while his brother had also received a new job offer.
- A multi-talented individual, in addition to playing football, Ford has a strong musical background. With his parents as his biggest role models, Ford grew up watching his mother and father as musicians with multiple gospel groups. He developed the ability to play the drums which later led to him picking up the piano. Said Ford, "Music was all I saw when I was little. Eventually it just grew into me. It became a part of me."



FORD'S GOLDEN NUGGETS

When Ford was younger, his mother and father created a traveling band with Dee and his sister serving as backup singers and his cousin as a co-lead singer in the "Ford Connection."

While at St. Clair County (Odenville, AL) High School, participated in the school's jazz band.

GOLDMINE (CONTINUED)

Prior to San Francisco's Week 14
matchup in New Orleans during
the 2019 season, the 49ers stayed
in Bradenton, FL for the week. Ford
stopped by the local Guitar Center
and met Adam Birmingham, a local high school student who was
testing out a guitar when Ford approached him. After the two talked
and played music together, Ford
offered to buy the guitar for him. "I
was just there playing and I saw this
kid," said Ford. "He was really, really



good. He reminded me of myself when I first learned how to play a keyboard and he was very passionate. My message to him was to keep that passion and don't let anyone take it away from you."

- In celebration of his trip to the 2019 Pro Bowl, Ford brought more than 35 friends and family members down to the festivities in Orlando, FL. Said Ford, "I'm from down south, so there's some family that don't have a chance to come out to the Midwest. It's a real mixture of a lot of people. It'll cost a little penny, but I think the experience is worth it."
- NFL players had the opportunity to participate in the NFL's annual My Cause, My Cleats campaign during Week 14 of the 2019 season. Ford and his teammates represented their respective causes with custom-designed cleats in an effort to raise awareness and funding. Ford represented the Boys & Girls Club of Oakland.





FORD'S CAREER STATISTICS

THE BAY

					TACKLES					II	NTERCEP	TIONS		F	UMBLES	-
YEAR	TEAM	<u>GP</u>	<u>GS</u>	<u>TOT</u>	<u>SOL</u>	AST	SACKS	<u>YDS</u>	INT	YDS	<u>LG</u>	<u>TD</u>	PD	FF	FR	YDS
2014	KC	16	0	8	4	4	1.5	10.0	0	0	-	0	1	0	0	0
2015	KC	14	5	23	21	2	4.0	25.0	0	0	_	0	2	0	0	0
2016	KC	15	14	38	25	13	10.0	52.5	0	0	-	0	2	1	0	0
2017	KC	6	6	13	11	2	2.0	16.0	0	0	_	0	1	1	0	0
2018	KC	16	16	55	42	13	13.0	71.0	0	0	_	0	0	7	0	0
2019	SF	11	2	13	10	3	6.5	48.0	0	0	_	0	1	2	0	0
2020	SF	1	0	3	1	2	0.0	0.0	0	0	-	0	0	0	0	0
TOTALS		79	43	153	114	39	37.0	222.5	0	0	_	0	7	11	0	0

PLAYOFFS

					TACKLES					ll ll	NTERCEP	TIONS		F	UMBLES	;
YEAR	TEAM	<u>GP</u>	<u>GS</u>	<u>TOT</u>	SOL	<u>AST</u>	SACKS	YDS	INT	YDS	<u>LG</u>	<u>TD</u>	PD	FF	FR	YDS
2015	KC	2	1	6	6	0	0.0	0.0	0	0	_	0	0	0	0	0
2016	KC	1	1	3	1	2	0.5	3.0	0	0	_	0	0	0	0	0
2017	KC	_	_	_	INJI	JRED RES	ERVE (Back)	_	_	_	_	_	_	_	_	_
2018	KC	2	2	4	4	0	1.0	9.0	0	0	_	0	0	1	0	0
2019	SF	3	0	4	3	1	1.0	4.0	0	0	_	0	0	0	0	0
TOTAL	S	8	4	17	14	3	2.5	16.0	0	0	_	0	0	1	0	0

Milestones:

11/6/16

vs. Jax.

NFL Debut: vs. Ten. (9/7/14); First Start: at Oak. (12/6/15); First Sack: Regular Season – vs. StL (10/26/14 – QB Austin Davis); Postseason – vs. Pit. (1/15/16 – QB Ben Roethlisberger); First FF: Regular Season – at Oak. (10/16/16 – QB Derek Carr); Postseason – vs. Ind. (1/12/19 – QB Andrew Luck); First Multi–Sack Game: Regular Season – vs. SD (12/13/15 – 3.0; QB Philip Rivers); Multi–Sack Games: Regular Season – 7, Last at LAR (10/13/19 – 1.5; QB Jared Goff)

				FORD'S CAREER N	MULTI-SACK	GAMES	(7)		
Date	Орр	Sacks	Yds	QB	Date	Орр	Sacks	Yds	QB
12/13/15	vs. SD	3.0	17.0	Philip Rivers (3.0)	10/28/18	vs. Den.	3.0	19.0	Case Keenum (3.0)
10/16/16	at Oak.	2.0	4.0	Derek Carr (2.0)	12/2/18	at Oak.	1.5	6.0	Derek Carr (1.5)
10/30/16	at Ind.	3.5	21.0	Andrew Luck (3.5)	10/13/19	at LAR	1.5	13.0	Jared Goff (1.5)

Blake Bortles (2.0)

FORD'S CAREER HIGHS

Total Tackles: Regular Season -7 (2 times) Last at Sea. (12/23/18); Postseason -4 vs. Ind. (1/12/19)

8.0

2.0

Solo: Regular Season – 7 vs. SD (12/13/15); Postseason – 4 vs. Ind. (1/12/19)

Assists: Regular Season -4 (2 times) Last at Sea. (12/23/18); Postseason -2 vs. Pit. (1/15/17)

Passes Defensed: Regular Season -1 (6 times) Last vs. Phi. (9/17/17) **Forced Fumbles:** Regular Season -2 vs. Den. (10/28/18); Postseason -1 vs. Ind. (1/12/19)

Sacks: Regular Season -3.5 at Ind. (10/30/16); Postseason -1.0 (2 times) Last vs. Min. (1/11/20)

FORD'S TRANSACTIONS

Originally a 1st-round (23rd overall) draft choice by KC in 2014...Placed on the Injured Reserve List on 12/8/17...Designated Non-Exclusive Franchise Tag by KC on 3/4/19...Traded to SF on 3/13/19...Signed a five-year deal with SF on 3/13/19...Placed on the Injured Reserve List on 10/3/20.

196



2020 (SAN FRANCISCO)

 Appeared in 1 game and recorded 3 tackles before being placed on the Injured Reserve List on 10/3.

2019 (SAN FRANCISCO)

- Played in 11 games (2 starts) and tallied 13 tackles, 6.5 sacks and 2 FFs this season. Also appeared in all 3 postseason games and registered 4 tackles and 1.0 sack.
- Stripped Buccaneers QB Jameis Winston at TB (9/15), marking his first FF and sack as a member of the 49ers.
- Brought down Steelers QB Mason Rudolph for 1.0 sack vs. Pit (9/22).
- Registered 1.5 sacks and 1 FF at LAR (10/13).
- Sacked Washington QB Case Keenum at Was. (10/20) for a 7-yd. loss. Registered at least 1.0 sack in back-to-back games for the 6th time in his career.
- Brought down Cardinals QB Kyler Murray at Arz. (10/31) for a 12-yd. sack.
- Sacked Cardinals QB Kyler Murray vs. Arz. (11/17) for a 5-yd. loss.
- Sacked Vikings QB Kirk Cousins vs. Min. (1/11/20 NFC-D) for a 4-yd. loss. Helped the 49ers defense hold the Vikings to 147 total net yds. (21 rushing and 126 passing) vs. Min. (1/11/20 NFC-D). The 147 total net yds. allowed are the fewest allowed in a postseason game in franchise history. It also marked the fewest total net yds. allowed in an NFL postseason game since 1/3/15 [Carolina held Arz. to 78 total net yds. (27 rushing and 51 passing)]. The 21 rushing yds. allowed by the 49ers defense is the fewest allowed in a postseason game in franchise history.

2018 (KANSAS CITY)

- Started all 16 games and set single-season career highs in games started (16), tackles (55), sacks (13.0) and FFs (7).
- Also made 2 starts in the postseason where he added 4 tackles, 1.0 sack and 1 FF.
- Registered 1.0 sacks in Weeks 3-5, marking the 2nd time in his career to have at least 1.0 sack in 3-consecutive weeks.
- Earned AFC Defensive Player of the Week honors after registering 5 tackles, 3.0 sacks and 2 FFs vs. Den. (10/28).
- Won AFC Defensive Player of the Month in October after finishing with 16 tackles, 6.0 sacks and 4 FFs.
- Registered 4 tackles and brought down Colts QB Andrew Luck for a 9-yd. loss and FF vs. Ind. (1/12/19 - NFC-D).

2017 (KANSAS CITY)

- Finished the season with 13 tackles, 2.0 sacks, 1 FF and 1 PD in 6 starts before being placed on the Injured Reserve List on 12/8.
- Registered 4 tackles and forced a Patriots WR Danny Amendola fumble at NE (9/7).
- Brought down Eagles QB Carson Wentz for a 9-yd. loss in addition to 2 tackles vs. Phi. (9/17).
- Recorded 4 tackles and 1.0 sack of Steelers QB Ben Roethlisberger vs. Pit. (10/15).

2016 (KANSAS CITY)

- Appeared in 15 games (14 starts) and recorded 38 tackles, 10.0 sacks, 2 PDs and 1 FF.
- Finished with 5 tackles, 2.0 sacks and 1 FF at Oak. (10/16).
- Registered 5 tackles and a career-high 3.5 sacks at Ind. (10/30).
- Followed his Week 8 performance with 3 tackles and 2.0 sacks of Jaguars QB Blake Bortles vs. Jax. (11/6) the following week.
- Recorded 3 tackles and brought down Steelers QB Ben Roethlisberger combined with DE Jarvis Jenkins for a 6-yd. loss vs. Pit. (1/15/17 - NFC-D).

2015 (KANSAS CITY)

- Appeared in all 16 games (6 starts) and totaled 29 tackles 4.0 sacks and 2 PDs.
- Saw action in 2 postseason contests (1 start), adding 6 tackles.
- Made his 1st career start at Oak. (12/6).
- Registered a season-high 7 tackles, 1 PD and the 1st multi-sack game of his NFL career vs. SD (12/13), bringing down Chargers QB Philip Rivers 3 times on the day.
- Finished with 3 tackles and 1.0 sack vs. Oak. (1/3/16).

2014 (KANSAS CITY)

- Appeared in all 16 games during his rookie season and totaled 8 tackles. 1.5 sacks and 1 PD.
- Made his NFL debut vs. Ten. (9/7).
- Registered his 1st career tackle on defense and 1st PD at Mia. (9/21).
- Combined with DE Allen Bailey to take down Rams QB Austin Davis vs. StL (10/26), marking the 1st sack of his NFL career. Also added 3 tackles on the day.

COLLEGE

Played in 52 games (20 starts) and registered 93 tackles, 27.5 tackles for losses, 20.5 sacks, three forced fumbles, two passes defensed and one interception in 5 years (2009-13) at Auburn. Also blocked a kick on special teams. As a senior in 2013, finished with 29 tackles, a career-high 10.5 sacks, two forced fumbles and one pass defensed. In 2012, added 34 tackles, 6.0 sacks, one forced fumble and one pass defensed. Appeared in the first 3 games of the 2011 season where he registered 7 tackles and 1.0 sack. Received a medical redshirt. In 2010, finished with 11 tackles and 2.0 sacks. As a freshman in 2009, added 12 tackles, 1.0 sack and 1 INT.

PERSONAL

- Attended St. Clair County (Odenville, AL) High School, where he earned all-state honors as a senior defensive lineman in 2008.
- Majored in public administration.
- · Has one daughter, Alayah Kree Ford.
- Born Dee Ford (3/19/91) in Anniston, AL.

INJURY REPORT

2015: Inactive at SD (11/22) & vs. Buf. (11/29) with a back injury.

2016: Inactive at Den. (11/27) with a hamstring injury.

2017: Inactive 6 games [vs. Was. (10/2), at Hou. (10/8), at Dal. (11/5), at NYG (11/19), vs. Buf. (11/26) and at NYJ (12/3)] with a back injury. Placed on the Injured Reserve List on 12/8 with a back injury.

2019: Inactive vs. GB (11/24) and at Bal. (12/1) with a quad/hamstring injury. Inactive vs. Atl. (12/15), vs. LAR (12/21/) and at Sea. (12/29) with a quad/hamstring injury.

2020: Inactive at NYJ (9/20) with a neck injury. Inactive at NYG (9/27) and placed on the Injured Reserve List on 10/3 with a back injury.



FORD'S GAME-BY-GAME

2014 (Ka	ansas C	ity)												
Date	Орр	W/L	P/S	Tot	Sol	Ast	Sk	Yds	Int	Yds	PD	FF	FR	Yds_
Sep 7	Ten	L	1/0	0	0	0	0.0	0.0	0	0	0	0	0	0
Sep 14	at Den	L	1/0	0	0	0	0.0	0.0	0	0	0	0	0	0
Sep 21	at Mia	W	1/0	1	1	0	0.0	0.0	0	0	1	0	0	0
Sep 29	NE	W	1/0	0	0	0	0.0	0.0	0	0	0	0	0	0
Oct 5	at SF	L	1/0	0	0	0	0.0	0.0	0	0	0	0	0	0
Oct 19	at SD	W	1/0	0	0	0	0.0	0.0	0	0	0	0	0	0
Oct 26	StL	W	1/0	3	2	1	0.5	2.0	0	0	0	0	0	0
Nov 2	NYJ	W	1/0	0	0	0	0.0	0.0	0	0	0	0	0	0
Nov 9	at Buf	W	1/0	0	0	0	0.0	0.0	0	0	0	0	0	0
Nov 16	Sea	W	1/0	0	0	0	0.0	0.0	0	0	0	0	0	0
Nov 20	at Oak	L	1/0	0	0	0	0.0	0.0	0	0	0	0	0	0
Nov 30	Den	L	1/0	0	0	0	0.0	0.0	0	0	0	0	0	0
Dec 7	at Arz	L	1/0	0	0	0	0.0	0.0	0	0	0	0	0	0
Dec 14	0ak	W	1/0	3	1	2	0.5	4.5	0	0	0	0	0	0
Dec 21	at Pit	L	1/0	0	0	0	0.0	0.0	0	0	0	0	0	0
<u>Dec 28</u>	SD	W	1/0	1	0	1	0.5	3.5	0	0	0	0	0	0
TOTALS			16/0	8	4	4	1.5	10.0	0	0	1	0	0	0

2015 (Kansas City)

2010 (11411040 011))														
Date	Орр	W/L	P/S	Tot	Sol	<u>Ast</u>	Sk	Yds	Int	Yds	PD	FF	FR	<u>Yds</u>
Sep 13	at Hou	W	1/0	2	2	0	0.0	0.0	0	0	0	0	0	0
Sep 17	Den	L	1/0	0	0	0	0.0	0.0	0	0	0	0	0	0
Sep 28	at GB	L	1/0	1	1	0	0.0	0.0	0	0	0	0	0	0
Oct 4	at Cin	L	1/0	0	0	0	0.0	0.0	0	0	0	0	0	0
Oct 11	Chi	L	1/0	2	1	1	0.0	0.0	0	0	0	0	0	0
Oct 18	at Min	L	1/0	0	0	0	0.0	0.0	0	0	0	0	0	0
Oct 25	Pit	W	1/0	2	2	0	0.0	0.0	0	0	0	0	0	0
Nov 1	Det	W	1/0	2	2	0	0.0	0.0	0	0	1	0	0	0
Nov 15	at Den	W	1/0	0	0	0	0.0	0.0	0	0	0	0	0	0
Nov 22	at SD	W	_	_	IN.	ACTI	VE (E	Back)	_	_	_	_	_	_
Nov 29	Buf	W	_	_	IN.	ACTI	VE (E	Back)	_	_	_	_	_	_
Dec 6	at 0ak	W	1/1	1	1	0	0.0	0.0	0	0	0	0	0	0
Dec 13	SD	W	1/1	7	7	0	3.0	17.0	0	0	1	0	0	0
Dec 20	at Bal	W	1/1	2	2	0	0.0	0.0	0	0	0	0	0	0
Dec 27	Cle	W	1/1	1	1	0	0.0	0.0	0	0	0	0	0	0
Jan 3	0ak	W	1/1	3	2	1	1.0	8.0	0	0	0	0	0	0
TOTALS			14/5	23	21	2	4.0	25.0	0	0	2	0	0	0

2015 Postseason (Kansas City)

<u>Date</u>	Орр	W/L	P/S	Tot	Sol	Ast	Sk	Yds	Int	Yds	PD	FF	FR	<u>Yds</u>
Jan 9	at Hou	W	1/0	3	3	0	0.0	0.0	0	0	0	0	0	0
<u>Jan 16</u>	at NE	L	1/1	3	3	0	0.0	0.0	0	0	0	0	0	0
TOTALS			2/1	6	6	0	0.0	0.0	0	0	0	0	0	0

2016 (Kansas City)

ZUID (No	มเอลอ บ	ity)													
Date	Орр	W/L	P/S	Tot	Sol	Ast	Sk	Yds	Int	Yds	PD	FF	FR	Yds	
Sep 11	SD	W	1/1	4	4	0	1.0	10.0	0	0	0	0	0	0	
Sep 18	at Hou	L	1/1	3	2	1	0.0	0.0	0	0	1	0	0	0	
Sep 25	NYJ	W	1/1	1	1	0	0.0	0.0	0	0	0	0	0	0	
Oct 2	at Pit	L	1/1	6	2	4	0.5	2.5	0	0	0	0	0	0	
Oct 16	at Oak	W	1/1	5	4	1	2.0	4.0	0	0	0	1	0	0	
Oct 23	NO	W	1/1	1	0	1	0.0	0.0	0	0	0	0	0	0	
Oct 30	at Ind	W	1/1	5	3	2	3.5	21.0	0	0	0	0	0	0	
Nov 6	Jax	W	1/1	3	3	0	2.0	8.0	0	0	0	0	0	0	
Nov 13	at Car	W	1/1	3	2	1	1.0	7.0	0	0	1	0	0	0	
Nov 20	TB	L	1/1	1	1	0	0.0	0.0	0	0	0	0	0	0	
Nov 27	at Den	W	_	_	IN	ACTI	VE (F	łamst	ring)	_	_	_	_	_	
Dec 4	at Atl	W	1/0	1	0	1	0.0	0.0	0	0	0	0	0	0	
Dec 8	0ak	W	1/1	3	1	2	0.0	0.0	0	0	0	0	0	0	
Dec 18	Ten	L	1/1	0	0	0	0.0	0.0	0	0	0	0	0	0	
Dec 25	Den	W	1/1	2	2	0	0.0	0.0	0	0	0	0	0	0	
Jan 1	at SD	W	1/1	0	0	0	0.0	0.0	0	0	0	0	0	0	
TOTALS			15/14	38	25	13	10.0	52.5	0	0	2	1	0	0	

2016	Postseason	(Kansas	City)

<u>Date</u>	Орр	W/L	P/S	Tot	Sol	Ast	Sk	Yds	Int	Yds	PD	FF	FR	<u>Yds</u>
Jan 15	Pit	L	1/1	3	1	2	0.5	3.0	0	0	0	0	0	0
TOTALS			1/1	3	1	2	0.5	3.0	0	0	0	0	0	0

2017 (Kansas City)

Date	Opp	W/L	P/S	Tot	Sol	Ast	Sk	Yds	Int	Yds	PD	FF	FR	Yds	
Sep 7	at NE	W	1/1	4	4	0	0.0	0.0	0	0	0	1	0	0	
Sep 17	Phi	W	1/1	2	2	0	1.0	9.0	0	0	1	0	0	0	
Sep 24	at LAC	W	1/1	1	1	0	0.0	0.0	0	0	0	0	0	0	
Oct 2	Was	W	_	_	IN.	ACTI'	VE (B	ack)	–	_	-	_	_	_	
Oct 8	at Hou	W	_	_	IN.	ACTI	VE (B	ack)	_	_	-	-	_	_	
Oct 15	Pit	L	1/1	4	2	2	1.0	7.0	0	0	0	0	0	0	
Oct 19	at 0ak	L	1/1	1	1	0	0.0	0.0	0	0	0	0	0	0	
Oct 30	Den	W	1/1	1	1	0	0.0	0.0	0	0	0	0	0	0	
Nov 5	at Dal	L	_	_	IN.	ACTI	VE (B	ack)	–	_	-	_	_	_	
Nov 19	at NYG	L	_	_	IN.	ACTI	VE (B	ack)	–	_	-	_	_	_	
Nov 26	Buf	L	_	_	IN.	ACTI	VE (B	ack)	_	_	-	-	_	_	
Dec 3	at NYJ	L	_	_	IN	ACTI	VE (B	ack)	–	_	-	_	_	_	
		DI	ACED	ONLIB	I IIID	ED F	CCE	DVE /	Das	LA ON	110	10			

PLACED ON INJURED RESERVE (Back) ON 12/8
6/6 13 11 2 2.0 16.0 0 0 1 1 0 0

2018 (Kansas City)

TOTALS

<u>Date</u> `	Орр	W/L	P/S	Tot	Sol	Ast	Sk	Yds	Int	Yds	PD	FF	FR	Yds
Sep 9	at LAC	W	1/1	4	4	0	1.0	6.0	0	0	0	0	0	0
Sep 16	at Pit	W	1/1	2	2	0	0.0	0.0	0	0	0	0	0	0
Sep 23	SF	W	1/1	1	1	0	1.0	7.0	0	0	0	0	0	0
Oct 1	at Den	W	1/1	3	3	0	1.0	2.0	0	0	0	0	0	0
Oct 7	Jax	W	1/1	5	4	1	1.0	8.0	0	0	0	1	0	0
Oct 14	at NE	L	1/1	1	0	1	0.0	0.0	0	0	0	0	0	0
Oct 21	Cin	W	1/1	2	2	0	1.0	2.0	0	0	0	1	0	0
Oct 28	Den	W	1/1	5	4	1	3.0	19.0	0	0	0	2	0	0
Nov 4	at Cle	W	1/1	1	1	0	0.0	0.0	0	0	0	0	0	0
Nov 11	Arz	W	1/1	6	4	2	1.0	7.0	0	0	0	0	0	0
Nov 19	at LAR	L	1/1	2	2	0	0.0	0.0	0	0	0	1	0	0
Dec 2	at Oak	W	1/1	5	3	2	1.5	6.0	0	0	0	1	0	0
Dec 9	Bal	W	1/1	5	4	1	0.0	0.0	0	0	0	0	0	0
Dec 13	LAC	L	1/1	3	2	1	1.0	7.0	0	0	0	0	0	0
Dec 23	at Sea	L	1/1	7	3	4	0.5	2.5	0	0	0	0	0	0
Dec 30	0ak	W	1/1	3	3	0	1.0	5.0	0	0	0	1	0	0
TOTALS			16/16	55	42	13	13.0	71.5	0	0	0	7	0	0

2018 Postseason (Kansas City)

Date	0pp	W/L	P/S	Tot	Sol	Ast	Sk	Yds	Int	Yds	PD	FF	FR	Yds
Jan 12	Ind	W	1/1	4	4	0	1.0	9.0	0	0	0	1	0	0
Jan 20	NE	L	1/1	0	0	0	0.0	0.0	0	0	0	0	0	0
TOTALS			2/2	4	4	0	1.0	9.0	0	0	0	1	0	0



FORD'S GAME-BY-GAME

2019 (San Francisco)														
Date	Орр	W/L	P/S	Tot	Sol	Ast	Sk	Yds	Int	Yds	PD	FF	FR	Yds
Sep 8	at TB	W	1/1	1	1	0	1.0	6.0	0	0	1	1	0	0
Sep 15	at Cin	W	1/1	0	0	0	0.0	0.0	0	0	0	0	0	0
Sep 22	Pit	W	1/0	1	1	0	1.0	5.0	0	0	0	0	0	0
Oct 7	Cle	W	1/0	0	0	0	0.0	0.0	0	0	0	0	0	0
Oct 13	at LAR	W	1/0	4	2	2	1.5	13.0	0	0	0	1	0	0
Oct 20	at Was	W	1/0	2	1	1	1.0	7.0	0	0	0	0	0	0
Oct 27	Car	W	1/0	0	0	0	0.0	0.0	0	0	0	0	0	0
Oct 31	at Arz	W	1/0	2	2	0	1.0	12.0	0	0	0	0	0	0
Nov 11	Sea	L	1/0	1	1	0	0.0	0.0	0	0	0	0	0	0
Nov 17	Arz	W	1/0	2	2	0	1.0	5.0	0	0	0	0	0	0
Nov 24	GB	W	_	_	_	INAC	TIVE	(Qua	d/Ha	ımstri	ng)	_	_	_
Dec 1	at Bal	L	_	_	_	INAC	TIVE	(Qua	d/Ha	ımstri	ng)	_	_	_
Dec 8	at NO	W	1/0	0	0	0	0.0	0.0	0	0	0	0	0	0
Dec 15	Atl	L	_	_	_	INAC	TIVE	(Qua	d/Ha	ımstri	ng)	_	_	_
Dec 21	LAR	W	_	_	_	INAC	TIVE	(Qua	d/Ha	ımstri	ng)	_	_	_
Dec 29	at Sea	W	_	_	_	INAC	TIVE	(Qua	d/Ha	ımstri	ng)	_	_	
TOTALS			11/2	13	10	3	6.5	48.0	0	0	1	2	0	0

Date	Opp	W/L	P/S	Tot	Sol	Ast	Sk	Yds	Int	Yds	PD	FF	FR	Yds
Jan 11	Min		1/0											
Jan 19	GB		1/0											
Feb 2	at KC	L	1/0	2	1	1	0.0	0.0	0	0	0	0	0	0
TOTALS			3/0	4	3	1	1.0	4.0	0	0	0	0	0	0

2020 (San Francisco)

<u>Date</u>	0pp	W/L	P/S	Tot	Sol As	t Sk	Yds	Int	Yds	PD	FF	FR	<u>Yds</u>
Sep 13	Arz	L	1/0	3	1 2	0.0	0.0	0	0	0	0	0	0
Sep 20	at NYJ	W	_	_	INAC	TIVE (N	leck)	–	_	_	_	_	_
Sep 27	at NYG	W	_	_	INAC	TIVE (E	Back)	–	_	_	_	_	_
		PL	ACED	ON II	NJURED	RESE	RVE	Bac	k) 01	110	/3		
Oct 4	Phi	L	_	-IN	IJURED	RESER	RVE (E	ack)	_	_	_	_	_
Oct 11	Mia	L	_	-IN	IJURED	RESER	RVE (E	ack)	_	_	_	_	_
Oct 18	LAR	W	_	-IN	IJURED	RESER	RVE (E	ack)	_	_	_	_	_
Oct 25	at NE	W	_	-IN	IJURED	RESER	RVE (E	ack)	_	_	_	_	_
Nov 1	at Sea	L	_	-IN	JURED	RESER	RVE (E	ack)	_	_	_	_	_
Nov 5	GB	L	_	-IN	IJURED	RESEF	RVE (E	ack)	_	_	_	_	_
Nov 15	at NO	L	_	-IN	IJURED	RESEF	RVE (E	ack)	_	_	_	_	_
Nov 29	at LAR	W	_	-IN	JURED	RESEF	RVE (E	ack)	_	_	_	_	_
Dec 7	Buf	L	_	-IN	JURED	RESEF	RVE (E	ack)	_	_	_	_	_
Dec 13	Was	L	_	-IN	JURED	RESEF	RVE (E	ack)	_	_	_	_	_
Dec 20	at Dal	L	_	-IN	JURED	RESEF	RVE (E	ack)	_	_	_	_	_
Dec 26	at Arz	W	_	-IN	JURED	RESEF	RVE (E	ack)	_	_	_	_	_
Jan 3	Sea	L	_	-IN	JURED	RESEF	RVE (E	ack)	_	_	_	_	
TOTALS			1/0	3	1 2	0.0	0.0	0	0	0	0	0	0







BENNIE FOWLER





6-1 × 218 × MICHIGAN STATE

6.10.91 * BEVERLY HILLS, MI * 7TH YEAR * ACQUIRED FA IN '21

GOLDMINE

 Fowler is close friends with Golden State Warriors power forward Draymond Green. Their friendship goes back more than a decade to the when the pair played on the same high-school AAU basketball team. They were on the same team, though in different age groups with Green a year above Fowler. When Green enrolled at Michigan State for college, Fowler followed a year later to play football. The two lived in the same apartment building on the same floor.




FOWLER'S GOLDEN NUGGETS

- Caught Hall of Fame QB Peyton Manning's last career pass when the pair connected on a 2-point conversion with 3:08 remaining in Super Bowl 50 as the Denver Broncos sealed a 24-10 victory over the Carolina Panthers at Levi's Stadium.
- Fowler played football, basketball and ran track at Detroit County Day School. His basketball team won a state championship in 2007 and in track, Fowler won the Oakland County 100-meter dash and a state long jump championship.

GOLDMINE (CONTINUED

• Fowler authored a self-help book Silver Spoon: The Imperfect Guide to Success which shares stories and insight from athletes like Peyton Manning, Draymond Green, and Tom Brady. "I wanted to provide a measured way to confront adversity so that when it happens — and it will happen — it won't shock you," Fowler said. "Because you've been prepared to deal with it."





FOWLER'S CAREER STATISTICS

					R	ECEIVING			RUSHING						
YEAR	TEAM	<u>GP</u>	<u>GS</u>	NO	<u>YDS</u>	<u>AVG</u>	<u>LG</u>	<u>TD</u>	ATT	<u>YDS</u>	<u>AVG</u>	<u>LG</u>	<u>TD</u>		
2014	DEN	-	-	-	PRAC	CTICE SQUA	D –	-	-	-	-	-	_		
2015	DEN	16	1	16	203	12.7	41	0	0	0	_	_	0		
2016	DEN	13	0	11	145	13.2	76t	2	0	0	-	-	0		
2017	DEN	16	4	29	350	12.1	29	3	0	0	_	_	0		
2018	NYG	10	5	16	199	12.4	26	1	0	0	-	-	0		
2019	NYG	8	2	23	193	8.4	17	0	1	20	20.0	20	0		
2020	NO	5	0	2	11	5.5	7	0	0	0	-	_	0		
TOTALS		68	12	97	1,101	11.4	76t	6	1	20	20.0	20	0		

PLAYOFFS

					R	ECEIVING				R	USHING		
YEAR	TEAM	<u>GP</u>	<u>GS</u>	<u>NO</u>	<u>YDS</u>	AVG	<u>LG</u>	<u>TD</u>	<u>ATT</u>	<u>YDS</u>	<u>AVG</u>	<u>LG</u>	TD
2015	DEN	3	0	2	35	17.5	-	0	0	0	-	-	0
TOTALS		3	0	2	35	17.5	_	0	0	0	_	_	0

Additional Statistics:

Punt Returns – 1: 2017 (1) **Punt Return Yards - 6:** 2017 (6)

Special Teams Forced Fumbles - 1: 2015 (1)

Special Teams Fumbles – Lost – 2–0: 2017 (1-0); 2018 (1-0)

Milestones:

NFL Debut; vs. Bal. (9/13/15): First Start: at Pit. (12/20/15): First Reception: Regular Season – at Det. (9/27/15 – 13-vd. pass from QB Pevton Manning): Postseason - vs. Pit. (1/17/16 - 4-yd. pass from QB Peyton Manning); First TD Reception: Regular Season - at SD (10/13/16 - 5-yd. pass from QB Trevor Siemian); First Multi-TD Game: Regular Season - vs. LAC (9/11/17 - 2 TDs); First Punt Return: Regular Season - vs. Ten. (12/24/17 - 6-yd. PR)

FOWLER'S CAREER HIGHS

Receptions: Regular Season – 5 (3 times) Last vs. Buf. (9/15/19);

Postseason – 2 vs. Pit. (1/17/16)

Receiving Yards: Regular Season - 76 vs. KC (11/27/16); Postseason - 35

vs. Pit. (1/17/16)

Long Reception: Regular Season - 76t vs. KC (11/27/16); Postseason -

31 vs. Pit. (1/17/16)

TD Receptions: Regular Season – 2 vs. LAC (9/11/17)

Rushes: Regular Season – 1 vs. Buf. (9/15/19)

Rushing Yards: Regular Season – 20 vs. Buf. (9/15/19) **Long Rush:** Regular Season – 20 vs. Buf. (9/15/19) **Punt Returns:** Regular Season – 1 at Was. (12/24/17) **Punt Return Yards:** Regular Season – 6 at Was. (12/24/17)

Long Punt Return: Regular Season – 6 at Was. (12/24/17)

FOWLER'S TRANSACTIONS

Originally signed as an undrafted free agent by Den. on 5/10/14...Waived by Den. on 8/30/14...Signed to Den. practice squad on 8/31/14...Signed a Reserve/ Future contract with Den. on 1/12/15...Re-signed with Den. on a one-year deal on 4/15/16...Re-signed with Den. on a one-year deal on 4/6/17...Signed a one-year deal with Chi. on 4/16/18...Waived by Chi. on 9/1/18...Signed a one-year deal with NE on 9/11/18...Waived by NE on 9/15/18...Signed a one-year deal with NYG on 10/16/18...Re-signed with NYG on a one-year deal on 3/19/19...Waived by NYG on 10/1/19...Signed a one-year deal with NYG on 10/14/19... Waived by NYG on 11/26/19...Signed a one-year deal with NO on 8/3/20...Waived by NO on 9/5/20...Signed to NO practice squad on 9/6/20...Activated from NO practice squad on 9/12/20...Reverted back to NO practice squad on 9/14/20...Activated from NO practice squad on 9/21/20...Reverted back to NO practice squad on 9/22/20...Promoted to NO active roster on 9/26/20...Placed on the Injured Reserve List on 10/23/20...Signed a one-year deal with SF on 5/21/21.





\times \times \times \times

2020 (NEW ORLEANS)

 Spent time between the active roster and practice squad of NO where he appeared in 5 games and added 2 recepts. for 11 yds. prior to being placed on the Injured Reserve List on 10/23.

2019 (NEW YORK GIANTS)

 Played in 8 games (2 starts) and registered 23 recepts. for 193 yds. with NYG prior to being waived by the team on 11/26.

2018 (NEW YORK GIANTS)

- After signing with NYG on 10/16, went on to appear in 10 games (5 starts) and add 16 recepts. for 199 yds. and 1 TD.
- Caught his first TD recept. as a member of the Giants at Was. (12/9).

2017 (DENVER)

- Appeared in all 16 games (4 starts) for the second time in his career and recorded 29 recepts. for 350 yds. and 3 TDs.
- Recorded the first multi-TD recept. game of his career vs. LAC (9/11), where he finished with 3 recepts. for 21 yds. and 2 TDs.

2016 (DENVER)

- Appeared in 13 games and finished with 11 recepts. for 145 yds. and 2 TDs.
- Saw his only recept. of the game go for a 76-yd. TD vs. KC (11/27).

2015 (DENVER)

- Saw action in all 16 games (1 start) and registered 16 recepts. for 203 yds. Also appeared in 3 postseason contests and added 2 recepts. for 35 yds.
- Made NFL debut vs. Bal. (9/13).
- Registered his first career recept. at Det. (9/27) where he finished with 4 recepts. for 50 yds.
- · Made first career NFL start at Pit. (12/20).

2014 (DENVER)

 After signing with Den. as an undrafted rookie free agent on 5/10, went on to spend the entire season on the team's practice squad.

COLLEGE

Appeared in 44 games (15 starts) in five years (2009-13) at Michigan State where he recorded 93 recepts. for 1,341 yds. and 11 TDs to go along with 16 rushing atts. for 102 yds. and 1 TD. As a senior in 2013, saw action in 13 games and registered a team-high 622 rec yds. and 6 rec. TDs on 36 recepts. In 2012, appeared in 13 games and led MSU with 524 rec. yds. and added 4 TDs on a career-high 41 recepts. As a sophomore in 2011, registered 2 recepts. for 20 yds. in 5 games played. As a redshirt freshman, appeared in 13 games and finished with 14 recepts. for 175 yds. and 1 TD. Redshirted in 2009.

PERSONAL

- Attended Detroit Country Day School (Beverly Hills, MI), where he
 was named an honorable mention all-state selection by the Associated Press as a senior after adding 1,478 all-purpose yds. and 15
 TDs.
- · Son of Bennie Fowler Jr. and Teresa Gueyser.
- Majored in economics at Michigan State.
- Born Bennie Fowler III (6/10/91) in Beverly Hills, MI.

INJURY REPORT

- **2016:** Inactive vs. Car. (9/8) and vs. Ind. (9/18) with an elbow injury. Inactive at Jax. (12/4) with a knee injury.
- **2020:** Placed on the Injured Reserve List on 10/23 with a shoulder injury.





FOWLER'S GAME-BY-GAME

Date `	Орр	W/L	P/S	Rec	Yds	Avg	Lg	TD
Sep 13	Bal	W	1/0	0	0		_	0
Sep 17	at KC	W	1/0	0	0	_	_	0
Sep 27	at Det	W	1/0	4	50	12.5	13	0
Oct 4	Min	W	1/0	1	11	11.0	11	0
Oct 11	at 0ak	W	1/0	2	46	23.0	41	0
Oct 18	at Cle	W	1/0	0	0	_	_	0
Nov 1	GB	W	1/0	2	21	10.5	15	0
Nov 8	at Ind	L	1/0	2	22	11.0	13	0
Nov 15	KC	L	1/0	1	17	17.0	17	0
Nov 22	at Chi	W	1/0	0	0	_	_	0
Nov 29	NE	W	1/0	1	8	8.0	8	0
Dec 6	at SD	W	1/0	0	0	_	_	0
Dec 13	0ak	L	1/0	1	12	12.0	12	0
Dec 20	at Pit	L	1/1	0	0	_	_	0
Dec 28	Cin	W	1/0	1	13	13.0	13	0
Jan 3	SD	W	1/0	1	3	3.0	3	0
TOTALS			16/1	16	203	12.7	41	0

2015 Postseason (Denver)													
<u>Date</u>	0pp	W/L	P/S	Rec	Yds	Avg	Lg	TD					
Jan 17	Pit	W	1/0	2	35	17.5	31	0					
Jan 24	NE	W	1/0	0	0	-	_	0					
Feb 7	Car	W	1/0	0	0	_	_	0					
TOTALS			3/0	2	35	17.5	31	0					

2016 (Dei	2016 (Denver)													
Date	Opp	W/L	P/S	Rec	Yds	Avg	Lg	TD						
Sep 8	Car	W	_	– IN	ACTIVE (Elbo	w) –	_	_						
Sep 18	Ind	W	_	– IN	ACTIVE (Elbo	w) –	_	_						
Sep 25	at Cin	W	1/0	1	13	13.0	13	0						
Oct 2	at TB	W	1/0	0	0	_	_	0						
Oct 9	Atl	L	1/0	2	13	6.5	7	0						
Oct 13	at SD	L	1/0	3	22	7.3	10	1						
Oct 24	Hou	W	1/0	1	7	7.0	7	0						
Oct 30	SD	W	1/0	0	0	_	_	0						
Nov 6	at 0ak	L	1/0	1	4	4.0	4	0						
Nov 13	at NO	W	1/0	0	0	_	_	0						
Nov 27	KC	L	1/0	1	76	76.0	76t	1						
Dec 4	at Jax	W	_	– IN	ACTIVE (Kne	e) –	_	_						
Dec 11	at Ten	L	1/0	1	5	5.0	5	0						
Dec 18	NE	L	1/0	0	0	_	_	0						
Dec 25	at KC	L	1/0	1	5	5.0	5	0						
Jan 1	0ak	W	1/0	0	0	_		0						
TOTALS			13/0	11	145	13.2	76t	2						

2017 (De	nver)							
<u>Date</u> `	Opp	W/L	P/S	Rec	Yds	Avg	Lg	TD
Sep 11	LĂĊ	W	1/0	3	21	7.0	10	2
Sep 17	Dal	W	1/1	1	8	8.0	8	0
Sep 24	at Buf	L	1/0	4	55	13.8	20	0
Oct 1	0ak	W	1/0	2	35	17.5	18	0
Oct 15	NYG	L	1/1	3	21	7.0	9	0
Oct 22	at LAC	L	1/0	5	45	9.0	13	0
Oct 30	at KC	L	1/0	2	35	17.5	29	0
Nov 5	at Phi	L	1/0	0	0	_	_	0
Nov 12	NE	L	1/0	0	0	_	_	0
Nov 19	Cin	L	1/0	1	18	18.0	18	0
Nov 26	at 0ak	L	1/0	3	33	11.0	22t	1
Dec 3	at Mia	L	1/0	1	23	23.0	23	0
Dec 10	NYJ	W	1/0	0	0	_	-	0
Dec 14	at Ind	W	1/0	0	0	_	_	0
Dec 24	at Was	L	1/1	0	0	_	_	0
Dec 31	KC	L	1/1	4	56	14.0	22	0
TOTALS			16/4	29	350	12.1	25	3

2018 (New York Giants)														
Date `	Орр	W/L	P/S	Rec	Yds	Avg	Lg	TD						
		SIC	GNED W	ITH NYC	ON 10/16	_								
Oct 22	at Atl	L	1/1	1	11	11.0	11	0						
Oct 28	Was	L	1/0	4	48	12.0	21	0						
Nov 12	at SF	W	1/1	0	0	_	_	0						
Nov 18	TB	W	1/0	1	10	10.0	10	0						
Nov 25	at Phi	L	1/0	2	23	11.5	13	0						
Dec 2	Chi	W	1/0	1	11	11.0	11	0						
Dec 9	at Was	W	1/1	1	6	6.0	6t	1						
Dec 16	Ten	L	1/0	2	43	21.5	25	0						
Dec 23	at Ind	L	1/1	1	26	26.0	26	0						
Dec 30	Dal	L	1/1	3	21	7.0	10	0						
TOTALS			10/5	16	199	12.4	26	1						

2019 (Ne	w York (iiants _.)										
Date	Opp	W/L	P/S	Rec	Yds	Avg	Lg	TD					
Sep 8	at Dal	L	1/0	5	40	8.0	17	0					
Sep 15	Buf	L	1/1	5	51	10.2	14	0					
Sep 22	at TB	W	1/1	1	5	5.0	5	0					
Sep 29	Was	W	1/0	1	3	3.0	3	0					
WAIVED BY NYG ON 10/1													
			RE-S	IGNED V	VITH NYG ON	10/14							
Oct 20	Arz	L	1/0	4	35	8.8	13	0					
Oct 27	at Det	L	1/0	2	21	10.5	12	0					
Nov 4	Dal	L	1/0	3	22	7.3	11	0					
Nov 10	at NYJ	L	1/0	2	16	8.0	11	0					
Nov 24	at Chi	L	_	_	INACTIVE	_	_	_					
			WA	IVED BY	' NYG ON 11/	26							
TOTALS			8/2	23	193	8.4	17	0					

2020 (Ne	w Orlea	ns)											
Date	Орр	Ŵ/L	P/S	Rec	Yds	Avg	Lg	TD					
SIGNED TO NO PRACTICE SQUAD ON 9/6													
		ACTI	VATED	FROM N	O PRACTIC	E SQUAD OF	N 9/12						
Sep 13	TB	W	1/0	0	0	_	_	0					
REVERTED BACK TO NO PRACTICE SQUAD ON 9/14													
ACTIVATED FROM NO PRACTICE SQUAD ON 9/21													
Sep 21	at LV	L	1/0	0	0	_	_	0					
		REVE	ERTED I	BACK TO	NO PRACT	ICE SQUAD	ON 9/22						
		PROI	MOTED	TO NO A	CTIVE ROS	TER ON 9/2	6						
Sep 27	GB	L	1/0	0	0	_	_	0					
Oct 4	at Det	W	1/0	0	0	_	_	0					
Oct 12	LAC	W	1/0	2	11	5.5	7	0					
	PLACE	D ON	INJURE	D RESEF	RVE (Shoul	der) ON 10/	23						
TOTALS			5/0	2	11	5.5	7	0					





WAYNE GALLMAN





6-0 × 216 × CLEMSON

10.1.94 × LOGANVILLE, GA × 5TH YEAR × ACQUIRED FA IN '21

GOLDMINE

· Gallman II learned some of life's most valuable lessons from someone who was not around in his life until his teenage years. His father, Wayne Gallman Sr., Battalion Sergeant Major, served in the Marines throughout his son's childhood. As his service took him from station to station every two to three years in countries like Japan and Somalia, it wasn't until Gallman uprooted his life in high school to shadow and live with his father in central Florida when Gallman and his father began their tight-knit bond. Gallman left his friends, team and sense of comfort behind to pursue a relationship with his father. "Ever since then, we've been as close as we can be," Gallman said. "The set values I've learned growing up are the base values of learning to respect women, respect people and never change who I am." Gallman brings those principles and level of discipline he learned from his father in everything that he does whether it be college courses, gym workouts, or relationships he builds with people on and off the field. Gallman Sr. and II also grew their bond through football, something Gallman Sr. excelled at as a safety at Valdosta State University in southern Georgia. When Gallman II joined him in Florida, he assisted his father in coaching at Middleburg High School in southwest Jacksonville, FL, where Gallman Sr. was also an ROTC coordinator. "The major influence I'd say my dad had on me is just to be a man, and to be my own man," Gallman said. "Just being you. Don't be anyone else."

GALLMAN II'S GOLDEN NUGGETS

- Childhood nickname was "The Beast," but adopted the nickname "Wayne Train" at Clemson.
- 🧼 Wears No. 22 in honor of his late friend and Clemson teammate Tyshon Dye, the number Dye wore in Georgia Pop Warner, high school and with the Tigers.



 During Week 13 of the 2020 season, Giants players wore custom cleats as a part of the NFL's annual My Cause, My Cleats campaign. Gallman honored "The Single Parent Foundation" in honor of his mother who worked as a guidance counselor throughout his childhood.



GALLMAN II'S STATISTICS **RUSHING RECEIVING YEAR TEAM GP** GS **ATT YDS AVG** LG TD NO **YDS AVG** LG TD 2017 NYG 13 1 476 4.3 24 0 34 193 5.7 111 11 1 2018 NYG 15 51 176 3.5 9 14 89 6.4 21 0 1 1 2019 NYG 10 2 29 110 3.8 22 2 11 102 9.3 21 1 2020 NYG 15 10 147 682 4.6 60 6 21 114 5.4 19 0 **TOTALS** 53 1.444 60 9 80 498 6.2 21 2 14 338 4.3

Additional Statistics:

Fumbles-Lost - 7-3: 2017 (3-1); 2018 (2-1); 2019 (1-1); 2020 (1-0)

Special Teams Tackles - 5: 2017 (5) Fumbles Recoveries - 3: 2017 (2); 2020 (1)

Milestones:

NFL Debut: at TB (10/1/17); First Start: at Arz. (12/24/17); First Reception: at TB (10/1/17 - 4-yd. pass from QB Eli Manning); First Rushing TD: vs. Dal. (12/30/18 – 2-yds.); First Receiving TD: at TB (10/1/17 – 4-yd. pass from QB Eli Manning); 100-yd. Games: 1, at Sea. (12/6/20 – 135 yds.)

GALLMAN II'S CAREER HIGHS

Rushes: 24 at Cin. (11/29/20) Rushing Yards: 135 at Sea. (12/6/20)

Long Rush: 60 at Sea. (12/6/20)

Receptions: 7 vs. Dal. (12/10/17) **Receiving Yards:** 55 vs. Was. (9/29/19)

Long Reception: 21 (2 times) Last vs. TB (11/18/18)

GALLMAN II'S TRANSACTIONS

Originally a 4th-round (140th overall) draft choice by NYG in 2017...Signed a one-year deal with SF on 4/21/21.

2021 MEDIA GUIDE





2020 (NEW YORK GIANTS)

- Appeared in 15 games (10 starts) and recorded 147 carries for a team-high 682 yds. and 6 TDs to go along with 21 recepts. for 114 yds.
- Registered at least 1 rushing TD in Weeks 7-12, becoming the first Giants RB to rush for at least 1 TD in 6-consecutive games since RB Andre Brown in 2013.
- Finished with 10 carries for 34 yds. and 1 TD to go along with 5 recepts. for 20 yds. at Phi. (10/22).
- Combined 12 carries for 44 yds. and 1 TD with an 18-yd. recept. vs. TB (11/2).
- Registered 14 carries for 68 yds. and 1 TD to go along with a 9-yd. recept. at Was. (11/8).
- Finished with 18 carries for 53 yds. and 2 TDs along with a 7-yd. recept. vs. Phi. (11/15). It marked his first career game with multiple rushing TDs.
- Set a career high in carries with 24 for 94 yds. and 1 TD at Cin. (11/29).
- Rushed for a career-high 135 yds. on 16 carries (8.4 avg.) at Sea. (12/6)
- Recorded 12 carries for 57 yds. and 3 recepts. for 16 yds. vs. Arz. (12/13/).

2019 (NEW YORK GIANTS)

- Appeared in 10 games (2 starts) and registered 29 carries for 110 yds. and 2 TDs to go along with 11 recepts. for 102 yds. (9.3 avg.) and 1 TD.
- Recorded 2 carries for 17 yds. and 1 TD to go along with 3 recepts. for 24 yds. in the season opener at Dal. (9/8).
- Finished with 18 carries for 63 yds. and 1 TD and 6 recepts. for 55 yds. and 1 TD through the air. Marked the first game in his career with both 1 rushing and receiving TD.

2018 (NEW YORK GIANTS)

- Appeared in 15 games (1 start) and recorded 51 carries for 176 yds. and 1 TD to go along with 14 recepts. for 89 yds.
- Finished with 4 carries for 17 yds. and 2 recepts. for 25 yds. vs. Phi. (10/11).
- Recorded a season-high 14 carries for 38 yds. at Was. (12/9).
- Finished with 6 carries for 23 yds. and the first rushing TD of his career vs. Dal (12/30).

2017 (NEW YORK GIANTS)

- Appeared in 13 games (1 start) as a rookie and registered 111 rushes for 476 yds. along with 34 recepts. for 193 yds. and 1 TD through the air.
- Making his NFL debut at TB (10/1), recorded 11 carries for 42 yds. along with 2 recepts. for 8 yds. and 1 rec. TD. His 11 carries were the most at the time for a Giants RB rookie debut since RB Ron Dayne had 23 in 2000. Joined Rodney Hampton as the only 2 Giants players to ever register 11 carries and 1 rec. TD in their rookie debut.
- Finished with 8 carries for 39 yds. to go along with 6 recepts. for 40 yds. vs. Phi (12/17).
- Recorded 10 carries for 18 yds. and 6 recepts. for 44 yds. at Arz. (12/24).

COLLEGE

Appeared in 42 games (37 starts) in 4 years at Clemson (2013-16) and recorded 676 recepts. for 3,429 rushing yds. and 34 TDs along with 65 recepts. for 473 yds. and 2 TDs. Finished with 17 games with 100-or-more yds., the most in Clemson history. Started all 15 games and finished with 232 rushes for 1,133 yds. and 17 TDs to go along with 20 recepts. for 152 yds. as a redshirt junior in 2016. In 2015, appeared in 14 games (13 starts) and recorded 1,740 scrimmage yds., the most by any player in Clemson history. Finished with 283 carries for 1,527 yds.and 13 TDs to go along with 21 recepts. for 213 yds. and 1 TD. Earned First-Team All-ACC (coaches) and Second-Team All-ACC (media) honors. Appeared in 13 games (9 starts) as a redshirt freshman in 2014 and registered 161 carries for 769 yds. to go along with 24 recepts. for 108 yds. and 1 TD. Redshirted in 2013.

PERSONAL

- Attended Grayson (Loganville, GA) HS and recorded 1,216 rushing yds. and 16 TDs in his junior and senior seasons.
- · Son of Felecia Sheard and Wayne Gallman Sr.
- Majored in communication studies and earned his undergraduate degree in Dec. 2016.
- Born Wayne Gallman II (10/1/94) in Loganville, GA.

INJURY REPORT

2019: Inactive at NE (10/10) with a concussion.



TOTALS



GALLMAN II'S GAME-BY-GAME

2017 (Ne	w York Giar	ıts)									2019 (Ne	w York (Giar	ıts)								
Date `	Opp W/L	•	Rsh	Yds	Avg	Lg	TD	Rec	Yds	TD	Date `		W/L	•	Rsh	Yds	Avg	Lg	TD	Rec	Yds	TD
Sep 10	at Dal L	_	- I	NACTIV	/E –	_	_	_	_	_	Sep 8	at Dal	L	1/0	2	17	8.5	15	1	3	24	0
Sep 18	Det L	_	- I	NACTIV	/E –	_	_	_	_	_	Sep 15	Buf	L	1/0	0	0	_	_	0	0	0	0
Sep 24	at Phi L	_	- I	NACTIV	/E –	_	_	_	_	_	Sep 22	at TB	W	1/0	5	13	2.6	6	0	0	0	0
Oct 1	at TB L	1/0	11	42	3.8	13	0	2	8	1	Sep 29	Was	W	1/1	18	63	3.5	22	1	6	55	1
Oct 8	LAC L	1/0	11	57	5.2	15	0	5	25	0	Oct 6	Min	L	1/1	2	14	7.0	11	0	0	0	0
Oct 15	at Den W	1/0	9	27	3.0	8	0	2	5	0	Oct 10	at NE	L	_	_	INA	ACTIVE	(Concus	ssion)	_	_	_
Oct 22	Sea L	1/0	5	15	3.0	9	0	2	14	0	Oct 20	Arz	L	1/0	0	0	_	_	0	0	0	0
Nov 5	LAR L	1/0	9	41	4.6	14	0	0	0	0	Oct 27	at Det	L	1/0	0	0	_	_	0	1	20	0
Nov 12	at SF L	1/0	3	22	7.3	13	0	0	0	0	Nov 4	Dal	L	1/0	0	0	_	_	0	0	0	0
Nov 19	KC W	1/0	6	19	3.2	9	0	1	3	0	Nov 10	at NYJ	L	1/0	1	2	2.0	2	0	1	3	0
Nov 23	at Was L	1/0	9	37	4.1	9	0	2	6	0	Nov 24	at Chi	L	1/0	1	2	2.0	2	0	1	3	0
Dec 3	at Oak L	1/0	3	11	3.7	7	0	1	8	0	Dec 1	GB	L	_	-DI	D NOT	PLAY	_	-	_	_	_
Dec 10	Dal L	1/0	12	59	4.9	13	0	7	40	0	Dec 9	at Phi	L	_	- I	NACTIV	/E —	_	-	_	_	_
Dec 17	Phi L	1/0	8	39	4.9	11	0	6	40	0	Dec 15	Mia	W	_		NACTIV		_	-	_	_	_
Dec 24	at Arz L	1/1	10	18	1.8	7	0	6	44	0	Dec 22	at Was	W	_	- I	NACTIV	/E —	_	_	_	_	_
<u>Dec 31</u>	Was W	1/0	15	89	5.9	24	0	0	0	0	Dec 29	Phi	L			NACTIV			_	_	_	
TOTALS		13/1	111	476	4.3	24	0	34	193	1	TOTALS			10/2	29	110	3.8	22	2	11	102	1
0040 (N-									0000 (N	Vl. (n:	-4-1										
•	w York Giar	,	Dak	Vda	Λ	۱	TD	Daa	Vda	TD	2020 (Ne			,	Dala	Vda	A	1	TD	Daa	Vda	TD
Date		. P/S	Rsh	Yds	Avg	<u>Lg</u>	<u>TD</u>	Rec	<u>Yds</u>	<u>TD</u>	Date Cap 14	Opp Pit	<u>W/L</u>		<u>Rsh</u>	<u>Yds</u> 0	Avg	Lg	TD 0	Rec	Yds	<u>TD</u>
Sep 9	Jax L	1/0	1	-1	-1.0	-1	0	2	9	0	Sep 14		L	1/0	0	_		-	U	1	14	0
Sep 16	at Dal L	1/0	1	2	2.0	2	0	I	11	0	Sep 20	at Chi	L	- 1/1		NACTIV		_	_	_	_ 7	_
Sep 23	at Hou W NO L	1/0	6	25 6	4.2 3.0	8 4	0	0 3	0 17	0	Sep 27 Oct 4	SF	L	1/1 1/0	4	7 45	1.8	4	0	2 0	7 0	0
Sep 30 Oct 7		1/0 1/0	2 0			4				0	Oct 4	at LAR at Dal		1/0	6	45 24	7.5	26 13			0	0
		1/0		0 17	- 4.3	_	0 0	0	0 25				L W	1/0	5	0	4.8	13	0	2	0	
Oct 11	Phi L at Atl L		4 0	0		9	0	2 0	0	0	Oct 18	Was		1/0	0 10	34	- 3.4	- 14	0 1	0 5	-	0
Oct 22	Was L	1/0		-	1.0	-	-	_		-	Oct 22	at Phi TB	L						1		20	
Oct 28		1/0	1	-1	-1.0	-1	0	0	0	0	Nov 2		L	1/1	12	44	3.7	17	•	1	18	0
Nov 12	at SF W	1/0	2	3	1.5	2	0	0	0	0	Nov 8	at Was		1/1	14	68	4.9	12	1	1	9	0
Nov 18	TB W	1/0	2	11	5.5	6	0	2	24	0	Nov 15	Phi	W	1/1	18	53	2.9	17	2	1	7	0
Nov 25	at Phi L	1/0	5	25	5.0	8	0	2	-2	0	Nov 29	at Cin	W	1/1	24	94	3.9	18	1	3	-3	0
Dec 2	Chi W	1/0	5	16	3.2	9	0	1	-2	0	Dec 6	at Sea		1/1	16	135	8.4	60	0	0	0	0
Dec 9	at Was W	1/0	14	38	2.7	6	0	0	0	0	Dec 13	Arz	L	1/1	12	57	4.8	16	0	3	16	0
Dec 16	Ten L	-		D NOT		_	_	_	_	_	Dec 20	Cle	Ļ	1/1	9	29	3.2	9	0	0	0	0
Dec 23	at Ind L	1/0	2	12	6.0	8	0	0	0	0	Dec 27	at Bal	L	1/1	6	27	4.5	9	0	2	26	0
Dec 30	Dal L	1/0 15/1	6 51	23 176	3.8	9	1	1/1		0	Jan 3	Dal	W	1/1 15/10	11	65 682	5.9 4.6	14 60	<u>0</u>	<u>0</u>	11/	0

TOTALS

176

3.5

15/1

682

15/10 147

4.6





JIMMY GAROPPOLO





6-2 × 225 × EASTERN ILLINOIS

11.2.91 * ARLINGTON HEIGHTS, IL * 8TH YEAR * ACQUIRED TR IN '17 - NE

AWARDS & HONORS

2017: FedEx Air Player of the Week (Week 15), Castrol EDGE Clutch Performer of the Week (Week 15 & Week 16)

2019: NFC Offensive Player of the Week (Week 14), *Sporting News* Comeback Player of the Year

CAREER HIGHLIGHTS

- With a 34-31 victory vs. LAR (12/21/19) Garoppolo improved to 20-5 as a starter in the NFL, becoming the 6th QB in the Super Bowl era to win at least 20 of his first 25 career starts.
- His 67.5 career completion percentage as a member of the 49ers ranks 1st in franchise history (min. 500 atts.).
- With wins in each of his 1st five starts with the 49ers [15-14 at Chi. (12/3/17); 26-16 at Hou. (12/10/17); 25-23 vs. Ten. (12/17/17); 44-33 vs. Jax. (12/24/17); 34-13 at LAR (12/31)], he became the 1st 49ers QB since the merger in 1970 to win each of his 1st five starts with the team.

MOST OB WINS THROUGH 25 CAREER STARTS, SUPER BOWL ERA

	<u>Player</u>	Wins
1.	Ben Roethlisberger, Pit.	22
2.	Dan Marino, Mia.	21
3t.	Jimmy Garoppolo, NE/SF	20
	Pat Haden, LAR	20
	Roger Staubauch, Dal.	20
	Kurt Warner, StL	20

HIGHEST CAREER COMP. PCT., FRANCHISE HISTORY (MIN. 500 ATTS.)

<u>Player</u>	<u>Comp. %</u>
1. Jimmy Garoppolo	67.5
2. Steve Young	65.8
3. Nick Mullens	64.9
4. Joe Montana	63.7
5. Shaun Hill	61.7

 With a 98.1 career quarterback rating as a member of the 49ers, Garoppolo ranks 2nd in franchise history (min. 500 atts.). His 8.3 career average yds. per attempt as a 49er ranks 1st in franchise history (min. 500 atts.).

HIGHEST CAREER OB RATING, FRANCHISE HISTORY [MIN. 500 ATTS.]

<u>Player</u>	QB Rating
1. Steve Young	101.4
2. Jimmy Garoppolo	98.1
3. Joe Montana	93.5
4. Colin Kaepernick	88.9
5. Jeff Garcia	88.3

HIGHEST CAREER AVG. YDS./ATT., FRANCHISE HISTORY [MIN. 500 ATTS.]

<u>Player</u>	Yds./At
1. Jimmy Garoppolo	8.3
2. Steve Young	8.2
3. Nick Mullens	8.0
4. Joe Montana	7.6
5 VA Tittle	73

GAROPPOLO'S GOLDEN NUGGETS

- Is a two-time Super Bowl champion (XLIX & LI) as a member of the New England Patriots.
- Registered 13,089 yards in total offense at Eastern Illinois, joining New Orleans Saints head coach Sean Payton (10,298 yards; 1983-86) as the only players in EIU history to generate at least 10,000 yards in total offense.
- Following his senior season at Eastern Illinois in 2013, was named the Walter Payton Award winner. The Award is given to the most outstanding offensive player in the Division I Football Championship Subdivision.
- In addition to Garoppolo, Eastern Illinois has produced a fair share of NFL products including Mike Shanahan, former Super Bowl winning NFL head coach and father of current 49ers head coach Kyle Shanahan, Chicago Bears general manager Ryan Pace, New Orleans Saints head coach Sean Payton and former Dallas Cowboys QB and current TV analyst Tony Romo.
- Brother, Mike, played linebacker at Western Illinois (2007-11).



CAREER HIGHLIGHTS (CONTINUED)

 His 1,542 passing yds. in his 1st five starts with the team are the most by a 49ers QB in his 1st five starts in franchise history and ranks 4th among all QBs in their 1st five starts with a new team since the merger in 1970.

MOST PASSING YDS. BY A 49ERS QB IN 1ST 5 STARTS, FRANCHISE HISTORY

<u>Player</u>	Atts.	Comps.	Pct.	Yds.	<u>TDs</u>	<u>INTs</u>
1. Jimmy Garoppolo	176	118	67.0	1,542	6	5
2. Nick Mullens	174	111	63.8	1,479	9	6
3. Jeff Kemp	166	103	62.0	1,385	10	4
4. Elvis Grbac	164	117	71.3	1,376	8	4
5. Steve Bono	185	105	56.8	1,251	7	3

MOST PASSING YDS. IN 1ST 5 STARTS WITH A TEAM. SINCE 1970

		,		
	<u>Player</u>	<u>Team</u>	<u>Year</u>	<u>Yds.</u>
1.	Drew Bledsoe	Buffalo	2002	1,762
2.	Trent Green	St. Louis	2000	1,668
3.	Cam Newton	Carolina	2011	1,610
4.	Jimmy Garoppolo	San Francisco	2017	1,542
5.	Kirk Cousins	Washington	2012-14	1,503



CAREER HIGHLIGHTS (CONTINUED)

- According to the Elias Sports Bureau, Garoppolo is 1 of 5 QBs to win their 1st seven NFL starts since the merger in 1970.
- With wins at Chi. (12/3/17), at Hou. (12/10/17) and at LAR (12/31/17), he is the 3rd 49ers QB since the merger in 1970 to win

A OB TO START HIS CAREER, SINCE 1970												
	<u>Player</u> <u>Wins</u>											
1.	Ben Roethlisberger	15										
2.	Mike Tomczak	10										
3t.	Jimmy Garoppolo	7										
	Dieter Brock	7										
	Daunte Culpepper	7										

each of his 1st three road starts. QB Elvis Grbac won each of his 1st four road starts from 1995-96 and QB Jim Plunkett won his 1st three starts on the road in 1976.


- In his 1st start as a member of the 49ers, completed 26 of 37 atts. for a career-high 293 yds. at Chi. (12/3/17). According to the Elias Sports Bureau, his 293 passing yds. set the franchise record for most passing yds. by a player in his 1st start with the team.
- His 2,038 passing yds. through his 1st seven NFL starts ranks 5th among all QBs since the merger in 1970.

MOST PASSING YDS. IN 1ST 7 CAREER STARTS, SINCE 1970													
	<u>Player</u> <u>Year</u> <u>Yds.</u>												
1.	Billy Volek	2003-04	2,305										
2.	Patrick Mahomes	2017-18	2,149										
3.	Cam Newton	2011	2,103										
4.	Kirk Cousins	2012-14	2,043										
5.	Jimmy Garoppolo	2016-17	2,038										

Became just the 5th QB in the last 30 years to make his 1st regular season start in a season-opening night game (9/11/16 vs. Arz.).
 Packers QB Aaron Rodgers was the last (2008, win vs. Minnesota), with Chargers QB Philip Rivers (2006) and former NFL QBs David Carr (2002) and Brian Griese (1999) before him. He finished 24 of 33 for 264 yds. and 1 TD.

GOLDMINE

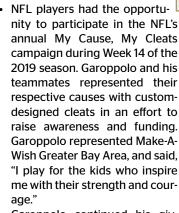
 As a kid in suburban Chicago, Garoppolo and his three brothers occasionally rose early to join their dad, Tony, at his job. Tony is now a retired union electrician, with his career spanning more than 40 years. Tony instilled his work ethic into Jimmy. "But it was that blue-collar mentality. When you're raised like that, you don't know any different. All I knew was hard work, and it translates over to football." In



May of 2019, Jimmy and Tony went to the Silicon Valley Career Technical Education Center in San Jose to speak to and congratulate over 90 recent high school graduates who decided to pursue a career in a skilled trade. A take on national signing day for high school athletes, each person would sign papers at a table, be rewarded with a cap and announce at the podium what trade they would follow. The event encourages students to take up a skill trade, something that doesn't require a four-year university. "This can help set the path earlier in kids' lives — they want to be in trades and they can get started in high school," Garoppolo said.

GOLDMINE (CONTINUED)

 During Week 13 of the 2020 season, 49ers players wore custom cleats as a part of the NFL's annual My Cause, My Cleats campaign. Garoppolo and his teammates highlighted their respective causes, with Garoppolo representing the Cal Fire Benevolent Foundation.







- Garoppolo continued his giving theme in 2019, partnering with Men's Wearhouse on a suit drive, asking for donations of gently used suits, shirts, jackets, ties, slacks and shoes. The professional attire for men and women were passed along to local non-profit organizations, who provided them to those looking to re-enter the workplace. Done along with résumé-writing workshops, interview preparation courses and employment training programs, the objective is to create a confident job candidate, someone who shows up for an interview feeling well-prepared and looking the part. "It's kind of related to the football mentality of, look-good, feel-good, play-good," Garoppolo said of the drive. "You go in there with a suit and you're feeling good about yourself and your confidence is up, obviously you're going to perform better."
- Prior to Week 2's matchup in Cincinnati during the 2019 season, the 49ers spent time in Youngstown, OH, where they participated in the Community Blitz. Garoppolo and some of his teammates visited the Akron Children's hospital as players went from room to room to visit and meet some of the young patients.





GOLDMINE (CONTINUED)

 During the 2019 offseason, members of the 49ers took part in the Second Annual Picnic on the Field, located on the Levi's Stadium field. Garoppolo and his teammates spent the day taking pictures with fans, who enjoyed music, food and games in support of the 49ers Foundation. The foundation, in conjunction with NFL Huddle for 100, partnered with Amazon to fill 1,000 backpacks full of school supplies. Fans and play-




ers joined together to assemble the packs, which were distributed throughout the community to children in need.

• In May of 2016, Garoppolo, in partnership with AccessSportAmerica, volunteered at a football clinic for disabled high school students at Harvard Stadium. During the clinic, Garoppolo gave tips to participants on passing, blocking and other essential football skills. Garoppolo enjoyed the clinic so much, he returned to Harvard Stadium again in 2017 to hang out with the AccessSportAmerica students. Garoppolo said he felt honored to volunteer with AccessSportAmerica, and contribute to their efforts to inspire higher function and fitness for people living with challenges and disabilities through high-challenge sports and training.



• Garoppolo has quickly become integrated with the Bay Area and its sports franchises. Prior to Game 3 of the NHL's 2018 Western Conference Semifinals between the San Jose Sharks and Vegas Golden Knights, Garoppolo was asked to be the "honorary locker room door opener" at SAP Center in San Jose. The Sharks ask celebrities and well-respected



sports figures to be the ceremonial door opener as the team heads out for final warmups and pregame introductions.

• For fans traveling to the San Francisco Zoo, they can keep an eye out for one of the zoo's snow leopards, Jimmy G, whom the zoo chose to name after the 49ers quarterback. The zoo received both a male and female snow leopard in early 2018 and quickly found a new name. You can find Jimmy G in the enclosure outside the Lion House near the Lion Fountain.





	CAROLI OLO D'CARDER DIALIDITED																	
	PASSING													RUSHING				
YEAR	TEAM	<u>GP</u>	<u>GS</u>	ATT	<u>CMP</u>	PCT	<u>YDS</u>	TD	<u>INT</u>	<u>LG</u>	<u>SK</u>	<u>LST</u>	<u>RTG</u>	ATT	YDS	<u>AVG</u>	<u>LG</u>	<u>TD</u>
2014	NE	6	0	27	19	70.4	182	1	0	37	5	36	101.2	10	9	0.9	9	0
2015	NE	5	0	4	1	25.0	6	0	0	6	0	0	39.6	5	-5	-1.0	-1	0
2016	NE	6	2	63	43	68.3	502	4	0	37t	3	15	113.3	10	6	0.6	10	0
2017	NE/SF	6	5	178	120	67.4	1,560	7	5	61	8	57	96.2	15	11	0.7	8	1
2018	SF	3	3	89	53	59.6	718	5	3	56	13	97	90.0	8	33	4.1	13	0
2019	SF	16	16	476	329	69.1	3,978	27	13	75t	36	237	102.0	46	62	1.3	13	1
2020	SF	6	6	140	94	67.1	1,096	7	5	76t	11	77	92.4	10	25	2.5	9	0
TOTALS		48	32	977	659	67.5	8,042	51	26	76t	76	519	98.9	104	141	1.4	13	2

PLAYOFFS

								PASSIN	G							RUSHIN	G	
YEAR	TEAM	<u>GP</u>	<u>GS</u>	ATT	CMP	<u>PCT</u>	<u>YDS</u>	<u>TD</u>	<u>INT</u>	<u>LG</u>	<u>SK</u>	<u>LST</u>	<u>RTG</u>	<u>ATT</u>	YDS	<u>AVG</u>	<u>LG</u>	<u>TD</u>
2014	NE	1	0	0	0	-	0	0	0	_	0	0	0.0	0	0	-	-	0
2015	NE	0	0	0	0	_	0	0	0	-	0	0	0.0	0	0	_	_	0
2016	NE	0	0	0	0	-	0	0	0	_	0	0	0.0	0	0	_	_	0
2019	SF	3	3	58	37	63.8	427	2	3	30	4	26	75.9	10	1	0.1	3	0
TOTALS		4	3	58	37	63.8	427	2	3	30	4	26	75.9	10	1	0.1	3	0

Additional Statistics:

Fumbles–Lost – 13–5: 2016 (2–1); 2017 (1–0); 2018 (1–0); 2019 (7–4); 2020 (2–0)

Receptions – 2: 2016 (1); 2017 (1)

Receiving Yards – (–3): 2016 (3); 2017 (–6)

Tackles – 1: 2017 (1)

Fumble Recoveries - 2: 2018 (1); 2019 (1)

Milestones:

NFL Debut: at KC (9/29/14); First Start: at Arz. (9/11/16); First Passing TD: Regular Season – at KC (9/29/14 – 13-yd. pass to TE Rob Gronkowski); Postseason – vs. Min. (1/11/20 – 3-yd. pass to WR Kendrick Bourne); First 300-Yd. Game: Regular Season – at Hou. (12/10/17 – 334 yds.); 300-Yd. Games: Regular Season – 5, Last at NO (12/8/19 – 349 yds.); First Rushing TD: Regular Season – vs. Jax. (12/24/17 – 1–yd. run); First 400–Yd. Game: Regular Season – vs. Arz. (11/17/19 – 424 yds.)

	GAROPPOLO'S CAREER 300-YARD PASSING GAMES (5)														
Date	Орр	Att	Cmp	Yds	TD	Date	Орр	Att	Cmp	Yds	TD				
12/10/17	at Hou.	33	20	334	1	11/17/19	vs. Arz.	45	34	424	4				
12/17/17	vs. Ten.	43	31	381	1	12/8/19	at NO	35	26	349	4				
10/31/19	at Arz.	37	28	317	4										

GAROPPOLO'S CAREER HIGHS

Passes Attempted: Regular Season – 46 vs. Sea. (11/11/19); Postseason – 31 at KC (2/2/20)

Completions: Regular Season – 34 vs. Arz. (11/17/19); Postseason – 20 at KC (2/2/20)

Completion Percentage: Regular Season – 87.5 at NYJ (9/20/20); Postseason – 64.5 at KC (2/2/20)

Passing Yards: Regular Season – 424 vs. Arz. (11/17/19); Postseason – 219 at KC (2/2/20)

Long Pass: Regular Season – 76t vs. Arz. (9/13/20); Postseason – 30 vs. GB (1/19/20)

QB Rating: Regular Season — 145.8 vs. GB (11/24/19); Postseason — 104.7 vs. GB (1/19/20)

Passing Touchdowns: Regular Season -4 (3 times) Last at NO (12/8/19); Postseason – 1 (2 times) Last at KC (2/2/20)

Rushes: Regular Season – 6 vs. Pit. (9/22/19); Postseason – 4 (2 times) Last vs. GB (1/19/20)

Rushing Yards: Regular Season – 20 at Was. (10/20/19); Postseason – 2 at KC (2/2/20)

Long Rush: Regular Season – 13 at KC (9/23/18); Postseason – 3 at KC (2/2/20)

Rushing Touchdowns: Regular Season – 1 (2 times) Last at LAR (10/13/19)

GAROPPOLO'S TRANSACTIONS

Originally a 2nd-round (62nd overall) draft choice by NE in 2014...Traded to SF on 10/31/17...Signed a five-year extension through 2022 with SF on 2/8/18... Placed on the Injured Reserve List on 9/26/18...Placed on the Injured Reserve List on 11/5/20.





2020 (SAN FRANCISCO)

- Started 6 games and completed 94 of 140 atts. for 1,096 yds. and 7 TDs before being placed on the Injured Reserve List on 11/5.
- Connected with RB Raheem Mostert on a 76-yd. TD pass vs. Arz. (9/13), the longest pass of his career.
- Finished the game at NYJ (9/20) completing 14 of 16 atts. (87.5 pct.) for 131 yds. and 2 TDs (140.4 rating). His 87.5 completion percentage is the higest of his career. With the win, he is 5-0 in his career when following a loss. According to ESPN Stats & Info, since 2014, he is the only undefeated QB after a loss (minimum 5 starts).
- Completed 23 of 33 atts. for 268 yds., 3 TDs and a QB rating of 124.3 vs. LAR (10/18). Threw 3 TD passes in the first half, marking the 3rd time he has done so in his career and first time since 2019 [3 at Arz. [10/31/19)].

2019 (SAN FRANCISCO)

 Started all 16 games for the first time in his career and registered single-season career-highs in atts. (476), cmps. (329), yds. (3,978), TDs (27), rushes (46) and rushing yds. (62) this season. Became 4th in franchise history with 3,978 passing yds. this season.

		IG YDS. IN A SII ANCHISE HISTI	
	<u>Player</u>	<u>Year</u>	<u>Yds.</u>
1.	Jeff Garcia	2000	4,278
2.	Steve Young	1998	4,170
3.	Steve Young	1993	4,023
4.	Jimmy Garoppolo	2019	3,978
5.	Steve Young	1994	3,969

- Started all 3 postseason games and completed 37 of 58 atts. for 427 yds. and 2 TDs.
- Generated 4 game-winning drives in the 4th Qtr. or OT in 2019, which according to ESPN Stats & Info, were the 3rd-most in the NFL on the season (Josh Allen, Buf. - 5; Russell Wilson, Sea. - 5).

GAR	OPPOLO)'S GAME-	WINNING DRIVES Time Rem	
<u>Date</u>	<u>Орр.</u>	Final Score	When Drive Started	
12/21/19	vs. LAR	34-31	2:30	0:00
12/8/19	at NO	48-46	0:53	0:00
11/17/19	vs. Arz.	36-26	2:12	0:31
9/22/19	vs. Pit.	24-20	5:29	1:15

- Completed 17 of 25 atts. for 296 yds., 3 TDs and a passer rating of 131.2 at Cin. (9/15). His 3 TD passes tied a then-career high [3 TDs vs. Mia. (9/18/16)]. Garoppolo's 131.2 passer rating was his then-highest as a member of the 49ers (min. 25 atts.) and highest since 9/18/16 vs. Mia. (135.4).
- Registered a 1-yd. TD run at LAR (10/13), which marked the 2nd rushing TD of his career. Completed 24 of 33 atts. (72.7 pct.) for 243 vds
- Connected on 28 of 37 atts. for 317 yds., which tied for a career-high 4 TDs at Arz. (10/31). His 4 TD passes were the most by a member of the 49ers since QB Colin Kaepernick had 4 passing TDs at NE (12/16/12).
- Completed 34 of 45 atts. (75.6 pct.) for a career-high 424 yds., a career-high tying 4 TDs and a QB rating of 115.4 vs. Arz. (11/17). Trailing 23-26 with 2:12 left in the game, he led the offense on an 8-play, 65-yd. TD drive that was capped off by a 25-yd. TD pass to RB Jeff Wilson Jr. It marked his 2nd game-winning TD pass this season [vs. Pit. (9/22/19)].

2019 (CONTINUED)

• With 424 yds. and 4 TDs vs. Arz. (11/17), he joined Hall of Fame QBs Joe Montana and Steve Young as the only QBs in franchise history to throw for over 400 yds. and 4 TDs in a game.

49ERS QBS WI'	TH AT I	EAST 40	JO PA HISE	SSING HISTO	YDS RY	. & 4	TDS
<u>Player</u>	<u>Opp.</u>	<u>Date</u>	Atts.	Comps.	Yds.	<u>TDs</u>	Rtg.
Jimmy Garoppolo	vs. Arz.	11/17/19	45	34	424	4	115.4
Steve Young	at LAR	11/28/93	32	26	462	4	145.3
Joe Montana	at Atl.	10/14/90	49	32	476	6	119.6
Joe Montana	at Phi.	9/24/89	34	25	428	5	142.8
Joe Montana	at Atl.	10/6/85	57	37	429	5	116.8

- Completed 14 of 20 atts. (70.0 pct.) for 253 yds., 2 TDs and a career-high QB rating of 145.8 vs. GB (11/24). Also tied his then career-long pass on a 61-yd. TD recept. by TE George Kittle.
- Completed 26 of 35 atts. for 349 yds. and 4 TDs with a passer rating of 131.7 at NO (12/8). Connected on a 75-yd. TD pass to WR Emmanuel Sanders, marking the then longest TD pass of his career. Marked his 3rd 300-yd. game on the season and his 4 TD passes tied his career high [4 TD passes vs. Arz. (11/17/19) & at Arz. (10/31/19)]. Also engineered his 3rd, 4th Qtr. comeback of the season as he led the team on a 7-play, 63-yd. drive to set up the gamewinning 30-yd. FG by K Robbie Gould.

2018 (SAN FRANCISCO)

- Started the first 3 games of the season and completed 53 of 89 atts. for 718 yds. and 5 TDs for a QB rating of 90.0 before being placed on the Injured Reserve List on 9/26.
- Completed 18 of 26 atts. (69.2 pct.) for 206 yds., 2 TDs and QB rating of 118.4 vs. Det. (9/16). His 118.4 QB rating was the highest as a member of the 49ers and the second-highest of his career (min. 10 atts.) [135.4 vs. Mia. (9/18/16)].
- In the first half vs. Det. (9/16), completed 10 of 14 atts. (71.4 pct.) for 119 yds., 1 TD and a QB rating of 120.8. His 71.4 comp. pct. marked his highest comp. pct. in the first half in his career. His previous first half career high was 69.2 pct. [18 of 26 (69.2 pct.) vs. Mia. (9/18/16) & 18 of 26 (69.2 pct) vs. Ten. (12/17/17)].

2017 (NEW ENGLAND/SAN FRANCISCO)

- Acquired via trade on 10/31, played in 6 games (5 starts) and completed 120 of 178 atts. for 1,560 yds., 7 TDs, 5 INTs and a QB rating of 96.2. Added 15 rushing atts. for 11 yds. and 1 TD.
- Set the franchise record for the most passing yds. (1,542) in his 1st five starts with the team.
- Threw a 10-yd. TD pass to WR Louis Murphy vs. Sea. (11/26). It marked the 1st TD pass of Garoppolo's career with the 49ers.
- In his 1st start as a member of the 49ers, completed 26 of 37 atts. for a then career-high 293 yds. at Chi. (12/3). According to the Elias Sports Bureau, his 293 passing yds. set the franchise record for most passing yds. by a player in his 1st start with the team.
- Trailing 12-14 with 5:27 left to play in the game at Chi. (12/3), he led a 14-play, 86-yd. drive to set up the game-winning FG by K Robbie Gould with 0:04 left on the clock. On the drive, he completed 5 of 6 atts. for 54 yds. and converted on three 3rd down plays.
- Completed 20 of 33 atts. for a then career-high 334 yds. and 1 TD, including a career-long 61-yd. completion to TE Garrett Celek at Hou. (12/10). He became the 3rd 49ers QB since the merger in 1970 to win each of his 1st two road starts. QB Elvis Grbac won each of his 1st four road starts from 1995-96 and QB Jim Plunkett won his 1st three starts on the road in 1976.



2017 (CONTINUED)

- Finished the game completing 31 of 43 atts. for a career-high 381 yds., 1TD and at QB rating of 106.8 vs. Ten. (12/17). For the 2nd time in the three weeks, he engineered a game-winning scoring drive in the 4th qtr. Trailing Ten. 22-23 with 1:07 left in the game, Garoppolo worked the offense down the field, completing 3 of 5 atts. for 45 yds., setting up K Robbie Gould for the game-winning 45-yd. FG as time expired.
- With 381 yds. passing vs. Ten. (12/17), threw for over 300 yds. passing in consecutive games for the 1st time in his career [334 at Hou. (12/10/17)]. He became the 1st 49ers QB to register consecutive 300-yd. passing games since QB Jeff Garcia had three consecutive 300-yd. games in 2000 [323 at SD (12/3/00; 305 vs. NO (12/10/00) & 402 vs. Chi. (12/17/00)].
- Having thrown for 1,008 yds. in a three game span [293 at Chi. (12/3); 334 at Hou. (12/10); 381 vs. Ten. (12/17)], he became the 1st 49ers QB to throw for over 1,000 yds. in a three game span since QB Tim Rattay threw for 1,002 yds. over three games in 2004 [299 vs. StL (10/3/04); 417 vs. Arz. (10/10/04); 286 at NYJ (12/17/04)].
- With his 31 completions vs. Ten. (12/17), he became the 1st 49ers QB to have 30-or-more completions in a game since 12/20/15 [QB Blaine Gabbert vs. Cin. (30 of 50 for 295 yds., 1 TD and 3 INTs)].
- In the 1st half vs. Ten. (12/17), he completed 18 of 26 atts. for 189 yds., 1 TD and a passer rating of 102.9. His 18 completions were the most in a 1st half by a 49ers QB since Alex Smith went 18 of 29 vs. Jax. (11/29/09).
- Completed 21 of 30 atts. for 242 yds., 2 TDs and at QB rating of 102.4 vs. Jax. (12/24). He also scored the 1st rushing TD of his career on a 1-yd. run on the 1st drive of the game. His 102.4 QB rating was the highest against the Jaguars in 2017.

2016 (NEW ENGLAND)

- Appeared in 6 games (2 starts) and completed 43 of 63 pass atts. (68.3 pct.) for 502 yds. and 4 TDs.
- Made his 1st career NFL start at Arz. (9/11), going 24-33 for 264 yds., 1 TD and a passer rating of 106.1. Also rushed for 12 yds. on 4 carries.
- Completed 18 of 26 passing atts. for 232 yds. and a career-high 3 TDs vs. Mia. (9/18). Finished the game with a 135.4 passer rating.

2015 (NEW ENGLAND)

- Saw action in 5 regular season contests as a reserve and completed 1 pass on 4 atts. for 6 yds.
- Came in to complete 1 pass for 4 yds. at Mia. (1/3/16).

2014 (NEW ENGLAND)

- Appeared in 6 regular season games in relief of Patriots QB Tom Brady, completing 19 of 27 passes (70.4 pct.) for 182 yds. and 1 TD.
- Made his NFL debut at KC (9/29), competing 6 of 7 passes for 70 yds. and his 1st career TD pass.
- Played the entire 2nd half of the season finale vs. Buf. (12/28), completing 10 of 17 passes for 90 yds. Also rushed 4 times for 16 yds.

COLLEGE

Started all 45 games that he appeared in for Eastern Illinois, where he completed 1,047 of 1,668 pass atts. (62.8%) for 13,151 yds., 118 TDs and 51 INTs. Also added 8 rushing TDs on 260 carries. Generated 13,089 yds. in total offense in his career and was responsible for 126 touchdowns. Also handled some punting duties, kicking 9 times for 287 yds. (31.9 avg). Finished 6th in Football Championship Subdivision annals with 118 TD passes and 7th with 13,151 yds. passing. Set the Ohio Valley Conference (OVC) records in comps. (1,047), yds. (13,151) and TDs (118). As a senior in 2013, was the Walter Payton Award winner, named FCS ADA National Offensive Player of the Year, was a Consensus First-Team All-American and was the OVC Male Athlete of the Year. That season, he appeared in 14 games and completed 375 of 568 passes (66.0%) for 5,050 yds. and 53 TDs. He also broke Tony Romo's single season and career passing records. In 2012, he earned Second-Team All-OVC Honors after going 331-of-540 for 3,823 yds. and 31 TD passes. Started all 11 games as a sophomore, throwing for 2,644 yds. and 20 TDs on 217 of 349 passing. In 2010, started the final 8 games of the season, passing for 1,639 yds. and 14 TDs, earning All-Ohio Valley Conference Newcomer Team honors.

PERSONAL

- Attended Rolling Meadows (IL) HS and passed for 1,888 yds. and 16 TDs as a senior, earning northwest suburban all-area honors. Also rushed for 563 yds. and 7 TDs, helping to lead his team to mid-suburban east league championships and IHSA Class 7A playoff berth. As a junior, passed for 2,072 yds. and 18 TDs while completing 152 of 253 (60.1 pct.) passes and ran for 552 yds. and 7 TDs.
- Garoppolo attended the 12th Annual Tipping Point Community benefit in San Francisco with 49ers CEO Jed York and general manager John Lynch. The 49ers and Levi's Stadium provided an auction item that included a club suite for the 2019 College Football National Championship, which was held at Levi's Stadium, along with access to 49ers practice.
- Is the 3rd of four sons of Tony and Denise Garoppolo, along with Tony Jr., Mike and Billy.
- Brother Mike played football at Western Illinois.
- Born Jimmy Garoppolo (11/2/91) in Franklin Park, IL.
- · Majored in marketing at Eastern Illinois.

INJURY REPORT

2016: Missed 3 games [vs. Hou. (9/22), vs. Buf. (10/2) and at Cle. (10/9)] with a shoulder injury.

2018: Placed on the Injured Reserve List on 9/26 with a knee injury.

2020: Inactive 2 games [at NYG (9/27) and vs. Phi. (10/4)] and later placed on the Injured Reserve List on 11/5 with an ankle injury.



GAROPPOLO'S GAME-BY-GAME

Only games Garoppolo has appeared in on offense are listed

2014 (Now England)																	
2014 (New England) Total Date One W// P/S Att Corp. Bet Vds TD Int. La Sk/Vds Ptg Psh Vds TD Net Vds Of														Pct.			
<u>Date</u>	Opp	W/L	P/S	<u>Att</u>	Cmp	Pct	Yds	TD	<u>Int</u>	<u>Lg</u>	Sk/Yds	Rtg	Rsh	Yds	<u>TD</u>	Net Yds.	Offense
Sep 29	at KC	L	1/0	7	6	85.7	70	1	0	37	1/6	147.9	0	0	0	64	22.1
Oct 5	Cin	W	1/0	0	0	-	0	0	0	_	0/0	- 07.0	3	-4	0	-4	-0.8
Oct 26	Chi	W	1/0	3	3	100.0	22	0	0	17	1/11	97.2	1	–1	0	10	2.1
Nov 16	at Ind	W	1/0	0	0	_	0	0	0	_	0/0	_	2	-2	0	-2	-0.4
Dec 14	Mia	W	1/0	0	0	_ 	0	0	0	-	0/0	70.0	0	0	0	0	0.0
Dec 28	Buf	L	1/0	17	10	58.8	90	0	0	20	3/19	73.2	4	16	0	87 155	33.5
TOTALS			6/0	27	19	70.4	182	1	0	37	5/36	101.2	10	9	0	155	2.7
2014 Pos	etepaer	nn (Ne	w Fna	land)												Total	Pct.
Date	Opp	W/L	P/S	Att	Cmp	Pct	Yds	TD	Int	Lg	Sk/Yds	Rtg	Rsh	Yds	TD	Net Yds.	Offense
Jan 18	Ind	W	1/0	0	0		0	0	0		0/0		0	0	0	0	0.0
TOTALS	iiiu		1/0	0	Ō	_	Ö	Ö	Ö	_	0/0	_	Ö	Ö	Ö	Ö	0.0
									_		5, 5		,			_	
2015 (Ne	ew Ena	land)														Total	Pct.
Date `	Opp J	W/Ĺ	P/S	Att	Cmp	Pct	Yds	TD	Int	Lg	Sk/Yds	Rtg	Rsh	Yds	TD	Net Yds.	Offense
Sep 27	Jax	W	1/0	0	0	_	0	0	0		0/0	_	2	-2	0	-2	-0.4
Oct 11	at Dal	W	1/0	0	0	_	0	0	0	_	0/0	_	2	-2	0	-2	-0.6
Oct 29	Mia	W	1/0	0	0	_	0	0	0	_	0/0	_	0	0	0	0	0.0
Nov 8	Was	W	1/0	0	0	_	0	0	0	_	0/0	_	1	-1	0	-1	-0.2
Jan 3	at Mia	L	1/0	4	1	25.0	6	0	0	6	0/0	39.6	0	0	0	6	3.1
TOTALS			5/0	4	1	25.0	6	0	0	6	0/0	39.6	5	– 5	0	1	0.0
	_																
2016 (Ne	_		D (0		_						01.07.1					Total	Pct.
<u>Date</u>	Орр	W/L	P/S	Att	Cmp	Pct	Yds	<u>TD</u>	<u>Int</u>	Lg	Sk/Yds	Rtg	Rsh	Yds	<u>TD</u>	Net Yds.	Offense
Sep 11	at Arz	W	1/1	33	24	72.7	264	1	0	37t	2/7	106.1	4	12	0	269	74.1
Sep 18	Mia	W	1/1	26	18	69.2	232	3	0	26	0/0	135.4	0	0	0	232	50.1
Oct 9	at Cle	W	1/0	1	0	0.0	0	0	0	_	0/0	39.6	2	-3	0	-3	-0.6
Oct 30	at Buf	W	1/0	0	0	- -	0	0	0	-	1/8	- EC 2	1	-1 2	0	_9 _4	-2.5
Dec 24	NYJ et Mie	W W	1/0 1/0	2	1 0	50.0 0.0	6 0	0 0	0 0	6	0/0 0/0	56.3 39.6	3 0	-2 0	0 0	4 0	1.2
Jan 1 Totals	at Mia	VV	6/2	63	43	68.3	502	4	0	37t	3/15	113.3	10	6	0	4 93	0.0 8.0
IUIALS			0/2	03	43	00.3	302	4	U	3/1	3/13	113.3	1 10	U	U	455	0.0
2017 (Ne	ew Ena	land/S	San Fra	ancisc	:0)											Total	Pct.
Date	Opp	W/L	P/S	Att	Cmp	Pct	Yds	TD	Int	Lq	Sk/Yds	Rta	Rsh	Yds	TD	Net Yds.	Offense
										O SF ON		9					
Nov 26	Sea	L	1/0	2	2	100.0	18	1	0	10	0/0	143.8	1	4	0	22	7.9
Dec 3	at Chi	W	1/1	37	26	70.3	293	0	1	33	2/15	82.4	4	8	0	286	73.7
Dec 10	at Hou	W	1/1	33	20	60.6	334	1	1	61	2/20	92.2	5	-3	0	311	74.8
Dec 17	Ten	W	1/1	43	31	72.1	381	1	0	54	3/18	106.8	0	0	0	357	86.2
Dec 24	Jax	W	1/1	30	21	70.0	242	2	1	44	1/4	102.4	3	3	1	241	65.3
<u>Dec 31</u>	at LAR	W	1/1	33	20	60.6	292	2	2	44	0/0	84.4	2	-1	0	291	63.1
TOTALS			6/5	178	120	67.4	1,560	7	5	61	8/57	96.2	15	11	1	1,514	27.1
2018 (Sa					_											Total	Pct.
<u>Date</u>	Орр				Cmp	Pct	Yds	TD	<u>Int</u>	<u>Lg</u>	Sk/Yds	Rtg	Rsh	Yds	<u>TD</u>	Net Yds.	Offense
Sep 9	at Min		1/1	33	15	45.5	261	1	3	56	3/24	45.1	2	6	0	243	74.3
	Det	W	1/1	26	18	69.2	206	2	0	35	6/50	118.4	3	4	0	160	46.2
Sep 23	at KC	L	1/1	30	20	66.7	251	2	0	35t	4/23	114.7	3	23	0	251	61.8
TOTALO			2/2	00	FO	E0.0					ERVE (Knee		_	22		CE 4	44.0
TOTALS			3/3	89	53	59.6	718	5	3	56	13/97	90.0	8	33	0	654	11.3



GAROPPOLO'S GAME-BY-GAME

Only games Garoppolo has appeared in on offense are listed

2019 (S	2019 (San Francisco)														Total	Pct.	
<u>Date</u>	Орр	W/L	P/S	Att	Cmp	Pct	Yds	TD	Int	Lg	Sk/Yds	Rtg	Rsh	Yds	TD	Net Yds.	Offense
Sep 8	at TB	W	1/1	27	18	66.7	166	1	1	39t	1/8	80.2	2	-2	0	156	60.9
Sep 15	at Cin	W	1/1	25	17	68.0	296	3	1	39t	0/0	131.0	4	8	0	305	53.2
Sep 22	Pit	W	1/1	32	23	71.9	277	1	2	27	1/9	82.4	6	3	0	271	62.2
Oct 7	Cle	W	1/1	29	20	69.0	181	2	0	22t	2/10	108.5	4	-3	0	168	37.7
Oct 13	at LAR	W	1/1	33	24	72.7	243	0	1	45	2/11	80.7	5	4	1	236	71.3
Oct 20	at Was	W	1/1	21	12	57.1	151	0	1	40	2/5	59.8	4	20	0	166	58.7
Oct 27	Car	W	1/1	22	18	81.8	175	2	1	29	3/19	111.2	0	0	0	156	40.2
Oct 31	at Arz	W	1/1	37	28	75.7	317	4	0	32	1/7	136.9	3	2	0	312	75.9
Nov 11	Sea	L	1/1	46	24	52.2	248	1	1	30	5/33	66.2	2	2	0	216	71.5
Nov 17	Arz	W	1/1	45	34	75.6	424	4	2	57	2/16	115.4	1	7	0	415	93.9
Nov 24	GB	W	1/1	20	14	70.0	253	2	0	61t	3/26	145.8	2	1	0	228	67.3
Dec 1	at Bal	L	1/1	21	15	71.4	165	1	0	33t	2/8	110.2	3	5	0	162	48.9
Dec 8	at NO	W	1/1	35	26	74.3	349	4	1	75t	3/30	131.7	2	1	0	320	62.0
Dec 15	Atl	L	1/1	34	22	64.7	200	1	0	29	1/7	90.3	2	6	0	199	63.6
Dec 21	LAR	W	1/1	27	16	59.3	248	1	2	46	6/33	71.2	4	5	0	220	65.9
Dec 29	at Sea	W	1/1	22	18	81.8	285	0	0	49	2/15	118.8	2	4	0	274	68.8
TOTALS			16/16	476	329	69.1	3,978	27	13	75t	36/237	102.0	46	62	1	3,803	62.4

2019 Po	stseas	on (Sa	n Fran	ncisco)											Total	Pct.
Date	Opp	W/L	P/S	Att	Cmp	Pct	Yds	TD	Int	Lg	Sk/Yds	Rtg	Rsh	Yds	TD	Net Yds.	Offense
Jan 11	Min	W	1/1	19	11	57.9	131	1	1	22	2/9	74.7	4	0	0	131	42.5
Jan 19	GB	W	1/1	8	6	75.0	77	0	0	30	1/8	104.7	4	-1	0	76	21.5
Feb 2	at KC	L	1/1	31	20	64.5	219	1	2	26	1/9	69.2	2	2	0	221	63.0
TOTALS			3/3	58	37	63.8	427	2	3	30	4/26	75.9	10	1	0	428	42.3

2020 (Sa	an Fran	cisco)														Total	Pct.
Date	Орр	W/L	P/S	Att	Cmp	Pct	Yds	TD	Int	Lg	Sk/Yds	Rtg	Rsh	Yds	TD	Net Yds.	Offense
Sep 13	Arz	L	1/1	33	19	57.6	259	2	0	76t	3/16	103.0	1	9	0	252	68.9
Sep 20	at NYJ	W	1/1	16	14	87.5	131	2	0	18t	1/8	140.4	0	0	0	123	34.3
Oct 11	Mia	L	1/1	17	7	41.2	77	0	2	20	3/23	15.7	0	0	0	54	20.8
Oct 18	LAR	W	1/1	33	23	69.7	268	3	0	44t	0/0	124.3	4	8	0	276	70.8
Oct 25	at NE	W	1/1	25	20	80.0	277	0	2	35	1/7	79.5	1	4	0	274	58.7
Nov 1	at Sea	L	1/1	16	11	68.8	84	0	1	19	3/23	55.2	4	4	0	65	18.5
TOTALS			6/6	140	94	67.1	1,096	7	5	76t	11/77	92.4	10	25	0	1,044	17.6







KEVIN GIVENS





6-1 × 285 × PENN STATE

3.1.97 * NEWARK, NJ * 2ND YEAR * ACQUIRED FA IN '19

GOLDMINE

- Members of the 49ers defensive line spent time with 25 local youth from the Fam 1st Foundation at Shoe Palace for a special holiday shopping experience on December 16, 2019. The Fam 1st Foundation is based in Oakland and focuses on underserved youth, aiming to build new generations of innovative thinkers to create solutions for the future of Oakland and beyond.
- Givens participated in the 49ers Annual Community Day, helping pack more than 31,000 nutritious meals in collaboration with Feeding Children Anywhere. The meals, along with groceries and backpacks, were distributed to those most in need in East San Jose.

GIVENS' GOLDEN NUGGET

Was presented with the Jim O'Hora Award in 2018, which is presented annually to a defensive player on the Penn State football team for "exemplary conduct, loyalty, interest, attitude and improvement."



GIVENS' CAREER STATISTICS

					TACKLES					ll ll	NTERCEP	TIONS		F	UMBLES	3
YEAR	TEAM	<u>GP</u>	GS	<u>TOT</u>	SOL	<u>AST</u>	SACKS	YDS	INT	YDS	<u>LG</u>	<u>TD</u>	<u>PD</u>	FF	FR	YDS
2019	SF	1	0	1	1	0	0.0	0.0	0	0	-	0	0	0	0	0
2020	SF	13	1	19	14	5	1.0	7.0	0	0	_	0	1	0	1	0
TOTALS		14	1	20	15	5	1.0	7.0	0	0	-	0	1	0	1	0

PLAYOFFS

					TACKLES					II.	NTERCEP	TIONS		F	UMBLES	
YEAR	TEAM	<u>GP</u>	GS	TOT	SOL	AST	SACKS	YDS	INT	YDS	<u>LG</u>	<u>TD</u>	PD	<u>FF</u>	FR	<u>YDS</u>
2019	SF	0	0	0	0	0	0.0	0.0	0	0	_	0	0	0	0	0
TOTALS		0	0	0	0	0	0.0	0.0	0	0	_	0	0	0	0	0

Milestones:

NFL Debut: at Sea. (12/29/19); First Start: at LAR (11/29/20); First Sack: Regular Season – at NE (10/25/20 – QB Jarrett Stidham); First FR: Regular Season – at LAR (11/29/20 – RB Malcolm Brown)

GIVENS' CAREER HIGHS

Total Tackles: Regular Season -3 (2 times) Last vs. Buf. (12/7/20) **Solo:** Regular Season -3 (2 times) Last vs. Buf. (12/7/20) **Assists:** Regular Season -1 (5 times) Last at Dal. (12/20/20)

Sacks: Regular Season - 1.0 at NE (10/25/20)

Fumble Recoveries: Regular Season -1 at LAR (11/29/20) Passes Defensed: Regular Season -1 vs. Buf. (12/7/20)

GIVENS' TRANSACTIONS

Originally signed as an undrafted free agent by SF on 5/3/19...Waived by SF on 8/31/19...Signed to SF practice squad on 9/1/19...Promoted to SF active roster on 12/28/19...Granted a roster exemption on 12/12/20...Roster exemption lifted on 12/17/20.

215



$\times \times \times \times \times$

2020

- Appeared in 13 games (1 start) and recorded career-highs in tackles (19), sacks (1.0), PDs (1) and FRs (1).
- Sacked Patriots QB Jarrett Stidham for a 7-yd. loss at NE (10/25), his 1st career sack.
- Recovered a Rams RB Malcolm Brown fumble at LAR (11/29), marking the 1st FR of his career.

2019

 Spent a majority of the season on the practice squad before being promoted to the active roster on 12/28.

COLLEGE

In four years at Penn State (2015-18), appeared in 39 games (22 starts) and finished with 82 tackles, 21.5 TFLs, 13.0 sacks, 4 PDs, 3 FRs and 1 FF. Made 12 starts as a junior in 2018, where he registered 33 tackles, 10.5 TFLs, 5.0 sacks and 1 PD. In 2017, appeared in 13 games (4 starts) and recorded 23 tackles, 4 TFLs, 3.5 sacks, 2 PDs, 1 FF and 1 FR. As a freshman in 2016, appeared in 14 games (6 starts) and registered 26 tackles, 7 TFLs, 4.5 sacks, 2 FRs and 1 PD. Redshirted as a true freshman in 2015.

PERSONAL

- Attended Altoona (PA) Area HS, where he earned Pennsylvania Football News first-team all-state (AAAA) honors as a senior.
- · Majored in criminology at Penn State.
- Born Kevin Rashawn Givens (3/1/97) in Newark, NJ.

GIVENS' GAME-BY-GAME

2019														
Date	Орр	W/L	P/S	Tot	Sol	Ast	Sk	Yds	Int	Yds	PD	FF	FR	Yds
		SI	GNED	TO S	F PRA	CTIC	CE S	QUAD	ON	9/1				
Sep 8	at TB	W	_		PRACT	TICE	SQL	IAD	-	_	-		_	_
Sep 15	at Cin	W	_		PRAC [*]	ΓICE	SQL	JAD	_	_	-		-	_
Sep 22	Pit	W	_		PRAC [*]	ΓICE	SQL	JAD	-	_	-		_	_
Oct 7	Cle	W	_		PRAC [*]	ΓICE	SQL	JAD	_	_	-		_	_
Oct 13	at LAR	W	_		PRAC [*]	ΓICE	SQL	JAD	-	_	\dashv		_	_
Oct 20	at Was	W	_		PRAC	ΓICE	SQL	JAD	_	_	-		_	_
Oct 27	Car	W	_		PRAC	ΓICE	SQL	JAD	_	_	-		_	_
Oct 31	at Arz	W	_		PRAC [*]	ΓICE	SQL	JAD	-	_	\dashv		_	_
Nov 11	Sea	L	_		PRAC	ΓICE	SQL	JAD	_	_	-		_	_
Nov 17	Arz	W	_		PRAC	ΓICE	SQL	JAD	_	_	-		_	_
Nov 24	GB	W	_		PRAC	ΓICE	SQL	JAD	_	_	-		_	_
Dec 1	at Bal	L	_		PRAC [*]	ΓICE	SQL	JAD	_	_	4		_	_
Dec 8	at NO	W	_		PRAC [*]	ΓICE	SQL	JAD	_	_	4		_	_
Dec 15	Atl	L	_		PRAC	ΓICE	SQL	JAD	_	_	-		_	_
Dec 21	LAR	W	_		PRAC [*]	ΓICE	SQL	JAD	_	_	-		_	_
		PRON	/IOTED	TO :	SF AC	TIVE	R0	STER	ON	12/28	3			
Dec 29	at Sea	W	1/0	1	1	0	0.0	0.0	0	0	0	0	0	0
TOTALS			1/0	1	1	0	0.0	0.0	0	0	0	0	0	0

Date	Opp	W/L	P/S	Tot	Sol Ast	Sk	Yds	Int	Yds	PD	FF	FR	<u>Yds</u>
Jan 11	Min	W	_	_	-INACT	IVE	_	_	_	_	_	_	_
Jan 19	GB	W	_	_	-INACT	IVE	_	_	_	_	–	-	_
Feb 2	at KC	L	_	_	-INACT	IVE	_	_	_	_	_	_	
TOTALS			0/0	0	0 0	0.0	0.0	0	0	0	0	0	0

2020														
<u>Date</u>	Орр	W/L	P/S	Tot	Sol	Ast	Sk	Yds	Int	Yds	PD	FF	FR	<u>Yds</u>
Sep 13	Arz	L	1/0	1	1	0	0.0	0.0	0	0	0	0	0	0
Sep 20	at NYJ	W	1/0	1	1	0	0.0	0.0	0	0	0	0	0	0
Sep 27	at NYG	W	1/0	1	1	0	0.0	0.0	0	0	0	0	0	0
Oct 4	Phi	L	1/0	1	1	0	0.0	0.0	0	0	0	0	0	0
Oct 11	Mia	L	1/0	2	1	1	0.0	0.0	0	0	0	0	0	0
Oct 18	LAR	W	1/0	1	0	1	0.0	0.0	0	0	0	0	0	0
Oct 25	at NE	W	1/0	2	1	1	1.0	7.0	0	0	0	0	0	0
Nov 1	at Sea	L	1/0	1	1	0	0.0	0.0	0	0	0	0	0	0
Nov 5	GB	L	1/0	1	1	0	0.0	0.0	0	0	0	0	0	0
Nov 15	at NO	L	1/0	0	0	0	0.0	0.0	0	0	0	0	0	0
Nov 29	at LAR	W	1/1	3	2	1	0.0	0.0	0	0	0	0	1	0
Dec 7	Buf	L	1/0	3	3	0	0.0	0.0	0	0	1	0	0	0
Dec 13	Was	L	_	_	-R	OST	ER E	(EMP	TION	l –	_	_	_	_
Dec 20	at Dal	L	1/0	2	1	1	0.0	0.0	0	0	0	0	0	0
Dec 26	at Arz	W	_	_	_	-I	NACT	IVE	_	_	_	_	_	_
Jan 3	Sea	L				_l	NACT	IVE	_		_	_	_	
TOTALS			13/1	19	14	5	1.0	7.0	0	0	1	0	1	0





ROBBIE GOULD





6-0 × 190 × PENN STATE

12.6.82 × JERSEY SHORE, PA × 17TH YEAR × ACQUIRED FA IN 17

AWARDS & HONORS

2005: NFC Special Teams Player of the Week (Week 9) 2006: NFC Pro Bowl, First-Team All-Pro, NFC Special Teams Player of the Month (October), NFC Spe-

cial Teams Player of the Week (Week 16)

2008: NFC Special Teams Player of the Month (December)

2015: Chicago Bears Ed Block Courage Award Recipient

2017: Perry/Yonamine Unity Award, NFC Special Teams Player of the Month (December), NFC Week 15)



Teams Player of the Month (December), NFC Special Teams Player of the Week (Week 2 & Week 15)

2019: NFC Special Teams Player of the Month (December), NFC Special Teams Player of the Week (Week 16)

2020: NFC Special Teams Player of the Week (Week 12)

CAREER HIGHLIGHTS

- Became the 23rd kicker in NFL history to register at least 1,500 points in their career after scoring 14 points vs. Sea. (12/16/18).
- Became the 17th kicker in NFL history to register at least 1,700 points in their career after scoring 7 points at NO (11/15/20).
- In 2017, made 5-or-more FGs in three games [5 for 5 at Arz. (10/1); 5 for 5 at Chi. (12/3); 6 for 6 vs. Ten. (12/17)]. According to the Elias Sports Bureau, he is 1 of 3 players in NFL history to make 5-or-more FGs in three different games in a single season, joining Min. K Rich Karlis [7 for 7 vs. LAN (11/5/89); 5 for 5 vs. Atl. (12/10/89); 5 for 6 vs. Cin. (12/25/89)] and KC K Harrison Butker [5 for 5 at Hou. (10/8/17); 5 for 5 vs. Den. (10/30/17); 5 for 6 vs. Mia. (12/24/17)].
- Holds the 49ers franchise record for most consecutive FGM with 33 from 10/29/17 to 10/7/18. Started a new streak on 10/15/18 through 9/8/19 of 25 consecutive FGM.

MOST CONSECU	TIVE FGM, FRANCHIS	SE HISTORY
<u>Player</u>	Range	<u>FGM</u>
Robbie Gould	10/29/17-10/7/18	33
Phil Dawson	10/6/13-12/29/13	27
Pobbio Could	10/15/10 0/0/10	25

Made 15 FGs in a three-game span [5 for 5 at Chi. (12/3/17); 4 for 4 at Houston (12/10/17); 6 for 6 vs. Ten. (12/17/17)]. According to the Elias Sports Bureau, Gould is the 1st player in NFL history to make 15 FGs in the three-game span.

GOULD'S GOLDEN NUGGETS

- His last name is pronounced GOLD.
- Named the 49ers representative for the Walter Payton Man of the Year Award in 2018, which recognizes an NFL player for his excellence on and off the field.
- Ranks as the Chicago Bears franchise leader in total scoring (1,207 points), made FGs (276), made FGs of 50-or-more yds. (23) and FG pct. (85.4).
- In 10 career postseason games, has converted 15 of 15 FGs and 29 of 29 PATs.
- Started The Goulden Touch Foundation in 2011 to help those in need. An avid golfer, he has hosted charity golf events through his foundation. In June of 2017, the Goulden Touch Foundation held two golfing events that benefited the Ann & Robert



H. Lurie Children's Hospital of Chicago in addition to the raising of funds in Gould's hometown of Lock Haven, PA.

- Named the recipient of the 49ers 2017 Perry/Yonamine Unity Award which is presented to the 49ers player who exhibits an exceptional commitment to promoting unity within the team and in their community. The Perry/Yonamine Unity Award is named for the former 49ers players and pioneers of unity and diversity, Joe "The Jet" Perry and Wally Yonamine, and is voted on by the players.
- Off the field, helped create Eventlify, which is aimed to change the way golf events are managed. Also hosts a podcast series titled "Kickin' It With Robbie," that features guests from all different realms of sports and entertainment.

CAREER HIGHLIGHTS (CONTINUED)

Finished the 2017 season with a career-high 145 points. His 145 points ranks 2nd in franchise history for most points in a season.

MOST POINTS SCORED IN A SING	LE
SEASON, FRANCHISE HISTORY	7

	<u>Player</u>	<u>Year</u>	<u>Points</u>
1.	David Akers	2011	166
2.	Robbie Gould	2017	145
3.	Phil Dawson	2013	140
4.	Jerry Rice	1987	138
5.	Mike Cofer	1989	136





CAREER HIGHLIGHTS (CONTINUED)

 His 39 made FGs in 2017 ranks t-3rd in NFL history for the most made FGs in a single season.

	MOST MADE FIELD GOALS IN A SINGLE SEASON, NFL HISTORY											
	<u>Player</u>	<u>Team</u>	<u>Year</u>	<u>FGM</u>	<u>FGA</u>	Pct.						
1.	David Akers	San Francisco	2011	44	52	84.6						
2.	Neil Rackers	Arizona	2005	40	42	95.2						
3t.	Robbie Gould	San Francisco	2017	39	41	95.1						
	Olindo Mare	Miami	1999	39	46	84.8						
	Jeff Wilkins	St. Louis	2003	39	42	92.9						

- Connected on a career-high 6 FGs (38, 48, 28, 50, 48 & 45) vs. Ten. (12/17/17), including the game-winning 45-yd. FG as time expired. His 6 made FGs tied the 49ers franchise record for most made field goals in a single game [K Ray Wersching 10/16/83 at NO (6 for 6); K Jeff Wilkins 9/29/96 vs. Atl. (6 for 6)].
- Made at least 1 FG in 24 consecutive games, dating from 12/11/16 to 10/7/18, marking the longest stretch of his career. He previously made a FG in 22 consecutive games (10/23/05-11/26/06).
- Ranks as the Bears franchise leader in scoring (1,207 points), made FGs (276), 50-or-more yd. made FGs (23), consecutive made FGs (26) and FG pct. (85.4 pct.).
- Between 12/18/05 vs. Atl. and 9/22/13 at Pit., Gould converted 275 consecutive PATs, the longest streak in Bears franchise history.
- Set the Bears franchise record with 26 consecutive made FGs across the 2005 and 2006 seasons [12/25/05 - 11/19/06].
- In 2015, set a Bears single-season franchise record with 33 made FGs. He broke the record of 32 made FGs, which he set in 2006.
- Converted a 58-yd. FG vs. Cin. (9/8/13), the longest made FG in Bears franchise history.
- In 2015, established a Chicago single-season franchise record with 7 made FGs of 50-or-more yds. He previously set the record in 2011 with 6 made FGs of 50-or-more yds.
- From 12/20/15 to 10/15/17, Gould made 32 consecutive FGs, the longest streak of consecutive made FGs of his career. His previous longest streak was 26 consecutive made FGs from 11/25/05 to 11/19/06, as a member of the Chicago Bears.
- In 2017, made each of his first 15 FGAs on the season, setting the 49ers franchise record for most made FGs to start a season. The previous record was held by K Wade Richey (13 FGs in 1999).
- Connected on a 40-yd. FG at Ind. (10/8/17), becoming the 31st player in NFL history to make 300 FGs in his career.
- With 3 FGM at NYG (9/27/20), he surpassed 100 FGM as a member of the 49ers. His 114 FGM ranks 5th all-time in franchise history.

MOST MADE FIELD GOALS. FRANCHISE HISTORY **Player FGM** Ray Wersching 190 140 2. Tommy Davis 3. 129 Joe Nedney Mike Cofer 128 **Robbie Gould** 114

 Along with his 276 career FGM as a member of the Chicago Bears, he is the 13th kicker in NFL history to reach 100 FGM for 2 different franchises.

KICKERS WITH 200-OR-MORE MADE FIELD GOALS WITH 1 FRANCHISE AND 100-OR-MORE MADE FIELD **GOALS WITH ANOTHER** <u>Player</u> 200+ Franchise 100+ Franchise Gary Anderson Pit. (309) Min. (109) Morten Anderson NO (302) Atl. (184) SD (261) NO (166) John Carney **Robbie Gould** Chi. (276) SF (114) Ryan Longwell GB (226) Min. (135) Matt Stover Bal. (354) Cle. (108) Adam Vinatieri Ind. (336) NE (263)

- With 2 FGM (41 & 31 yds.) at Dal. (12/20/20), became the 11th kicker in NFL history to reach 400 career FGM.
- Is just the 7th kicker in NFL history to record 200 FGM with 1 franchise and 100 FGM with another.

GOLDMINE

 In 2021, Robbie Gould pledged \$200,000 to help build the Robbie Gould Youth Sports Complex in Castanea

Township, Pa. The multi-sport complex will house six softball fields, six baseball fields, a football field, as well as a playground and walking trails. "It is bigger than a baseball field. It is bigger than a football field. It's about a community coming together to do something that gives kids and families the chance to come to-



MOST MADE FIELD GOALS.

NFL HISTORY

<u>FGM</u>

599

565

538

495

476

471

461

441

436

436

400

<u>Player</u>

Adam Vinatieri

Garv Anderson

Jason Hanson

John Carney

Matt Stover

John Kasay

Phil Dawson

Sebastian Janikowski

lason Elam

11. Robbie Gould

6.

Morten Anderson

gether and have some fun," said Gould.

NFL players had the opportunity to participate in the NFL's annual My Cause, My Cleats campaign during Week 14 of the 2019 season. Gould and his teammates represented their respective causes with custom-designed cleats in an effort to raise awareness and funding. Gould represented 49ers Foundation (& 49ers PREP & 49ers EDU), saying, "I play for Bay Area youth to tackle what's possible in the classroom and on the football field."







GOLDMINE (CONTINUED)

- The 49ers worked alongside the humanitarian-relief organization Convoy of Hope in December of 2018, and hosted 1,500 guests inneed from Bay Area nonprofits and schools at Levi's® Stadium for a free holiday resource fair. Gould and his 49ers teammates distributed groceries, toys, books, shoes and other holiday offerings to the guests. The attendees also received haircuts, utilized health resources and took family portraits or professional headshots. Convoy of Hope is a nonprofit organization that directs children's feeding initiatives, hosts community outreach programs and provides disaster response resources to those in need in the Bay Area and throughout the world."
- The 49ers hosted a flag football clinic for local first responders and their children at the team facility in October of 2018. Gould and his teammates taught the children the fundamentals of the game before hitting the field for drills and games. The 100-plus guests also had the opportunity to try on equipment and participate in a photoshoot.



 In partnership with the One Love Foundation, Gould, his 49ers teammates and their significant others participated in a filmbased workshop with local high school students about healthy and unhealthy relationships. The group watched a film together, and thereafter, held group discussions about the implications



of the relationship behaviors depicted in the film. The One Love Foundation believes that love is a skill we can work on, and focuses on three main elements to convey their message: content, conversation and community action.

NFL players had the opportunity to participate in the NFL's annual My Cause, My Cleats campaign during a designated home game between Weeks 13-15 of 2018. Gould and his teammates represented their respective causes with custom-designed cleats in an effort to raise awareness and funding. Ann & Robert H. Lurie Children's Hospital of Chicago provides superior pediatric care in a setting that offers the latest benefits and innovations in medical technology, research and family-friendly design.



 During all Week 13 games in 2017, NFL players had the chance to share the causes that are important to them as part of the NFL's My Cause, My Cleats campaign. "Supporting the Lurie Children's Hospital allows me to help children and families going through difficult times," said Gould. "My message to those battling illness: Tackles your fears and fulfill your dreams!"



Started The Goulden Touch Foundation in 2011, which has partnered with several key organizations in education, social services, health and wellness, and medical research to help those in need. Annually, The Golden Touch hosts the Windy City Kicker Golf Classic in Gould's hometown area of Clinton County, PA and has raised over \$285,000 for Clinton County area programs. In 2016, Gould hosted a Celebrity Golf Invitational, which raised over \$940,000 for The Ann & Robert H. Lurie Children's Hospital of Chicago.



 Following 11 seasons with the Chicago Bears, Gould formed a special bond with the city of Chicago. Despite being removed from the city for more than a year, the Chicago Cubs invited him to throw out the ceremonial first pitch and sing the seventh inning stretch in July of



2017, a tradition he's done each year since.

 In 2012, The Goulden Touch launched its annual event, "Kicking Hunger," which provides meals and raises funds for the Northern Illinois Food Bank. To date, The Goulden Touch has raised over 36,000 meals for their backpack program.





				0001	J J CARE	JI O I AI I	01100				
YEAR	TEAM	<u>G</u>	<u>XP</u>	<u>XPA</u>	PCT	FG	FGA	<u>PCT</u>	BLK	<u>LG</u>	<u>PTS</u>
2005	CHI	13	19	20	95.0	21	27	77.8	0	45	82
2006	CHI	16	47	47	100.0	32	36	88.9	1	49	143
2007	CHI	16	33	33	100.0	31	36	86.1	2	49	126
2008	CHI	16	41	41	100.0	26	29	89.7	2	48	119
2009	CHI	16	33	33	100.0	24	28	85.7	2	52	105
2010	CHI	16	35	35	100.0	25	30	83.3	1	54	110
2011	CHI	16	37	37	100.0	28	32	87.5	0	57	121
2012	CHI	13	33	33	100.0	21	25	84.0	2	54	96
2013	CHI	16	45	46	97.8	26	29	89.7	0	58	123
2014	CHI	12	28	29	96.6	9	12	75.0	0	45	55
2015	CHI	16	28	29	96.6	33	39	84.6	0	55	127
2016	NYG	10	20	23	87.0	10	10	100.0	0	47	50
2017	SF	16	28	30	93.3	39	41	95.1	1	52	145
2018	SF	16	27	29	93.1	33	34	97.1	0	53	126
2019	SF	13	41	42	97.6	23	31	74.2	2	47	110
2020	SF	15	36	38	94.7	19	23	82.6	0	52	93
TOTALS		235	531	545	97.4	400	462	86.6	13	58	1,731

PLAYOFFS

YEAR	TEAM	<u>G</u>	<u>XP</u>	<u>XPA</u>	<u>PCT</u>	FG	FGA	<u>PCT</u>	BLK	<u>LG</u>	PTS
2005	CHI	1	3	3	100.0	0	0	_	0	_	3
2006	CHI	3	9	9	100.0	6	6	100.0	0	49	27
2010	CHI	2	7	7	100.0	0	0	_	0	_	7
2016	NYG	1	1	1	100.0	2	2	100.0	0	40	7
2019	SF	3	9	9	100.0	7	7	100.0	0	54	30
TOTALS	•	10	29	29	100.0	15	15	100.0	0	54	74

Additional Statistics:

Punting – 3–81: 2005 (1–28 yds.; 28.0 avg; 9.0 net avg.); 2007 (2–53 yds.; 26.5 avg.; 26.5 net avg.)

Passing - 1-0-0-0 TDs: 2007 (1-0-0-0-0 TDs)

Special Teams Tackles: Regular Season - 15: 2005 (2); 2006 (2); 2007 (1); 2008 (2); 2009 (3); 2010 (3); 2013 (1); 2015 (1); Postseason - 1: 2010 (1)

NFL Debut: at Cle. (10/9/05); First FG: Regular Season – at Cle. (10/9/05); Postseason – vs. Sea. (1/14/07); 100th FG Made: Regular Season – vs. Jax. (12/7/08); 200th FG Made: Regular Season - vs. Car. (10/28/12); 300th FG Made: Regular Season - at Ind. (10/8/17); First PAT: Regular Season - at Bal. (9/26/99); Postseason - vs. Car. (1/15/06); 100th PAT Made: Regular Season - at Ind. (9/7/08); 200th PAT Made: Regular Season - at Min. (12/20/10); 300th PAT Made: Regular Season - at Was. (10/20/13); 400th PAT Made: Regular Season - vs. LAR (9/21/17); 500th Career Point: Regular Season - at Atl. (10/18/09); **1,000th Career Point:** Regular Season – vs. Dal. (12/9/13); **1,500th Career Point:** Regular Season – vs. Sea. (12/16/18); **100–Point Seasons:** 11, Last in 2019 (110); Highest Single-Game Points Total: Regular Season - 19 vs. Ten. (12/17/17); Postseason - 13 (2 times) Last vs. GB (1/19/20)







			GOU	LD'S CAI	REER F	TELD GO	DAL ST	ATISTICS				
YEAR	TEAM	<u>1–19</u>	PCT	<u>20–29</u>	PCT	<u>30–39</u>	PCT	40-49	PCT	<u>50+</u>	<u>PCT</u>	<u>TOT</u>
2005	CHI	0/0	-	9/9	100.0	9/10	90.0	3/8	37.5	0/0	-	21/27
2006	CHI	0/0	-	6/6	100.0	14/16	87.5	12/14	85.7	0/0	_	32/36
2007	CHI	0/0	-	7/7	100.0	12/13	92.3	12/14	85.7	0/2	0.0	31/36
2008	CHI	0/0	-	6/6	100.0	12/12	100.0	8/11	72.7	0/0	_	26/29
2009	CHI	0/0	-	9/9	100.0	6/6	100.0	7/10	70.0	2/3	66.7	24/28
2010	CHI	1/1	100.0	9/9	100.0	8/9	88.9	4/7	57.1	3/4	75.0	25/30
2011	CHI	0/0	-	10/10	100.0	6/6	100.0	6/10	60.0	6/6	100.0	28/32
2012	CHI	0/0	_	7/7	100.0	5/7	71.4	7/9	77.8	2/2	100.0	21/25
2013	CHI	0/0	-	11/11	100.0	6/7	85.7	6/7	85.7	3/4	75	26/29
2014	CHI	0/0	_	4/4	100.0	2/3	66.7	3/4	75.0	0/1	0.0	9/12
2015	CHI	1/1	100.0	8/8	100.0	10/12	83.3	7/9	77.8	7/9	77.8	33/39
2016	NYG	0/0	_	3/3	100.0	3/3	100.0	4/4	100.0	0/0	_	10/10
2017	SF	0/0	-	7/8	87.5	11/11	100.0	17/18	94.4	4/4	100.0	39/41
2018	SF	0/0	_	9/9	100.0	13/13	100.0	9/10	90.0	2/2	100.0	33/34
2019	SF	0/0	-	9/9	100.0	8/10	80.0	6/8	75.0	0/4	0.0	23/31
2020	SF	0/0	_	3/3	100.0	5/6	83.3	9/10	90.0	2/4	50.0	19/23
TOTALS		2/2	100.0	117/118	99.2	130/144	90.3	120/153	78.4	31/45	68.9	400/462
PLAYOFF	S											
YEAR	TEAM	1-19	PCT	20-29	PCT	<u>30–39</u>	PCT	40-49	PCT	<u>50+</u>	PCT	<u>T01</u>
2005	CHI	0/0	_	0/0	_	0/0	_	0/0	_	0/0	_	0/0
2006	CHI	1/1	100.0	1/1	100.0	0/0	_	4/4	100.0	0/0	_	6/6
2010	CHI	0/0	_	0/0	_	0/0	-	0/0	-	0/0	_	0/0
2016	NYG	0/0	_	1/1	100.0	0/0	_	1/1	100.0	0/0	_	2/2
2019	SF	0/0	-	2/2	100.0	2/2	100.0	2/2	100.0	1/1	100.0	7/7
TOTALS		1/1	100.0	4/4	100.0	2/2	100.0	7/7	100.0	1/1	100.0	15/15

GOULD'S TRANSACTIONS

Originally signed as an undrafted free agent with NE on 4/29/05...Waived by NE on 8/30/05...Signed to Bal. practice squad on 9/7/05...Waived by Bal. on 9/27/05...Signed with Chi. on 10/8/05...Signed a five-year extension with Chi. on 5/12/08...Placed on the Injured Reserve List on 12/11/12...Re-signed with Chi. on a four-year deal on 12/27/13...Released by Chi. on 9/4/16...Signed with NYG on 10/20/16...Signed a two-year deal with SF on 3/10/17...Designated Non-Exclusive Franchise Tag by SF on 2/26/19...Signed a four-year deal with SF on 7/15/19...Signed a renegotiated contract through the 2022 season on 12/30/20... Placed on the Reserve/COVID-19 List on 12/30/20.



2020 (SAN FRANCISCO)

- Appeared in 15 games and converted on 19 of 23 FGAs and 36 of 38 PATs for 93 points.
- Connected on a 52-yd. FG vs. Arz. (9/13), his 30th career FGM of 50-or-more yds.
- With:04 seconds remaining in the game at LAR (11/29), knocked in a 42-yd. FG to give the 49ers a 23-20 victory.
- Throughout his 15-year career, Gould has connected on 16 gamewinning FGs in the regular season (losing by 2-or-less points or tied in the 4th Qtr. or tied in OT), with 6 coming as a member of the 49ers. His game-winning FG was his first since 12/21/19 vs. LAR (W, 34-31).

2019 (SAN FRANCISCO)

- · Converted on 23 of 31 FGAs and 41 of 42 PATs for 110 points. Also converted on all 9 FGAs and all 7 PATs during the postseason.
- Connected on all 6 PATs and 2 FG atts. at NO (12/8), including the game-winning 30-yd. FG as time expired.
- Connected on both FGAs and all 4 PATs vs. LAR (12/21), including the game-winning 33-yd. FG as time expired.
- Connected on FGs from 54, 27 and 42 yds. and all 4 PATs vs. GB (1/19/20 - NFC-C). His 54-yd. FG was the longest FG in franchise history and a career postseason long.

LONGEST FGM IN A POSTSEASON GAME, FRANCHISE HISTORY											
	<u>Player</u>	<u>Орр.</u>	<u>Round</u>	Long							
1.	Robbie Gould	vs. GB	NFC-C	54							
2.	Phil Dawson	at Car.	NFC-D	49							
3.	Wade Richey	vs. GB	NFC-WC	48							
4.	Mike Cofer	vs. NYG	NFC-C	47							

2018 (SAN FRANCISCO)

- Kicked in all 16 games and converted 33 of 34 FGAs and 27 of 29 XPAs, while leading the league and setting a franchise record with a 97.1 FG pct.
- Expanding on his streak from the 2017 season, set the franchise record for most consecutive FGM (33) after converting 2 FGs at LAC (9/30). Started a new streak of consecutive FGM after connecting on 3 FGs at GB (10/15), which ended at TB (9/8/19), and is 3rd-most in franchise history
- With 126 points on the season, has scored 100-or-more points in consecutive seasons (145 points in 2017) for the first time since he accomplished the feat in six straight seasons (2006-11) with the Chicago Bears. He is also the first member of the 49ers to score 100-or-more points in consecutive seasons since 2013-14 [K Phil Dawson - 140 points (2013) and 108 points (2014)].
- Connected on FGs from 36, 42 and 45 yds. vs. Det. (9/16) and earned NFC Special Teams Player of the Week honors.
- Connected all 4 FGAs and 2 PATs vs. Sea. (12/16), including the game-winning, 36-yd. FG in OT. This marked Gould's 6th career game-winning FG in OT and his first since 11/17/13 as a member of the Chicago Bears vs. Bal. Also, was selected as the NFC Special Teams Player of the Week.
- Became the 23rd kicker in NFL history to register at least 1,500 points in their career after recording 14 points vs. Sea. (12/16).

2017 (SAN FRANCISCO)

- Played in all 16 games and connected on 39 of 41 FGAs and 28 of 30 PATs. He set career highs in points (145) and made FGs (39). Also set a then-career-high in FG pct. (95.1 - min. 16 atts.).
- His 39 made FGs ranks 2nd in franchise history for most made FGs in a season (K David Akers - 44 made FGs in 2011).
- · Made each of his first 15 FGAs on the season, setting the franchise record for most made FGs to start a season. The previous record was held by K Wade Richey (13 FGs in 1999).
- Connected on FGs from 49, 39, 47, 48 and 23 yds. at Arz. (10/1). It marked his 1st career game with 5 made FGs and he is the 1st 49ers kicker to make 5-or-more FGs in a single game since K Phil Dawson (5-5) vs. KC (10/5/14).
- Made all three FGAs (28, 43 and 40) at Ind. (10/8). His 40-yd. FG marked his 300th made FG in his career.
- In his first game back in Chicago, tied his career high at the time with 5 made FGs [5-5 at Arz. (10/1/17)], including the 24-yd. gamewinning FG with 0:04 left in the game at Chi. (12/3). He became the 1st player to make 5 FGs at Soldier Field since 12/28/12 (Car. K Justin Medlock - 5 for 5).
- Made a career-high 6 FGs on the day (38, 48, 28, 50, 48 & 45) vs. Ten. (12/17), including the game-winning 45-yd. FG as time expired. His 6 made FGs tied the franchise record for most made field goals in a single game [K Ray Wersching - 10/16/83 at NO (6 for 6); K Jeff Wilkins - 9/29/96 vs. Atl. (6 for 6)].

2016 (NEW YORK GIANTS)

- Signed with the Giants on 10/20, where he finished the season converting each of his 10 FGAs along with 20 of 23 PATs.
- Connected on all 4 FGAs (35, 35, 29 & 41 yds.) at Phi. (12/22), as well as 1 PAT.

2015 (CHICAGO)

- Made 33 of 39 FGAs (84.6 pct.), including 7 of 9 from 50-or-more yds. in addition to 28 of 29 PATs for a total of 127 pts.
- Broke the Bears franchise single-season recrod for FGM (33) and-FGM of 50-or-more vds. (7).
- Extended his franchise record with his 10th season with 20-ormore FGM.
- With 2 FGM (44 & 30) at KC (10/11), set the record for most pts. in franchise history.

2014 (CHICAGO)

- Appeared in 12 games, making 9 of 12 FGAs (75.0 pct.) and 28 of 29 PATs for 55 pts.
- Converted a 38-yd. FG with 8:41 remaining in OT to give his team a 23-20 win vs. Bal. (11/17).

2013 (CHICAGO)

- Tied his franchise single-season record, making 89.7 pct. of his FGAs (26 of 29) in 16 games played. Added 45 of 46 PATs for a total of 123 pts. scored.
- Connected on 3 of 4 FGAs of 50-or-more yds. vs. Cin. (9/18), including a franchise-record for longest FGM (58 yds.).

2012 (CHICAGO)

- · Converted 21 of 25 FGAs (84.0 pct.) and 33 of 33 PATs for a teamleading 96 points in 13 games played.
- Made a game-winning 41-yd. FG as time expired to give his team a 23-22 win vs. Car. (10/28). The FG also marked the 200th FGM of his career.
- Connected on 3 of 3 FGs and 6 of 6 PATs for a season-high 15 points at Ten. (11/4).





2011 (CHICAGO)

- Led Bears in scoring with 121 points for the 7th consecutive season after connecting on 28 of 32 FGAs (87.5 pct.) and 37 of 37 PATs in 16 games played.
- Set a then-franchise record with a 57-yd. FG at Den. (12/11), his longest FG of the season.

2010 (CHICAGO)

- Appeared in all 16 games and made 25 of 30 FGAs (83.3 pct.) and 35 of 35 PATs to lead the team in scoring with with 110 points.
- Converted a game-winning 19-yd. FG with 3:59 remaining in the 4th Qtr. to give his team a 20-17 win vs. GB (9/27).

2009 (CHICAGO)

- Made 24 of 28 FGAs (85.7 pct.) and all 33 PATs to lead the Bears in scoring with 105 points, his 4th consecutive 100-or-more point season.
- Converted a 44-yd. FG with :15 remaining to give his team a 17-14 win vs. Pit. (9/20).

2008 (CHICAGO)

- Connected on 26 of 29 FGs for a franchise-best 89.7 pct., breaking the record he previously set in 2006.
- Led the Bears in scoring with 119 points, his 3rd consecutive 100-or-more point season.
- Kicked a 35-yd. FG in OT vs. NO (12/11), his 4th career game-winning kick in OT.
- The following week, he became the 4th player in NFL history to make game-winning field goals in OT in consecutive weeks, knocking through a 38-yd. FG in OT vs. GB (12/22).

2007 (CHICAGO)

- Led the Bears and ranked 4th in the NFC in scoring with 126 points, his 2nd consecutive 100-or-more point season. Converted 31 of 36 FGAs (86.1 pct.) and 33 of 33 PATs in 16 games played.
- His 31 FGs tied for the most in the NFC (GB K Mason Crosby 31 FGs) and ranked tied for 2nd in the NFL (Ten. K Rob Bironas 35 FGs).
- Connected on 3 of 3 FGAs and 4 of 4 PATs for a season-high 13 points vs. Den. (11/25). including a 39-yd. FG in OT to give his team a 37-34 win.

2006 (CHICAGO)

- Earned his 1st Pro Bowl selection and was First-Team All-Pro after finishing 2nd overall in the NFL in scoring with 143 points. He converted 32 of 36 FGAs (88.9 pct.) and 47 of 47 PATs.
- Tied for NFL lead with 32 FGs (StL K Jeff Wilkins 32 FGs) and connected on franchise record 24-consecutive field goals to start the season.
- Connected of 4 of 4 FGAs [42, 43, 32 and 41 yds.] and 4 of 4 PATs for a career-high 16 points vs. Buf. (10/8).
- Made a 25-yd. FG with 3:37 remaining in OT to give his team a 34-31 win vs. TB (12/17).
- Converted a 49-yd. FG in OT vs. Sea. (1/14/07 NFC D) to give his team a 27-24 win.

2005 (CHICAGO)

- Signed with the Bears on 10/8 and converted 21 of 27 FGAs (71.8 pct.) and 19 of 20 PATs for a total of 82 points, becoming the 1st Bears rookie to lead the team in scoring since Paul Edinger in 2000.
- Appeared in his 1st NFL game at Cle. (10/9) and converted his 1st att. from 44-yds. in the 2nd Qtr.
- Made a 28-yd. FG with :06 remaining in the 4th Qtr. to give his team a 20-17 win at NO (11/6).

COLLEGE

Appeared in 47 games for the Nittany Lions and scored 232 points, connecting on 39 of 61 FGAs and 115 of 121 PATs. Finished his collegiate career ranked 5th on Penn State's all-time scoring list. As a senior, played in 11 games, hitting 7 of 13 FGAs and 22 of 23 PATs for 43 points. In 2003, was named one of two recipients of the Frank Patrick Memorial Total Commitment Award, which is presented annually to a junior who dutifully complete responsibilities in all facets of the football program and do so in an exemplary manner. Appeared in 12 games and scored 49 points, connecting on 9 of 16 FGAs and 22 of 24 PATs. As a sophomore, played in 13 games and hit 17 of 22 FGAs and 42 of 45 PATs for 93 points. In 2001, played in 11 games and scored 47 points, connecting on 6 of 10 FGAs and all 29 PATs.

PERSONAL

- Majored in management at Penn State.
- Attended Central Mountain (Lock Haven, PA) HS, where he won 3 letters each in soccer, football and basketball and another in track.
- Son of Robert and Cheryl Gould, and has one brother, Christopher, who was a punter/placekicker at the University of Virginia and is currently the assistant special teams coach for the Denver Broncos.
- His father, Robert, was a three-time All-American soccer player who led Lock Haven University to a Division II national championship in 1980 and played professionally for the St. Louis Steamers (1980-83).
- Born Robert Paul Gould III (12/6/82) in Jersey Shore, PA.
- He and his wife, Lauren, have three children: Griffin, Gavin and Grayson.

INJURY REPORT

2012: Placed on the Injured Reserve List on 12/11 with a calf injury.

2014: Inactive 4 games [vs. Dal. (12/4), vs. NO (12/15), vs. Det. (12/21) and at Min. (12/28)] with a quad injury.

2019: Inactive 3 games [vs. Sea. (11/11), vs. Arz. (11/17) and vs. GB (11/24)] with a quad injury.





GOULD'S GAME-BY-GAME

2005 (Chicago)								
Date	Орр	W/L	Pts	XP-XPA	FG-FGA	Kick-By-Kick		
Oct 9	at Cle	L	4	1–1	1-2	44, 48N		
Oct 16	Min	W	4	4-4	0-0			
Oct 23	Bal	W	4	1–1	1–2	23, 47N		
Oct 30	at Det	W	7	1–1	2-2	38, 20		
Nov 6	at NO	W	8	2-2	2-3	35, 47N, 28		
Nov 13	SF	W	5	2-2	1–2	39N, 37		
Nov 20	Car	W	7	1–1	2-2	33, 39		
Nov 27	at TB	W	7	1–1	2-2	25, 36		
Dec 4	GB	W	13	1–1	4-5	21, 40, 25, 35,		
						43N		
Dec 11	at Pit	L	3	0-1	1–1	29		
Dec 18	Atl	W	10	1–1	3-4	35, 29, 39, 44N		
Dec 25	at GB	W	6	3-3	1–1	45		
Jan 1	at Min	L	4	1–1	1–1	22		
TOTALS			82	19-20	21-27	Long: 45		

2005 Postseason	(Chicago
-----------------	----------

Date	Opp	W/L	Pts	XP-XPA	FG-FGA	Kick-By-Kick
Jan 15	Car	L	3	3-3	0-0	•
TOTALS			3	3–3	0-0	

2006 (Chicago)

	.uugu,					
Date	Орр	W/L	Pts	XP-XPA	FG-FGA	Kick-By-Kick
Sep 10	at GB	W	14	2-2	4-4	40, 39, 28, 30
Sep 17	Det	W	10	4-4	2-2	32, 45
Sep 24	at Min	W	13	1–1	4-4	41, 24, 31, 49
Oct 1	Sea	W	13	4-4	3-3	36, 20, 41
Oct 8	Buf	W	16	4-4	4-4	42, 43, 32, 41
Oct 16	at Arz	W	6	3-3	1–1	23
Oct 29	SF	W	11	5–5	2-2	43, 36
Nov 5	Mia	L	7	1–1	2-2	38, 38
Nov 12	at NYG	W	8	5-5	1–1	49
Nov 19	at NYJ	W	4	1–1	1–1	20
Nov 26	at NE	L	7	1–1	2-3	45N, 46, 32
Dec 3	Min	W	3	3-3	0-0	
Dec 11	at StL	W	6	6–6	0-2	36N, 49N
Dec 17	TB	W	10	4-4	2-3	38, 37N, 25
Dec 24	at Det	W	14	2-2	4-4	36, 36, 39, 44
Dec 31	GB	L	1	1–1	0-0	
TOTALS			143	47-47	32-36	Long: 49

2006 Postseason (Chicago)

Date	Opp	W/L	Pts	XP-XPA	FG-FGA	Kick-By-Kick
Jan 14	Sea	W	9	3-3	2-2	41, 49
Jan 21	NO	W	13	4-4	3-3	19, 43, 24
Feb 4	Ind	L	5	2-2	1–1	44
TOTALS			27	9–9	6–6	Long: 49

2007 (Chicago)

Date	0pp	W/L	Pts	XP-XPA	FG-FGA	Kick-By-Kick
Sep 9	at SD	L	3	0-0	1–1	27
Sep 16	KC	W	8	2-2	2-2	47, 38
Sep 23	Dal	L	4	1–1	1–1	20
Sep 30	at Det	L	9	3-3	2-3	52N, 49, 41
Oct 7	at GB	W	9	3-3	2-2	44, 36
Oct 14	Min	L	7	4-4	1–1	32
Oct 21	at Phi	W	13	1–1	4-5	39N, 31, 22, 41, 45
Oct 28	Det	L	1	1–1	0-1	40N
Nov 11	at Oak	W	5	2-2	1–2	32, 53N
Nov 18	at Sea	L	11	2–2	3-3	31, 47, 48
Nov 25	Den	W	13	4-4	3-3	24, 44, 39
Dec 2	NYG	L	10	1–1	3-3	35, 46, 41
Dec 6	at Was	L	10	1–1	3-4	48N, 30, 22, 21
Dec 17	at Min	L	7	1–1	2–2	29, 47
Dec 23	GB	W	9	3–3	2-2	31, 35
Dec 30	NO	W	7	4–4	1–1	39
TOTALS			126	33-33	31-36	Long: 49

2008 (Chicago)							
Date `	Орр	W/L	Pts	XP-XPA	FG-FGA	Kick-By-Kick	
Sep 7	at Ind	W	9	3-3	2-2	41, 25	
Sep 14	at Car	L	5	2-2	1–1	27	
Sep 21	TB	L	10	1–1	3-4	40, 43, 28, 49N	
Sep 28	Phi	W	6	3-3	1–1	41	
Oct 5	at Det	W	10	4-4	2-2	37, 45	
Oct 12	at Atl	L	8	2-2	2-2	36, 32	
Oct 19	Min	W	12	6-6	2-3	26, 42N, 48	
Nov 2	Det	W	9	3-3	2-2	36, 41	
Nov 9	Ten	L	2	2-2	0-1	48N	
Nov 16	at GB	L	3	0-0	1–1	35	
Nov 23	at StL	W	9	3-3	2-2	43, 38	
Nov 30	at Min	L	2	2-2	0-0		
Dec 7	Jax	W	11	2-2	3-3	22, 36, 35	
Dec 11	NO	W	9	3-3	2-2	28, 35	
Dec 22	GB	W	8	2-2	2-2	31, 38	
Dec 28	at Hou	L	6	3–3	1–1	37	
TOTALS			119	41-41	26-29	Long: 48	

2009 (Chicago)

Date	Орр	W/L	Pts	XP-XPA	FG-FGA	Kick-By-Kick
Sep 13	at GB	L	7	1–1	2-2	47, 21
Sep 20	Pit	W	5	2-2	1–1	44
Sep 27	at Sea	W	5	2-2	1–2	53N, 37
Oct 4	Det	W	12	6–6	2-2	52, 22
Oct 18	at Atl	L	2	2-2	0-0	
Oct 25	at Cin	L	4	1–1	1–1	22
Nov 1	Cle	W	12	3-3	3-3	37, 29, 32
Nov 8	Arz	L	3	3-3	0-1	48N
Nov 12	at SF	L	6	0-0	2-2	50, 38
Nov 22	Phi	L	12	0-0	4-5	45, 28, 28, 49,
						48N
Nov 29	at Min	L	4	1–1	1–1	38
Dec 6	StL	W	5	2-2	1–1	27
Dec 13	GB	L	2	2-2	0-0	
Dec 20	at Bal	L	1	1–1	0-0	
Dec 28	Min	W	12	3-3	3-4	22, 42, 41, 45N
Jan 3	at Det	W	13	4–4	3-3	44, 28, 34
TOTALS			105	33-33	24-28	Long: 52

2010 (Chicago)

<u>Date</u>	Орр	W/L	Pts	XP-XPA	FG-FGA	Kick-By-Kick
Sep 12	Det	W	7	1–1	2-2	20, 31
Sep 19	at Dal	W	9	3-3	2-2	38, 40
Sep 27	GB	W	8	2-2	2-3	49N, 25, 19
Oct 3	at NYG	L	3	0-0	1–1	40
Oct 10	at Car	W	11	2-2	3-3	28, 53, 43
Oct 17	Sea	L	8	2-2	2-3	34, 24, 54N
Oct 24	Was	L	2	2-2	0-0	
Nov 7	at Buf	W	2	2-2	0-1	42N
Nov 14	Min	W	9	3-3	2-3	43N, 34, 37
Nov 18	at Mia	W	10	1–1	3-3	47, 24, 50
Nov 28	Phi	W	7	4-4	1–1	23
Dec 5	at Det	W	6	3-3	1–1	54
Dec 12	NE	L	1	1–1	0-0	
Dec 20	at Min	W	16	4-4	4-4	29, 23, 34, 20
Dec 26	NYJ	W	8	5–5	1–2	37, 35N
Jan 2	at GB	L	3	0-0	1–1	30
TOTALS			110	35-35	25-30	Long: 54

2010 Postseason (Chicago)

Date	Opp	W/L	Pts	XP-XPA	FG-FGA	Kick-By-Kick
Jan 16	Sea	W	5	5–5	0-0	-
Jan 23	GB	L	2	2-2	0-0	
2 IATAT			7	7_7	0_0	_



$\cdot \times \times \times \times \times$

GOULD'S GAME-BY-GAME

2011 (Chicago)							
Date	Орр	W/L	Pts	XP-XPA	FG-FGA	Kick-By-Kick	
Sep 11	Atl	W	12	3-3	3-3	41, 23, 26	
Sep 18	at NO	L	7	1–1	2-2	42, 38	
Sep 25	GB	L	5	2-2	1–1	25	
Oct 2	Car	W	10	4-4	2-2	20, 24	
Oct 10	at Det	L	7	1–1	2-2	44, 49	
Oct 16	Min	W	13	4-4	3-3	51, 26, 22	
Oct 23	at TB	W	6	3-3	1–2	41N, 25	
Nov 7	at Phi	W	12	3-3	3-3	51, 38, 22	
Nov 13	Det	W	13	4-4	3-4	43, 35, 43N, 50	
Nov 20	SD	W	7	4-4	1–1	42	
Nov 27	at Oak	L	8	2-2	2-2	50, 53	
Dec 4	KC	L	3	0-0	1–2	32, 41N	
Dec 11	at Den	L	4	1–1	1–1	57	
Dec 18	Sea	L	2	2-2	0-0		
Dec 25	at GB	L	7	1–1	2-3	49N, 35, 30	
Jan 1	at Min	W	5	2-2	1–1	27	
TOTALS			121	37-37	28-32	Long: 57	

2014 (Chicago)							
Date	Орр	W/L	Pts	XP-XPA	FG-FGA	Kick-By-Kick	
Sep 7	Buf	L	8	2-2	2-2	41, 37	
Sep 14	at SF	W	4	4-4	0-0		
Sep 22	at NYJ	W	9	3-3	2-2	24, 45	
Sep 28	GB	L	5	2-2	1–1	23	
Oct 5	at Car	L	6	3-3	1–2	35N, 45	
Oct 12	at Atl	W	7	1–2	2-2	25, 28	
Oct 19	Mia	L	2	2-2	0-0		
Oct 26	at NE	L	1	1–1	0-0		
Nov 9	at GB	L	2	2-2	0-0		
Nov 16	Min	W	3	3-3	0-1	47N	
Nov 23	TB	W	3	3-3	0-1	54N	
Nov 27	at Det	L	5	2-2	1–1	35	
Dec 4	Dal	L	– IN	ACTIVE (Quad	d) –	_	
Dec 15	NO	L	– IN	ACTIVE (Quad	d) –	_	
Dec 21	Det	L	– IN	ACTIVE (Quad	d) –	_	
Dec 28	at Min	L	– IN	ACTIVE (Quad	d) –	_	
TOTALS			55	28-29	9_12	Long: 45	

2012 (Chi	cago)					
Date	Орр	W/L	Pts	XP-XPA	FG-FGA	Kick-By-Kick
Sep 9	Ind	W	11	5–5	2-2	35, 26
Sep 13	at GB	L	4	1–1	1–1	45
Sep 23	StL	W	11	2-2	3-3	54, 22, 37
Oct 1	at Dal	W	10	4-4	2-2	43, 21
Oct 7	at Jax	W	11	5–5	2-2	32, 31
Oct 22	Det	W	7	1–1	2-3	39, 47N, 21
Oct 28	Car	W	5	2-2	1–2	33N, 41
Nov 4	at Ten	W	15	6–6	3-3	40, 25, 22
Nov 11	Hou	L	6	0-0	2-3	51, 24, 48N
Nov 19	at SF	L	1	1–1	0-0	
Nov 25	Min	W	8	2-2	2-3	47, 39N, 46
Dec 2	Sea	L	5	2-2	1–1	46
Dec 9	at Min	L	2	2-2	0-0	
	PLACED	ON INJ	JRED R	ESERVE (Ca	If) ON 12/1	1
TOTALS			96	33–33	21-25	Long: 54

2015 (Ch	icago)					
<u>Date</u>	Орр	W/L	Pts	XP-XPA	FG-FGA	Kick-By-Kick
Sep 13	GB	L	11	2-2	3-3	28, 50, 44
Sep 20	Arz	L	11	2-2	3-3	40, 23, 51
Sep 27	at Sea	L	0	0-0	0-0	
Oct 4	0ak	W	10	1-2	3-3	19, 54, 49
Oct 11	at KC	W	6	0-0	2-2	44, 30
Oct 18	at Det	L	14	2-2	4-4	27, 23, 38, 29
Nov 1	Min	L	8	2-2	2-3	55, 33, 51N
Nov 9	at SD	W	2	2-2	0-2	47N, 34N
Nov 15	at StL	W	13	4-4	3-3	35, 37, 36
Nov 22	Den	L	9	0-0	3-3	46, 37, 37
Nov 26	at GB	W	5	2-2	1–1	21
Dec 6	SF	L	8	2-2	2-4	40, 51, 40N, 36N
Dec 13	Was	L	3	3-3	0-1	50N
Dec 20	at Min	L	5	2-2	1–1	51
Dec 27	at TB	W	14	2-2	4-4	26, 27, 50, 39
Jan 3	Det	L	8	2-2	2-2	49, 34
TOTALS			127	28-29	33-39	Long: 55

2013 (Ch	icago)					
<u>Date</u>	Орр	W/L	Pts	XP-XPA	FG-FGA	Kick-By-Kick
Sep 8	Cin	W	6	3–3	1–1	58
Sep 15	Min	W	7	4-4	1–1	20
Sep 22	at Pit	W	10	4-5	2-2	47, 32
Dep 29	at Det	L	10	1–1	3-3	34, 28, 25
Oct 6	NO	L	4	1–1	1–1	27
Oct 10	NYG	W	9	3–3	2-2	40, 52
Oct 20	at Was	L	11	5–5	2-3	37, 34N, 49
Nov 4	at GB	W	9	3-3	2-2	24, 27
Nov 10	Det	L	7	1–1	2-2	25, 32
Nov 17	Bal	W	11	2-2	3-3	20, 46, 38
Nov 24	at StL	L	3	3-3	0-0	
Dec 1	at Min	L	8	2-2	2-4	30, 40, 66N, 47N
Dec 9	Dal	W	13	4-4	3-3	27, 34, 23
Dec 15	at Cle	W	8	5-5	1–1	23
Dec 22	at Phi	L	3	0-0	1–1	50
Dec 29	GB	L	4	4–4	0-0	
TOTALS			123	45-46	26-29	Long: 58

2016 (New York Giants)							
Date	Орр	W/L	Pts	XP-XPA	FG-FGA	Kick-By-Kick	
Oct 23	at LAR	W	5	2-2	1–1	29	
Nov 6	Phi	W	4	4-4	0-0		
Nov 14	Cin	W	3	3-3	0-0		
Nov 20	Chi	W	4	1–3	1–1	46	
Nov 27	at Cle	W	3	3-4	0-0		
Dec 4	at Pit	L	2	2-2	0-0		
Dec 11	Dal	W	4	1–1	1–1	39	
Dec 18	Det	W	5	2-2	1–1	47	
Dec 22	at Phi	L	13	1–1	4-4	35, 35, 29, 41	
Jan 1	at Was	W	7	1–1	2-2	22, 40	
TOTALS			50	20-23	10-10	Long: 47	

2016 Postseason (New York Giants)							
Date	0pp	W/L	Pts	XP-XPA	FG-FGA	Kick-By-Kick	
Jan 8	at GB	L	7	1–1	2-2	26, 40	
TOTALS			7	1–1	2–2	Long: 40	



GOULD'S GAME-BY-GAME

2017 (San Francisco)							
Date `	Орр	Ŵ/L	Pts	XP-XPA	FG-FGA	Kick-By-Kick	
Sep 10	Car	L	3	0-0	1–1	44	
Sep 17	at Sea	L	9	0-0	3-3	40, 37, 34	
Sep 21	LAR	L	9	3-4	2-2	36, 48	
Oct 1	at Arz	L	15	0-0	5-5	49, 39, 47, 48, 23	
Oct 8	at Ind	L	11	2-2	3-3	28, 43, 40	
Oct 15	at Was	L	6	3–3	1–2	52, 47N	
Oct 22	Dal	L	4	1–1	1–1	42	
Oct 29	at Phi	L	4	1–1	1–2	27B, 50	
Nov 5	Arz	L	4	1–1	1–1	42	
Nov 12	NYG	W	7	4-4	1–1	43	
Nov 26	Sea	L	8	1–1	2-2	38, 42	
Dec 3	at Chi	W	15	0-0	5-5	33, 28, 35, 34, 24	
Dec 10	at Hou.	W	14	2-2	4-4	52, 35, 25, 41	
Dec 17	Ten.	W	19	1–1	6–6	38, 48, 28, 50, 48,	
						45	
Dec 24	Jax	W	8	5–6	1–1	27	
Dec 31	at LAR	W	10	4-4	2-2	33, 48	
TOTALS			145	28-30	39-41	Long: 52	

20	18	(San	Francisc	o)

2018 (Sa	2018 (San Francisco)							
Date	Орр	W/L	Pts	XP-XPA	FG-FGA	Kick-By-Kick		
Sep 9	at Min	L	10	1–1	3-3	22, 33, 42		
Sep 16	Det	W	12	3-3	3-3	36, 42, 45		
Sep 23	at KC	L	7	1–2	2-2	35, 39		
Sep 30	at LAC	L	9	3-3	2-2	21, 33		
0ct 7	Arz	L	0	0-0	0-1	45N		
Oct 15	at GB	L	12	3-3	3-3	46, 44, 43		
Oct 21	LAR	L	4	1–1	1–1	51		
Oct 28	at Arz	L	7	1–1	2-2	20, 27		
Nov 1	0ak	W	10	4-4	2-2	25, 39		
Nov 12	NYG	L	11	2-2	3-3	30, 36, 53		
Nov 25	at TB	L	3	0-1	1–1	23		
Dec 2	at Sea	L	4	1–1	1–1	45		
Dec 9	Den	W	8	2-2	2-2	29, 40		
Dec 16	Sea	W	14	2-2	4-4	28, 33, 36, 45		
Dec 23	Chi	L	9	0-0	3-3	23, 30, 33		
Dec 30	at LAR	L	6	3-3	1–1	30		
TOTALS			126	27-29	33-34	Long: 53		

2019 (Sa	n Francis	co)				
Date	Орр	W/L	Pts	XP-XPA	FG-FGA	Kick-By-Kick
Sep 8	at TB	W	11	2-2	3-4	29, 36, 57N, 47
Sep 15	at Cin	W	11	5–5	2-3	33, 38, 39N
Sep 22	Pit	W	6	3–3	1–1	24
Oct 7	Cle	W	7	4-4	1-4	47N, 52N, 32B, 44
Oct 13	at LAR	W	8	2-2	2-3	55N, 25, 34
Oct 20	at Was	W	9	0-0	3-4	45N, 28, 22, 29
Oct 27	Car	W	9	6–6	1–1	20
Oct 31	at Arz	W	4	4-4	0-0	
Nov 11	Sea	L	-	INACTIVI	E (Quad)	
Nov 17	Arz	W	_	INACTIVI	E (Quad)	
Nov 24	GB	W	_	INACTIVI	E (Quad)	
Dec 1	at Bal	L	5	2-2	1–2	51B, 32
Dec 8	at NO	W	12	6–6	2-2	41, 30
Dec 15	Atl	L	10	1–2	3-3	22, 46, 43
Dec 21	LAR	W	10	4-4	2-2	26, 33
Dec 29	at Sea	W	8	2-2	2-2	47, 30
TOTALS			110	41-42	23-31	Long: 47

2019 Postseason (San Francisco)

Date	Орр	W/L	Pts	XP-XPA	FG-FGA	Kick-By-Kick
Jan 11	Min	W	9	3-3	2-2	35, 21
Jan 19	GB	W	13	4-4	3-3	54, 27, 42
Feb 2	at KC	L	8	2–2	2–2	38, 42
TOTALS			30	9–9	7–7	Long: 54

2020 (San Francisco)

Date `	Орр	Ŵ/L	Pts	XP-XPA	FG-FGA	Kick-By-Kick
Sep 13	Arz	L	8	2-2	2-2	52, 24
Sep 20	at NYJ	W	7	4-4	1–1	46
Sep 27	at NYG	W	12	3-3	3-4	52, 32, 55N, 26
Oct 4	Phi	L	2	2-2	0-0	
Oct 11	Mia	L	5	2-2	1–1	37
Oct 18	LAR	W	6	3-3	1–1	49
Oct 25	at NE	W	9	3-4	2-2	41, 32
Nov 1	at Sea	L	3	3-3	0-0	
Nov 5	GB	L	5	2-2	1–1	22
Nov 15	at NO	L	7	1–1	2-2	32, 40
Nov 29	at LAR	W	11	2-2	3-4	50N, 46, 44, 42
Dec 7	Buf	L	6	3-3	1–1	45
Dec 13	Was	L	1	1–1	0-0	
Dec 20	at Dal	L	9	3-3	2-2	41, 31
Dec 26	at Arz	W	2	2-3	0-2	41N, 37N
		PLA	CED ON	RESERVE/C	OVID-19 0	N 12/30
	_					

Jan 3 -RESERVE/COVID-19-TOTALS 19-23 Long: 52 36-38





DRE GREENLAW





6-0 × 230 × ARKANSAS

5.25.97 * FAYETTEVILLE, AR * 3RD YEAR * ACQUIRED D-5 IN '19

AWARDS & HONORS

2019: PFWA All-Rookie Team, Thomas Herrion Memorial Award

GOLDMINE

· Since he was eight years old, Greenlaw had been living in group homes and shelters across Arkansas. Six years later, he met Brian Early, who was the defensive coach at Fayetteville High, while Greenlaw was getting treatment for an injury he suffered in football practice. After learning about Dre's situation, Brian and his wife, Nanci, began spending more time with him, and soon he became like a son. When they were informed that his group home was going to be shut down, they



invited Dre to live with them and their two daughters, AJ and Camryn. The family later made his adoption official shortly after Greenlaw turned 21. "Even though it wasn't legal until July, he's always been my son," said Brian. "He's felt the same way. We're Mom and Dad to him. It's a pretty special relationship."

 NFL players had the opportunity to participate in the NFL's annual My Cause, My Cleats campaign during Week 14 of the 2019 season. Greenlaw and his teammates represented their respective causes with custom-designed cleats in an effort to raise awareness and funding. Greenlaw represented the Bill Wilson Center and said, "I play for foster youth like me."



GREENLAW'S GOLDEN NUGGETS

- In 2019, named the recipient of the 49ers Thomas Herrion Memorial Award, which was established in 2005 by 49ers owners Denise and John York and is presented to a rookie or first-year player who best represents the dream of Thomas Herrion. The recipient has taken advantage of every opportunity, turned it into a positive situation and made their dream turn into a reality. The award is voted on by the coaches.
- During the 2019 offseason, Greenlaw spoke to a crowd of nearly 30 Santa Clara foster youth who were honored at Levi's Stadium for graduating from High School, obtaining a GED, earning a Vocational Program Certificate, Associate Degree, Bachelor and/or a Master Degree in the 2018-2019 academic year. A former foster child, Greenlaw addressed the crowd saying, "I can survive anything. Once you get that mindset, which I know you guys have. it's just the beginning."
- Was named team captain in 2018 at Arkansas after week four of the season.
- Participated in track & field at Fayetteville (AR) HS, in addition to football.

GOLDMINE (CONTINUED)

 The 49ers LBs welcomed eight foster youth from Unity Care to Levi's Stadium in December of 2019. This group received gifts and much needed resources, like bedding and new shoes, this holiday season. The linebackers chose to support foster youth to honor Greenlaw, who is a former foster youth.







GOLDMINE (CONTINUED)

- Took part in the 49ers Annual Community Day, helping pack more than 31,000 nutritious meals in collaboration with Feeding Children Anywhere. The meals, along with groceries and backpacks, were distributed to those most in need in East San Jose.
- During the 2019 offseason, members of the 49ers took part in the Second Annual



Picnic on the Field, located on the Levi's Stadium field. Greenlaw and his teammates spent the day taking pictures with fans, who enjoyed music, food and games in support of the 49ers Foundation. The foundation, in conjunction with NFL Huddle for 100, partnered with Amazon to fill 1,000 backpacks full of school supplies. Fans and players joined together to assemble the packs, which were distributed throughout the community to children in need.

 Prior to Week 2's matchup in Cincinnati during the 2019 season, the 49ers spent time in Youngstown, OH, where they participated in the Community Blitz. Greenlaw and some of his teammates joined the students at Williamson Elementary School to talk about inclusion and anti-bullying. The players spoke at an assembly before helping the kids write compliment cards and discuss how to be kind to one another.



GREEN	LAW'5	CAREER	STATISTIC	5

						TACKLES	3				ll ll	NTERCEP	TIONS		F	UMBLES	3
YI	<u>EAR</u>	TEAM	<u>GP</u>	GS	TOT	SOL	AST	SACKS	YDS	INT	YDS	<u>LG</u>	TD	PD	FF	FR	YDS
20	019	SF	16	11	87	62	25	1.0	19.0	1	47	47	0	2	0	0	0
20	020	SF	13	11	83	59	24	1.0	8.0	0	0	_	0	1	0	0	0
TO	OTALS		29	22	170	121	49	2.0	27.0	1	47	47	0	3	0	0	0

PLAYOFFS

					TACKLES					II.	NTERCEP	TIONS		F	UMBLES	
YEAR	TEAM	<u>GP</u>	GS	TOT	<u>SOL</u>	<u>AST</u>	SACKS	<u>YDS</u>	INT	YDS	<u>LG</u>	<u>TD</u>	<u>PD</u>	<u>FF</u>	FR	YDS
2019	SF	3	3	14	10	4	0.0	0.0	0	0	_	0	0	1	0	0
TOTALS	S	3	3	14	10	4	0.0	0.0	0	0	_	0	0	1	0	0

Additional Statistics:

Special Teams Tackles - 9: 2019 (5); 2020 (4)

Milestones:

NFL Debut: at TB (9/8/19); First Start: at TB (9/8/19); First Sack: Regular Season – at Arz. (10/31/19 – QB Kyler Murray); First INT: Regular Season – vs. Sea. (11/11/19 – QB Russell Wilson); First FF: Postseason – vs. Min. (1/11/20 – RB Dalvin Cook)

GREENLAW'S CAREER HIGHS

Total Tackles: Regular Season - 13 (2 times) Last at Sea. (12/29/19); Postseason - 6 vs. GB (1/19/20)

Solo: Regular Season – 11 at Sea. (12/29/19); Postseason – 5 vs. GB (1/19/20)

Assists: Regular Season – 5 vs. Sea. (11/11/19); Postseason – 2 at KC (2/2/20)

Sacks: Regular Season – 1.0 (2 times) Last at NE (10/25/20) Interceptions: Regular Season – 1 vs. Sea. (11/11/19) Interception Yards: Regular Season – 47 vs. Sea. (11/11/19) Long Interception Return: Regular Season – 47 vs. Sea. (11/11/19) Passes Defensed: Regular Season – 1 (3 times) Last vs. Arz. (9/13/20) Forced Fumbles: Postseason – 1 vs. Min. (1/11/20)

GREENLAW'S TRANSACTIONS

Originally a 5th-round (148th overall) draft choice by SF in 2019.

228



2020

- Appeared in 13 games (11 starts) and registered 83 tackles, 1.0 sack and 1 PD.
- Brought down Patriots QB Cam Newton at NE (10/25) for an 8-yd. sack.

2019

- Played in all 16 games (11 starts) and registered 87 tackles, 1.0 sack and 1 INT as a rookie. Also started all 3 postseason games and tallied 14 tackles and 1 FF.
- His 87 tackles ranked 4th among rookies in 49ers history according to gamebook statistics.

MOS	ST TACKLES BY A R (ACCORDING TO G		
	<u>Player</u>	<u>Year</u>	<u>Tackles</u>
1.	Patrick Willis	2007	174
2.	Fred Warner	2018	123
3.	Chris Borland	2014	100
4.	Dre Greenlaw	2019	87
5.	Ahmed Plummer	2000	75

- Sacked Cardinals QB Kyler Murray for a 19-yd. loss at Arz. (10/31), marking his 1st career sack.
- Intercepted Seahawks QB Russell Wilson in OT vs. Sea. (11/11) and returned it 47 yds., marking the first INT of his career. He also added 8 tackles and 1 PD.
- With 0:12 seconds left in the game at Sea. (12/29) and the Seahawks facing 4th-and-goal from the 5-yd. line, QB Russell Wilson completed a pass to TE Jacob Hollister. He tackled Hollister at the 1-yd. line to seal the victory for the 49ers. Also finished the game with a team-high and career-high tying 13 tackles and 1 TFL.

2019 (CONTINUED)

Helped the 49ers defense hold the Vikings to 147 total net yds. (21 rushing and 126 passing) vs. Min. (1/11/20 - NFC-D). The 147 total net yds. allowed were the fewest allowed in a postseason game in franchise history. It also marked the fewest total net yds. allowed in an NFL postseason game since 1/3/15 [Carolina held Arz. to 78 total net yds. (27 rushing and 51 passing)]. The 21 rushing yds. allowed by the 49ers defense was the fewest allowed in a postseason game in franchise history.

COLLEGE

Appeared in 42 games (39 starts) in his four-year career (2015-18) at Arkansas, recording 299 tackles, 13 TFLs, 4.0 sacks, 3 INTs, 3 FFs and 3 FRs. As a senior in 2018, appeared in 10 games (9 starts) and finished with 80 tackles, 6.5 TFLs, 2.0 sacks, 2 INTs, 1 FF and 1 FR. Started all 12 games in which he appeared as a junior in 2017, registering 84 tackles, 1.5 TFLs and 1.0 sack. Made 7 starts as a sophomore in 2016 and notched 42 tackles, 2 FRs, 1.5 TFLs and 1 INT. In 2015, named SEC All-Freshman, as voted on by coaches after registering 93 tackles, 3.5 TFLs, 2 FFs and 1.0 sack in 13 games played (11 starts).

PERSONAL

- Attended Fayetteville (AR) HS where he totaled 119 tackles, 4.0 TFLs, 10 PDs, 4 INTs, and 2 FRs in addition to 11 recepts. for 240 yds. (21.8 avg.) and 3 TDs on offense as a senior in 2014.
- Helped Fayetteville reach the Arkansas Class 7A state championship game in 2014.
- · Majored in recreation and sport management at Arkansas.
- · Son of Brian and Nanci Early.
- Born Dre Greenlaw (5/25/97) in Fayetteville, AR.

INJURY REPORT

2020: Inactive 2 games [at NYG (9/27) and vs. Phi. (10/2)] with a quad injury. Inactive vs. Sea. (1/3/21) with a calf injury.

GREENLAW'S GAME-BY-GAME

2019														
Date	Орр	W/L	P/S	Tot	Sol	Ast	Sk	Yds	Int	Yds	PD	FF	FR	Yds
Sep 8	at TB	W	1/1	4	3	1	0.0	0.0	0	0	0	0	0	0
Sep 15	at Cin	W	1/0	3	1	2	0.0	0.0	0	0	0	0	0	0
Sep 22	Pit	W	1/0	1	0	1	0.0	0.0	0	0	0	0	0	0
0ct 7	Cle	W	1/0	0	0	0	0.0	0.0	0	0	0	0	0	0
Oct 13	at LAR	W	1/0	0	0	0	0.0	0.0	0	0	0	0	0	0
Oct 20	at Was	W	1/1	1	0	1	0.0	0.0	0	0	0	0	0	0
Oct 27	Car	W	1/0	2	2	0	0.0	0.0	0	0	0	0	0	0
Oct 31	at Arz	W	1/1	3	3	0	1.0	19.0	0	0	0	0	0	0
Nov 11	Sea	L	1/1	8	3	5	0.0	0.0	1	47	1	0	0	0
Nov 17	Arz	W	1/1	10	8	2	0.0	0.0	0	0	0	0	0	0
Nov 24	GB	W	1/1	8	6	2	0.0	0.0	0	0	0	0	0	0
Dec 1	at Bal	L	1/1	8	6	2	0.0	0.0	0	0	0	0	0	0
Dec 8	at NO	W	1/1	7	6	1	0.0	0.0	0	0	1	0	0	0
Dec 15	Atl	L	1/1	6	4	2	0.0	0.0	0	0	0	0	0	0
Dec 21	LAR	W	1/1	13	9	4	0.0	0.0	0	0	0	0	0	0
Dec 29	at Sea	W	1/1	13	11	2	0.0	0.0	0	0	0	0	0	0
TOTALS			16/11	87	62	25	1.0	19.0	1	47	2	0	0	0

2019 P	ostseas	on						
Date	Opp	W/I	P/S	Tot	Sol Ast	Sk	Yds ⊟nt	γ

<u>Date</u>	Upp	W/L	P/S	lot	Sol	Ast	SK	Yds	Int	Yds	<u> </u>	<u> H</u>	<u>FK</u>	<u>Yds</u>
Jan 11														
Jan 19	GB	W	1/1	6	5	1	0.0	0.0	0	0	0	0	0	0
Feb 2	at KC	L	1/1	4	2	2	0.0	0.0	0	0	0	0	0	0
TOTALS			3/3	14	10	4	0.0	0.0	0	0	0	1	0	0

2020														
Date	Opp	W/L	P/S	Tot	Sol	Ast	Sk	Yds	Int	Yds	PD	FF	FR	Yds
Sep 13	Arz	L	1/0	5	3	2	0.0	0.0	0	0	1	0	0	0
Sep 20	at NYJ	W	1/1	1	1	0	0.0	0.0	0	0	0	0	0	0
Sep 27	at NYG	W	_	_	IN	ACTI	VE (C	luad)	_	_	_	_	_	_
Oct 4	Phi	L	_	_	IN	ACTI	VE (C	luad)	_	_	_	_	_	_
Oct 11	Mia	L	1/0	6	4	2	0.0	0.0	0	0	0	0	0	0
Oct 18	LAR	W	1/1	7	7	0	0.0	0.0	0	0	0	0	0	0
Oct 25	at NE	W	1/1	6	3	3	1.0	8.0	0	0	0	0	0	0
Nov 1	at Sea	L	1/1	8	7	1	0.0	0.0	0	0	0	0	0	0
Nov 5	GB	L	1/1	8	4	4	0.0	0.0	0	0	0	0	0	0
Nov 15	at NO	L	1/1	11	7	4	0.0	0.0	0	0	0	0	0	0
Nov 29	at LAR	W	1/1	6	5	1	0.0	0.0	0	0	0	0	0	0
Dec 7	Buf	L	1/1	6	4	2	0.0	0.0	0	0	0	0	0	0
Dec 13	Was	L	1/1	7	6	1	0.0	0.0	0	0	0	0	0	0
Dec 20	at Dal	L	1/1	5	2	3	0.0	0.0	0	0	0	0	0	0
Dec 26	at Arz	W	1/1	7	6	1	0.0	0.0	0	0	0	0	0	0
Jan 3	Sea	L	_	_	IN	IACTI	VE (C	alf)	_	_	_	_	_	_
2 IATOT			12/11	92	50	24	1 0	9 0	n	Λ	4	n	Λ	Λ





JONAS GRIFFITH





6-4 × 250 × INDIANA STATE

1.27.97 × LOUISVILLE, KY × 1ST YEAR × ACQUIRED FA IN '20

GOLDMINE

• Griffith didn't begin playing football until his senior year at the Academy at Shawnee (Louisville, KY) HS, mainly due to the fact that he had been home-schooled the years prior. "I was home schooled all my life until senior year," said Griffith. "I chose Shawnee because we had just moved to the neighborhood and it was close and small." Starting in a new environment, Griffith was able to participate in football, something he always hoped to do. He began getting noticed by colleges around the country, and eventually accepted an offer to play for Indiana State. "I worked really, really hard," Griffith said. "My parents always told me that hard work pays off. It felt amazing."

2020 (INDIANAPOLIS/SAN FRANCISCO)

 Originally signed as an undrafted free agent with SF on 4/28. Later signed to Ind. practice squad on 10/7 and was released on 10/13.
 Signed to the 49ers practice squad on 10/21, where he spent the remainder of the season.

COLLEGE

Played in 44 games (34 starts) in five years (2015-19) at Indiana State and recorded 382 tackles, 50.0 TFLs, 14.0 sacks, 4 FFs, 3 FRs and 2 INTs. In 2019, named First-Team All-MVFC and earned MVFC Commissioner's Academic Excellence Award as well as MVFC Academic Honor Roll accolades. Started all 12 games and registered 106 tackles, 28.5 TFLs, 4.0 sacks, 1 FF and 1 FR. As a junior, earned First Team All-MVFC honors. Started all 11 games and recorded 132 tackles, 9.5 TFLS, 3.5 sacks, 1 FF, 1 FR and 1 INT. In 2017, started all 11 games and registered 107 tackles, 11 TFLs, 5.5 sacks, 1 FF and 1 FR. As a freshman, appeared in 10 games and recorded 37 tackles, 1.0 TFL, 1.0 sack, 1 FF and 1 INT. Redshirted in 2015.

GRIFFITH'S GOLDEN NUGGETS

In addition to playing football, he participated in basketball and track & field at Shawnee (Louisville, KY) HS, and earned all-state honors in track.

Also at Academy at Shawnee, participated in chess club and book club and played the piano in the school's band.

book club and played the plano in the school's band.

PERSONAL

- Attended Academy at Shawnee (Louisville, KY), where he recorded 6 rec. TDs, 1 TD on the ground and 2 INTs and 1 FR on defense as a senior.
- · Son of Gerry and Jannice Griffith.
- Majored in criminology and criminal justice at Indiana State.
- · Born Jonas Griffith (1/27/97) in Louisville, KY.

GRIFFITH'S CAREER STATISTICS

					TACKLES					II	NTERCEP	TIONS		F	UMBLES	3
YEAR	TEAM	<u>GP</u>	GS	<u>TOT</u>	<u>S0L</u>	AST	SACKS	YDS	INT	YDS	<u>LG</u>	<u>TD</u>	PD	FF	FR	YDS
2020	IND/SF	-	-	_	-	-PF	RACTICE SQI	JAD –	_	-	-	-	-	_	-	-
TOTALS		0	0	0	0	0	0.0	0.0	0	0	_	0	0	0	0	0

GRIFFITH'S TRANSACTIONS

Originally signed as an undrafted free agent by SF on 4/28/20...Waived by SF on 8/20/20...Signed to Ind. practice squad on 10/7/20...Released by Ind. on 10/13/20...Signed to SF practice squad on 10/21/20...Signed to Reserve/Future contract with SF on 1/4/21.





TIM HARRIS JR.





6-1 × 205 × VIRGINIA

7.31.95 * RICHMOND, VA * 2ND YEAR * ACQUIRED D-6C IN '19

GOLDMINE

- Harris is no stranger to adversity. As he began his high school career, Harris was described by his coach as "tall and lanky." Stu Brown, his coach at Varina High School, knew he had the skill and work ethic, but didn't know if he was strong enough. However, not everyone agreed with that assessment. Michael Robinson, current analyst on the NFL Network and draft pick of the 49ers, hosted a football camp at Varina, his former high school, when Tim was 15 years old. Richard Sherman was at the camp and immediately knew the impact Harris could have. "Richard Sherman looked at his body and the first thing he told Tim was, 'You've got an NFL body," Brown said. "He was telling him that at 15 years old." With that encouragement, Harris took off, training harder than he had before, garnering multiple scholarship offers.
- Participated in the 49ers Annual Community Day in 2019, helping pack more than 31,000 nutritious meals in collaboration with Feeding Children Anywhere.
 The meals, along with groceries and backpacks, were distributed to those most in need in East San Jose.



HARRIS' GOLDEN NUGGETS

Played alongside former Virginia teammate and current Dallas Cowboys CB Maurice Canady at Varina (Henrico, VA) HS.

Played both safety and cornerback at Varina.

GOLDMINE (CONTINUED)

Harris credits his family and friends for his motivation on and off
the football field. Particularly, Tim has a close relationship with his
dad, Tim Harris Sr. "Me and my dad have been close ever since I
was young. He taught me the steps of life, not just football, but life
after football. He continues to believe in me, and that's something
I can always appreciate that from him," said Harris. When it comes
to life after football, Harris has thought about coaching or potentially working in the FBI, anything where he can help others. "My
dad's best friend is an FBI agent and him hanging out at the house
and talking to him made me interested in that field."

HARRIS JR.'S CAREER STATISTICS

					TACKLES					ll ll	NTERCEP	TIONS		F	UMBLES	5
YEAR	TEAM	<u>GP</u>	<u>GS</u>	<u>TOT</u>	<u>SOL</u>	<u>AST</u>	SACKS	YDS	<u>INT</u>	YDS	<u>LG</u>	<u>TD</u>	<u>PD</u>	<u>FF</u>	FR	YDS
2019	SF	-	-	_	INJ	URED RES	ERVE (Groin)	-	_	-	-	-	-	_	-	_
2020	SF	2	0	0	0	0	0.0	0.0	0	0	_	0	0	0	0	0
TOTALS		2	0	0	0	0	0.0	0.0	0	0	-	0	0	0	0	0

PLAYOFFS

					TACKLES					II.	NTERCEP	TIONS		F	UMBLES	;
YEAR	TEAM	<u>GP</u>	<u>GS</u>	<u>TOT</u>	<u>SOL</u>	AST	SACKS	YDS	INT	YDS	<u>LG</u>	<u>TD</u>	<u>PD</u>	FF	FR	YDS
2019	SF	-	-	-	INJU	JRED RES	ERVE (Groin)	-	_	-	-	-	-	-	-	-
TOTALS		0	0	0	0	0	0.0	0.0	0	0	_	0	0	0	0	0

Milestones:

NFL Debut: vs. Buf. (12/7/20)

HARRIS JR.'S TRANSACTIONS

Originally the third of three 6th—round (198th overall) draft choices by SF in 2019...Placed on the Injured Reserve List on 8/26/19...Waived by SF on 9/5/20... Signed to SF practice squad on 9/6/20...Placed on the practice squad Injured Reserve List on 9/16/20...Restored to SF practice squad on 10/7/20...Activated from SF practice squad on 12/7/20...Reverted back to SF practice squad on 12/28/20...Signed to Reserve/Future contract with SF on 1/4/21.

23:



2020

- Spent the majority of the season on the team's practice squad.
 Went on to appear in 2 games.
- Made NFL debut vs. Buf. (12/7).

2019

 Placed on the Injured Reserve List on 8/26, where he spent the entire season.

COLLEGE

Appeared in 47 games (30 starts) in six years (2013-18) at Virginia and registered 119 tackles, 18 PDs, 6.5 TFLs, 4 INTs with 69 return yds. and 1 FR. As a senior in 2018, appeared in 13 games (8 starts) and registered 36 tackles, 4 PDs, 2 INTs and 1.5 TFLs. Appeared in 1 game (1 start), finishing with 1 tackle in 2017 before earning a medical hardship after suffering an injury in the season opener. Saw action in 2 games and recorded 3 tackles and 2 PDs before earning a medical hardship with an injury in 2016. Appeared in 10 games (9 starts) in 2015 and registered 34 tackles, 6 PDs, 3.0 TFLs and 1 INT. In 2014, saw action in 10 games (5 starts) and recorded 19 tackles, 4 PDs and 1 INT. In his first season at Virginia in 2013, played in 11 games (7 starts) and registered 26 tackles, 2 PDs and 1.0 TFL.

PERSONAL

- Attended Varina (Henrico, VA) HS where he earned All-Metro firstteam honors from the Richmond Times-Dispatch.
- · Played WR and DB at Varina.
- · Earned a degree in anthropology at Virginia.
- Born Timothy Harris Jr. (7/31/95) in Richmond, VA.

INJURY REPORT

2019: Placed on the Injured Reserve List on 8/26 with a groin injury.2020: Placed on the practice squad Injured Reserve List on 9/16 with a calf injury.

HARRIS JR.'S GAME-BY-GAME

2020														
Date	Орр	W/L	P/S	Tot	Sol	Ast	Sk	Yds	Int	Yds	PD	FF	FR	Yds
		SIC	GNED 1	TO SF	PR/	ACTI	CE S	AUQ	ON C	9/6				
Sep 13	Arz	L	_	-Pl	RACT	ICE	SQU	AD—	-	_	_	–	_	_
	PLACE	D ON	PRAC	TICE	SQU	AD I	NJU	red f	RESE	RVE	(Cali	f) ON	1 9/	16
Sep 20	at NYJ	W	-PR	ACTIO	CE SC	QUAE) INJ	URED	RES	ERVE	(Cal	lf)—	_	_
Sep 27	at NYG	W	-PR	ACTIO	CE SC	QUAE) INJ	URED	RES	ERVE	(Cal	lf)—	_	_
Oct 4	Phi	L	-PR	ACTIO	CE SC	QUAE) INJ	URED	RES	ERVE	(Cal	lf)—	_	_
		RE	STORE	D TO	SF	PRA	CTIC	E SQ	UAD	ON 1	0/7			
Oct 11	Mia	L	_	-PI	RACT	ICE	SQU	AD—	-	_	_	_	_	_
Oct 18	LAR	W	_	-PI	RACT	ICE	SQU	AD—	_	_	_	_	_	_
Oct 25	at NE	W	_	-Pl	RACT	ICE	SQU	AD—	_	_	_	_	_	_
Nov 1	at Sea	L	_	-Pl	RACT	ICE	SQU	AD—	-	_	_	_	_	_
Nov 5	GB	L	_	-Pl	RACT	ICE	SQU	AD—	_	_	_	_	_	_
Nov 15	at NO	L	_	-PI	RACT	ICE	SQU	AD-	_	_	_	_	_	_
Nov 29	at LAR	W	_	-Pl	RACT	ICE	SQU	AD-	_	_	_	_	_	_
		AC	TIVAT	ED FI	ROM	SF I	PRAC	CTICE	SQU	IAD 0	N 12	2/7		
Dec 7	Buf	L	1/0	0	0	0	0.0	0.0	0	0	0	0	0	0
		RE	VERTE	D BA	ICK 1	ΓO S	F PR	ACTI	CE S	QUAD	ON (12/	8	
Dec 13	Was	L	_	-PI	RACT	ICE	SQU	AD-	-	_	_	-	_	_
Dec 20	at Dal	L	_	-PI	RACT	ICE	SQU	AD-	_	_	_	_	_	_
		AC	TIVAT	ED FI	ROM	SF I	PRAC	CTICE	SQU	IAD 0	N 12	2/25	i	
Dec 26	at Arz	W	1/0	0	0	0	0.0	0.0	0	0	0	0	0	0
		RE	VERTE	D BA	CK 1	ΓO S	F PR	ACTI	CE S	QUAD	ON	12/	28	
Jan 3	Sea	L	_	-PI	RACT	ICE	SQU	AD-	-	_	_	–	_	
TOTALS			2/0	0	0	0	0.0	0.0	0	0	0	0	0	0





MARCELL HARRIS





6-0 × 215 × FLORIDA

6.9.94 × ORLANDO, FL × 4TH YEAR × ACQUIRED D-6 IN '18

GOLDMINE

- · The 49ers hosted the third annual Crucial Catch Fashion Show presented by Dignity Health in October of 2019, featuring cancer warriors representing all cancers as they modeled apparel donated by Levi's. Harris and his teammates were paired with each of the warriors to share their stories of strength and courage with the audience and walk the runway.
- Prior to Week 2's matchup in Cincinnati during the 2019 season, the 49ers spent time in Youngstown, OH, where they participated in the Community Blitz. Harris and some of his teammates joined the students at Williamson Elementary School to talk about inclusion and anti-bullying. The players spoke at an assembly before helping the kids write compliment cards and discuss how to be kind to one another.





Harris and his teammates surprised guests of the CityTeam Men's Program and House of Grace in November of 2018, at Levi's Stadium. The group believed they were just taking a tour of the stadium, but they were in fact joining the 49ers players for a night full of exciting events. The guests received a makeover and haircut, selected a new outfit from Dockers, snapped a new headshot and then shared a Thanksgiving dinner with the 49ers players.



HARRIS' GOLDEN NUGGETS

- Followed in his father's football career path, as Mike Harris played defensive back at the University of Florida for four vears (1994-97).
- In high school, Harris participated in Nike Football's "The Opening" series, which according to Nike is "the only national camp that offers athletes state-of-the-art education in both Nike Football Training and position-specific football from respected position coaches, while improving each player who attends, and does all of this free of cost to attendees."
- Harris grew up with former Gator teammates CB Duke Dawson, who was drafted in 2nd round of the 2018 NFL Draft by the New England Patriots, and S Keanu Neal, who was drafted in the first round of the 2016 NFL Draft by the Atlanta Falcons. All three played on the 7-on-7 team, the Rat Pak, that was coached by 8-year NFL veteran Keiwan Ratliff.

GOLDMINE (CONTINUED

- The 49ers and their families hosted 450 underserved boys and girls from the Bay Area for the first-ever 49ers Hope for the Holidays event. Each child had a once-in-alifetime experience traveling through Levi's Stadium and left with a brand new bike, helmet, lock, haircut, shoes, toys, glasses, backpack, dinner and more.
- The 49ers hosted a flag football clinic for local first re-



sponders and their children at the team facility in October of 2018. Harris and his teammates taught the children the fundamentals of the game before hitting the field for drills and games. The 100plus guests also had the opportunity to try on equipment and participate in a photoshoot.







GOLDMINE (CONTINUED)

Harris and his fellow rookies participated in the annual 49ers Mentorship Academy in September of 2018. The Mentorship Academy, partnering with USA Football, is a three-step program designed to provide high school football players with the opportunity to develop the skills necessary to succeed and be leaders on and off the field. The rookie class invited the high schoolers to the team facility, where they shared opinions and lessons over a meal and fun competitions.



Harris notes that his mother, Andrea Tate, is the most influencial
person in his life. He maintains that since an early age, she gave
him the best advice he has ever received, which is having the ability to believe in yourself and not quit something that you start.
"I've been through a lot of things, but it's about pushing through
and facing adversity," Harris said.

In October of 2019, Harris and his teammates spent time with fans and members of local Silicon Valley businesses to compete in a bowling tournament as the 49ers Foundation hosted the second annual 1st and Bowl Challenge. The funds raised at the event will support the charitable programs of the 49ers Foundation and benefit Bay Area youth.



HARRIS' CAREER STATISTICS

						TACKLES	3				II.	NTERCEP'	TIONS		F	UMBLES	;
YE/	<u> </u>	ГЕАМ	<u>GP</u>	GS	TOT	SOL	AST	SACKS	YDS	INT	YDS	<u>LG</u>	<u>TD</u>	<u>PD</u>	FF	FR	YDS
201	18 8	SF	8	5	31	22	9	0.0	0.0	0	0	_	0	0	0	0	0
201	19 8	SF	13	4	34	18	16	0.0	0.0	0	0	_	0	5	2	1	3
202	20 S	SF	16	4	29	23	6	0.0	0.0	0	0	-	0	3	2	1	0
TO	TALS		37	13	94	63	31	0.0	0.0	0	0	_	0	8	4	2	3

PLAYOFFS

					TACKLES					ll ll	NTERCEP	TIONS		F	UMBLES	}
YEAR	TEAM	<u>GP</u>	GS	TOT	SOL	AST	SACKS	YDS	<u>INT</u>	YDS	<u>LG</u>	TD	PD	FF	FR	YDS
2019	SF	3	0	0	0	0	0.0	0.0	0	0	_	0	0	0	0	0
TOTALS		3	0	0	0	0	0.0	0.0	0	0	_	0	0	0	0	0

Additional Statistics:

Special Teams Tackles – 21: 2018 (5); 2019 (7); 2020 (9) Special Teams Forced Fumbles – 1: 2019 (1) Special Teams Fumble Recoveries – 1: 2020 (1)

Milestones:

NFL Debut: vs. Oak. (11/1/18); **First Start:** at Sea. (12/2/18); **First FF:** Regular Season – at Bal. (12/1/19 – QB Lamar Jackson); **First FR:** Regular Season – at Bal. (12/1/19 – QB Lamar Jackson)

HARRIS' CAREER HIGHS

Total Tackles: Regular Season – 9 at Sea. (12/29/19) **Solo:** Regular Season – 6 (3 times) Last at Arz. (12/26/20) **Assists:** Regular Season – 4 (3 times) Last at Sea. (11/1/20) **Forced Fumbles:** Regular Season – 2 at NYG (9/27/20)

Fumble Recoveries: Regular Season – 1 (2 times) Last at NO (11/15/20)

Passes Defensed: Regular Season – 3 vs. Atl. (12/15/19)

HARRIS' TRANSACTIONS

Originally a 6th-round (184th overall) draft choice by SF in 2018...Placed on the Injured Reserve List on 9/3/18...Placed on the Injured Reserve/Designated for Return List on 10/17/18...Activated from the Injured Reserve List on 11/1/18...Waived by SF on 8/31/19...Signed to SF practice squad on 9/1/19...Promoted to SF active roster on 10/2/19...Signed a one-year contract extension through 2021 with SF on 3/5/21.

2021 MEDIA GUIDE

234



2020

- Appeared in all 16 games (4 starts) and recorded 29 tackles, 3 PDs, 2 FFs and 1 FR.
- Forced a Giants WR Damion Ratley fumble at NYG (9/27). In the same drive, he forced a Giants WR Darius Slayton fumble, the 1st time he has forced multiple fumbles in a game.
- Recovered a fumble by Saints QB Taysom Hill at NO (11/15), marking his first FR of the season and 2nd of his career. Also recovered a fumble by Saints WR Deonte Harris on special teams, marking his first career special teams FR.

2019

- Played in 13 games (4 starts) and registered single-season careerhighs in tackles (34), PDs (5), FFs (2) and FRs (1). Also appeared in all 3 postseason games.
- Forced a Browns WR Odell Beckham Jr. fumble on a punt return vs. Cle. (10/7), marking his first special teams FF.
- Forced and recovered a Ravens QB Lamar Jackson fumble at Bal. (12/1), marking the first FF and FR of his career.
- Registered 1 FF at NO (12/8), which marked his 2nd FF of the season.

2018

- After being activated from the Injured Reserve List on 11/1, appeared in 8 games (5 starts) and registered 31 tackles.
- Made his NFL debut vs. Oak. (11/1) and registered 2 tackles.
- Registered 4 tackles in his first career NFL start at Sea. (12/2).
- Notched a career-high 7 tackles and made a key 4th down stop in the 4th Qtr. vs. Den. (12/9).

COLLEGE

Played in 37 games (9 starts) in five years at Florida and registered 102 tackles, 4.0 TFLs, 1.0 sack, 2 INTs, 1 FF, 1 FR and 3 PDs. In 2016, was named to the SEC Academic Honor Roll. Played in 13 games (8 starts) and tallied 73 tackles, 4.0 TFLs, 1.0 sack, 2 INTs, 1 FF, 1 FR and 3 PDs. Also returned a FR for a TD on special teams. As a sophomore, played in 12 games (1 start) and notched 22 tackles. In 2014, played in all 12 games and recorded 7 tackles. Redshirted in 2013.

PERSONAL

- Attended Dr. Phillips (Orlando, FL) HS, where he registered 52 tackles and 8 PDs as a senior and was selected to the 2013 Under Armour All-American Game.
- His father, Mike Harris, played DB at the University of Florida from 1994-97.
- Born Marcell Harris (6/9/94) in Orlando, FL.
- Graduated from Florida with a bachelor's degree in african american studies.

INJURY REPORT

2018: Placed on the Injured Reserve List on 9/3 with a hamstring injury.





HARRIS' GAME-BY-GAME

2018														
Date	Орр	W/L	P/S	Tot	Sol	Ast	Sk	Yds	Int	Yds	PD	FF	FR	Yds
Sep 9	at Min	L		IN.	JURE	D RE	SER\	/E (Ha	amst	tring)				
Sep 16	Det	W		IN.	JURE	D RE	SER\	/E (Ha	amst	tring)				
Sep 23	at KC	L		IN.	JURE	D RE	SER\	/E (Ha	amst	tring)				
Sep 30	at LAC	L		IN.	JURE	D RE	SER\	/E (Ha	amst	tring)				
0ct 7	Arz	L		IN.	JURE	D RE	SER\	/E (Ha	amst	tring)				
Oct 15	at GB	L		IN.	JURE	D RE	SER\	/E (Ha	amst	tring)				
Oct 21	LAR	L		IN.	JURE	D RE	SER\	/E (Ha	amst	tring)				
Oct 28	at Arz	L		IN.	JURE	D RE	SER\	/E (Ha	amst	tring)				
	ACTIV	ATED	FROM	THE	INJU	IRED	RES	ERVE	ELIS	T ON	11/	1		
Nov 1	0ak	W	1/0	2	2	0	0.0	0.0	0	0	0	0	0	0
Nov 12	NYG	L	1/0	0	0	0	0.0	0.0	0	0	0	0	0	0
Nov 25	at TB	L	1/0	1	1	0	0.0	0.0	0	0	0	0	0	0
Dec 2	at Sea	L	1/1	4	2	2	0.0	0.0	0	0	0	0	0	0
Dec 9	Den	W	1/1	7	5	2	0.0	0.0	0	0	0	0	0	0
Dec 16	Sea	W	1/1	6	6	0	0.0	0.0	0	0	0	0	0	0
Dec 23	Chi	L	1/1	5	4	1	0.0	0.0	0	0	0	0	0	0
Dec 30	at LAR	L	1/1	6	2	4	0.0	0.0	0	0	0	0	0	0
TOTALS			8/5	31	22	9	0.0	0.0	0	0	0	0	0	0

2020														
Date	Орр	W/L	P/S	Tot	Sol	Ast	Sk	Yds	Int	Yds	PD	FF	FR	Yds
Sep 13	Arz	L	1/0	0	0	0	0.0	0.0	0	0	0	0	0	0
Sep 20	at NYJ	W	1/0	1	1	0	0.0	0.0	0	0	0	0	0	0
Sep 27	at NYG	W	1/0	2	2	0	0.0	0.0	0	0	1	2	0	0
Oct 4	Phi	L	1/0	0	0	0	0.0	0.0	0	0	0	0	0	0
Oct 11	Mia	L	1/0	0	0	0	0.0	0.0	0	0	0	0	0	0
Oct 18	LAR	W	1/0	2	2	0	0.0	0.0	0	0	1	0	0	0
Oct 25	at NE	W	1/1	5	5	0	0.0	0.0	0	0	0	0	0	0
Nov 1	at Sea	L	1/1	5	1	4	0.0	0.0	0	0	1	0	0	0
Nov 5	GB	L	1/0	5	4	1	0.0	0.0	0	0	0	0	0	0
Nov 15	at NO	L	1/1	0	0	0	0.0	0.0	0	0	0	0	1	0
Nov 29	at LAR	W	1/0	2	2	0	0.0	0.0	0	0	0	0	0	0
Dec 7	Buf	L	1/0	0	0	0	0.0	0.0	0	0	0	0	0	0
Dec 13	Was	L	1/0	0	0	0	0.0	0.0	0	0	0	0	0	0
Dec 20	at Dal	L	1/0	0	0	0	0.0	0.0	0	0	0	0	0	0
Dec 26	at Arz	W	1/1	7	6	1	0.0	0.0	0	0	0	0	0	0
Jan 3	Sea	L	1/0	0	0	0	0.0	0.0	0	0	0	0	0	0
TOTALS			16/4	29	23	6	0.0	0.0	0	0	3	2	1	0

2019

Date	Орр	W/L	P/S	Tot	Sol	Ast	Sk	Yds	Int	Yds	PD	FF	FR	<u>Yds</u>
		SI	GNED	TO SI	F PR/	ACTI	CE S	QUAD	ON	9/1				
Sep 8	at TB	W	_	F	PRAC	TICE	SQU	AD	_	_	_		_	_
Sep 15	at Cin	W	_		PRAC	TICE	SQU	AD	_	_	_		_	_
Sep 22	Pit	W	_	-	PRAC	TICE	SQU	AD	_	_	_		_	_
		PR	OMOT	ED T	0 SF	ACT	IVE F	ROST	ER C	N 10	/2			
Oct 7	Cle	W	1/0	0	0	0	0.0	0.0	0	0	0	0	0	0
Oct 13	at LAR	W	1/0	0	0	0	0.0	0.0	0	0	0	0	0	0
Oct 20	at Was	W	1/0	0	0	0	0.0	0.0	0	0	0	0	0	0
Oct 27	Car	W	1/0	0	0	0	0.0	0.0	0	0	0	0	0	0
Oct 31	at Arz	W	1/0	0	0	0	0.0	0.0	0	0	0	0	0	0
Nov 11	Sea	L	1/0	0	0	0	0.0	0.0	0	0	0	0	0	0
Nov 17	Arz	W	1/0	0	0	0	0.0	0.0	0	0	0	0	0	0
Nov 24	GB	W	1/0	2	1	1	0.0	0.0	0	0	0	0	0	0
Dec 1	at Bal	L	1/0	4	1	3	0.0	0.0	0	0	0	1	1	3
Dec 8	at NO	W	1/1	6	2	4	0.0	0.0	0	0	1	1	0	0
Dec 15	Atl	L	1/1	6	4	2	0.0	0.0	0	0	3	0	0	0
Dec 21	LAR	W	1/1	7	4	3	0.0	0.0	0	0	0	0	0	0
Dec 29	at Sea	W	1/1	9	6	3	0.0	0.0	0	0	1	0	0	0
TOTALS			13/4	34	18	16	0.0	0.0	0	0	5	2	1	3

2019 Postseason

Date	Opp	W/L	P/S	Tot	Sol	Ast	Sk	Yds	Int	Yds	PD	FF	FR	Yds
Jan 11	Min	W	1/0	0	0	0	0.0	0.0	0	0	0	0	0	0
Jan 19	GB	W	1/0	0	0	0	0.0	0.0	0	0	0	0	0	0
Feb 2	at KC	L	1/0	0	0	0	0.0	0.0	0	0	0	0	0	0
TOTALS			3/0	0	0	0	0.0	0.0	0	0	0	0	0	0







Jamycal Hasty





5-8 × 205 × BAYLOR

9.12.96 × LONGVIEW, TX × 2ND YEAR × ACQUIRED FAIN '20

GOLDMINE

· At the 2020 NFL Combine, Hasty joined Uplifting Athletes to give back by raising funds and awareness in support of the Rare Disease Community. Hasty participated in Reps For Rare Diseases, which has been used as a way for athletes to give back as supporters pledge money for each rep at the combine. Since its inception in 2015, more than 100 players have participated in this campaign through either the NFL Combine or NFL Pro Day workouts. Together, athletes from Baylor raised over \$3,000 for charity.



HASTY'S GOLDEN NUGGETS

First name is pronounced juh-MY-kuhl.

Also played basketball and participated in track & field at Longview (TX) HS.



					R	USHING				R	ECEIVING		
YEAR	TEAM	<u>GP</u>	GS	ATT	<u>YDS</u>	<u>AVG</u>	<u>LG</u>	<u>TD</u>	<u>NO</u>	<u>YDS</u>	<u>AVG</u>	<u>LG</u>	<u>TD</u>
2020	SF	8	0	39	148	3.8	20	1	7	33	4.7	16	0
TOTALS		8	0	39	148	3.8	20	1	7	33	4.7	16	0

Additional Statistics:

Special Teams Tackles - 2: 2020 (2) Fumbles-Lost - 1-0: 2020 (1-0) Kick Returns - 3: 2020 (3) Kick Return Yards - 57: 2020 (57)

Milestones:

NFL Debut: at NYG (9/27/20); First Reception: at NYG (9/27/20 - 9-yd. pass from QB Nick Mullens); First Rushing TD: at Sea (11/1/20)

HASTY'S CAREER HIGHS

Rushes: 12 at Sea. (11/1/20) **Rushing Yards:** 57 at NE (10/25/20) **Long Rush:** 20 at NE (10/25/20) **Rushing TDs:** 1 at Sea. (11/1/20)

Receptions: 1 (2 times) Last at NE (10/25/20)

Receiving Yards: 16 at NE (10/25/20) **Long Reception:** 16 at NE (10/25/20) Kickoff Returns: 2 at Sea. (11/1/20) Kickoff Return Yards: 36 at Sea. (11/1/20) Long Kickoff Return: 21 vs. GB (11/5/20)

HASTY'S TRANSACTIONS

Originally signed as an undrafted free agent by SF on 4/28/20...Waived by SF on 9/5/20...Signed to SF practice squad on 9/6/20...Activated from SF practice squad on 9/26/20...Reverted back to SF practice squad on 9/28/20...Promoted to SF active roster on 10/3/20...Placed on the Injured Reserve List on 11/17/20.



\times \times \times \times

2020

- Appeared in 8 games and recorded 39 carries for 148 yds. and 1 TD to go along with 7 recepts. for 33 yds.
- Rushed for 29 yds. and the 1st rushing TD of his career at Sea. (11/1).

COLLEGE

Appeared in 45 games (16 starts) and registered 386 carries for 1,998 yds. and 15 TDs. Also notched 79 recepts. for 485 yds. and 1 TD and recorded 16 KORs for 333 yds. on special teams. In 2019, played in 14 games (3 starts) and rushed for 627 yds. and 7 TDs on 109 carries. Added 25 recepts. for 184 yds. and 6 KORs for 118 yds. As a junior, appeared in 11 games (10 starts) and notched 82 carries for 434 yds. for 4 TDs. Added 26 recepts. for 170 yds. and 1 TD. In 2017, played in 8 games (3 starts) and recorded 314 yds. and 1 TD on 76 carries. Added 25 recepts. for 105 yds. and recorded 2 KORs for 55 yds. As a freshman, appeared in 12 games and registered 623 yds. and 3 TDs on 119 carries while also notching 3 recepts. for 26 yds. and 8 KORs for 160 yds. Redshirted in 2015.

PERSONAL

- Attended Longview (TX) HS where he rushed for 1,178 yds. and 13 TDs in his final two seasons.
- · Son of Mike Hasty and Carol Campbell-Hasty
- Earned a degree in health, kinesiology and leisure studies at Baylor
- Born JaMycal Hasty (9/12/96) in Longview, TX.

INJURY REPORT

2020: Placed on the Injured Reserve List on 11/17 with a collarbone injury.







JOSH HOKIT






6-1 × 225 × FRESNO STATE

11.12.97 × CLOVIS, CA × 2ND YEAR × ACQUIRED FA IN '20

GOLDMINE

 Hokit originally accepted a wrestling scholarship to Drexel University out of high school, but the lack of a football program for the Dragons led him to accept the chance to become a two-sport star at Fresno State as a walk-on where he went on to be an All-American Wrestler. Hokit's background in wrestling has sparked enthusiasm in mixed martial arts, which has been in consideration as a career option after he's done with football.



HOKIT'S GOLDEN NUGGET

Became Fresno State's first All-American wrestler in 16 years.

Brother, Isaiah, signed a contract with the Bellator professional MMA circuit and competes in the lightweight division.



- Attended Clovis (CA) HS where he rushed for 820 yds. and 8 TDs and notched 125 tackles at LB as a senior. Named Fresno Bee Athlete of the Year.
- Son of Cristina and Seth Hokit
- Majored in political science at Fresno State.
- Born Josh Hokit (11/12/97) in Clovis, CA.

2020

Spent the majority of the season on the team's practice squad after signing as an undrafted free agent on 4/28.

COLLEGE

Appeared in 51 games (8 starts) in four years (2016-19) at Fresno State and rushed for 805 yds. and 17 TDs on 303 carries. Also tallied 25 recepts. for 153 yds. and 1 TD. In 2019, appeared in 12 games (1 start) and recorded 75 carries for 287 yds. and 9 TDs. Added 17 recepts. for 97 yds. and 1 TD. As a junior, appeared in 13 games (1 start) and registered 73 carries for 260 yds. and 1 TD and 8 recepts. for 56 yds. In 2017, played in all 14 games (4 starts) and recorded 128 rushes for 583 yds. and led the team with 7 TDs on the ground. As a freshman, appeared in all 12 games (2 starts) and contributed as a FB, RB and LB. Recorded 27 carries for 130 yds. Added 7 tackles at LB and earned Academic All-Mountain West honors.

PERSONAL

					HOKIT'S CAR	FFR ST	ATISTIC	5				
					HOMIT 5 CAN							
					RUSHING				R	ECEIVING		
YEAR	TEAM	<u>GP</u>	GS	ATT	YDS AV	<u>G</u> <u>LG</u>	<u>TD</u>	NO	YDS	<u>AVG</u>	<u>LG</u>	<u>TD</u>
2020	SF	-	-	_	-PRACTICE SO	QUAD —	_	_	_	_	-	_
TOTALS		0	0	0	0		0	0	0	_	_	0
					HOKIT'S T	RANSAC	TIONS					

Originally signed as an undrafted free agent by SF on 4/28/20...Waived by SF on 9/5/20...Signed to SF practice squad on 9/6/20...Released by SF on 12/23/20... Signed to SF practice squad on 12/28/20...Signed to Reserve/Future contract with SF on 1/4/21.







JALEN HURD





6-5 × 230 × BAYLOR

1.23.96 * HENDERSONVILLE, TN * 3RD YEAR * ACQUIRED D-3 IN '19

GOLDMINE

 Participated in the 49ers Annual Community Day, helping pack more than 31,000 nutritious meals in collaboration with Feeding Children Anywhere. The meals, along with groceries and backpacks, were distributed to those most in need in East San Jose.



HURD'S GOLDEN NUGGETS

- As a running back at Tennessee, was teammates with New Orleans Saints RB Alvin Kamara, and the duo was nicknamed "thunder and lightning."
- Named Big 12 Offensive Newcomer of the Year in 2018 after transferring to Baylor.
- In August of 2015, had his jersey retired at Beech (Henderson-ville, TN) HS, just two years following his senior season with the school in 2013.
- Is one of four players since 2004 to register 2,800-or-more rush yards and 1,400-or-more receieving yards in his FBS career, joining Oklahoma RB DeMarco Murray, West Virgina RB Charles Sims and Southern Mississippi RB Ito Smith.

					HURD'S	CAREE	R STAT	TISTICS					
					R	ECEIVING				R	USHING		
YEAR	TEAM	<u>GP</u>	GS	NO	YDS	AVG	<u>LG</u>	<u>TD</u>	ATT	YDS	AVG	<u>LG</u>	<u>TD</u>
2019	SF	0	0	0	0	_	_	0	0	0	-	_	0
2020	SF	_	_	_	INJU	RED RESERV	E (Knee)	_	_	_	_	_	_
TOTALS		0	0	0	0	-	_	0	0	0	-	-	0
PLAYOFFS	S												
					R	ECEIVING				R	USHING		
YEAR	TEAM	<u>GP</u>	<u>GS</u>	NO	YDS	AVG	<u>LG</u>	<u>TD</u>	ATT	YDS	AVG	<u>LG</u>	TD
2019	SF	_	-	_	INJU	RED RESERV	E (Back)	_	_	_	_	_	_
TOTALS		0	0	0	0	-	-	0	0	0	-	-	0

HURD'S TRANSACTIONS

Originally a 3rd-round (67th overall) draft choice by SF in 2019...Placed on the Injured Reserve List on 10/3/19...Placed on the Injured Reserve List on 8/20/20.









2020

Placed on the Injured Reserve List on 8/20 where he spent the entire season.

2019

 Inactive for 3 games before being placed on the Injured Reserve List on 10/3 with a back injury.

COLLEGE

Played one season (2018) with Baylor after transferring from Tennessee, where he played from 2014-16. At Baylor in 2018, named Big 12 Offensive Newcomer of the Year after appearing in 12 games (11 starts) and registering 69 recepts. for 946 yds. and 4 TDs. Also registered 48 rushing atts. for 209 yds. and 3 TDs. Started all 7 games in which he appeared in at RB as a junior at Tennessee in 2016, registering 122 carries for 451 yds. and 3 TDs. Added 10 recepts. for 81 yds. As a sophomore in 2015, started all 13 games and rushed for 1,288 yds. and 12 TDs on 277 atts., while adding 22 recepts. for 190 yds. and 2 TDs. In 2014, appeared in 13 games (9 starts) and rushed 190 times for a team-high 899 rushing yds. and 5 TDs.

PERSONAL

- Attended Beech (Hendersonville, TN) HS where he was named Tennessee State Mr. Football in 2012
- As junior in 2012, ran for a Tennessee state-record 3,357 yds. and 43 touchdowns.
- · Majored in health, kinesiology and leisure studies.
- Born Jalen Hurd (1/23/96) in Hendersonville, TN.

INJURY REPORT

2019: Inactive for 3 games [at TB (9/8), at Cin. (9/15), vs. Pit. (9/22)] with a back injury and placed on the Injured Reserve List on 10/3 with a back injury.

2020: Placed on the Injured Reserve List on 8/20 with a knee injury.

		HU	RD'S	GAM	E-BY-GA	ME		
2019 Date	Орр	W/L	P/S	Rec	Yds	Avg	Lg	TD
Sep 8	at TB	W	_	– IN	ACTIVE (Back)	_	_	_
Sep 15	at Cin	W	_	– IN	ACTIVE (Back)	_	_	_
Sep 22	Pit	W	_	– IN	ACTIVE (Back)	_	_	_
•		PL	ACED C	N INJUR	ED RESERVÉ	(Back) (N 10/3	
TOTALS			0/0	0	0		_	0





MAURICE HURST





6-2 × 291 × MICHIGAN

5.9.95 × WESTWOOD, MA × 4TH YEAR × ACQUIRED FA IN '21

GOLDMINE

- · While attending Michigan, Hurst took to Uber driving to supplement his scholarship and earn money. He quickly became the self-proclaimed 'Best Uber Driver in Ann Arbor.' Growing up with a single mother who worked multiple jobs, Hurst learned the values of hardwork and dedication from a young age. His mother, Nicole, worked tirelessly to support his goals of becoming a professional football player. Hurst brings the same energy he does on Sundays to everything he does, which also led to his 4.98 Uber rating and over 82 five-star ratings. Hurst continued to drive throughout the early days of his NFL playing career.
 - 87

 State Name

 Agent Check out feedback from riders and learn for the substance of the conflict of the completing more trips

 Driving Style Distributed

 See your driving style profile after completing more trips

 Driving Rewards

 Earn and entity reveards. Both on and off the road.
- After reading about the hurricane devastation and distress caused in Nicaragua in 2020, Hurst lent a hand by donating food, health supplies and mattresses to 500 families affected by the storms near the Pacific coast. On November 17 of 2020, Hurst reached out to his friend and Nicaragua native, Oakland resident and logtime Raiders fan Abdel Zaharn to organize a food and supply drive. "To be able to help, that's the greatest thing in the world," Hurst said. "For me, that's part of who I am. I'm someone who wants to give back whatever ways I can and pass on some goodwill and good faith. I hope that others do the same and carry on and just be a never-ending chain."

HURST'S GOLDEN NUGGETS

- Nickname is 'Mo.'
- Father, Maurice Hurst Sr., was a CB for the New England Patriots from 1989-95.
- An avid travler, has traveled to Israel, Italy, Ireland and England throughout his life.
- Raised thousands of dollars for the ChadTough Foundation by dying his hair orange in 2017 to honor former Michigan coach Lloyd Carr's son, Chad, who died at the age of five with a rare form of cancer.

GOLDMINE (CONTINUED)

• In the summer of 2016, Hurst took part in a summer abroad program ran by Michigan's Center for Global and Intercultural Study and PeacePlayers International, a company that aims to unify communities in conflict through sport. Hurst traveled to Israel for 16 days nad worked with Israeli and Palestinian youth ranging in ages from six through 15. "We were trying to bring together the kids in Israel through sport," Hurst said. "We talked about the history of Israel and the conflict that's going on and how it can be resolved through sport. PeacePlayers International brought the Israeli and Palestinian kids together."



- x x x x x

HURST'S CAREER STATISTICS

					TACKLES	8				II	NTERCEP'	TIONS		F	UMBLES	3
YEAR	TEAM	<u>GP</u>	GS	<u>TOT</u>	SOL	AST	SACKS	YDS	INT	YDS	<u>LG</u>	TD	<u>PD</u>	FF	FR	YDS
2018	OAK	13	10	31	26	5	4.0	18.0	0	0	-	0	3	1	0	0
2019	OAK	16	4	18	11	7	3.5	39.5	1	55	55	0	3	0	2	2
2020	LV	11	3	27	14	13	0.5	5.0	0	0	-	0	1	0	0	0
TOTALS		40	17	76	51	25	8.0	62.5	1	55	55	0	7	1	2	2

Milestones:

NFL Debut: vs. LAR (9/10/18); First Start: at Den. (9/16/18); First FF: Regular Season – vs. Cle. (9/30/18); First FR: Regular Season – vs. Det. (11/3/19); First Sack: Regular Season – at Den. (9/16/18 – QB Case Keenum); First Multi–Sack Game: Regular Season – vs. Chi. (10/6/19 – 2.0; QB Chase Daniel); (First INT: Regular Season – vs. Ten. (12/8/19)

HURST'S CAREER MULTI-SACK GAMES (3)

Date	0pp	Sacks	Yds	QB
10/6/19	vs. Chi.	2.0	24	Chase Daniel (2.0)

HURST'S CAREER HIGHS

Total Tackles: 6 at NE (9/27/20) **Solo:** 5 (2 times) Last at NE (9/27/20) **Assists:** 3 at Min. (9/22/19)

Passes Defensed: 1 (7 times) Last vs. Buf. (10/4/20) Fumble Recoveries: 1 (2 times) Last vs. Cin. (11/17/19)

Sacks: 2 vs. Chi. (10/6/19) Interceptions: 1 vs. Ten. (12/8/19) Interception Yards: 55 vs. Ten. (12/8/19) Long Interception Return: 55 vs. Ten. (12/8/19)

HURST'S TRANSACTIONS

Originally a 5th-round (140th overall) draft choice by Oak. in 2018...Placed on the Reserve/COVID-19 List 10/6/20...Activated from the Reserve/COVID-19 List on 10/19/20...Waived by LV on 4/15/21...Signed with SF on a one-year deal on 4/23/21.



 $\times \times \times \times \times$

2020 (LAS VEGAS)

- Appeared in 11 games (3 starts) and registered 27 tackles, 1 PD and 0.5 sack.
- Recorded 3 tackles and 0.5 sack of Panthers QB Teddy Bridgewater for a 5-yd. loss in the season opener at Car. (9/13).
- Tallied a season-high 6 tackles at NE (9/27).
- · Added 1 PD and 2 tackles vs. Buf. (10/4).

2019 (OAKLAND)

- Appeared in all 16 games (4 starts) for the first time in his career and recorded 18 tackles, 3.5 sacks, 3 PDs, 2 FRs and 1 INT.
- Registered a season-high 4 tackles to go along with 1 PD at Min. (9/22).
- Notched 2.0 sacks of Bears QB Chase Daniel vs. Chi. (10/6), marking his 1st-career multi-sack game.
- Recovered a Lions QB Matthew Stafford fumble vs. Det. (11/3), the 1st FR of his career.
- Registered 0.5 sack of Chargers QB Philip Rivers vs. LAC (11/7).
- Brought down Chiefs QB Patrick Mahomes for a 12-yd. loss at KC (12/1).
- Picked up his 1st-career INT, returning a Titans QB Ryan Tannehill pass for 55 yds. vs. Ten. (12/8).

2018 (OAKLAND)

- Appeared in 13 games (10 starts) and registered 31 tackles, 4.0 sacks, 3 PDs and 1 FF.
- In his first career start at Den. (9/16), brought down Broncos QB Case Keenum for the 1st sack of his career.
- Recorded 4 tackles, 1.0 sack, 1 FF and 1 PD vs. Cle. (9/30). Joined DL Maxx Crosby as the only 2 Raiders rookies to record at least 1.0 sack. 1 FF and 1 PD in a game.
- Brought down Chargers QB Philip Rivers for a 1-yd. sack vs. LAC (11/11).
- Registered an 8-yd. sack of Cardinals QB Josh Rosen at Arz. (11/18), adding 1.0 sack in back-to-back weeks for the 1st time in his career.

COLLEGE

Appeared in 46 games (17 starts) in five years (2013-17) at Michigan and totaled 130 tackles, 32.5 TFLs, 12.5 sacks, 3 PDs, 2 FFs, and 1 FR. Played in all 13 games as a fifth-year senior in 2017 and recorded 61 tackles, 14.5 TFLs, 5.0 sacks, 2 PDs and 1 FF, earning First-Team All-Big Ten honors. Appeared in all 12 games in 2016 and finished with 34 tackles, 11.5 TFLs, 4.5 sacks, 1 PD, 1 FF and 1 FR. In 2015, played in 13 games and recorded 35 tackles, 6.5 TFLs and 3.0 sacks. Appeared in 7 games in 2014 and registered 3 tackles and 1 TFL. Did not see game action as a freshman in 2013.

PERSONAL

- Attended Xaverian Brothers (Westwood, MA) HS and registered 61 tackles, 13.5 TFLs, 9.0 sacks and 4 FFs as a junior while being named to the Massachusetts High School Football Coaches Association All-State team two times (2011-12).
- · Son of Nicole Page and Maurice Hurst.
- Born Maurice Roy Hurst Jr. (5/9/95) in Canton, MA.

INJURY REPORT

2018: Inactive vs. Pit. (12/9) with an ankle injury. Inactive vs. Den. (12/24) with an ankle/knee injury and at KC (12/30) with an ankle injury.

2020: Inactive at Den. (1/3/21) with a calf injury.



HURST'S GAME-BY-GAME

2018 (0:	akland)													
Date	Opp '	W/L	P/S	Tot	Sol	Ast	Sk	Yds	Int	Yds	PD	FF	FR	Yds
Sep 10	LAR	L	1/0	3	3	0	0.0	0.0	0	0	0	0	0	0
Sep 16	at Den	L	1/1	1	1	0	1.0	5.0	0	0	0	0	0	0
Sep 23	at Mia	L	1/1	1	1	0	0.0	0.0	0	0	0	0	0	0
Sep 30	Cle	W	1/1	4	2	2	1.0	4.0	0	0	1	1	0	0
Oct 7	at LAC	L	1/1	2	2	0	0.0	0.0	0	0	1	0	0	0
Oct 14	Sea	L	1/1	1	1	0	0.0	0.0	0	0	1	0	0	0
Oct 28	Ind	L	1/1	2	2	0	0.0	0.0	0	0	0	0	0	0
Nov 1	at SF	L	1/1	3	3	0	0.0	0.0	0	0	0	0	0	0
Nov 11	LAC	L	1/1	4	4	0	1.0	1.0	0	0	0	0	0	0
Nov 18	at Arz	W	1/1	5	5	0	1.0	8.0	0	0	0	0	0	0
Nov 25	at Bal	L	1/1	1	0	1	0.0	0.0	0	0	0	0	0	0
Dec 2	KC	L	1/0	1	0	1	0.0	0.0	0	0	0	0	0	0
Dec 9	Pit	W	_	-IN	IACTI	VE (Ankle) –	_	_	_	_	_	_
Dec 16	at Cin	L	1/0	3	2	1	0.0	0.0	0	0	0	0	0	0
Dec 24	Den	W	_	-IN	IACTI	VE (4nkle	/Kne	e)—	_	_	_	_	_
Dec 30	at KC	L	_	-IN	IACTI	VE (<u> Ankle</u>) —		_	_	_	_	
TOTALS			13/10	31	26	5	4.0	18.0	0	0	3	1	0	0

2019 (Oakland)	2019 ((Oakland)
----------------	--------	-----------

Date `	Opp ´	W/L	P/S	Tot	Sol	Ast	Sk	Yds	Int	Yds	PD	FF	FR	Yds
Sep 9	Den	W	1/1	3	2	1	0.0	0.0	0	0	0	0	0	0
Sep 15	KC	L	1/1	1	1	0	0.0	0.0	0	0	0	0	0	0
Sep 22	at Min	L	1/0	4	1	3	0.0	0.0	0	0	1	0	0	0
Sep 29	at Ind	W	1/0	0	0	0	0.0	0.0	0	0	0	0	0	0
Oct 6	Chi	W	1/0	2	2	0	2.0	24.0	0	0	0	0	0	0
Oct 20	at GB	L	1/0	0	0	0	0.0	0.0	0	0	0	0	0	0
Oct 27	at Hou	L	1/0	0	0	0	0.0	0.0	0	0	0	0	0	0
Nov 3	Det	W	1/0	0	0	0	0.0	0.0	0	0	0	0	1	0
Nov 7	LAC	W	1/0	2	1	1	0.5	3.5	0	0	0	0	0	0
Nov 17	Cin	W	1/0	1	1	0	0.0	0.0	0	0	0	0	1	0
Nov 24	at NYJ	L	1/0	1	0	1	0.0	0.0	0	0	0	0	0	0
Dec 1	at KC	L	1/0	1	1	0	1.0	12.0	0	0	0	0	0	0
Dec 8	Ten	L	1/0	0	0	0	0.0	0.0	1	55	1	0	0	0
Dec 15	Jax	L	1/0	1	0	1	0.0	0.0	0	0	1	0	0	0
Dec 22	at LAC	W	1/1	0	0	0	0.0	0.0	0	0	0	0	0	0
Dec 29	at Den	L	1/1	2	2	0	0.0	0.0	0	0	0	0	0	0
TOTALS			16/4	18	11	7	3.5	39.5	1	55	3	0	2	0

2020 (La	as Vega	s)												
Date `	Opp	Ŵ/L	P/S	Tot	Sol	Ast	Sk	Yds	Int	Yds	PD	FF	FR	Yds
Sep 13	at Car	W	1/0	3	1	2	0.5	5.0	0	0	0	0	0	0
Sep 21	NO	W	1/0	2	1	1	0.0	0.0	0	0	0	0	0	0
Sep 27	at NE	L	1/0	6	5	1	0.0	0.0	0	0	0	0	0	0
Oct 4	Buf	L	1/0	2	1	1	0.0	0.0	0	0	1	0	0	0
		- 1	PLACE	D ON	RES	ERV	E/C0	VID-	19 ()N 10	/6			
Oct 11	at KC	W	_	-R	ESEF	RVE/C	OVID	-19	-	_	_	_	_	_
			ACTIV	ATED	FR ₀	M RI	ESER	VE/C	OVII) – 19	ON	10/1	19	
Oct 25	TB	L	1/0	0	0	0	0.0	0.0	0	0	0	0	0	0
Nov 1	at Cle	W	1/0	0	0	0	0.0	0.0	0	0	0	0	0	0
Nov 8	at LAC	W	_	_	IN	ACTI	VE	_	_	_	_	-	_	_
Nov 15	Den	W	_	_	IN	ACTI	VE	_	_	_	_	-	_	_
Nov 22	KC	L	_	_	IN	ACTI	VE	_	_	_	_	_	_	_
Nov 29	at Atl	L	1/0	3	2	1	0.0	0.0	0	0	0	0	0	0
Dec 6	at NYJ	W	1/0	3	1	2	0.0	0.0	0	0	0	0	0	0
Dec 13	Ind	L	1/1	3	1	2	0.0	0.0	0	0	0	0	0	0
Dec 17	LAC	L	1/1	3	1	2	0.0	0.0	0	0	0	0	0	0
Dec 26	Mia	L	1/1	2	1	1	0.0	0.0	0	0	0	0	0	0
Jan 3	at Den	W	_	-IN	IACT	IVE (Calf)	_	_	_	_	_	_	_
TOTALS			11/3	27	14	13	0.5	5	0	0	1	0	0	0





RICHIE JAMES





AWARDS & HONORS

2018: PFWA All-NFC Team (KR), ESPN All-Rookie Team (KR)

GOLDMINE

• NFL players had the opportunity to participate in the NFL's annual My Cause, My Cleats campaign during Week 14 of the 2019 season. James and his teammates represented their respective causes with custom-designed cleats in an effort to raise awareness and funding. James represented the Special Olympics Northern California, and said, "I play for athletes to feel included and part of a community." Special Olympics Northern California enriches the lives of more than 23,925 children and adults with intellectual disabilities and their communities in Northern California through sports, education, and athlete health.



JAMES' GOLDEN NUGGETS

- Finished his collegiate career as Middle Tennessee State's alltime leader in recepts. (244), rec. yds. (3,261) and TD recepts. (23).
- On November 26, 2016, James became the sixth player in NCAA FBS history to have 200 yds. rushing and 100 rec. yds. in a game with 207 rushing yds. and 120 rec. yds. vs. Florida Atlantic.

GOLDMINE (CONTINUED)

- · In October of 2019, James and his teammates spent time with fans and members of local Silicon Valley businesses to compete in a bowling tournament as the 49ers Foundation hosted the second annual 1st and Bowl Challenge. The funds raised at the event will support the charitable programs of the 49ers Foundation and benefit Bay Area youth.
- · As a youth in Sarasota, FL, James faced a handful of hurdles growing up in a rough environment. James notes



that while a majority of his classmates took a different route than he did, he was able to make it out of his tough surroundings by taking the more positive route and maintaining his focus on his craft. "I've always had that independent mindset," James said. "I've learned from being out on the streets, and what you really should be doing."



JAMES' CAREER STATISTICS																
					RE	CEIVING			RUSHING							
YEAR	TEAM	<u>GP</u>	GS	NO NO	YDS	AVG	<u>LG</u>	<u>TD</u>	ATT	YDS	AVG	<u>LG</u>	TD 0			
2018	SF	13	2	8	126	15.8	53	1	0	0	-	-	0			
2019	SF	16	1	6	165	27.5	57	1	2	-1	-0.5	-1	0			
2020	SF	11	7	23	394	17.1	47	1	0	0	_	_	0			
TOTALS		40	10	37	685	18.5	57	3	2	-1	-0.5	-1	0			
PLAYOFFS	S															
					RE	CEIVING				RI	JSHING					
YEAR	TEAM	<u>GP</u>	<u>GS</u>	NO NO	YDS	<u>AVG</u>	<u>LG</u>	<u>TD</u>	<u>ATT</u>	YDS	<u>AVG</u>	<u>LG</u>	TD 0			
2019	SF	3	0	0	0	-	-	0	0	0	-	-	0			
TOTALS		3	0	0	0	-	-	0	0	0	-	-	0			
				k	(ICKOFF RETU	JRNS				PUNT R	RETURNS					
YEAR	TEAM	1	<u>NO</u>	YDS	<u>AVG</u>	<u>LG</u>	<u>TD</u>	NC	<u>FC</u>	YDS	AVG	<u>LG</u>	TD 0			
2018	SF		23	580	25.2	97t	1	12	10	75	6.3	23	0			
2019	SF		20	428	21.4	81	0	33	11	264	8.0	32	0			
2020	SF		4	73	18.3	21	0	6	6	34	5.7	12	0			
TOTALS			47	1,081	23.0	97t	1	51	27	373	7.3	32	0			
PLAYOFFS	S															
				ŀ	(ICKOFF RETU	JRNS				PUNT R	ETURNS					
YEAR	TEAM		<u>NO</u>	YDS	<u>AVG</u>	<u>LG</u>	<u>TD</u>	NC.	<u>FC</u>	YDS	<u>AVG</u>	<u>LG</u>	<u>TD</u>			
2019	SF		7	112	16.0	22	0	5		49	9.8	26	TD 0			
TOTALS			7	112	16.0	22	0	5	3	49	9.8	26	0			

Additional Statistics:

Fumbles-Lost - Regular Season - 5-4: 2018 (2-1); 2019 (1-1); 2020 (2-2) Postseason - 1-0: 2019 (1-0)

Special Teams Tackles – 4: 2018 (1); 2019 (2); 2020 (1) **Special Teams Fumble Recoveries – 1:** 2018 (1)

Tackles - 3: 2018 (1); 2019 (1); 2020 (1)

Milestones:

NFL Debut: vs. Det. (9/16/18); First Start: vs. Arz. (10/7/18); First Reception: Regular Season – vs. Arz. (10/7/18 – 7–yd. pass from QB C.J. Beathard); First TD Reception: Regular Season – at LAR (12/30/18 – 9–yd. TD pass from QB Nick Mullens); First Kickoff Return: Regular Season – vs. Arz. (10/7/18 – 32–yd. KOR); Postseason – vs. Min. (1/11/20 – 22–yd. KOR); First Punt Return: Regular Season – at GB (10/15/18 – 0–yd. PR); Postseason – vs. Min. (1/11/20 – 5–yd. PR); Kickoff Return TD: Regular Season – 1 vs. Sea. (12/16/18 – 97–yds.); 100–yd. Games: 1 vs. GB (11/5/20 – 184–yds.)

JAMES' CAREER 100-YARD RECEIVING GAMES (1)

Date	0pp	Rec	Yds	Avg	TD
11/5/20	GB	9	184	20.4	1

JAMES' CAREER HIGHS

Receptions: Regular Season -9 vs. GB (11/5/20) **Receiving Yards:** Regular Season -184 vs. GB (11/5/20) **Long Reception:** Regular Season -57 vs. Arz. (11/17/19)

TD Receptions: Regular Season – 1 (3 times) Last 9 vs. GB (11/5/20) **Punt Returns:** Regular Season – 6 vs. Car. (10/27/19); Postseason – 3 vs.

Min. (1/11/20)

Punt Return Yards: Regular Season – 53 vs. Pit. (9/22/19); Postseason –

26 vs. GB (1/19/20)

Long Punt Return: Regular Season – 32 vs. Cle. (10/7/19); Postseason –

26 vs. GB (1/19/20)

Kick Returns: Regular Season -4 (3 times) Last at Arz. (10/31/19); Postseason -4 at KC (2/2/20)

Kick Return Yards: Regular Season – 113 vs. Sea. (12/16/18); Postseason – 61 at KC (2/2/20)

Kick Return Long: Regular Season – 97t vs. Sea. (12/16/18); Postseason – 22 vs. Min. (1/11/20)

Rushes: Regular Season – 1 (2 times) Last at NO (12/8/19)

JAMES' TRANSACTIONS

Originally a 7th—round (240th overall) draft choice by SF in 2018...Placed on the Reserve/COVID—19 List on 7/27/20...Activated from the Reserve/COVID—19 List on 8/4/20...Placed on the Active/Non—Football Injury List on 9/3/20...Placed on the Injured Reserve List on 9/18/20...Activated from the Injured Reserve List on 10/17/20.

2021 MEDIA GUIDE **247** SAN FRANCISCO 49ERS



\times \times \times \times

2020

- Appeared in 11 games (7 starts) and recorded a career-high 23 recepts. for 394 yds. and 1 TD. Registered 4 KORs for 73 yds. (18.3 avg.) and 6 PRs for 34 yds. (5.7 avg.) on special teams.
- Hauled in a career-high 9 recepts. for a career-high 184 yds and 1 TD vs. GB (11/5). His 41-yd. TD recept. marked his 1st TD of the season and 3rd of his career. It also marked his 1st career 100-yd. rec. game.
- His 184 rec. yds. are the most by a 49ers WR since 9/8/13 when WR Anguan Boldin registered 208 rec. yds. vs. GB.
- With 3 recepts. that went for 40-or-more yds., became the first player with at least 3 recepts. of 40-plus yds. in the NFL since Chiefs WR Tyreek Hill [3 at NYJ (12/3/17)] and the first member of the 49ers to do so since WR Jerry Rice [3 vs. Min. (12/18/95)].

2019

- Played in all 16 games and tallied 6 recepts. for a single-season career-high 165 yds. and 1 TD. As a returner, registered 20 KRs for 428 yds. (21.4 avg.) along with 33 PRs for 264 yds. (8.0 avg.). Also appeared in all 3 postseason games and tallied 7 KRs for 112 yds. and 5 PRs for 49 yds. (9.8 avg.).
- Registered his 2nd career TD recept. on a 39-yd. pass from QB Jimmy Garoppolo at TB (9/8).
- Caught a career-long 57-yd. pass from QB Jimmy Garoppolo vs. Arz. (11/17) to help set up the team's first TD of the day.
- Registered a season-long 81-yd. kickoff return vs. LAR (12/21).

2018

- Played in 13 games (2 starts) and tallied 8 recepts. for 126 yds. and 1 TD. As a returner, registered 23 kick returns for 580 yds. (25.2 avg.) and 1 TD, along with 12 punt returns for 75 yds. (6.3 avg.).
- Made his 1st career start vs. Arz. (10/7) and also registered his 1st career recept. on a 7-yd. pass from QB C.J. Beathard.
- Registered 2 recepts. for career highs in rec. yds. (60) and long recept. (53) vs. Oak. (11/1).
- Registered a 97-yd. kickoff return for a TD vs. Sea. (12/16). It marked
 the first time a member of the 49ers has registered a kickoff return
 for a TD since WR Tedd Ginn Jr. registered a 102-yd. kickoff return
 for a TD vs. Sea. (9/11/11). Became the first 49ers rookie to register
 a kickoff return for a TD since 1981 [RB Amos Lawrence 92-yd. KR
 TD at LAR (11/22/81)]. His kickoff return for a TD was just the 5th in
 the NFL on the season (Jakeem Grant, Mia.; Darius Jennings, Ten;
 Cordarrelle Patterson, NE; Andre Roberts, NYJ).
- Registered 3 recepts. for 32 yds. and his 1st career TD on a 9-yd. pass from QB Nick Mullens at LAR (12/30).

COLLEGE

Played in 31 games in three seasons at Middle Tennessee State and registered 244 recepts. for 3,261 yds. and 23 TDs while adding 60 rushing atts. for 542 yds. and 5 TDs. Finished his career ranked 1st in school history in recepts. (244), rec. yds. (3,261) and TD recepts. (23). Recorded at least 1 recept. in all 31 games played. A team captain in 2017, played in 5 games and notched 31 recepts. for 290 yds. and 3 TDs. As a sophomore, earned First-Team All-Conference USA. Played in all 13 games and tallied 105 recepts. for a school record 1,625 yds. and 12 TDs while rushing for 339 yds. and 4 TDs on 38 atts. In 2015, named First-Team Freshman All-America by the Football Writers Association of America and USA Today. Also earned First-Team All-Conference USA honors and was selected to the Conference USA All-Freshman Team. Played in all 13 games and registered 108 recepts. for 1,346 yds. and 8 TDs. Set the single-season Middle Tennessee State and Conference USA freshman records in recepts. (108) and rec. yds. (1,346). His 108 recepts. ranked 3rd nationally and 4th in Conference USA history. Redshirted in 2014.

PERSONAL

- Attended Riverview (Sarasota, FL) HS, where he played QB as a senior and was named honorable mention all-state for Class 8A as an athlete by the Orlando Sentinel.
- Named honorable mention all-Southwest Florida Regional Elite Team in 2013 after passing for 442 yds. and 7 TDs to go along with 1,044 rushing yds. and 15 TDs.
- As a junior, tallied 49 recepts. for 727 yds. and 7 TDs.
- Was a member of the track team and competed in the 400 meters, long jump, triple jump and 4x400 relay.
- Born Richard Rhondel James Jr. (9/5/95) in Sarasota, FL.
- · Majored in concrete industry management.

INJURY REPORT

2020: Placed on the Injured Reserve List on 9/18 with a hamstring injury. Inactive at Sea. (11/1) with an ankle injury.



JAMES' GAME-BY-GAME

Date Opp W/L P/S Rec Yds Avg Lg TD Date Opp KR Yds Avg Lg TD PR Sep 9 at Min L - - INACTIVE - - Sep 9 at Min - - - INACTIVE Sep 16 Det W 1/0 0 0 - - 0 Sep 16 Det 0 0 - - 0 0 Sep 23 at KC L - - INACTIVE - - Sep 30 at LAC - - INACTIVE		ds Avg 0 -	<u>Lg</u> –	TD
Sep 16 Det W 1/0 0 0 - - 0 Sep 16 Det 0 0 - - 0 Sep 23 at KC L - - INACTIVE - - Sep 23 at KC - - - INACTIVE	0 0		_	
Sep 23 at KC L INACTIVE Sep 23 at KC INACTIVE		U –		_
			_	0
			_	_
Oct 7 Arz L 1/1 1 7 7.0 7 0 Oct 7 Arz 1 32 32.0 32 0 0	0 0	0 –	_	0
Oct 15 at GB L 1/0 0 0 0 Oct 15 at GB 4 108 27.0 32 0 1		0.0	0	0
Oct 21 LAR L 1/0 0 0 0 Oct 7 Arz 1 21 21.0 21 0 1	1 6	6.0	6	0
Oct 28 at Arz L 1/0 0 0 0 Oct 28 at Arz 2 52 26.0 31 0 3		32 10.7	15	0
Nov 1 Oak W 1/0 2 60 30.0 53 0 Nov 1 Oak 0 0 0 1		6 6.0	6	0
Nov 12 NYG L 1/0 0 0 0 Nov 12 NYG 0 0 0 1		23 23.0	23	0
Nov 25 at TB L 1/0 2 27 13.5 19 0 Nov 25 at TB 3 44 14.7 26 0 2 Dec 2 at Sea L 1/0 0 0 0 Dec 2 at Sea 4 109 27.3 42 0 2		6 3.0 2 1.0	6 2	0 0
Dec 9 Den W 1/0 0 0 0 Dec 9 Den 3 46 15.3 20 0 1		0 0.0	0	0
Dec 16 Sea W 1/0 0 0 0 Dec 16 Sea 2 113 56.5 97t 1 0		0 –	_	0
Dec 23 Chi L 1/0 1 4 4.0 4 0 Dec 23 Chi 2 30 15.0 16 0 0		0 –	_	0
<u>Dec 30 at LAR L 1/0 3 32 10.7 22 1 Dec 30 at LAR 1 25 25.0 25 0 0</u>		0 –	_	0_
TOTALS 13/2 8 126 15.8 53 1 TOTALS 23 580 25.2 97t 1 12	10 7	75 6.3	23	0
2019 2019 Returns				
Date Opp W/L P/S Rec Yds Avg Lg TD Date Opp KR Yds Avg Lg TD PR		ds Avg	Lg	<u>TD</u>
Sep 8 at TB W 1/0 1 39 39.0 39t 1 Sep 8 at TB 0 0 - - 0 0 Sep 15 at Cin W 1/0 1 7 7.0 7 0 Sep 15 at Cin 1 13 13.0 13 0 2		0 – 4 2.0	_ 4	0 0
Sep 15 at Cin W 1/0 1 7 7.0 7 0 Sep 15 at Cin 1 13 13.0 13 0 2 Sep 22 Pit W 1/0 2 22 11.0 16 0 Sep 22 Pit 2 48 24.0 26 0 5		4 2.0 53 10.6	15	0
Oct 7 Cle W 1/0 0 0 0 Oct 7 Cle 1 4 4.0 4 0 1		32 32.0	32	0
Oct 13 at LAR W 1/0 0 0 0 Oct 13 at LAR 1 18 18.0 18 0 3		38 12.7	18	0
	0 3	30 15.0	17	0
Oct 27 Car W 1/0 0 0 - 0 Oct 27 Car 0 0 - 0 6		19 8.2	14	0
Oct 31 at Arz W 1/0 0 0 - 0 Oct 31 at Arz 4 70 17.5 23 0 3		25 8.3	10	0
Nov 11 Sea L 1/0 0 0 - 0 Nov 11 Sea 1 22 22.0 22 0 3		2 0.7	2	0
Nov 17 Arz W 1/0 1 57 57.0 57 0 Nov 17 Arz 3 70 23.3 27 0 2 Nov 24 GB W 1/1 0 0 0 Nov 24 GB 0 0 0 3		8 4.0 4 4.7	6 10	0 0
Dec 1 at Bal L 1/0 0 0 - 0 Dec 1 at Bal 2 47 23.5 26 0 0		0 –	_	0
Dec 8 at NO W 1/0 0 0 - 0 Dec 8 at NO 1 21 21.0 21 0 1		3 3.0	3	0
Dec 15 Atl L 1/0 0 0 0 Dec 15 Atl 2 34 17.0 27 0 0	3 (0 –	_	0
Dec 21 LAR W 1/0 0 0 0 Dec 21 LAR 1 81 81.0 81 0 0		0 –	_	0
Dec 29 at Sea W 1/0 0 0 0 Dec 29 at Sea 1 0 0.0 0 0 2		6 3.0	6	0_
TOTALS 16/1 6 165 27.5 57 1 TOTALS 20 428 21.4 81 0 33	11 26	64 8.0	32	0
2019 Postseason Returns				
Date Opp W/L P/S Rec Yds Avg Lg TD Date Opp KR Yds Avg Lg TD PR		ds Avg	Lg	TD_
Jan 11 Min W 1/0 0 0 0 Jan 11 Min 1 22 22.0 22 0 3 Jan 19 GB W 1/0 0 0 0 Jan 19 GB 2 29 14.5 18 0 1		23 7.7 26 26.0	18 26	0 0
Feb 2 at KC L 1/0 0 0 - 0 Feb 2 at KC 4 61 15.3 19 0 1		0 0.0	0	0
TOTALS 3/0 0 0 0 TOTALS 7 112 16.0 22 0 5		19 9.8	26	0
2020 2020 Returns				
Date Opp W/L P/S Rec Yds Avg Lg TD Date Opp KR Yds Avg Lg TD PR	FC Yo	ds Avg	Lg	TD
Sep 13 Arz L 1/0 0 0 0 Sep 13 Arz 0 0 0 0		0 –	_	0
PLACED ON INJURED RESERVE (Hamstring) ON 9/18 PLACED ON INJURED RESERVE (Hamstring) ON 9/18 PLACED ON INJURED RESERVE (Hamstring) ON 9/18			9/18	
Sep 20 at NYJ W —INJURED RESERVE (Hamstring) — — Sep 20 at NYJ — — —INJURED RESERV Sep 27 at NYG W —INJURED RESERVE (Hamstring) — — Sep 27 at NYG — — —INJURED RESERV			_	_
Oct 4 Phi L —INJURED RESERVE (Hamstring) — — Oct 4 Phi — — —INJURED RESERV			_	_
Oct 11 Mia L —INJURED RESERVE (Hamstring) — — Oct 11 Mia — — —INJURED RESERV			_	_
ACTIVATED FROM INJURED RESERVE ON 10/17 ACTIVATED FROM INJURED INJURE				
Oct 18 LAR W 1/0 0 0 0 Oct 18 LAR 1 21 21.0 21 0 2	1 2	20 10.0	12	0
Oct 25 at NE W 1/0 0 0 0 Oct 25 at NE 2 39 19.5 21 0 0		0 –	_	0
Nov 1 at Sea L INACTIVE (Ankle) Nov 1 at Sea INACTIVE (Ankle)	,		_	_
Nov 5 GB L 1/1 9 184 20.4 47 1 Nov 5 GB 0 0 0 0		0 –	_	0
Nov 15 at NO L 1/1 3 26 8.7 14 0 Nov 15 at NO 0 0 0 1 Nov 29 at LAR W 1/1 1 29 29.0 29 0 Nov 29 at LAR 0 0 0 0		0 0.0 0 –	0	0 0
		_	-	0
Dec 7 Buf L 1/1 0 0 0 Dec 7 Buf 1 13 13.0 13 0 0 Dec 13 Was L 1/0 3 33 11.0 16 0 Dec 13 Was 0 0 0 2		0 – 5 2.5	3	0
Dec 20 at Dal L 1/1 4 56 14.0 23 0 Dec 20 at Dal 0 0 0 1		9 9.0	9	0
Dec 26 at Arz W 1/1 0 0 0 Dec 26 at Arz 0 0 0 0		0 –	_	0
<u>Jan 3 Sea L 1/1 3 66 22.0 45 0 Jan 3 Sea 0 0 0 0</u>		0 –		0_
TOTALS 11/7 23 394 17.1 47 1 TOTALS 4 73 18.3 21 0 6	6 3	34 5.7	12	0







TONY JEFFERSON II





5-11 × 211 × OKLAHOMA

1.27.92 × CHULA VISTA, CA × 8TH YEAR × ACQUIRED FA IN '21

GOLDMINE

- In 2017, Jefferson made a \$20,000 donation to a Hurricane Relief fund started by then-Miami Dolphins LB Kiko Alonso to benefit victims in Puerto Rico and elsewhere. Said Jefferson, "I saw what he was doing and he needed a little boost to reach his goal. Obviously, I want to help Puerto Rico however I can. It's a terrible situation over. A lot of my friends are Puerto Rican as well. So that was one thing I could do for the moment."
- Jefferson is extremely active in not only the NFL communities in which he plays, but his hometown of Chula Vista, CA as well. Jefferson often hosts the Tony Jefferson Football Camp and has put on a 7-on-7 Football Tournament for high school teams that included a \$10,000 prize for the winning team.



JEFFERSON II'S GOLDEN NUGGETS

- Father, Tony Sr., was an Olympic boxer in the 1980s. Jefferson II boxed in middle school and earned the nickname 'Cobra.'
- An avid video game player, as part of his pre-game ritual likes to play at least two games of Madden the night before a game.



GOLDMINE (CONTINUED)

 At Eastlake (Chula Vista, CA) HS, Jefferson played running back and weakside linebacker before switching to the secondary as a senior. "He's the best football player I've ever coached," said Eastlake coach John McFadden. "He's really incredible."





			-	E	-	S	-	П	П	90			Г.	г.	7		-	-	7		\Box	5	3	Т	I	7	Т	
-	1	ы	ы	Ŀ	A.	6 -1	U	IX	ш		9	u	1	٧i	N	1	-7	l i	٠)	,,,	-	v	u	r	•]	u	ш	٠)

					TACKLES					II	NTERCEP	TIONS		F	UMBLES	
YEAR	TEAM	<u>GP</u>	GS	TOT	SOL	<u>AST</u>	SACKS	YDS	<u>INT</u>	YDS	<u>LG</u>	<u>TD</u>	<u>PD</u>	FF	FR	YDS
2013	ARZ	16	2	18	15	3	0.0	0.0	0	0	_	0	0	0	0	0
2014	ARZ	16	8	76	67	9	1.0	9.0	0	0	_	0	1	1	0	0
2015	ARZ	16	7	74	55	19	2.0	12.0	2	26	26t	1	5	3	0	0
2016	ARZ	15	14	92	74	18	2.0	15.0	0	0	_	0	5	2	2	0
2017	BAL	16	16	79	56	23	2.5	13.5	1	13	13	0	2	1	0	0
2018	BAL	14	14	74	53	21	1.0	7.0	1	15	15	0	6	1	1	0
2019	BAL	5	5	21	11	10	0.0	0.0	0	0	_	0	3	0	0	0
2020	Out of F	ootball														
TOTALS		98	66	434	331	103	8.5	56.5	4	54	26t	0	22	8	3	31

PLAYOFFS

TACKLES											II.		FUMBLES					
	YEAR	TEAM	<u>GP</u>	GS	TOT	SOL	AST	SACKS	YDS	<u>INT</u>	YDS	<u>LG</u>	<u>TD</u>	PD	FF	FR	YDS	
	2014	ARZ	1	1	7	3	4	0.0	0.0	0	0	-	0	0	0	0	0	
	2015	ARZ	2	2	19	12	7	0.0	0.0	0	0	_	0	2	0	0	0	
	2018	BAL	1	1	8	5	3	0.0	0.0	0	0	_	0	0	0	0	0	
	TOTALS		4	4	34	20	14	0.0	0.0	0	0	_	0	2	0	0	0	

Additional Statistics:

Special Teams Tackles - Regular Season - 17: 2013 (6); 2014 (3); 2015 (4); 2016 (4) Postseason - 1: 2015 (1) Special Teams Fumbles Recoveries - Regular Season - 1: 2013 (1)

Blocked Field Goals - 1: 2017 (1)

Milestones:

NFL Debut: at StL (9/8/13); First Start: vs. Det. (9/15/13); First Sack: vs. SF (9/21/14 – QB Colin Kaepernick); First INT: at Chi. (9/20/15 – QB Jay Cutler); First INT Returned for a TD: at Chi. (9/20/15 - QB Jay Cutler); First FR: vs. TB (9/18/16 - QB Jameis Winston); First FF: vs. Sea. (12/21/14 - RB Christine Michael)

JEFFERSON II'S CAREER HIGHS

Total Tackles: Regular Season - 11 (4 times) Last at Pit. (12/10/17);

Postseason - 10 at Car. (1/24/16)

Solo: Regular Season - 10 vs. Phi. (10/26/14); Postseason - 8 vs. GB (1/16/16)

Assists: Regular Season – 5 at Car. (10/28/18); Postseason – 6 at Car.

Passes Defensed: Regular Season – 2 (3 times) Last vs. Buf. (9/9/18); Postseason - 1 (2 times) Last at Car. (1/24/16)

Sacks: Regular Season – 1.0 (8 times) Last at Ten. (10/14/18) Interceptions: Regular Season – 1 (4 times) Last vs. Buf. (9/9/18) **Interception Yards:** Regular Season – 26 at Chi. (9/20/15) **Long Interception Return:** Regular Season – 26t at Chi. (9/20/15) **Interception Returns For TD:** Regular Season – 1 at Chi. (9/20/15)

JEFFERSON II'S TRANSACTIONS

Originally signed as an undrafted free agent by Arz. on 4/29/13...Re-signed with Arz. on a one-year contract on 4/18/16...Placed on the Injured Reserve List on 12/27/16...Signed a four-year deal with Bal. on 3/9/17...Placed on the Injured Reserve List on 10/7/19...Released by Bal. on 2/14/20...Signed a one-year deal with SF on 6/7/21.





2019 (BALTIMORE)

- Started the first 5 games of the season and registered 21 tackles and 3 PDs prior to being placed on the Injured Reserve List on 10/7.
- Registered 3 tackles and 1 PD in the season opener at Mia. (9/8).

2018 (BALTIMORE)

- Started all 14 games in which he appeared, finishing with 74 tackles, 6 PDs, 1.0 sack, 1 INT, 1 FF and 1 FR. Also started Baltimore's only postseason game, adding 8 tackles.
- Posted 4 tackles and 1 INT vs. Buf. (9/9).
- Finished with 6 tackles, 1 FF and 1 FR at Pit. (9/30).
- Recorded his first sack of the season, bringing down Titans QB Marcus Mariota at Ten. (10/14).
- Finished with a team-high 6 tackles vs. Cin. (11/18).
- Went over 400 tackles in his career with 1 tackle and 1 PD vs. Oak. (11/25).
- Tallied 6 tackles and 1 PD at LAC (12/22).
- Recorded 8 tackles vs. LAC (1/6/19 AFC-WC).

2017 (BALTIMORE)

- Started all 16 games for the first time in his career and registered 79 tackles, 2.5 sacks, 2 PDs, 1 INT and 1 FF.
- In his Baltimore debut, finished with a team-high 9 tackles and 1.0 sack at Cin. (9/10).
- Posted 4 tackles and 1.0 sack at Oak. (10/8).
- Notched his first INT of the season and added 3 tackles vs. Hou. (11/27).
- Tied a career best with a season-high 11 tackles and 0.5 sack at Pit. (12/10).
- Registered 2 tackles and 1 FF at Cle. (12/17).

2016 (ARIZONA)

- Played in 15 games (14 starts) and registered 92 tackles, 5 PDs, 2.0 sacks, 2 FFs and 2 FRs. Also finished with 13 TFLs, which ranked as the NFL's most by a defensive back in a single season since the stat began being tracked in 2008.
- Led the team with 10 tackles in the season opener vs. NE (9/11).
- Finished with 11 tackles and 1 FR vs. TB (9/18).
- Registered 9 tackles, 1 FF and 1.0 sack at Buf. (9/25).
- Added 4 tackles, 1 PD 1 FF and 1 FR at Car. (10/30).

2015 (ARIZONA)

- Appeared in 16 games (7 starts) and registered 74 tackles, 5 PDs, 3 FFs, 2.0 sacks and 2 INTs (1 returned for a TD). Also started 2 postseason contests and added 19 tackles and 2 PDs.
- Registered 9 tackles and scored his first-career TD on a 26-yd. INT return at Chi. (9/20).
- Finished with a team-high 11 tackles and a career-high 2 FFs at Det. (10/11).
- Recorded 5 tackles, 1 FF and 1.0 sack at SF (11/29).

2014 (ARIZONA)

- Played in 16 games (8 starts) and registered 76 tackles, 1 PD, 1.0 sack and 1 FF. Started in the team's only postseason contest and added 7 tackles.
- Reached double-digit tackles (10) for the first time in his career vs. SF (9/21).
- Recorded 7 tackles and 1 FF vs. Sea. (12/21).
- Added 7 tackles in his NFL postseason debut Car. (1/3/15 NFC-WC).

2013 (ARIZONA)

- Appeared in all 16 games as a rookie and recorded 18 tackles.
- · Made his NFL debut at StL (9/8).
- Made his first-career start and his first-career tackle, finishing with 3 tackles vs. Det. (9/15).

COLLEGE

Appeared in 40 games (34 starts) at Oklahoma, finishing with 258 tackles, 18 TFLs, 13 PDs, 8 INTs and 7.0 sacks. Earned Second-Team All-American and First-Team All-Big 12 honors by the Associated Press as a junior in 2012 after registering a team-high 119 tackles. As a sophomore in 2011, led the team with a career-high 4 INTs to go along with 74 tackles, 7.5 TFLs, 4.5 sacks and 3 PDs, earning Honorable Mention All-Big 12 from the Associated Press. Earned Big 12 Defensive Freshman of the Year after recording 65 tackles, 7 PDs, 2 INTs and 2.0 sacks in 2010.

PERSONAL

2012 (Arizona)

- Attended Eastlake (Chula Vista, CA) HS, where he recorded 88 tackles, 12 TFLs, 4.0 sacks, 2 FFs and 2 FRs, leading his team to the San Diego Division I CIF title as a senior. Also saw action on offense as a RB, where he registered 1,328 rushing yds. and 28 TDs.
- Born Tony Jefferson II (1/27/92) in Chula Vista, CA.

INJURY REPORT

2016: Placed on the Injured Reserve List on 12/27 with a knee injury.

2018: Inactive 2 games [at Atl. (12/2) and at KC (12/9)] with an ankle injury.

2019: Placed on the Injured Reserve List on 10/7 with a knee injury.

JEFFERSON II'S GAME-BY-GAME

2013 (AI	rizona)													
Date	Орр	W/L	P/S	Tot	Sol	Ast	Sk	Yds	Int	Yds	PD	FF	FR	Yds
Sep 8	at StL	L	1/0	0	0	0	0.0	0.0	0	0	0	0	0	0
Sep 15	Det	W	1/1	3	3	0	0.0	0.0	0	0	0	0	0	0
Sep 22	at NO	L	1/0	0	0	0	0.0	0.0	0	0	0	0	0	0
Sep 29	at TB	W	1/0	7	6	1	0.0	0.0	0	0	0	0	0	0
Oct 6	Car	W	1/0	4	4	0	0.0	0.0	0	0	0	0	0	0
Oct 13	at SF	L	1/0	0	0	0	0.0	0.0	0	0	0	0	0	0
Oct 17	Sea	L	1/0	0	0	0	0.0	0.0	0	0	0	0	0	0
Oct 27	Atl	W	1/0	0	0	0	0.0	0.0	0	0	0	0	0	0
Nov 10	Hou	W	1/0	0	0	0	0.0	0.0	0	0	0	0	0	0
Nov 17	at Jax	W	1/0	0	0	0	0.0	0.0	0	0	0	0	0	0
Nov 24	Ind	W	1/0	0	0	0	0.0	0.0	0	0	0	0	0	0
Dec 1	at Phi	L	1/0	0	0	0	0.0	0.0	0	0	0	0	0	0
Dec 8	StL	W	1/0	0	0	0	0.0	0.0	0	0	0	0	0	0
Dec 15	at Ten	W	1/0	0	0	0	0.0	0.0	0	0	0	0	0	0
Dec 22	at Sea	W	1/1	4	2	2	0.0	0.0	0	0	0	0	0	0
Dec 29	SF	L	1/0	0	0	0	0.0	0.0	0	0	0	0	0	0
TOTALS			16/2	18	15	3	0.0	0.0	0	0	0	0	0	0



JEFFERSON II'S GAME-BY-GAME

2014 (A	rizona)													
Date	Орр	W/L	P/S	Tot	Sol	Ast	Sk	Yds	Int	Yds	PD	FF	FR	Yds
Sep 8	SD	W	1/0	8	7	1	0.0	0.0	0	0	0	0	0	0
Sep 14	at NYG	W	1/1	8	7	1	0.0	0.0	0	0	0	0	0	0
Sep 21	SF	W	1/1	10	8	2	1.0	9.0	0	0	0	0	0	0
0ct 5	at Den	L	1/1	6	6	0	0.0	0.0	0	0	0	0	0	0
Oct 12	Was	W	1/0	2	2	0	0.0	0.0	0	0	0	0	0	0
Oct 19	at 0ak	W	1/1	3	3	0	0.0	0.0	0	0	0	0	0	0
Oct 26	Phi	W	1/1	11	10	1	0.0	0.0	0	0	1	0	0	0
Nov 2	at Dal	W	1/0	1	1	0	0.0	0.0	0	0	0	0	0	0
Nov 9	StL	W	1/0	1	1	0	0.0	0.0	0	0	0	0	0	0
Nov 16	Det	W	1/0	2	2	0	0.0	0.0	0	0	0	0	0	0
Nov 23	at Sea	L	1/0	2	2	0	0.0	0.0	0	0	0	0	0	0
Nov 30	at Atl	L	1/0	6	4	2	0.0	0.0	0	0	0	0	0	0
Dec 7	KC	W	1/1	5	3	2	0.0	0.0	0	0	0	0	0	0
Dec 11	at StL	W	1/1	4	4	0	0.0	0.0	0	0	0	0	0	0
Dec 21	Sea	L	1/1	7	7	0	0.0	0.0	0	0	0	1	0	0
Dec 28	at SF	L	1/0	0	0	0	0.0	0.0	0	0	0	0	0	0
TOTALS			16/8	76	67	9	1.0	9.0	0	0	1	1	0	0

2017	(Baltimor	e)
Date	Onn	W/

Date	Орр	W/L	P/S	Tot	Sol	Ast	Sk	Yds	Int	Yds	PD	FF	FR	Yds_
Sep 10	at Cin	W	1/1	9	5	4	1.0	1.0	0	0	0	0	0	0
Sep 17	Cle	W	1/1	5	4	1	0.0	0.0	0	0	0	0	0	0
Sep 24	at Jax	L	1/1	3	3	0	0.0	0.0	0	0	0	0	0	0
Oct 1	Pit	L	1/1	5	4	1	0.0	0.0	0	0	0	0	0	0
Oct 8	at 0ak	W	1/1	4	3	1	1.0	8.0	0	0	0	0	0	0
Oct 15	Chi	L	1/1	4	2	2	0.0	0.0	0	0	0	0	0	0
Oct 22	at Min	L	1/1	5	1	4	0.0	0.0	0	0	0	0	0	0
Oct 26	Mia	W	1/1	3	3	0	0.0	0.0	0	0	0	0	0	0
Nov 5	at Ten	L	1/1	5	3	2	0.0	0.0	0	0	0	0	0	0
Nov 19	at GB	W	1/1	4	4	0	0.0	0.0	0	0	0	0	0	0
Nov 27	Hou	W	1/1	3	2	1	0.0	0.0	1	13	1	0	0	0
Dec 3	Det	W	1/1	5	3	2	0.0	0.0	0	0	0	0	0	0
Dec 10	at Pit	L	1/1	11	8	3	0.5	4.5	0	0	0	0	0	0
Dec 17	at Cle	W	1/1	3	2	1	0.0	0.0	0	0	0	1	0	0
Dec 23	Ind	W	1/1	5	4	1	0.5	3.5	0	0	1	0	0	0
Dec 31	Cin	L	1/1	5	5	0	0.0	0.0	0	0	0	0	0	0
TOTALS			16/16	79	56	23	2.5	13.5	1	13	2	1	0	0

2014 Postseason (Arizona)

Date	0pp	W/L	P/S	Tot	Sol	Ast	Sk	Yds	Int	Yds	PD	FF	FR	Yds
Jan 3	at Car	L	1/1	7	3	4	0.0	0.0	0	0	0	0	0	0
TOTALS			1/1	7	3	4	0.0	0.0	0	0	0	0	0	0

2018 (Baltimore)

_0.0 (2		-,												
Date	0pp	W/L	P/S	Tot	Sol	Ast	Sk	Yds	Int	Yds	PD	FF	FR	Yds
Sep 9	Buf	W	1/1	4	2	2	0.0	0.0	1	15	2	0	0	0
Sep 13	at Cin	L	1/1	9	6	3	0.0	0.0	0	0	1	0	0	0
Sep 23	Den	W	1/1	5	4	1	0.0	0.0	0	0	0	0	0	0
Sep 30	at Pit	W	1/1	6	5	1	0.0	0.0	0	0	0	1	1	0
0ct 7	at Cle	L	1/1	9	8	1	0.0	0.0	0	0	0	0	0	0
Oct 14	at Ten	W	1/1	3	2	1	1.0	7.0	0	0	0	0	0	0
Oct 21	NO	L	1/1	6	5	1	0.0	0.0	0	0	0	0	0	0
Oct 28	at Car	L	1/1	7	2	5	0.0	0.0	0	0	0	0	0	0
Nov 4	Pit	L	1/1	5	3	2	0.0	0.0	0	0	0	0	0	0
Nov 18	Cin	W	1/1	6	4	2	0.0	0.0	0	0	1	0	0	0
Nov 25	0ak	W	1/1	1	0	1	0.0	0.0	0	0	1	0	0	0
Dec 2	at Atl	W	_	_	_	_	INAC	TIVE (Ankl	e)-	_	_	_	_
Dec 9	at KC	L	_	_	_	_	INAC	TIVE (Ankl	e)—	_	_	_	_
Dec 16	TB	W	1/1	2	2	0	0.0	0.0	0	0	0	0	0	0
Dec 22	at LAC	W	1/1	6	5	1	0.0	0.0	0	0	1	0	0	0
Dec 30	Cle	W	1/1	5	5	0	0.0	0.0	0	0	0	0	0	0
TOTALS			14/14	74	53	21	1.0	7.0	1	15	6	1	1	0

2015 (Arizona)

Date	Орр	W/L	P/S	Tot	Sol	Ast	Sk	Yds	Int	Yds	PD	FF	FR	<u>Yds</u>
Sep 13	NO	W	1/1	5	4	1	0.0	0.0	0	0	0	0	0	0
Sep 20	at Chi	W	1/0	9	9	0	0.0	0.0	1	26t	1	0	0	0
Sep 27	SF	W	1/0	1	1	0	0.0	0.0	0	0	0	0	0	0
Oct 4	StL	L	1/1	1	0	1	0.0	0.0	0	0	0	0	0	0
Oct 11	at Det	W	1/0	11	7	4	0.0	0.0	0	0	1	2	0	0
Oct 18	at Pit	L	1/0	4	3	1	0.0	0.0	0	0	0	0	0	0
Oct 26	Bal	W	1/0	5	5	0	0.0	0.0	1	0	1	0	0	0
Nov 1	at Cle	W	1/0	6	5	1	0.0	0.0	0	0	0	0	0	0
Nov 15	at Sea	W	1/1	4	2	2	0.0	0.0	0	0	2	0	0	0
Nov 22	Cin	W	1/0	0	0	0	0.0	0.0	0	0	0	0	0	0
Nov 29	at SF	W	1/1	5	4	1	1.0	10.0	0	0	0	1	0	0
Dec 6	at StL	W	1/0	1	1	0	0.0	0.0	0	0	0	0	0	0
Dec 10	Min	W	1/0	3	1	2	1.0	2.0	0	0	0	0	0	0
Dec 20	at Phi	W	1/1	6	3	3	0.0	0.0	0	0	0	0	0	0
Dec 27	GB	W	1/1	6	4	2	0.0	0.0	0	0	0	0	0	0
Jan 3	Sea	L	1/1	7	6	1	0.0	0.0	0	0	0	0	0	0
TOTALS			16/7	74	55	19	2.0	12.0	2	26t	5	3	0	0

2018 Postseason (Baltimore)

Date	Opp	W/L	P/S	Tot	Sol	Ast	Sk	Yds	Int	Yds	PD	FF	FR	Yds
Jan 6	LAC	L	1/1	8	5	3	0.0	0.0	0	0	0	0	0	0
TOTALS			1/1	8	5	3	0.0	0.0	0	0	0	0	0	0

2015 Postseason (Arizona)

<u>Date</u>	Opp	W/L	P/S	Tot	Sol	Ast	Sk	Yds	Int	Yds	PD	FF	FR	<u>Yds</u>
Jan 16	GB	W	1/1	9	8	1	0.0	0.0	0	0	1	0	0	0
Jan 24	at Car	L	1/1	10	4	6	0.0	0.0	0	0	1	0	0	0
TOTALS			2/2	19	12	7	0.0	0.0	0	0	2	0	0	0

2019 (Baltimore)

		-,												
Date	Орр	W/L	P/S	Tot	Sol	Ast	Sk	Yds	Int	Yds	PD	FF	FR	Yds
Sep 8	at Mia	W	1/1	3	2	1	0.0	0.0	0	0	1	0	0	0
Sep 15	Arz	W	1/1	4	1	3	0.0	0.0	0	0	0	0	0	0
Sep 22	at KC	L	1/1	7	6	1	0.0	0.0	0	0	0	0	0	0
Sep 29	Cle	L	1/1	6	2	4	0.0	0.0	0	0	1	0	0	0
Oct 6	at Pit	W	1/1	1	0	1	0.0	0.0	0	0	1	0	0	0
		PL	ACED	ON II	NJUF	RED F	RESE	RVE	(Kne	e) 01	110	/7		
TOTALS			5/5	21	11	10	0.0	0.0	0	0	3	0	0	0

2016 (Arizona)

TOTALS

<u>Date</u>	0pp	W/L	P/S	Tot	Sol	Ast	Sk	Yds	Int	Yds	PD	FF	FR	<u>Yds</u>
Sep 11	NE	L	1/1	10	9	1	0.0	0.0	0	0	0	0	0	0
Sep 18	TB	W	1/1	11	9	2	0.0	0.0	0	0	0	0	1	0
Sep 25	at Buf	L	1/1	9	6	3	1.0	7.0	0	0	0	1	0	0
Oct 2	LAR	L	1/1	9	9	0	0.0	0.0	0	0	0	0	0	0
Oct 6	at SF	W	1/1	6	4	2	0.0	0.0	0	0	0	0	0	0
Oct 17	NYJ	W	1/1	2	2	0	0.0	0.0	0	0	0	0	0	0
Oct 23	Sea	Τ	1/1	3	3	0	0.0	0.0	0	0	1	0	0	0
Oct 30	at Car	L	1/1	4	4	0	0.0	0.0	0	0	1	1	1	0
Nov 13	SF	W	1/1	7	7	0	0.0	0.0	0	0	0	0	0	0
Nov 20	at Min	L	1/1	3	2	1	0.0	0.0	0	0	0	0	0	0
Nov 27	at Atl	L	1/1	7	5	2	1.0	8.0	0	0	0	0	0	0
Dec 4	Was	W	1/1	5	3	2	0.0	0.0	0	0	1	0	0	0
Dec 11	at Mia	L	1/1	10	7	3	0.0	0.0	0	0	0	0	0	0
Dec 18	NO	L	1/1	6	4	2	0.0	0.0	0	0	2	0	0	0
Dec 24	at Sea	W	1/0	0	0	0	0.0	0.0	0	0	0	0	0	0
		DI	ACED	ON II		ED E	DECE	DVE	(Knc	A) ON	112	/27		

PLACED ON INJURED RESERVE (Knee) ON 12/27
15/14 92 74 18 2.0 15.0 0 0 5 2 2 0





JAUAN JENNINGS





6-3 × 212 × TENNESSEE

7.10.97 * MURFREESBORO, TN * 1ST YEAR * ACQUIRED D-7 IN '20

GOLDMINE

• When a deadly tornado hit Tennessee in March of 2020, Jennings turned his scheduled autograph session into a donation drop off benefiting those affected by the tornado. "Just to be able to go down there and help," said Jennings, "It means a lot because this is a place that helped build who I am today. I had just gotten to Knoxville from the Combine and to wake up and see that call about the tornado and see the devastation that's happened, it broke my heart." In addition to signing autographs and talking to young fans, Jennings organized donations to go toward the community. "A lot of people are contacting me and they're like, 'What can we do?'" Jennings said. "And I'm like, 'Just bring donations. I'll take care of the rest.' It just means a lot to be able to just come out here and help the community."




Since childhood, Jennings has immersed himself in athletics. Coming from a family of athletes, Jennings grew up with a competitive spirit. Older sister, Alexis, played collegiate basketball at Kentucky and South Carolina, collecting Second-Team All-SEC honors as a senior with the Gamecocks in 2018-19. "We were always outside going to the playgrounds or to the local YMCA to play against people," said Alexis. "We pretty much played anything and everything. We just loved to be outside doing anything that had to do with sports."

JENNINGS' GOLDEN NUGGETS His first name is pronounced juh-WAHN. In addition to football, Jennings played basketball at Blackman (Murfreesboro, TN) HS.

GOLDMINE (CONTINUED)

Jennings followed in the footsteps of his father, Bennie, who was a four-year letterman on the University of North Alabama's football team from 1987-90. The First-Team All-American registered 29 catches for 456 yards and four touchdowns as a senior. His athletic prowess earned him a spot in UNA's Hall of Fame for football.



ı					J	IENNING	s' care	ER ST	ATISTIC	5				
						R	ECEIVING				R	USHING		
	YEAR	TEAM	<u>GP</u>	<u>GS</u>	<u>NO</u>	YDS	<u>AVG</u>	<u>LG</u>	<u>TD</u>	<u>ATT</u>	YDS	<u>AVG</u>	<u>LG</u>	<u>TD</u>
	2020	SF	_	_	_	-PR/	ACTICE SQUA	AD —	-	_	_	-	-	_
	TOTALS		0	0	0	0	_	_	0	0	0	_	_	0

JENNINGS' TRANSACTIONS

Originally a 7th–round (217th overall) draft choice by SF in 2020...Waived by SF on 9/5/20...Signed to SF practice squad on 9/6/20...Placed on the practice squad Injured Reserve List on 10/24/20...Signed to Reserve/Future contract with SF on 1/4/21.



- x x x x x

2020

 Spent the majority of the season on the team's practice squad prior to being placed on the practice squad Injured Reserve List on 10/24.

COLLEGE

Appeared in 50 games (30 starts) in five years (2015-19) at Tennessee and finished his collegiate career ranked 5th in school history in recepts. (146), 4th in rec. yds. (2,153) and t-5th in TD recepts. (18). Also tallied 25 carries for 93 yds. and 1 TD. As a senior, was selected a team MVP and as a permanent team captain. Appeared in 13 games (9 starts) and registered 59 recepts. for 969 yds. and 8 TDs. Added 13 carries for 51 yds. and 1 TD on the ground. In 2018, appeared in 12 games (5 starts) and recorded 30 recepts. for 438 yds. and 3 TDs. Redshirted in 2017. In 2016, appeared in all 13 games (9 starts) and recorded 40 recepts. for 580 yds. and 7 TDs. Also threw a 4-yd. TD pass. As a freshman in 2015, appeared in 11 games (6 starts) and recorded 14 recepts. for 149 yds. Additionally completed 1 pass for a 58-yd. TD.

PERSONAL

- Attended Blackman (Murfreesboro, TN) HS where he completed 125 of 219 passes for 2,155 yds. and 22 TDs at QB. Was honored as the 2014 Tennessee Mr. Football Division I Class AAA Back of the Year as a senior.
- · Son of Angela Holman and Bennie Jennings.
- Brother of Alexis and Kendal Jennings and Elizabeth, Tinae and Tony Holman.
- · Majored in business administration at Tennessee.
- Born Bennie Jauan Jennings (7/10/97) in Cowan, TN.

INJURY REPORT

2020: Placed on the practice squad Injured Reserve List on 10/24.





DONTAE JOHNSON






6-2 × 200 × NORTH CAROLINA STATE

12.1.91 * PENNINGTON, NJ * 8TH YEAR * ACQUIRED FA IN '19

GOLDMINE

- During Week 13 of the 2020 season, 49ers players wore custom cleats as a part of the NFL's annual My Cause, My Cleats campaign. Johnson and his teammates highlighted their respective causes, with Johnson representing the Lucile Packard Children's Hospital.
- During the 2016 offseason, Johnson formed a special relationship with Will Randleman, a young man who suffered a traumatic neck injury while playing youth football in the Bay Area. Initially, Johnson was expecting his visit with Will to be a somber one. However, he was greeted by something unexpected. "He was in such amazing spirits. When I was talking to him, I saw his passion and love for football. We connected over that," said Johnson. When





Johnson visits Will, the two talk about the injury, but also go much deeper into their friendship. "We're friends now. It's amazing that we've opened up to each other. I've honestly learned so much from him," Johnson continued. "His attitude has really made me cherish and value the opportunity that I have. I just want to help any way I can and let him know he's not fighting this alone."

 In honor of the NFL's Crucial Catch campaign, the 49ers hosted a fashion show in October of 2017, featuring breast cancer and pediatric cancer warriors in apparel donated by Levi's®. Johnson, along with his 49ers teammates, walked the runway with cancer warriors as they shared their stories of strength and courage with the audience.




JOHNSON'S GOLDEN NUGGETS

- His first name is pronounced don-TAY.
- When he got the call that he was being drafted by the 49ers, San Francisco's 2014 first-round draft pick DB Jimmie Ward was one of the first phone calls that he received to congratulate him and tell him how excited he was that the two were going to be teammates. Ward and Johnson were roommates at the 2014 Senior Bowl.
- During the 2017 offseason, Johnson visited Langston Hughes Elementary School in East Orange, NJ in an effort to speak to the students and share his words of wisdom. Said Johnson, "We all have a dream and what you decide to do to get there is your choice. Make the best of it!"

GOLDMINE (CONTINUED)

NFL players once again had the chance to share the causes that
are important to them during all Week 13 games of 2017, as part
of the NFL's My Cause, My Cleats campaign. The initiative was a
culmination of collaborative work between the NFL and players
across the league. Johnson supported Lucile Packard Children's
Hospital for My Cause, My Cleats, where he is an active volunteer.
"After connecting with a child undergoing treatment at the hospital, I realized these diseases affect the whole family," said Johnson.
"My message to the children in treatment and their families: Your
courageous fight and perseverance do not go unnoticed!"







GOLDMINE (CONTINUED)

- Johnson, a sports management and business administration major, spent the summer prior to his senior year as a sports marketing intern with French West Vaughan, a marketing/public relations firm based out of Raleigh, NC. During his internship, he worked with some high-profile athletes and clients which provided great experience. "I actually got to do a few things with MoGo, the flavored mouthpiece that [former 49ers QB] Colin [Kaepernick] wears. I did that and then I did a few things for [Cincinnati Bengals DT] Geno Atkins, getting him some suits for the ESPY's." Johnson believes if he weren't a professional football player, that he had found his calling in sports marketing. He said, "That was definitely something I would do. Just the interaction with players and businesses, I felt like that was cool."
- In October of 2017, the 49ers partnered with Bags of Fun to deliver backpacks to children undergoing treatment at Lucile Packard Children's Hospital. Each bag was personalized with educational, interactive and fun toys to provide joy, laughter and relief from the stress and anxiety of being in the hospital. Johnson and his teammates spent time with patients receiving Bags of Fun and other families in the hospital to uplift them during a difficult time.



• The 49ers partnered with Furry Friends Pet Assisted Therapy Services for animal therapy, while providing confidence building activities for students in the Leland High School special needs program in an effort to erase the stigma attached to special needs. Johnson and his teammates spent time with students with autism, mental illness and learning disabilities as they play board games, working on social skills including conversational queues and eye contact through the hands-on activity. Players will also partner with animal therapy dogs to uplift students through one-on-one interactions. "Our job is a day-to-day job," said Johnson. "Something like this allows you to be a human again. You can put work to the side. When it's all said and done, this world should be about helping people. And everyone being respectful to each other, regardless of differences of race or ethnicity. That's what drives me to be out here. It brings me joy."



As part of Salute to Service Month, Johnson, along with his teammates and general manager, John Lynch, visited the USO office at the San Jose Military Entrance Processing Station to spend time with military applicants and their families as they took the Oath of Enlistment and shipped off to basic training.





JOHNSON'S CAREER STATISTICS

					TACKLES					II	NTERCEP	TIONS		F	UMBLES	;
YEAR	TEAM	GP	GS	TOT	SOL.	AST	SACKS	YDS	INT	YDS	<u>LG</u>	<u>TD</u>	PD	FF	FR	YDS
2014	SF	16	3	31	19	12	0.0	0.0	1	20	20t	1	6	0	0	0
2015	SF	16	3	31	23	8	0.0	0.0	0	0	_	0	5	0	0	0
2016	SF	15	0	11	10	1	0.0	0.0	0	0	_	0	3	0	0	0
2017	SF	16	16	76	68	8	0.0	0.0	1	50	50t	1	7	0	0	0
2018	SEA/BUF	ARZ 1	0	0	0	0	0.0	0.0	0	0	_	0	5	0	0	0
2019	SF/LA	C 9	0	2	2	0	0.0	0.0	0	0	_	0	0	0	0	0
2020	SF	14	3	19	14	5	1.0	11.0	0	0	_	0	3	0	0	0
ΤΩΤΔΙ	S	87	25	170	136	34	1.0	11 0	2	70	50t	2	24	0	0	0

PLAYOFFS

TACKLES										II.	NTERCEP	TIONS		F	UMBLES	•
YEAR	TEAM	<u>GP</u>	GS	TOT	SOL	<u>AST</u>	SACKS	YDS	INT	YDS	<u>LG</u>	<u>TD</u>	PD	FF	FR	YDS
2019	SF	0	0	0	0	0	0.0	0.0	0	0	-	0	0	0	0	0
TOTALS		0	0	0	0	0	0.0	0.0	0	0	_	0	0	0	0	0

Additional Statistics:

Special Teams Tackles - 28: 2014 (6); 2015 (6); 2016 (4); 2017 (1); 2019 (3); 2020 (8)

Special Teams Fumble Recoveries - 2: 2015 (2)

Blocked Field Goals – 1: 2015 (1) **Punt Returns – 1:** 2016 (1) **Punt Return Yards – 25:** 2016 (25)

Milestones:

NFL Debut: at Dal. (9/7/14); First Start: at Sea. (12/14/14); First INT: Regular Season – at StL (10/13/14 – QB Austin Davis); First INT Returned for a TD: Regular Season – at StL (10/13/14 – QB Austin Davis – 20 yds.); First Sack: Regular Season – vs. Sea. (1/3/21 – QB Russell Wilson)

JOHNSON'S CAREER HIGHS

Total Tackles: Regular Season – 9 at Ind. (10/8/17) **Solo:** Regular Season – 8 at Ind. (10/8/17) **Assists:** Regular Season – 3 vs. Arz. (12/28/14) **Interceptions:** Regular Season -1 (2 times) Last vs. Jax. (12/24/17) **Passes Defensed:** Regular Season -2 (5 times) Last at Arz. (10/1/17) **Sacks:** Regular Season -1.0 vs. Sea. (1/3/21)

JOHNSON'S TRANSACTIONS

Originally the second of two 4th–round (129th overall) draft choices by SF in 2014...Signed a one—year deal with Sea. on 4/11/18...Placed on the Active/Physically Unable to Perform List on 7/26/18...Activated from the Active/Unable to Perform List on 8/3/18...Placed on the Injured Reserve List on 9/8/18...Released by Sea. on 9/27/18...Signed a one—year deal with Buf. on 10/2/18...Released by Buf. on 10/30/18...Signed a one—year deal with Arz. on 11/27/18...Released by KC on 5/20/19...Signed a one—year deal with SF on 5/28/19...Released by SF on 8/30/19...Signed a one—year with LAC on 9/11/19...Released by LAC on 9/28/19...Signed a one—year deal with SF on 10/3/19...Released by SF on 11/11/19... Signed a one—year deal with SF on 12/11/19...Re—signed with SF on a one—year deal on 4/13/20...Released by SF on 9/5/20...Signed to SF practice squad on 9/6/20...Promoted to SF active roster on 9/16/20...Re—signed with SF on a one—year deal on 3/19/21.





2020 (SAN FRANCISCO)

- Appeared in 14 games (3 starts) and recorded 19 tackles, 3 PDs and 1.0 sack.
- Sacked Seahawks QB Russell Wilson at the end of the 1st half vs. Sea. (1/3/21), for the 1st sack of his career.

2019 (LOS ANGELES CHARGERS/SAN FRANCISCO)

 Played in 9 games and registered 2 tackles and 3 special teams tackles.

2018 (SEATTLE/BUFFALO/ARIZONA)

- Spent the first 3 games with Sea. on the Injured Reserve List prior to being released on 9/27. Later signed with Buf. and appeared in 1 game and was released on 10/30. Was inactive for 3 games after signing with Arz. on 11/27 and was released by the team on 12/18.
- Made his season debut with Buf. at Ind. (10/21), his only game action on the season.

2017 (SAN FRANCISCO)

- Started all 16 games and registered career highs in tackles (76) and PDs (7). Also had 1 INT that he returned 50 yds. for a TD.
- Picked off Jaguars QB Blake Bortles and returned the pass 50 yds. for a TD vs. Jax. (12/24). It marked his 2nd career INT and 2nd INT for a TD (10/13/14 at StL - 20-yd. TD). His pick-6 was the 1st for the 49ers since DB Jimmie Ward tallied one at Chi. (12/6/15).

2016 (SAN FRANCISCO)

 Appeared in 15 games and totaled 11 tackles and 3 PDs while adding 4 special teams tackles.

2015 (SAN FRANCISCO)

- Appeared in all 16 games (3 starts) for the 2nd consecutive season and totaled 31 tackles with 5 PDs.
- Tied his career high with 7 tackles and 2 PDs vs. Atl. (11/8).

2014 (SAN FRANCISCO)

- Played in 16 games (3 starts) and registered 21 tackles, 1 INT, which was returned for a TD, and 6 PDs.
- Picked off Rams QB Austin Davis late in the 4th qtr. and returned it 20 yds. for a TD, sealing the victory at StL (10/13). It marked Johnson's 1st career INT and TD and he became only the 7th rookie in franchise history to accomplish that feat, and 1st since CB Jason Webster in 2000 [70 yds. vs. Atl. (11/19/00)].
- Broke up a pass by Giants QB Eli Manning late in the 4th qtr. at the goal line that was intercepted by LB Chris Borland at NYG (11/16).

COLLEGE

Played in 50 games (28 starts) and totaled 217 tackles, 3 INTs, 4.0 sacks, 2 FFs, 10 PDs and 7.5 TFLs for the Wolfpack. As a senior, started all 12 games, registered 82 tackles, 3 INTs, 1 FF and 2 PDs. In 2012, started all 13 games, and recorded 80 tackles, 1.0 sack, 1 FF, 4.5 TFLs and 4 PDs. As a sophomore, played in 13 games (2 starts), and notched 30 tackles, 3.0 sacks, 3 TFLs and 3 PDs. In 2010, played in 12 games (1 start), and tallied 25 tackles and 1 PD.

PERSONAL

- Graduated with a degree in sport management at North Carolina State.
- Attended Pennington Prep (NJ) HS, where he earned first-team New Jersey all-area honors.
- Was a member of the Pack's Pact Program at North Carolina State, which encourages campus leadership and networking.
- Born Dontae Tyron Johnson (12/1/91) in Pennington, NJ.

INJURY REPORT

2016: Inactive at LAR (12/24) with a groin injury.

2018: Placed on the Injured Reserve List on 9/8 with a hip injury.

2020: Inactive 2 games [vs. Mia. (11/10) and vs. LAR (10/18)] with a groin injury.



JOHNSON'S GAME-BY-GAME

2014 (Sa	2014 (San Francisco)													
Date	Opp	W/L	P/S	Tot	Sol	Ast	Sk	Yds	Int	Yds	PD	FF	FR	Yds
Sep 7	at Dal	W	1/0	2	1	1	0.0	0.0	0	0	2	0	0	0
Sep 14	Chi	L	1/0	1	0	1	0.0	0.0	0	0	0	0	0	0
Sep 21	at Arz	L	1/0	0	0	0	0.0	0.0	0	0	0	0	0	0
Sep 28	Phi	W	1/0	0	0	0	0.0	0.0	0	0	0	0	0	0
Oct 5	KC	W	1/0	0	0	0	0.0	0.0	0	0	0	0	0	0
Oct 13	at StL	W	1/0	0	0	0	0.0	0.0	1	20t	1	0	0	0
Oct 19	at Den	L	1/0	2	1	1	0.0	0.0	0	0	0	0	0	0
Nov 2	StL	L	1/0	0	0	0	0.0	0.0	0	0	0	0	0	0
Nov 9	at NO	W	1/0	0	0	0	0.0	0.0	0	0	0	0	0	0
Nov 16	at NYG	W	1/0	4	2	2	0.0	0.0	0	0	1	0	0	0
Nov 23	Was	W	1/0	0	0	0	0.0	0.0	0	0	0	0	0	0
Nov 27	Sea	L	1/0	0	0	0	0.0	0.0	0	0	0	0	0	0
Dec 7	at 0ak	L	1/0	7	5	2	0.0	0.0	0	0	0	0	0	0
Dec 14	at Sea	L	1/1	4	3	1	0.0	0.0	0	0	1	0	0	0
Dec 20	SD	L	1/1	4	3	1	0.0	0.0	0	0	0	0	0	0
Dec 28	Arz	W	1/1	7	4	3	0.0	0.0	0	0	1	0	0	0
TOTALS			16/3	31	19	12	0.0	0.0	1	20t	6	0	0	0

2017 (Sa	an Franc	cisco	o)											
<u>Date</u> `	Орр	W/L	P/S	Tot	Sol	Ast	Sk	Yds	Int	Yds	PD	FF	FR	Yds
Sep 10	Car	L	1/1	2	2	0	0.0	0.0	0	0	0	0	0	0
Sep 17	at Sea	L	1/1	4	2	2	0.0	0.0	0	0	0	0	0	0
Sep 21	LAR	L	1/1	3	2	1	0.0	0.0	0	0	0	0	0	0
Oct 1	at Arz	L	1/1	8	7	1	0.0	0.0	0	0	2	0	0	0
Oct 8	at Ind	L	1/1	9	8	1	0.0	0.0	0	0	0	0	0	0
Oct 15	at Was	L	1/1	3	2	1	0.0	0.0	0	0	1	0	0	0
Oct 22	Dal	L	1/1	6	6	0	0.0	0.0	0	0	0	0	0	0
Oct 29	at Phi	L	1/1	2	2	0	0.0	0.0	0	0	1	0	0	0
Nov 5	Arz	L	1/1	5	4	1	0.0	0.0	0	0	1	0	0	0
Nov 12	NYG	W	1/1	5	5	0	0.0	0.0	0	0	0	0	0	0
Nov 26	Sea	L	1/1	4	4	0	0.0	0.0	0	0	1	0	0	0
Dec 3	at Chi	W	1/1	1	1	0	0.0	0.0	0	0	0	0	0	0
Dec 10	at Hou	W	1/1	7	7	0	0.0	0.0	0	0	0	0	0	0
Dec 17	Ten	W	1/1	6	6	0	0.0	0.0	0	0	0	0	0	0
Dec 24	Jax	W	1/1	6	5	1	0.0	0.0	1	50	1	0	0	0
<u>Dec 31</u>	at LAR	W	1/1	5	5	0	0.0	0.0	0	0	0	0	0	0
TOTALS			16/16	76	68	8	0.0	0.0	1	50	7	0	0	0

2015 (San Francisco)														
Date	Орр	W/L	P/S	Tot	Sol	Ast	Sk	Yds	Int	Yds	PD	FF	FR	Yds
Sep 14	Min	W	1/0	4	3	1	0.0	0.0	0	0	0	0	0	0
Sep 20	at Pit	L	1/0	1	1	0	0.0	0.0	0	0	0	0	0	0
Sep 27	at Arz	L	1/0	2	1	1	0.0	0.0	0	0	2	0	0	0
Oct 4	GB	L	1/0	0	0	0	0.0	0.0	0	0	0	0	0	0
Oct 11	at NYG	L	1/0	0	0	0	0.0	0.0	0	0	0	0	0	0
Oct 18	Bal	W	1/0	0	0	0	0.0	0.0	0	0	0	0	0	0
Oct 22	Sea	L	1/0	0	0	0	0.0	0.0	0	0	0	0	0	0
Nov 1	at StL	L	1/0	0	0	0	0.0	0.0	0	0	0	0	0	0
Nov 8	Atl	W	1/1	7	6	1	0.0	0.0	0	0	2	0	0	0
Nov 22	at Sea	L	1/0	2	1	1	0.0	0.0	0	0	0	0	0	0
Nov 29	Arz	L	1/0	3	2	1	0.0	0.0	0	0	0	0	0	0
Dec 6	at Chi	W	1/0	0	0	0	0.0	0.0	0	0	0	0	0	0
Dec 13	at Cle	L	1/0	1	0	1	0.0	0.0	0	0	0	0	0	0
Dec 20	Cin	L	1/0	1	1	0	0.0	0.0	0	0	0	0	0	0
Dec 27	at Det	L	1/1	5	4	1	0.0	0.0	0	0	1	0	0	0
Jan 3	StL	W	1/1	5	4	1	0.0	0.0	0	0	0	0	0	0
TOTALS			16/3	31	23	8	0.0	0.0	0	0	5	0	0	0

2018 (Seattle/Buffalo/Arizona)													
Date `	Орр	W/L	P/S	Tot	Sol Ast	Sk	Yds	Int	Yds	PD	FF	FR	Yds
					WITH SE	Α							
Sep 9	at Den	L	_	_	INJURE	D RE	SER\	/E (H	lip)	_	_	_	_
Sep 17	at Chi	L	_	_	INJURE	D RE	SER\	/E (H	lip)	_	_	_	_
Sep 23	Dal	W	_	_	INJURE	D RE	SER\	/E (H	lip)	_	_	_	_
			RE	LEAS	ED BY SE	A OI	N 9/2	7					
			S	IGNE	D BY BUF	ON	10/2						
Oct 7	Ten	W	_	_	INACTI	٧E	_	_	_	_	_	_	_
Oct 14	at Hou	L	_	_	INACTI	VE	_	_	_	_	_	_	_
Oct 21	at Ind	L	1/0	0	0 0	0.0	0.0	0	0	0	0	0	0
Oct 29	NE	L	_	_	INACTI	٧E	_	_	_	_	_	_	_
			RE	LEASI	ED BY BU	F ON	10/3	30					
			S	IGNE) BY ARZ	ON .	11/27	7					
Dec 2	at Chi	W	_	_	INACTI	٧E	_	-	_	_	_	_	_
Dec 9	at Hou	W	_	_	INACTI	٧E	_	_	_	_	_	_	_
Dec 16	Ten	W	_	_	INACTI	٧E	_	l –	_	_	_	_	_
			RE	LEASI	ED BY AR	Z ON	l 12/1	18					
TOTALS			1/0	0	0 0	0.0	0.0	0	0	0	0	0	0

2016 (San Francisco)														
Date	Орр	W/L	P/S	Tot	Sol	Ast	Sk	Yds	Int	Yds	PD	FF	FR	Yds_
Sep 12	LAR	W	1/0	1	1	0	0.0	0.0	0	0	1	0	0	0
Sep 18	at Car	L	1/0	0	0	0	0.0	0.0	0	0	0	0	0	0
Sep 25	at Sea	L	1/0	0	0	0	0.0	0.0	0	0	0	0	0	0
Oct 2	Dal	L	1/0	0	0	0	0.0	0.0	0	0	0	0	0	0
Oct 6	Arz	L	1/0	0	0	0	0.0	0.0	0	0	0	0	0	0
Oct 16	at Buf	L	1/0	0	0	0	0.0	0.0	0	0	0	0	0	0
Oct 23	TB	L	1/0	0	0	0	0.0	0.0	0	0	0	0	0	0
Nov 6	NO	L	1/0	0	0	0	0.0	0.0	0	0	0	0	0	0
Nov 13	at Arz	L	1/0	1	1	0	0.0	0.0	0	0	0	0	0	0
Nov 20	NE	L	1/0	0	0	0	0.0	0.0	0	0	0	0	0	0
Nov 27	at Mia	L	1/0	2	1	1	0.0	0.0	0	0	0	0	0	0
Dec 4	at Chi	L	1/0	0	0	0	0.0	0.0	0	0	0	0	0	0
Dec 11	NYJ	L	1/0	2	2	0	0.0	0.0	0	0	0	0	0	0
Dec 18	at Atl	L	1/0	1	1	0	0.0	0.0	0	0	0	0	0	0
Dec 24	at LAR	W	_	_	IN.	ACTI	VE (G	roin)	_	_	_	_	_	_
Jan 1	Sea	L	1/0	4	4	0	0.0	0.0	0	0	2	0	0	0
TOTALS			15/0	11	10	1	0.0	0.0	0	0	3	0	0	0

Feb 2 at KC
TOTALS



$- \times \times \times \times$

JOHNSON'S GAME-BY-GAME

2019 (Los Angeles Chargers/San Francisco) Date Opp W/L P/S Tot Sol Ast Sk Yds Int Yds PD FF FR Yds														
Date	Орр	W/L	P/S	Tot	Sol	Ast	Sk	Yds	Int	Yds	PD	FF	FR	Yds_
					WI	TH	LAC							
Sep 15	at Det	L	1/0	0	0	0	0.0	0	0	0	0	0	0	0
Sep 22	Hou	L	1/0	0	0	0	0.0	0	0	0	0	0	0	0
			RE	LEAS	ED B	Y L	10 O	N 9/2	8					
				SIGNI	ED BY	/ SF	ON 1	0/3						
Oct 7	Cle	W	1/0	0	0	0	0.0	0.0	0	0	0	0	0	0
Oct 13	at LAR	W	1/0	0	0	0	0.0	0.0	0	0	0	0	0	0
Oct 20	at Was	W	1/0	0	0	0	0.0	0.0	0	0	0	0	0	0
Oct 27	Car	W	1/0	2	2	0	0.0	0.0	0	0	0	0	0	0
Oct 31	at Arz	W	1/0	0	0	0	0.0	0.0	0	0	0	0	0	0
			R	ELEAS	SED E	BY S	F ON	11/1	1					
				SIGNE	D BY	'SF	ON 1	2/11						
Dec 15	Atl	L	1/0	0	0	0	0.0	0.0	0	0	0	0	0	0
Dec 21	LAR	W	1/0	0	0	0	0.0	0.0	0	0	0	0	0	0
Dec 29	at Sea	W	_	_	-IN	IACT	IVE	_	_	_	_	_	_	
TOTALS			9/0	2	2	0	0.0	0.0	0	0	0	0	0	0
2019 Po	stseaso	n												
<u>Date</u>	Орр	W/L	P/S	Tot	Sol	Ast	Sk	Yds	Int	Yds	PD	FF	FR	<u>Yds</u>
Jan 11	Min	W	_	_	−IN	IACT	IVE	-	_	_	_	_	_	_
Jan 19	GB	W	_	_	−IN	IACT	IVE	-	_	_	-	_	-	-
Feb 2	at KC	L	_	_	-IN	IACT	IVE	_	_		_	_	_	

0/0 0 0 0 0.0 0.0 0 0 0 0 0 0

Date `	an Franc Opp		P/S	Tot	Sol	Δst	Sk	Yds	Int	2hY	ΡN	FF	FR	PhY
Date	Орр		GNED											Iuc
			ROMOT					•			12			
Con 12	Arz	- [1/0	0	0 3F	0		0.0) ()	0	n	Ω	0
Sep 13	AIZ	L D	EVERTI	•	•	-			-	•	•		0	U
										•		9/ 1	4	
000	. t. ND/ 1		ROMOT	ו עם	U SF								_	_
Sep 20	at NYJ	W	1/0	1	1	0	0.0	0.0	0	0	0	0	0	0
Sep 27	at NYG	W	1/0	1	1	0	0.0	0.0	0	0	1	0	0	0
Oct 4	Phi	L	1/1	3	2	1	0.0	0.0	0	0	1	0	0	0
Oct 11	Mia	L	_	_	IN.	ACTI	VE (G	roin)	_	_	_	_	_	_
Oct 18	LAR	W	_	_	IN.	ACTI	VE (G	roin)	_	_	_	_	_	_
Oct 25	at NE	W	1/0	0	0	0	0.0	0.0	0	0	0	0	0	0
Nov 1	at Sea	L	1/0	0	0	0	0.0	0.0	0	0	0	0	0	0
Nov 5	GB	L	1/0	0	0	0	0.0	0.0	0	0	0	0	0	0
Nov 15	at NO	L	1/0	0	0	0	0.0	0.0	0	0	0	0	0	0
Nov 29	at LAR	W	1/0	0	0	0	0.0	0.0	0	0	0	0	0	0
Dec 7	Buf	L	1/1	7	6	1	0.0	0.0	0	0	1	0	0	0
Dec 13	Was	L	1/1	3	2	1	0.0	0.0	0	0	0	0	0	0
Dec 20	at Dal	Ĺ	1/0	0	0	0	0.0	0.0	0	0	0	0	0	0
Dec 26	at Arz	W	1/0	0	0	0		0.0	0	0	0	0	0	0
Jan 3	Sea	ï	1/0	4	2	2		11.0	0	0	0	0	0	0
TOTALS	004		14/3	19	14	5		11.0		0	3	Ō	0	0





D.J. JONES





6-0 × 305 × MISSISSIPPI

1.19.95 * PIEDMONT, SC * 5TH YEAR * ACQUIRED D-6A IN '17

GOLDMINE

• Jones decided to pop the question to his girlfriend, Kayla Fannin, ahead of the San Francisco 49ers *Monday Night Football* contest against the Cleveland Browns. Fannin and family gathered on the sidelines for pregame photos when Jones distracted his girlfriend and dropped to a knee behind her. The emotional affair was featured on the video boards across Levi's® Stadium with the aid of teammate Solomon Thomas. "I was like 'Let's do it on the field. I know some people you can talk to.' I told him 'Bro, this is your special day. You want to get it perfect," said Thomas. "We're going to go to the right people and get this done the right way.' And he did."



 D.J.'s father, "Big Dave," owns a BBQ and catering business which is based around his two sauces, Big Dave's Texas Red and Big Dave's All-American Hawaiian Bold Gold. Big Dave cooked for over 200 members of the 49ers family, from players to coaches and staff along with their significant others as the team finished 2019 mini-camp.





JONES' GOLDEN NUGGETS

- Jones transferred to Ole Miss following two seasons (2013-14) at East Mississippi Community College (Scooba, MS), the school that was featured in the 2016 Netflix documentary "Last Chance U".
- After playing in every game of his junior season with the Rebels, Jones earned the Jeff Hamm Memorial Award as the Rebels' most improved defensive player in the spring of 2016.

TO DATE (CONTINUED)

GOLDMINE (CONTINUED)

 NFL players had the opportunity to participate in the NFL's annual My Cause, My Cleats campaign during a designated home game between Weeks 13-15 of 2018. Jones and his teammates represented their respective causes with custom-designed cleats in an effort to raise awareness and funding. CityTeam offers help and hope to those in need with hot meals, shelter, life transformation programs, clothing, hygiene items, learning and career help, discovery Bible studies, and more.



 Prior to Week 2's matchup in Cincinnati during the 2019 season, the 49ers spent time in Youngstown, OH, where they participated in the Community Blitz. Jones and some of his teammates visited the Akron Children's hospital as players went from room to room to visit and meet some of the young patients.







GOLDMINE (CONTINUED)

• The 49ers worked alongside the humanitarian-relief organization Convoy of Hope in December of 2018, and hosted 1,500 guests in-need from Bay Area nonprofits and schools at Levi's® Stadium for a free holiday resource fair. Jones and his 49ers teammates distributed groceries, toys, books, shoes and other holiday offerings to the guests. The attendees also received haircuts, utilized



health resources and took family portraits or professional headshots. Convoy of Hope is a nonprofit organization that directs children's feeding initiatives, hosts community outreach programs and provides disaster response resources to those in need in the Bay Area and throughout the world.

 Jones transferred to Ole Miss following two seasons (2013-14) at East Mississippi Community College (Scooba, MS), the school that was featured in the 2016 Netflix documentary "Last Chance U". During his two seasons in Scooba, Jones helped lead EMCC to a 24-0 record and back-to-back NJCAA National Championships. Prior to transferring, Jones was listed as the No. 3 junior college prospect in the country by 247sports.com and ESPN.com. Jones and his teammates joined Levi's in support of breast, colon and pediatric cancer warriors at the Crucial Catch Fashion Show presented by Dignity Health in October of 2018. 49ers players and cancer warriors took to the runway to show off their attire and share their stories of strength and courage with the audience.



- During the 2017 offseason, Jones took on the role of weatherman for FOX Carolina News. He even sounded the part, speaking of a hot day, "Drink water. Get some fluids in you."
- After transferring, Jones immediately became one of the strongest Rebels. According to NFL.com, he benched 440 pounds, squatted 650 pounds and had a max clean of 330 pounds when he finished his time at East Mississippi Community College.

						Ini	NES' CAI	OFFR S1	PATIS	TICS						
					TACKLES	301	125 CAI	NEEK S			NTERCEPT	TIONS		F	UMBLES	
YEAR	TEAM	<u>GP</u>	<u>GS</u>	<u>T0T</u>	<u>SOL</u>	AST	SACKS	YDS	<u>INT</u>	YDS	<u>LG</u>	TD	<u>PD</u>	FF	FR	YDS
2017	SF	9	0	10	8	2	0.0	0.0	0	0	_	0	1	0	0	0
2018	SF	10	4	16	10	6	0.0	0.0	0	0	_	0	0	0	0	0
2019	SF	11	11	23	19	4	2.0	17.0	0	0	-	0	0	1	0	0
2020	SF	14	14	20	14	6	3.0	16.0	0	0	_	0	1	0	0	0
TOTALS		44	29	69	51	18	5.0	33.0	0	0	-	0	2	1	0	0
PLAYOF	-S															
					TACKLES					IN	ITERCEP ¹	TIONS		F	UMBLES	3
YEAR	TEAM	<u>GP</u>	<u>GS</u>	<u>T0T</u>	SOL	AST	SACKS	YDS	INT	YDS	<u>LG</u>	TD	PD	FF	FR	YDS
2019	SF	_	_	_	_	IN	JURED RESE	RVE (Ankle)	_	_	_	_		_	_	_
TOTALS		0	0	0	0	0	0.0	0.0	0	0	_	0	0	0	0	0

Milestones:

NFL Debut: vs. Car. (9/10/17); First Start: vs. Den. (12/9/18); First Sack: Regular Season – vs. Car. (10/27/19 – QB Kyle Allen)

JONES' CAREER HIGHS

Total Tackles: Regular Season – 5 vs. Car. (10/27/19) **Solo:** Regular Season – 4 (3 times) Last vs. GB (11/24/19) **Assists:** Regular Season – 2 (3 times) Last vs. Sea. (1/3/21) Passes Defensed: Regular Season – 1 (2 times) Last vs. Arz. (9/13/20) Sacks: Regular Season – 1.0 (5 times) Last at Arz. (12/26/20)

Forced Fumbles: Regular Season – 1 at NO (12/8/19)

JONES' TRANSACTIONS

Originally the first of two 6th-round (198th overall) draft choices by SF in 2017...Placed on the Injured Reserve List on 12/14/19...Placed on the Reserve/CO-VID-19 List on 11/23/20...Activated from the Reserve/COVID-19 List on 12/2/20...Re-signed with SF on a one-year deal on 3/22/21.

263



2020

- Started all 14 games in which he appeared and recorded 20 tackles, 3.0 sacks and 1 PD.
- Brought down Cardinals QB Kyler Murray vs. Arz. (9/13) for 1.0 sack.
- Brought down Eagles QB Carson Wentz vs. Phi. (10/4) for a 7-yd. sack.
- Registered 1 tackle and 1.0 sack of Cardinals QB Kyler Murray at Arz. (12/26), setting a career-high with his 3rd sack of the season and the 5th of his career.

2019

- Started all 11 games in which he appeared and registered singleseason career-highs in tackles (23), sacks (2.0) and FFs (1) before being placed on the Injured Reserve List on 12/14.
- Sacked Panthers QB Kyle Allen for a 7-yd. loss vs. Car. (10/27), which marked his 1st career sack. Added a career-high 5 tackles.
- Brought down Seahawks QB Russell Wilson for a 7-yd. sack vs. Sea.
 (11/11). his 2nd sack of the season and 2nd of his career.
- Forced a Saints RB Alvin Kamara fumble at NO (12/8), the first FF of his career.

2018

- Saw action in 10 games and registered a career high in starts (4) and tackles (16).
- Made his first career start vs. Den. (12/9) and tied his career high with 4 tackles.

2017

 Played in 9 games and registered 10 tackles, including a careerhigh 4 tackles vs. Dal. (10/22).

COLLEGE

In two seasons at Ole Miss, played in 25 games (15 starts) and registered 70 tackles, 6.0 sacks, 8.5 TFLs, 1 INT, 1 FF, 1 FR and 1 PD. In 2016, started all 12 games and tallied 30 tackles, 2.0 sacks, 3.0 TFLs, 1 INT and 1 FR. As a junior, played in 13 games (3 starts) and notched 40 tackles, 4.0 sacks, 5.5 TFLs and 1 FF. Began his collegiate career at East Mississippi Community College in Scooba, MS. A two-year starter, helped guide East Mississippi to a 24-0 record and two NJCAA national championships. As a sophomore, earned MACJC all-region and all-state honors. Played in 12 games and recorded 29 tackles, 4.0 sacks, 8.5 TFLs and 2 FFs. In 2013, played in 12 games and registered 49 tackles, 8.0 sacks, 5.0 TFLs and 1 FF.

PERSONAL

- Attended Wren (Piedmont, SC) HS, and was a Shrine Bowl of the Carolinas participant as a senior.
- Also played basketball and threw discus and shot put on the track & field team.
- Born David Oliver Jones (1/19/95) in Piedmont, SC.
- · Majored in general studies.

INJURY REPORT

2017: Inactive vs. Arz. (11/5) with a knee injury.

2019: Inactive at Was. (10/20) with a hamstring injury. Inactive vs. Arz. (11/17) with a groin injury. Placed on the Injured Reserve List on 12/14 with an ankle injury.

2020: Inactive vs. Was. (12/13) with an ankle injury.



JONES' GAME-BY-GAME

2017														
Date	Орр	W/L	P/S	Tot	Sol	Ast	Sk	Yds	Int	Yds	PD	FF	FR	Yds
Sep 10	Car	L	1/0	1	1	0	0.0	0.0	0	0	0	0	0	0
Sep 17	at Sea.	L	1/0	1	1	0	0.0	0	0	0	1	0	0	0
Sep 21	LAR	L	1/0	0	0	0	0.0	0	0	0	0	0	0	0
Oct 1	at Arz	L	1/0	0	0	0	0.0	0	0	0	0	0	0	0
Oct 8	at Ind	L	1/0	2	0	2	0.0	0	0	0	0	0	0	0
Oct 15	at Was	L	1/0	2	2	0	0.0	0	0	0	0	0	0	0
Oct 22	Dal	L	1/0	4	4	0	0.0	0	0	0	0	0	0	0
Oct 29	at Phi	L	1/0	0	0	0	0.0	0	0	0	0	0	0	0
Nov 5	Arz	L	_	_	IN	ACTI	VE (K	nee)	_	_	_	_	_	_
Nov 12	NYG	W	1/0	0	0	0	0.0	0	0	0	0	0	0	0
Nov 26	Sea	L	_	_	IN	ACTI	VE	_	_	_	_	_	_	_
Dec 3	at Chi	W	_	_	IN	ACTI	VE	_	_	_	_	_	_	_
Dec 10	at Hou	W	_	_	IN	ACTI	VE	_	_	_	_	_	_	_
Dec 17	Ten	W	_	_	IN	ACTI	VE	_	_	_	_	_	_	_
Dec 24	Jax	W	_	_	IN	ACTI	VE	_	_	_	_	_	_	_
Dec 31	at LAR	W	_	_	IN	ACTI	VE	_	_	_	_	_	_	
TOTALS			9/0	10	8	2	0.0	0	0	0	1	0	0	0

2018														
Date	Орр	W/L	P/S	Tot	Sol	Ast	Sk	Yds	Int	Yds	PD	FF	FR	Yds
Sep 9	at Min	L	1/0	2	2	0	0.0	0.0	0	0	0	0	0	0
Sep 16	Det	W	1/0	0	0	0	0.0	0.0	0	0	0	0	0	0
Sep 23	at KC	L	1/0	1	0	1	0.0	0.0	0	0	0	0	0	0
Sep 30	at LAC	L	1/0	1	0	1	0.0	0.0	0	0	0	0	0	0
Oct 7	Arz	L	_	_	IN.	ACTI	VE	_	_	_	_	_	_	_
Oct 15	at GB	L	_	_	IN	ACTI	VE	_	_	_	_	_	_	_
Oct 21	LAR	L	_	_	IN	ACTI	VE	_	_	_	_	_	_	_
Oct 28	at Arz	L	_	_	IN	ACTI	VE	_	_	_	_	_	_	_
Nov 1	0ak	W	1/0	0	0	0	0.0	0	0	0	0	0	0	0
Nov 12	NYG	L	1/0	0	0	0	0.0	0	0	0	0	0	0	0
Nov 25	at TB	L	_	_	IN	ACTI	VE	_	_	_	_	_	_	_
Dec 2	at Sea	L	_	_	IN	ACTI	VE	_	_	_	_	_	_	_
Dec 9	Den	W	1/1	4	2	2	0.0	0	0	0	0	0	0	0
Dec 16	Sea	W	1/1	2	1	1	0.0	0	0	0	0	0	0	0
Dec 23	Chi	L	1/1	3	2	1	0.0	0	0	0	0	0	0	0
Dec 30	at LAR	L	1/1	3	3	0	0.0	0	0	0	0	0	0	0
TOTALS			10/4	16	10	6	0.0	0	0	0	0	0	0	0

2019														
Date	Орр	W/L	P/S	Tot	Sol	Ast	Sk	Yds	Int	Yds	PD	FF	FR	Yds
Sep 8	at TB	W	1/1	1	1	0	0.0	0	0	0	0	0	0	0
Sep 15	at Cin	W	1/1	0	0	0	0.0	0.0	0	0	0	0	0	0
Sep 22	Pit	W	1/1	3	3	0	0.0	0.0	0	0	0	0	0	0
Oct 7	Cle	W	1/1	0	0	0	0.0	0.0	0	0	0	0	0	0
Oct 13	at LAR	W	1/1	4	3	1	0.0	0.0	0	0	0	0	0	0
Oct 20	at Was	W	_	_	_	INAC	TIVE	(Ham	ıstrir	ng)—	_	_	_	_
Oct 27	Car	W	1/1	5	4	1	1.0	10.0	0	0	0	0	0	0
Oct 31	at Arz	W	1/1	2	2	0	0.0	0.0	0	0	0	0	0	0
Nov 11	Sea	L	1/1	1	1	0	1.0	7.0	0	0	0	0	0	0
Nov 17	Arz	W	_	_	_	INAC	TIVE	(Groi	n)—	_	_	_	_	_
Nov 24	GB	W	1/1	4	4	0	0.0	0.0	0	0	0	0	0	0
Dec 1	at Bal	L	1/1	1	0	1	0.0	0.0	0	0	0	0	0	0
Dec 8	at NO	W	1/1	2	1	1	0.0	0.0	0	0	0	1	0	0
		PL	ACED	ON II	NJUF	RED F	RESE	RVE ((Ank	(le) 0	N 12	/14	'	
TOTALS			11/11	23	19	4	2.0	17.0	0	0	0	1	0	0
2020														
Date	Onn	W/I	D/C	Tot	Sal	Λct	C۱	Vdc	Int	Vdc	DΠ	EE	ED	Vdc

IUIALS			11/11	23	19	4	2.0	17.0	U	U	U		U	U
2020	_													
<u>Date</u>	Орр	W/L		Tot	Sol	Ast	Sk	Yds	Int	Yds	PD	FF	FR	<u>Yds</u>
Sep 13	Arz	L	1/1	1	1	0	1.0	1.0	0	0	1	0	0	0
Sep 20	at NYJ	W	1/1	3	3	0	0.0	0.0	0	0	0	0	0	0
Sep 27	at NYG	W	1/1	0	0	0	0.0	0.0	0	0	0	0	0	0
Oct 4	Phi	L	1/1	1	1	0	1.0	7.0	0	0	0	0	0	0
Oct 11	Mia	L	1/1	2	1	1	0.0	0.0	0	0	0	0	0	0
Oct 18	LAR	W	1/1	1	0	1	0.0	0.0	0	0	0	0	0	0
Oct 25	at NE	W	1/1	2	1	1	0.0	0.0	0	0	0	0	0	0
Nov 1	at Sea	L	1/1	3	2	1	0.0	0.0	0	0	0	0	0	0
Nov 5	GB	L	1/1	0	0	0	0.0	0.0	0	0	0	0	0	0
Nov 15	at NO	L	1/1	1	1	0	0.0	0.0	0	0	0	0	0	0
			PLACE	D ON	RES	ERV	E/C0	VID-	19 (ON 11	/23			
Nov 29	at LAR	W	_	-R	ESEF	RVE/C	COVID	19	_	_	_	_	_	_
			ACTIVA	TED	FRO	M RI	ESER	VE/C	OVII) –19	ON	12/2	2	
Dec 7	Buf	L	1/1	0	0	0	0.0	0.0	0	0	0	0	0	0
Dec 13	Was	L	_	-IN	IACT	IVE (4nkle	e) —	_	_	_	_	_	_
Dec 20	at Dal	L	1/1	1	1	0	0.0	0.0	0	0	0	0	0	0
Dec 26	at Arz	W	1/1	1	1	0	1.0	8.0	0	0	0	0	0	0
Jan 3	Sea	L	1/1	4	2	2	0.0	0.0	0	0	0	0	0	0
TOTALS			14/14	20	14	6	3.0	16.0	0	0	1	0	0	0





KYLE JUSZCZYK





6-1 × 235 × HARVARD

4.23.91 × LODI, OH × 9TH YEAR × ACQUIRED FA IN 17

AWARDS & HONORS

2016: AFC Pro Bowl

2017: Bill Walsh Award, NFC Pro Bowl, 49ers Commu-

nity Relations Youth Football Award

2018: NFC Pro Bowl 2019: NFC Pro Bowl 2020: NFC Pro Bowl

CAREER HIGHLIGHTS

- · Led all NFL FBs in 2015 after registering career highs in recepts. (41), rec. yds. (321) and rec. TDs (4) for a Ravens offense that set a single-season team-record in net passing yds. (4,271).
- In 2016, finished with 37 recepts. for 266 yds. and was PRO BOWL selected to his 1st career Pro Bowl.

GOLDMINE

- NFL players had the opportunity to participate in the NFL's annual My Cause, My Cleats campaign during PRO BOWL Week 14 of the 2019 season. Juszczyk and his teammates represented their respective causes with custom-designed cleats in an effort to raise awareness and funding. Juszczyk represented the Breast Cancer Research Foundation, saying, "I play to honor my wife's mother, Virginia."
- NFL players had the opportunity to participate in the NFL's annual My Cause, My Cleats campaign during a designated home game between Weeks 13-15 of 2018. Juszczyk and his teammates represented their respective causes with custom-designed cleats in an effort to raise awareness and funding. The Crohn's & Colitis Foundation is a volunteer-fueled organization dedicated to finding cures

for Crohn's disease and ulcerative colitis, and improving the quality of life of children and adults affected by these diseases.













PRO BOWL 2021

JUSZCZYK'S GOLDEN NUGGETS

- His last name is pronounced YOOZ-check.
- Named the recipient of the 2017 Bill Walsh Award, which was established in 2004 in honor of San Francisco's Hall of Fame Head Coach. The award, which is voted on by the coaching staff, is given to the 49er who has best represented the standard of professional excellence established by Walsh. Walsh served as the team's head coach for 10 seasons from 1979-88. In that time, he compiled a record of 102-63-1 and led the team to three Super Bowls. He was twice named Coach of the Year (1981, 1984) and was later named Coach of the Decade for the 1980s.
- Each offseason, Juszczyk likes to build at least one piece of furniture with his own hands. His most recent piece of furniture assembled was a farmhouse-style kitchen table.
- In search of his favorite pregame meal, Juszczyk settled on filet mignon with sweet potatoes and spaghetti with scrambled eggs, a meal he describes as, "The perfect combination of protein and the right carbs before a game."
- His great uncle, Rich "Dickie" Moore, played DT at Villanova University before being selected by the Green Bay Packers in the first round (12th overall) of the 1969 NFL Draft.

GOLDMINE (COONTINUED)

- · Juszczyk often promotes PLAY 60, the NFL's movement to get children active for at least 60 minutes a day. In 2013, he participated in a PLAY 60 Challenge kickoff assembly at Essex (MD) Elementary School.
- In 2015, Juszczyk hosted the inaugural Juice's Future All-Stars Camp in Burbank, OH, with all proceeds donated to benefit Crohn's disease research.





JUSZCZYK'S CAREER STATISTICS

					R	USHING				R	ECEIVING		
YEAR	TEAM	<u>GP</u>	<u>GS</u>	<u>ATT</u>	YDS	AVG	<u>LG</u>	<u>TD</u>	<u>NO</u>	<u>YDS</u>	<u>AVG</u>	<u>LG</u>	TD
2013	BAL	16	0	0	0	-	-	0	0	0	-	-	0
2014	BAL	16	14	0	0	_	_	0	19	182	9.6	33	1
2015	BAL	16	11	2	3	1.5	2	0	41	321	7.8	39	4
2016	BAL	16	7	5	22	4.4	10t	1	37	266	7.2	40	0
2017	SF	14	10	7	31	4.4	12	0	33	315	9.5	44	1
2018	SF	16	14	8	30	3.8	12	0	30	324	10.8	56	1
2019	SF	12	12	3	7	2.3	6	0	20	239	12.0	27	1
2020	SF	16	15	17	64	3.8	10	2	19	202	10.6	41	4
TOTALS		122	83	42	157	3.7	12	3	199	1,849	9.3	56	12

PLAYOFFS

					R	USHING				R	ECEIVING		
YEAR	TEAM	<u>GP</u>	<u>GS</u>	ATT	<u>YDS</u>	<u>AVG</u>	<u>LG</u>	<u>TD</u>	NO NO	YDS	AVG	<u>LG</u>	<u>TD</u>
2014	BAL	2	1	0	0	-	-	0	6	45	7.5	11	0
2019	SF	3	3	0	0	_	_	0	3	39	13.0	15t	1
TOTALS		5	4	0	0	_	_	0	9	84	9.3	15t	1

Additional Statistics:

Fumbles - Lost - 6-6: 2014 (2-2); 2017 (2-2); 2018 (2-2)

Special Teams Tackles: Regular Season - 16: 2013 (5); 2014 (3); 2015 (1); 2016 (3); 2017 (3); 2018 (1) Postseason - 4: 2014 (4)

Special Teams Fumble Recoveries – 2: 2013 (1); 2019 (1)

Kick Returns – 5: 2013 (2); 2014 (2); 2015 (1)

Kick Return Yards - 52: 2013 (17); 2014 (28); 2015 (7)

Tackles - 2: 2018 (2)

Milestones:

NFL Debut: at Den. (9/5/13); First Start: vs. Cin. (9/7/14); First Reception: Regular Season – at Cle. (9/21/14 – 9–yd. TD pass from QB Joe Flacco); Postseason – at Pit. (1/3/15 – 7–yd. pass from QB Joe Flacco); First TD Reception: Regular Season – at Cle. (9/21/14 – 9–yd. TD pass from QB Joe Flacco); Postseason – at KC (2/2/20 – 15–yd. TD pass from QB Jimmy Garoppolo); First Rushing TD: Regular Season – at Pit. (12/25/16); 100th Reception: Regular Season – at Arz. (12/26/20 – 2 TDs)

JUSZCZYK'S CAREER HIGHS

Rushes: Regular Season – 4 at NE (10/25/20)

Rushing Yards: Regular Season – 18 at NE (10/25/20)

Long Rush: Regular Season - 12 (2 times) Last vs. Arz. (10/7/18)

Rushing TDs: Regular Season - 1 (3 times) Last at NE (10/25/20)

Receptions: Regular Season -7 vs. Arz. (11/17/19); Postseason -4 at NE

(1/10/15)

Receiving Yards: Regular Season – 76 vs. Jax. (12/24/17); Postseason – 39 at KC (2/2/20)

Long Reception: Regular Season – 56 at Min. (9/9/18); Postseason – 15t

at KC (2/2/20)

TD Receptions: Regular Season – 2 at Arz. (12/26/20); Postseason – 1 at

KC (2/2/20)

JUSZCZYK'S TRANSACTIONS

Originally a 4th-round (130th overall) draft choice by Bal. in 2013...Signed a four-year deal with SF on 3/10/17...Signed a five-year extension through 2025 with SF on 3/15/21.



2020 (SAN FRANCISCO)

- Appeared in all 16 games (15 starts) and recorded a career-high 17 carries for 64 yds. and 2 TDs to go along with 19 recepts. for 202 yds. and 4 TDs.
- Scored on a 7-yd. rushing TD vs. Mia. (11/10), his first TD of the season and 2nd career rushing TD. It marked his first rushing TD since 2016 as a member of the Baltimore Ravens [1-yd. TD run at Pit. (12/18/16)].
- Registered a career-high 4 carries for a career-high 18 yds. and 1
 TD at NE (10/25). It marked his 2nd rushing TD of the season, setting a new single-season career high.
- Notched a 6-yd. TD recept. late in the 3rd Qtr. vs. Buf. (12/7), his 1st rec. TD of the season and 9th of his career.
- Finished the game vs. Was. (12/13) with 2 recepts. for 15 yds., including a 6-yd. TD recept., marking his 2nd TD recept. of the season and 10th of his career. With 1 rec. TD last week vs. Buf. (12/7/20), recorded at least 1 rec. TD in back-to-back games for the first time in his career.
- His 4 total TDs on the season (2 rushing & 2 rec.) were tied for a career-high (2015 - 4 rec. TDs. as a member of the Baltimore Ravens).
- Finished the game at Arz. (12/26) with 2 recepts. for 10 yds. and 2
 TDs to go along with 1 rush for 3 yds. on the ground and marked
 the first multi-TD game of his career. His 6 total TDs on the season
 marked a career-high.
- Became the first 49ers RB/FB to record 2 TD recepts. in a game since FB Fred Beasley registered 2 TD recepts. at Atl. (9/3/00).

2019 (SAN FRANCISCO)

- Started all 12 games in which he appeared and recorded 20 recepts. for 239 yds. and 1 TD. Also started all 3 postseason games and registered 3 recepts. for 39 yds. and 1 TD.
- Registered a career-high 7 recepts. for 63 yds. vs. Arz. (11/17).
- Recovered a Falcons RB Kenjon Barner fumble vs. Atl. (12/15), his 2nd career special teams FR. The takeaway led to his 2-yd. TD recept. two plays later, his 1st of the season and 8th of his career.
- Registered 3 recepts. for 39 yds. and 1 TD at KC (2/2/20 SB). According to ESPN Stats & Info, became the first FB since 49ers FB William Floyd in Super Bowl XXIX to register a rec. TD. According to NFL Research, he is the 7th FB to score a TD in a Super Bowl and the first since FB Mike Alstott in Super Bowl XXXVII.

2018 (SAN FRANCISCO)

- Earned Pro Bowl honors for the 3rd consecutive season after appearing in all 16 games (14 starts) and recording 30 recepts. for a career-high 324 rec. yds. and 1 rec. TD, along with 8 rushes for 30 yds.
- Connected on a career-long 56-yd. recept. from QB Jimmy Garoppolo at Min. (9/9).
- Caught a 35-yd. TD recept. from QB Jimmy Garoppolo at KC (9/23).
 It marked his first TD recept. of the year and the longest TD recept.
 of his career.
- Tied his career-high with 6 recepts. for 75 yds. and also tied his career-long with a 12-yd. run vs. Arz. (10/7).

2017 (SAN FRANCISCO)

- Played in 14 games (10 starts) and set then-career-highs in rushing atts. (7) and rushing yds. (31), while adding 33 recepts. for 315 yds. and 1 TD.
- Hauled in a 6-yd. TD pass from QB Brian Hoyer at Ind. (10/8), marking his 1st TD recept. of the season and 1st since 1/3/16 at Cin.
- Registered a career-long 44-yd. recept. and set a single-game career-high with 76 rec. yds. vs. Jax. (12/24). His previous career-high was 64 rec. yds. at Hou. (12/10/17).

2016 (BALTIMORE)

- Appeared in all 16 games for the 4th consecutive season. Registered 37 recepts. for 266 yds.
- Made his 1st Pro Bowl appearance.
- Set single-game career highs in both recepts. (6) and rec. yds. (56) vs. Oak. (10/2).

2015 (BALTIMORE)

- Led all FBs in 2015 after registering career highs in recepts. (41), rec. yds. (321) and rec. TDs (4) for a Ravens offense that set a single-season team-record in net passing yds. (4,271).
- Scored his 2nd career TD on an 8-yard recept. from Ravens QB Joe Flacco vs. Cle. (10/11).
- Caught a career-long 39-yd. recept. in the Ravens 29-26 victory vs. SD (11/1).
- Finished with 2 recepts. for 18 yds. and 1 TD at Cin. (1/3/16), marking his 5th career rec. TD.

2014 (BALTIMORE)

- Started a career-high 14 games and registered 19 recepts. for 182 yds. and 1 TD. Also helped the Ravens establish franchise singleseason records in yds. (5,838) and points scored (409).
- Appeared in both postseason contests (one start) and had 6 recepts. for 45 yds.
- Made his 1st career start vs. Cin. (9/7).
- Registered postseason career highs in recepts. (4) and rec. yds.
 (29) at NE (1/10/15) (AFC-D). Also helped Ravens RB Justin Forsett rush for 129 yds., the 3rd most in Ravens postseason history.

2013 (BALTIMORE)

 Appeared in all 16 games as a rookie, where he finished with 5 tackles and 1 FR on special teams.

COLLEGE

Finished his career with 125 recepts. for 1,576 yds. (12.6 avg.) and 22 TDs. Left Harvard as the school's all-time leader in each category. Earned Associated Press First-Team All-America honors as a senior in 2012 after leading the team with 52 recepts. for 706 yds. and 8 TDs. As a junior, led all Ivy League TEs and Harvard receivers with 37 recepts. for 512 yds. and 7 TDs, earning First-Team All-Ivy League honors. In 2010, finished with 25 recepts. for 234 yds. and a team-high 4 TDs. Appeared in all 10 games as a freshman, as he registered 11 recepts. for 124 yds. and 3 TDs.

PERSONAL

- Earned first-team All-Suburban League and All-Medina County honors as a junior and senior at Cloverleaf (Lodi, OH) HS. Played LB, QB, RB, TE and WR during his time at Cloverfield.
- Saw action at LB, QB, RB, TE and WR in high school. He also played basketball and competed in track & field throwing events.
- Participated in the Ohio Math League in high school.
- Enjoys fishing and playing cards in his free time.
- Graduated with a bachelor's degree in economics from Harvard University.
- Born Kyle Juszczyk (4/23/91) in Lodi, OH.
- Married the former Kristin Arceri in July of 2019. Kristin is the founder of ORIGIN, an online women's clothing boutique.

INJURY REPORT

2017: Inactive at Was. (10/15) and vs. Dal. (10/22) with a back injury.
2019: Inactive at 4 games [at LAR (10/13), at Was. (10/20), vs. Car. (10/27) and at Arz. (10/31)] with a knee injury.





JUSZCZYK'S GAME-BY-GAME

								1 1 7				1 OA	V									
2013 (Ba	altimore)										2016 (Ba	ltimore)									
Date	Opp W/L	P/S	Rsh	Yds	Avg	Lg	TD	Rec	Yds	TD	Date	qqO	W/L	P/S	Rsh	Yds	Avg	Lq	TD	Rec	Yds	TD
Sep 5	at Den L	1/0	0	0			0	0	0	0	Sep 11	Buf	W	1/1	1	2	2.0	2	0	2	21	0
Sep 15	Cle W	1/0	0	0	_	_	0	0	0	0	Sep 18	at Cle	W	1/0	0	0	_	_	0	1	8	0
Sep 22	Hou W	1/0	0	0	_	_	0	0	0	0	Sep 25	at Jax		1/1	0	0	_	_	0	1	2	0
ep 29	at Buf L	1/0	0	0	_	_	0	0	0	0	0ct 2	0ak	Ĺ	1/0	0	0	_	_	0	6	56	0
op 20 Oct 6	at Mia W	1/0	0	0	_	_	0	0	0	0	Oct 9	Was	Ĺ	1/1	0	0	_	_	0	3	20	0
ct 13	GB L	1/0	0	0	_	_	0	0	0	0	Oct 16	at NYC		1/1	0	0	_	_	0	4	25	0
ot 10	at Pit L	1/0	0	0	_	_	0	0	0	0	Oct 23	at NYJ		1/0	0	0	_	_	0	1	2	0
lov 3	at Cle L	1/0	0	0	_	_	0	0	0	0	Nov 6	Pit	W	1/0	1	2	2.0	2	0	Ó	0	0
lov 10	Cin W	1/0	0	0	_	_	0	0	0	0	Nov 10	Cle	W	1/1	i	3	3.0	3	0	2	4	0
lov 17	at Chi L	1/0	0	0	_	_	0	0	0	0	Nov 20	at Dal	Ľ	1/0	Ó	0	-	_	0	3	32	0
lov 17	NYJ W	1/0	0	0	_		0	0	0	0	Nov 27	Cin	W	1/0	0	0			0	3	18	0
lov 24	Pit W	1/0	0	0	_	_	0	0	0	0	Dec 4	Mia	W	1/0	0	0	_	_	0	1	6	0
lec 8	Min W	1/0	0	0	_	_	0	0	0	0	Dec 4	at NE	L	1/1	0	0	_	_	0	3	46	0
ec 16	at Det W	1/0	0	0	_	_	0	0	0	0	Dec 12	Phi	W	1/0	0	0	_	_	0	3	15	0
ec 22	NE L	1/0	0	0	_	_	0	0	0	0	Dec 16 Dec 25	at Pit	L	1/0	2	15	- 7.5	10t	1	2	10	0
ec 29	at Cin L	1/0	0	0	_		0	0	0	0		at Cin	L	1/1	0	0		-	0	2	10	0
OTALS	al UIII L	16/0	0	0			0	0	0	0	<u>Jan 1</u> TOTALS	at GIII		16/7	5	22	4.4	10t	1	37	266	0
UIALS		10/0	U	U	_	_	U	U	U	U	IUIALS			10/1	J	22	4.4	101	٠	31	200	U
01// (Ra	altimore)										2017 (Sa	n Franc	iern'	١								
ate	Opp W/L	P/S	Rsh	Yds	Avg	Lg	TD	Rec	Yds	TD	Date			P/S	Rsh	Yds	Avg	Lg	TD	Rec	Yds	TD
ep 7	Cin L	1/1	0	0		_ g_	0	0	0	0	Sep 10	Car	L	1/1	1	0	0.0	0	0	2	17	0
ep 11	Pit W	1/0	0	0	_	_	0	0	0	0	Sep 17	at Sea	_	1/1	0	0	_	_	0	0	0	0
ep 21	at Cle W	1/1	0	0	_	_	0	3	54	1	Sep 21	LAR	Ĺ	1/1	0	0	_	_	0	1	34	0
ep 28	Car W	1/1	0	0	_	_	0	2	8	0	0ct 1	at Arz	Ĺ	1/1	1	8	8.0	8	0	3	15	0
ct 5	at Ind L	1/1	0	0	_	_	0	0	0	0	Oct 8	at Ind	Ĺ	1/0	1	3	3.0	3	0	2	14	1
ot 12	at TB W	1/1	0	0	_	_	0	2	29	0	Oct 15	at Was		_		CTIVE		_	_	_		_
ct 19	Atl W	1/1	0	0	_	_	0	1	4	0	Oct 22	Dal	Ĺ	_		CTIVE	. ,	_	_	_	_	_
ot 16 Oct 26	at Cin L	1/1	0	0	_	_	0	1	21	0	Oct 29	at Phi	Ĺ	1/0	1	12	12.0	12	0	0	0	0
lov 2	at Pit L	1/1	0	0	_	_	0	i	12	0	Nov 5	Arz	Ĺ	1/0	i	5	5.0	5	0	1	5	0
lov 9	Ten W	1/1	0	0	_	_	0	3	26	0	Nov 12	NYG	W	1/1	1	0	0.0	0	0	5	27	0
lov 24	at NO W	1/1	0	0	_	_	0	3	21	0	Nov 26	Sea.	Ľ	1/1	0	0	-	_	0	2	8	0
lov 24	SD L	1/1	0	0	_	_	0	0	0	0	Dec 3	at Chi.		1/1	1	3	3.0	3	0	3	20	0
ec 7	at Mia W	1/0	0	0	_	_	0	2	3	0	Dec 10	at Hou		1/1	Ö	0	-	_	0	3	64	0
ec 14	Jax W	1/1	0	0	_	_	0	1	4	0	Dec 17	Ten	W	1/1	0	0	_	_	0	2	16	0
ec 21	at Hou L	1/1	0	0			0	0	0	0	Dec 17	Jax	W	1/0	0	0			0	5	76	0
Dec 28	Cle W	1/1	0	0	_	_	0	0	0	0	Dec 31	at LAR		1/1	0	0	_	_	0	4	19	0
OTALS	OIC W	16/14		0			0	19	182	1	TOTALS	at LAH	VV	14/10	7	31	4.4	12	0	33	315	1
UIALO		10/17	. 0	U	_	_	U	13	102	•	IUIALO			14/10	•	31	7.7	12	U	33	313	٠.
014 Pos	stseason (Ba	ltimor	re)								2018 (Sa	n Franc	isco	١								
)ate	Opp W/L		Rsh	Yds	Avg	Lg	TD	Rec	Yds	TD	Date	aa0	W/L		Rsh	Yds	Avq	Lq	TD	Rec	Yds	TD
lan 3	at Pit W	1/1	0	0			0	2	16	0	Sep 9	at Min		1/1	0	0			0	1	56	0
an 10	at NE L	1/0	0	0	_	_	0	4	29	0	Sep 16	Det	W	1/1	0	0	_	_	0	3	13	0
OTALS	MINE L	2/1	0	0		_	0	6	45	0	Sep 23	at KC	Ĺ	1/1	0	0	_	_	0	2	38	1
JIALO		_, .	•	•			•	•	-10	•	Sep 30	at LAC		1/1	0	0	_	_	0	2	15	0
015 (Ra	altimore)										Oct 7	Arz	Ĺ	1/1	1	12	12.0	12	0	6	75	0
ate	Opp W/L	P/S	Rsh	Yds	Avg	Lg	TD	Rec	Yds	TD	Oct 15	at GB	Ĺ	1/1	0	0	-	_	0	3	30	0
Sep 13	at Den L	1/1	0	0	Avy _	<u></u>	0	4	17	0	Oct 13	LAR	Ĺ	1/1	1	– 5	-5.0	_ _5	0	2	18	0
Sep 20	at Oak L	1/0	0	0	_	_	0	1	11	0	Oct 28	at Arz	Ĺ	1/1	2	10	5.0	6	0	0	0	0
70h Z0	ar oak L	1/0	0	0	_	_	0	1	11	0	No. 4	0-1.	L	1/1	_	10	4.0	4	0	0	40	0

2015 (Ba	ltimore)									
Date	Орр	W/L	P/S	Rsh	Yds	Avg	Lg	TD	Rec	Yds	TD
Sep 13	at Den	L	1/1	0	0	_	_	0	4	17	0
Sep 20	at 0ak	L	1/0	0	0	_	_	0	1	11	0
Sep 27	Cin	L	1/1	0	0	-	_	0	2	11	0
Oct 1	at Pit	W	1/0	0	0	-	_	0	1	3	0
Oct 11	Cle	L	1/0	0	0	_	_	0	3	31	1
Oct 18	at SF	L	1/1	0	0	-	_	0	2	22	0
Oct 26	at Arz	L	1/1	0	0	-	_	0	4	15	1
Nov 1	SD	W	1/1	0	0	_	_	0	1	39	0
Nov 15	Jax	L	1/0	0	0	_	_	0	5	47	0
Nov 22	StL	W	1/1	2	3	1.5	2	0	3	10	0
Nov 30	at Cle	W	1/1	0	0	_	_	0	2	18	0
Dec 6	at Mia	L	1/1	0	0	_	_	0	1	-2	0
Dec 13	Sea	L	1/1	0	0	_	_	0	0	0	0
Dec 20	KC	L	1/1	0	0	_	_	0	5	26	1
Dec 27	Pit	W	1/0	0	0	_	_	0	5	55	0
Jan 3	at Cin	L	1/1	0	0	_	_	0	2	18	1_
TOTALS			16/11	2	3	1.5	2	0	41	321	4

Nov 1

Nov 12

Nov 25 Dec 2

Dec 9 Dec 16

Dec 23

Dec 30

TOTALS

0ak

NYG

Sea

Chi

at LAR L

W 1/1

L 1/0 at TB L 1/1

0

0

0

0

9

30

at Sea L 1/0

Den W 1/1

W 1/1

L

1/1

1/1

16/14

1.0

3.8

10

21 0

3 0

0 0

15

324 1

20 0

0

0 3

0

30

0 2

0 1

0

0

9

12



JUSZCZYK'S GAME-BY-GAME

2019 (Sa	n Franc	isco)										2020 (Sa	n Franc	isco))								
Date `	Орр	W/L	P/S	Rsh	Yds	Avg	Lg	TD	Rec	Yds	TD	Date	Орр	W/L	P/S	Rsh	Yds	Avg	Lg	TD	Rec	Yds	TD
Sep 8	at TB	W	1/1	0	0	_	_	0	0	0	0	Sep 13	Arz	L	1/1	1	7	7.0	7	0	1	41	0
Sep 15	at Cin	W	1/1	1	6	6.0	6	0	1	5	0	Sep 20	at NYJ	W	1/1	0	0	_	_	0	2	6	0
Sep 22	Pit	W	1/1	0	0	_	_	0	3	51	0	Sep 27	at NYG	W	1/1	0	0	_	_	0	1	7	0
Oct 7	Cle	W	1/1	0	0	_	_	0	2	20	0	Oct 4	Phi	L	1/1	0	0	_	_	0	1	13	0
Oct 13	at LAR	W	_	_	-IN/	ACTIVE	(Knee)	_	_	_	_	Oct 11	Mia	L	1/1	2	11	5.5	7t	1	0	0	0
Oct 20	at Was	W	_	_	-IN/	ACTIVE	(Knee)	_	_	_	_	Oct 18	LAR	W	1/1	0	0	_	_	0	1	8	0
Oct 27	Car	W	_	_	-IN/	ACTIVE	(Knee)	_	_	_	_	Oct 25	at NE	W	1/1	4	18	4.5	10	1	1	18	0
Oct 31	at Arz	W	_	_	-IN/	ACTIVE	(Knee)	_	_	_	_	Nov 1	at Sea	L	1/1	0	0	_	_	0	2	21	0
Nov 11	Sea	L	1/1	0	0	_		0	0	0	0	Nov 5	GB	L	1/0	0	0	_	_	0	1	4	0
Nov 17	Arz	W	1/1	0	0	_	_	0	7	63	0	Nov 15	at NO	L	1/1	1	5	5.0	5	0	0	0	0
Nov 24	GB	W	1/1	0	0	_	_	0	0	0	0	Nov 29	at LAR	W	1/1	2	8	4.0	6	0	2	24	0
Dec 1	at Bal	L	1/1	0	0	_	_	0	0	0	0	Dec 7	Buf	L	1/1	2	5	2.5	5	0	1	6	1
Dec 8	at NO	W	1/1	0	0	_	_	0	3	22	0	Dec 13	Was	L	1/1	1	3	3.0	3	0	2	15	1
Dec 15	Atl	L	1/1	2	1	0.5	2	0	2	6	1	Dec 20	at Dal	L	1/1	2	4	2.0	3	0	1	25	0
Dec 21	LAR	W	1/1	0	0	_	_	0	1	23	0	Dec 26	at Arz	W	1/1	1	3	3.0	3	0	2	10	2
Dec 29	at Sea	W	1/1	0	0	_	_	0	1	49	0	Jan 3	Sea	W	1/1	1	3	3.0	3	0	2	10	2
TOTALS			12/12	3	7	2.3	6	0	20	239	1	TOTALS			16/15	17	64	3.8	10	2	19	202	4

2019 Postseason (San Francisco)

Date	Opp	Ŵ/L	P/S	Rsh	Yds	Avg	Lg	TD	Rec	Yds	TD
Jan 11						_					
Jan 19	GB	W	1/1	0	0	_	_	0	0	0	0
Feb 2	at KC	L	1/1	0	0	_	_	0	3	39	1_
TOTALS			3/3	n	n			0	3	30	1





CORBIN KAUFUSI





6-9 × 275 × BRIGHAM YOUNG


4.12.93 * PROVO, UT * 1ST YEAR * ACQUIRED FA IN '21

GOLDMINE

• The Kaufusi family has a long history of excelling in athletics. All of the Kaufusi brothers followed in the footsteps of their father, Steve, who was a standout football player. His older brother, Bronson, was a defensive lineman at BYU before getting an opportunity to play professionally, spending time with the Baltimore Ravens (2016-17), New York Jets (2018-20) and currently the Green Bay Packers, where he now plays tight end. His younger brother, Devin, is currently a defensive lineman at Utah, and sister, Alexis, played on the basketball team at BYU. Corbin was not only a member of the football team at BYU, but a member of the basketball team as well, where he played three years as a center.



• From 2012-14, Kaufusi served on a mission for the Church of Jesus Christ of Latter-day Saints in South Korea. Despite being in a completely new environment, Kaufusi welcomed the challenge. "It was culture shock, too," said Kaufusi. "I was the biggest person in the whole country it seemed like. That was a good thing for me though, it helped people want to talk to me."



KAUFUSI'S GOLDEN NUGGETS

- Last name is pronounced cow-F00-see.
- Father, Steve, was a defensive lineman with the Philadelphia Eagles from 1988-90. Following his playing career, he made the transition to coaching, and was a member of the BYU coaching staff from 2002-17.
- Mother, Michelle, is currently the mayor of his hometown, Provo, UT.

2020 (NEW YORK JETS)

Signed to the Jets practice squad on 9/6 where he spent the remainder of the season.

2019 (NEW YORK JETS)

- Spent the majority of the season on the Jets practice squad after signing on 10/15 and spent the remainder of the season.
- · Transitioned from defensive to offensive line.

COLLEGE

Appeared in 37 games (28 starts) as a defensive lineman in 3 years (2016-18) at BYU, and recorded 154 tackles, 19.5 TFLs, 17.0 sacks and 2 FFs. As a senior in 2018, appeared in 11 games (10 starts) and recorded 56 tackles, 9.5 TFLs and 8.5 sacks. Named a team captain. As a junior in 2017, started all 13 games and registered 67 tackles, 7.5 TFLs, 6.0 sacks and 2 FFs. Appeared in 13 games (5 starts) as a sophomore in 2016 and recorded 31 tackles, 2.5 TFLs and 2.5 sacks. Redshirtted as a freshman in 2015.

PERSONAL

- Attended Timpview (Provo, UT) HS where where he was a second team All-State selection in 2011.
- Helped Timpview win region titles in 2008, 2009 and 2010.
- Graduated with a degree in applied statistics from BYU.
- · Son of Steve and Michelle Kaufusi.
- Born Corbin Kaufusi (4/12/93) in Provo, UT.

KAUFUSI'S TRANSACTIONS

Originally signed as an undrafted free agent by NO on 5/2/19...Waived by NO on 8/30/19...Signed to NYJ practice squad on 10/15/19...Signed to Reserve/Future contract with NYJ on 12/30/19...Waived by NYJ on 9/5/20...Signed to NYJ practice squad on 9/6/20...Signed to Reserve/Future contract with SF on 1/15/21.





SENIO KELEMETE





6-3 × 301 × WASHINGTON

5.10.90 × SEATTLE, WA × 9TH YEAR × ACQUIRED FAIN '21

GOLDMINE

- Kelemete has an affection for animals, specifically dogs. He and his wife, Giovana, adopted their "first born" in their pet pit bull, Marley. As a member of the Houston Texans, Kelemete joined the animal rescue Houston Pets Alive, making an appearance to support pet adoption.
- Making his NFL debut along the offensive line at SF (12/30/12), Kelemete caught a



Cardinals QB Brian Hoyer pass, returning the pass 10 yards.

KELEMETE'S GOLDEN NUGGET

- His name is pronounced SENN-ee-oh, KEL-uh-MEH-tay.
- While at Washington, transitioned from DL to OL following his freshman season in 2008.
- At Evergreen (Seattle, WA) HS, wrestled and participated in track & field as a discus thrower.



GOLDMINE (CONTINUED)

Known for his ability to play multiple positions, Kelemete has done
just that, making appearances along almost every offensive line
spot. His play and willingness to move around caught the attention of former teammate and three-time Pro Bowl T Terron Armstead. Said Armstead, "I don't think there's a limit to his abilities.
You've got a guy like Senio that can play six positions, from left
tackle all the way to the tight end, his value is outrageous, maybe
the most value on the team."

KELEMETE'S CAREER STATISTICS

GAMES/STARTS – 88/42: 2012 (1/0); 2014 (10/0); 2015 (16/5); 2016 (15/9); 2017 (16/8); 2018 (15/14); 2019 (1/1); 2020 (14/5) **POSTSEASON GAMES/STARTS – 3/1:** 2017 (2/0); 2018 (1/1)

Additional Statistics:

Fumble Recoveries - 2: 2018 (1); 2020 (1)

Receptions - 1: 2012 [10-yd. pass from QB Brian Hoyer at SF (12/30/12)]

Milestones:

NFL Debut: at SF (12/30/12); First Start: at Car. (9/27/15); First Reception: at SF (12/30/12 - 10-yd. pass from QB Brian Hoyer)

KELEMETE'S TRANSACTIONS

Originally a 5th-round (151st overall) draft choice by Arz. in 2012...Waived by Arz. on 8/30/13...Signed to NO practice squad on 9/2/13...Released by NO on 9/24/13...Signed to NO practice squad on 9/26/13...Signed to Reserve/Future contract with NO on 1/14/14...Signed a two-year extension through 2017 with NO on 3/10/16...Signed a three-year deal with Hou. on 3/15/18...Placed on the Injured Reserve List on 9/25/19...Released by Hou. on 2/23/21...Signed a one-year deal with SF on 6/11/21.





2020 (HOUSTON)

· Appeared in 14 games (5 starts) along the offensive line.

2019 (HOUSTON)

 Started the season opener at NO (9/9) prior to being placed on the Injured Reserve List on 9/25.

2018 (HOUSTON)

- Saw action in 15 games (14 starts) for Hou. His 14 starts that season were a career high.
- Made the start at LG in the team's lone playoff game vs. Ind. (1/5/19 AFC-WC).

2017 (NEW ORLEANS)

- Appeared in all 16 games (8 starts) along the offensive line. Also saw action in 2 postseason contests.
- Made postseason debut vs. Car. (1/7/18 NFC-WC).

2016 (NEW ORLEANS)

 Appeared in 15 games (9 starts) on the offensive line. Made 7 starts at LG and 2 starts at LT.

2015 (NEW ORLEANS)

- Saw action in all 16 games (5 starts) for the first time in his career.
- Made first NFL start at Car. (9/27).

2014 (NEW ORLEANS)

- · Appeared in 10 games for NO.
- Made NO debut at Dal. (9/28).

2013 (NEW ORLEANS)

• Spent the majority of the season on the team's practice squad.

2012 (ARIZONA)

- · Appeared in 1 game as a rookie.
- Made NFL debut at SF (12/30).

COLLEGE

Appeared in 46 games (41 starts) in four seasons (2008-11) at Washington. As a team captain during his junior and senior seasons, started 26 consecutive games at left tackle from 2010-11. Started all 13 games and was named Second-Team All-Pac 12 as a senior. In 2010, started all 13 games at left tackle. As a sophomore, appeared in 12 games (11 starts) at right guard. As a freshman in 2008, saw action in 8 games as a DL.

PERSONAL

- Attended Evergreen (Seattle, WA) HS where he helped the school to a 9-2 record as a senior in 2007. Named the Seamount League's Lineman of the Year on both the offensive and defensive lines that same season.
- Also wrestled and participated in track & field as a discus thrower at Evergreen. Won the Seamount League discus title in 2007 and also participated in the state wrestling tournament as a junior in 2006.
- · Majored in general studies at Washington.
- Born Senio Kelemete (5/10/90) in Seattle, WA.

INJURY REPORT

2016: Inactive at SD (10/2) with a hamstring injury.

2019: Inactive vs. Jax. (9/15) and later placed on the Injured Reserve List on 9/25 with a wrist injury.

2020: Inactive 2 games [at Cle. (11/15) and vs. NE (11/22)] with a concussion.





ZACH KERR





6-2 × 334 × DELAWARE

8.29.90 * GAITHERSBURG, MD * 8TH YEAR * ACQUIRED FA IN '21

GOLDMINE

· Kerr's beloved mother, Tinya, battled sarcoidosis for years. After watching how her sarcoidosis, an inflammatory disease that wreaks havoc on virtually any part of the body, affected his mother, Kerr decided to take action. He teamed up with the Foundation for Sarcoidosis Research (FSR) to be a spokesperson to raise awareness. In 2018, he hosted a fundraising campaign called "Sacking Sarcoidosis" to help advance research for the disease with no known cause or cure. FSR has fostered over \$4 million in sarcoidosis-specific research efforts and resources to those afflicted. "[My mom] is proud, she tells me that all the time. She tells me how happy she is that I'm using my platform to make a difference. I just gotta really thank her for that, because she's the one that instilled that behavior and that personality in me. I just want sarcoidosis to be one of those things that people are fighting for," Kerr Said. Tinya's diagnosis came around 2001 when she and her three children were living in a homeless shelter in Maryland. She struggled with losing family members, taking care of her children and dealing with an abusive relationship alongside her diagnosis. After years of her battle and intense circumstances, Tinya continues to fight today, in part because of the efforts of her son and foundations like FSR.



KERR'S GOLDEN NUGGET

- Considers his son, Enzo, to be the "best thing that's ever happened to me. I'd rather be a dad any day than anything else."
- Comes from a Jamaican heritage, something he is prideful of to this day. A normal Thanksgiving features ox tail, curry goat, plantains and jerk chicken.
- Plays for his father, Winston, who passed away when Kerr was young.
- Earned the nickname "Dancing Bear" after his memorable sack dance.

GOLDMINE (CONTINUED)

• Once he made it to the NFL, Kerr knew that it was his duty to give back to the community he came from. Kerr grew up in an area of Virginia Beach, VA that was not considered a safe environment. In 2018, Kerr spoke to a group of 300 children as the keynote speaker for the Youth Empowerment Supports Services, YESS, about his childhood and what he had to overcome. Kerr was open and transparent about the adversity he faced in order to create an inclusive and empathetic atmosphere around kids who may be facing the same issues. "That very person that was sitting on my mom's couch was the same person that shot my father seven times and killed him. So, within four months, I was already a statistic. I was a young black dude without a father and a single mother with other kids for her to raise," Kerr said.



KERR'S CAREER STATISTICS

					TACKLES	S				II	NTERCEP	TIONS		F	UMBLES	
YEAR	TEAM	<u>GP</u>	GS	TOT	SOL	<u>AST</u>	SACKS	YDS	INT	YDS	<u>LG</u>	TD	PD	FF	FR	YDS
2014	IND	12	0	16	11	5	3.0	6.0	0	0	_	0	1	1	0	0
2015	IND	12	4	29	16	13	0.0	0.0	0	0	_	0	1	0	0	0
2016	IND	12	4	19	11	8	2.5	15.5	0	0	_	0	0	0	1	0
2017	DEN	11	1	19	10	9	0.5	3.5	0	0	_	0	1	0	0	0
2018	DEN	16	0	33	15	18	1.5	7.0	0	0	_	0	1	0	0	0
2019	ARZ	12	3	19	13	6	0.0	0.0	0	0	_	0	1	0	0	0
2020	CAR	13	4	32	11	21	2.0	15.5	0	0	-	0	2	1	0	0
TOTALS	3	88	16	167	87	80	9.5	47.5	0	0	_	0	7	2	1	0

Milestones:

NFL Debut: at Den. (9/7/14); First Start: at Jax. (12/13/15); First Sack: Regular Season – vs. Ten. (9/28/14 – QB Charlie Whitehurst); First FF: Regular Season – at NYG (11/3/14 – QB Eli Manning); First FR: Regular Season – at vs. Jax. (1/1/17 – QB Blake Bortles)

KERR'S CAREER HIGHS

Total Tackles: 8 at Min. (11/29/20) **Solo:** 5 (2 times) Last at Oak. (11/26/17)

Assists: 5 at Min. (11/29/20)

Sacks: 1.0 (8 times) Last at Min. (11/29/20)

Passes Defensed: 1 (7 times) at Min. (11/29/20) Forced Fumbles: 1 (2 times) at Min. (11/29/20) Fumble Recoveries: 1 vs. Jax. (1/1/17)

KERR'S TRANSACTIONS

Originally signed as an undrafted free agent by Ind. on 5/11/14...Signed a two-year deal with Den. on 3/13/17...Re-signed with Den. on a two-year deal on 3/17/19...Released by Den. on 8/26/19...Signed a one-year deal with Arz. on 10/2/19...Signed a two-year deal with Car. on 3/25/20...Placed on the Reserve/COVID-19 List on 12/7/20...Activated from the Reserve/COVID-19 List on 12/22/20...Released by Car. on 3/16/21...Signed a one-year deal with SF on 3/23/21.





2020 (CAROLINA)

- Appeared in 13 games (4 starts) and recorded 32 tackles, 2.0 sacks, 2 PDs and 1 FF.
- Brought down Lions QB Matthew Stafford for a 5.5-yd. sack vs. Det. (11/22).
- Registered a season-high 8 tackles, 1 FF and 1.0 sack of Vikings QB Kirk Cousins at Min. (11/29), marking the 1st time in his career notching at least 1.0 sack in consecutive games and the 2nd FF of his career.

2019 (ARIZONA)

- Signed with Arz. on 10/2 and went on to appear in 12 games (3 starts) and register 19 tackles and 1 PD.
- Tallied 1 PD at NYG (10/20).

2018 (DENVER)

- Appeared in 16 games and recorded 33 tackles, 1.5 sacks and 1 PD.
- Registered 0.5 sack of Chiefs QB Patrick Mahomes vs. KC (10/1).
- Brought down Cardinals QB Case Keenum for a 7-yd. sack at Arz. (10/18).
- Tallied a season-high 5 tackles vs. Pit. (11/25).
- Recorded 1 PD vs. Cle. (12/15).

2017 (DENVER)

- Appeared in 11 games (1 start) and finished with 19 tackles, 0.5 sack and 1 PD.
- Registered a season-high 5 tackles at Oak. (11/26).
- Recorded 3 tackles and 0.5 sack of Dolphins QB Jay Cutler at Mia. (12/3).
- Made his only start of the season and notched 1 tackle and 1 PD vs. NYJ (12/10).

2016 (INDIANAPOLIS)

- Appeared in 12 games (4 starts) and totaled 19 tackles, 2.5 sacks and 1 FR.
- Tallied 5 tackles and 1.0 sack of Broncos QB Trevor Siemian at Den. (9/18).
- Started and registered 0.5 sack of Jaguars QB Blake Bortles at Jax. (10/2).
- Brought down Vikings QB Sam Bradford for a career-high 14-yd. sack at Min. (12/18).
- Registered 3 tackles and 1 FR of Jaguars QB Blake Bortles vs. Jax. (1/1/17), the 1st FR of his career.

2015 (INDIANAPOLIS)

- · Appeared in 12 games (4 starts) and recorded 29 tackles and 1 PD.
- · Registered 4 tackles at Pit. (12/6).
- Registered 2 tackles in his first career start at Jax. (12/13).
- Tallied 5 tackles and 1 PD at Mia. (12/27).
- Tied a season high with 5 tackles vs. Ten. (1/3/16).

2014 (INDIANAPOLIS)

- Appeared in 12 games and registered 16 tackles, 3.0 sacks, 1 FF and 1 PD as a rookie.
- Registered his first career sack vs. Ten. (9/28), bringing down Titans QB Charlie Whitehurst.
- Added 1 tackle, 1 PD and 1.0 sack of Bengals QB Andy Dalton vs. Cin. (10/19).
- Finished with 3 tackles, his 1st-career FF and 1.0 sack of Giants QB Eli Manning at NYG (11/3).

COLLEGE

Played two seasons at Delaware (2012-13), starting all 22 games in which he appeared, after transferring to the school from Maryland (2009-11) where he saw action 25 games for the Terrapins. Started every game as a senior in 2013, finishing with 57 tackles, 4 PDs, 3.5 sacks and 2 FFs and was named First-Team All-Colonial Athletic Association. Started all 11 games as a junior in 2012, recording 27 tackles, 4.5 TFLs and 2 FFs, earning Second-Team All-CAA honors. Registered 23 tackles in his two seasons (2009-10) playing at Maryland before sitting out the 2011 season.

PERSONAL

- Attended Quince Orchard (Gaithersburg, MD) HS and spent one season at Fork Union (VA) Military Academy before college.
- Totaled 55 tackles and 6.5 sacks as a junior. Recorded 40 tackles and 3.0 sacks as a junior and led Quince Orchard to a state championship.
- · Majored in sociology at Delaware.
- Son of Tinya Kerr and the late Winston Kerr.
- Born Zachariah Kerr (8/29/90) in Virginia Beach, VA.

INJURY REPORT

2014 (Indianapolis)

2014: Inactive at Cle. (12/7) with an illness.

2016: Inactive 2 games [at Hou. (10/16) and at Ten. (10/23)] with an ankle injury. Inactive vs. Hou. (12/11) with a concussion.

2017: Inactive 2 games [vs. LAC (9/11) and vs. Dal. (9/17)] with a knee injury. Inactive vs. KC (12/31) with an ankle injury.

2020: Inactive vs. Atl. (10/29) with a toe injury.

KERR'S GAME-BY-GAME

2017 (111	aiaiiap	,,,,												
Date	0pp	W/L	P/S	Tot	Sol	Ast	Sk	Yds	Int	Yds	PD	FF	FR	Yds
Sep 7	at Den	L	1/0	1	1	0	0.0	0.0	0	0	0	0	0	0
Sep 15	Phi	L	1/0	0	0	0	0.0	0.0	0	0	0	0	0	0
Sep 21	at Jax	W	1/0	2	2	0	0.0	0.0	0	0	0	0	0	0
Sep 28	Ten	W	1/0	2	2	0	1.0	0.0	0	0	0	0	0	0
Oct 5	Bal	W	1/0	1	0	1	0.0	0.0	0	0	0	0	0	0
Oct 9	at Hou	W	1/0	1	1	0	0.0	0.0	0	0	0	0	0	0
Oct 19	Cin	W	1/0	1	1	0	1.0	4.0	0	0	1	0	0	0
Oct 26	at Pit	L	1/0	1	1	0	0.0	0.0	0	0	0	0	0	0
Nov 3	at NYG	W	1/0	3	2	1	1.0	2.0	0	0	0	1	0	0
Nov 16	NE	L	1/0	2	0	2	0.0	0.0	0	0	0	0	0	0
Nov 23	Jax	W	_	_	-II	NACT	IVE	_	_	_	_	_	_	_
Nov 30	Was	W	_	_	-II	NACT	IVE	_	_	_	-	_	_	_
Dec 7	at Cle	W	_	_	-II	NACT	IVE (Illnes	s)—	_	_	_	_	_
Dec 14	Hou	W	1/0	2	1	1	0.0	0.0	0	0	0	0	0	0
Dec 21	at Dal	L	1/0	0	0	0	0.0	0.0	0	0	0	0	0	0
Dec 28	at Ten	W	_	_	-11	NACT	IVE	_	_	_	_	_	_	_
TOTALS			12/0	16	11	5	3.0	6.0	0	0	1	1	0	0



KERR'S GAME-BY-GAME

2015 (In	2015 (Indianapolis)													
Date	Орр	W/L	P/S	Tot	Sol	Ast	Sk	Yds	Int	Yds	PD	FF	FR	Yds
Sep 13	at Buf	L	1/0	3	1	2	0.0	0.0	0	0	0	0	0	0
Sep 21	NYJ	L	_	_	-11	IACT	IVE	_	_	_	-	_	_	_
Sep 27	at Ten	W	1/0	2	0	2	0.0	0.0	0	0	0	0	0	0
Oct 4	Jax	W	1/0	2	1	1	0.0	0.0	0	0	0	0	0	0
Oct 8	at Hou	W	1/0	2	1	1	0.0	0.0	0	0	0	0	0	0
Oct 18	NE	L	_	_	-11	IACT	IVE	_	_	_	-	_	_	_
Oct 25	NO	L	_	_	-11	IACT	IVE	_	_	_	-	_	_	_
Nov 2	at Car	L	_	_	-11	IACT	IVE	_	_	_	-	_	_	_
Nov 8	Den	W	1/0	1	1	0	0.0	0.0	0	0	0	0	0	0
Nov 22	at Atl	W	1/0	0	0	0	0.0	0.0	0	0	0	0	0	0
Nov 29	TB	W	1/0	0	0	0	0.0	0.0	0	0	0	0	0	0
Dec 6	at Pit	L	1/0	4	3	1	0.0	0.0	0	0	0	0	0	0
Dec 13	at Jax	L	1/1	2	1	1	0.0	0.0	0	0	0	0	0	0
Dec 20	Hou	L	1/1	3	1	2	0.0	0.0	0	0	0	0	0	0
Dec 27	at Mia	W	1/1	5	4	1	0.0	0.0	0	0	1	0	0	0
Jan 3	Ten	W	1/1	5	3	2	0.0	0.0	0	0	0	0	0	0
TOTALS			12/4	29	16	13	0.0	0.0	0	0	1	0	0	0

2018 (Do	2018 (Denver) Date Opp W/L P/S Tot Sol Ast Sk Yds Int Yds PD FF FR Yds													
Date	Орр	W/L	P/S	Tot	Sol	Ast	Sk	Yds	Int	Yds	PD	FF	FR	Yds
Sep 9	Sea	W	1/0	0	0	0	0.0	0.0	0	0	0	0	0	0
Sep 16	0ak	W	1/0	3	1	2	0.0	0.0	0	0	0	0	0	0
Sep 23	at Bal	L	1/0	2	1	1	0.0	0.0	0	0	0	0	0	0
Oct 1	KC	L	1/0	2	1	1	0.5	0.0	0	0	0	0	0	0
0ct 7	at NYJ	L	1/0	3	1	2	0.0	0.0	0	0	0	0	0	0
Oct 14	LAR	L	1/0	3	1	2	0.0	0.0	0	0	0	0	0	0
Oct 18	at Arz	W	1/0	1	1	0	1.0	7.0	0	0	0	0	0	0
Oct 28	at KC	L	1/0	1	1	0	0.0	0.0	0	0	0	0	0	0
Nov 4	Hou	L	1/0	4	2	2	0.0	0.0	0	0	0	0	0	0
Nov 18	at LAC	W	1/0	3	3	0	0.0	0.0	0	0	0	0	0	0
Nov 25	Pit	W	1/0	5	1	4	0.0	0.0	0	0	0	0	0	0
Dec 2	at Cin	W	1/0	0	0	0	0.0	0.0	0	0	0	0	0	0
Dec 9	at SF	L	1/0	2	1	1	0.0	0.0	0	0	0	0	0	0
Dec 15	Cle	L	1/0	2	1	1	0.0	0.0	0	0	1	0	0	0
Dec 24	at 0ak	L	1/0	2	0	2	0.0	0.0	0	0	0	0	0	0
Dec 30	LAC	L	1/0	0	0	0	0.0	0.0	0	0	0	0	0	0
TOTALS			16/0	33	15	18	1.5	7.0	0	0	1	0	0	0

2016 (In	idianapo	olis)												
<u>Date</u>	Орр	W/L	P/S	Tot	Sol	Ast	Sk	Yds	Int	Yds	PD	FF	FR	<u>Yds</u>
Sep 11	Det	L	1/0	2	0	2	0.0	0.0	0	0	0	0	0	0
Sep 18	at Den	L	1/0	5	5	0	1.0	0.0	0	0	0	0	0	0
Sep 25	SD	W	1/1	1	1	0	0.0	0.0	0	0	0	0	0	0
Oct 2	at Jax	L	1/1	2	1	1	0.5	1.5	0	0	0	0	0	0
Oct 9	Chi	W	1/1	1	1	0	0.0	0.0	0	0	0	0	0	0
Oct 16	at Hou	L	_	_	_	INAC	TIVE	(Ank	le)	_	-	_	_	_
Oct 23	at Ten	W	_	_	_	INAC	TIVE	(Ank	le)	_	-	_	_	_
Oct 30	KC	L	1/0	1	1	0	0.0	0.0	0	0	0	0	0	0
Nov 6	at GB	W	1/0	0	0	0	0.0	0.0	0	0	0	0	0	0
Nov 20	Ten	W	1/0	0	0	0	0.0	0.0	0	0	0	0	0	0
Nov 24	Pit	L	_	_	-11	VACT	IVE	-	_	_	_	_	_	_
Dec 5	at NYJ	W	1/0	1	0	1	0.0	0.0	0	0	0	0	0	0
Dec 11	Hou	L	_	_	_	INAC	TIVE	(Con	cuss	ion)	_	_	_	_
Dec 18	at Min	W	1/1	2	1	1	1.0	14.0	0	0	0	0	0	0
Dec 24	at Oak	L	1/0	1	1	0	0.0	0.0	0	0	0	0	0	0
Jan 1	Jax	W	1/0	3	0	3	0.0	0.0	0	0	0	0	1	0
TOTALS			12/4	19	11	8	2.5	15.5	0	0	0	0	1	0

2019 (A	rizona)													
<u>Date</u>	Орр	W/L	P/S	Tot	Sol	Ast	Sk	Yds	Int	Yds	PD	FF	FR	<u>Yds</u>
		SI	GNED	WITH	ARZ	ON	10/2							
Oct 6	at Cin	W	1/0	1	1	0	0.0	0.0	0	0	0	0	0	0
Oct 13	Atl	W	1/0	0	0	0	0.0	0.0	0	0	0	0	0	0
Oct 20	at NYG	W	1/0	0	0	0	0.0	0.0	0	0	1	0	0	0
Oct 27	at NO	L	1/0	3	3	0	0.0	0.0	0	0	0	0	0	0
Oct 31	SF	L	1/0	2	2	0	0.0	0.0	0	0	0	0	0	0
Nov 10	at TB	L	1/0	1	0	1	0.0	0.0	0	0	0	0	0	0
Nov 17	at SF	L	1/1	1	0	1	0.0	0.0	0	0	0	0	0	0
Dec 1	LAR	L	1/0	4	4	0	0.0	0.0	0	0	0	0	0	0
Dec 8	Pit	L	1/1	2	1	1	0.0	0.0	0	0	0	0	0	0
Dec 15	Cle	W	1/0	3	1	2	0.0	0.0	0	0	0	0	0	0
Dec 22	at Sea	W	1/1	3	1	2	0.0	0.0	0	0	0	0	0	0
Dec 29	at LAR	L	1/0	2	1	1	0.0	0.0	0	0	0	0	0	0
TOTALS			12/3	19	13	6	0.0	0.0	0	0	1	0	0	0

2017 (De	emver)													
Date	Орр	W/L	P/S	Tot	Sol	Ast	Sk	Yds	Int	Yds	PD	FF	FR	Yds
Sep 11	LAC	W	_	_	-IN	IACT	IVE (Knee)	_	_	-	_	_	_
Sep 17	Dal	W	_	_	-IN	IACT	IVE (Knee)	_	_	-	_	-	_
Sep 24	at Buf	L	1/0	1	0	1	0.0	0.0	0	0	0	0	0	0
Oct 1	0ak	W	_	_	-IN	IACT	IVE	-	_	_	-	_	_	_
Oct 15	NYG	L	_	_	-IN	IACT	IVE	-	_	_	-	_	-	_
Oct 22	at LAC	L	1/0	0	0	0	0.0	0.0	0	0	0	0	0	0
Oct 30	at KC	L	1/0	0	0	0	0.0	0.0	0	0	0	0	0	0
Nov 5	at Phi	L	1/0	0	0	0	0.0	0.0	0	0	0	0	0	0
Nov 12	NE	L	1/0	3	1	2	0.0	0.0	0	0	0	0	0	0
Nov 19	Cin	L	1/0	0	0	0	0.0	0.0	0	0	0	0	0	0
Nov 26	at 0ak	L	1/0	5	5	0	0.0	0.0	0	0	0	0	0	0
Dec 3	at Mia	L	1/0	3	1	2	0.5	3.5	0	0	0	0	0	0
Dec 10	NYJ	W	1/1	1	1	0	0.0	0.0	0	0	1	0	0	0
Dec 14	at Ind	W	1/0	3	1	2	0.0	0.0	0	0	0	0	0	0
Dec 24	at Was	L	1/0	3	1	2	0.0	0.0	0	0	0	0	0	0
Dec 31	KC	L			-11	IACT	IVE (<u>Ankle</u>) —		_	_	_	
TOTALS			11/1	19	10	9	0.5	3.5	0	0	1	0	0	0

2020 (Ca	arolina)													
Date	Орр	W/L	P/S	Tot	Sol	Ast	Sk	Yds	Int	Yds	PD	FF	FR	Yds
Sep 13	LV	L	1/0	0	0	0	0.0	0.0	0	0	0	0	0	0
Sep 20	at TB	L	1/1	1	0	1	0.0	0.0	0	0	0	0	0	0
Sep 27	at LAC	W	1/1	3	2	1	0.0	0.0	0	0	0	0	0	0
Oct 4	Arz	W	1/0	0	0	0	0.0	0.0	0	0	0	0	0	0
Oct 11	at Atl	W	1/0	1	0	1	0.0	0.0	0	0	0	0	0	0
Oct 18	Chi	L	1/1	2	1	1	0.0	0.0	0	0	1	0	0	0
Oct 25	at NO	L	1/1	2	0	2	0.0	0.0	0	0	0	0	0	0
Oct 29	Atl	L	_	_	-11	NACT	IVE (Toe)	_	_	_	_	_	_
Nov 8	at KC	L	1/0	2	0	2	0.0	0.0	0	0	0	0	0	0
Nov 15	TB	L	1/0	5	2	3	0.0	0.0	0	0	0	0	0	0
Nov 22	Det	W	1/0	3	1	2	1.0	5.5	0	0	0	0	0	0
Nov 29	at Min	L	1/0	8	3	5	1.0	10.0	0	0	1	1	0	0
		- 1	PLACE	D ON	RES	ERV	E/C0	VID-	19 (ON 12	2/7			
Dec 13	Den	L	_	-R	ESER	RVE/C	OVID	-19	_	_	_	_	_	_
Dec 19	at GB	L	_	-R	ESER	RVE/C	OVID	-19	_	_	_	_	_	_
			ACTIV/	ATED	FR ₀	M RI	SER	VE/C	OVII) – 19	ON	12/2	22	
Dec 27	at Was	W	1/0	2	1	1	0.0	0.0	0	0	0	0	0	0
Jan 3	NO	L	1/0	3	1	2	0.0	0.0	0	0	0	0	0	0
TOTALS			13/4	32	11	21	2.0	15.5	0	0	2	1	0	0













6-5 × 240 × LOUISIANA STATE

5.3.96 * ATLANTA, GA * 4TH YEAR * ACQUIRED FA IN '21

GOLDMINE

- · When preparing for the 2018 NFL Draft, Key decided to capitalize on his opportunities in the spotlight to help others. Key utilized his long jump at the LSU Pro Day to support the organization "No Kid Hungry" to raise money for food insecure children and their famillies, raising more funds with each inch he jumped.
- Throughout his learning experiences, Key has become incredibly interested in improving himself and others in regards to financial literacy. His journey and the knowledge he has picked up along the way has inspired his new book that is aimed to impact others and educate them on best practices when it comes to finance and credit. Specifically, Key would love to reach other athletes with his message who may benefit the most from what he has to offer.

KEY'S GOLDEN NUGGETS

Comes from a large family that includes four sets of twins, all who share in his athleticism on the basketball court. Key's twin, Angel, was a cheerleader for her brother's football team.

Father, Arden Key Sr., played point guard and shooting guard at Jacksonville State and also coached Arden Jr. in football.



KEY'S CAREER STATISTICS

					TACKLES					ll ll	NTERCEP	TIONS		F	UMBLES	3
YEAR	TEAM	<u>GP</u>	GS	<u>TOT</u>	<u>SOL</u>	<u>AST</u>	SACKS	YDS	INT	YDS	<u>LG</u>	<u>TD</u>	<u>PD</u>	FF	FR	YDS
2018	OAK	16	10	30	21	9	1.0	8.0	0	0	_	0	0	0	0	0
2019	OAK	7	0	4	3	1	2.0	23.0	0	0	_	0	0	0	0	0
2020	LV	14	0	15	10	5	0.0	0.0	0	0	_	0	2	0	0	0
TOTAL	S	37	10	49	34	15	3.0	31.0	0	0	_	0	2	0	0	0

Milestones:

NFL Debut: vs. LAR (9/10/18); First Start: vs. Sea. (10/14/18); First Sack: Regular Season – vs. Sea. (10/14/18 – QB Russell Wilson)

KEY'S CAREER HIGHS

Total Tackles: 4 (2 times) Last vs. LAC (11/11/18)

Solo: 4 vs. Sea. (10/14/18)

Assists: 2 (4 times) Last at Den. (1/3/21)

Sacks: 1.0 (3 times) Last vs. Det. (11/3/19)

Passes Defensed: 1 (2 times) Last vs. Buf. (10/4/20)

KEY'S TRANSACTIONS

Originally a 3rd-round (87th overall) draft choice by Oak. in 2018...Placed on the Reserve/COVID-19 List 11/18/20...Activated from the Reserve/COVID-19 List on 11/21/20...Waived by LV on 4/15/21...Signed with SF on a one-year deal on 4/23/21.







2020 (LAS VEGAS)

- Appeared in 14 games and registered 15 tackles, 2 TFLs, 11 QBHs and 2 PDs.
- Tallied 1 PD in consecutive games at NE (9/27) and vs. Buf. (10/4).

2019 (OAKLAND)

- · Appeared in 7 games and totaled 4 tackles and 2.0 sacks.
- Added a season-high 2 tackles and 1.0 sack of Texans QB Deshaun Watson at Hou. (10/27).
- Notched 1.0 sack in consecutive weeks for the 1st time in his career, taking down Lions QB Matthew Stafford for a 13-yd. sack vs. Det. (11/3).

2018 (OAKLAND)

- Appeared in 16 games (10 starts) and recorded 30 tackles and 1.0 sack.
- Made NFL debut vs. LAR (9/10), registering 3 tackles.
- In first career start, registered 4 tackles and the first sack of his career, bringing down Seahawks QB Russell Wilson vs. Sea. (10/14).
- Tied a career high with 4 tackles vs. LAC (11/11).
- Finished the season making starts in each of the final 8 games.

COLLEGE

Played in 31 games (27 starts) in three years (2015-17) at LSU and recorded 130 tackles, 26.5 TFLs and 21.0 sacks. His sack mark tied Gabe Northern for 3rd place in LSU history. Appeared in 13 games (8 starts) and registered 33 tackles, 5.5 TFLs, 4.0 sacks and 1 FF as a junior in 2017, earning First-Team All-SEC honors. Appeared in 11 games as a sophomore in 2016, adding 56 tackles, 12.0 sacks and 14.5 TFLs. Set the LSU single-season sack record with 12.0 sacks. Saw action in all 12 games (9 starts) as a freshman in 2015 and finished with 41 tackles, 6.5 TFLs, 5.0 sacks, 1 PD and 1 FR.

PERSONAL

- Attended Hapeville Charter (Atlanta, GA) Academy and racked up 15.5 sacks as a senior, also accounting for more than 100 tackles and 8.0 sacks as a junior.
- Participated in the 2015 Under Armour All-America game.
- · Majored in interdisciplinary studies at Louisiana State.
- Son of Nicole Spencer and Arden Key Sr.
- Born Arden Key Jr. (5/3/96) in Atlanta, GA.

INJURY REPORT

2019: Inactive at GB (10/20) with a knee injury and later placed on the Injured Reserve List with a foot injury on 11/7.

2020: Inactive 2 games [at Cle. (11/1) and at LAC (11/8) with a foot injury.



KEY'S GAME-BY-GAME

2018 (0:	akland)													
Date	Орр	W/L	P/S	Tot	Sol	Ast	Sk	Yds	Int	Yds	PD	FF	FR	Yds
Sep 10	LAR	L	1/0	3	1	2	0.0	0.0	0	0	0	0	0	0
Sep 16	at Den	L	1/0	2	2	0	0.0	0.0	0	0	0	0	0	0
Sep 23	at Mia	L	1/0	2	1	1	0.0	0.0	0	0	0	0	0	0
Sep 30	Cle	W	1/0	1	1	0	0.0	0.0	0	0	0	0	0	0
0ct 7	at LAC	L	1/0	1	0	0	0.0	0.0	0	0	0	0	0	0
Oct 14	Sea	L	1/1	4	4	0	1.0	8.0	0	0	0	0	0	0
Oct 28	Ind	L	1/1	2	0	2	0.0	0.0	0	0	0	0	0	0
Nov 1	at SF	L	1/0	0	0	0	0.0	0.0	0	0	0	0	0	0
Nov 11	LAC	L	1/1	4	3	1	0.0	0.0	0	0	0	0	0	0
Nov 18	at Arz	W	1/1	0	0	0	0.0	0.0	0	0	0	0	0	0
Nov 25	at Bal	L	1/1	3	2	1	0.0	0.0	0	0	0	0	0	0
Dec 2	KC	L	1/1	0	0	0	0.0	0.0	0	0	0	0	0	0
Dec 9	Pit	W	1/1	2	2	0	0.0	0.0	0	0	0	0	0	0
Dec 16	at Cin	L	1/1	3	1	2	0.0	0.0	0	0	0	0	0	0
Dec 24	Den	W	1/1	2	2	0	0.0	0.0	0	0	0	0	0	0
Dec 30	at KC	L	1/1	1	1	0	0.0	0.0	0	0	0	0	0	0
TOTALS			16/10	30	21	9	1.0	8.0	0	0	0	0	0	0

2020 (La	as Vega	s)												
Date	Орр	W/L	P/S	Tot	Sol	Ast	Sk	Yds	Int	Yds	PD	FF	FR	Yds
Sep 13	at Car	W	1/0	0	0	0	0.0	0.0	0	0	0	0	0	0
Sep 21	NO	W	1/0	0	0	0	0.0	0.0	0	0	0	0	0	0
Sep 27	at NE	L	1/0	0	0	0	0.0	0.0	0	0	1	0	0	0
Oct 4	Buf	L	1/0	1	0	1	0.0	0.0	0	0	1	0	0	0
Oct 11	at KC	W	1/0	2	2	0	0.0	0.0	0	0	0	0	0	0
Oct 25	TB	L	1/0	0	0	0	0.0	0.0	0	0	0	0	0	0
Nov 1	at Cle	W	_	-IN	IACTI	VE (F	oot)	_	_	_	_	_	_	_
Nov 8	at LAC	W	_	-IN	IACTI	VE (F	oot)	_	_	_	_	_	_	_
Nov 15	Den	W	1/0	2	2	0	0.0	0.0	0	0	0	0	0	0
Nov 22	KC	L	1/0	2	1	1	0.0	0.0	0	0	0	0	0	0
Nov 29	at Atl	L	1/0	0	0	0	0.0	0.0	0	0	0	0	0	0
Dec 6	at NYJ	W	1/0	2	2	0	0.0	0.0	0	0	0	0	0	0
Dec 13	Ind	L	1/0	1	1	0	0.0	0.0	0	0	0	0	0	0
Dec 17	LAC	L	1/0	1	1	0	0.0	0.0	0	0	0	0	0	0
Dec 26	Mia	L	1/0	2	1	1	0.0	0.0	0	0	0	0	0	0
Jan 3	at Den	W	1/0	2	0	2	0.0	0.0	0	0	0	0	0	0
TOTALS			14/0	15	10	5	0.0	0.0	0	0	2	0	0	0

2019 (Oakland)

_0.0 (0	uuu,													
Date	Орр	W/L	P/S	Tot	Sol	Ast	Sk	Yds	Int	Yds	PD	FF	FR	Yds
Sep 9	Den	W	1/0	1	0	1	0.0	0.0	0	0	0	0	0	0
Sep 15	KC	L	1/0	0	0	0	0.0	0.0	0	0	0	0	0	0
Sep 22	at Min	L	1/0	0	0	0	0.0	0.0	0	0	0	0	0	0
Sep 29	at Ind	W	1/0	0	0	0	0.0	0.0	0	0	0	0	0	0
Oct 6	Chi	W	1/0	0	0	0	0.0	0.0	0	0	0	0	0	0
Oct 20	at GB	L	_	-IN	IACT	IVE (ŀ	(nee)) -	_	_	-	_	_	_
Oct 27	at Hou	L	1/0	2	2	0	1.0	10.0	0	0	0	0	0	0
Nov 3	Det	W	1/0	1	1	0	1.0	13.0	0	0	0	0	0	0
		PL	ACED	ON II	NJUF	RED F	RESE	RVE	(Foo	t) ON	11/	7		
TOTALS			7/0	4	3	1	2.0	23.0	0	0	0	0	0	0







JAVON KINLAW





6-5 × 319 × SOUTH CAROLINA

10.3.97 × CHARLESTON, SC × 2ND YEAR × ACQUIRED D-1A IN '20

GOLDMINE

- Kinlaw, known for his work ethic on and off the field, found an extra source of motivation in his daughter, Eden Amara, born in April of 2019. Heading into his final season with South Carolina, Kinlaw reached new heights on the defensive line and earned national accolades. "When she was born, not that he didn't work hard before, but I saw a guy that was on a mission," South Carolina head coach Will Muschamp said. "[He] understood that there was a lot more out there for him right now in taking care of his daughter and taking care of his family." In addition to his growth on the field, Kinlaw saw the change in his mentality, too. "It's been a long journey, and I still have a long way to go. I feel like I needed it at that point and time in my life," he said. "It's helped me mature a little bit more, on and off the field. My biggest responsibility is being a good father."
- Kinlaw and his family faced financial uncertainty throughout his childhood, as they often moved from place to place in order to make ends meet. "You definitely can't give up on yourself," Kinlaw said. "I didn't really expect myself to be here. I didn't expect myself to be a collegiate athlete, but I stuck with it." Despite living in difficult circumstances at times, Kinlaw credits his childhood for his maturity. "It made me a man at a young



age, [I] grew up early definitely," said Kinlaw. "It's been a long journey, just coming from the bottom and slowly working my way up. I'm really proud of myself and all that I've accomplished."

KINLAW'S GOLDEN NUGGETS

- His first name is pronounced juh-VONN.
- Leesa James-Exum, Kinlaw's mother, immigrated to Washington D.C. from Trinidad and Tobago in 1995.
- Played with older brother, Caleb, at South Carolina from 2017-2019.
- After not participating in Pop Warner as a kid, Kinlaw's football career began as a sophomore at Goose Creek (Charleston, SC) HS.



KINLAW'S CAREER STATISTICS

					TACKLES					II.	NTERCEP	TIONS		F	UMBLES	
YEAR	TEAM	<u>GP</u>	GS	TOT	SOL	<u>AST</u>	SACKS	YDS	<u>INT</u>	YDS	<u>LG</u>	<u>TD</u>	<u>PD</u>	FF	FR	YDS
2020	SF	14	12	33	15	18	1.5	7.5	1	27	27t	1	4	0	0	0
TOTALS		14	12	33	15	18	1.5	7.5	1	27	27t	1	4	0	0	0

Milestones:

NFL Debut: vs. Arz. (9/13/20); First Start: at NYG (9/27/20); First Sack: at NO (11/15/20 – QB Taysom Hill); First Multi–Sack Game: at NO (11/15/20 – 1.5; QB Taysom Hill, Jameis Winston); First INT: at LAR (11/29/20 – QB Jared Goff); First INT Returned for a TD: at LAR (11/29/20 – QB Jared Goff)

KINLAW'S CAREER MULTI-SACK GAMES (1)

 Date
 Opp
 Sacks
 Yds
 QB

 11/15/20
 at NO
 1.5
 7.5
 Taysom Hill (1.0)

 Jameis Winston (0.5)

KINLAW'S CAREER HIGHS

Total Tackles: 4 (2 times) Last vs. Was. (12/13/20)

Solo: 3 vs. Was. (12/13/20)

Assists: 2 (5 times) Last at Dal. (12/20/20)

Passes Defensed: 1 (4 times) Last at LAR (11/29/20)

Sacks: 1.5 at NO (11/15/20) **Interceptions:** 1 at LAR (11/29/20)

Interception Returns For TD: 1 at LAR (11/29/20)

KINLAW'S TRANSACTIONS

Originally the first of two 1st-round (14th overall) draft choices by SF in 2020...Placed on the Reserve/COVID-19 List on 11/18/20...Activated from the Reserve/COVID-19 List on 11/27/20.



2020

- Appeared in 14 games (12 starts) and recorded 33 tackles, 1.5 sacks, 1 INT and 4 PDs.
- Registered his first career sack as he brought down Saints QB Taysom Hill at NO (11/15). Also tallied a 0.5 sack of Saints QB Jameis Winston, marking his first career multi-sack game.
- Intercepted Rams QB Jared Goff and returned it 27-yds. for a TD at LAR (11/29), marking his 1st career INT and 1st career TD.
- His INT returned for a TD was the 1st by a 49ers DL since DT Ray McDonald [at Car. (10/24/10)]. It also marked the 1st INT returned for a TD by a 49ers rookie since CB Dontae Johnson [at StL (10/13/14)].

COLLEGE

Appeared in 37 games (34 starts) in three seasons at South Carolina (2017-19) and registered 93 tackles, 18.0 TFLs, 3 FFs and 4 FRs. As a senior in 2019, named Associated Press First-Team All-America, starting all 12 games in which he appeared and registering 35 tackles, 6.0 sacks and 2 FRs. In 2018, started all 12 games in which he appeared, registering 38 tackles, 10.0 TFLs and a team-high 4.5 sacks. Transferred to South Carolina in 2017 where he played in 13 games (10 starts) and recorded 20 tackles, 2.0 TFLS, 2 FRs and 1 FF. As a freshman in 2016 at Jones County (Ellisville, MS) Junior College, recorded 26 tackles, 8.5 TFLs and 4.5 sacks.

PERSONAL

- Attended Goose Creek (Charleston, SC) HS where he recorded 40 tackles as a senior in 2015.
- · Studied interdisciplinary studies at South Carolina.
- · Son of George Kinlaw and Leesa James-Exum.
- Born Javon Kinlaw (10/3/97) in Washington, D.C.

INJURY REPORT

2020: Inactive 2 games [at Arz. (12/26) and vs. Sea. (1/3/21) with a knee injury.

KINLAW'S GAME-BY-GAME

2020														
Date	Орр	W/L	P/S	Tot	Sol	Ast	Sk	Yds	Int	Yds	PD	FF	FR	Yds
Sep 13	Arz	L	1/0	1	0	1	0.0	0.0	0	0	0	0	0	0
Sep 20	at NYJ	W	1/0	2	1	1	0.0	0.0	0	0	0	0	0	0
Sep 27	at NYG	W	1/1	2	1	1	0.0	0.0	0	0	1	0	0	0
Oct 4	Phi	L	1/1	4	2	2	0.0	0.0	0	0	1	0	0	0
Oct 11	Mia	L	1/1	3	2	1	0.0	0.0	0	0	0	0	0	0
Oct 18	LAR	W	1/1	1	0	1	0.0	0.0	0	0	1	0	0	0
Oct 25	at NE	W	1/1	2	1	1	0.0	0.0	0	0	0	0	0	0
Nov 1	at Sea	L	1/1	1	0	1	0.0	0.0	0	0	0	0	0	0
Nov 5	GB	L	1/1	3	2	1	0.0	0.0	0	0	0	0	0	0
Nov 15	at NO	L	1/1	3	1	2	1.5	7.5	0	0	0	0	0	0
Nov 29	at LAR	W	1/1	2	0	2	0.0	0.0	1	27	1	0	0	0
Dec 7	Buf	L	1/1	3	1	2	0.0	0.0	0	0	0	0	0	0
Dec 13	Was	L	1/1	4	3	1	0.0	0.0	0	0	0	0	0	0
Dec 20	at Dal	L	1/1	2	1	1	0.0	0.0	0	0	0	0	0	0
Dec 26	at Arz	W	_	_	_	_	INAC [*]	TIVE (Kne	e) —	_	_	_	_
Jan 3	Sea	L	_			_	INAC [*]	TIVE (Kne	e) —	_	_	_	
TOTALS			14/12	33	15	18	1.5	7.5	1	27	4	0	0	0





GEORGE KITTLE





6-4 × 250 × 10WA

10.9.93 × NORMAN, OK × 5TH YEAR × ACQUIRED D-5A IN '17

AWARDS & HONORS

2018: AP Second-Team All-Pro, PFWA NFL Most Improved Player, PFWA All-NFC Team, Bill Walsh Award, NFC Pro Bowl, Veteran Community Service Award

2019: AP First-Team All-Pro, PFWA All-NFL Team, PFWA All-NFC Team, Len Eshmont Award, NFC Pro Bowl



PRO BOWL

CAREER HIGHLIGHTS

 Since entering the NFL in 2017, Kittle ranks 2nd in rec. yds. among all TEs.

M	IOST REC. YDS. B	Y A TE IN	THE NFI	L, SINCE	2017
	<u>Player</u>	Recepts.	<u>Yds.</u>	<u>Avg.</u>	<u>TDs</u>
1.	Travis Kelce, KC	388	5,019	12.9	34
2.	George Kittle, SF	264	3,579	13.6	14
3.	Zach Ertz, Phi.	314	3,238	10.3	23
4.	Jared Cook, LV/NO	202	2,793	13.8	24
5.	Evan Engram, NYG	216	2,420	11.2	13

- Surpassed 3,000 career rec. yds. in 47 career games, which is tied for the 3rd-fewest games to reach 3,000 career rec. yds. by a TE in NFL history.
- His 10 career 100-yd. games are the most by a TE in franchise history and rank t-7th among all players.
- His 3,380 rec. yds. through his first 50 career NFL games are the 3rd-most by a TE in NFL history.
- Set an NFL record at the time for most rec. yds. (1,377) in a season by a TE in 2018.
- Is the 5th player and 1st TE in franchise history to record multiple 1,000-yd. seasons (2018-19).

FEWEST GAMES TO 3,000 CAREER REC. YDS. BY A TE, NFL HISTORY

	<u>Player</u>	<u>Games</u>
1t.	Mike Ditka	45
	Kellen Winslow Sr.	45
3t.	George Kittle	47
	Rob Gronkowski	47
5.	Jimmy Graham	49

MOST REC. YDS. BY A TE IN FIRST 50 CAREER GAMES, NFL HISTORY

	<u>Player</u>	Rec. Yds.
1.	Mike Ditka	3,436
2.	Kellen Winslow Sr.	3,420
3.	George Kittle	3,380
4.	Rob Gronkowski	3,255
5.	Jimmy Graham	3,106

KITTLE'S GOLDEN NUGGETS

- In 2019, was the recipient of the 49ers Len Eshmont Award, which is voted on by the players and is given to the 49er who best exemplifies the inspirational and courageous play of Len Eshmont, an original member of the 1946 49ers team.
- Named the recipient of the 2018 Bill Walsh Award, which was established in 2004 in honor of San Francisco's Hall of Fame Head Coach. The award, which is voted on by the coaching staff, is given to the 49er who has best represented the standard of professional excellence established by Walsh. Walsh served as the team's head coach for 10 seasons from 1979-88. In that time, he compiled a record of 102-63-1 and led the team to three Super Bowls. He was twice named Coach of the Year (1981, 1984) and was later named Coach of the Decade for the 1980s.
- His father, Bruce, was an offensive lineman at lowa where he played in the 1982 Rose Bowl before suffering a career-ending injury in training camp with Washington in 1982. Following his football career, Bruce went on to become an assistant coach at Oklahoma University (2010-12).
- After more than five years as a criminal defense attorney, Bruce Kittle is the offensive line coach at Lipscomb Academy (Nashville, TN) HS, under former 49ers QB Trent Dilfer.
- Bruce writes George a letter prior to each game he plays that he reads on the bus on the way to the stadium.
- Kittle's cousin, Henry Krieger-Coble, signed with the Denver Broncos as an undrafted free agent TE in 2016. The two were teammates at Iowa.

CAREER HIGHLIGHTS (CONTINUED)

- Registered 7 recepts. for a career-high 210 yds. and 1 TD vs. Den. (12/9/18). His 210 rec. yds. are the most in a single game by a TE in franchise history and the 8th-most among all players.
- With 210 rec. yds. vs. Den. (12/9/18), became

FRANCHISE HISTORY
Player Seasons

1. Jerry Rice 12
2. Terrell Owens 5
3t. George Kittle 2
Anquan Boldin 2
John Taylor 2

MOST 1,000-YD. SEASONS,

the first 49ers TE to eclipse the 1,000-yd. receiving mark and set the franchise record for most yds. in a single season by a 49ers TE. He is the first member of the 49ers to register at least 1,000 rec. yds. in a single season since WR Anquan Boldin registered 1,062 rec. yds. in 2014.



CAREER HIGHLIGHTS (CONTINUED)

 His 210 rec. yds. vs. Den. (12/9/18) are the 3rd-most by a TE in a single game in the NFL since 1960.

MOST REC. YDS. IN A SINGLE GAME IN THE NFL BY A TE, SINCE 1960

	Player	Date	Орр.	Recepts.	Yds.	TDs
1.	Shannon Sharpe, Den.	10/20/02		12	214	2
2.	Jackie Smith, StL Cardinals	s 10/13/63	vs. Pit.	9	212	2
3.	George Kittle, SF	12/9/18	vs. Den.	7	210	1
4t.	Rich Caster, NYJ	9/24/72	at Bal. Col	ts 6	204	3
	Pete Retziaff, Phi.	11/14/65	vs. Was.	7	204	0

- From 2017-19, he registered 216 recepts. for 2,945 yds. and 12 TDs. His 2,945 rec. yds. became the most by a TE through his first 3 seasons in NFL history.
- In 2017, his rookie season, registered 43 recepts. for 515 yds. and 2 TDs. His 515 rec. yds.

MOST REC. YDS. BY A TE IN FIRST 3 SEASONS, NFL HISTORY

	<u>Player</u>	<u>Yds.</u>
1.	George Kittle	2,945
2.	Mike Ditka	2,774
3.	Rob Gronkowski	2,663
4.	Jimmy Graham	2,648

are the most by a 49ers rookie TE since the merger in 1970 and ranked 2nd among rookie TEs.

MOST REC. YDS. BY A ROOKIE TE, 2017											
	Player Yds. Round Picked Overall Pick										
1.	Evan Engram, NYG	722	1st	23rd							
2.	George Kittle, SF	515	5th	146th							
3.	O.J. Howard, TB	432	1st	19th							
4.	David Njoku, Cle.	386	1st	29th							
5.	Gerald Everett, LAR	244	2nd	44th							

GOLDMINE

• During the 2020 NFL Combine, Kittle teamed up with Rich Eisen in support of the Run Rich Run event. Each combine, Eisen runs the 40-yard dash to raise money for St. Jude's Children's Research Hospital. Kittle joined Eisen, with the assistance of Von, a St. Jude's patient, and Jerry Rice, in timing his 40-yard dash. George then presented a \$10,000 donation to St. Jude's on behalf of him and his wife, Claire. "I'm just such a fan of Rich and that he does that every year through St. Jude's," Kittle said. "I'm a big fan of the Iowa Children's Hospital. I'm just a fan of that, any time I can give back to help kids, they deserve it."



GOLDMINE (CONTINUED)

- Kittle, along with Kansas City Chiefs TE Travis Kelce, created a TE summit near Nashville, TN. More than 45 TEs gathered to share tips, workouts and advice.
- Kittle partnered with the Jessie Rees Foundation to pass out JoyJars filled with toys and games at a local children's hospital. Kittle spearheaded the event and was joined by several of his



teammates including, TE Garrett Celek, TE Ross Dwelley, TE Daniel Helm, QB Nick Mullens and LB Fred Warner who helped him spread holiday cheer and lift the spirits of everyone they met.

 The 49ers and their families hosted 450 underserved boys and girls from the Bay Area for the first-ever 49ers Hope for the Holidays event. Each child had a once-in-a-lifetime experience traveling through Levi's Stadium and left with a brand new bike, helmet, lock, haircut, shoes, toys, glasses, backpack, dinner and more.



- NFL players had the opportunity to participate in the NFL's annual My Cause, My Cleats campaign during Week 14 of the 2019 season. Kittle and his teammates represented their respective causes with custom-designed cleats in an effort to raise awareness and funding. Kittle represented TAPS, saying, "I play for the fallen heroes and their families."
- The 49ers hosted the third annual Crucial Catch Fashion Show presented by Dignity Health in October of 2019, featuring cancer warriors representing all cancers as they modeled apparel donated by Levi's. Kittle and his teammates were paired with each of the warriors to share their stories of strength and courage with the audience and walk the runway.







GOLDMINE (CONTINUED)

· Kittle is an avid fan of the WWE. In May of 2017, he took time to visit the Black and Brave Wrestling Academy in lowa, which is co-owned by one of Kittle's favorite wrestlers, WWE superstar Seth Rollins. At a pro wrestling event on the same weekend, Kittle got to live out one of his dreams and get into the ring, where he delivered a Stone Cold Stunner, a move made famous by his favorite wrestler of all-time, Steve Austin. "I felt like a kid," Kittle



• The 49ers worked alongside the humanitarian-relief organization Convoy of Hope in December of 2018, and hosted 1,500 guests in-need from Bay Area nonprofits and schools at Levi's® Stadium for a free holiday resource fair. Kittle and his 49ers teammates distributed groceries, toys, books, shoes and other holiday offerings to the guests. The attendees also received haircuts, utilized health resources and took family portraits or professional headshots. Convoy of Hope is a nonprofit organization that directs children's feeding initiatives, hosts community outreach programs and provides disaster response resources to those in need in the Bay Area and throughout the world.



 After posing for a photoshoot, Kittle and his teammates joined Levi's in support of breast, colon and pediatric cancer warriors at the Crucial Catch Fashion Show presented by Dignity Health in October of 2018. 49ers players and cancer warriors took to the runway to show off their attire and share their stories of strength and courage with the audience.

GOLDMINE (CONTINUED)

The 49ers joined forces with Martha's Kitchen of San Jose as part
of their Community Tuesday kickoff event in September of 2018.
Kittle and teammates took part in the event by serving dinner
to nearly 200 residents in need, refilling beverages and bussing
tables. Both the 49ers and Levi's Stadium partner with Martha's
Kitchen throughout the year by donating excess food after stadium events. Martha's Kitchen's mission is to "feed the hungry with
dignity, no questions asked, no judgements made."



- In April of 2018, along with several teammates, Kittle attended the eighth annual UCSF Benioff Children's Hospital Prom in San Francisco.
- NFL players had the opportunity to participate in the NFL's annual My Cause, My Cleats campaign during a designated home game between Weeks 13-15 of 2018. Kittle and his teammates represented their respective causes with custom-designed cleats in an effort to raise awareness and funding. The Pat Tillman Foundation unites and empowers military veterans and spouses as the next generation of public and private sector leaders committed to service beyond self.





	KITTLE'S CAREER STATISTICS												
RECEIVING									RUSHING				
YEAR	TEAM	<u>GP</u>	GS	NO	YDS	AVG	<u>LG</u>	<u>TD</u>	ATT	YDS	AVG	<u>LG</u>	TD
2017	SF	15	7	43	515	12.0	44	2	0	0	-	-	0
2018	SF	16	16	88	1,377	15.6	85t	5	1	10	10.0	10	0
2019	SF	14	14	85	1,053	12.4	61t	5	5	22	4.4	18	0
2020	SF	8	8	48	634	13.2	44t	2	2	17	8.5	9	0
TOTALS		53	45	264	3,579	13.6	85t	14	8	49	7.2	18	0
PLAYOFF	PLAYOFFS												
RECEIVING									R	USHING			
YEAR	TEAM	<u>GP</u>	GS	NO	YDS	AVG	<u>LG</u>	<u>TD</u>	ATT	YDS	AVG	<u>LG</u>	TD
2019	SF	3	3	8	71	8.9	19	0	0	0	-	_	0
TOTALS		3	3	8	71	8.9	19	0	0	0	_	_	0

Additional Statistics:

Tackles – 9: 2017 (1); 2018 (2); 2019 (6) **Fumbles – Lost – 1–0:** 2019 (1–0)

Milestones:

NFL Debut: vs. Car. (9/10/17); **First Start:** vs. Car. (9/10/17); **First Reception:** Regular Season – vs. Car. (9/10/17 – 13–yd. pass from QB Brian Hoyer); Postseason – vs. Min. (1/11/20 – 11–yd. pass from QB Jimmy Garoppolo); **First TD Reception:** Regular Season – at Ind. (10/8/17 – 5–yd. TD pass from QB Brian Hoyer); **100–yd. Games:** Regular Season – 10, Last vs. LAR (10/18/20 – 109–yds.)

KITTLE'S CAREER 100-YARD RECEIVING GAMES (10)											
Date	Орр	Rec	Yds	Avg	TD	Date	Орр	Rec	Yds	Avg	TD
12/31/17	at LAR	4	100	25.0	0	10/13/19	at LAR	8	103	12.9	0
9/30/18	at LAC	6	125	20.8	1	11/24/19	vs. GB	6	129	21.5	1
11/1/18	vs. Oak.	4	108	27.0	1	12/15/19	vs. Atl.	13	134	10.3	0
12/9/18	vs. Den.	7	210	30.0	1	10/4/20	vs. Phi.	15	183	12.2	1
12/30/18	at LAR	9	149	16.6	1	10/18/20	vs. LAR	7	109	15.6	1

KITTLE'S CAREER HIGHS

Receptions: Regular Season - 15 vs. Phi. (10/4/20); Postseason - 4 at KC (2/2/20)

Receiving Yards: Regular Season -210 vs. Den. (12/9/18); Postseason -36 at KC (2/2/20)

Long Reception: Regular Season - 85t vs. Den. (12/9/18); Postseason - 19 vs. GB (1/19/20)

TD Receptions: Regular Season – 1 (14 times) Last vs. LAR (10/18/20)

Rushes: Regular Season – 2 at Was. (10/20/19) Rushing Yards: Regular Season – 18 vs. Cle. (10/7/19) Long Rush: Regular Season – 18 vs. Cle. (10/7/19)

KITTLE'S TRANSACTIONS

Originally the first of two 5th-round (146th overall) draft choices by SF in 2017...Signed a five-year extension through 2025 with SF on 8/14/20...Placed on the Injured Reserve List on 11/5/20...Activated from the Injured Reserve List on 12/25/20.







2020

- · Started all 8 games in which he appeared and recorded 48 recepts. for 634 yds. and 2 TDs.
- Registered 15 recepts. for 183 yds. and 1 TD vs. Phi. (10/4), his 13th career TD and 9th career game with 100-or-more rec. yds.
- Became the first TE in NFL history to register 15-or-more recepts. and 175-or-more yds. in a single game.
- · His 15 recepts. were the most in a single game by a TE in franchise history and the most by any member of the 49ers since WR Terrell Owens registered 20 recepts. vs. Chi. (12/17/00).

M	OST RECEPTS. IN	I A GAME,	FRANCHIS	E HISTORY
	<u>Player</u>	Opponent	<u>Date</u>	Recepts.
1.	Terrell Owens	vs. Chi.	12/17/00	20
2.	Jerry Rice	vs. LAR	11/20/94	16
3.	George Kittle (TE)	vs. Phi.	10/4/20	15
4.	Jerry Rice	vs. Min.	12/18/95	14

Owns each of the top 2 and 3 of the top 5 performances for most rec. yds. in a game by a TE in franchise history.

FRANCHISE HISTORY												
Player <u>Date</u> <u>Opponent</u> <u>Yds.</u>												
1.	George Kittle	11/9/18	vs. Den.	210								
2.	George Kittle	10/4/20	vs. Phi.	183								
3.	Vernon Davis	10/1/13	vs. Arz.	180								
4.	Eric Johnson	10/10/04	vs. Arz.	162								
5.	George Kittle	12/30/18	at LAR	149								

- · Hauled in 7 recepts. for 109 yds. and 1 TD vs. LAR (10/18), including a 44-yd. TD recept. on 4th-and-2. His 109 rec. yds. marked his 2nd 100-yd. rec. game of the season and 10th of his career. His 10 games with 100-or-more rec. yds. are the 4th-most 100-yd. games by a TE in their first 50 career games (TE Rob Gronkowski - 12, TE Kellen Winslow - 14, TE Mike Ditka - 14).
- Registered 100-or-more rec. yds. in 3 of his past 4 games against the Rams. Also scored a TD in 4 of the past 5 matchups against the Rams.

2019

- Started all 14 games in which he appeared and registered 85 recepts. for 1,053 yds. and tied his single-season career-high 5 TDs. Also added a single-season career-high 5 carries for 22 yds. Started all 3 postseason games and notched 8 recepts. for 71 yds.
- Registered 3 recepts. for 54 yds. at Cin (9/15). With 54 rec. yds. on the day, he reached 2,000 career rec. yds. in 33 career regular season games, which ranks t-3rd in NFL history as the fastest TE to reach 2,000-or-more career rec. yds.

	NFL HISTORY											
	<u>Player</u>	<u>Games</u>										
1.	Mike Ditka	30										
2.	Kellen Winslow Sr.	31										
3t.	George Kittle	33										
	Dave Kocourek	33										
5.	Rob Gronkowski	34										

FEWEST GAMES TO 2,000

PEC VIIS BY A TE

Registered 6 recepts. for 70 yds. and 1 TD vs. Cle. (10/7). He also had 1 carry for 18 yds., which marked the longest rush of his career.

- Tallied 8 recepts. for 103 yds. (12.9 avg.) at LAR (10/13). It marked his first 100-yd. game of the season.
- Registered 6 recepts. for a season-high 129 yds. and 1 TD vs. GB (11/24). It marked his 7th career 100-yd. game and 2nd of the sea-

2019 (CONTINUED)

- Registered 6 recepts. for 67 yds. and 1 TD at NO (12/8). On 4thand-2, with 0:39 seconds left in the game, he hauled in a short pass from Garoppolo and rumbled 39 yards down the sideline, helping to set up the game-winning FG.
- Registered a then career-high 13 recepts. for 134 yds. vs. Atl. (12/15).
- Registered 5 recepts. for 79 yds. and 1 TD vs. LAR (12/21). His 7-yd. TD recept. was his 5th on the season and 12th of his career.

2018

 Set the NFL record at the time for most rec. yds. (1,377) in a season by a TE.

	MOST REC. YDS. IN A SINGLE SEASON BY A TE, FRANCHISE HISTORY												
	<u>Player Year Recepts. Yds. Avg. TDs</u>												
1.	Travis Kelce, KC	2020	105	1,416	13.5	11							
2.	George Kittle, SF	2018	88	1,377	15.6	5							
3.	Travis Kelce, KC	2018	103	1,336	13.0	10							
4.	Rob Gronkowski, NE	2011	90	1,327	14.7	17							
5.	Jimmy Graham, NO	2011	99	1,310	13.2	11							

- According to Radar360, finished the season with a league-leading 870 yds. after the catch. His 870 YAC were the most by any player in a season since 2010.
- Started all 16 games and set single-season career highs in recepts. (88), rec. yds. (1,377) and TDs (5). His 1,377 rec. yds. are the 3rdmost by a member of the 49ers since 2000.

MOST REC. YDS. BY A MEMBER OF THE 49ERS IN A SINGLE SEASON, SINCE 2000													
<u>Player</u> <u>Year</u> <u>Recepts.</u> <u>Yds.</u> <u>TDs</u>													
1. Terrell Owens	2000	97	1,451	13									
2. Terrell Owens	2001	93	1,412	16									
3. George Kittle	2018	88	1,377	5									
4. Terrell Owens	2002	100	1,300	13									
5. Anquan Boldin	2013	85	1,179	7									

- Kittle was 1 of 4 TEs in the NFL to lead their team in rec. yds. on the season (Jared Cook, Oak.; Zach Ertz, Phi.; Jordan Reed, Was.).
- Registered 100-or-more yds. 4 times on the season, the most 100yd. games by a TE in a single season in franchise history. It also marked the first time a member of the 49ers has registered four games of 100-or-more yds. in a season since WR Michael Crabtree accomplished the feat in 2012 [113 yds. vs. Buf. (10/7/12), 101 yds. at StL. (12/2/12), 107 yds. at NE (12/16/12) & 172 yds. vs. Arz. (12/30/12)].
- He is the first 49ers TE to register at least 6 games with 90-ormore rec. yds. [6 games - 90 at Min. (9/9); 125 at LAC (9/30); 98 vs. LAR (10/21); 108 vs. Oak. (11/1); 210 vs. Den. (12/9)] since 2009 [TE Vernon Davis - 96 at Min. (9/27/09); 93 at Hou. (10/25/09); 102 vs. Ten. (11/8/09); 108 at GB (11/22/09); 111 at Sea. (12/6/09); 149 at LAR (12/30)] in franchise history.
- Registered the most recepts. (88) in a single season by a 49ers TE.

MOST RECEPTS. IN A SINGLE SEASON BY A TE, FRANCHISE HISTORY													
Player Year Recepts. Yds. TDs													
1.	1. George Kittle 2018 88 1,377 5												
2.	Eric Johnson	2004	82	825	2								
3.	Vernon Davis	2009	78	965	13								
4.	Brent Jones	1993	68	735	3								
5.	Vernon Davis	2011	67	792	6								





2018 (CONTINUED)

- Registered 6 recepts. for 125 yds. and 1 TD, including an 82-yd. TD recept. from QB C.J. Beathard at LAC (9/30).
- Registered 4 recepts. for 108 yds. and 1 TD vs. Oak. (11/1), marking his 2nd 100-yd. game of the season (125 yds. at LAC) and 3rd of his career.
- Hauled in a career-high 9 recepts. for 83 yds. vs. NYG (11/12).
- Registered 7 recepts. for a career-high 210 yds. and 1 TD vs. Den. (12/9). His 210 rec. yds. are the most in a single game by a TE in franchise history and the 8th-most among all players. His 210 rec. yds are also the 3rd-most by a TE in a single game in the NFL since 1960.
- Hauled in a career-long 85-yd. TD versus the Broncos, matching the 11th-longest play from scrimmage in franchise history, in addition to matching the 7th-longest pass play in team history [QB Jim Plunkett to RB Delvin Williams - 85t vs. Was. (11/7/76)]. His 85-yd. TD recept. was the longest by a 49ers player since 9/25/05 (QB Tim Rattay to WR Brandon Lloyd - 89t vs. Dal.).
- According to Elias Sports Bureau, his 210 rec. yds. in the 1st half against Denver were the most in the first half of an NFL game since Seattle Seahawks WR Steve Largent registered 224 rec. yds. in the 1st half at Det. (10/18/87).
- With 210 rec. yds. on the day, became the first 49ers TE to eclipse the 1,000-yd. receiving mark and set the franchise record for most yds. in a single season by a 49ers TE. He became the first member of the 49ers to register at least 1,000 rec. yds. in a single season since WR Anquan Boldin registered 1,062 rec. yds. in 2014.
- With 3 recepts. of 70-or-more yds. this season, joins WR Odell Beckham Jr. (3 in 2015 with NYG) and WR Torrey Smith (3 in 2015 with SF) as the only players to have 3-or-more recepts. of 70-plus yds. in a single season since 2015.
- Tied a career high with 9 recepts. for 149 yds. and 1 TD at LAR (12/30), finishing the season with 1,377 rec. yds., the most in a single season by a TE in NFL history.

2017

- Played in 15 games (7 starts) and notched 43 recepts. for 515 yds. and 2 TDs. His 515 rec. yds. are the most by a 49ers rookie TE since the merger in 1970.
- Started in his NFL debut vs. Car. (9/10) in the season opener and registered 5 recepts. for 27 yds.
- Tallied 7 recepts. for 83 yds. and the 1st TD recept. of his career at Ind. (10/8). His 5-yd. TD recept. came with :20 left in the 4th qtr. and tied the game 23-23. He is the 1st 49ers TE to register 7-or-more recepts. in a game since TE Vernon Davis on 10/13/13 vs. Arz. (8 recepts.).
- Finished the game with 3 recepts. for 42 yds. and 1 TD vs. Jax. (12/24). His 8-yd. TD recept. from QB Jimmy Garoppolo marked his 2nd TD recept. of the season (10/8/17 at Ind.).
- Registered his 1st career 100-yd. game at LAR (12/31), hauling in 4 recepts. for 100 yds., including a career-long 44-yd. recept. It marked the 1st 100-yd. game for a 49ers TE since 10/13/13 (TE Vernon Davis - 8 recepts. for 180 yds. and 2 TDs vs. Arz.). He was the only rookie TE to record a 100-yd. rec. game in 2017.

COLLEGE

In four seasons at lowa, played in 49 games (17 starts) and registered 48 recepts. for 737 yds. and 10 TDs. As a senior, earned Honorable Mention All-Big Ten and Academic All-Big Ten honors. Was also the recipient of the team Hustle Award (offense). Started all 11 games in which he appeared and notched 22 recepts. for 314 yds. and 4 TDs. In 2015, earned Honorable Mention All-America and Academic All-Big Ten honors. Played in 14 games (6 starts) and tallied 20 recepts. for 290 yds. and a team-high 6 TDs. As a sophomore, earned Academic All-Big Ten honors. Played in 12 games and registered 1 recept. for 25 yds. In 2013, played in 12 games and recorded 5 recepts. for 108 yds. Also earned Academic All-Big Ten honors. Redshirted in 2012.

PERSONAL

- Attended Norman (OK) HS, and earned all-state, all-district and allconference honors as a senior.
- Registered 26 recepts. for 302 yds. and 6 TDs, while also notching 5 INTs as a senior.
- Born George Kittle (10/9/93) in Madison, WI.
- Married to the former Claire Till, who was on the women's basketball team at lowa.
- Majored in communications at lowa.

INJURY REPORT

2017: Inactive vs. NYG (11/12) with an ankle injury.

2019: Inactive vs. Sea. (11/11) and vs. Arz. (11/17) with a knee/ankle injury.

2020: Inactive 2 games [at NYJ (9/20) and at NYG (9/27)] with a knee injury. Placed on the Injured Reserve List on 11/5 with a foot injury.



KITTLE'S GAME-BY-GAME

2019

2017								
Date	Орр	W/L	P/S	Rec	Yds	Avg	Lg	TD
Sep 10	Car	L	1/1	5	27	5.4	13	0
Sep 17	at Sea	L	1/1	2	13	6.5	14	0
Sep 21	LAR	L	1/0	1	8	8.0	8	0
Oct 1	at Arz	L	1/0	2	35	17.5	21	0
Oct 8	at Ind	L	1/1	7	83	11.9	27	1
Oct 15	at Was	L	1/1	4	46	11.5	31	0
Oct 22	Dal	L	1/1	1	16	16.0	16	0
Oct 29	at Phi	L	1/1	2	22	11.0	22	0
Nov 5	Arz	L	1/1	3	27	9.0	14	0
Nov 12	NYG	W	_	IN	ACTIVE (Ankle	e) –	_	_
Nov 26	Sea	L	1/0	1	14	14.0	14	0
Dec 3	at Chi	W	1/0	2	20	10.0	11	0
Dec 10	at Hou	W	1/0	2	10	5.0	8	0
Dec 17	Ten	W	1/0	4	52	13.0	24	0
Dec 24	Jax	W	1/0	3	42	14.0	21	1
Dec 31	at LAR	W	1/0	4	100	25.0	44	0
TOTALS			15/7	43	515	12.0	44	2

Lg	TD	Date	Орр	W/L	P/S	Rec	Yds	Avg	Lg	TD
13	0	Sep 8	at TB	W	1/1	8	54	6.8	19	0
14	0	Sep 15	at Cin	W	1/1	3	54	18.0	36	0
8	0	Sep 22	Pit	W	1/1	6	57	9.5	12	0
21	0	0ct 7	Cle	W	1/1	6	70	11.7	22t	1
27	1	Oct 13	at LAR	W	1/1	8	103	12.9	45	0
31	0	Oct 20	at Was	W	1/1	3	38	12.7	16	0
16	0	Oct 27	Car	W	1/1	6	86	14.3	29	0
22	0	Oct 31	at Arz	W	1/1	6	79	13.2	30t	1
14	0	Nov 11	Sea	L	_	-INA	CTIVE (Knee/	'Ankle)	_	_
_	_	Nov 17	Arz	W	_	-INA	CTIVE (Knee/	'Ankle)	_	_
14	0	Nov 24	GB	W	1/1	6	129	21.5	61t	1
11	0	Dec 1	at Bal	L	1/1	2	17	8.5	13	0
8	0	Dec 8	at NO	W	1/1	6	67	11.2	39	1
24	0	Dec 15	Atl	L	1/1	13	134	10.3	21	0
21	1	Dec 21	LAR	W	1/1	5	79	15.8	36	1
44	0_	Dec 29	at Sea	W	1/1	7	86	12.3	26	0
44	2	TOTALS			14/14	85	1,053	12.4	61t	5
		2019 Pos	tseason							
1	TD	D	A	14//	D /O	D	W.L.	A		TD

2018								
Date	Opp	W/L	P/S	Rec	Yds	Avg	Lg	TD
Sep 9	at Min	L	1/1	5	90	18.0	36	0
Sep 16	Det	W	1/1	2	22	11.0	17	0
Sep 23	at KC	L	1/1	5	79	15.8	23	0
Sep 30	at LAC	L	1/1	6	125	20.8	82t	1
Oct 7	Arz	L	1/1	5	83	16.6	45	0
Oct 15	at GB	L	1/1	4	30	7.5	11	0
Oct 21	LAR	L	1/1	5	98	19.6	35	1
Oct 28	at Arz	L	1/1	5	57	11.4	20	0
Nov 1	0ak	W	1/1	4	108	27.0	71	1
Nov 12	NYG	L	1/1	9	83	9.2	22	0
Nov 25	at TB	L	1/1	6	48	8.0	12	0
Dec 2	at Sea	L	1/1	6	70	11.7	28	0
Dec 9	Den	W	1/1	7	210	30.0	85t	1
Dec 16	Sea	W	1/1	3	51	17.0	21	0
Dec 23	Chi	L	1/1	7	74	10.6	35	0
Dec 30	at LAR	L	1/1	9	149	16.6	43t	1_
TOTALS			16/16	88	1,377	15.6	85t	5

IUIALS			14/14	03	1,000	12.4	OIL	J
2019 Pos	tseason							
Date	Орр	W/L	P/S	Rec	Yds	Avg	Lg	TD
Jan 11	Min	W	1/1	3	16	5.3	11	0
Jan 19	GB	W	1/1	1	19	19.0	19	0
Feb 2	at KC	L	1/1	4	36	9.0	12	0_
TOTALS			3/3	8	71	8.9	19	0
2020								
<u>Date</u>	Орр	W/L	P/S	Rec	Yds	Avg	Lg	TD
Sep 13	Arz	L	1/1	4	44	11.0	14	0
Sep 20	at NYJ	W	_		ACTIVE (Kne		_	_
Sep 27	at NYG	W	_	IN.	ACTIVE (Kne	:e) –	_	_
Oct 4	Phi	L	1/1	15	183	12.2	38	1
Oct 11	Mia	L	1/1	4	44	11.0	12	0
Oct 18	LAR	W	1/1	7	109	15.6	44t	1
Oct 25	at NE	W	1/1	5	55	11.0	15	0
Nov 1	at Sea		1/1	2	39	19.5	25	0
		PL	ACED 0			/E (Foot) ON	l 11/5	
Nov 5	GB	L	_	-INJI	JRED RESEF	RVE (Foot)	_	_
Nov 15	at NO	L	_	-INJI	JRED RESEF	RVE (Foot)	_	_
Nov 29	at LAR	W	_	-INJI	JRED RESEF	RVE (Foot)	_	_
Dec 7	Buf	L	_		JRED RESEF		_	_
Dec 13	Was	L	_	-INJI	JRED RESEF	RVE (Foot)	_	_
Dec 20	at Dal	L	_		JRED RESEF		_	_
			TIVATE) FROM	INJURED R	ESERVE ON	12/25	
Dec 26	at Arz	W	1/1	4	92	23.0	27	0
Jan 3	Sea	L	1/1	7	68	9.7	41	0
TOTALS			8/8	48	634	13.2	44t	2





ALEX MACK





6-4 × 311 × CALIFORNIA-BERKELEY

11.19.85 × SANTA BARBARA, CA × 13TH YEAR × ACQUIRED FA IN '21

AWARDS & HONORS

2009: PFW/PFWA All-Rookie Team

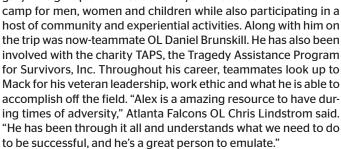
2010: Pro Bowl, PFHOF All-Decade Team of the 2010s

2013: Pro Bowl, Second-Team AP All-Pro

2015: Pro Bowl **2016:** Pro Bowl **2017:** Pro Bowl **2018:** Pro Bowl

GOLDMINE

Mack's passion for giving back to the community has inspired his involvement in multiple charitable initiatives driven by the NFL. In 2011 and 2015, Mack PRO BOW embarked on week-long visits to U.S. troops at military bases in Iraq and throughout the Middle East with the NFL USO program. As both his father and cousin served in the military, he brings a personal touch to every trip and volunteer opportunity he has. "They do a dangerous job so we can enjoy our freedom and way of life. I'm lucky a lot of our soldiers enjoy watching football and I can bring a little slice of home out to them while they are serving," Mack said. His travels have brought him to multiple bases with the opportunity to have an in-depth look at the lives and duties of service men and women. Mack continues this work today. In February of 2020, he joined American Football Without Barriers and conducted a camp alongside other NFL players in Budapest, Hungary. The group conducted two days of free football



















GOLDMINE (CONTINUED)

• In the 2013 offseason, Mack was selected to participate in the NFL's Second Annual "NFL Pro Hollywood Boot Camp" at Universal Studios, which offered a comprehensive overview of creative disciplines in the film industry including screenwriting, directing, producing and film financing. Mack took part in a mini-film comedy entitled "Et Tu Bruce," a comedic take on the story of Roman emperor, Julius Caesar. The four-day boot camp also provided a mentorship program for players serious about building a career in the film industry. While Mack is devoted to his life on the field, he takes every opportunity to expand his life skills and experiences. "Alex is one of the most unique players I've ever been around," former Browns LB Scott Fujita said. "He's got such great balance in his life. Alex is one of those guys who's very well read, he'll think nothing of just taking off and flying to Thailand in the off-season. But when he shows up to work nobody practices harder or plays harder."



- Enjoys reading with an interest in diverse genres such as historical fiction, science-fiction and fantasy books.
- Considers himself an avid traveler and has visited countries like Australia, Brazil, England, France, Greece, Indonesia, Italy, Japan, Morocco, Portugal, Spain, Taiwan, Thailand and Turkey.
- Works with children in his free time, visiting schools and reading to kids to promote literacy.
- Advanced to the state wrestling tournament as a CIF heavyweight champion in high school and compiled a 28-2 record on the mat as a senior, ranked second in the state.
- 🧼 Father, Steve, played basketball at Baldwin-Wallace College from 1966-69.



- x x x x x

MACK'S CAREER STATISTICS

GAMES/STARTS – 179/179: 2009 (16/16); 2010 (16/16); 2011(16/16); 2012 (16/16); 2013 (16/16); 2014 (5/5); 2015 (16/16); 2016 (16/16); 2017 (16/16); 2018 (16/16); 2019 (16/16); 2020 (14/14)

POSTSEASON GAMES/STARTS - 5/5: 2016 (3/3); 2017 (2/2)

Additional Statistics:

Fumble Recoveries - 4: 2018 (2); 2016 (1); 2013 (1); Postseason - 1: 2016 (1)

Milestones:

NFL Debut: vs. Min. (9/13/09); First Start: vs. Min. (9/13/09); 100th Career Start: at SD (10/4/15)

MACK'S TRANSACTIONS

Originally a 1st—round (21st overall) draft choice by Cle. in 2009...Designated Transition Franchise Tag by Cle. on 3/3/14...Signed offer sheet with Jax. on 4/11/14...Signed a five—year extension through 2018 with Cle. on 4/11/14...Placed on the Injured Reserve List on 10/17/14...Signed a five—year deal with Atl. on 3/9/16...Placed on the Reserve/COVID—19 List on 12/31/20...Signed a three—year deal with SF on 3/18/21.





2020 (ATLANTA)

- Started all 14 games in which he appeared at C and anchored an offense that recorded 4,363 yds., which ranked 5th in the league.
- Helped the offense put up 506 total net yds. vs. Sea. (9/13).
- Part of the offensive line that saw the team's rushing attack run for a season-high 166 rushing yds. vs. Car. (10/11).
- Blocked for an offense that gained 462 net yds. as Falcons QB Matt Ryan completed 30 of 40 passes (75 pct.) for 371 yds. and 4 TDs and a passer rating of 136.6 vs. Min. (10/18).
- Assisted the offense in scoring 43 points vs. LV (11/29), its most in a single game since scoring 43 at TB (11/3/16).

2019 (ATLANTA)

- Started all 16 games as the offense amassed 500 yds. in two contests, achieving the feat in a single season for only the third time in franchise history (2014 & 2016).
- Helped Falcons QB Matt Schaub throw for 460 passing yds., the third-highest single-game mark in his career. He completed 39 of 52 passes, the second-highest single-game completions mark of his career
- Assisted the offense in recording a season-high 518 total net yds. vs. Jax. (12/22).

2018 (ATLANTA)

- Started all 16 games at C en route to a Pro Bowl selection for the 4th-straight season and 3rd as a member of the Falcons.
- Blocked for an offense that averaged 389.1 yds. and 6.16 yds. per play, both the 6th-best mark in the NFL.
- Allowed the offense to post 9 games with 400-or-more total yds., the most in a single season in franchise history.
- Protected Falcons QB Matt Ryan as he completed 29 of 39 passes for 419 yds. and 3 TDs vs. Cin. (9/30).
- Part of a line that assisted Falcons RB Tevin Coleman in rushing for a single-game career-high 145 yds. on 11 carries and 1 TD vs. Arz. (12/16).

2017 (ATLANTA)

- Named to his 5th Pro Bowl and 3rd-straight after starting all 16 games at C and blocked for an offense that averaged 364.8 yds. and 5.93 yds. per play, the 3rd-best mark in the NFL.
- Part of the offensive line unit that allowed the offense to amass 516 total net yards, including WR Julio Jones' 253 rec. yds. on 12 recepts. vs. TB (11/26).
- Helped Falcons RB Devonta Freeman gain over 200 yds. of total offense (126 rushing & 68 rec.) at TB (12/18).
- Assisted the offense in totaling 322 yds. with 124 on the ground in a 26-13 win vs. LAR (1/6/18 - NFC-WC).

2016 (ATLANTA)

- Started all 16 games, earning his 4th Pro Bowl selection and blocking for an offense that set a franchise record with 540 points and averaged 415.8 yds. per game.
- Helped the offense register three games [at Oak. (9/18), vs. Car. (10/2), vs. SF (12/18)] with 500-plus total yds., the most in a single season in franchise history.
- Blocked for an offensive unit that set a franchise record with 571 total yds. vs. Car. (10/2). Also protected Falcons QB Matt Ryan as he became the 19th player in NFL history to throw for 500-plus yds. in a single game.
- Blocked for a rushing offense that recorded 41 carries for 248 yds. vs. SF (12/18).
- Started in all three postseason games en route to Atlanta's Super Bowl LI appearance.

2015 (CLEVELAND)

- Started all 16 games and was selected to his 3rd-career Pro Bowl.
 Played every offensive snap (4,998 consecutive) through his first 80-career games, and became 1 of only 4 NFL offensive linemen to play every offensive snap for his team since at least 2009.
- Blocked for an offense that produced 3,782 net passing yds., the 5th-most in a single season in team history.
- Assisted Browns TE Gary Barnidge in recording 79 recepts. for 1,043 yds. on the season.
- Protected Browns QB Josh McCown as he completed 36 of 51 passes for 457 yds. and 2 TDs for a passer rating of 111.3 at Bal. (10/11).
- Helped the team's running game gain over 230 yds. rushing at Sea. (12/20) and at KC (12/27).

2014 (CLEVELAND)

- Started in 5 contests before being placed on the Injured Reserve List with a leg injury.
- Prior to being placed on the Injured Reserve List, did not allow a sack and contributed to an offensive unit that averaged 26.8 points per game, 383.2 total yds. per game, 146.4 rushing yds. per game and 4.4 yds. per carry.

2013 (CLEVELAND)

- Earned his 2nd-career Pro Bowl selection and was named Second-Team AP All-Pro after starting all 16 games at C and playing all 1,106 offensive snaps.
- Did not allow a sack vs. Cin. (9/29) and vs. Pit. (11/24).
- Helped the offense amass 494 total net yds., including Browns WR Jordan Cameron and WR Josh Gordon registering 100-or-more rec. yds. at NE (12/8).

2012 (CLEVELAND)

- Started all 16 games at C, earning first-alternate honors to the AFC Pro Bowl squad.
- Part of an offensive line that allowed Browns RB Trent Richardson to set Browns rookie records in rushing yds. (950), rushing TDs (11) and total scrimmage yds. (1,317).
- Helped the Browns run game rush for over 100 yds. in 6-consecutive games in Weeks 8-14.
- Helped the offense gain 475 total net yds. and protected Browns QB Brandon Weeden as he amassed 364 passing yds. at Oak. (12/2).

2011 (CLEVELAND)

- Started all 16 games at center without missing an offensive snap despite undergoing an appendectomy in Oct.
- Did not allow a sack in two contests [vs. Ten. (10/2), vs. Stl. (11/13).]
- Allowed the offense to gain 416 total net yds. vs. Ten. (10/2).

2010 (CLEVELAND)

- Named to his first Pro Bowl after starting all 16 games and allowing only 1.5 sacks during that time.
- Anchored an offensive line that helped Browns RB Peyton Hillis rush for 1,177 yds. and 11 TDs.
- Blocked for a running game that gained 230 total yds. behind Hillis' 29 carries for a career-high 184 yds. and 2 TDs vs. NE (11/7).





2009 (CLEVELAND)

- Started all 16 games at C and helped his team record 4-consecutive games with 160-plus rushing yds.
- · Named to the PFW/PFWA All-Rookie team.
- Was 1 of 4 rookie offensive linemen to start all 16 games in 2009.
- Contributed to the offensive line that helped the offense rush for 351 net yds., the most in a single game in franchise history vs. KC (12/20). Browns RB Jerome Harrison accounted for 286 rushing yds., also the most for any player in club history.
- Blocked for Harrison, who became the 2nd Browns RB to rush for 125-or-more yds. in 3-consecutive contests in a single season, joining RB Jim Brown (1958).

COLLEGE

Appeared in 46 games (39 starts) in 5 years at California (2004-08). Started all 13 games as a senior and was named a finalist for the Rimington Trophy, given to the top C in college football. Started all 13 games as a redshirt-junior in 2007, earning First-Team All-Pac-10 honors and was selected as a finalist for the Rimington Trophy. Anchored an offensive line that allowed just 11 sacks on the season, the best mark in the Pac-10 and 3rd in the nation. Garnered first-team All-Pac-10 honors after starting all 13 games at C as a redshirt-sophomore in 2006. Appeared in seven games as a redshirt-freshman in 2005. Redshirted in 2004.

PERSONAL

- Attended San Marcos (Santa Barbara, CA) HS where he played offensive and defensive line and helped the team rush for 2,031 yds. as a senior in 2003.
- Also lettered in wrestling for four years and advanced to the state championship as a senior.
- · Son of Steve and Cheryl Mack.
- Majored in legal studies and played the 2008 season as a graduate student in education.
- Born Javon Alexander Mack (11/19/85) in Fairbanks, AK.

INJURY REPORT

2014: Placed on the Injured Reserve List 10/17 with a leg injury.2020: Inactive 2 games [at KC (12/27) and at TB (1/3)] with a concussion.









JARED MAYDEN



6-0 × 205 × ALABAMA

6.24.98 × SACHSE, TX × 2ND YEAR × ACQUIRED FA IN '20

GOLDMINE

- Mayden's family athletics extend beyond his brothers, his father, James Mayden Sr., was a 6-foot-10 center at Oklahoma for two seasons (1994-95), and his uncle, Tyrone Washington, played at Mississippi State University and was a second-round NBA draft pick of the Houston Rockets in 1989 who played nine seasons professionally overseas.
- Mayden's younger brother, Jalen, is currently a QB at San Diego State. In 2019, the two brothers squared off when Jalen was a





MAYDEN'S GOLDEN NUGGET

- Older brother, James, was a WR at Rice University (2014-16) before transferring and graduating from New Mexico Highlands University (2017). He is currently an assistant coach at Luther (IA) College.
- Mayden's late grandfather, Donald Pierson Sr., was a Marine in the Vietnam War. During his tour of duty, he was shot in the leg and had to have a metal plate in his leg but still returned serve in Vietnam. Pierson lost his eyesight in 2016, but still went to his grandson's football games and would listen to the game on the radio.

MAYDEN'S CAREER STATISTICS

TACKLES									INTERCEPTIONS FUMBLES					6		
YEAR	TEAM	<u>GP</u>	<u>GS</u>	<u>TOT</u>	<u>SOL</u>	AST	SACKS	<u>YDS</u>	<u>INT</u>	YDS	<u>LG</u>	<u>TD</u>	<u>PD</u>	<u>FF</u>	<u>FR</u>	<u>YDS</u>
2020	SF	2	0	0	0	0	0.0	0.0	0	0	-	0	0	0	0	0
TOTALS		2	0	0	0	0	0.0	0.0	0	0	-	0	0	0	0	0

Additional Statistics:

Special Teams Tackles - 1: 2020 (1)

Milestones:

NFL Debut: at NE (10/25/20)

MAYDEN'S TRANSACTIONS

Originally signed as an undrafted free agent by SF on 4/28/20...Waived by SF on 9/5/20...Signed to SF practice squad on 9/6/20...Activated from SF practice squad on 10/24/20...Reverted back to SF practice squad on 10/26/20...Activated from SF practice squad on 11/14/20...Reverted back to SF practice squad on 11/16/20.. Released by SF on 11/17/20... Signed to Reserve/Future contract with SF on 1/6/21.



2020

- Spent the majority of the season on the team's practice squad.
 Went on to appear in 2 games and register 1 tackle on special teams.
- Made NFL debut at NE (10/25).

COLLEGE

Played in 36 games (11 starts) in four years (2016-19) at Alabama and registered 82 tackles, 3.0 TFLs, 4 INTs and 1.0 sack. In 2019, appeared in 12 games (11 starts) and recorded 59 tackles, 1.0 TFL and ranked 2nd in the SEC with 4 INTs. As a junior, played in 13 games and notched 18 tackles, 1.0 TFL and 1.0 sack. In 2017, appeared in 7 games and tallied 4 tackles and 1.0 TFL. As a freshman, appeared in 4 games and recorded 1 tackle.

PERSONAL

- Attended Sachse (TX) HS where he played CB.
- Born Jared Mayden (6/24/98) in Sachse, TX.

INJURY REPORT

2019: Placed on the Injured Reserve List on 8/26 with a groin injury.2020: Placed on the practice squad Injured Reserve List on 9/16 with a calf injury.

MAYDEN'S GAME-BY-GAME

2020														
Date	Opp	W/L	P/S	Tot	Sol	Ast	Sk	Yds	Int	Yds	PD	FF	FR	Yds
		SIC	GNED	TO SF	PR/	ACTI	CE S	QUAD	ON	9/6				
Sep 13	Arz	L	_	-PI	RACT	TCE	SQUA	ND-	l –	_	_	_	_	_
Sep 20	at NYJ	W	_	-PI	RACT	TCE	SQUA	ND-	_	_	_	_	_	_
Sep 27	at NYG	W	_	-PI	RACT	TCE	SQUA	ND-	_	_	_	_	_	_
Oct 4	Phi	L	_	-PI	RACT	TCE	SQUA	۸D–	-	_	_	_	_	_
Oct 11	Mia	L	_	-PI	RACT	TCE	SQUA	ND-	_	_	_	_	_	_
Oct 18	LAR	W	_	-PI	RACT	TCE	SQUA	ND-	_	_	_	_	_	_
		AC	TIVAT	ED FI	ROM	SF I	PRAC	TICE	SQU	IAD 0	N 10	0/24	ļ	
Oct 25	at NE	W	1/0	0	0	0	0.0	0.0	0	0	0	0	0	
		RE	VERT	ED BA	CK 1	TO S	F PR	ACTIO	CE S	QUAD	ON	10/	26	
Nov 1	at Sea	L	_	-Pl	RACT	TCE	SQUA	۸D–	-	_	_	-	_	_
Nov 5	GB	L	_	-Pl	RACT	TCE	SQUA	ND-	_	_	_	_	_	_
		AC	TIVAT	ED FI	ROM	SF I	PRAC	TICE	SQU	IAD 0	N 1	1/14		
Nov 15	at NO	L	1/0	0	0	0	0.0	0.0	0	0	0	0	0	
		RE	VERT	ED BA	CK 1	TO S	F PR	ACTIO	CE S	QUAE	ON	11/	16	
		RE	LEASI	ED BY	SF	<u>ON 1</u>	1/17	'						
TOTALS			2/0	0	0	0	0.0	0.0	0	0	0	0	0	0





MIKE McGLINCHEY





6-8 × 310 × NOTRE DAME

1.12.95 * PHILADELPHIA, PA * 4TH YEAR * ACQUIRED D-1 IN '18

AWARDS & HONORS

2018: PFWA All-Rookie Team, ESPN All-Rookie Team

GOLDMINE

 McGlinchey was so big for his age as a child, his parents would make sure to bring his birth certificate to his basketball games. Later, at age eight, he was hoping to make his debut in youth football, but decided against it after the league's directors told his family that they would have to place him on a team with eighth and ninth graders due to his size. Embracing such a large




frame as a child, McGlinchey constantly threw his weight around with his big family, which featured 22 cousins and 5 siblings. Even at his grandmother's wake, McGlinchey and his extended family engaged in a pickup football game while still dressed in their suits. As Mike puts it, "That's the way she would have wanted it."

 In July of 2020, McGlinchey surprised five families from around the Bay Area by delivering gift baskets in person, while following social distancing protocols. The gift baskets included 49ers gear and \$1,000 in Visa gift cards. "With some gift cards and some 49ers gear, hopefully we'll make a couple of people's days and lives a little bit easier," said McGlinchey.



 During Week 13 of the 2020 season, 49ers players wore custom cleats as a part of the NFL's annual My Cause, My Cleats campaign. Mc-Glinchey and his teammates highlighted their respective causes, with McGlinchey representing Autism Speaks.



McGLINCHEY'S GOLDEN NUGGETS

McGlinchey's uncle, John Loughery, played QB at Boston College (1979-82) as did his cousin, Matt Ryan (2004-07). Ryan currently plays for the Atlanta Falcons and earned 2016 NFL MVP honors under current 49ers head coach Kyle Shanahan, who was Ryan's offensive coordinator (Mike pictured top right).



Despite being roughly six foot, eight inches tall, McGlinchey doesn't know where his large frame came from. Said McGlinchey jokingly, "My dad is about five foot, eleven inches. My mom is five foot, eight inches. So, it must have been a genetic mutation."

GOLDMINE (CONTINUED)

- The 49ers and their families hosted 450 underserved boys and girls from the Bay Area for the first-ever 49ers Hope for the Holidays event. Each child had a once-in-a-lifetime experience traveling through Levi's Stadium and left with a brand new bike, helmet, lock, haircut, shoes, toys, glasses, backpack, dinner and more.
- The 49ers hosted the third annual Crucial Catch Fashion Show presented by Dignity Health in October of 2019, featuring cancer warriors representing all cancers as they modeled apparel donated by Levi's. McGlinchey and his teammates were paired with each of the warriors to share their stories of strength and courage with the audience and walk the runway.



In November of 2019, the 49ers teamed up with Martha's Kitchen
of San Jose to serve Thanksgiving dinner to over 300 people in
need. Members of the team served food, bussed tables and refilled beverages. The team also provided toiletries and giveaways
to all those in attendance.



GOLDMINE (CONTINUED)

- NFL players had the opportunity to participate in the NFL's annual My Cause, My Cleats campaign during Week 14 of the 2019 season. McGlinchey and his teammates represented their respective causes with custom-designed cleats in an effort to raise awareness and funding. McGlinchey represented the charity Autism Speaks, and said, "I play for my brother Jimmy."
- McGlinchey and his teammates surprised guests of the CityTeam Men's Program and House of Grace in November of 2018, at Levi's Stadium. The group believed they were just taking a tour of the stadium, but they were in fact joining the 49ers players for a night full of exciting events. The guests received a makeover and haircut, selected a new





outfit from Dockers, snapped a new headshot and then shared a Thanksgiving dinner with the 49ers players.

McGlinchey and his fellow rookies participated in the annual 49ers
Mentorship Academy in September of 2018. The Mentorship
Academy, partnering with USA Football, is a three-step program
designed to provide high school football players with the opportunity to develop the skills necessary to succeed and be leaders on
and off the field. The rookie class invited the high schoolers to the
team facility, where they shared opinions and lessons over a meal
and fun competitions.



• The 49ers worked alongside the humanitarian-relief organization Convoy of Hope in December of 2018, and hosted 1,500 guests inneed from Bay Area nonprofits and schools at Levi's® Stadium for a free holiday resource fair. McGlinchey and his 49ers teammates distributed groceries, toys, books, shoes and other holiday offerings to the guests. The attendees also received haircuts, utilized health resources and took family portraits or professional headshots. Convoy of Hope is a nonprofit organization that directs children's feeding initiatives, hosts community outreach programs and provides disaster response resources to those in need in the Bay Area and throughout the world.



 NFL players had the opportunity to participate in the NFL's annual My Cause, My Cleats campaign during a designated home game between Weeks 13-15 of 2018. McGlinchey and his teammates represented their respective causes with custom-designed cleats in an effort to raise awareness and funding. Autism Speaks is dedicated to promoting solutions, across the spectrum and throughout the life span, for the needs of people with autism and their families.



McGLINCHEY'S CAREER STATISTICS

GAMES/STARTS – 44/44: 2018 (16/16); 2019 (12/12); 2020 (16/16) **POSTSEASON GAMES/STARTS – 3/3:** 2019 (3/3)

Additional Statistics:

Tackles – 2: 2018 (1); 2020 (1) **Fumble Recoveries – 1:** 2018 (1)

Milestones:

NFL Debut: at Min. (9/9/18); First Start: at Min. (9/9/18)

McGLINCHEY'S TRANSACTIONS

Originally a 1st-round (9th overall) draft choice by SF in 2018.





2020

- · Started all 16 games on the offensive line.
- Helped the team rush for 122 yds. on 37 carries and did not allow a sack on 33 pass atts. by QB Jimmy Garoppolo vs. LAR (10/18).
- Part of an offensive line that did not allow a sack as QB Nick Mullens threw for 316 yds. on 39 pass attempts vs. Buf. (12/7).

2019

- Started all 12 games in which he appeared at RT. Also started all 3 postseason games at RT.
- Part of an offensive line that helped the 49ers rush for 259 yds. at Cin. (9/22), the most by the team since 12/20/14 vs. SD (355 rushing yds.). It also marked the most rushing yds. by the team on the road since 11/29/10 at Arz. (261 rushing yds.). Additionally, the offensive line did not allow a sack on 25 pass attempts by QB Jimmy Garoppolo and 1 attempt by WR Dante Pettis.
- Helped the 49ers rush for 275 yds. and 2 TDs on 40 carries (6.9 avg.) vs. Cle. (10/7), the most rushing yds. by the team in a single game since 12/20/14 (355 vs. SD).
- Helped the 49ers offense rush for 186 yds. and 2 TDs on 47 carries vs. Min. (1/11/20 - NFC-D). The 47 rushing atts. are the most in a postseason game in franchise history and the 186 rushing yds. are the 5th-most in a postseason game in franchise history.
- Part of an offensive line that helped the 49ers rush for 285 yds. and 4 TDs on 42 atts. (6.8 avg.) vs. GB (1/19/20 NFC-C). The team's 285 total rushing yds. were the 2nd-most in postseason franchise history, and the 6th-most by any team in the postseason since 1970. The 285 rushing yds. by the 49ers offense are the most in a Conference Championship Game since 1970.

2018

- · Started all 16 games at RT in his rookie campaign.
- Part of an offensive line that did not allow a sack on 22 passing atts. by QB Nick Mullens vs. Oak. (11/1). It marked the first time the team did not allow a sack since 12/31/17 at LAR (33 atts. - QB Jimmy Garoppolo).
- McGlinchey and the offensive line did not allow a sack on 39 atts. by QB Nick Mullens vs. NYG (11/12). It marked the first time since Weeks 3-4 of the 2000 season that the team did not allow a sack in consecutive weeks [34 atts. by QB Jeff Garcia at StL (9/17/00); 26 atts. by Garcia at Dal. (9/24/00)].

COLLEGE

Appeared in 51 games (39 starts) in five years at Notre Dame. In 2017, was named a team captain and earned First-Team All-America honors from the Associated Press, the Football Writers Association of America, the American Football Coaches Association, USA Today and Sports Illustrated. Started all 13 games at LT and was part of an offensive line that won the Joe Moore Award as the nation's most outstanding offensive line. Notre Dame averaged 269.3 rushing yds./gm., ranking 7th in the FBS. As a junior, earned Second-Team All-America honors from the Associated Press. A team captain, started all 12 games at LT and was part of an offensive line that averaged 417.6 yds./game. In 2015, started all 13 games at RT and was part of an offensive line that helped the Irish average 5.63 yds./att., ranking 9th in the FBS. As a freshman, played in all 13 games (1 start) and saw action on special teams, registering a blocked FG, before making his first collegiate start in the Music City Bowl. Redshirted in 2013.

PERSONAL

- Attended William Penn (Philadelphia, PA) Charter School, where he was first-team offensive lineman on the 2012 Pennsylvania Sports Writers AAAA All-State football team and first-team offensive lineman on *Philadelphia Inquirer* All-Southeastern Pennsylvania team.
- Named a team captain as a senior in 2012.
- Began his high school career as a TE before transitioning to OL.
- · Son of Mike and Janet McGlinchey.
- Born Michael Sean McGlinchey (1/12/95) in Warrington, PA.
- Graduated in May of 2017 with a degree in film, television and theatre from the College of Arts and Letters.

INJURY REPORT

2019: Inactive 4 games [at LAR (10/13), at Was. (10/20), vs. Car. (10/27) and at Arz. (10/31)] with a knee injury.







COLTON MCKIVITZ





6-6 × 301 × WEST VIRGINIA

8.9.96 × JACOBSBURG, OH × 2ND YEAR × ACQUIRED D-5 IN '20

GOLDMINE

• McKivitz is a lover of outdoor activities, as he frequently spends his time with his dad, Matt, fishing and hunting, for deer, ducks and squirrels. "It was really my dad that got me into it," said McKivitz. "He's got me into everything in the outdoors, really. That's me and dad's time, the outdoor time. I'm just lucky to have that type of figure to learn from and that's kind of what I love most about the outdoors." Matt is known for creating unique hats from the animals the two of them have hunted. The elder McKivitz is famous for being seen sporting one at each of West Virginia's home games.



McKIVITZ'S GOLDEN NUGGETS

- In addition to playing football, McKivitz was a four-year basketball player at Union Local (Jacobsburg, OH) HS, earning allstate honors as a senior in 2014.
- Didn't participate in organized football until he enrolled at Union Local before his sophomore year of high school in 2012.
- He caught his first fish, a bluegill, at age 3. McKivitz notes that the largest fish he's ever caught was an 8-pounder which he caught in the Summer of 2019.
- Is a fan of country music, citing Kenny Chesney and the Zac Brown Band among his favorites.

GOLDMINE (CONTINUED)

· While the Mountaineers were on a bye in September of 2019, McKivitz returned to his former high school, Union Local, in Ohio to be honored at the homecoming game. The Jets retired McKivitz's number 53 in a pregame ceremony, an honor that McKivitz doesn't take lightly. "It was huge. At the time I didn't really understand the meaning of it. But now, once you look back on it, that number will never see the field again. It's a pretty big honor for me." Former Union Local offensive line coach Brion Schiappa echoed the sentiment, saying, "We're all just so proud of what Colton has accomplished, and it meant a great deal to honor him in that way."



McKIVITZ'S CAREER STATISTICS

GAMES/STARTS - 13/3: 2020 (13/3)

Additional Statistics:

Tackles - 1: 2020 (1)

Milestones

NFL Debut: at NYJ (9/20/20); First Start: at LAR (11/29/20)

McKIVITZ'S TRANSACTIONS

Originally a 5th-round (153rd overall) draft choice by SF in 2020...Placed on the Reserve/COVID-19 List on 12/16/20...Activated from the Reserve/COVID-19 List on 12/25/20.







2020

- · Appeared in 13 games (3 starts) on the offensive line.
- Part of an offensive line that did not allow a sack as QB Nick Mullens threw for 316 yds. on 39 pass attempts vs. Buf. (12/7).

COLLEGE

Appeared in 50 games (47 starts) in five years at West Virginia (2015-19). Started all 12 games at LT as a senior in 2019 and was named Big 12 Conference Co-Offensive Lineman of the Year and First-Team All-Big 12 and AP Third-Team All-America. As a junior in 2018, started 12 games at right tackle and was part of an offensive line that paved the way for the Mountaineers to average 512.3 yds. of total offense per game, ranking 2nd in the Big 12 and 8th nationally. Started 13 games as a sophomore in 2017 and was part of the offensive line that helped the offense average 309.3 passing YPG, which ranked 13th nationally. Played in 13 games (10 starts) as a redshirt freshman in 2016 and was a member of an offensive line that was second in the Big 12 in fewest sacks allowed. Redshirted in 2015.

PERSONAL

- Attended Union Local (Jacobsburg, OH) HS where he was a threeyear starter and a captain for his final two seasons. Also named Associated Press Division V All-Ohio first team as a senior in 2014.
- Graduated with a bachelor's degree in wildlife and fisheries resources from West Virginia.
- · Son of Matt and Wendy McKivitz.
- Born Colton McKivitz (8/9/96) in Jacobsburg, OH.





TARVARIUS MOORE





6-2 × 200 × SOUTHERN MISSISSIPPI

8.16.96 * QUITMAN, MS * 4TH YEAR * ACQUIRED D-3B IN '18

GOLDMINE

Prior to the start of his senior year at Southern Mississippi, Moore's younger sister, TavyAnna, passed away suddenly at the age of 16. "My sister was basically my best friend," said Moore. "After every game, no matter what, she was always the first person I'd see. Even if it was a tough loss, she would just always try to encourage me or give me some words of wisdom. For her to be my younger sister, she was kind of like my big sister at times. So, it was pretty hard. But I know she would want me to go out and do my best."

Moore, who changed his Twitter screen name to "#Dolt-4Tavy" shortly before the 2017 season began, found it easier to keep his chin up his senior season because of the inspiration he's drawn from his sister. "When I think about her, it gives me the motivation to keep on going each and every day," he said. "When I'm on the field, if I'm tired or my teammates are tired, I just try to think what she would want me to do. I know she would never want me to quit or give up on anything. So I just try to find it within to go as hard as I can."



 The 49ers and their families hosted 450 underserved boys and girls from the Bay Area for the first-ever 49ers Hope for the Holidays event. Each child had a once-in-a-lifetime experience traveling through Levi's Stadium and left with a brand new bike, helmet, lock, haircut, shoes, toys, glasses, backpack, dinner and more.



MOORE'S GOLDEN NUGGETS

Coming from a town with just two stop lights, Moore is looking forward to having the opportunity to travel. "I can remember as a kid, just going to any big city was a big deal for us," Moore said. "I want to travel to as many foreign countries as I can, just to experience those different cultures."

Moore comes from an athletic family, as his cousin, Antonio McDyess, played 17 seasons in the NBA for the Pistons, Nuggets, Spurs, Suns and Knicks. Originally drafted by the Clippers (then traded to the Nuggets) with the 2nd overall pick, McDyess averaged 12 points and 7 rebounds per game in his lengthy NBA career.

GOLDMINE (CONTINUED)

Moore and his fellow rookies participated in the annual 49ers Mentorship Academy in September of 2018. The Mentorship Academy, partnering with USA Football, is a three-step program designed to provide high school football players with the opportunity to develop the skills necessary to succeed and be leaders on and off the field. The rookie class invited the high schoolers to the team facility, where they shared opinions and lessons over a meal and fun competitions.





THE BAY

									41111							
					TACKLES					II	NTERCEP	TIONS		F	UMBLES	5
YEAR	TEAM	<u>GP</u>	<u>GS</u>	TOT	SOL	AST	SACKS	YDS	INT	YDS	<u>LG</u>	<u>TD</u>	<u>PD</u>	FF	FR	YDS
2018	SF	16	2	19	16	3	0.0	0.0	0	0	_	0	2	1	0	0
2019	SF	16	3	15	10	5	0.0	0.0	0	0	_	0	3	0	0	0
2020	SF	16	8	49	34	15	0.0	0.0	0	0	_	0	1	1	1	3
TOTALS		48	13	83	60	23	0.0	0.0	0	0	_	0	6	2	1	3

PLAYOFFS

					TACKLES					II.	NTERCEP	TIONS		F	UMBLES	5
YEAR	TEAM	<u>GP</u>	GS	TOT	SOL	AST	SACKS	YDS	INT	YDS	<u>LG</u>	<u>TD</u>	PD	FF	FR	YDS
2019	SF	3	0	0	0	0	0.0	0.0	1	7	7	0	2	0	0	0
TOTALS		3	0	0	0	0	0.0	0.0	1	7	7	0	2	0	0	0

Additional Statistics:

Special Teams Tackles - Regular Season - 22: 2018 (5); 2019 (12); 2020 (5) Postseason - 2: 2019 (2)

Milestones:

NFL Debut: at Min. (9/9/18); First Start: vs. Chi. (12/23/18); First FF: Regular Season – vs. Chi. (12/23/18 – WR Allen Robinson II); First FR: Regular Season – at NYG (9/27/20 – WR Darius Slayton); First INT: Postseason – at KC (2/2/20 – QB Patrick Mahomes)

MOORE'S CAREER HIGHS

Total Tackles: Regular Season — 11 at Arz. (12/26/20)

Solo: Regular Season -8 at Arz. (12/26/20) **Assists:** Regular Season -6 at Arz. (12/26/20)

Passes Defensed: Regular Season − 2 vs. Sea. (12/16/18); Postseason − 2

at KC (2/2/20)

Forced Fumbles: Regular Season – 1 (2 times) Last at NO (11/15/20)

Fumble Recoveries: Regular Season – 1 at NYG (9/27/20)

Interceptions: Postseason – 1 vs. KC (2/2/20)

MOORE'S TRANSACTIONS

Originally the second of two 3rd-round (95th overall) draft choices by SF in 2018.





2020

- Appeared in all 16 games (8 starts) and recorded 49 tackles, 1 PD, 1 FF and 1 FR.
- Recovered a Giants WR Darius Slayton at NYG (9/27), his 1st career FR
- Forced a fumble by Saints QB Taysom Hill at NO (11/15), marking his 1st FF of the season and 2nd of his career.

2019

- Played in all 16 games (3 starts) and registered 15 tackles and 2 PDs. Also ranked 2nd on the team with 12 special teams tackles. Appeared in all 3 postseason games and tallied 1 INT and 2 PDS, as well as 2 special teams tackles.
- Intercepted Chiefs QB Patrick Mahomes at KC (2/2/20 SB), his 1st postseason INT.

2018

- Appeared in all 16 games (2 starts) and registered 19 tackles, 2 PDs and 1 FF.
- Registered 7 tackles and 2 PDs vs. Sea. (12/16). Was a key contributor in springing WR Richie James Jr.'s 97-yd. KR for a TD, as well as the defense's final three stops in regulation and overtime.
- In his 1st career start vs. Chi. (12/23), tied a career high with 7 tackles and registered his 1st career FF, punching the ball away from Bears WR Allen Robinson II.

'OI I FGF

Played in 26 games (13 starts) in two years at Southern Mississippi and registered 104 tackles, 3.0 TFLs, 5 INTs, 1 FF, 1 FR and 12 PDs. In 2017, earned Honorable Mention All-Conference USA honors. Started all 13 games and led the team with 87 tackles while adding 3.0 TFLs, 3 INTs, 1 FF, 1 FR and 10 PDs. As a junior, played in all 13 games and notched 17 tackles, 2 INTs and 2 PDs. Began his collegiate career at Pearl River Community College. In 2015, earned First-Team All-Mississippi Association of Community and Junior Colleges honors as a DB and kick returner. Tallied 72 tackles, 1 INT, 2 FFs and 8 PDs while also notching 9 KORs for 356 yds. (39.6 avg.) and 1 TD. As a freshman, appeared in 7 games and recorded 11 tackles and 1 INT.

PERSONAL

- Attended Quitman (MS) HS, where he earned second-team Class 3A all-state honors as a senior.
- Led Quitman to three consecutive South State title game appearances.
- · Majored in kinesiology at Southern Mississippi.
- Born Tarvarius Brennan Moore (8/16/96) in Quitman, MS.

MOORE'S GAME-BY-GAME

2018														
<u>Date</u>	Орр	W/L	P/S	Tot	Sol	Ast	Sk	Yds	Int	Yds	PD	FF	FR	Yds
Sep 9	at Min	L	1/0	0	0	0	0.0	0.0	0	0	0	0	0	0
Sep 16	Det	W	1/0	0	0	0	0.0	0.0	0	0	0	0	0	0
Sep 23	at KC	L	1/0	0	0	0	0.0	0.0	0	0	0	0	0	0
Sep 30	at LAC	L	1/0	0	0	0	0.0	0.0	0	0	0	0	0	0
0ct 7	Arz	L	1/0	0	0	0	0.0	0.0	0	0	0	0	0	0
Oct 15	at GB	L	1/0	0	0	0	0.0	0.0	0	0	0	0	0	0
Oct 21	LAR	L	1/0	1	0	1	0.0	0.0	0	0	0	0	0	0
Oct 28	at Arz	L	1/0	0	0	0	0.0	0.0	0	0	0	0	0	0
Nov 1	0ak	W	1/0	0	0	0	0.0	0.0	0	0	0	0	0	0
Nov 12	NYG	L	1/0	0	0	0	0.0	0.0	0	0	0	0	0	0
Nov 25	at TB	L	1/0	2	2	0	0.0	0.0	0	0	0	0	0	0
Dec 2	at Sea	L	1/0	0	0	0	0.0	0.0	0	0	0	0	0	0
Dec 9	Den	W	1/0	0	0	0	0.0	0.0	0	0	0	0	0	0
Dec 16	Sea	W	1/0	7	5	2	0.0	0.0	0	0	2	0	0	0
Dec 23	Chi	L	1/1	7	7	0	0.0	0.0	0	0	0	1	0	0
Dec 30	at LAR	L	1/1	2	2	0	0.0	0.0	0	0	0	0	0	0
TOTALS			16/2	19	16	3	0.0	0.0	0	0	2	1	0	0

ൗറ	10
20	13

Date	Орр	W/L	P/S	Tot	Sol	Ast	Sk	Yds	Int	Yds	PD	FF	FR	Yds
Sep 8	at TB	W	1/1	8	5	3	0.0	0.0	0	0	1	0	0	0
Sep 15	at Cin	W	1/1	4	2	2	0.0	0.0	0	0	0	0	0	0
Sep 22	Pit	W	1/1	2	2	0	0.0	0.0	0	0	0	0	0	0
Oct 7	Cle	W	1/0	0	0	0	0.0	0.0	0	0	0	0	0	0
Oct 13	at LAR	W	1/0	0	0	0	0.0	0.0	0	0	0	0	0	0
Oct 20	at Was	W	1/0	0	0	0	0.0	0.0	0	0	0	0	0	0
Oct 27	Car	W	1/0	0	0	0	0.0	0.0	0	0	0	0	0	0
Oct 31	at Arz	W	1/0	0	0	0	0.0	0.0	0	0	0	0	0	0
Nov 11	Sea	L	1/0	0	0	0	0.0	0.0	0	0	0	0	0	0
Nov 17	Arz	W	1/0	0	0	0	0.0	0.0	0	0	1	0	0	0
Nov 24	GB	W	1/0	1	1	0	0.0	0.0	0	0	0	0	0	0
Dec 1	at Bal	L	1/0	0	0	0	0.0	0.0	0	0	0	0	0	0
Dec 8	at NO	W	1/0	0	0	0	0.0	0.0	0	0	1	0	0	0
Dec 15	Atl	L	1/0	0	0	0	0.0	0.0	0	0	0	0	0	0
Dec 21	LAR	W	1/0	0	0	0	0.0	0.0	0	0	0	0	0	0
Dec 29	at Sea	W	1/0	0	0	0	0.0	0.0	0	0	0	0	0	0
TOTALS			16/3	15	10	5	0.0	0.0	0	0	3	0	0	0

2019 Postseason

Date	Opp	W/L	P/S	Tot	Sol	Ast	Sk	Yds	Int	Yds	PD	FF	FR	Yds
Jan 11	Min	W	1/0	0	0	0	0.0	0.0	0	0	0	0	0	0
Jan 19	GB	W	1/0	0	0	0	0.0	0.0	0	0	0	0	0	0
Feb 2	at KC	L	1/0	0	0	0	0.0	0.0	1	7	2	0	0	0
TOTALS			3/0	0	0	0	0.0	0.0	1	7	2	0	0	0

2020

Date	Орр	W/L	P/S	Tot	Sol	<u>Ast</u>	Sk	Yds	Int	Yds	PD	FF	FR	<u>Yds</u>
Sep 13	Arz	L	1/0	1	1	0	0.0	0.0	0	0	0	0	0	0
Sep 20	at NYJ	W	1/0	2	2	0	0.0	0.0	0	0	0	0	0	0
Sep 27	at NYG	W	1/0	1	0	1	0.0	0.0	0	0	0	0	1	3
Oct 4	Phi	L	1/0	0	0	0	0.0	0.0	0	0	0	0	0	0
Oct 11	Mia	L	1/0	0	0	0	0.0	0.0	0	0	0	0	0	0
Oct 18	LAR	W	1/0	0	0	0	0.0	0.0	0	0	0	0	0	0
Oct 25	at NE	W	1/1	6	5	1	0.0	0.0	0	0	1	0	0	0
Nov 1	at Sea	L	1/0	0	0	0	0.0	0.0	0	0	0	0	0	0
Nov 5	GB	L	1/0	0	0	0	0.0	0.0	0	0	0	0	0	0
Nov 15	at NO	L	1/1	6	4	2	0.0	0.0	0	0	0	1	0	0
Nov 29	at LAR	W	1/1	3	1	2	0.0	0.0	0	0	0	0	0	0
Dec 7	Buf	L	1/1	6	3	3	0.0	0.0	0	0	0	0	0	0
Dec 13	Was	L	1/1	3	3	0	0.0	0.0	0	0	0	0	0	0
Dec 20	at Dal	L	1/1	6	4	2	0.0	0.0	0	0	0	0	0	0
Dec 26	at Arz	W	1/1	11	7	4	0.0	0.0	0	0	0	0	0	0
Jan 3	Sea	L	1/1	4	4	0	0.0	0.0	0	0	0	0	0	0
TOTALS			16/8	49	34	15	0.0	0.0	0	0	1	1	1	3





EMMANUEL MOSELEY





5-11 × 190 × TENNESSEE

3.25.96 × GREENSBORO, NC × 4TH YEAR × ACQUIRED FA IN '18

GOLDMINE

- During Week 13 of the 2020 season, 49ers players wore custom cleats as a part of the NFL's annual My Cause, My Cleats campaign. Moseley and his teammates highlighted their respective causes, with Moseley representing the American Heart Association.
- NFL players had the opportunity to participate in



the NFL's annual My Cause, My Cleats campaign during Week 14 of the 2019 season. Moseley and his teammates represented their respective causes with custom-designed cleats in an effort to raise awareness and funding. Moseley represented the Foundation for Sarcoidosis Research, saying, "I play for my Aunt Freda."



 Prior to Week 2's matchup in Cincinnati during the 2019 season, the 49ers spent time in Youngstown, OH, where they participated in the Community Blitz. Moseley and some of his teammates visited the Akron Children's hospital as players went from room to room to visit and meet some of the young patients.



MOSELEY'S GOLDEN NUGGETS

- In June of 2019, Moseley returned to his high school alma mater, James B. Dudley (Greensboro, NC) HS, to share inspirational messages and knowledge with current students.
- Lists his secret talents as singing, dancing and playing the piano.
- Was considered a two-star recruit coming out of high school, but impressed the University of Tennessee coaching staff enough to play in every game of his four-year career.

GOLDMINE (CONTINUED)

 The 49ers and their families hosted 450 underserved boys and girls from the Bay Area for the first-ever 49ers Hope for the Holidays event. Each child had a once-in-a-lifetime experience traveling through Levi's Stadium and left with a brand new bike, helmet, lock, haircut, shoes, toys, glasses, backpack, dinner and more.



 In November of 2019, the 49ers teamed up with Martha's Kitchen of San Jose to serve Thanksgiving dinner to over 300 people in need. Members of the team served food, bussed tables and refilled beverages. The team also provided toiletries and giveaways to all those in attendance.





GOLDMINE (CONTINUED)

- In October of 2019, Moseley and his teammates spent time with fans and members of local Silicon Valley businesses to compete in a bowling tournament as the 49ers Foundation hosted the second annual 1st and Bowl Challenge. The funds raised at the event will support the charitable programs of the 49ers Foundation and benefit Bay Area youth.
- Moseley and his fellow rookies participated in the annual 49ers
 Mentorship Academy in September of 2018. The Mentorship
 Academy, partnering with USA Football, is a three-step program
 designed to provide high school football players with the opportunity to develop the skills necessary to succeed and be leaders on
 and off the field. The rookie class invited the high schoolers to the
 team facility, where they shared opinions and lessons over a meal
 and fun competitions.

 NFL players had the opportunity to participate in the NFL's annual My Cause, My Cleats campaign during a designated home game between Weeks 13-15 of 2018. Moseley and his teammates represented their respective causes with custom-designed cleats in an effort to raise awareness and funding. Unity Care provides quality youth and family programs for the purpose of creating healthier communities through lifelong partnerships. They provide safe, secure, and positive living environments; educate and support underserved youth; and prepare young people to pursue professions in which minorities are chronically underrepresented.



						MOSE	ELEY'S C	AREER	STAT	ISTIC	5					
					TACKLES					II	NTERCEPT	TIONS		ı	FUMBLES	
YEAR	TEAM	<u>GP</u>	GS	<u>TOT</u>	SOL	AST	SACKS	YDS	INT	YDS	<u>LG</u>	<u>TD</u>	PD	FF	FR	YDS
2018	SF	1	0	0	0	0	0.0	0.0	0	0	-	0	0	0	0	0
2019	SF	16	8	43	37	6	0.0	0.0	1	3	3	0	8	0	0	0
2020	SF	12	8	47	34	13	0.0	0.0	1	51	51	0	9	0	0	0
TOTALS		29	16	90	71	19	0.0	0.0	2	54	51	0	17	0	0	0
PLAYOF	FS															
					TACKLES					ll ll	NTERCEP1	FIONS		F	FUMBLES	
YEAR	TEAM	<u>GP</u>	GS	<u>T0T</u>	SOL	AST	SACKS	YDS	INT	YDS	<u>LG</u>	TD	<u>PD</u>	FF	FR	YDS
2019	SF	3	2	14	14	0	0.0	0.0	1	9	9	0	4	0	0	0
ΤΩΤΔΙ S		3	2	14	14	n	0.0	0.0	1	q	q	n	4	n	n	n

Additional Statistics:

Special Teams Tackles - 9: 2018 (1); 2019 (8)

Milestones:

NFL Debut: vs. Oak. (11/1/18); First Start: at LAR (10/13/19); First INT: Regular Season – vs. Car. (10/27/19 – QB Kyle Allen); Postseason – vs. GB (1/19/20 – QB Aaron Rodgers)

MOSELEY'S CAREER HIGHS

Total Tackles: Regular Season - 15 vs. Arz. (9/13/20); Postseason - 5 (2 times) Last at KC (2/20/20)

Solo: Regular Season - 11 vs. Arz. (9/13/20); Postseason - 5 (2 times) Last at KC (2/20/20)

Assists: Regular Season - 4 vs. Arz. (9/13/20)

Passes Defensed: Regular Season – 3 (2 times) Last vs. LAR (10/18/20);

Postseason – 2 vs. Min. (1/11/20)

Interceptions: Regular Season -1 (2 times) Last at NE (10/25/20); Postseason -1 vs. GB (1/19/20)

Interception Yards: Regular Season -51 at NE (10/25/20); Postseason -9 vs. GB (1/19/20)

Long Interception Return: Regular Season – 51 at NE (10/25/20);

Postseason – 9 vs. GB (1/19/20)

MOSELEY'S TRANSACTIONS

Originally signed as an undrafted free agent by SF on 5/1/18...Waived by SF on 9/1/18...Signed to SF practice squad on 9/2/18...Promoted to SF active roster on 11/1/18...Placed on the Injured Reserve List on 11/2/18...Signed a two—year extension through 2022 with SF on 3/15/21.

306



\times \times \times \times

2020

- Appeared in 12 games (8 starts) and recorded 47 tackles, 1 INT and 9 PDs.
- Registered a career-high 15 tackles vs. Arz. (9/13).
- Picked off Patriots QB Cam Newton just before halftime and returned the INT 51 yds. at NE (10/25). It marked his 1st INT of the season and 2nd of his career.

2019

- Played in all 16 games (9 starts) and registered single-season career-highs in tackles (43), INTs (1) and PDs (8). Appeared in all 3 postseason games (2 starts) and notched 14 tackles, 1 INT and 4 PDs.
- Part of the 49ers secondary that held the Rams to 48 net yds. passing at LAR (10/13), the fewest by an opponent since 1/3/10 at StL (22 yds.).
- Part of the 49ers secondary held Washington to 50 total net yds. passing at Was. (10/20). Along with the 48 total net yds. passing allowed at LAR (10/13), the team's 98 total net yds. passing allowed combined over the last 2 Weeks are the fewest allowed by the team over a 2-game span since allowing 62 total net yds. passing on 11/6/77 at Atl. (29) and 11/13/77 at NO (33) and the 3rd-fewest by the team in a 2-game span in the Super Bowl era according to the Elias Sports Bureau.
- Intercepted Panthers QB Kyle Allen vs. Car. (10/27), which marked his 1st career INT. The INT led to RB Tevin Coleman's 10-yd. TD recept
- Registered a then career-high 10 tackles and 3 PDs vs. Sea. (11/11).
- Helped the 49ers defense hold the Vikings to 147 total net yds. (21 rushing and 126 passing) vs. Min. (1/11/20 NFC-D). The 147 total net yds. allowed are the fewest allowed in a postseason game in franchise history. It also marked the fewest total net yds. allowed in an NFL postseason game since 1/3/15 [Carolina held Arz. to 78 total net yds. (27 rushing and 51 passing)]. The 21 rushing yds. allowed by the 49ers defense is the fewest allowed in a postseason game in franchise history.
- Intercepted Packers QB Aaron Rodgers vs. GB (1/19/20 NFC-C) for his 1st postseason INT. The takeaway led to an 18-yd. TD by RB Raheem Mostert. Also added 4 tackles, 1 TFL and 1 PD.

2018

- Made his NFL debut vs. Oak. (11/1) and registered 1 special teams tackle.
- Placed on the Injured Reserve List on 11/2.

COLLEGE

Appeared in 51 games (30 starts) and recorded 142 tackles, 31 PDs, 2 INTs and 9.5 TFLs during his four seasons at Tennessee. As a senior in 2017, appeared in 12 games (11 starts) and registered 38 tackles, 8 PDs and 1 INT. In 2016, appeared in 13 games (10 starts) and totaled 57 tackles, 6 PDs and 3.5 TFLs. As a sophomore in 2015, appeared in 13 games (7 starts) and finished with 28 tackles, 2.0 TFLs, 1 INT and a team-high 11 PDs. In 2014, appeared in 13 games (2 starts) and recorded 19 tackles, 2.0 TFLs and 6 PDs.

PERSONAL

- Attended James B. Dudley (Greensboro, NC) HS, where he played both QB and CB and ran for 1,443 yds., threw for 1,370 yds. and accounted for 47 total TDs on offense while making 28 tackles and 4 INTs on defense.
- Born 3/25/96 in Greensboro, NC, to Darrell and Latoya Moseley.
- Graduated from Tennessee with a bachelor's degree in communication.

INJURY REPORT

2018: Placed on the Injured Reserve List on 11/2 with a shoulder injury.

2020: Inactive 2 games [vs. Phi. (10/4) and vs. Mia. (11/10)] with a concussion. Inactive 2 game [vs. Buf. (12/7) and vs. Was. (12/13)] with a hamstring injury.



MOSELEY'S GAME-BY-GAME

2018													
Date	Орр	W/L	P/S	Tot	Sol Ast	Sk	Yds	Int	Yds	PD	FF	FR	Yds
Sep 9	at Min	L	_	_	PRACT	TCE S	SQUAE) —	_	_	_	_	_
Sep 16	Det	W	_	_	PRACT	TCE S	SQUAE) —	_	_	_	_	_
Sep 23	at KC	L	_	_	PRACT	TCE S	SQUAE) —	_	_	_	_	_
Sep 30	at LAC	L	_	_	PRACT	TCE S	SQUAE) —	_	_	_	_	_
Oct 7	Arz	L	_	_	PRACT	TCE S	SQUAE) —	_	_	_	_	_
Oct 15	at GB	L	_	_	PRACT	ICE S	SQUAE) —	_	_	_	_	_
Oct 21	LAR	L	_	_	PRACT	TCE S	SQUAE) —	_	_	_	_	_
Oct 28	at Arz	L	_	_	PRACT	ICE S	SQUAE) —	_	_	_	_	_
			PR	омот	ED TO S	F AC	TIVE F	ROS	TER ()N 1	1/1		
Nov 1	0ak	W	1/0	0	0 0	0.0	0.0	0	0	0	0	0	0
		PL	ACED	ON II	NJURED I	RESE	RVE (Sho	uldei	10 (1	111	/2	
TOTALS			1/0	0	0 0	0.0	0.0	0	0	0	0	0	0

2019														
Date	Орр	W/L	P/S	Tot	Sol	Ast	Sk	Yds	Int	Yds	PD	FF	FR	Yds
Sep 8	at TB	W	1/0	1	1	0	0.0	0.0	0	0	0	0	0	0
Sep 15	at Cin	W	1/0	0	0	0	0.0	0.0	0	0	0	0	0	0
Sep 22	Pit	W	1/0	0	0	0	0.0	0.0	0	0	0	0	0	0
Oct 7	Cle	W	1/1	0	0	0	0.0	0.0	0	0	1	0	0	0
Oct 13	at LAR	W	1/1	1	1	0	0.0	0.0	0	0	0	0	0	0
Oct 20	at Was	W	1/1	2	2	0	0.0	0.0	0	0	0	0	0	0
Oct 27	Car	W	1/1	2	2	0	0.0	0.0	1	3	1	0	0	0
Oct 31	at Arz	W	1/1	5	4	1	0.0	0.0	0	0	0	0	0	0
Nov 11	Sea	L	1/1	10	7	3	0.0	0.0	0	0	3	0	0	0
Nov 17	Arz	W	1/1	4	2	2	0.0	0.0	0	0	1	0	0	0
Nov 24	GB	W	1/1	5	5	0	0.0	0.0	0	0	0	0	0	0
Dec 1	at Bal	L	1/0	0	0	0	0.0	0.0	0	0	0	0	0	0
Dec 8	at NO	W	1/0	4	4	0	0.0	0.0	0	0	0	0	0	0
Dec 15	Atl	L	1/1	7	7	0	0.0	0.0	0	0	1	0	0	0
Dec 21	LAR	W	1/0	0	0	0	0.0	0.0	0	0	0	0	0	0
Dec 29	at Sea	W	1/0	2	2	0	0.0	0.0	0	0	1	0	0	0
TOTALS			16/9	43	37	6	0.0	0.0	1	3	8	0	0	0

1

Date	Орр	W/L	P/S	Tot	Sol	Ast	Sk	Yds	Int	Yds	PD	FF	FR	Yds
Jan 11	Min	W	1/0	5	5	0	0.0	0.0	0	0	2	0	0	0
Jan 19	GB	W	1/1	4	4	0	0.0	0.0	1	9	1	0	0	0
Feb 2	at KC	L	1/1	5	5	0	0.0	0.0	0	0	1	0	0	0
TOTALS			3/2	14	14	0	0.0	0.0	1	9	4	0	0	0

2020														
Date	Орр	W/L	P/S	Tot	Sol	Ast	Sk	Yds	Int	Yds	PD	FF	FR	Yds
Sep 13	Arz	L	1/1	15	10	5	0.0	0.0	0	0	0	0	0	0
Sep 20	at NYJ	W	1/1	2	1	1	0.0	0.0	0	0	2	0	0	0
Sep 27	at NYG	W	1/1	1	0	1	0.0	0.0	0	0	0	0	0	0
Oct 4	Phi	L	_	-IN	IACT	IVE (Conci	ussio	n)—	_	_	-	_	_
Oct 11	Mia	L	_	-IN	IACT	IVE (Conci	ussio	n)—	_	_	-	_	_
Oct 18	LAR	W	1/1	7	7	0	0.0	0.0	0	0	3	0	0	0
Oct 25	at NE	W	1/1	1	1	0	0.0	0.0	1	51	1	0	0	0
Nov 1	at Sea	L	1/1	10	7	3	0.0	0.0	0	0	1	0	0	0
Nov 5	GB	L	1/1	5	3	2	0.0	0.0	0	0	1	0	0	0
Nov 15	at NO	L	1/1	1	1	0	0.0	0.0	0	0	0	0	0	0
Nov 29	at LAR	W	1/0	4	3	1	0.0	0.0	0	0	0	0	0	0
Dec 7	Buf	L	_	-II	IACT	IVE (I	lams	tring)) —	_	_	-	_	_
Dec 13	Was	L	_	-IN	IACT	IVE (I	-lams	tring) —	_	_	-	_	_
Dec 20	at Dal	L	1/0	1	1	0	0.0	0.0	0	0	1	0	0	0
Dec 26	at Arz	W	1/0	0	0	0	0.0	0.0	0	0	0	0	0	0
Jan 3	Sea	L	1/0	0	0	0	0.0	0.0	0	0	0	0	0	0
TOTALS			12/8	47	34	13	0.0	0.0	1	51	9	0	0	0





RAHEEM MOSTERT





5-10 × 205 × PURDUE

4.9.92 × NEW SMYRNA BEACH, FL × 7TH YEAR × ACQUIRED FA IN '16

AWARDS & HONORS

2017: 49ers Community Relations Family Service Award

2018: Perry/Yonamine Unity Award, 49ers Community Relations

Family Service Award

2019: 49ers Community Relations Family Service Award

CAREER HIGHLIGHTS

 Registered at least 1 rushing TD in each of the final 6 games of the 2019 season, the 3rd player in franchise history to do so and the first since 1995 to score at least 1 rushing TD in 6-or-more consecutive games.

MOST CONSECUTIVE GAMES WITH A RUSHING TD, FRANCHISE HISTORY

	<u>Player</u>	<u>Range</u>	<u>Games</u>
1.	Joe Perry	at GB (11/22/53) - at GB (10/10/54)	7
2t.	Raheem Mostert	vs. GB (11/24/19) - at Sea. (12/29/19)	6
	Derek Loville	vs. Car. (11/5/95) - at Car. (12/10/95)	6

- Rushed for 220 yds. and 4 TDs on 29 carries vs. GB (1/19/20 NFC-C), which marked the first postseason rushing TDs of his career. His 220 rushing yds. set the franchise record for most rushing yds. in a game, regular season or postseason, and he is the only player in NFL history with over 200 rushing yds. and 4 rushing TDs in a postseason game.
- His 226 scrimmage yds. vs. GB (1/19/20 NFC-C) (220 rushing, 6 receiving) are the most in a Conference Championship Game in playoff history.

MOST YDS. FROM SCRIMMAGE, CONFERENCE CHAMPIONSHIP HISTORY

	CONFERENCE CI	THML	TOMOUTE	TT2 T OT	CI .
	<u>Player</u>	<u>Year</u>	Rush Yds.	Rec.Yds.	Scrim. Yds.
1.	RB Raheem Mostert	2019	220	6	226
2.	RB Marcus Allen	1983	154	62	216
3t.	RB Thurman Thomas	1993	186	22	208
	RB Wilbert Montgomery	1980	194	14	208

 With 5 rushing TDs in the 2019 postseason, became the 2nd-most in 49ers franchise postseason history.

	MUST KUSH	Tur ing in (INE
	POSTSEASON, F	RANCHISE H	ISTORY
	<u>Player</u>	<u>Year</u>	TDs
1.	Ricky Watters	1993	6
2.	Raheem Mostert	2019	5

MOSTERT'S GOLDEN NUGGETS

- His last name is pronounced MOZE-tert.
- Winner of the Perry/Yonamine Award in 2018. The Perry/Yonamine Award is presented to the 49ers player who exhibits an exceptional commitment to promoting unity within the team and in their community. The Perry/Yonamine Unity Award is named for the former 49ers players and pioneers of unity and diversity, Joe "The Jet" Perry and Wally Yonamine, and is voted on by the players.
- Mostert met his wife, Devon, in college, as the two both attended Purdue University from 2011-14. Devon was an athlete herself, playing on the Boilermakers soccer team.
- A native of New Smyrna Beach, FL, Mostert enjoys saltwater and freshwater fishing in his free time.



GOLDMINE

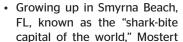
 NFL players had the opportunity to participate in the NFL's annual My Cause, My Cleats campaign during Week 14 of the 2019 season. Mostert and his teammates represented their respective causes with custom-designed cleats in an effort to raise awareness and funding. Mostert represented Ocean Conservancy, saying, "I play to raise awareness to protect our ocean."

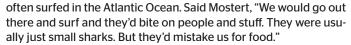




GOLDMINE (CONTINUED)

- The 49ers hosted the third annual Crucial Catch Fashion Show presented by Dignity Health in October of 2019, featuring cancer warriors representing all cancers as they modeled apparel donated by Levi's. Mostert and his teammates were paired with each of the warriors to share their stories of strength and courage with the audience and walk the runway.
- A two-sport athlete at Purdue, Mostert starred on the track during his senior season in 2014. He won the Big Ten title in the 60m and
 - 200m at the conference indoor track championship in addition to winning the Big Ten title in the 100m and 200m at the conference outdoor track championship. For his efforts, he was named the Big Ten Indoor and Outdoor Track Athlete of the Championship in addition to the Great Lakes Region Track Athlete of the Year.







The 49ers and their families hosted 450 underserved boys and girls from the Bay Area for the first-ever 49ers Hope for the Holidays event. Each child had a once-in-a-lifetime experience traveling through Levi's Stadium and left with a brand new bike, helmet, lock, haircut, shoes, toys, glasses, backpack, dinner and more.



GOLDMINE (CONTINUED)

- As part of the 49ers annual Thanksgiving celebrations, Mostert and his teammates visited Cityteam San Jose to serve a holiday feast to over 300 people in need. Guests enjoyed turkey along with all of the usual holiday sides, while getting to know the 49ers.
- The 49ers joined forces with Martha's Kitchen of San Jose as part of their Community Tuesday kickoff event in September of 2018. Mostert and teammates took part in the event by serving dinner to nearly 200 residents in need, refilling beverages and bussing tables. Both the 49ers and Levi's Stadium partner with Martha's Kitchen throughout



the year by donating excess food after stadium events. Martha's Kitchen's mission is to "feed the hungry with dignity, no questions asked, no judgements made."

 NFL players had the opportunity to participate in the NFL's annual My Cause, My Cleats campaign during a designated home game between Weeks 13-15 of 2018. Mostert and his teammates represented their respective causes with custom-designed cleats in an effort to raise awareness and funding. The Melanoma Research Foundation aims to eradicate melanoma by accelerating medical research while educating to and advocating for the melanoma community.





					R	USHING				R	ECEIVING		
<u> YEAR</u>	TEAM	<u>GP</u>	<u>GS</u>	ATT	<u>YDS</u>	AVG	<u>LG</u>	<u>TD</u>	NO	<u>YDS</u>	AVG	<u>LG</u>	TD
2015	MIA/BAL/	CLE 11	0	0	0	-	-	0	0	0	-	-	0
2016	CHI/SF	3	0	1	6	6.0	6	0	0	0	_	_	0
2017	SF	11	0	6	30	5.0	16	0	0	0	-	-	0
2018	SF	9	0	34	261	7.7	52t	1	6	25	3.0	8	0
2019	SF	16	0	137	772	5.6	41t	8	14	180	12.9	39t	2
2020	SF	8	8	104	521	5.0	80t	2	16	156	9.8	76t	1
TOTALS		58	8	282	1,590	5.6	52t	11	36	361	10.0	76t	3

						Joinna					LOLIVIII		
YEAR	TEAM	<u>GP</u>	<u>GS</u>	ATT	YDS	<u>AVG</u>	<u>LG</u>	<u>TD</u>	<u>NO</u>	<u>YDS</u>	<u>AVG</u>	<u>LG</u>	<u>TD</u>
2019	SF	3	0	53	336	6.3	36t	5	3	8	2.7	10	0
TOTALS		3	0	53	336	6.3	36t	5	3	8	2.7	10	0

RIISHING

Additional Statistics:

Special Teams Tackles - Regular Season - 30: 2015 (1); 2017 (8); 2018 (7); 2019 (14) Postseason - 1: 2019 (1)

Kick Returns - 26: 2015 (19); 2016 (2); 2017 (5)

Kick Return Yards – 629: 2015 (530); 2016 (35); 2017 (83); 2019 (–19)

Punt Return Yards - 33: 2016 (33)

Fumbles-Lost - 6-6: 2015 (1-1); 2017 (1-1); 2018 (1-1); 2019 (2-2); 2020 (1-1)

Special Teams Fumbles Recoveries - Regular Season - 1: 2019 (1) Postseason - 1: 2019 (1)

Milestones:

NFL Debut: at Jax. (9/20/15); First Start: vs. Arz. (9/13/20); First Reception: Regular Season – at KC (9/23/18 – 8-yd. pass from QB Jimmy Garoppolo); Postseason – vs. GB (1/19/20 – 11-yd. pass from QB Jimmy Garoppolo); First Rushing TD: Regular Season – vs. Oak (11/1/18 – 52 yds.); Postseason – vs. GB (1/19/20 - 36 yds.); First Receiving TD: Regular Season - at Cin. (9/15/19 - 39-yd. pass from QB Jimmy Garoppolo); 100-yd. Games: Regular Season -1, at Bal. (12/1/19 – 146 yds.); Postseason – 1, vs. GB (1/19/20 – 220 yds.)

			MOSTER	T'S CARE	ER 100)-YA	RD RUS	HING C	AMES (2	2)		
Date	Орр	Rsh	Yds	Avg	TD		Date	Орр	Rsh	Yds	Avg	TD
12/1/19	at Bal.	19	146	7.7	1		1/19/20*	vs. GB	29	220	7.6	4
*Postseas	on											

MOSTERT'S CAREER HIGHS

Rushes: Regular Season - 19 at Bal. (12/1/19); Postseason - 29 vs. GB

Rushing Yards: Regular Season – 146 at Bal. (12/1/19); Postseason – 220 vs. GB (1/19/20)

Rushing TDs: Regular Season – 2 at Sea. (12/29/19); Postseason – 4 vs. GB (1/19/20)

Long Rush: Regular Season – 80t at NYJ (9/20/20); Postseason – 36t vs. GB (1/19/20)

Receptions: Regular Season – 4 (2 times) Last vs. Arz. (9/13/20); Postseason – 2 vs. GB (1/19/20)

Receiving Yards: Regular Season – 95 vs. Arz. (9/13/20); Postseason – 6 vs. GB (1/19/20)

RECEIVING

Receiving TDs: Regular Season – 1 (3 times) Last vs. Arz. (9/13/20) **Long Reception:** Regular Season – 76t vs. Arz. (9/13/20); Postseason – 10 vs. GB (1/19/20)

Kick Returns: Regular Season – 5 (2 times) Last vs. Pit. (1/3/16) **Kick Return Yards:** Regular Season – 159 at Sea. (12/20/15) **Kick Return Long:** Regular Season – 53 at Sea. (12/20/15)

MOSTERT'S TRANSACTIONS

Originally signed as an undrafted free agent by Phi. on 5/2/15...Waived by Phi. on 9/5/15...Signed to Phi. practice squad on 9/6/15...Signed from Phi. practice squad to Mia. active roster on 9/15/15...Waived by Mia. on 10/13/15...Claimed off waivers by Bal. on 10/14/15...Waived by Bal. on 12/15/15...Claimed off waivers by Cle. on 12/16/15...Re-signed by Cle. on 3/7/16...Waived by Cle. on 9/4/16...Signed to NYJ practice squad on 9/6/16...Released by NYJ on 9/12/16...Signed to Chi. practice squad on 9/13/16...Promoted to Chi. active roster on 9/21/16...Waived by Chi. on 10/3/16...Signed to Chi. practice squad on 10/4/16...Released by Chi. on 10/21/16...Signed to SF practice squad on 11/28/16...Promoted to SF active roster on 12/30/16...Placed on the Injured Reserve List on 11/29/17...Placed on the Injured Reserve List on 11/2/18...Re-signed with SF on a three-year contract on 3/19/19...Placed on the Injured Reserve List on 10/24/20...Activated from the Injured Reserve List on 11/28/20...Placed on the Injured Reserve List on 12/25/20.



2020 (SAN FRANCISCO)

- Started all 8 games in which he appeared and recorded 104 carries 521 yds. and 2 TDs to go along with 16 recepts. for 156 yds. and 1 TD.
- Registered a 76-yd. TD pass from QB Jimmy Garoppolo vs. Arz. (9/13), the longest TD recept. of his career and his 3rd career rec. TD. Mostert finished the game with 15 carries for 56 yds. and 4 recepts. for a career-high 95 yds. and 1 TD.
- According to the Elias Sports Bureau, Mostert's 76-yd. rec. TD is the 4th-longest TD recept. by a RB in franchise history and the longest since RB Garrison Hearst had an 81-yd. rec. TD vs. NO (11/22/98).

	LONGEST REC. 1	TD BY A RB, I	FRACHISE	HISTORY
	<u>Player</u>	<u>Opponent</u>	<u>Date</u>	Long Rec. TD
1.	Delvin Williams	vs. Was.	11/7/76	85
2.	Garrison Hearst	vs. NO	11/22/98	81
3.	Carroll Hardy	at Det.	10/30/55	78
4.	Raheem Mostert	vs. Arz.	9/13/20	76

- Recorded 8 carries for 92 yds. (11.5 avg.) and 1 TD at NYJ (9/20) while adding 2 recepts. for 15 yds. His 80-yd. TD run was a careerlong run.
- With a 75-yd. TD rec. the week prior vs. Arz. (9/13/20), Mostert became the first member of the 49ers to record a TD of 75-or-more yds. in back-to-back games since WR Jerry Rice in 1988 (vs. Was. (11/21/88, at SD (11/27/88).
- According to the Elias Sports Bureau, Mostert became the first player since Cecil Turner in 1970 (95-yd. KR in first game & 96-yd. KR in second game) to have a touchdown of 75-or-more yds. in each of the first two weeks of a season.
- According to the Elias Sports Bureau, he joined Jim Brown (1963) as the only players in NFL history with a 75-yd. rushing TD and 75-yd. rec TD in his team's 1st two games of a season.
- Dating back to the 2019 regular season, Mostert registered at least 1 TD in 8-consecutive regular season games. With 1 rushing TD at NYJ (9/20/20), he tied WRs Terrell Owens, Jerry Rice and Freddie Solomon and E Dave Parks for the 2nd-longest streak of consecutive games with at least 1 TD in franchise history.

	UTIVE GAMES WITH	A TD,
<u>Player</u>	<u>Range</u>	<u>Games</u>
1. WR Jerry Rice	(12/19/86 to 12/27/87)	13
2t. RB Raheem Mostert	(11/24/19 to 9/20/20)	8
WR Terrell Owens	(11/8/98 to 12/27/98)	8
WR Jerry Rice	(12/8/89 to 11/27/89)	8
WR Freddie Solomon	(10/28/84 to 12/14/84)	8
E Dave Parks	(11/7/65 to 9/11/66)	8

2019 (SAN FRANCISCO)

- Played in all 16 games and registered single-season career-highs in carries (137), rushing yds. (772), rushing TDs (8), recepts. (14), rec. yds. (180) and rec. TDs (2). Also led the team with 14 special teams tackles. Appeared in all 3 postseason games and rushed for 336 yds. and 5 TDs on 53 carries (6.3 avg.).
- Along with RB Matt Breida (623) and RB Tevin Coleman (544), it marks the first time the 49ers had 3 players rush for over 500 yds. in a single season since 1954 [FB Joe Perry (1,049), FB John Henry Johnson (681) and HB Hugh McElhenny (515)].

2019 (CONTINUED)

- Registered his first career TD recept. on a 39-yd. pass from QB Jimmy Garoppolo at Cin. (9/15). His 39-yd. recept. marked the longest of his career. Totaled 12 carries for 83 yds. and 3 recepts. for a career-high 68 yds. and 1 TD. His 151 yds. from scrimmage set a single-game career-high and were the most by a 49er since TE George Kittle [210 vs. Den. (12/9/18)].
- Recovered a Browns WR Odell Beckham Jr. fumble vs. Cle. (10/7) in punt coverage, the first special teams FR of his career.
- Recorded 6 carries for 45 yds. and 1 TD vs. GB (11/24). His 15-yd. TD run marked his 2nd of the season and 3rd of his career.
- Registered career highs in both carries (19) and rushing yds. (146) to go along with 1 TD at Bal. (12/1). Recorded TD runs in consecutive games for the first time in his career. His 146 rushing yds. became the most by a member of the 49ers since RB Carlos Hyde had 193 rushing yds. vs. NYJ (12/11/16).
- Registered 10 carries for 69 yds. and 1 TD at NO (12/8). He also caught 2 passes for 40 yds. and 1 TD. Marked his first multi-TD game of his career.
- Registered 14 carries for 54 yds. and 1 TD vs. Atl. (12/15). Registered at least 1 rushing TD in 4-consecutive games, and became the first member of the 49ers to score at least 1 rushing TD in 4-or-more consecutive games since RB Frank Gore in Weeks 4-8 (Week 7 Bye) of the 2011 season.
- Registered 11 carries for 53 yds. and 1 TD vs. LAR (12/21), which
 marked his 6th rushing TD of the season and 7th of his career.
 Registered at least 1 rushing TD in 5-consecutive games, and became the 4th player in franchise history and the first since 1995 to
 score at least 1 rushing TD in 5-or-more consecutive games.
- Registered 10 carries for 57 yds. and 2 TDs at Sea. (12/29). Registered at least 1 rushing TD in each of the final 6 games, the 3rd player in franchise history to do so and the first since 1995 to score at least 1 rushing TD in 6-or-more consecutive games.
- Recovered a Vikings CB Marcus Sherels muffed punt return vs. Min. (1/11/20 - NFC-D).
- Rushed for 220 yds. and 4 TDs on 29 carries vs. GB (1/19/20 NFC-C), which marked the first postseason rushing TDs of his career.
 His 220 rushing yds. set the franchise record for most rushing yds. in a game, regular season or postseason, and he is the only player in NFL history with over 200 rushing yds. and 4 rushing TDs in a postseason game.
- His 220 rushing yds. vs. GB (1/19/20 NFC-C) are the 2nd-most in a postseason game in the Super Bowl era [LAR RB Eric Dickerson 248 rushing yds. vs. Dal. (1/4/86 NFC-D)] and his 4 rushing TDs are tied for 2nd-most in the Super Bowl era.

- His 226 scrimmage yds. vs. GB (1/19/20 NFC-C) (220 rushing, 6 receiving) are the most in a Conference Championship Game in playoff history.
- With 14 carries for 160 yds. and 3 TDs in the first half vs. GB (1/19/20

 NFC-C), he became the first player in the Super Bowl era with
 150-or-more rushing yds. and 3-or-more rushing TDs in one half of any playoff game.
- Registered 12 carries for 58 yds. and 1 TD at KC (2/2/20 SB). His 5 rushing TDs in the 2019 postseason are the 2nd-most in 49ers franchise postseason history.





2018 (SAN FRANCISCO)

- Set career highs in atts. (34), rushing yds. (261) and TDs (1). Also set career highs with 6 recepts. for 25 yds. before being placed on the Injured Reserve List on 11/2. Also tied a team-high with 7 special teams tackles.
- Recorded 4 special teams tackles vs. Det. (9/16).
- Set career highs in carries (12) and rushing yds. (87) at GB (10/15).
 Also had a 26-yd. run, marking a new career-long rush.
- Registered a career-high 4 recepts. for 19 yds., while adding 7 carries for 59 yds. (8.4 avg.) vs. LAR (10/21).
- Registered 7 carries for 86 yds., including a career-long 52-yd. TD run at Oak. (11/1), marking the first TD of his career.

2017 (SAN FRANCISCO)

• Played in 11 games and recorded 6 carries for 30 yds. and a teamhigh 8 special teams tackles.

2016 (NEW YORK JETS/CHICAGO/SAN FRANCISCO)

- Spent time on the Jets and Bears practice squads before being promoted to Chicago's active roster on 9/21, where he appeared in two games.
- Signed to the SF practice squad on 11/28 and was promoted to the active roster on 12/30. Appeared in the final game of the season and registered 6 yds. on 1 att. Also recorded 2 KORs for 35 yds. and 33 punt return yds.

2015 (MIAMI/BALTIMORE/CLEVELAND)

- Appeared in 11 total games (1 with Mia., 7 with Bal. and 3 with Cle.) during the 2015 season.
- As a member of the Cleveland Browns, registered 5 KORs for 159 yds. (31.8 avg.) at Sea. (12/20), including a career-long 53-yd. return.

COLLEGE

A four-time letterwinner at Purdue (2011-14), appeared in 43 games and registered 139 atts. for 759 yds. and 6 TDs along with 88 KORs for 2,289 yds. and 2 TDs. Finished his career as the school's all-time leader in kick return yds. and 3rd in kick return avg. (26.0). Saw action in 11 games as a senior and recorded 93 atts. for 529 yds. and 3 TDs along with 34 KORs for 731 yds. Appeared in 12 games in 2013 and rushed for 37 yds. on 11 atts. and 11 KORs for 258 yds., including a 100-yd. KOR TD. As a sophomore, saw action in 8 games and registered 16 atts. for 85 yds. and 1 TD along with 18 KORs for 463 yds. In 2011, led FBS with a kick return avg. of 33.5 (25 KORs for 837 yds.).

PERSONAL

- While at Purdue, won the Big Ten title in the 60m and 200m at the conference indoor track championship and the Big Ten title in the 100m and 200m at the conference outdoor track championship.
- Attended New Smyrna Beach (FL) HS, where he recorded 39 recepts. for 723 yds. and 4 TDs as a senior and was named MVP of the 2010 Central Florida All-Star Game.
- Married to his wife, the former Devon Beckwith. The couple has two sons, Gunnar and Neeko.
- Born Dominique Raheem Mostert (4/9/92) in Daytona Beach, FL.
- Graduated from Purdue with a bachelor's degree in business management.

INJURY REPORT

- **2017:** Placed on the Injured Reserve List on 11/29 with a knee injury.
- **2018:** Placed on the Injured Reserve List on 11/2 with a forearm injury.
- **2020:** Inactive 2 games [at NYG (9/27) and vs. Phi. (10/4)] with a knee injury. Placed on the Injured Reserve List on 10/24 and later placed on the Injured Reserve List on 12/25 with an ankle injury



MOSTERT'S GAME-BY-GAME

												I UAI										
2015 (Mi	iami/Balti	more/Cle	eveland)							2018 (Sa	an Franc	isco))								
<u>Date</u>	Орр	W/L P/	S Rsh	Yds	Avg	Lg	TD	Rec	Yds	TD	<u>Date</u>	Орр	W/L	P/S	Rsh	Yds	Avg	Lg	TD	Rec	Yds	TD
		SIGNE	TO PH	II PRA	CTICE S	AUDS	D ON 9	9/6			Sep 9	at Min	L	1/0	0	0	_	_	0	0	0	0
Sep 14	at Atl	L –	PF	RACTIC	E SQUA	D	_	-	-	-	Sep 16	Det	W	1/0	0	0	-	_	0	0	0	0
		SIGNE	D TO M	IA ACT	IVE RO	STER	ON 9/	/15			Sep 23	at KC	L	1/0	1	0	0.0	0	0	1	8	0
Sep 20	at Jax	L 1/		0		_	0	0	0	0	Sep 30	at LAC		1/0	0	0	-	_	0	0	0	0
Sep 27	Buf	Ļ –		NACTI\		_	_	-	-	-	0ct 7	Arz	L	1/0	5	11	2.2	12	0	1	-2	0
Oct 4	NYJ	L -		NACTI		-	_	-	_	_	Oct 15	at GB	L	1/0	12	87	7.3	26	0	0	0	0
					IA ON 1		ON 46				Oct 21	LAR	L	1/0	7	59	8.4	16	0	4	19	0
Oot 10	at SF				ERS BY		UN IL	1/14			Oct 28	at Arz	L W	1/0 1/0	2 7	18	9.0 12.3	14 52t	0	0 0	0 0	0
Oct 18 Oct 26	at Arz	L –		NACTI\ 0	VE —	_	0	0	0	0	Nov 1	0ak			ON INJ	86			oorm	-	-	U
Nov 1	SD	W 1/		0	_	_	0	0	0	0	TOTALS		- FL	9/0	34	261	7.7	<u>VE (FUI</u> 52t	<u>tariii</u>	<u> </u>	25	0
Nov 15	Jax	L 1/		0	_	_	0	0	0	0	IOIALO			3/0	34	201	1.1	JZt	•	U	25	U
Nov 22	StL	W 1/		0	_	_	0	0	0	0	2019 (Sa	n Franc	isco))								
Nov 30	at Cle	W 1/		0	_	_	0	0	0	0	Date			P/S	Rsh	Yds	Avg	Lg	TD	Rec	Yds	TD
Dec 6	at Mia	L 1/	0 0	0	_	_	0	0	0	0	Sep 8	at TB	W	1/0	9	40	4.4	18	0	1	0	0
Dec 13	Sea	L 1/	0 0	0	_	_	0	0	0	0	Sep 15	at Cin	W	1/0	13	83	6.4	20	0	3	68	1
		1	NAIVED	BY BA	AL ON 1	2/15					Sep 22	Pit	W	1/0	12	79	6.6	19	0	0	0	0
				WAIV	ERS BY	CLE (ON 12	/16			0ct 7	Cle	W	1/0	7	34	4.9	8	0	0	0	0
Dec 20	at Sea	L 1/		0	_	-	0	0	0	0	Oct 13	at LAR		1/0	4	13	3.3	8	0	0	0	0
Dec 27	at KC	L 1/		0	_	_	0	0	0	0	Oct 20	at Was		1/0	0	0	_		0	0	0	0
Jan 3	Pit	L 1/		0			0	0	0	0	Oct 27	Car	W	1/0	9	60	6.7	41t	1	0	0	0
TOTALS		11/	0 0	0	-	-	0	0	0	0	Oct 31	at Arz	W	1/0	1	-2	-2.0	-2	0	0	0	0
2016 (No	vu Vorle le	oto/Chios	an/Cor	. Eron	رموها						Nov 11	Sea	L W	1/0	6	28	4.7	8	0	1	7	0
Date	w York Jo Opp					La	TD	Doo	Vdc	TD	Nov 17 Nov 24	Arz GB	W	1/0 1/0	6 6	13 45	2.2 7.5	6 15t	0 1	2 1	14 22	0 0
Date	Upp	W/L P/			AVY ACTICE S				Tus	עו	Dec 1	at Bal	L	1/0	19	146	7.5 7.7	40t	1	2	8	0
Sep 11	Cin	L –			E SQUA			<i>-</i>	_	_	Dec 1	at NO	W	1/0	10	69	6.9	19	1	2	40	1
oop 11	OIII	_			NYJ OI						Dec 15	Atl	Ľ	1/0	14	54	3.9	8	1	1	5	0
					CTICE S			9/13			Dec 21	LAR	W	1/0	11	53	4.8	16t	1	0	0	0
Sep 19	Phi	L –			E SQUA		_	_	_	_	Dec 29	at Sea		1/0	10	57	5.7	17	2	1	16	0
·		PROMO	OTED TO	O CHI A	ACTIVE	ROST	ER OI	N 9/21			TOTALS			16/0	137	772	5.6	41t	8	14	180	2
Sep 25	at Dal	L 1/	0 0	0	_	_	0	0	0	0												
Oct 2	Det	W 1/		0	_	_	0	0	0	0	2019 Pos											
					HI ON 1						Date		W/L		Rsh	Yds	Avg	Lg	TD	Rec	Yds	TD
0.10					CTICE S						Jan 11	Min	W	1/0	12	58	4.8	10	0	0	0	0
				ξΔ(:11(:						_			W	1/0	29	220	7.6	36t	4	2	6	0
Oct 9	at Ind	L -			E SQUA		_	-	_	_	Jan 19	GB		4 10			4.0		-		•	0
Oct 16	Jax	L –	PF	RACTIC	E SQUA	D	_	_	_	_	Feb 2	at KC	L	1/0	12	58	4.8	17	1	1	2	_
		L – W –	PF PF	RACTIC RACTIC	E SQUA E SQUA	D D	_ _	_ _ _	_ _ _	_ _ _			L	1/0 3/0		58 336	4.8 6.3		1 5		<u>2</u>	0
Oct 16	Jax	L – W –	PF PF Releas	RACTIC RACTIC ED BY	E SQUA E SQUA CHI ON	D D I 10/2	- - 21	_ _	_ _ _	_ _ _	Feb 2 TOTALS	at KC	<u> </u>	3/0	12			17		1		0
Oct 16 Oct 20	Jax at GB	L – W – I Signei	PF PF Releas To SF	RACTIC RACTIC ED BY PRAC	E SQUA E SQUA CHI ON TICE SO	D D I 10/2 QUAD	- - 21	_ _			Feb 2 TOTALS 2020 (Sa	at KC an Franc		3/0	12 53	336	6.3	17 36t	5	3	8	
Oct 16 Oct 20 Dec 4	Jax at GB at Chi	L – W – I Signei L –	PF PF RELEAS D TO SF PF	RACTIC RACTIC ED BY PRAC RACTIC	E SQUA E SQUA CHI ON TICE SO E SQUA	D D I 10/2 QUAD D	- 21 ON 1	_ _	_ _ _		Feb 2 TOTALS 2020 (Sa Date	at KC an Franc Opp	W/L	3/0 P/S	12 53 Rsh	336 Yds	6.3 Avg	17 36t Lg	5 TD	1 3 Rec	8 Yds	TD_
Oct 16 Oct 20 Dec 4 Dec 11	Jax at GB at Chi NYJ	L – W – Signe i L – L –	PF PF RELEAS D TO SF PF	RACTIC RACTIC ED BY PRAC RACTIC RACTIC	E SQUA E SQUA CHI ON TICE SO E SQUA E SQUA	D D I 10/2 QUAD D D	- - 21	_ _	_ _ _ _	_ _ _ _	Feb 2 TOTALS 2020 (Sa Date Sep 13	at KC an Franc Opp Arz	<u>W/L</u>	3/0 P/S 1/1	12 53 Rsh 15	336 Yds 56	6.3 Avg 3.7	17 36t Lg	5 TD 0	1 3 Rec 4	8 Yds 95	TD
Oct 16 Oct 20 Dec 4 Dec 11 Dec 18	Jax at GB at Chi NYJ at Atl	L – W – SIGNEI L – L – L –	PF PF RELEAS O TO SF PF PF	RACTIC RACTIC ED BY PRAC RACTIC RACTIC	E SQUA E SQUA CHI ON CTICE SC E SQUA E SQUA E SQUA	D D I 10/2 QUAD D D D	- 21 ON 1	_ _	- - - -	_ _ _ _ _	Feb 2 TOTALS 2020 (Sa Date Sep 13 Sep 20	at KC an Franc Opp Arz at NYJ	W/L L W	P/S 1/1 1/1	12 53 Rsh	Yds 56 92	Avg 3.7 11.5	17 36t Lg 14 80t	5 TD	1 3 Rec	8 Yds	TD_
Oct 16 Oct 20 Dec 4 Dec 11	Jax at GB at Chi NYJ	L - W - SIGNEI L - L - W -	PF PF RELEAS D TO SF PF PF PF	RACTIC RACTIC ED BY PRAC RACTIC RACTIC RACTIC	E SQUA E SQUA CHI ON TICE SO E SQUA E SQUA	D D I 10/2 QUAD D D D D	- 21 ON 11 - - -	- 1 /28 - - -	- - - - -		Feb 2 TOTALS 2020 (Sa Date Sep 13	at KC an Franc Opp Arz	W/L L W	3/0 P/S 1/1	12 53 Rsh 15	Yds 56 92 INA	6.3 Avg 3.7	17 36t Lg 14 80t (Knee)	5 TD 0	1 3 Rec 4	8 Yds 95	TD
Oct 16 Oct 20 Dec 4 Dec 11 Dec 18	Jax at GB at Chi NYJ at Atl	L - W - SIGNEI L - L - W -	PF PF RELEAS D TO SF PF PF PF DTED T(RACTIC RACTIC ED BY PRAC RACTIC RACTIC RACTIC	E SQUA E SQUA CHI ON TICE SO E SQUA E SQUA E SQUA E SQUA	D D I 10/2 QUAD D D D D	- 21 ON 11 - - -	- 1 /28 - - -	- - - - - - 0		Feb 2 TOTALS 2020 (Sa Date Sep 13 Sep 20 Sep 27	at KC an Franc Opp Arz at NYJ at NYG	W/L L W W	P/S 1/1 1/1 -	12 53 Rsh 15 8	Yds 56 92 INA	Avg 3.7 11.5 CTIVE (17 36t Lg 14 80t (Knee)	TD 0 1 -	1 3 Rec 4 2 -	8 Yds 95	TD
Oct 16 Oct 20 Dec 4 Dec 11 Dec 18 Dec 24	Jax at GB at Chi NYJ at Atl at LAR	L - W - SIGNEI L - L - W - PROMO	PF PRELEAS D TO SF PF PF PF DTED TO	RACTIC RACTIC ED BY PRAC RACTIC RACTIC RACTIC RACTIC O SF A	E SQUA E SQUA TICE SO E SQUA E SQUA E SQUA E SQUA E SQUA E SQUA CTIVE F	D D I 10/2 QUAD D D D D D ROSTE	- 21 ON 1 - - - - ER ON	- 1/28 - - - - 12/30	_	- - - - -	Totals 2020 (Sa Date Sep 13 Sep 20 Sep 27 Oct 4	at KC an Franc Opp Arz at NYJ at NYG Phi	W/L W W W L L	3/0 P/S 1/1 1/1 1/1 1/1	12 53 Rsh 15 8 - - 11 17	336 Yds 56 92 INA 90 65	Avg 3.7 11.5 CTIVE (CTIVE (8.2 3.8	17 36t Lg 14 80t (Knee) (Knee) 37 15	5 TD 0 1 - 0 0	1 3 Rec 4 2 - - 3 2	Yds 95 15 - 29 11	TD 1 0 -
Oct 16 Oct 20 Dec 4 Dec 11 Dec 18 Dec 24 Jan 1	Jax at GB at Chi NYJ at Atl at LAR	L - W - I SIGNEI L - L - L - W - PROMO L 1/1 3/4	PF PRELEAS D TO SF PF PF PF PF DTED T(RACTIC RACTIC ED BY PRAC RACTIC RACTIC RACTIC RACTIC O SF A	E SQUA E SQUA TICE SC E SQUA E SQUA E SQUA E SQUA E SQUA CTIVE F 6.0	D D I 10/2 QUAD D D D D ROSTE 6	- 21 ON 1 - - - - ER ON	- 1/28 - - - - 12/30	0	_ _ _ _ _ _ 0	Feb 2 TOTALS 2020 (Sa Date Sep 13 Sep 20 Sep 27 Oct 4 Oct 11 Oct 18	at KC Opp Arz at NYJ at NYG Phi Mia LAR	W/L W W L W PL	3/0 P/S 1/1 1/1 1/1 1/1	12 53 Rsh 15 8 - 11 17 ON INJ	336 Yds 56 92 INA INA 90 65 URED	Avg 3.7 11.5 CTIVE (CTIVE (8.2 3.8 RESER	17 36t Lg 14 80t (Knee) (Knee) 37 15 VE (Anl	5 TD 0 1 - 0 0 kle) 0	1 3 Rec 4 2 - - 3 2	Yds 95 15 - 29 11	TD 1 0 - 0
Oct 16 Oct 20 Dec 4 Dec 11 Dec 18 Dec 24 Jan 1 TOTALS 2017 (Sa	Jax at GB at Chi NYJ at Atl at LAR Sea	L - W - I SIGNEI L - L - W - PROMO L 1// 3//	PF PF RELEAS D TO SF PF PF PF DTED TO D 1	RACTIC RACTIC ED BY: PRAC RACTIC RACTIC RACTIC RACTIC O SF A:	E SQUA E SQUA CHI ON CTICE SO E SQUA E SQUA E SQUA CTIVE F 6.0 6.0	D D I 10/2 QUAD D D D ROSTE 6	- 21 ON 1' - - - ER ON 0	- 1/28 - - - - 12/30 0	0 0	- - - - - - 0	Feb 2 TOTALS 2020 (Sa Date Sep 13 Sep 20 Sep 27 Oct 4 Oct 11 Oct 18	at KC Opp Arz at NYJ at NYG Phi Mia LAR at NE	W/L W W L W PL	3/0 P/S 1/1 1/1 1/1 1/1	12 53 Rsh 15 8 - 11 17 ON INJ	7ds 56 92 INA 90 65 URED I	8.2 3.8 RESERV	17 36t 14 80t (Knee) 37 15 VE (Ankl	5 TD 0 1 - 0 0 (le) 0 e) -	1 3 Rec 4 2 - - 3 2	Yds 95 15 - 29 11	TD 1 0 - 0
Oct 16 Oct 20 Dec 4 Dec 11 Dec 18 Dec 24 Jan 1 TOTALS 2017 (Sa Date	Jax at GB at Chi NYJ at Atl at LAR Sea n Francis Opp V	L - W - I SIGNEI L - L - W - PROMO L 1// 3// co)	PF PF RELEAS D TO SF PF PF PF DTED TO D 1 Rsh	RACTIC RACTIC ED BY PRAC RACTIC RACTIC RACTIC RACTIC O SF A 6 6	E SQUA E SQUA CHI ON CTICE SO E SQUA E SQUA E SQUA CTIVE F 6.0 6.0	D D I 10/2 QUAD D D D D ROSTE 6		- 1/28 - - - 12/30 0 0	0 0 Yds	- - - - - - 0 0	Feb 2 TOTALS 2020 (Sa Date Sep 13 Sep 20 Sep 27 Oct 4 Oct 11 Oct 18 Oct 25 Nov 1	at KC Opp Arz at NYJ at NYG Phi Mia LAR at NE at Sea	W/L W L W PL W L	9/S 1/1 1/1 - 1/1 1/1 ACED -	12 53 Rsh 15 8 - 11 17 ON INJ INJ	336 Yds 56 92 INA 90 65 URED I	8.2 3.8 RESERV RESERV	17 36t 14 80t (Knee) 37 15 VE (Ankl	5 TD 0 1 - 0 0 kle) 0 e) - e) -	1 3 Rec 4 2 - - 3 2	Yds 95 15 - 29 11	TD 1 0 - 0
Dec 4 Dec 11 Dec 18 Dec 24 Jan 1 TOTALS 2017 (Sa Date Sep 10	Jax at GB at Chi NYJ at Atl at LAR Sea n Francis Opp W Car	L - W - I SIGNEI L - L - PROMO L 1/0 3/0 Co) 1/1 P/S L 1/0	PF PF PF PF PF PF DTED TO 0 1 Rsh	RACTIC RACTIC RACTIC RACTIC RACTIC RACTIC RACTIC O SF A 6 6 7 Wds	E SQUA E SQUA CHI ON CTICE SC E SQUA E SQUA E SQUA E SQUA CTIVE F 6.0 6.0 Avg	D D I 10/2 QUAD D D D ROSTE 6		- 1/28 12/30 0 0 Rec	0 0 • Yds	- - - - - - 0 0	Feb 2 TOTALS 2020 (Sa Date Sep 13 Sep 20 Sep 27 Oct 4 Oct 11 Oct 18 Oct 25 Nov 1 Nov 5	at KC Opp Arz at NYJ at NYG Phi Mia LAR at NE at Sea GB	W/L W L L W PL U L	7/0 P/S 1/1 1/1 - 1/1 1/1 ACED - -	12 53 Rsh 15 8 - - 11 17 ON INJ INJ INJ INJ	Yds 56 92 INA 90 65 URED I URED I URED I	Avg 3.7 11.5 CTIVE (8.2 3.8 RESERV RESERV RESERV RESERV	17 36t 14 80t (Knee) 37 15 VE (Ank) /E (Ankl	5 TD 0 1 - 0 0 (kle) 0 (e) - (e) - (e) - (e) -	1 3 Rec 4 2 - - 3 2	Yds 95 15 - 29 11	TD 1 0 - 0
Dec 4 Dec 11 Dec 18 Dec 24 Jan 1 TOTALS 2017 (Sa Date Sep 10 Sep 17	Jax at GB at Chi NYJ at Atl at LAR Sea n Francis Opp W Car at Sea	L - W - I SIGNEI L - L - PROMO L 1/0 3/0 Co) 1/1 P/S L 1/0 L 1/0	PF PF PF PF PF PF DTED TO 0 1 Rsh 0	RACTIC RACTIC RACTIC RACTIC RACTIC RACTIC RACTIC O SF A 6 6 0 0	E SQUA E SQUA CHI ON CTICE SC E SQUA E SQUA E SQUA CTIVE F 6.0 6.0	D D 110/2 QUAD D D D D C 6 6 6 - Lg			0 0 • Yds 0 0	- - - - - 0 0	Feb 2 TOTALS 2020 (Sa Date Sep 13 Sep 20 Sep 27 Oct 4 Oct 11 Oct 18 Oct 25 Nov 1	at KC Opp Arz at NYJ at NYG Phi Mia LAR at NE at Sea	W/L W L L W PL U L L L	7/0 P/S 1/1 1/1 - 1/1 1/1 ACED - - -	12 53 Rsh 15 8 - - 11 17 ON INJ INJ INJ INJ INJ	Yds 56 92 INA 90 65 URED I URED I URED I URED I	Avg 3.7 11.5 CTIVE (8.2 3.8 RESERV RESERV RESERV RESERV RESERV	17 36t 14 80t (Knee) 37 15 VE (Ank) /E (Ankl /E (Ankl	5 TD 0 1 - 0 0 kle) 0 e) - e) - e) - e) - e) -	1 3 Rec 4 2 - 3 2 N 10/2	95 15 - 29 11 24 - -	TD 1 0 - 0
Dec 4 Dec 11 Dec 18 Dec 24 Jan 1 TOTALS 2017 (Sa Date Sep 10 Sep 17 Sep 21	Jax at GB at Chi NYJ at Atl at LAR Sea n Francis Opp W Car at Sea LAR	L - W - I SIGNEI L - L - W - PROMO L 1// 3// CO) I/L P/S L 1/0 L 1/0 L 1/0	PF PF PF PF PF PF DTED TO 0 1 Rsh 0 0	RACTIC RACTIC ED BY PRAC RACTIC RACTIC RACTIC O SF A 6 6 0 0 11	E SQUA E SQUA CHI ON CTICE SC E SQUA E SQUA E SQUA CTIVE F 6.0 6.0 AVg - 2.8	D D D I 10/2 QUAD D D D D D D D G G G G G G G G G G G G	21 ON 1		0 0 2 2 3 4 9 0 0 0	- - - - - - 0 0	Feb 2 TOTALS 2020 (Sa Date Sep 13 Sep 20 Sep 27 Oct 4 Oct 11 Oct 18 Oct 25 Nov 1 Nov 5 Nov 15	at KC Opp Arz at NYJ at NYG Phi Mia LAR at NE at Sea GB at NO	W/L W L W PL W L L AC	9/S 1/1 1/1 - 1/1 1/1 ACED - - -	12 53 Rsh 15 8 - 11 17 ON INJ INJ INJ INJ INJ INJ	Yds 56 92 INA 90 65 URED I URED I URED I URED I	Avg 3.7 11.5 CTIVE (8.2 3.8 RESERV RESERV RESERV RESERV URED F	17 36t 14 80t (Knee) 37 15 VE (Ankl /E (Ankl /E (Ankl /E (Ankl	5 0 1 0 0 (kle) 0 e) e) e) e)	1 3 Rec 4 2 - 3 2 N 10/2 - - - 11/28	Yds 95 15 - 29 11 24	TD 1 0 0 0
Dec 4 Dec 11 Dec 18 Dec 24 Jan 1 TOTALS 2017 (Sa Date Sep 10 Sep 17 Sep 21 Oct 1	Jax at GB at Chi NYJ at Atl at LAR Sea n Francis Opp W Car at Sea LAR at Arz	L	PF PF RELEAS D TO SF PF PF PF DTED TO D 1 D 1 Rsh 0 0 4 0	RACTIC RACTIC ED BY PRAC RACTIC RACTIC RACTIC O SF A 6 6 0 0 11 0	E SQUA E SQUA CHI ON TICE SC E SQUA E SQUA E SQUA CTIVE F 6.0 6.0 Avg - - 2.8	D D D D D D D D D D D D C C C C C C C C			0 0 2 3 4 9 0 0 0 0	- - - - - - 0 0	Feb 2 TOTALS 2020 (Sa Date Sep 13 Sep 20 Sep 27 Oct 4 Oct 11 Oct 18 Oct 25 Nov 1 Nov 5 Nov 15 Nov 29	at KC Opp Arz at NYJ at NYG Phi Mia LAR at NE at Sea GB at NO at LAR	W/L W L W PL W L L AC	9/S 1/1 1/1 - 1/1 1/1 ACED - - CTIVAT 1/1	12 53 Rsh 15 8 - 11 17 ON INJ INJ INJ INJ INJ INJ INJ INJ	Yds 56 92 INA 90 65 URED F URED F URED F URED F URED F URED F	Avg 3.7 11.5 CTIVE (8.2 3.8 RESERV RESERV RESERV RESERV URED F 2.7	17 36t 14 80t (Knee) 37 15 VE (Ankl /E (Ankl /E (Ankl /E (Ankl /E (Ankl /E (Ankl /E (Ankl /E (Ankl	5 TD 0 1 - 0 0 kle) 0 e) - e) - e) - e) - TE ON	1 3 Rec 4 2 3 2 N 10/2 11/28 2	95 15 - 29 11 24 - - 0	TD 1 0 - 0 0 0 0
Dec 4 Dec 11 Dec 18 Dec 24 Jan 1 TOTALS 2017 (Sa Date Sep 10 Sep 17 Sep 21 Oct 1 Oct 8	at Chi NYJ at Atl at LAR Sea n Francis Opp W Car at Sea LAR at Arz at Ind	L W FIGNEI L L PROMO L 1/0 3/0 CO) //L P/S L 1/0	PF PF PF PF PF PF DTED TO 0 1 Rsh 0 0 4 0	RACTIC RACTIC ED BY PRAC RACTIC RACTIC RACTIC O SF A 6 6 0 0 11 0 3	E SQUA E SQUA CHI ON TICE SC E SQUA E SQUA E SQUA CTIVE F 6.0 6.0 Avg - 2.8 - 3.0	D D D I 10/2 QUAD D D D D D D D D C C C C C C C C C C C			0 0 2: Yds 0 0 0 0	- - - - - - 0 0	Feb 2 TOTALS 2020 (Sa Date Sep 13 Sep 20 Sep 27 Oct 4 Oct 11 Oct 18 Oct 25 Nov 1 Nov 5 Nov 15 Nov 29 Dec 7	at KC Opp Arz at NYJ at NYG Phi Mia LAR at NE at Sea GB at NO at LAR Buf	W/L	9/S 1/1 1/1 - 1/1 1/1 ACED - - - - - - - - - 1/1 1/1 ACED 1/1	12 53 Rsh 15 8 - 11 17 ON INJ INJ INJ INJ INJ INJ INJ INJ	336 Yds 56 92 INA 90 65 URED FURED	Avg 3.7 11.5 CTIVE (8.2 3.8 RESERV RESERV RESERV RESERV URED F 2.7 4.7	17 36t 14 80t (Knee) 37 15 VE (Ankl /E (Ankl /E (Ankl /E (Ankl /E (Ankl /E (Ankl /E (Ankl /E (Ankl /E (Ankl /E (Ankl	5 TD 0 1 - 0 0 0 0 kle) 0 e) - e) - E - E) - E	Rec 4 2 3 2 N 10/2 11/28 2 1	95 15 - 29 11 24 - - 0 1	TD 1 0 0 0 0 0 0 0
Dec 4 Dec 11 Dec 18 Dec 24 Jan 1 TOTALS 2017 (Sa Date Sep 10 Sep 17 Sep 21 Oct 1 Oct 8 Oct 15	at Chi NYJ at Atl at LAR Sea n Francis Opp W Car at Sea LAR at Arz at Ind at Was	L	PF PF RELEAS D TO SF PF PF PF DTED TO D 1 When the control of the	RACTIC RACTIC ED BY PRAC RACTIC RACTIC RACTIC O SF A 6 6 0 0 11 0 3 16	E SQUA E SQUA CHI ON CTICE SC E SQUA E SQUA E SQUA CTIVE F 6.0 6.0 Avg - 2.8 - 3.0 16.0	D D D D D D D D D D D D D D D D D D D			0 0 2 2 3 4 0 0 0 0 0 0		Feb 2 TOTALS 2020 (Sa Date Sep 13 Sep 20 Sep 27 Oct 4 Oct 11 Oct 18 Oct 25 Nov 1 Nov 5 Nov 15 Nov 29 Dec 7 Dec 13	at KC Opp Arz at NYJ at NYG Phi Mia LAR at NE at Sea GB at NO at LAR Buf Was	W/L	P/S 1/1 1/1 1/1 1/1 ACED ETIVAT 1/1 1/1 1/1 1/1 1/1 1/1 1/1 1/1	12 53 Rsh 15 8 - 11 17 ON INJ INJ INJ INJ INJ INJ INJ INJ	336 Yds 56 92 INA 90 65 URED I URED	Avg 3.7 11.5 CTIVE (8.2 3.8 RESERV RESERV RESERV URED F 2.7 4.7 4.6	17 36t Lg 14 80t (Knee) 37 15 VE (Ankl /E (Ankl	5 TD 0 1 - 0 0 0 0 kle) 0 e) - e) - e) - e) - e) - E) - E) - E) - O 0 0	Rec 4 2 3 2 N 10/2 11/28 2 1 2	95 15 - - 29 11 24 - - - 0 1 5	TD 1 0 - 0 0 0 0 0 0 0 0 0 0 0 0 0 0 0 0 0
Dec 4 Dec 11 Dec 18 Dec 24 Jan 1 TOTALS 2017 (Sa Date Sep 10 Sep 17 Sep 21 Oct 1 Oct 8 Oct 15 Oct 22	at Chi NYJ at Atl at LAR Sea n Francis Opp W Car at Sea LAR at Arz at Ind at Was Dal	L W FIGNEI L L PROMO L 1// 3// CO) I/L P/S L 1/0	PF PF RELEAS D TO SF PF PF PF DTED TO D 1 D 1 Rsh 0 0 4 0 1 1 0	RACTIC RACTIC ED BY PRAC RACTIC RACTIC RACTIC O SF A 6 6 0 0 11 0 3 16 0	E SQUA E SQUA CHI ON CTICE SC E SQUA E SQUA E SQUA CTIVE F 6.0 6.0 - - 2.8 - 3.0 16.0	D D D I 10/2 QUAD D D D D D D D D C C C C C C C C C C C			0 0 2 2 3 0 0 0 0 0 0 0		Feb 2 TOTALS 2020 (Sa Date Sep 13 Sep 20 Sep 27 Oct 4 Oct 11 Oct 18 Oct 25 Nov 1 Nov 5 Nov 15 Nov 29 Dec 7	at KC Opp Arz at NYJ at NYG Phi Mia LAR at NE at Sea GB at NO at LAR Buf	W/L	7/3/0 P/S 1/1 1/1 - 1/1 1/1 ACED - - - - - - - 1/1 1/1 1/1 1/	12 53 Rsh 15 8 - 11 17 ON INJ INJ INJ INJ INJ INJ INJ INJ	336 Yds 56 92 INA 90 65 URED I URED	Avg 3.7 11.5 CTIVE (8.2 3.8 RESERV RESERV RESERV URED F 2.7 4.7 4.6 4.9	17 36t Lg 14 80t (Knee) 37 15 VE (Ankl /E (Ankl	5 TD 0 1 - 0 0 kle) 0 e) - e) - e) - f ON 0 0 0 0 0 0 0	Rec 4 2 3 2 N 10/2 11/28 2 1 2 0	95 15 - - 29 11 24 - - - 0 1 5 0	TD 1 0 0 0 0 0 0 0
Dec 4 Dec 11 Dec 18 Dec 24 Jan 1 TOTALS 2017 (Sa Date Sep 10 Sep 17 Sep 21 Oct 1 Oct 8 Oct 15 Oct 22 Oct 29	at Chi NYJ at Atl at LAR Sea n Francis Opp W Car at Sea LAR at Arz at Ind at Was Dal at Phi	L - W - I SIGNEI L - L - L - PROMO L 1/0 S/0 L 1/0 L 1	PF PF RELEAS D TO SF PF PF PF DTED TO D 1 D 1 Rsh O 0 4 0 1 1 0 0	RACTIC RACTIC RACTIC RACTIC RACTIC RACTIC RACTIC RACTIC O SF A 6 6 0 0 11 0 3 16 0 0	E SQUA E SQUA CHI ON CTICE SC E SQUA E SQUA E SQUA CTIVE F 6.0 6.0 Avg - 2.8 - 3.0 16.0	D D D D D D D D D D D D D D D D D D D			0 0 2 3 0 0 0 0 0 0 0 0		Feb 2 TOTALS 2020 (Sa Date Sep 13 Sep 20 Sep 27 Oct 4 Oct 11 Oct 18 Oct 25 Nov 1 Nov 5 Nov 15 Nov 29 Dec 7 Dec 13 Dec 20	at KC Opp Arz at NYJ at NYG Phi Mia LAR at NE at Sea GB at NO at LAR Buf Was	W/L	P/S 1/1 1/1 1/1 1/1 ACED	12 53 Rsh 15 8 - 11 17 ON INJ INJ INJ INJ INJ INJ INJ INJ	Yds 56 92 INA 90 65 URED I URED I URE	Avg 3.7 11.5 CTIVE (8.2 3.8 RESERV RESERV RESERV URED F 2.7 4.7 4.6 4.9 RESERV	17 36t Lg 14 80t (Knee) 37 15 VE (Ankl /E (Ankl /E (Ankl /E (Ankl /E (Ankl 10 16 14 17 VE (Anl	5 TD 0 1 - 0 0 kle) 0 e) - e) - e) - f ON 0 0 kle) 0	Rec 4 2 3 2 N 10/2 11/28 2 1 2 0 N 12/2	95 15 - - 29 11 24 - - - 0 1 5 0	TD 1 0 - 0 0 0 0 0 0 0 0 0 0 0 0 0 0 0 0 0
Dec 4 Dec 11 Dec 18 Dec 24 Jan 1 TOTALS 2017 (Sa Date Sep 10 Sep 17 Sep 21 Oct 1 Oct 8 Oct 15 Oct 22 Oct 29 Nov 5	at Chi NYJ at Atl at LAR Sea The Francis Opp W Car at Sea LAR at Arz at Ind at Was Dal at Phi Arz	L - W - FIGURE 1	PF PF PF PF PF PF DTED TO 0 1 0 1 8sh 0 0 4 0 1 1 0 0 0 0	RACTIC RACTIC RACTIC RACTIC RACTIC RACTIC RACTIC O SF A 6 6 0 0 11 0 3 16 0 0	E SQUA E SQUA CHI ON CTICE SC E SQUA E SQUA E SQUA CTIVE F 6.0 6.0 - - 2.8 - 3.0 16.0	D D D I 10/2 QUAD D D D D D D D D D D D D D D D D D D			0 0 2: Yds 0 0 0 0 0 0 0		Feb 2 TOTALS 2020 (Sa Date Sep 13 Sep 20 Sep 27 Oct 4 Oct 11 Oct 18 Oct 25 Nov 1 Nov 5 Nov 15 Nov 29 Dec 7 Dec 13	at KC Opp Arz at NYJ at NYG Phi Mia LAR at NE at Sea GB at NO at LAR Buf Was	W/L	7/3/0 P/S 1/1 1/1 - 1/1 1/1 ACED - - - - - - - 1/1 1/1 1/1 1/	12 53 Rsh 15 8 - 11 17 ON INJ INJ INJ INJ INJ INJ INJ INJ	336 Yds 56 92 INA 90 65 URED I URED	Avg 3.7 11.5 CTIVE (8.2 3.8 RESERV RESERV RESERV URED F 2.7 4.7 4.6 4.9	17 36t Lg 14 80t (Knee) 37 15 VE (Ankl /E (Ankl	5 TD 0 1 - 0 0 kle) 0 e) - e) - e) - f ON 0 0 0 0 0 0 0	Rec 4 2 3 2 N 10/2 11/28 2 1 2 0 N 12/2	95 15 - - 29 11 24 - - - 0 1 5 0	TD 1 0 - 0 0 0 0 0 0 0 0 0 0 0 0 0 0 0 0 0
Oct 16 Oct 20 Dec 4 Dec 11 Dec 18 Dec 24 Jan 1 TOTALS 2017 (Sa Date Sep 10 Sep 17 Sep 21 Oct 1 Oct 8 Oct 15 Oct 22 Oct 29 Nov 5 Nov 12	at Chi NYJ at Atl at LAR Sea The Francis Opp W Car at Sea LAR at Arz at Ind at Was Dal at Phi Arz NYG	L W FIGNEI L L W PROMO L 1/0 3/0 CO) I/L P/S L 1/0 U 1/0	PF PF RELEAS D TO SF PF PF PF DTED TO D 1 D 1 Rsh O 0 4 0 1 1 0 0	RACTIC RACTIC RACTIC RACTIC RACTIC RACTIC RACTIC RACTIC O SF A 6 6 0 0 11 0 3 16 0 0	E SQUA E SQUA CHI ON CTICE SC E SQUA E SQUA E SQUA CTIVE F 6.0 6.0 - - 2.8 - 3.0 16.0 - -	D D D D D D D D D D D D D D D D D D D			0 0 2 3 0 0 0 0 0 0 0 0		Feb 2 TOTALS 2020 (Sa Date Sep 13 Sep 20 Sep 27 Oct 4 Oct 11 Oct 18 Oct 25 Nov 1 Nov 5 Nov 15 Nov 29 Dec 7 Dec 13 Dec 20	at KC Opp Arz at NYJ at NYG Phi Mia LAR at NE at Sea GB at NO at LAR Buf Was	W/L	P/S 1/1 1/1 1/1 1/1 ACED	12 53 Rsh 15 8 - 11 17 ON INJ INJ INJ INJ INJ INJ INJ INJ	Yds 56 92 INA 90 65 URED I URED I URE	Avg 3.7 11.5 CTIVE (8.2 3.8 RESERV RESERV RESERV URED F 2.7 4.7 4.6 4.9 RESERV	17 36t Lg 14 80t (Knee) 37 15 VE (Ankl /E (Ankl /E (Ankl /E (Ankl /E (Ankl 10 16 14 17 VE (Anl	5 TD 0 1 - 0 0 kle) 0 e) - e) - e) - f ON 0 0 kle) 0	Rec 4 2 3 2 N 10/2 11/28 2 1 2 0 N 12/2	95 15 - - 29 11 24 - - - 0 1 5 0	TD 1 0 0 0 0 0 0 0 0 0
Dec 4 Dec 11 Dec 18 Dec 24 Jan 1 TOTALS 2017 (Sa Date Sep 10 Sep 17 Sep 21 Oct 1 Oct 8 Oct 15 Oct 22 Oct 29 Nov 5	at Chi NYJ at Atl at LAR Sea n Francis Opp W Car at Sea LAR at Arz at Ind at Was Dal at Phi Arz NYG	L - W - FIGURE 1	PF P	RACTIC RACTIC RACTIC RACTIC RACTIC RACTIC RACTIC RACTIC PARACTIC P	E SQUA E SQUA CHI ON CTICE SC E SQUA E SQUA E SQUA CTIVE F 6.0 6.0 - - 2.8 - 3.0 16.0 - - - -	D D D D D D D S S S S S S S S S S S S S			0 0 0 0 0 0 0 0 0 0 0		Feb 2 TOTALS 2020 (Sa Date Sep 13 Sep 20 Sep 27 Oct 4 Oct 11 Oct 18 Oct 25 Nov 1 Nov 5 Nov 15 Nov 29 Dec 7 Dec 13 Dec 20	at KC Opp Arz at NYJ at NYG Phi Mia LAR at NE at Sea GB at NO at LAR Buf Was	W/L	P/S 1/1 1/1 1/1 1/1 ACED	12 53 Rsh 15 8 - 11 17 ON INJ INJ INJ INJ INJ INJ INJ INJ	Yds 56 92 INA 90 65 URED I URED I URE	Avg 3.7 11.5 CTIVE (8.2 3.8 RESERV RESERV RESERV URED F 2.7 4.7 4.6 4.9 RESERV	17 36t Lg 14 80t (Knee) 37 15 VE (Ankl /E (Ankl /E (Ankl /E (Ankl /E (Ankl 10 16 14 17 VE (Anl	5 TD 0 1 - 0 0 kle) 0 e) - e) - e) - f ON 0 0 kle) 0	Rec 4 2 3 2 N 10/2 11/28 2 1 2 0 N 12/2	95 15 - - 29 11 24 - - - 0 1 5 0	TD 1 0 - 0 0 0 0 0 0 0 0 0 0 0 0 0 0 0 0 0





KAI NACUA





6-0 × 205 × BRIGHAM YOUNG


3.3.95 × HENDERSON, NV × 4TH YEAR × ACQUIRED FA IN '20

GOLDMINE

· The Nacua family is known for their love of football. The oldest of four boys, Kai set the example for working hard and exceling on the field. Only 14 months apart, Kai and younger brother, Isaiah, visited Brigham Young with father Lionel in 2012 to begin the recruiting process. Immediately following the visit, Lionel knew that this was the place for his two sons. "Honey, this is where I want the boys to go to school," Penina Nacua remembered her husband saying. "For my husband, BYU would be a dream opportunity for the boys." When the brothers both committed to play at Brigham Young, their father's dream became realized. "My husband would be so happy right now. We all are," Penina Nacua said. "It's been such a wonderful day." Unfortunately, Lionel passed away unexpectedly a few months prior at the age of 45. Despite not being able to have his dad see him play in college, Kai always brought a piece of Lionel with him in the game. "That first year after his dad's death, after a touchdown, Kai would always point up to the sky and remember his dad," Penina Nacua said. "It was always kind of the same with the other boys, they would always have a fist to their heart and would look up to dad so they remember him all the time, every day."

NACUA'S GOLDEN NUGGETS

- His last name is pronounced nuh-KOO-uh.
- In addition to playing football, Nacua lettered in basketball and volleyball at Liberty (Henderson, LV) HS.
- Comes from a family of collegiate football players. Brother Samson is currently a wide receiver at the University of Utah and brother Puka is currently a wide receiver at the University of Washington.



NACUA'S CAREER STATISTICS

TACKLES										ll ll	NTERCEP'	TIONS		F	UMBLES	3
YEAR	TEAM	GP	GS	TOT	SOL	AST	SACKS	YDS	INT	YDS	<u>LG</u>	<u>TD</u>	PD	FF	FR	YDS
2017	CLE	16	3	13	11	2	0.0	0.0	0	0	-	0	0	0	0	0
2018	BAL/CAR	_	_	_	PRA	CTICE SQUA	νD –	_	-	_	_	_	_	_	_	_
2019	IND	-	-	_	INJU	IRED RESER	VE (Shoulder)	-	-	-	-	-	-	-	-	-
2020	SF	5	0	0	0	0	0.0	0.0	0	0	_	0	0	0	0	0
TOTALS		21	3	13	11	2	0.0	0.0	0	0	_	0	0	0	0	0

Additional Statistics:

Special Teams Tackles - 2: 2017 (1); 2020 (1)

Milestones:

NFL Debut: vs. Pit. (9/10/17); First Start: vs. GB (12/10/17)

NACUA'S CAREER HIGHS

Total Tackles: 5 vs. GB (12/10/17) **Assists:** 2 at Pit. (12/31/17) **Solo:** 5 vs. GB (12/10/17)

NACUA'S TRANSACTIONS

Originally signed as an undrafted free agent by Cle. on 5/4/17...Waived by Cle. on 9/3/17...Signed to Cle. practice squad on 9/5/17...Promoted to Cle. active roster on 9/8/17...Waived by Cle. on 4/30/18...Claimed off waivers by Bal. on 5/1/18...Waived by Bal. on 8/31/18...Signed to Bal. practice squad on 9/15/18... Released by Bal. on 10/15/18...Signed to Car. practice squad on 12/5/18...Signed to Reserve/Future contract with Car. on 12/31/18...Waived by Car. on 8/4/19... Signed a one—year deal with Ind. on 8/19/19...Waived/Injured by Ind. on 8/31/19...Placed on the Injured Reserve List on 9/1/19...Signed to SF practice squad on 11/24/20...Promoted to SF active roster on 12/2/20...Signed a one—year extension through 2021 with SF on 2/11/21.

2021 MEDIA GUIDE

315

SAN FRANCISCO 49ERS





2020 (SAN FRANCISCO)

· Appeared in 5 games and recorded 1 special teams tackles.

2019 (INDIANAPOLIS)

 Placed on the Injured Reserve List on 9/1 where he spent the entire season

2018 (BALTIMORE/CAROLINA)

- Signed to Bal. practice squad on 9/15 before being released on 10/15
- Signed to Car. practice squad on 12/5 where he spent the remainder of the season.

2017 (CLEVELAND)

- Appeared in all 16 games (3 starts) and recorded 13 tackles.
- Made NFL debut vs. Pit. (9/10).
- Registered a career-high 5 tackles in his first career NFL start vs. GB (12/10).

COLLEGE

Played in 46 games (24 starts) in four years (2013-16) at Brigham Young and registered 158 tackles, 14 INTs (2 returned for TDs), 8.0 TFLs, 1 FF, 1 FR and 13 PDs. Appeared in all 13 games (12 starts) as a senior in 2016 and recorded 48 tackles, 1.5 TFLs, 6 INTs, 1 FF, 1 FR and 2 PDs. Started all 12 games in which he appeared and registered 66 tackles, 1.0 TFL, 6 INTs (2 returned for a TD) and 6 PDs as a junior in 2015. Played in all 13 games as a sophomore in 2014, totaling 34 tackles, 3.5 TFLs, 2 INTs and 3 PDs. Appeared in 8 games as a freshman in 2013 and recorded 10 tackles, 2.0 TFLs and 2 PDs.

PERSONAL

- Attended Liberty (Henderson, NV) HS, where he reached back-toback state championship games as a QB and led his team to an 11-2 record his senior season.
- · Son of Penina and the late Lionel Nacua.
- · Has one son, Kaimana Nacua Jr.
- · Majored in exercise and wellness at Brigham Young.
- Born Kaimana Kenneth Nacua (3/3/95) in Henderson, NV.

INJURY REPORT

2019: Placed on the Injured Reserve List on 9/1 with a shoulder injury.

NACUA'S GAME-BY-GAME

2017 (CI	eveland	l)												
Date	Орр	W/L	P/S	Tot	Sol	Ast	Sk	Yds	Int	Yds	PD	FF	FR	Yds_
Sep 10	Pit	L	1/0	0	0	0	0.0	0.0	0	0	0	0	0	0
Sep 17	at Bal	L	1/0	0	0	0	0.0	0.0	0	0	0	0	0	0
Sep 24	at Ind	L	1/0	0	0	0	0.0	0.0	0	0	0	0	0	0
Oct 1	Cin	L	1/0	0	0	0	0.0	0.0	0	0	0	0	0	0
Oct 8	NYJ	L	1/0	0	0	0	0.0	0.0	0	0	0	0	0	0
Oct 15	at Hou	L	1/0	0	0	0	0.0	0.0	0	0	0	0	0	0
Oct 22	Ten	L	1/0	0	0	0	0.0	0.0	0	0	0	0	0	0
Oct 29	Min	L	1/0	0	0	0	0.0	0.0	0	0	0	0	0	0
Nov 12	at Det	L	1/0	0	0	0	0.0	0.0	0	0	0	0	0	0
Nov 19	Jax	L	1/0	0	0	0	0.0	0.0	0	0	0	0	0	0
Nov 26	at Cin	L	1/0	0	0	0	0.0	0.0	0	0	0	0	0	0
Dec 3	at LAC	L	1/0	1	1	0	0.0	0.0	0	0	0	0	0	0
Dec 10	GB	L	1/1	5	5	0	0.0	0.0	0	0	0	0	0	0
Dec 17	Bal	L	1/0	1	1	0	0.0	0.0	0	0	0	0	0	0
Dec 24	at Chi	L	1/1	2	2	0	0.0	0.0	0	0	0	0	0	0
Dec 31	at Pit	L	1/1	4	2	2	0.0	0.0	0	0	0	0	0	0
TOTALS			16/3	13	11	2	0.0	0.0	0	0	0	0	0	0

2018 (Baltimore/Carolina)

2010 (2 minimo)													
Date	Opp	W/L	P/S	Tot	Sol As	t Sk	Yds	Int	Yds	PD	FF	FR	Yds
		SI	GNED	TO B/	AL PRAC	CTICE	SQUA	AD O	N 9/1	5			
Sep 23	Den	W	_	-PI	RACTICE	SQU	AD-	_	_	_	_	_	_
Sep 30	at Pit	W	_	-PI	RACTICE	SQU	AD—	_	_	_	_	_	_
0ct 7	at Cle	L	_	-Pl	RACTICE	SQU	AD-	_	_	_	_	_	_
Oct 14	at Ten	W	_	-Pl	RACTICE	SQU	AD-	l _	_	_	_	_	_
			R	ELEA	SED BY	BAL	ON 10)/15					
SIGNED TO CAR PRACTICE SQUAD ON 12/5													
Dec 9	at Cle	L	_	-Pl	RACTICE	SQUA	AD-	-	_	_	_	_	_
Dec 17	NO	L	_	-Pl	RACTICE	SQU	AD-	_	_	_	_	_	_
Dec 23	Atl	L	_	-PI	RACTICE	SQU	AD-	_	_	_	_	_	_
Dec 30	at NO	W	_	-Pl	RACTICE	SQU	AD-	_	_	_	_	_	
TOTALS			0/0	0	0 0	0.0	0.0	0	0	0	0	0	0

2020 (San Francisco)

Date	Opp	W/L	P/S	Tot	Sol	Ast	Sk	Yds	Int	Yds	PD	FF	FR	Yds
		SI	GNED	TO SI	PR/	ACTI	CE S	QUAD	ON	11/2	4			
Nov 29	at LAR	W	_	-Pl	RAC1	TICE	SQUA	νD–	_	_	_	_	_	_
		PR	OMO	TED T	0 SF	AC1	IVE F	ROST	ER ()N 12	/2			
Dec 7	Buf	L	1/0	0	0	0	0.0	0.0	0	0	0	0	0	0
Dec 13	Was	L	1/0	0	0	0	0.0	0.0	0	0	0	0	0	0
Dec 20	at Dal	L	1/0	0	0	0	0.0	0.0	0	0	0	0	0	0
Dec 26	at Arz	W	1/0	0	0	0	0.0	0.0	0	0	0	0	0	0
Jan 3	Sea	L	1/0	0	0	0	0.0	0.0	0	0	0	0	0	0
TOTALS			5/0	0	0	0	0.0	0.0	0	0	0	0	0	0





TAYBOR PEPPER





6-4 × 245 × MICHIGAN STATE

5.28.94 * SALINE, MI * 4TH YEAR * ACQUIRED FA IN '20

GOLDMINE

When he's not on the football field, one of Pepper's favorite hobbies is video game streaming. After signing a contract with the New York Giants in 2018, his first purchase was video game equipment. "I got a computer and two monitors," said Pepper. "I've been watching streams on Twitch since early 2012, 2011. It's my main form on entertainment, even today." At one point, Pepper was streaming on a full-time basis, garnering a few hundred views each day playing games like World of Warcraft, Skyrim and more. "More and more people are going to be exposed to technology, which means video games will be more accessible, which will increase the competition level in esports," said Pepper. Following his NFL career, Pepper has considering pursuing a career in esports. "I also would love to find a way to join an esports organization," said Pepper. "The one I have my eye on is 100 Thieves. They have some really good teams, but alongside that, they have a really awesome streetwear presence and are expanding to be more than just an esports organization. I think it'd be a cool look to have a pro athlete be a part of it."



GOLDMINE (CONTINUED)

An undrafted free agent, Pepper knows that the NFL can be unpredictable. While preparing for an opportunity to sign with a team, Pepper began offering lessons to local long snappers in the East Lansing and Grand Rapids areas. The lessons were a way to help make some extra income as well as extra practice before joining a team. "You just never know when you are going to get a call," said Pepper.

PEPPER'S CAREER STATISTICS

GAMES/STARTS - 33/0: 2017 (4/0); 2019 (16/0); 2020 (12/0)

Additional Statistics:

Special Teams Tackles - 2: 2020 (2)

Milestones:

NFL Debut: vs. Chi. (9/28/17)

PEPPER'S TRANSACTIONS

Originally signed a Reserve/Future contract with GB on 1/27/17...Waived by GB on 5/8/17...Signed a one—year deal with Bal. on 8/28/17...Waived by Bal. on 9/1/17...Signed a one—year deal with GB on 9/25/17...Placed on the Injured Reserve List on 11/3/17...Signed a two—year deal with NYG on 12/31/18...Waived by NYG on 8/31/19...Signed a two—year deal with Mia. on 9/2/19...Waived by Mia. on 4/26/20...Signed a one—year deal with SF on 9/30/20...Placed on the Reserve/COVID—19 List on 12/28/20...Signed a two—year extension through 2022 with SF on 2/4/21.





2020 (SAN FRANCISCO)

• Appeared in 12 games as the team's long snapper.

2019 (MIAMI)

• Served as the team's longsnapper for all 16 games.

2017 (GREEN BAY)

- Appeared in 4 games before being placed on the Injured Reserve List on 11/3.
- Made NFL debut vs. Chi. (9/28).

COLLEGE

Appeared in all 54 games at LS in four seasons (2012-15) at Michigan State, recording 10 special teams tackles. Appeared in all 13 games as a senior in 2015 and recorded 3 special teams tackles. As a junior in 2014, played in all 14 games, registering 2 special teams tackles. Appeared in all 13 games as a sophomore in 2013, adding 1 special teams tackle. Appeared in all 13 games as a freshman in 2012 and recorded 4 special teams tackles.

PERSONAL

- Attended Saline (MI) HS, where he served as the team's LS.
- · Majored in media and information at Michigan State.
- · Son of Cam and Donna Pepper.
- Born Taybor Pepper (5/28/94) in Saline, MI.

INJURY REPORT

2017: Placed on the Injured Reserve List on 11/3 with a foot injury.







MyCOLE PRUITT





6-2 × 245 × UCLA

3.24.92 × KIRKWOOD, MO × 6TH YEAR × ACQUIRED FA IN '21

GOLDMINE

- During the 2020 offseason, during the peak of the COVID-19 pandemic, NFL players such as Pruitt went to great lengths in an effort to stay in shape for the season. Luckily for Pruitt, he turned to his sister, Joelle, for help. Joelle is a fitness trainer who was able to put MyCole through at-home workouts in their makeshift gym. Said Pruitt, "I'm competing against myself. I want to be the best I can be and to do that I got to get out here every day and work, outwork what I did yesterday."
- Pruitt took part in fundraising efforts in 2020 as all Titans tight ends scoring a touchdown pledged a donation to "The 100." The 100 is a non-profit organization providing resources "to further the academic and social development of black male students in Nashville and surrounding Middle Tennessee."

PRUITT'S GOLDEN NUGGETS

First name is pronounced my-COLE.

Attended Kirkwood (M0) HS, the same as former NFL WR Jeremy Maclin. In addition to football, played on the basketball and volleyball teams.





P	R	U	1	Ì	,	S	C	4	ŀ	1:]]	Ŀ	S	1	4	1	ì	-	Ĺ	Ĺ	C	S	

										R	USHING		
YEAR	TEAM	<u>GP</u>	<u>GS</u>	NO.	<u>YDS</u>	AVG	<u>LG</u>	<u>TD</u>	ATT	YDS	AVG	<u>LG</u>	<u>TD</u>
2015	MIN	16	3	10	89	8.9	32	0	0	0	-	-	0
2016	MIN/CHI	4	0	2	13	6.5	7	0	0	0	_	_	0
2017	HOU	1	0	0	0	-	-	0	0	0	-	-	0
2018	HOU/TEN	15	1	9	102	11.3	27	1	0	0	_	_	0
2019	TEN	16	10	6	90	15.0	42	1	0	0	-	-	0
2020	TEN	11	4	5	49	9.8	22t	2	0	0	_	_	0
TOTALS		63	18	32	343	10.7	42	4	0	0	_	_	0

PLAYOFFS

					R	ECEIVING				R	USHING		
YEAR	TEAM	<u>GP</u>	<u>GS</u>	NO NO	YDS	AVG	<u>LG</u>	<u>TD</u>	ATT	YDS	AVG	<u>LG</u>	<u>TD</u>
2015	MIN	1	1	2	22	11.0	18	0	0	0	-	-	0
2019	TEN	3	1	4	28	7.0	15	0	0	0	_	_	0
2020	TEN	1	0	0	0	-	_	0	0	0	-	_	0
TOTALS		5	2	6	50	8.3	18	0	0	0	_	_	0

Additional Statistics:

Special Teams Tackles – 5: 2015 (1); 2016 (1); 2018 (1); 2019 (2)

Fumble Recoveries – 1: 2020 (1)

Fumble Recoveries for a TD - 1: 2020 (1)

Kick Returns – 1: 2015 (1) Kick Return Yards - 12: 2015 (12)

Milestones:

NFL Debut: at SF (9/14/15); First Start: at Oak. (11/15/15); First Reception: Regular Season - at Det. (10/25/15 - 13-yd. pass from QB Teddy Bridgewater); Postseason – vs. Sea. (1/10/16 – 18-yd. pass from QB Teddy Bridgewater); First TD Reception: Regular Season – vs. Was. (11/22/18 – 2-yd. TD pass from QB Blaine Gabbert)

PRUITT'S CAREER HIGHS

Receptions: Regular Season – 2 (8 times) Last at Min. (9/27/20);

Postseason -2 (2 times) Last at NE (1/4/20)

Receiving Yards: Regular Season – 42 at Oak. (12/8/19); Postseason – 22

vs. Sea. (1/10/16)

Long Reception: Regular Season – 42 at Oak. (12/8/19); Postseason – 18

vs. Sea. (1/10/16)

TD Receptions: Regular Season – 1 (4 times) Last vs. Cle. (12/6/20)

Kickoff Returns: Regular Season – 1 at Oak. (11/15/15) **Kickoff Return Yards:** Regular Season – 12 at Oak. (11/15/15) **Long Kickoff Return:** Regular Season – 12 at Oak. (11/15/15)

PRUITT'S TRANSACTIONS

Originally a 5th-round (143rd overall) draft choice by Min. in 2015...Waived by Min. on 11/8/16...Signed to Min. practice squad on 11/10/16...Signed a two-year deal with Chi. on 12/13/16...Waived by Chi. on 9/2/17...Signed to Buf. practice squad on 9/4/17...Released by Buf. on 9/14/17...Signed to Hou. practice squad on 9/16/17...Promoted to Hou. active roster on 12/5/17...Placed on the Injured Reserve List on 12/19/17...Waived by Hou. on 9/2/18...Signed to Hou. practice squad on 9/4/18...Signed a one-year deal with Ten. on 9/10/18...Re-signed with Ten. on a one-year deal on 3/24/20...Placed on the Reserve/COVID-19 List on 10/8/20...Activated from the Reserve/COVID-19 List on 10/20/20...Signed a one-year deal with SF on 6/2/21.







2020 (TENNESSEE)

- Appeared in 11 games (4 starts) and registered 5 recepts. for 49 yds. and 2 TDs. Also saw action in 1 postseason contest.
- Caught a 22-yd. TD recept. vs. Cle. (12/6), marking his 2nd TD of the season.

2019 (TENNESSEE)

- Appeared in 16 games (10 starts) and registered 6 recepts. for 90 yds. and 1 TD. Also saw action in 3 postseason contests (1 start) and added 4 recepts. for 28 yds.
- Finished with 2 recepts. for 13 yds. and 1 TD at Hou. (12/29).

2018 (HOUSTON/TENNESSEE)

- · Originally signed to Hou. practice squad on 9/4 and was later signed to Ten. active roster on 9/10. Went on to appear in 15 games (1 start) and finish with 9 recepts. for 102 yds. and 1 TD.
- Made Ten. debut vs. Hou. (9/16).
- Registered 2 recepts. for 29 yds. and 1 TD in his only start of the season vs. Was. (12/22).

2017 (HOUSTON)

Spent the majority of the season on the team's practice squad. Promoted to the active roster on 12/5 and appeared in 1 game.

2016 (MINNESOTA/CHICAGO)

- Appeared in 2 games with Min. and added 1 recept. for 7 yds. prior to being waived by the team on 11/8. Signed to Min. practice squad on 11/10.
- Signed to Chi. active roster on 12/13 and appeared in the final 2 games of the season and added 1 recept. for 6 yds.

2015 (MINNESOTA)

- · Appeared in all 16 games (2 starts) and registered 10 recepts. for 89 yds. as a rookie. Also saw action in 1 postseason contest, adding 2 recepts. for 22 yds.
- Made NFL debut at SF (9/14).

W/L

Opp

Date

Jan 10

TOTALS

P/S

1/0

1/0

Rec

2

2

Yds

22

22

- Caught a 13-yd. recept. for the first of his career at Det. (10/25).
- Registered 2 recepts. for 15 yds. in his first career start at Oak. (11/15).
- Made postseason debut vs. Sea. (1/10/16 NFC-WC), finishing with 2 recepts. for 22 yds.

Appeared in 44 games (41 starts) in five years (2010-14) at Southern Illinois and finished his career as the Missouri Valley Football Conference's all-time leader in career recepts. (211), rec. yds. (2,601) and rec. TDs (25) among TEs. As a senior in 2014, named First-Team All-American by the Associated Press and First-Team All-MVFC after finishing with 81 recepts. for 861 yds. and 13 TDs. In 2013, started 10 games and finished with 48 recepts. for 601 yds. and 5 TDs. As a sophomore in 2012, started all 11 games and led the team with 49 recepts., 577 yds. and 4 TDs. As a redshirt freshman in 2011, started 8 games and led the team in recepts. (43), rec. yds. (562) and TDs (3). Redshirted in 2010.

PERSONAL

- · Attended Kirkwood (MO) HS, where he played both TE and DE and was named all-conference 3 times at DE and as a senior at TE.
- As a senior, caught 30 passes for 397 yds. and 6 TDs and posted 50 tackles, 14 TFLs and 6.0 sacks.
- · Graduated from Southern Illinois with a degree in industrial technology.
- Son of Colette Bonds and Carlos Pruitt.
- Born MyCole Pruitt (3/24/92) in South Bend, IN.

INJURY REPORT

2016: Inactive 3 games [at Ten. (9/11), vs. GB (9/18) and at Car. (9/25)] with an ankle injury. Inactive at Phi. (10/23) with a knee/ankle injury.

2017: Inactive at Jax. (12/17) and later placed on the Injured Reserve List on 12/19 with a calf injury.

2020: Inactive vs. Ind. (11/12) with a knee/ankle injury. Inactive 2 games [at Bal. (11/22) and at Ind. (11/29)] with a knee injury.

PRUITT'S GAME-BY-GAME

2015 (Mir	2015 (Minnesota) Date Onn W/L P/S Rec. Yds. Avg. Lg. TD													
Date	Орр	W/L	P/S	Rec	Yds	Avg	Lg	TD						
Sep 14	at SF	L	1/0	0	0	-	_	0						
Sep 20	Det	W	1/0	0	0	_	_	0						
Sep 27	SD	W	1/0	0	0	-	_	0						
Oct 4	at Den	L	1/0	0	0	-	_	0						
Oct 18	KC	W	1/0	0	0	-	_	0						
Oct 25	at Det	W	1/0	1	13	13.0	13	0						
Nov 1	at Chi	W	1/0	2	15	7.5	9	0						
Nov 8	StL	W	1/0	1	6	6.0	6	0						
Nov 15	at Oak	W	1/1	2	7	3.5	4	0						
Nov 22	GB	L	1/0	1	8	8.0	8	0						
Nov 29	at Atl	W	1/0	0	0	-	_	0						
Dec 6	Sea	L	1/0	1	4	4.0	4	0						
Dec 10	at Arz	L	1/0	2	36	18.0	32	0						
Dec 20	Chi	W	1/1	0	0	-	_	0						
Dec 27	NYG	W	1/1	0	0	_	_	0						
Jan 3	at GB	W	1/0	0	0	-	_	0						
TOTALS			16/2	10	89	8.9	32	0						
2015 Pos	tseason	(Minr	nesota)											

Date `	Орр	W/L	P/S	Rec	Yds	Avg	Lg	TD				
				WIT	H MIN							
Sep 11	at Ten	W	_	11	NACTIVE (Ankle)	_	_	_				
Sep 18	GB	W	_	11	NACTIVE (Ankle)	_	_	_				
Sep 25	at Car	W	_	11	NACTIVE (Ankle)	_	_	_				
Oct 3	NYG	W	1/0	1	7	7.0	7	0				
Oct 9	Hou	W	1/0	0	0	_	_	0				
Oct 23	at Phi	L	_	INA	CTIVE (Knee/Anl	(le)–	_	_				
Oct 31	at Chi	L	_	_	INACTIVE	_	_	_				
Nov 6	Det	L	_	_	INACTIVE	_	_	_				
WAIVED BY MIN ON 11/8												
SIGNED TO MIN PRACTICE SQUAD ON 11/10												
Nov 13	at Was	L	_	Pl	RACTICE SQUAD	_	_	_				
Nov 20	Arz	W	_	Pl	RACTICE SQUAD	_	_	_				
Nov 24	at Det	L	_	PI	RACTICE SQUAD	_	_	_				
Dec 1	Dal	L	_	Pl	RACTICE SQUAD	_	_	_				
Dec 11	at Jax	W	_	Pl	RACTICE SQUAD	_	_	_				
		SIG	NED TO	CHI A	CTIVE ROSTER	ON 12/	13					
Dec 18	GB	L	_	_	INACTIVE	_	_	_				
Dec 24	Was	L	1/0	0	0	_	_	0				
Jan 1	at Min	L	1/0	1	6	6.0	6	0				
TOTALS			4/0	2	13	6.5	7	0				

11.0 2021 MEDIA GUIDE

Avg

11.0

Lg

18

18

0

SAN FRANCISCO 49ERS



- x x x x x

PRUITT'S GAME-BY-GAME

2017 (Houston)												
Date `	Opp [´]	W/L	P/S	Rec	Yds	Avg	Lg	TD				
		SIG	NED TO	O HOU P	RACTICE SQ	UAD ON 9	/16					
Sep 24	at NE	L	_	PR	ACTICE SQUA	رA –	_	_				
Oct 1	Ten	W	_	PR	ACTICE SQUA	۰D –	_	_				
Oct 8	KC	L	_	PR	ACTICE SQUA	رA –	_	_				
Oct 15	Cle	W	_	PR	ACTICE SQUA	νD –	_	_				
Oct 29	at Sea	L	_	PR	ACTICE SQUA	رA –	_	_				
Nov 5	Ind	L	_	PR	ACTICE SQUA	νD –	_	_				
Nov 12	at LAR	L	_	PR	ACTICE SQUA	D –	_	_				
Nov 19	Arz	W	_	PR	ACTICE SQUA	νD –	_	_				
Nov 27	at Bal	L	_	PR	ACTICE SQUA	νD –	_	_				
Dec 3	at Ten	L	_	PR	ACTICE SQUA	D –	_	_				
		PR	OMOTE	D TO HO	OU ACTIVE RO	OSTER ON	12/5					
Dec 10	SF	L	1/0	0	0	_	_	0				
Dec 17	at Jax	L	_	IN	IACTIVE (Calf)) –	_	_				
		PL	ACED 0	N INJUF	RED RESERVI	E (Calf) O	N 12/19					
TOTALS			1/0	0	0	-	-	0				

2018 (Houston/Tennessee)												
Date	Opp	W/L	P/S	Rec	Yds	Avg	Lg	TD				
		SI	GNED TO	O HOU P	RACTICE S	QUAD ON 9/4	4					
Sep 9	at NE	L	_	PR	ACTICE SQU	IAD –	_	_				
		SI	GNED TO	D TEN A	CTIVE ROST	TER ON 9/10						
Sep 16	Hou	W	1/0	0	0	_	_	0				
Sep 23	at Jax	W	1/0	0	0	_	_	0				
Sep 30	Phi	W	1/0	0	0	_	_	0				
Oct 7	at Buf	L	1/0	0	0	_	_	0				
Oct 14	Bal	L	1/0	0	0	_	_	0				
Oct 21	at LAC	L	1/0	0	0	_	_	0				
Nov 5	at Dal	W	1/0	0	0	_	_	0				
Nov 11	NE	W	1/0	0	0	_	_	0				
Nov 18	at Ind	L	1/0	1	19	19.0	19	0				
Nov 26	at Hou	L	1/0	1	13	13.0	13	0				
Dec 2	NYJ	W	1/0	1	4	4.0	4	0				
Dec 6	Jax	W	1/0	1	9	9.0	9	0				
Dec 16	at NYG	W	1/0	1	2	2.0	2	0				
Dec 22	Was	W	1/1	2	29	14.5	27	1				
Dec 30	Ind	L	1/0	2	26	13.0	17	0				
TOTALS			15/1	9	102	11.3	27	1				

2019 (Tennessee)												
Date `	Opp ´	W/L	P/S	Rec	Yds	Avg	Lg	TD				
Sep 8	at Cle	W	1/0	0	0	_	_	0				
Sep 15	Ind	L	1/1	0	0	_	_	0				
Sep 19	at Jax	L	1/0	0	0	_	_	0				
Sep 29	at Atl	W	1/0	0	0	_	_	0				
Oct 6	Buf	L	1/1	0	0	_	_	0				
Oct 13	at Den	L	1/1	0	0	-	_	0				
Oct 20	LAC	W	1/1	0	0	-	_	0				
Oct 27	TB	W	1/1	0	0	_	_	0				
Nov 3	at Car	L	1/1	0	0	-	_	0				
Nov 10	KC	W	1/1	0	0	_	_	0				
Nov 24	Jax	W	1/0	1	20	20.0	20	0				
Dec 1	at Ind	W	1/0	0	0	-	_	0				
Dec 8	at 0ak	W	1/1	1	42	42.0	42	0				
Dec 15	Hou	L	1/1	0	0	_	_	0				
Dec 22	NO	L	1/1	2	15	7.5	10	0				
Dec 29	at Hou	W	1/0	2	13	6.5	12	1_				
TOTALS			16/10	6	90	15.0	42	1				

Yds

4

15

9

28

2019 Postseason (Tennessee) Opp W/L

at Bal W

W

at NE

at KC

Date

Jan 4

Jan 11

<u>Jan 19</u>

TOTALS

P/S

1/0

1/1

1/0

3/1

Rec

2

1

4

2020 (Tennessee)													
Date `	Орр	W/L	P/S	Rec	Yds	Avg	Lg	TD					
Sep 14	at Den	W	1/1	1	1	1.0	1t	1					
Sep 20	Jax	W	1/0	0	0	_	_	0					
Sep 27	at Min	W	1/0	2	16	8.0	10	0					
		PL	ACED 0	N RESEI	RVE/COVID-1	9 ON 10	/8						
Oct 13	Buf	W	_	RESI	ERVE/COVID-1	19 –	_	_					
Oct 18	Hou	W	_	RESI	ERVE/COVID-1	19 –	_	_					
		AC	TIVATE	D FROM	RESERVE/CO	VID-19	ON 10/20						
Oct 25	Pit	L	1/1	0	0	_	_	0					
Nov 1	at Cin	L	1/1	0	0	_	-	0					
Nov 8	Chi	W	1/0	0	0	_	_	0					
Nov 12	Ind	L	_	INAC	CTIVE (Knee/An	ıkle)	_	_					
Nov 22	at Bal	W	_	IN.	ACTIVE (Knee)	_	_	_					
Nov 29	at Ind	W	_	IN.	ACTIVE (Knee)	_	_	_					
Dec 6	Cle	L	1/1	1	22	22.0	22t	1					
Dec 13	at Jax	W	1/0	0	0	_	_	0					
Dec 20	Det	W	1/0	1	10	10.0	10	0					
Dec 27	at GB	L	1/0	0	0	_	_	0					
Jan 3	at Hou	W	1/0	0	0			0					
TOTALS			11/4	5	49	9.8	22t	2					

2020 Pos	stseaso	n (Tenn	essee)					
Date	Opp	W/L	P/S	Rec	Yds	Avg	Lg	TD
Jan 10	Bal	L	1/0	0	0		_	0
TOTALS			1/0	0	0	-	_	0

TD

0

0

0

Lg

4

15

9

15

Avg

2.0

15.0

9.0

7.0







JOSH ROSEN





6-4 × 218 × UCLA

2.10.97 × MANHATTAN BEACH, CA × 3RD YEAR × FA IN '20

GOLDMINE

· Rosen began his athletic career at an early age, dominating the tennis circuit from the time he was six-yearsold. By that time, he was competing nationally and working with private instructors. At the age of 12, he was nationally ranked and peaked as the number two player in Southern California in the 12-and-under age bracket. When he entered middle school, however, Rosen's sights switched to the football field, and decided to stop playing tennis in order to develop his skills as a quarterback. Despite trading in his racket for a football, Rosen's early training would benefit him later on. "In tennis, there aren't four 280-pounders coming at you and



you don't have to throw the ball on target down the field," former UCLA coach Jim Mora said, "but in terms of lateral movement, being able to move up and back in the pocket, staying square with a wide base, I think all those things absolutely translate."

 In February of 2019, Rosen joined the nonprofit organization 4ocean and 600 volunteers in a community cleanup of Daytona Beach. Having grown up by the water, Rosen uses his platform to raise awareness of the growing pollution issues surrounding the nation's beaches. During the 2018 season, he wore upcycled plastic cleats made from recovered ocean plastic to bring awareness to the growing problem of marine debris.

ROSEN'S GOLDEN NUGGETS

- Comes from an athletic family as mother, Elizabeth, was captain of the lacrosse team and also played field hockey at Princeton. Older sister, Beatrice, was a two-time NCAA DIII National Team Tennis Champion at Emory University. Younger sister, Lydia, is currently a member of the rowing team at Princeton. At one point, Rosen's parents were also national gold medalists in ice dancing in the 1970s.
- Rosen's father, Charles, is a nationally renowned spine surgeon.
- Served as a youth football coach for four years while attending St. John Bosco (Bellflower, CA) HS.





ROSEN'S CAREER STATISTICS

	PASSING NO. 127 OND DOT NO. 12												RUSHING						
YEAR	TEAM	<u>GP</u>	<u>GS</u>	ATT	CMP	PCT	YDS	<u>TD</u>	INT	<u>LG</u>	<u>SK</u>	LST	RTG	<u>ATT</u>	YDS	AVG	<u>LG</u>	TD	
2018	ARZ	14	13	393	217	55.2	2,278	11	14	75t	45	320	66.7	23	138	6.0	33	0	
2019	MIIA	6	3	109	58	53.2	567	1	5	40	16	93	52.0	3	13	4.3	6	0	
2020	TB/SF	0	0	0	0	-	0	0	0	_	0	0	_	0	0	_	_	0	
TOTALS		20	16	502	275	54.8	2,845	12	19	75t	61	413	63.5	26	151	5.8	33	0	

Additional Statistics:

Fumbles-Lost - 11-5: 2018 (10-5); 2019 (1-0)

Fumble Recoveries - 7: 2018 (7)

Tackles - 1: 2018 (1)

Milestones:

NFL Debut: vs. Chi. (9/23/18); First Start: vs. Sea. (9/30/18); First Completion: Regular Season – vs. Chi. (9/23/18 – 9–yd. pass to TE Jermaine Gresham); First **Passing TD:** Regular Season – vs. Sea. (9/30/18 – 22–yd. pass to WR Chad Williams)

ROSEN'S CAREER HIGHS

Passes Attempted: 41 vs. Det. (12/9/18) **Completions:** 26 vs. Det. (12/9/18)

Completion Percentage: 70.8 vs. LAC (9/29/19)

Passing Yards: 252 vs. SF (10/28/18) Long Pass: 75t at SF (10/7/18)

QB Rating: 88.9 vs. LAC (9/29/18)

Passing Touchdowns: 3 vs. 0ak. (11/18/18)

Rushes: 4 vs. LAR (12/23/18) **Rushing Yards:** 49 vs. LAR (12/23/18) Long Rush: 33 at GB (12/2/18)

ROSEN'S TRANSACTIONS

Originally a 1st-round (10th overall) draft choice by Arz. in 2018...Traded to Mia. on 4/26/19...Waived by Mia. on 9/5/20...Signed to TB practice squad on 9/8/20... Signed a one-year deal with SF on 12/23/20...Signed a one-year extension through 2021 with SF on 2/8/21.





2019 (MIAMI)

- Appeared in 6 games (3 starts) and completed 58 of 109 atts. for 567 yds. and 1 TD for a QB rating of 52.0.
- Completed 17 of 24 passes for 180 yds. and 1 TD vs. LAC (9/29) for a career-high 70.8 comp. pct. and career-high 88.9 QB rating.

2018 (ARIZONA)

- Appeared in 14 games (13 starts) and completed 217 of 393 atts. for 2,278 yds. and 11 TDs for a QB rating of 66.7.
- In his NFL debut vs. Chi. (9/23), completed 4 of 7 atts. (57.1 pct.) for 36 yds.
- In his first career start vs. Sea. (9/30), completed 15 of 27 atts. (55.6 pct.) for 180 yds. and 1 TD for an 88.5 QB rating.
- Threw for a career-high 3 TDs vs. Oak. (11/18).

COLLEGE

Started 30 games in three seasons at UCLA (2015-17), where he completed 712 of 1,170 atts. (60.9 pct.) for 9,340 yds. and 59 TD. As a junior in 2017, started 11 games and completed 283 of 452 atts. for 3,756 yds. and 26 TDs. LEd the Pac-12 in passing yds. per game (341.5) and total offense (332.6 ypg). As a sophomore in 2016, started 6 games and completed 137 of 231 atts. for 1,915 yds. and 10 TDs. As a freshman in 2015, started 13 games and completed 292 of 487 atts. for 3,669 yds. and 23 TDs to go along with 37 carries for 16 yds. and 2 TDs on the ground. Named Pac-12 offensive freshman of the year. Set single-season school records for most consecutive pass atts. without an INT (245), most passing yds. by a true freshman (3,669) and most passing TDs by a true freshman (23).

PERSONAL

- Attended St. John Bosco (Bellflower, CA) HS, where completed 525 of 840 passes (63.0 pct.) for 8,473 yds. and 90 TDs.
- As a senior, he registered 199 passes for 3,186 yds. and 29 TDs and was named 1st team all-american, 1st team all-state and all-area Player of the Year.
- · Son of Charles Rosen and Elizabeth Lippincott.
- · Majored in economics at UCLA.
- Born Joshua Ballinger Lippincott Rosen (2/10/97) in Manhattan Beach, CA.

ROSEN'S GAME-BY-GAME

Only games Rosen has appeared in on offense are listed

2018 (A	rizona)															Total	Pct.
Date	Opp	W/L	P/S	Att	Cmp	Pct	Yds	TD	Int	Lg	Sk/Yds	Rtg	Rsh	Yds	TD	Net Yds.	Offense
Sep 23	Chi	L	1/0	7	4	57.1	36	0	1	10	1/7	31.5	1	12	0	41	18.6
Sep 30	Sea	L	1/1	27	15	55.6	180	1	0	31	1/9	88.5	2	13	0	184	70.0
0ct 7	at SF	W	1/1	25	10	40.0	170	1	0	75t	1/6	77.1	3	-3	0	161	73.2
Oct 14	at Min	L	1/1	31	21	67.7	240	0	1	40	4/32	77.4	0	0	0	208	77.6
Oct 18	Den	L	1/1	39	21	53.8	194	1	3	27	6/40	44.2	1	14	0	168	75.3
Oct 28	SF	W	1/1	40	23	57.5	252	2	1	37	3/19	82.5	2	12	0	245	76.3
Nov 11	at KC	L	1/1	39	22	56.4	208	1	2	24	5/42	58.5	1	-1	0	165	63.5
Nov 18	0ak	L	1/1	20	9	45.0	136	3	2	59t	1/8	67.9	1	0	0	128	45.4
Nov 25	at LAC	L	1/1	19	12	63.2	105	1	1	25t	2/18	73.4	2	-1	0	86	57.7
Dec 2	at GB	W	1/1	26	11	42.3	149	0	0	37	2/16	61.2	2	32	0	165	52.4
Dec 9	Det	L	1/1	41	26	63.4	240	0	1	19	3/22	69.2	2	3	0	221	79.2
Dec 16	at Atl	L	1/1	22	13	59.1	132	0	2	40	6/42	38.4	2	8	0	98	38.7
Dec 23	LAR	L	1/1	23	12	52.2	87	0	0	18	4/23	61.3	4	49	0	113	43.0
Dec 30	at Sea	L	1/1	34	18	52.9	149	1	0	24	6/36	74.3	0	0	0	113	57.1
TOTALS			14/13	393	217	55.2	2.278	11	14	75t	45/320	66.7	23	138	0	2.096	54.2

2019 (N	liami)															Total	Pct.
Date	Opp	W/L	P/S	Att	Cmp	Pct	Yds	TD	Int	Lg	Sk/Yds	Rtg	Rsh	Yds	TD	Net Yds.	Offense
Sep 8	Bal	L	1/0	3	1	33.3	5	0	1	5	1/6	2.8	0	0	0	-1	-0.5
Sep 15	NE	L	1/0	18	7	38.9	97	0	1	24	3/21	33.8	0	0	0	76	41.3
Sep 22	at Dal	L	1/1	39	18	46.2	200	0	0	40	3/18	61.9	3	13	0	195	68.9
Sep 29	LAC	L	1/1	24	17	70.8	180	1	1	34t	4/18	88.9	0	0	0	162	69.5
Oct 13	Was	L	1/1	25	15	60.0	85	0	2	16	5/30	32.9	0	0	0	55	20.3
Nov 10	at Ind	W	1/0	0	0	_	0	0	0	_	0/0	0.0	0	0	0	0	0.0
TOTALS			6/3	109	58	53.2	567	1	5	40	16/93	52.0	3	13	0	487	9.8





DEEBO SAMUEL





6-0 × 215 × SOUTH CAROLINA

1.15.96 * INMAN, SC * 3RD YEAR * ACQUIRED D-2 IN '19

CAREER HIGHLIGHTS

 Finished the 2019 season with 802 rec. yds., which is 2nd all-time for most receiving yards by a rookie in franchise history.

	MOST REC. YDS. IN A SINGLE SEASON BY A ROOKIE, FRANCHISE HISTORY										
	<u>Player</u>	<u>Year</u>	<u>Yds.</u>								
1.	Jerry Rice	1985	927								
2.	Deebo Samuel	2019	802								
3.	Brandon Aiyuk	2020	748								
4.	Gene Washington	1969	711								
5.	Dave Parks	1964	703								

 His 57 recepts. in 2019 are 3rd all-time for most recepts. by a rookie in franchise history.

MOST RECEPTS. IN A SINGLE SEASON BY A ROOKIE, FRANCHISE HISTORY **Player Year** Recepts. Earl Cooper (RB) 1980 83 Brandon Aiyuk 2020 60 3. **Deebo Samuel** 2019 57 Gene Washington 1969 51 1985 49 Jerry Rice

 Registered 3 games with 100-or-more rec. yds. during the 2019 season. According to the Elias Sports Bureau, his 3 games with 100-or-more rec. yds. are the most in a single season by a rookie in franchise history.

MO		GAMES IN A SING FRANCHISE HIS													
	<u>Player</u> <u>Year</u> <u>Games</u>														
1.	Deebo Samuel	2019	3												
2t.	Brandon Aiyuk	2020	2												
	Jerry Rice	1985	2												
	Dave Parks	1964	2												
		<u> </u>													

 According to the Elias Sports Bureau, he became the first WR in franchise history to have 3-or-more rushing TDs in a single season. He is the first WR to have 3-or-more rushing TDs in a single season in the NFL since 2016 (WR Tyreek Hill, KC - 3 rushing TDs & WR Ty Montgomery, GB - 3 rushing TDs).

SAMUEL'S GOLDEN NUGGETS

His father, Galen, gave him the nickname "Deebo" after the notorious bully in the 1995 movie *Friday* because he was always taking things away from people as a toddler. In high school, his stepmother, Precious Martin, gave him another nickname, "Sweet Feet," due to his speed.

🧼 Lists his favorite player growing up as Reggie Bush.



GOLDMINE

- Samuel, a South Carolina native, knew he wanted to stay close to home when he went to college. Growing up with eight siblings, family has been a staple in his life. Step-mom, Precious Martin, noted that Deebo and his siblings were always hanging out at the house and encouraging each other to accomplish their goals. One of her goals was to finally get her college degree after struggling in college during her youth. Deebo, like with the other members of his family, was there to support her, often helping her with her homework. "Deebo used to help me a lot with my math courses, he's real good in math," said Martin. "They've seen me working hard as far as working and working hard at school, a lot of sacrifices I had to make and a lot of things I had to miss out with them. I think that plays a major part in my children wanting to further their education." Her goal was accomplished when both she and Deebo graduated from college.
- A retail management major at South Carolina, Samuel is passionate about fashion and his appearances in front of the camera. His fashion flair became something he was known for during his time in Columbia, usually with help from his stepmom, Precious. Martin and Samuel would often video chat while he was away from home so she could help pick out his outfits. "I love it. It makes me feel like he needs me," she said. "I can't get enough of it. I don't know if he does it more for me or more for him." Samuel was even referred to as the best dressed player at SEC Media Day. When asked about Samuel's style, a former coach remarked that his style doesn't always coincide with his personality. "Coming through here he'd always be dressed to the max. It's surprising knowing how humble he is and soft-spoken he is, but it's almost like his clothing is his alter-ego," said Steven Fusaro, who coached Deebo during his time at Chapman High. Following his football career, Samuel hopes to start his own clothing line





						•									
					SAMUEL	'S CARE	ER ST	ATISTIC:	5						
					R	ECEIVING				R	RUSHING				
YEAR	TEAM	<u>GP</u>	GS	<u>NO</u>	<u>YDS</u>	<u>AVG</u>	<u>LG</u>	<u>TD</u>	ATT	YDS	<u>AVG</u>	<u>LG</u>	<u>TD</u>		
2019	SF	15	11	57	802	14.1	42t	3	14	159	11.4	31	3		
2020	SF	7	5	33	391	11.8	17	1	7	17	2.4	10	0		
TOTALS		22	16	90	1193	13.3	42t	4	21	176	11.4	31	3		
PLAYOFF	S														
					R	ECEIVING				R	USHING				
YEAR	TEAM	<u>GP</u>	<u>GS</u>	<u>NO</u>	YDS	<u>AVG</u>	<u>LG</u>	<u>TD</u>	ATT	YDS	<u>AVG</u>	<u>LG</u>	TD		
2019	SF	3	3	10	127	12.7	30	0	6	102	17.0	32	0		
TOTALS		3	3	10	127	12 7	30	0	6	102	17.0	32	0		

Additional Statistics:

Fumbles-Lost - 2-1: 2019 (2-1)

Tackles – Regular Season – 1: 2019 (1) **Postseason – 1:** 2019 (1)

Fumble Recoveries – 1: 2019 (1)

Tackles - 1: 2020 (1)

Milestones:

NFL Debut: at TB (9/8/19); **First Start:** at TB (9/8/19); **First Reception:** Regular Season — at TB (9/8/19 — 14—yd. pass from QB Jimmy Garoppolo); Postseason — vs. Min. (1/11/20 — 10—yd. pass from QB Jimmy Garoppolo); **First TD Reception:** Regular Season — at Cin. (9/15/19 — 3—yd. pass from QB Jimmy Garoppolo); **First Rushing TD:** Regular Season — vs. Car. (10/27/19 — 20—yds.); **100—yd. Games:** Regular Season — 4, Last at LAR (11/29/20 — 133—yds.)

	SAMUEL'S CAREER 100-YARD RECEIVING GAMES (4)													
Date	Орр	Rec	Yds	Avg	TD	Date	Орр	Rec	Yds	Avg	TD			
11/11/19	vs. Sea.	8	112	14.0	0	12/29/19	at Sea.	5	102	20.4	0			
11/17/19	vs. Arz.	8	134	16.8	0	11/29/20	at LAR	11	133	12.1	0			

SAMUEL'S CAREER HIGHS

Receptions: Regular Season – 11 at LAR (11/29/20); Postseason – 5 at KC (2/2/20)

Receiving Yards: Regular Season – 134 vs. Arz. (11/17/19); Postseason – 46 vs. GB (1/19/20)

Long Reception: Regular Season — 42t vs. GB (11/24/19); Postseason — 30 vs. GB (1/19/20)

TD Receptions: Regular Season -1 (4 times) Last vs. LAR (10/18/20) **Rushes:** Regular Season -3 vs. LAR (12/21/19); Postseason -3 at KC (2/2/20)

Rushing Yards: Regular Season – 33 (2 times) Last at Sea. (12/29/19); Postseason – 53 at KC (2/2/20)

Rushing Touchdowns: Regular Season -1 (3 times) Last at Sea. (12/29/19)

Long Rush: Regular Season - 31 at N0 (12/8/19); Postseason - 32 (2 times) Last at KC (2/2/20)

SAMUEL'S TRANSACTIONS

Originally a 2nd—round (36th overall) draft choice by SF in 2019...Placed on the Active/Non—Football Injury List on 7/28/20...Activated from the Active/Non—Football Injury List on 9/5/20...Placed on the Injured Reserve List on 9/12/20...Activated from the Injured Reserve List on 10/3...Placed on the Reserve/COVID—19 List on 11/4/20...Activated from the Reserve/COVID—19 List on 11/6/20.

327



2020

- Appeared in 7 games (5 starts) and recorded 33 recepts. for 391 yds. and 1 TD.
- Found the endzone on the first drive of the game vs. LAR (10/18), his 1st TD of the season and 4th rec. TD of his career. Finished the game with 6 recepts. for 66 yds. and 1 TD.
- Finished the game at LAR (11/29) with a career-high 11 recepts. for 133 yds., marking his 1st 100-yd. game of the season and 4th of his career.

2019

- Played in 15 games (11 starts) and registered 57 recepts. for 802 yds. and 3 TDs as a rookie. Also added 14 carries for 159 yds. and 3 TDs. Also started all 3 postseason games and had 10 recepts. for 127 yds. as well as 6 carries for 102 yds.
- With 802 rec. yds. in the 2019 season, he became 2nd all-time for most receiving yards by a rookie in franchise history.
- His 57 recepts. finished 2nd all-time for most recepts. by a rookie in franchise history.
- Connected with QB Jimmy Garoppolo on a 2-pt. conversion at TB (9/8).
- His first career TD recept. came on a 3-yd. pass from QB Jimmy Garoppolo at Cin. (9/15). Finished the game with 5 recepts. for 87 yds. and 1 TD.
- Registered a 20-yd. TD run vs. Car. (10/27), the 1st rushing TD of his career. He also added 3 recepts. for 19 yds.
- Recorded 8 recepts. for a then career-high 112 yds. vs. Sea. (11/11). It
 marked his first career 100-yd. game and the first 100-yd. receiving game by a 49ers rookie since WR Dante Pettis registered 5
 recepts. for 129 yds. and 2 TDs at Sea. (12/2/18). His 8 recepts. are
 tied for the 4th-most by a rookie in a game in franchise history.
- Hauled in 8 recepts. for a career-high 134 yds. vs. Arz. (11/17). Along with his 8 recepts. for 112 yds. the week prior vs. Sea. (11/11), he became the first rookie in franchise history to register at least 8 recepts. and 100 rec. yds. in consecutive games. The last rookie in the NFL to accomplish the feat was WR Odell Beckham Jr. in 4 consecutive weeks from 12/7/14 through 12/28/14.
- His 134 rec. yds. versus the Cardinals were the most by a 49ers rookie since WR Dante Pettis registered 129 rec. yds. at Sea. (12/2/18), and ranks 3rd in franchise history.

		. YDS. IN A SIN IE, FRANCHIS		
	<u>Player</u>	<u>Date</u>	<u>Орр.</u>	<u>Yds.</u>
1.	Jerry Rice	12/9/85	vs. LAR	241
2.	Dave Parks	10/25/64	vs. Min.	146
3.	Deebo Samuel	11/17/19	vs. Arz.	134
4.	Aaron Thomas	11/19/61	vs. Chi.	131
5.	Dante Pettis	12/2/18	at Sea.	129

- Registered 2 recepts. for 50 yds. and 1 TD vs. GB (11/24). His 42-yd. TD recept. was the longest recept. of his career.
- Recorded 2 recepts. for 41 yds. and 1 TD at Bal. (12/1). Including his TD recept. vs. GB (11/24), registered one TD recept. in consecutive games for the first time in his career.
- Recorded his 2nd rushing TD of the season on a 19-yd. TD run vs. LAR (12/21).

2019 (CONTINUED)

- Registered 5 recepts. for 102 yds. and had 2 carries for 33 yds. and 1 TD at Sea. (12/29). Registered 3 games with 100-or-more rec. yds. this season. According to the Elias Sports Bureau, his 3 games with 100-or-more rec. yds. are the most in a single season by a rookie in franchise history. According to the Elias Sports Bureau, he became the first WR in franchise history to have 3-or-more rushing TDs in a single season. He is the first WR to have 3-or-more rushing TDs in a single season in the NFL since 2016 (WR Tyreek Hill, KC 3 rushing TDs).
- Registered 5 recepts. for 39 yds. to go along with 3 carries for 53 yds. at KC (2/2/20 SB). His 53 rushing yds. were the most by a WR in a Super Bowl while his 32-yd. run is the longest run by a WR in a Super Bowl.

COLLEGE

Appeared in 30 games (27 starts) in five years at South Carolina (2014-18) and registered 148 recepts. for 2,076 yds. and 16 TDs. As a kick returner, recorded 42 returns for 1,219 yds. (29.0 avg.) and 4 TDs. Also, notched 25 rushing attempts for 154 yds. and 7 rushing TDs and converted both passing attempts in his career for TDs. As a senior in 2018, earned First-Team All-SEC honors after hauling in 62 recepts. for 882 yds. and 11 TDs in 12 games (11 starts). Also added 23 KORs for 570 yds. (24.8 avg.) and 1 TD, earning Second-Team All-America honors by the Football Writers Association of America. Started all 3 games he appeared in 2017 and recorded 15 recepts. for 250 yds. and 3 TDs. As a sophomore in 2016, started all 10 games in which he appeared in and tallied 59 recepts. for 783 yds. and 1 TD, while adding 15 carries for 98 yds. and 6 TDs. Appeared in 5 games (3 starts) as a redshirt freshman and had 12 recepts. for 161 yds. and 1 TD. Redshirted as a freshman in 2014.

PERSONAL

- Attended Chapman (Inman, SC) HS where he set the school record with 53 career TDs.
- As a senior in 2013, finished with 61 recepts. for 1,184 yds. and 15 TDs, while also registering 837 yds. and 13 TDs on the ground.
- · Graduated with a degree in retail management.
- Born Tyshun Raequan Samuel (1/15/96) in Inman, SC.

INJURY REPORT

2019: Inactive at Was. (10/20) with a groin injury.

2020: Placed on the Injured Reserve List on 9/12 with a foot injury. Inactive 5 games [at Sea. (11/1), at NO (11/15)], at Dal. (12/20), at Arz. (12/26) and vs. Sea. (1/3/21)] with a hamstring injury.





SAMUEL'S GAME-BY-GAME

2019								
Date	Орр	W/L	P/S	Rec	Yds	Avg	Lg	TD
Sep 8	at TB	W	1/1	3	17	5.7	14	0
Sep 15	at Cin	W	1/1	5	86	17.2	39	1
Sep 22	Pit	W	1/0	3	44	14.7	20	0
Oct 7	Cle	W	1/0	1	3	3.0	3	0
Oct 13	at LAR	W	1/0	3	18	6.0	14	0
Oct 20	at Was	W	-	- II	NACTIVE (Groin)	_	_	_
Oct 27	Car	W	1/1	3	19	6.3	9	0
Oct 31	at Arz	W	1/1	4	40	10.0	17	0
Nov 11	Sea	L	1/1	8	112	14.0	30	0
Nov 17	Arz	W	1/1	8	134	16.8	26	0
Nov 24	GB	W	1/0	2	50	25.0	42t	1
Dec 1	at Bal	L	1/1	2	41	20.5	33t	1
Dec 8	at NO	W	1/1	5	76	15.2	25	0
Dec 15	Atl	L	1/1	1	29	29.0	29	0
Dec 21	LAR	W	1/1	4	31	7.8	18	0
Dec 29	at Sea	W	1/1	5	102	20.4	30	0_
TOTALS			15/11	57	802	14.1	42t	3
0010 Dee								
2019 Pos			D/C	Doo	Vda	A	1	TD
<u>Date</u>	Opp	W/L	P/S	Rec	Yds	Avg	<u>Lg</u>	<u>TD</u>
Jan 11	Min	W	1/1	3	42	14.0	18	0
Jan 19	GB	W	1/1	2	46	23.0	30	0
Feb 2 TOTALS	at KC	L_	1/1 3/3	5 10	39 127	7.8 12.7	16 30	
IUIALS			3/3	10	141	12.1	30	U

2020								
<u>Date</u>	Орр	W/L	P/S	Rec	Yds	Avg	Lg	TD
		PL	ACED 0	N INJUR	ED RESER	VE (Foot) Of	l 9/12	
Sep 13	Arz	_	-IN.	Jured Re	SERVE (Foo	ot) –	_	_
Sep 20	at NYJ	_	-IN.	JURED RE	SERVE (Foo	ot) –	_	_
Sep 27	at NYG	_	-IN.	Jured Re	SERVE (Foo	ot) –	_	_
		AC	TIVATE	D FROM	INJURED F	RESERVE ON	10/3	
Oct 4	Phi	L	1/0	3	35	11.7	17	0
Oct 11	Mia	L	1/1	2	19	9.5	15	0
Oct 18	LAR	W	1/1	6	66	11.0	35	1
Oct 25	at NE	W	1/1	5	65	13.0	23	0
Nov 1	at Sea	L	_	-INA	CTIVE (Ham	string)–	_	_
		PL	ACED 0	N RESEF	RVE/COVID	-19 ON 11/	4	
Nov 5	GB	L	_	-RES	ERVE/COVII	D-19-	_	_
		AC	TIVATE	D FROM	RESERVE/	COVID-19 C	N 11/6	
Nov 15	at NO	L	_	-INA	CTIVE (Ham	string)–	_	_
Nov 29	at LAR	W	1/1	11	133	12.1	33	0
Dec 7	Buf	L	1/0	6	73	12.2	23	0
Dec 13	Was	L	1/1	0	0	_	_	0
Dec 20	at Dal	L	_	-INA	CTIVE (Ham	string)–	_	_
Dec 26	at Arz	W	_	-INA	CTIVE (Ham	string)-	_	_
Jan 3	Sea	L		-INA	CTIVE (Ham	string)-		_
TOTALS			7/5	33	391	11.8	35	1





MOHAMED SANU SR.





6-2 × 210 × RUTGERS

8.22.89 * SOUTH BRUNSWICK, NJ * 10TH YEAR * ACQUIRED FA IN '21

GOLDMINE

Sanu's mother, Aminata Koroma, left her West African home of Sierra Leone in 1975, seeking a better life in New Jersey, away from the civil war that plagued the nation from 1991 to 2002. Koroma returned to Sierra Leone in the mid-1990s, bringing Mohamed and his sister, Jabbie, with her. After a few years, Sanu returned to New Jersey with Jabbie and her husband as Koroma stayed behind to run an orphanage in her hometown. "She is well known around there," said Sanu. "She wants to give back to those who are there. Not everyone is as for-



tunate as I am, as blessed as I am. She's trying to give everybody the same opportunity in life that I got." Sanu is appreciative of his mother's sacrifices, and works to return the favor in any way he can. "My mom is very humble, doesn't ask for much. Whatever she does, I'm there for her," said Sanu. "She's grateful for whatever I'm there for. She's just amazing, and proud of me for accomplishing my dreams and my goals."

NFL players had the opportunity to participate in the NFL's annual My Cause, My Cleats campaign during Week 14 of the 2019 season. Sanu and his teammates represented their respective causes with custom-designed cleats in an effort to raise awareness and funding. Sanu represented former Bengals teammate Devon Still's daughter, Leah, on his cleats with an illustration of her and the words "Still Strong" written across the



sides of his cleats to raise awareness for childhood cancer. During Sanu's time with the Cincinnati Bengals, Leah was battling Stage 4 neuroblastoma and celebrated being 5-years cancer free in 2020.

SANU'S GOLDEN NUGGETS

- Participated in football, basketball and track & field at South Brunswick (NJ) HS.
- Growing up, Sanu's favorite sport was soccer, due in part to his father, the late Samuel Sanu. "My dad actually played professional soccer back in West Africa. So, growing up that was my first love. I loved playing soccer."

GOLDMINE (CONTINUED)

 In July of 2019, Sanu hosted a football camp for local youth in his hometown of South Brunswick, NJ. The free camp was available to all boys and girls in grades 1-8 and included hands-on instruction and drills from Sanu and his fellow coaches and various souvenirs. Sanu has hosted the camp in previous years and enjoys being able to give back to the kids in his hometown. "I'm just out here to give them a good time, have some fun, and get out here and play a little bit."





DUCUING



	SANU'S CAREER STATISTICS												
					R	ECEIVING				R	USHING		
YEAR	TEAM	<u>GP</u>	GS	NO	<u>YDS</u>	<u>AVG</u>	<u>LG</u>	<u>TD</u>	ATT	<u>YDS</u>	<u>AVG</u>	<u>LG</u>	<u>TD</u>
2012	CIN	9	3	16	154	9.6	34	4	5	15	3.0	7	0
2013	CIN	16	14	47	455	9.7	32	2	4	16	4.0	9	0
2014	CIN	16	13	56	790	14.1	76t	5	7	51	7.3	26	0
2015	CIN	16	4	33	394	11.9	52	0	10	71	7.1	25	2
2016	ATL	15	15	59	653	11.1	59	4	1	5	5.0	5	0
2017	ATL	15	15	67	703	10.5	25	5	4	10	2.5	4	0
2018	ATL	16	16	66	838	12.7	44t	4	7	44	6.3	24	0
2019	ATL/NE	15	12	59	520	8.8	28	2	3	11	3.7	8	0
2020	SF/DET	10	4	17	187	11.0	21	1	1	3	3.0	3	0
TOTALS		128	96	420	4,694	11.2	76t	27	42	226	5.4	26	2

PLAYOFFS

					H	RECEIVING				K	DSHING		
YEAR	TEAM	<u>GP</u>	GS	NO NO	YDS	<u>AVG</u>	<u>LG</u>	<u>TD</u>	ATT	YDS	AVG	<u>LG</u>	TD
2013	CIN	1	1	1	13	13.0	13	0	0	0	-	-	0
2014	CIN	1	1	3	31	10.3	11	0	0	0	_	_	0
2015	CIN	1	0	3	17	5.7	8	0	0	0	-	-	0
2016	ATL	3	3	11	121	11.0	22	2	1	7	7.0	7	0
2017	ATL	2	2	7	125	17.9	52	0	0	0	-	_	0
2019	NE	1	1	1	11	11.0	11	0	0	0	_	_	0
TOTALS		9	8	26	318	12.2	52	2	1	7	7.0	7	0

DECEMBE

Additional Statistics:

Fumbles – Lost – 6–3: 2013 (1–1); 2015 (2–0); 2016 (1–1); 2018 (2–1)

Tackles - 10: 2013 (2); 2014 (2); 2015 (1); 2016 (1); 2017 (1); 2018 (1); 2019 (2) Postseason - 1: 2013 (1)

Fumble Recoveries - 3: 2014 (1); 2018 (1); 2019 (1)

Passing Attempts/Completions - 8/7: 2012 (1/1); 2013 (1/1); 2014 (3/3); 2017 (1/1); 2018 (2/1)

Passing TDs – 4: 2012 (1); 2014 (1); 2017 (1); 2018 (1)

Passing Yards - 233: 2012 (73); 2013 (25); 2014 (79); 2017 (51); 2018 (5)

Punt Returns – 10: 2019 (10) **Postseason – 1:** 2019 (1)

Punt Return Yards - 56: 2019 (56) Postseason - 23: 2019 (23)

Kickoff Returns - 2: 2015 (1); 2020 (1) Postseason - 1: 2016 (1)

Kickoff Return Yards - 17: 2015 (2); 2020 (15) Postseason - 9: 2016 (9)

Milestones:

NFL Debut: at Bal. (9/10/12); First Start: at Was. (9/23/12); First Reception: Regular Season – vs. Pit. (10/21/12 – 5-yd. pass from QB Andy Dalton); Postseason – vs. SD (1/5/14 – 13-yd. pass from QB Andy Dalton); First TD Reception: Regular Season – vs. NYG (11/11/12 – 10-yd. pass from QB Andy Dalton); Postseason – vs. Sea. (1/14/17 – 3-yd. pass from QB Matt Ryan); First Rushing TD: Regular Season – vs. Cle. (11/5/15 – 25-yds.); 100-yd. Games: Regular Season – 3, Last vs. Cin. (9/30/18 – 111-yds.); First Multi-TD Game: Regular Season – vs. Oak. (11/25/12 – 2 TDs); First Kickoff Return: Regular Season – at Arz. (11/22/15 – 2-yd. KOR); Postseason – vs. GB (1/22/17 – 9-yd. KOR); First Punt Return: Regular Season – vs. Ten. (9/29/19 – 2-yd. PR); Postseason – vs. Ten. (1/4/20 – 23-yd. PR)

SANU'S CAREER 100-YARD RECEIVING GAMES (3) Rec Yds Avg TD **Date** Rec Yds Avg TD **Date** 0pp 0pp 10/12/14 vs. Car. 10 120 12.0 1 9/30/18 vs. Cin. 6 111 18.5 0 10/26/14 vs. Arz. 5 125 25.0 0

SANU'S CAREER HIGHS

Receptions: Regular Season - 10 (2 times) Last at Bal. (11/3/19);

Postseason -5 vs. GB (1/22/17)

Receiving Yards: Regular Season – 125 vs. Bal. (10/26/14); Postseason – 75 at LAR (1/6/18)

Long Reception: Regular Season - 76t vs. Atl. (9/14/14); Postseason - 52 at LAR (1/6/18)

TD Receptions: Regular Season -2 vs. 0ak. (11/25/12); Postseason -1 (2 times) Last vs. GB (1/22/17)

Rushes: Regular Season – 3 vs. Min. (12/22/13); Postseason – 1 vs. GB (1/22/17)

Rushing Yards: Regular Season -29 at Car. (12/23/18); Postseason -7 vs. GB (1/22/17)

Long Rush: Regular Season - 26 vs. Bal. (10/26/14); Postseason - 7 vs. GB (1/22/17)

Rushing Touchdowns: Regular Season -1 (2 times) Last at Den. (12/28/15)

Passes Attempted: Regular Season – 1 (8 times) Last at TB (12/30/18)

Completions: Regular Season – 1 (7 times) Last at TB (12/30/18)

Passing Yards: Regular Season – 73 at Was. (9/23/12) **Long Pass:** Regular Season – 73t at Was. (9/23/12)

Passing Touchdowns: Regular Season - 1 (4 times) Last at TB (12/30/18) **Punt Returns:** Regular Season - 3 (2 times) Last vs. Buf. (12/21/19);

Postseason -1 vs. Ten. (1/4/20)

Punt Return Yards: Regular Season — 23 at Phi. (11/17/19); Postseason — 23 vs. Ten. (1/4/20)

Long Punt Return: Regular Season — 14 at Phi. (11/17/19); Postseason — 23 vs. Ten. (1/4/20)

Kick Returns: Regular Season – 1 at Arz. (11/22/15); Postseason – 1 vs. GB (1/22/17)

Kick Return Yards: Regular Season -2 at Arz. (11/22/15); Postseason -9 vs. GB (1/22/17)

Kick Return Long: Regular Season -2 at Arz. (11/22/15); Postseason -9 vs. GB (1/22/17)

SANU'S TRANSACTIONS

Originally the first of two 3rd—round (83rd overall) draft choices by Cin. in 2012...Placed on the Injured Reserve List on 12/4/12...Signed a five—year deal with Atl. on 3/11/16...Traded to NE on 10/22/19...Released by NE on 9/3/20...Signed a one—year deal with SF on 9/18/20...Released by SF on 10/6/20...Signed to Det. practice squad on 11/6/20...Activated from Det. practice squad on 11/23/20...Promoted to Det. active roster on 11/25/20...Signed a one—year deal with SF on 3/30/21.



2020 (SAN FRANCISCO/DETROIT)

 Saw action in 3 games with SF and added 1 recept. for 9 yds. prior to being released by the team on 10/6. Later signed to Det. practice squad on 11/6 and went on to appear in 7 games (4 starts) and register 16 recepts. for 178 yds. and 1 TD.

2019 (ATLANTA/NEW ENGLAND)

- Played in 15 games (12 starts) with Atlanta and New England and registered 59 recepts. for 520 yds. and 2 TDs. Started 1 postseason games and had 1 recept. for 11 yds.
- Recorded 5 recepts. for 42 yds. and 1 TD at Hou. (10/6).
- Registered a career-high 10 recepts. for 81 yds. and 1 TD at Bal. (11/3).

2018 (ATLANTA)

- Started all 16 games and registered 66 recepts. for a career-high 838 yds. and 4 TDs. Also added 7 carries for 44 yds.
- Notched 4 recepts. for 36 yds. and 1 TD vs. NO (9/23).
- Recorded 6 recepts. for 111 yds. vs. Cin. (9/30), the 3rd 100-yd. game of his career.
- Recorded 4 recepts. for 73 yds. and 1 TD at Pit. (10/7).
- Registered 2 recepts. for 46 yds. and 1 TD vs. TB (10/14), recording TDs in back-to-back games for the 1st time on the season and 5th time of his career.
- Registered 5 recepts. for 81 yds. and 1 TD at Car. (12/23).
- Found QB Matt Ryan for a 5-yd. TD pass at TB (12/30), the 4th passing TD of his career.

2017 (ATLANTA)

- Started all 15 games in which he appeared and recorded a careerhigh 67 recepts. for 703 yds. and 5 TDs. Also started 2 postseason games and had 7 recepts. for 125 yds.
- · Notched 4 recepts. for 28 yds. and 1 TD at Det. (9/24).
- Recorded 6 recepts. for 74 yds. and 1 TD at NYJ (10/29).
- Registered 3 recepts. for 23 yds. and 1 TD at Car. (11/5).
- Tallied 3 recepts. for 34 yds. and 1 TD at Sea. (11/20).
- Connected with WR Julio Jones for a 51-yd. TD pass vs. TB (11/26), the 3rd passing TD of his career.
- Recorded 6 recepts. for 83 yds. and 1 TD vs. NO (12/7).

2016 (ATLANTA)

- Started all 15 games in which he appeared and registered 59 recepts. for 653 yds. and 4 TDs. Also started all 3 postseason games and had 11 recepts. for 121 yds. and 2 TDs.
- Recorded 5 recepts. for 80 yds. and 1 TD vs. TB (9/11).
- Registered 5 recepts. for 47 yds. and 1 TD at Sea. (10/16).
- Notched 9 recepts. for 84 yds. and 1 TD vs. GB (10/30).
- Registered 4 recepts. for 44 yds. and 1 TD vs. Sea. (1/14/17 NFC-D).
- Tallied 5 recepts. for 52 yds. and 1 TD vs. GB (1/22/17 NFC-C).

2015 (CINCINNATI)

- Played in all 16 games (4 starts) and registered 33 recepts. for 394 yds. Also added 10 carries for 71 yds. and 2 TDs. Appeared in 1 postseason game and had 3 recepts. for 17 yds.
- Rushed for 25 yds. and 1 TD on 1 carry vs. Cle. (11/5), his 1st career rushing TD.
- Recorded 10 rushing yds. and 1 TD on 2 carries at Den. (12/28).

2014 (CINCINNATI)

- Appeared in all 16 games (13 starts) and registered 56 recepts. for 790 yds. and 5 TDs. Also added 7 carries for 51 yds. Started 1 postseason game and had 3 recepts. for 31 yds.
- Recorded 3 recepts. for 84 yds. and 1 TD vs. Atl. (9/14).
- Found QB Andy Dalton for an 18-yd. TD pass vs. Ten. (9/21), the 2nd passing TD of his career.
- Tallied 5 recepts. for 70 yds. and 1 TD at NE (10/5).
- Recorded 10 recepts. for 120 yds. and 1 TD vs. Car. (10/12), the 1st 100-yd. game of his career.
- Registered 5 recepts. for 125 yds. vs. Bal. (10/26), his 2nd 100-yd. game of the season.
- · Recorded 4 recepts. for 95 yds. and 1 TD vs. Jax. (11/2).

2013 (CINCINNATI)

- Played in all 16 games (14 starts) and registered 47 recepts. for 455 yds. and 2 TDs. Started 1 postseason game and recorded 1 recept. for 13 yds.
- Recorded 2 recepts. for 11 yds. and 1 TD vs. Cle. (11/17).
- Notched 4 recepts. for 35 yds. and 1 TD vs. Min. (12/22).

2012 (CINCINNATI)

- Played in 9 games (3 starts) and registered 16 recepts. for 154 yds. and 4 TDs as a rookie.
- Made NFL debut at Bal. (9/10).
- Connected with WR A.J. Green for a 73-yd. TD pass at Was. (9/23), the 1st passing TD of his career.
- Recorded 4 recepts. for 47 yds. and 1 TD vs. NYG (11/11), his 1st career TD
- Registered 2 recepts. for 22 yds. and 1 TD at KC (11/18), recording TDs in back-to-back games for the 1st time in his career.
- Recorded a season-high 5 recepts. for 29 yds. and 2 TDs vs. Oak. (11/25), his 1st multi-TD game.

COLLEGE

Appeared in 38 games (37 starts) in three seasons at Rutgers (2009-11) and registered 210 recepts. for 2,263 yds. and 12 TDs while adding 125 rushes for 653 yds. and 9 TDs. His 210 recepts. ranks first in school history while his 2,263 rec. yds. ranks fifth. Started all 13 games as a junior in 2011, recording 115 recepts. for 1,206 yds. and 7 TDs. Recorded 100-or-more rec. yds. in 7 games and was named First-Team All-Big East. Appeared in 12 games (11 starts) as a sophomore in 2010 and registered 44 recepts. for 418 yds. and 2 TDs to go along with 59 rushes for 309 yds. and 4 TDs. As a freshman in 2009, recorded 51 recepts. for 639 yds. and 3 TDs to go along with 62 rushes for 346 yds. and 5 TDs. Added 17 PRs for 66 yds. (3.9 avg.). Became first Scarlet Knight since 1993 to log a rushing, receiving and a passing TD in the same season.

PERSONAL

- Attended South Brunswick (NJ) HS where he played S, WR and QB, and punted during each of his three varsity seasons.
- Son of Aminata Koroma and the late Samuel Sanu.
- · Father to son Mohamed Sanu Jr.
- · Majored in labor studies at Rutgers.
- Born Mohamed Sanu (8/22/89) in South Brunswick, NJ.

INJURY REPORT

2012: Inactive at SD (12/2) with a foot injury and later placed on the Injured Reserve List on 12/4.

2016: Inactive at LAR (12/11) with a groin injury.

2017: Inactive vs. Mia. (10/15) with a hamstring injury.

2019: Inactive vs. Dal. (11/24) with an ankle injury.

: **3**3



TD

0 0

TD0 **0**

TD

TD

\times \times \times \times \times - x x x x x

	SANU'S GAME-BY-GAME 2012 (Cincinnati)															
2012 (Cir Date	ncinnati) Opp	W/L	P/S	Rec	Yds	Avg	La	TD	2015 (Cir Date	ncinnati) Opp	W/L	P/S	Rec	Yds	Avg	La
Sep 10	at Bal	<u>w/L</u>	1/0	0	0	Avy –	Lg –	0	Sep 13	at Oak		1/1	2	34	17.0	<u>Lg</u> 28
Sep 16	Cle	W	-	_	DID NOT PLAY	_	_	_	Sep 13	SD	W	1/0	1	15	15.0	15
Sep 23	at Was		1/1	0	0	_	_	0	Sep 27	at Bal	W	1/0	2	28	14.0	19
Sep 30	at was	W	1/0	0	0	_	_	0	Oct 4	KC	W	1/1	4	84	21.0	52
Oct 7	Mia	L	1/0	0	0	_	_	0	Oct 11	Sea	W	1/0	5	69	13.8	25
Oct 14	at Cle	Ĺ	-	_	INACTIVE	_	_	_	Oct 18	at Buf	W	1/0	2	30	15.0	24
Oct 21	Pit	Ĺ	1/0	3	27	9.0	17	0	Nov 1	at Pit	W	1/1	2	10	5.0	7
Nov 4	Den	Ĺ	1/0	2	29	14.5	34	0	Nov 5	Cle	W	1/0	3	25	8.3	9
Nov 11	NYG	W	1/0	4	47	11.8	15	1	Nov 16	Hou	Ľ	1/0	1	5	5.0	5
Nov 18	at KC	W	1/1	2	22	11.0	14t	i	Nov 22	at Arz	Ĺ	1/0	2	19	9.5	10
Nov 25	0ak	W	1/1	5	29	5.8	11	2	Nov 22	StL	W	1/0	1	8	8.0	8
Dec 2	at SD	W	_		INACTIVE (Foot)	-	_	_	Dec 6	at Cle	W	1/0	Ó	0	-	_
D00 Z	ut OD				JRED RESERVE				Dec 13	Pit	Ĺ	1/0	2	24	12.0	24
TOTALS			9/3	16	154	9.6	34	4	Dec 20	at SF	W	1/1	2	8	4.0	8
IOIALO			3/0	10	104	3.0	04	•	Dec 28	at Den	Ľ	1/0	3	29	9.7	29
2013 (Cir	ncinnati)								Jan 3	Bal	W	1/0	1	6	6.0	6
Date	Opp	W/L	P/S	Rec	Yds	Avg	Lg	TD	TOTALS	Dui	**	16/4	33	394	11.9	52
Sep 8	at Chi	L	1/1	4	19	4.8	 8	0	TOTALO			10/4	00	55 4	1110	02
Sep 16	Pit	W	1/1	5	40	8.0	14	0	2015 Pos	tseason	(Cin	cinnati)				
Sep 22	GB	W	1/1	4	68	17.0	32	0	Date	Opp	W/L		Rec	Yds	Avg	Lg
Sep 29	at Cle	Ľ	1/1	3	19	6.3	10	0	Jan 9	Pit	1	1/0	3	17	5.7	8
Oct 6	NE	W	1/1	2	28	14.0	17	0	TOTALS			1/0	3	17	5.7	8
Oct 13	at Buf	W	1/1	5	44	8.8	14	0	TOTALO			170	Ū	.,	0.7	·
Oct 20	at Det	W	1/1	1	12	12.0	12	0	2016 (Atl	anta)						
Oct 27	NYJ	W	1/1	i	24	24.0	24	0	Date	Opp	W/L	P/S	Rec	Yds	Avg	Lg
Oct 31	at Mia	Ĺ	1/1	6	62	10.3	21	0	Sep 11	TB	L	1/1	5	80	16.0	59
Nov 10	at Bal	Ĺ	1/1	3	26	8.7	14	0	Sep 18	at Oak	W	1/1	3	19	6.3	15
Nov 17	Cle	W	1/0	2	11	5.5	6t	1	Sep 26	at NO	W	1/1	3	31	10.3	16
Dec 13	at SD	W	1/0	1	9	9.0	9	Ö	Oct 2	Car	W	1/1	2	22	11.0	18
Dec 8	Ind	W	1/1	2	26	13.0	15	0	Oct 9	at Den	W	1/1	3	43	14.3	22
Dec 15	at Pit	ï	1/1	3	20	6.7	9	0	Oct 16	at Sea	Ľ	1/1	5	47	9.4	14
Dec 22	Min	W	1/1	4	35	8.8	13	1	Oct 23	SD	Ĺ	1/1	2	16	8.0	11
Dec 29	Bal	W	1/1	1	12	12.0	12	Ó	Oct 23	GB	W	1/1	9	84	9.3	14
TOTALS	Dui		16/14	47	455	9.7	32	2	Nov 3	at TB	W	1/1	5	74	14.8	24
IUIALO			10/14	71	400	3.1	JŁ	_	Nov 13	at Phi	L	1/1	2	14	7.0	8
2013 Pos	tseason	(Cine	cinnati)						Nov 13	Arz	W	1/1	8	65	8.1	12
Date	Орр	W/L	,	Rec	Yds	Avg	Lg	TD	Dec 4	KC	Ľ	1/1	2	26	13.0	18
Jan 5	SD	1	1/1	1	13	13.0	13	0	Dec 11	at LAR		_		NACTIVE (Groin)	-	_
TOTALS	OD		1/1	1	13	13.0	13	0	Dec 18	SF	W	1/1	3 "	44	14.7	18
IOIALO			.,.	•	10	10.0		·	Dec 24	at Car	W	1/1	3	56	18.7	28
2014 (Cir	ncinnati)								Jan 1	NO	W	1/1	4	32	8.0	15
Zo14 (oii Date	Opp	W/I	P/S	Rec	Yds	Avg	Lg	TD	TOTALS	NO	V V	15/15	59	653	11.1	59
Sep 7	at Bal	W	1/0	4	36	9.0	13	0	IOIALO			10/10	03	000	• • • • • • • • • • • • • • • • • • • •	05
Sep 14	Atl	W	1/1	3	84	28.0	76t	1	2016 Pos	teasean	(Atls	inta)				
Sep 21	Ten	W	1/1	5	44	8.8	14	Ö	Date	Opp	W/L	,	Rec	Yds	Avg	Lg
Oct 5	at NE	Ľ	1/1	5	70	14.0	37t	1	Jan 14	Sea	W	1/1	4	44	11.0	22
Oct 12	Car	T	1/1	10	120	12.0	34t	i	Jan 22	GB	W	1/1	5	52	10.4	16
Oct 12	at Ind	Ĺ	1/1	3	54	18.0	32	Ó	Feb 5	NE	I	1/1	2	25	12.5	13
Oct 26	Bal	W	1/1	5	125	25.0	53	0	TOTALS	INL		3/3	11	121	11.0	22
Nov 2	Jax	W	1/1	4	95	23.8	36	1	IOIALS			3/3	• • •	121	11.0	LL
Nov 6	Cle	L	1/1	2	20	10.0	18	Ó								
Nov 16	at NO	W	1/1	3	23	7.7	9	0								
Nov 23	at Hou		1/1	5	48	9.6	12	1								
Nov 23	at TB	W	1/0	2	19	9.5	15	0								
Dec 7	Pit at Cle	L W	1/1 1/0	2	16 4	8.0	11 4	0								
Dec 14				1	4 16	4.0 16.0	4 16	0								
Dec 22	Den et Dit	W	1/1	1	16	16.0	16	0								
Dec 28 TOTALS	at Pit	L	1/1 16/13	1 56	16 790	16.0 14.1	16 76t	<u>0</u> 5								
2014 Pos	stseason	(Cinc	cinnati)													
Date		W/L		Rec	Yds	Avg	Lg	TD								
Jan 4	at Ind	L	1/1	3	31	10.3	11	0								
TOTALS			1/1	3	31	10.3	11	0								



2017 (Atla	2017 (Atlanta) Date Opp W/L P/S Rec Yds Avg Lg TD													
Date	Opp	W/L	P/S	Rec	Yds	Avg	Lg	TD						
Sep 10	at Chi	W	1/1	6	47	7.8	15	0						
Sep 17	GB	W	1/1	5	85	17.0	24	0						
Sep 24	at Det	W	1/1	4	28	7.0	12	1						
Oct 1	Buf	L	1/1	1	3	3.0	3	0						
Oct 15	Mia	L	_	-INA	CTIVE (Ham	string)–	_	_						
Oct 22	at NE	L	1/1	6	65	10.8	19	0						
Oct 29	at NYJ	W	1/1	6	74	12.3	23	1						
Nov 5	at Car	L	1/1	3	23	7.7	10	1						
Nov 12	Dal	W	1/1	3	29	9.7	14	0						
Nov 20	at Sea	W	1/1	3	34	11.3	21	1						
Nov 26	TB	W	1/1	8	64	8.0	25	0						
Dec 3	Min	L	1/1	3	43	14.3	17	0						
Dec 7	NO	W	1/1	6	83	13.8	22	1						
Dec 18	at TB	W	1/1	2	23	11.5	21	0						
Dec 24	at NO	L	1/1	4	31	7.8	10	0						
Dec 31	Car	W	1/1	7	71	10.1	18	0						
TOTALS			15/15	67	703	10.5	25	5						

2017 Postseason (Atlanta)														
Date	Орр	W/L	P/S	Rec	Yds	Avg	Lg	TD						
Jan 6	at LAR	W	1/1	4	75	18.8	52	0						
Jan 13	at Phi	L	1/1	3	50	16.7	24	0						
TOTALS			2/2	7	125	17.9	52	0						

2018 (Atla	2018 (Atlanta) Date Opp W/L P/S Rec Yds Avg Lg TD_														
Date	Opp	W/L	P/S	Rec	Yds	Avg	Lg	TD							
Sep 6	at Phi	L	1/1	4	18	4.5	10	0							
Sep 16	Car	W	1/1	2	19	9.5	12	0							
Sep 23	NO	L	1/1	4	36	9.0	13	1							
Sep 30	Cin	L	1/1	6	111	18.5	36	0							
Oct 7	at Pit	L	1/1	4	73	18.3	43t	1							
Oct 14	TB	W	1/1	2	46	23.0	35t	1							
Oct 22	NYG	W	1/1	2	21	10.5	16	0							
Nov 4	at Was	W	1/1	4	45	11.3	16	0							
Nov 11	at Cle	L	1/1	6	47	7.8	11	0							
Nov 18	Dal	L	1/1	4	56	14.0	18	0							
Nov 22	at NO	L	1/1	4	74	18.5	37	0							
Dec 2	Bal	L	1/1	3	37	12.3	15	0							
Dec 9	at GB	L	1/1	6	54	9.0	11	0							
Dec 16	Arz	W	1/1	3	30	10.0	16	0							
Dec 23	at Car	W	1/1	5	81	16.2	44t	1							
Dec 30	at TB	W	1/1	7	90	12.9	32	0							
TOTALS			16/16	66	838	12.7	44t	4							

	SANU'S	GAI	ME-BY-C	GAME							
_			2019 (Atl	anta/Nev	v End	gland)					
g	Lg	TD	Date	Орр			Rec	Yds	Avg	Lg	TD
3	15	0						TH ATL			
0	24	0	Sep 8	at Min	L	1/0	5	57	11.4	23	0
)	12	1	Sep 15	Phi	W	1/1	4	16	4.0	7	0
)	3	0	Sep 22	at Ind	Ľ	1/1	6	75	12.5	16	0
-	-	-	Sep 29	Ten	Ĺ	1/1	9	91	10.1	28	0
8	19	0	Oct 6	at Hou	Ĺ	1/1	5	42	8.4	14t	1
3	23	1	Oct 13	at ARZ	Ĺ	1/1	3	29	9.7	15	Ö
7	10	1	Oct 20	LAR	Ĺ	1/1	1	3	3.0	3	0
7	14	0			-		-) NE ON 10/2		-	2
3	21	1	Oct 27	Cle	W	1/0	2	23	11.5	19	0
)	25	0	Nov 3	at Bal	Ĺ	1/1	10	81	8.1	15	1
3	17	0	Nov 17	at Phi	W	1/0	2	4	2.0	3	Ö
8	22	1	Nov 24	Dal	W	_		IACTIVE (Ank		_	_
5	21	0	Dec 1	at Hou	Ľ	1/1	3	14	4.7	6	0
3	10	0	Dec 8	KC	Ĺ	1/1	1	13	13.0	13	0
1	18	0_	Dec 15	at Cin	W	1/1	2	13	6.5	7	0
5	25	5	Dec 21	Buf	W	1/1	3	24	8.0	10	0
			Dec 29	Mia	_L	1/1	3	35	11.7	22	0_
			TOTALS			15/12	59	520	8.8	28	2
g	Lg	TD				· - -	-				_
8	52	0	2019 Pos	tseason	(New	v Englan	d)				
7	24	0_	Date		W/L		Rec	Yds	Avg	Lg	TD
9	52	0	Jan 4	Ten	L	1/1	1	11	11.0	11	0
			TOTALS			1/1	1	11	11.0	11	0
g	Lg	TD	2020 (Sai	ղ Francis	ico/N)etroit)					
	10	0	Date Date	Opp			Rec	Yds	Avg	Lq	TD
5 5	12	0	_ 410	- hh	<u>-</u>			SF ON 9/18			
)	13	1	Sep 20	at NYJ	W	1/0	0	0	_	_	0
5	36	0	Sep 27	at NYG	W	1/0	1	9	9.0	9	0
3	43t	1	Oct 4	Phi	Ĺ	1/0	Ö	0	-	_	0
0	35t	1	2011		_			BY SF ON 10)/6		J
5	16	0			Sli			RACTICE SO		/6	
3	16	0	Nov 8	at Min	L	_		RACTICE SQU	•	_	_
3	11	0	Nov 15	Was	W	_		RACTICE SQU		_	_
0	18	0	.107 10			IVATED E		DET PRACTIC)N 11/21	
5	37	0	Nov 22	at Car	L	1/0	O (O DET PRACTIC	(0
3	15	0		oui	_			D DET PRAC	TICE SOLIAT) (N 11/2	
)	11	0						ACTIVE ROS			
0	16	0	Nov 26	Hou	L	1/0	4	32	8.0	1/23 14t	1
2	44t	1	Dec 6	at Chi	W	1/0	2	36	18.0	21	0
a	32	'n	D 0 0 0	at OIII		1/1	_	00	10.0	-1	U

1/0

1/1

1/1

1/1

10/4

at Ten L

GB

TB

Min

Dec 13

Dec 20

Dec 26

Jan 3 TOTALS

37

38

22

13

187

18.5

9.5

11.0

6.5

11.0

21

14

20

7 **21**

0

0

0 **1**





DAKODA SHEPLEY





6-5 × 290 × BRITISH COLUMBIA

12.27.94 × WINDSOR, ON × 2ND YEAR × ACQUIRED FA IN '20

Game Over, Man!

GOLDMINE

· Prior to signing as an undrafted free agent with the New York Jets in 2018, Shepley worked as an extra in the 2018 blockbuster, Deadpool 2. He appears as "Omega Red," a villain known for his fights with Wolverine. As the movie was being filmed in British Columbia near Shepley's college campus, his teammates told him about signing up to be an extra in films as a way to make some extra money. He was later contacted by the production company to come in for a film called "Caribbean Blue." When he went to a



costume fitting, he saw the concept art and figured out what the movie actually was. "I was like, no way, this is 'Deadpool," Shepley said. Although Shepley was supposed to film for 21 days, Shepley's football schedule took first priority. "I told them, 'I have to play football. I'm not an actor yet," Shepley said. Despite taking on a smaller role, Shepley enjoyed the process. "It was a pretty cool experience," Shepley said. "My parents thought I'd be the next The Rock, an acting football player."

2020 (SAN FRANCISCO)

- Appeared in 1 game, and spent a majority of the season the practice squad.
- Made NFL debut at Dal. (12/20).

Began his athletic career as a hockey player. After getting into a fight on the ice and injuring his hand. Shepley and his family re-evaluated his future in athletics. "[My dad] said, 'Look at the size of you!' I was about 6-3 at the time, and probably weighed around 250 (pounds). He said, 'You could get a scholarship in football and maybe play professionally,' and so on," said Shepley.

SHEPLEY'S GOLDEN NUGGETS

Appeared as a body double and stuntman in the Netflix film,

Appeared in 32 games (31 starts) in four years (2014-17) at the University of British Columbia where he appeared at center and guard. As a senior in 2017, was named a Canada West all-star at right tackle. Helped the Thunderbirds claim the 2015 Vanier Cup championship as a sophomore. Redshirtted in 2013.

PERSONAL

- · Attended Holy Names Catholic (Windsor, ON) HS where he didn't begin playing football until his third year of HS.
- · Was an arts major at the University of British Columbia.
- · Son of Vince and Lydia Shepley.
- Born Dakoda Shepley (12/27/94) in Windsor, ON.

2019 (CFL - SASKACHEWAN ROUGHRIDERS)

· Appeared in 18 games on the offensive line.

SHEPLEY'S CAREER STATISTICS

GAMES/STARTS - 1/0: 2020 (1/0)

Milestones:

NFL Debut: at Dal. (12/20/20)

SHEPLEY'S TRANSACTIONS

Originally signed as an undrafted free agent by NYJ on 5/4/18...Waived by NYJ on 8/31/18...Signed a one-year deal with SF on 8/29/20...Waived by SF on 9/5/20...Signed to SF practice squad on 9/6/20...Activated from SF practice squad on 12/12/20...Reverted back to SF practice squad on 12/14/20...Activated from SF practice squad on 12/19/20...Reverted back to SF practice squad on 12/21/20...Signed a Reserve/Future contract with SF on 1/4/21.





TRENT SHERFIELD





6-1 × 219 × VANDERBILT

2.26.96 * DANVILLE, IL * 4TH YEAR * ACQUIRED FA IN '21

GOLDMINE

Sherfield grew up in a tough neighborhood only two hours outside of Chicago. Raised by a single mother who gave birth at the age of 16, his family who moved around year after year, often in uncomfortable circumstances such as motels and cramped apartments with his grandparents, uncles and late stepdad (pictured below). When Sherfield reached high school, his mother came to the realization she could not afford to pay for his college. On that day, Sherfield made it his ultimate goal to earn a scholarship. Years later, he walked across the stage at Vanderbilt with a degree in medicine, health and society with a minor in corporate strategy and four varsity football letters. "It's being able to show kids back home that I'm from the same city," Sherfield said. "I grew up on the same street. In reality, there's nothing you can't do. You have to work for what you want, but I wouldn't have it any other way."



SHERFIELD'S GOLDEN NUGGETS

- Cites one of his biggest mentors in football is Vanderbilt legend and former 49ers WR Jordan Matthews, who also spent time with the Eagles and Bills. While Matthews helps him on the field, Sherfield says his off-the-field advice has helped him become an avid reader as well to sharpen his brain.
- Raised by his small family of his mother, grandparents and two uncles, who inspired his love for football. His whole family would drive five hours each game day to watch him play for the Commodores.

GOLDMINE (CONTINUED)

 Sherfield's dreams shifted to giving back to the community that raised him. At Vanderbilt, he served as a mentor at the local Boys & Girls Club and interned at the Martha O'Bryan Center in Nashville. He hopes to bring that experience back to his hometown to build an indoor athletic facility for the youth as he remembers traveling two hours to Chicago every weekend to practice and workout. In 2019, he raised over \$1,500 for the Danville football team and started a free football camp at Danville High School. He also honors his hometown in the NFL's annual My Cause, My Cleats initiative as in 2018 he wore cleats that read, "No more silence, end gun violence,' after he knew 14 people killed in his community due to gun violence in that year alone. Although life presented him challenges along the way, those challenges have written Sherfield's story, something he could not have faced without his single mother. "My mother taught me from a young age that you have to work for everything you want," he said. "Nothing in life is easy, so you'd better go get it."



SHERFIELD'S CAREER STATISTICS

					R	ECEIVING				R	USHING		
YEAR	TEAM	<u>GP</u>	GS	NO NO	<u>YDS</u>	<u>AVG</u>	<u>LG</u>	<u>TD</u>	<u>ATT</u>	YDS	AVG	<u>LG</u>	TD
2018	ARZ	13	2	19	210	11.1	21	1	0	0	-	-	0
2019	ARZ	16	1	4	80	20.0	38	0	0	0	_	_	0
2020	ARZ	15	1	5	50	10.0	26	0	0	0	-	-	0
TOTALS		44	4	28	340	12.1	38	1	0	0	_	_	0

Additional Statistics:

Special Teams Tackles – 18: 2020 (9); 2019 (8); 2018 (1)

Kickoff Returns - 1: 2019 (1)

Kickoff Returns Yards – 15: 2019 (15) Fumble Recoveries - 4: 2020 (3); 2019 (1)

Milestones:

NFL Debut: vs. Was. (9/9/18); First Start: vs. Det (12/9/18); First Reception: vs. Oak. (11/18/18 - 6-yd. pass from QB Josh Rosen); First TD Reception: at Atl. (12/16/18 - 7-yd. pass from QB Mike Glennon). First Kickoff Return: 15 vs. SF (10/31/19).

SHERFIELD'S CAREER HIGHS

Kick Returns: 1 vs. SF (10/31/19) **Receptions:** 6 vs. LAR (12/23/18) **Receiving Yards:** 77 vs. Det. (12/9/18) **Kick Return Yards:** 15 vs. SF (10/31/19) **Long Reception:** 38 vs. Atl. (10/13/19) **Kick Return Long:** 15 vs. SF (10/31/19)

TD Receptions: 1 at Atl. (12/16/18) Fumble Recoveries: 1 (4 times) Last at LAR (1/3/21)

SHERFIELD'S TRANSACTIONS

Originally signed as an undrafted free agent by Arz. on 4/30/18...Placed on the Reserve/COVID-19 List on 11/26/20...Activated from the Reserve/COVID-19 List on 12/2/20...Signed a one-year deal with SF on 3/19/21.



2020 (ARIZONA)

- Appeared in 15 games (1 start) and registered 5 recepts. for 50 yds. (10.0 avg.).
- Caught a 6-yd. recept. at NYJ (10/11).
- Tied a game-high in special teams tackles (2) vs. Buf. (11/15).
- Recorded 1 FR in back-to-back games in Weeks 13-14 vs. LAR (12/6) and at NYG (12/13).
- Started and registered a season-high 4 recepts. for 44 yds. at LAR (1/3/21). Also added 1 FR.

2019 (ARIZONA)

- Appeared in 16 games (1 start) and recorded 4 recepts. for 80 yds. (20.0 avg.).
- Caught a 15-yd. recept. vs. Sea (9/29).
- Added 1 recept. for 23 yds. at Cin. (10/6).
- Started and recorded a season-long 38-yd. recept. vs. Atl. (10/13).
- Registered a 4-yd. recept. at NYG (10/20).
- Returned his first-career kickoff for 15 yds. vs. SF (10/31).

2018 (ARIZONA)

- Appeared in 13 games (2 starts) and finished with 19 recepts. for 210 yds. (11.1 avg.) and 1 TD.
- Caught his first recept. for 6 yds. vs. Oak. (11/18) followed by another 6-yd. recept at LAC (11/25).
- Recorded a 21-yd. recept. at GB (12/2).
- Registered a season-high 77 yds. on 5 recepts. (15.4 avg.) vs. Det. (12/9). His receiving avg. was the highest in a single game for a rookie Cardinals player (min. 5 recepts.) since WR John Brown in 2014.
- Tallied 3 recepts. for 15 yds. and his first-career TD at Atl. (12/16).
- Compiled 6 recepts. for 62 yds. vs. LAR (12/23).

COLLEGE

Appeared in 48 games (27 starts) and recorded 136 recepts. for 1,869 yds. and 9 TDs at Vanderbilt. Appeared in all 12 games (8 starts) as a senior in 2017, finishing with a team-high 729 rec. yds. on 50 recepts. and 5 TDs. Added 8 carries for 92 yds., including a 45-yd. TD run. Appeared in 12 games (7 starts) as a junior in 2016 and registered 34 recepts. for 472 yds. to go along with 7 carries for 97 yds. Started all 12 games as a sophomore and tallied a team-high 51 recepts. for 659 rec. yds. and 3 TDs to go along with 4 carries for 55 yds. Appeared in 7 games as a freshman and compiled 1 recept. and 3 carries.

PERSONAL

- Attended Danville (IL) HS where he was a two-time captain and started at QB as a junior and senior, accounting for 4,790 yds. and 64 total TDs on offense. Also contributed as a three-year starter at DB, amassing 146 tackles and 6 INTs.
- · Also lettered in basketball and track & field.
- Graduated with a degree in medicine, healthy & society from Vanderbilt.
- Son of Tedrone Sherfield.
- · Born Trent Nyrell Sherfield (2/26/96) in Danville, Ill.



SHERFIELD'S GAME-BY-GAME

2018 (Ari:	2018 (Arizona) Date Opp W/L P/S Rec Yds Avg Lg TD													
Date	Орр	W/L	P/S	Rec	Yds	Avg	Lg	TD						
Sep 9	Was	L	1/0	0	0	_	_	0						
Sep 16	at LAR	L	_	_	INACTIVE	_	_	_						
Sep 23	Chi	L	1/0	0	0	_	_	0						
Sep 30	Sea	L	1/0	0	0	_	_	0						
Oct 7	at SF	W	1/0	0	0	_	_	0						
Oct 14	at Min	L	_	_	INACTIVE	_	_	-						
Oct 18	Den	L	1/0	0	0	_	_	0						
Oct 28	SF	W	_	_	INACTIVE	_	_	_						
Nov 11	at KC	L	1/0	0	0	_	_	0						
Nov 18	0ak	L	1/0	1	6	6.0	6	0						
Nov 25	at LAC	L	1/0	1	6	6.0	6	0						
Dec 2	at GB	W	1/0	1	21	21.0	21	0						
Dec 9	Det	L	1/1	5	77	15.4	19	0						
Dec 16	at Atl	L	1/1	3	15	5.0	7t	1						
Dec 23	LAR	L	1/0	6	62	10.3	15	0						
Dec 30	at Sea	L	1/0	2	23	11.5	18	0						
TOTALS			13/2	19	210	11.1	21	1						

2020 (Arizona) Date Opp W/L P/S Rec Yds Ava La TD														
Date `	Opp	W/L	P/S	Rec	Yds	Avg	Lg	TD						
Sep 13	at SF	W	1/0	0	0	_	_	0						
Sep 20	Was	W	1/0	0	0	_	_	0						
Sep 27	Det	L	1/0	0	0	_	_	0						
Oct 4	at Car	L	1/0	0	0	_	_	0						
Oct 11	at NYJ	W	1/0	1	6	6.0	6	0						
Oct 19	at Dal	W	1/0	0	0	_	_	0						
Oct 25	Sea	W	1/0	0	0	_	_	0						
Nov 8	Mia	L	1/0	0	0	_	_	0						
Nov 15	Buf	W	1/0	0	0	_	_	0						
Nov 19	at Sea	L	1/0	0	0	_	_	0						
			PLACE	D ON RE	SERVE/COV	/ID-19 ON ¹	11/26							
Nov 29	at NE	L	_	-RES	SERVE/COV	ID-19-	_	_						
		AC	TIVATE	D FROM	RESERVE/	COVID-19 C	N 12/2							
Dec 6	LAR	L	1/0	0	0	_	_	0						
Dec 13	at NYG	W	1/0	0	0	_	_	0						
Dec 20	Phi	W	1/0	0	0	_	_	0						
Dec 26	SF	L	1/0	0	0	_	_	0						
Jan 3	at LAR	L	1/1	4	44	11.0	26	0						
TOTALS			15/1	5	50	10.0	26	0						

			_		
201	l O	/ N	ri 7	on	ורו

2019 (Ari	2019 (Arizona) Date Onn W/I P/S Rec Yds Avg I.a TD													
Date	Opp	W/L	P/S	Rec	Yds	Avg	Lg	TD						
Sep 8	Det	Τ	1/0	0	0	_	_	0						
Sep 15	at Bal	L	1/0	0	0	_	_	0						
Sep 22	Car	L	1/0	0	0	_	_	0						
Sep 29	Sea	L	1/0	1	15	15.0	15	0						
Oct 6	at Cin	W	1/0	1	23	23.0	23	0						
Oct 13	Atl	W	1/1	1	38	38.0	38	0						
Oct 20	at NYG	W	1/0	1	4	4.0	4	0						
Oct 27	at NO	L	1/0	0	0	_	_	0						
Oct 31	SF	L	1/0	0	0	_	_	0						
Nov 10	at TB	L	1/0	0	0	_	_	0						
Nov 17	at SF	L	1/0	0	0	_	_	0						
Dec 1	LAR	L	1/0	0	0	_	_	0						
Dec 8	Pit	L	1/0	0	0	_	_	0						
Dec 15	Cle	W	1/0	0	0	_	_	0						
Dec 22	at Sea	W	1/0	0	0	_	_	0						
Dec 29	at LAR	L	1/0	0	0		_	0						
TOTALS			16/1	4	80	20.0	38	0						





JUSTIN SKULE





6-6 × 315 × VANDERBILT

11.23.96 × CLIFTON, VA × 3RD YEAR × ACQUIRED D-6B IN '19

GOLDMINE

- Skule's father, Joshua, was an FBI agent for over 20 years, having spent a decade each in Chicago and Washington D.C. He recently retired as the Executive Assistant Director for Intelligence. He was appointed counter terrorism section chief by former FBI director Robert Mueller in 2012 and head of intelligence by former FBI director James Comey in 2016. Joshua deals with terrorism, election hacking, mass shootings and mandates from the White House on any given work day, and not even gameday is an exception. If a "significant crisis event" occurs, Joshua must be ready to take a high-priority conference call, regardless of what is happening on the field. "I'm always curious about who he's talking to when he takes those calls, but he can't say," Justin said. "When I'm playing a game, I obviously don't know what's going on with him," said Justin. "When I've been with him at my younger siblings' games, he'll get one of those calls, you just know it's important."
- During Week 13 of the 2020 season, 49ers players wore custom cleats as a part of the NFL's annual My Cause, My Cleats campaign. Skule and his teammates highlighted their respective causes, with Skule representing Turner's Heroes.
- The 49ers teamed up with the activist content company, One Community, to show a special



private screening of the movie *Just Mercy* to a group of high school students from the African American Community Services Agency. The screening was followed by a group discussion led by Scott Budnick, who executive produced the movie, along with the players in attendance. The event was a part of the NFL's Inspire Change initiative, which encourages teams to support programs that reduce barriers to opportunity. The three priority areas of this initiative are: education and economic advancement, police and community relations, and criminal justice reform.

SKULE'S GOLDEN NUGGETS

- Last name is pronounced SKOOL.
- Played ice hockey from the time he was three up until he started high school.
- Comes from an athletic family, as his brother, Jackson, is a redshirt freshman on the offensive line at James Madison, and his father, Joshua, played football collegiately at the Naval Academy.



NFL players had the opportunity to participate in the NFL's annual My Cause, My Cleats campaign during Week 14 of the 2019 season. Skule and his teammates represented their respective causes with custom-designed cleats in an effort to raise awareness and funding. Skule represented Turner's Heroes, and said, "I play for pediatric patients, real-life superheroes."



- In November of 2019, the 49ers teamed up with Martha's Kitchen of San Jose to serve Thanksgiving dinner to over 300 people in need. Members of the team served food, bussed tables and refilled beverages. The team also provided toiletries and giveaways to all those in attendance.
- Participated in the 49ers Annual Community Day, helping pack more than 31,000 nutritious meals in collaboration with Feed-



ing Children Anywhere. The meals, along with groceries and backpacks, were distributed to those most in need in East San Jose.

SKULE'S CAREER STATISTICS

GAMES/STARTS – 31/12: 2019 (15/8); 2020 (16/4) **POSTSEASON GAMES/STARTS – 3/0:** 2019 (3/0)

Milestones:

NFL Debut: at TB (9/8/19): First Start: vs. Pit. (9/22/19)

SKULE'S TRANSACTIONS

Originally the second of three 6th-round (183rd overall) draft choices by SF in 2019...Waived/Injured on 6/11/21...Placed on the Injured Reserve List on 6/14/21.

341



2020

- Appeared in 16 games (4 starts) on the offensive line.
- Helped the team rush for 122 yds. on 37 carries and did not allow a sack on 33 pass atts. by QB Jimmy Garoppolo vs. LAR (10/18).

2019

- Appeared in 15 games (8 starts). Also appeared in all 3 postseason games.
- Part of an offensive line that helped the 49ers rush for 259 yds. at Cin. (9/22), the most by the team since 12/20/14 vs. SD (355 rushing yds.). It also marked the most rushing yds. by the team on the road since 11/29/10 at Arz. (261 rushing yds.). Additionally, the offensive line did not allow a sack on 25 pass attempts by QB Jimmy Garoppolo and 1 attempt by WR Dante Pettis.
- Helped the 49ers rush for 275 yds. and 2 TDs on 40 carries (6.9 avg.) vs. Cle. (10/7), the most rushing yds. by the team in a single game since 12/20/14 (355 vs. SD).
- Helped the 49ers rush for 232 yds. and 5 TDs on 38 carries (6.1 avg.) vs. Car. (10/27). The 5 rushing TDs were the most by the 49ers in a single-game since 10/18/92 vs. Atl. (5 rushing TDs).
- Helped the 49ers offense rush for 186 yds. and 2 TDs on 47 carries vs. Min. (1/11/20 - NFC-D). The 47 rushing atts. are the most in a postseason game in franchise history and the 186 rushing yds. are the 5th-most in a postseason game in franchise history.

COLLEGE

Appeared in 45 games (40 starts) in four years at Vanderbilt (2015-18). He finished his collegiate career with a consecutive games started streak of 40 games. As a senior in 2018, started all 13 games at LT. As a junior, was named to the 2017 SEC Academic Honor Roll. Started all 12 games at LT. In 2016, was named to the SEC Academic Honor Roll. Started all 13 games and helped pave the way for RB Ralph Webb, who became the school's all-time leading rusher after registering 1,283 yds. on the ground. As a true freshman in 2015, appeared in 7 games (2 starts).

PERSONAL

- Attended Centreville (Clifton, VA) HS where he served as a team captain and led his team to a Class AAA state championship in 2013.
- As a senior, paved the way for an offense that recorded nearly 4,600 rushing yds.
- Also participated in the shot put and discus on the track and field team as a junior.
- · Majored in economics at Vanderbilt.
- · Son of Joshua and Christy Skule.
- Born Justin Grant Skule (11/23/96) in Clifton, VA.





KENTAVIUS STREET





6-2 × 287 × NORTH CAROLINA STATE

5.8.96 * GREENVILLE, NC * 3RD YEAR * ACQUIRED D-4 IN '18

GOLDMINE

- During Week 13 of the 2020 season, 49ers players wore custom cleats as a part of the NFL's annual My Cause, My Cleats campaign. Street and his teammates highlighted their respective causes, with Street representing Foster America.
- Street's grandfather, who served in the Marine Corps, gave him advice in the first grade that would last a life-



- time. He told Kentavius that no matter the circumstance, he was going to have to outwork the competition. Street states that he has taken that mindset and carried it with him everywhere he goes in the classroom, on the field, in the weight room and in the community.
- One of Street's favorite memories comes from a tightly-contested, 10-3 home victory over Notre Dame in 2016. The game was played under unique circumstances, as Hurricane Matthew had recently struck the east coast and transformed the field to a 100-yard slip and slide with a constant downpour in addition to 20-plus mile per hour winds attacking the field. "It was a battle to the very end," Street said. "It was such a fun, well-fought victory."



Members of the 49ers defensive line spent time with 25 local youth from the Fam 1st Foundation at Shoe Palace for a special holiday shopping experience on December 16, 2019. The Fam 1st Foundation is based in Oakland and focuses on underserved youth, aiming to build new generations of innovative thinkers to create solutions for the future of Oakland and beyond.



STREET'S GOLDEN NUGGETS

- Street's athletic ability was featured in a viral video of his 700-pound squat at a NC State workout.
- His cousin, Kiwaukee Thomas, played eight seasons in the NFL with the Jaguars, Bills and Dolphins. After his playing career was over, Kiwaukee got into coaching, was named the head football coach at Middle Georgia State University and is now the defensive coordinator at Oklahoma Panhandle State University.
- Along with Bradley Chubb (Denver Broncos 5th overall), B.J. Hill (New York Giants 69th overall) and Justin Jones (Los Angeles Chargers 84th overall), Street became the final player from NC State's starting defensive line to be drafted in 2018. It marks the first time since 2013 that a school's entire starting defensive line was selected in the same draft (LSU 2013).



GOLDMINE (CONTINUED)

- Street and his fellow rookies participated in the annual 49ers Mentorship Academy in September of 2018. The Mentorship Academy, partnering with USA Football, is a three-step program designed to provide high school football players with the opportunity to develop the skills necessary to succeed and be leaders on and off the field. The rookie class invited the high schoolers to the team facility, where they shared opinions and lessons over a meal and fun competitions.
- The 49ers and their families hosted 450 underserved boys and girls from the Bay Area for the first-ever 49ers Hope for the Holidays event. Each child had a once-in-a-lifetime experience traveling through Levi's Stadium and left with a brand new bike, helmet, lock, haircut, shoes, toys, glasses, backpack, dinner and more.





STREET'S CAREER STATISTICS

					TACKLES					li li	NTERCEP	TIONS		F	UMBLES	;
YEAR	TEAM	<u>GP</u>	GS	<u>TOT</u>	<u>SOL</u>	<u>AST</u>	SACKS	YDS	<u>INT</u>	YDS	<u>LG</u>	<u>TD</u>	<u>PD</u>	FF	FR	YDS
2018	SF	-	-	_	RES	SERVE/NFI	LIST (Knee)	-	-	-	-	-	-	_	-	_
2019	SF	3	0	4	4	0	0.0	0.0	0	0	_	0	0	0	0	0
2020	SF	15	2	10	4	6	0.0	0.0	0	0	_	0	0	0	0	0
TOTALS		18	2	14	8	6	0.0	0.0	0	0	_	0	0	0	0	0

PLAYOFFS

					TACKLES				INTERCEPTIONS FUMBLE						UMBLES	i
YEAR	TEAM	<u>GP</u>	GS	<u>TOT</u>	SOL	AST	SACKS	YDS	<u>INT</u>	YDS	<u>LG</u>	<u>TD</u>	PD	FF	FR	YDS
2019	SF	_	_	_	INJU	JRED RES	SERVE (Knee)	-	_	_	_	_	-	_	_	_
TOTALS		0	0	0	0	0	0.0	0.0	0	0	_	0	0	0	0	0

Milestones:

NFL Debut: vs. Atl. (12/15/19); First Start: at Arz (12/26/20)

STREET'S CAREER HIGHS

Total Tackles: Regular Season – 3 (2 times) Last vs. Sea. (1/3/21) Assists: Regular Season – 2 vs. Sea. (1/3/21)

Solo: Regular Season — 3 vs. LAR (12/21/19)

STREET'S TRANSACTIONS

Originally a 4th-round (128th overall) draft choice by SF in 2018...Placed on the Reserve/Non-Football Injury List on 9/1/18...Placed on the Injured Reserve List on 9/1/19...Activated from the Injured Reserve List on 12/14/19...Placed on the Injured Reserve List on 1/10/20...Placed on the Active/Physically Unable to Perform List on 7/28/20...Activated from the Active/Physically Unable to Perform List on 8/4/20.



2020

• Appeared in 15 games (2 starts) and recorded 10 tackles.

2019

After being activated from the Injured Reserve List on 12/14, appeared in 3 games and registered 4 tackles.

2018

• Spent the entire season on the Reserve/NFI List.

COLLEGE

Played in 51 games (35 starts) in four years at North Carolina State and registered 123 tackles, 19.5 TFLs, 9.5 sacks, 2 FFs, 2 FRs and 6 PDs. In 2017, started all 13 games and tallied 38 tackles, 6.5 TFLs, 3.5 sacks, 1 FF, 1 FR and 2 PDs. As a junior, played in 13 games (12 starts) and notched 31 tackles, 9.0 TFLs, 5.5 sacks, 1 FR and 1 PD. In 2015, played in 13 games (10 starts) and recorded 31 tackles, 3.0 TFLs, 0.5 sack, 1 FF and 2 PDs. As a freshman, played in 12 games and registered 23 tackles, 1.0 TFL and 1 PD.

PERSONAL

- Attended Rose (Greenville, NC) HS, where he helped the team to a 12-3 record and the semifinals of the North Carolina 4A state playoffs as a senior.
- Attended Douglas Coffee County (GA) HS for two years before moving to Greenville, NC.
- Born Kentavius Rakevian Street (5/8/96) in Greenville, NC.
- · Majored in sociology.

INJURY REPORT

2018: Placed on the Reserve/NFI List on 9/1 with a knee injury.2019: Placed on the Injured Reserve List on 9/1 with a knee injury.Placed on the Injured Reserve List on 1/10 with a knee injury.

STREET'S GAME-BY-GAME

2019														
<u>Date</u>	Орр	W/L	P/S	Tot	Sol	Ast	Sk	Yds	Int	Yds	PD	FF	FR	Yds_
		PL	ACED	ON II	NJUR	ED I	RESE	RVE	(Kne	e) on	9/1			
Sep 8	at TB	W	_	IN.	JURE	D RE	ESER\	/E (K	nee)	_	_	_	-	_
Sep 15	at Cin	W	_	IN.	JURE	D RE	ESER\	/E (K	nee)	_	_	_	-	_
Sep 22	Pit	W	_	IN.	JURE	D RE	ESER\	/E (K	nee)	_	_	_	_	_
Oct 7	Cle	W	_	IN.	JURE	D RE	ESER\	/E (K	nee)	_	_	_	_	_
Oct 13	at LAR	W	_	IN.	JURE	D RE	ESER\	/E (K	nee)	_	_	_	-	_
Oct 20	at Was	W	_				ESER\			_	_	_	_	_
Oct 27	Car	W	_	IN.	JURE	D RE	ESER\	/E (K	nee)	_	_	_	-	_
Oct 31	at Arz	W	_	IN.	JURE	D RE	ESER\	/E (K	nee)	_	_	_	-	_
Nov 11	Sea	L	_	IN.	JURE	D RE	ESER\	/E (K	nee)	_	_	_	_	_
Nov 17	Arz	W	_	IN.	JURE	D RE	ESER\	/E (K	nee)	_	_	_	-	_
Nov 24	GB	W	_	IN.	JURE	D RE	ESER\	/E (K	nee)	_	_	_	_	_
Dec 1	at Bal	L	_	IN.	JURE	D RE	SER\	/E (K	nee)	_	_	_	_	_
Dec 8	at NO	W	_	IN.	JURE	D RE	ESER\	/E (K	nee)	_	_	_	_	_
		AC	TIVAT	ED FI	ROM	INJ	URED	RES	SERV	E LIS	T 01	112	/14	
Dec 15	Atl	L	1/0	1	1	0	0.0	0.0	0	0	0	0	0	0
Dec 21	LAR	W	1/0	3	3	0	0.0	0.0	0	0	0	0	0	0
Dec 29	at Sea	W	1/0	0	0	0	0.0	0.0	0	0	0	0	0	0
TOTALS			3/0	4	4	0	0.0	0.0	0	0	0	0	0	0

201	ıa	Postseason	

Date	Орр	W/L P/S	Tot	Sol I	<u>Ast</u>	Sk	Yds	Int	Yds	PD	FF	FR	<u>Yds</u>	
		PLACED	ON II	NJURI	ED I	RESE	RVE	(Kne	e) on	1/1	0			
TOTALS	3	0/0	0	0	0	0.0	0.0	0	0	0	0	0	0	

2020														
Date	Орр	W/L	P/S	Tot	Sol	Ast	Sk	Yds	Int	Yds	PD	FF	FR	Yds
Sep 13	Arz	L	_	_	IN	ACTI	VE	_	_	_	_	_	_	_
Sep 20	at NYJ	W	1/0	0	0	0	0.0	0.0	0	0	0	0	0	0
Sep 27	at NYG	W	1/0	0	0	0	0.0	0.0	0	0	0	0	0	0
Oct 4	Phi	L	1/0	0	0	0	0.0	0.0	0	0	0	0	0	0
Oct 11	Mia	L	1/0	2	2	0	0.0	0.0	0	0	0	0	0	0
Oct 18	LAR	W	1/0	0	0	0	0.0	0.0	0	0	0	0	0	0
Oct 25	at NE	W	1/0	1	0	1	0.0	0.0	0	0	0	0	0	0
Nov 1	at Sea	L	1/0	0	0	0	0.0	0.0	0	0	0	0	0	0
Nov 5	GB	L	1/0	0	0	0	0.0	0.0	0	0	0	0	0	0
Nov 15	at NO	L	1/0	1	0	1	0.0	0.0	0	0	0	0	0	0
Nov 29	at LAR	W	1/0	2	1	1	0.0	0.0	0	0	0	0	0	0
Dec 7	Buf	L	1/0	0	0	0	0.0	0.0	0	0	0	0	0	0
Dec 13	Was	L	1/0	0	0	0	0.0	0.0	0	0	0	0	0	0
Dec 20	at Dal	L	1/0	0	0	0	0.0	0.0	0	0	0	0	0	0
Dec 26	at Arz	W	1/1	1	0	1	0.0	0.0	0	0	0	0	0	0
Jan 3	Sea	L	1/1	3	1	2	0.0	0.0	0	0	0	0	0	0
TOTALS			15/2	10	4	6	0.0	0.0	0	0	0	0	0	0





NATE SUDFELD



6-6 × 227 × INDIANA

10.7.93 * MODESTO, CA * 6TH YEAR * FA IN '21

GOLDMINE

Sudfeld comes from a family of missionaries who have made their family business helping others in Third World Nations. His grandfather, Bob Pagett, founded a humanitarian relief organization ran by the Sudfeld family called Assist International that provides medical supplies and provisions with more than 700 projects in over 65 countries. The foundation also provides scholarship funds, freshwater solutions, education and women's empowerment



programs. Through the organization, Sudfeld traveled to Uganda, Kenya and Romania on missions of his own. Sudfeld also brings an element of his game to those he helps, founding sports camps at local schools and building recreation courts and facilities for basketball, volleyball, football and soccer. Volunteers also provide organized practices and athletic shoes to open activities to all participants. "I'm really glad I was able to get out of my little California bubble at a young age," Sudfeld said. "I kind of have a heart for that now." Both of Sudfeld's two older brothers work for the foundation as project managers, while his father currently serves as president and CEO. Charity Navigator gives the organization its highest, four-star rating, and a 91.45 score on a 100-point scale.



SUDFELD'S GOLDEN NUGGETS

- Has a set of twin brothers, both who played football. Matthew was a WR at Brown University (2007-11) and Zach was a TE at the University of Nevada (2007-12) and also spent time with the New York Jets (2013-16) and New England Patriots (2013). Nate and Zach reunited on the field in 2016 when Washington faced the Jets in a preseason matchup.
- Grew up in northern California, 88 miles from the 49ers practice facility. His neighbor and childhood best friend, PGA Tour golfer Bryson DeChambeau, inspired his competitiveness and love for every sport at a young age. "He pushed me and I pushed him. At some level, it gave us this competitive mindset," DeChambeau said. "He was my best friend."

GOLDMINE (CONTINUED)

• Sudfeld honors his family's charity work each year for the NFL's annual My Cause, My Cleats initiative. When Sudfeld joined the Eagles for their Super Bowl LII championship, he and his family received support from friends of the foundation in Romania, Africa, Hungary and Tanzania. "Early on, I was wondering what would I get out of it and what could I give to it, like how can I help?" Sudfeld said. "Actually, going on the trips and going a couple of times I felt, not in a selfish way, that I was getting more out of it than I feel like I am giving. The spirit out there and the people living a simple life, they don't have much but they have a lot of joy in helping each other. It is humbling to give back and see the tangible influence and help that is going on, so I definitely have a heart for stuff like that."







SUDFELD'S CAREER STATISTICS

								PASSII	VG							RUSHIN	G	
YEAR	TEAM	<u>GP</u>	<u>GS</u>	ATT	CMP	PCT	<u>YDS</u>	<u>TD</u>	<u>INT</u>	<u>LG</u>	SK	LST	RTG	<u>ATT</u>	YDS	AVG	<u>LG</u>	TD
2016	WAS	0	0	0	0	-	0	0	0	-	0	0	0.0	0	0	-	-	0
2017	PHI	1	0	23	19	82.6	134	0	0	16	3	24	90.9	1	22	22.0	22	0
2018	PHI	2	0	2	1	50.0	22	1	0	22t	0	0	129.2	2	-2	-1.0	-1	0
2019	PHI	0	0	0	0	_	0	0	0	-	0	0	0.0	0	0	_	_	0
2020	PHI	1	0	12	5	41.7	32	0	1	10	2	16	14.6	2	12	6.0	12	0
TOTALS	S	4	0	37	25	67.7	188	1	1	22 t	5	40	77.3	5	32	6.4	22	0

PLAYOFFS

								PASSIN	G							KUSHING	j .	
YEAR	TEAM	<u>GP</u>	<u>GS</u>	ATT	CMP	PCT	YDS	TD	INT	<u>LG</u>	<u>SK</u>	LST	RTG	<u>ATT</u>	YDS	AVG	<u>LG</u>	TD
2017	PHI	0	0	0	0	-	0	0	0	_	0	0	0.0	0	0	_	_	0
2018	PHI	0	0	0	0	_	0	0	0	_	0	0	0.0	0	0	_	_	0
2019	PHI	0	0	0	0	_	0	0	0	_	0	0	0.0	0	0	-	_	0
TOTALS	3	0	0	0	0	_	0	0	0	-	0	0	0.0	0	0	_	-	0

Additional Statistics:

Fumbles-Lost - 1-1: 2020 (1-1)

Milestones:

NFL Debut: vs. Dal. (12/31/17); First Completion: Regular Season – vs. Dal. (12/31/17) – 4-yard pass to WR Nelson Agholor); First Passing TD: Regular Season - at Was. (12/30/18 - 22-yard pass to WR Nelson Agholor).

SUDFELD'S CAREER HIGHS

Passes Attempted: 23 vs. Dal. (12/31/17) **Completions:** 19 vs. Dal. (12/31/17)

Completion Percentage: 100.0 at Was. (12/30/18) **Passing Yards:** 134 vs. Dal. (12/31/17)

Long Pass: 22t at Was. (12/30/18)

QB Rating: 158.3 at Was. (12/30/18) Passing Touchdowns: 1 at Was. (12/30/18) Rushes: 2 (2 times) Last vs. Was. (1/3/21) **Rushing Yards:** 22 vs. Dal (12/31/17) **Long Rush:** 22 vs. Dal (12/31/17)

SUDFELD'S TRANSACTIONS

Originally a 6th-round (187th overall) draft choice by Was. in 2016... Waived by Was. on 9/2/17... Signed to Phi. practice squad on 9/3/17... Promoted to Phi. active roster on 11/2/17...Re-signed with Phi. on a one-year deal on 4/15/19...Re-signed with Phi. on a one-year deal on 3/18/20...Signed a one-year deal with SF on 4/7/21.







2020 (PHILADELPHIA)

 Appeared in 1 game and completed 5 of 12 atts. for 32 yds. vs. Was. (1/3/21).

2019 (PHILADELPHIA)

· Did not see game action.

2018 (PHILADELPHIA)

- Appeared 2 games and completed 1 of 2 atts. for 22 yds. and 1 TD for a passer rating of 129.2.
- · Recorded 1 passing att. vs. Hou. (12/23).
- Completed his only att. for a TD, the first of his career, and a passer rating of 158.3 vs. Was. (12/30).

2017 (PHILADELPHIA)

 Appeared in 1 game and completed 19 of 23 atts. for a career-high 134 yds and 82.6 comp. pct. vs. Dal. (12/31).

2016 (WASHINGTON)

· Did not see game action.

COLLEGE

Appeared in 37 games (26 starts) at Indiana (2012-15), where he completed 593 of 982 atts. for 7,879 yds. and 61 TDs along with 135 rushing atts. for 132 yds. and 8 TDs. Finished his career as the school's all-time leader in passing TDs (61), passing yds. (7,879), 350-yd. games (six), 300-yd. games (11), four-TD games (five) and three-TD games (10). Also ranked 2nd in school history in comp. pct. (60.3) and comps. (593) while ranking 4th in atts. (983). Completed 247 of 412 atts. for 3,573 yds. and 27 TDs along with 46 carries for 61 yds. and 5 TDs as a senior in 2015, earning Third-Team All-Big Ten honors. Appeared in 6 games and completed 101 of 167 atts. for 1,151 yds. and 6 TDs along with 36 carries for 98 yds. and 2 TDs as a junior in 2014. Appeared in all 12 games and completed 194 of 322 atts. for 2,523 yds. and 21 TDs along with 38 carries and a TD as a sophomore in 2013. Became the third true freshman QB in Indiana history to play and completed 51 of 82 atts. for 632 yds. and 7 TDs along with 15 atts. for 7 yds. in 2012.

PERSONAL

- Attended Modesto (CA) Christian HS and threw for 2,332 yds. and 31 TDs as a senior.
- Set school single-season records in passing yds., passing TDs and passing yds. per game (233.2).
- · Two-year football letterwinner and also played basketball.
- · Member of the National Honor Society.
- · Son of Ralph and Michelle Sudfeld.
- · Majored in liberal studies at Indiana.
- Born Nathan Michael Sudfeld (10/7/93) in Modesto, CA.

INJURY REPORT

2019: Inactive vs. Was. (9/8) with a wrist injury.

SUDFELD'S GAME-BY-GAME

Only games Sudfeld has appeared in on offense are listed

2017 (P <u>Date</u> <u>Dec 31</u> TOTALS	Opp Dal	phia) W/L L	P/S 1/0 1/0	Att 23 23	<u>Cmp</u> 19 19	Pct 82.6 82.6	Yds 134 134	TD 0	<u>Int</u> 0	<u>Lg</u> 16	Sk/Yds 3/24 3/24	Rtg 90.9 90.9	Rsh 1	Yds 22 22	TD 0 0	Total Net Yds. 156 156	Pct. Offense 68.0 68.0
2018 (P		phia) W/L	P/S	Att	Cmp	Pct	Yds	TD	Int	La	Sk/Yds	Rtq	Rsh	Yds	TD	Total Net Yds.	Pct. Offense
Dec 23	Hou	W	1/0	1	0	_	0	0	0	-	0/0	39.6	0	0	0	0	1.0
Dec 30	at Wa	s W	1/0	1	1	100.0	22	1	0	22t	0/0	158.3	2	-2	0	20	14.0
TOTALS			2/0	2	1	50.0	22	1	0	22t	0/0	120.2	2	-2	0	20	7.5
2020 (P		. ,														Total	Pct.
<u>Date</u>	Орр	W/L	P/S	Att	Cmp	Pct	Yds	TD	Int	Lg	Sk/Yds	Rtg	Rsh	Yds	TD	Net Yds.	Offense
Dec 31	Dal	L	1/0	12	5	41.7	32	0	11	10	2/16	14.6	2	12	0	44	26.0
TOTALS			1/0	12	5	41.7	32	0	1	10	2/16	14.6	2	12	0	44	26.0





JAQUISKI TARTT





6-1 × 215 × SAMFORD

2.18.92 × MOBILE, AL × 7TH YEAR × ACQUIRED D-2 IN '15

AWARDS & HONORS

2015: Thomas Herrion Memorial Award

2019: NFL Way to Play (Week 6), NFL Way to Play (Divisional

Round)

GOLDMINE

• In August of 2020, Tartt with Vitality partnered Bowls in San Jose to create the Smart Tartt Smoothie. Ten percent of the proceeds from the smoothie will go to the East Side Union High School District, which serves more than 22,000 students throughout San Jose, including a large population of underprivileged students that come from low income families. East Side Union High



School District is using the donated proceeds to provide students with necessary school supplies, such as access to mobile hotspots and technology devices during a remote learning model in the fall, as well as clothing and transportation vouchers. "The partnership with Vitality Bowls came naturally, as I was already finding myself stopping in for a smoothie about five times a week," said Tartt. "The Smart Tartt is a healthy and fresh form of energy for me, and it's definitely my go-to before and after I train. I think everyone will enjoy the smoothie we developed and it's a great way to help local families with a portion of the proceeds."

• NFL players had the opportunity to participate in the NFL's annual My Cause, My Cleats campaign during a designated home game between Weeks 13-15 of 2018. Tartt and his teammates represented their respective causes with custom-designed cleats in an effort to raise awareness and funding. The Epilepsy Foundation of Northern California is dedicated to providing information, resources, and support to the over 180,000 Northern Californians living with epilepsy. Tartt was inspired by his close friend and manager whose daughter, Aria, was diagnosed with Epilepsy at four months old. No medicine was helping and Aria would have up to 100 seizures a day. But after brain surgery, where a piece of her brain was removed, she is now seizure free. "I want to raise awareness for Epilepsy, a cause folks know little about," said Tartt. "My message to those affected by the disease: Stay strong and know that you are not in this fight alone!"



TARTT'S GOLDEN NUGGETS

- First name is pronounced juh-KWAH-skee.
- Teamed with Next Level Football Camp for his inaugural camp in his hometown of Mobile, AL, on July 9, 2016. The goal of the camp was to allow one day of football training to impact the other 364 days of the year by participants being partnered with a mentor/coach from the camp.
- Named the 49ers Thomas Herrion Memorial Award winner for the 2015 season. The award, as voted on by the coaches, was established in 2005 by 49ers owners Denise and John York and is presented to a rookie or first-year player who best represents the dream of Thomas Herrion.
- Became the sixth player selected in the NFL Draft in Samford school history and holds the distinction of being the first player drafted in the second round or higher.
- Reunited with high school teammate and 49ers 2014 1st round pick DB Jimmie Ward. Both are products of Davidson HS in Mobile, AL. The pair won the Class 6A Region 1 football championship as the school's starting safeties in 2009.

GOLDMINE (CONTINUED)

- On November 26th, 2019, the 49ers teamed up with Martha's Kitchen of San Jose to serve Thanksgiving dinner to over 300 people in need. Members of the team served food, bussed tables and refilled beverages. The team also provided toiletries and giveaways to all those in attendance.
- While visiting his hometown of Mobile during his youth football camp in July of 2016, Tartt was given the key to the city. "If anybody would have told me I would be getting a key to the city of Mobile, I'd have thought they were crazy. It's a wonderful feeling."
- Tartt provided 75 backpacks full of school supplies to 7th





graders at Scarborough Model Middle School of Mobile in preparation for that upcoming school year. Said Tartt, "I met with the Mayor and his team and they decided that this would be the best thing to do. Every year, I'm just trying to do something to give back to my community. It was great to see how happy the kids were."



\times \times \times \times

GOLDMINE (CONTINUED)

• Tartt's young football career has been heavily influenced by his family. He played his first year of organized football in 2009 at Davidson HS in Mobile, AL, to honor his grandfather, Alfred Lewis, who passed away during the summer before his senior year. "The football coaches and my friends wanted me to come out and play, and he really wanted me to play. I really wanted to play again ever since he passed away, so I do this in his memory." Additionally, Jaquiski chose to attend Samford University at the urging of his mother, a traveling nurse who wanted to go there herself because of their pharmacy program.

 A two-time All-American and All-Southern Conference selection, Tartt was the first player in Samford school history to be invited to play in the Reese's Senior Bowl. Just the sixth player selected in the NFL draft in school history, Tartt holds the distinction of being the first player drafted in the second round or higher from Samford University.

						TAR	TT'S CA	REER S	TATIS	STICS						
					TACKLES					IN	ITERCEP ¹	TIONS		F	UMBLES	3
YEAR	TEAM	<u>GP</u>	GS	TOT	SOL	AST	SACKS	YDS	INT	YDS	LG	<u>TD</u>	PD	FF	FR	YDS
2015	SF	15	8	66	57	9	2.0	22.0	1	25	25	0	3	1	0	0
2016	SF	15	6	61	38	23	1.0	10.0	0	0	_	0	3	0	0	0
2017	SF	9	9	54	37	17	0.5	3.0	1	37	37	0	3	0	0	0
2018	SF	8	8	41	32	9	0.0	0.0	1	23	23	0	2	0	0	0
2019	SF	12	12	44	31	13	0.5	2.0	0	0	_	0	2	1	2	0
2020	SF	7	7	28	19	9	0.0	0.0	1	16	16	0	4	0	0	0
TOTALS		66	50	294	214	80	4.0	37.0	4	101	37	0	17	2	2	0
PLAYOFF	S															
					TACKLES					IN	ITERCEP [*]	TIONS		F	UMBLES	•
YEAR	TEAM	<u>GP</u>	GS	TOT	<u>SOL</u>	AST	SACKS	YDS	INT	YDS	<u>LG</u>	<u>TD</u>	PD	FF	FR	YDS
2019	SF	3	3	14	11	3	1.0	1.0	0	0	_	0	0	0	0	0
TOTALS		3	3	14	11	3	1.0	1.0	0	0	_	0	0	0	0	0

Additional Statistics:

Special Teams Tackles - 23: 2015 (1); 2016 (13); 2017 (1); 2018 (1); 2019 (5); 2020 (2)

Milestones:

NFL Debut: vs. Min. (9/14/15); **First Start:** at StL (11/1/15); **First Sack:** Regular Season – vs. Min. (9/14/15 – QB Teddy Bridgewater); Postseason – at KC (2/2/20 – QB Patrick Mahomes); **First FF:** Regular Season – at StL (11/1/15 – WR Tavon Austin); **First INT:** Regular Season – at Cle. (12/12/15 – QB Johnny Manziel); **First FR:** Regular Season – vs. Sea. (11/11/19 – WR D.K. Metcalf)

TARTT'S CAREER HIGHS

Total Tackles: Regular Season - 13 vs. NYJ (12/11/16); Postseason - 8 vs. GB (1/19/20)

Solo: Regular Season – 9 (2 times) Last vs. NYJ (12/11/16); Postseason – 5 (2 times) Last at KC (2/2/20)

Assists: Regular Season – 4 (5 times) Last vs. GB (11/5/20); Postseason – 3 vs. GB (1/19/20)

Passes Defensed: Regular Season - 2 vs. Atl. (11/8/15)

Forced Fumbles: Regular Season – 1 (2 times) Last vs. Sea. (11/11/19) Fumble Recoveries: Regular Season – 1 (2 times) Last vs. Arz. (11/17/19) Interceptions: Regular Season – 1 (4 times) Last vs. Arz. (9/13/20) Interception Yards: Regular Season – 37 vs. Car. (9/10/17) Long Interception Return: Regular Season – 37 vs. Car. (9/10/17) Sacks: Regular Season – 1.0 (3 times) Last vs. NYJ (12/11/16); Postseason – 1.0 at KC (2/2/20)

TARTT'S TRANSACTIONS

Originally a 2nd-round (46th overall) draft choice by SF in 2015...Placed on the Active/Non-Football Injury List on 7/31/16...Activated from the Active/Non-Football Injury List on 8/6/16...Placed on the Injured Reserve List on 11/6/17...Signed a two-year contract extension through 2020 with SF on 4/27/18...Placed on the Injured Reserve List on 12/24/18...Placed on the Injured Reserve List on 11/11/20...Re-signed with SF on a one-year deal on 3/22/21.

350



\times \times \times \times \times

2020

- Started all 7 games in which he appeared and recorded 28 tackles and 1 INT.
- Intercepted Cardinals QB Kyler Murray's pass that was tipped by LB Dre Greenlaw vs. Arz. (9/13), marking his 1st INT of the season and 4th of his career.

2019

- Started all 12 games in which he appeared and registered 44 tackles, 0.5 sack, 2 PDs, 1 FF and a single-season career-high 2 FFs. Also started all 3 postseason games and tallied 14 tackles and 1.0 sack.
- Part of the 49ers secondary that held the Rams to 48 net yds. passing at LAR (10/13), the fewest by an opponent since 1/3/10 at StL (22 yds.).
- Part of the 49ers secondary held Washington to 50 total net yds. passing at Was. (10/20). Along with the 48 total net yds. passing allowed at LAR (10/13), the team's 98 total net yds. passing allowed combined over the last 2 Weeks are the fewest allowed by the team over a 2-game span since allowing 62 total net yds. passing on 11/6/77 at Atl. (29) and 11/13/77 at NO (33) and the 3rd-fewest by the team in a 2-game span in the Super Bowl era according to the Elias Sports Bureau.
- Forced and recovered a Seahawks WR D.K. Metcalf fumble at the 49ers 2-yd. line vs. Sea. (11/11). It marked his first career FR and 2nd career FF.
- Recovered a Cardinals RB Kenyan Drake fumble, his 2nd FR of the season and his career. He becmae the 1st member of the 49ers to register FRs in back-to-back games since CB Perrish Cox in 2014 (1 at Arz. [9/21/14], 1 vs. Phi. [9/28/14]).
- Registered 0.5 sack of Packers QB Aaron Rodgers vs. GB (11/24).
- Helped the 49ers defense hold the Vikings to 147 total net yds. (21 rushing and 126 passing) vs. Min. (1/11/20 NFC-D). The 147 total net yds. allowed are the fewest allowed in a postseason game in franchise history. It also marked the fewest total net yds. allowed in an NFL postseason game since 1/3/15 [Carolina held Arz. to 78 total net yds. (27 rushing and 51 passing)]. The 21 rushing yds. allowed by the 49ers defense is the fewest allowed in a postseason game in franchise history.

2018

- Started all 8 games in which he appeared and registered 41 tackles, 2 PDs and 1 INT before being placed on the Injured Reserve List on 12/24.
- Intercepted Cardinals QB Josh Rosen at Arz. (10/28), marking his 3rd career INT.

2017

- Started all 9 games in which he appeared and registered 54 tackles, 0.5 sack, 1 INT and 3 PDs before being placed on the Injured Reserve List on 11/6.
- Recorded a leaping one-handed catch to pick off Panthers QB Cam Newton vs Car. (9/10), marking his 2nd career INT. His 1st INT came at Cle. (12/12/15 - QB Johnny Manziel). Tartt also registered a career-long 37-yd. return on the INT.
- Along with DL Xavier Cooper, the duo combined to sack Colts QB Jacoby Brissett at Ind. (10/8).

2016

- Appeared in 15 games (6 starts) and registered 61 tackles, 1.0 sack and 3 PDs.
- Recorded a career-high 13 tackles and 1.0 sack vs. NYJ (12/11), taking down QB Bryce Petty for a 10-yd. loss to mark his 1st sack of the season and 3rd of his career.
- Part of a 49ers defense that allowed 177 net yds. (99 rush, 78 pass) at LAR (12/24), the fewest given up by the 49ers defense in a single game since 11/19/12 vs. Chi. (143; 85 rush, 58 pass).

2015

- Appeared in 15 games (7 starts) and registered 66 tackles, 2.0 sacks, 1 INT and 3 PDs during his rookie season.
- Made his NFL debut vs. Min. (9/14) and recorded his 1st career sack, taking down Vikings QB Teddy Bridgewater for a 14-yd. loss.
- Made the 1st start of his NFL career at StL (11/1), and registered his 1st career FF, knocking the ball loose from Rams WR Tavon Austin in the 1st quarter.
- Registered a career-high 10 tackles and 1.0 sack at Chi. (12/6), bringing down Bears QB Jay Cutler for his 2nd career sack.
- Recorded the 1st INT of his career and 1 PD at Cle. (12/13), intercepting former Browns QB Johnny Manziel and returning it 25-yds.

COLLEGE

Played in 44 games and totaled 277 tackles, 6 INTs, 20 PDs and 6.5 TFLs in his career. As a senior, named to the American Football Coaches Association FCS All-America team and Second-Team AP All-America team. Also named First-Team All-SoCon. Finished 2nd on the team with 62 tackles, 1 INT, 1 PD and 3.0 TFLs. In 2013, named First-Team All-SoCon and Second-Team All-America. Started 12 games and registered 98 tackles, 1 INT and 9 PDs. As a sophomore, earned First-Team All-America and First-Team All-SoCon honors. Led the team with 94 tackles, 4 INTs and 10 PDs. In 2011, played in 10 games and recorded 23 tackles. Redshirted in 2010.

PERSONAL

- Attended W.P. Davidson (Mobile, AL) HS where he did not play organized football until his senior year. Tallied 72 tackles during the season, including 2 INTs, 5 PDs, 1 FF and 1 FR.
- Also participated in basketball and was named to the Mobile Press-Register High School Basketball All-Academic Team.
- Born Jaquiski Tartt (2/18/92) in Mobile, AL.
- · Majored in geography at Samford.

INJURY REPORT

2015: Inactive vs. StL (1/3/16) with a knee injury.

2016: Inactive at Buf. (10/16) with a quad injury.

2017: Placed on the Injured Reserve List on 11/6 with an arm injury.

2018: Inactive 7 games [at KC (9/23), at LAC (9/30), vs. Oak. (11/1), vs. NYG (11/12), vs. Den. (12/9), vs. Sea. (12/16) & vs. Chi. (12/23)] with a shoulder injury. Placed on the Injured Reserve List on 12/24 with a shoulder injury.

2019: Inactive 4 games [at NO (12/8), vs. Atl. (12/15), vs. LAR (12/21) and at Sea. (12/29)] with a rib injury.

2020: Inactive 2 games [at NE (10/25) and at Sea. (11/1)] with a groin injury. Placed on the Injured Reserve List on 11/11 with a toe injury.



TARTT'S GAME-BY-GAME

											-111			UA	ME-DI-	UHIV												
2015															2018													
Date	Opp	W/L	P/S	Tot	Sol	Ast	Sk	Yds	Int	Yds	PD	FF	FR '	Yds	Date	Opp	W/L	P/S	Tot	Sol A	۱st	Sk Y	'ds In	t Yds	PD	FF	FR Y	ds
Sep 14	Min	W	1/0	4	4	0		14.0	0	0	0	0	0	0	Sep 9	at Min	L	1/1	6				0.0		1	0		0
Sep 20	at Pit	Ĺ	1/0	0	0	0		0.0	0	0	0	0	0	0	Sep 16	Det	W	1/1	5				0.0		0	0		0
Sep 27	at Arz	Ĺ	1/0	1	1	0		0.0	0	0	0	0	0	0	Sep 23	at KC	Ľ	_	_				oulder)		_	_	_	_
Oct 4	GB	Ĺ	1/0	Ö	0	0		0.0	0	0	0	0	0	0	Sep 30	at LAC		_					oulder)					
	at NYG		1/0	3	3		0.0			0		0						_ 1/1	3				0.0 0	0	_	0	0	_
Oct 11						0			0		0		0	0	0ct 7	Arz	L						- 1		0			0
Oct 18	Bal	W	1/0	4	3	1		0.0	0	0	0	0	0	0	Oct 15	at GB	L	1/1	9			0.0		0	0	0		0
Oct 22	Sea	L	1/0	9	6	3	0.0		0	0	0	0	0	0	Oct 21	LAR	L	1/1	7	-		0.0			0	0		0
Nov 1	at StL	L	1/1	8	6	2	0.0		0	0	0	1	0	0	Oct 28	at Arz	L	1/1	1			0.0 (23	1	0	0	0
Nov 8	Atl	W	1/1	4	3	1		0.0	0	0	2	0	0	0	Nov 1	0ak	W	-	_				oulder)		_	-	_	-
Nov 22	at Sea	L	1/1	8	7	1		0.0	0	0	0	0	0	0	Nov 12	NYG	L		_				oulder)		_	-	_	_
Nov 29	Arz	L	1/1	5	5	0	0.0		0	0	0	0	0	0	Nov 25	at TB	L	1/1	6				0.0	0	0	0		0
Dec 6	at Chi	W	1/1	10	9	1		8.0	0	0	0	0	0	0	Dec 2	at Sea	L	1/1	4				0.0	0	0	0	0	0
Dec 13	at Cle	L	1/1	7	7	0		0.0	1	25	1	0	0	0	Dec 9	Den	W	_	_				oulder)		_	-	_	_
Dec 20	Cin	L	1/1	1	1	0	0.0	0.0	0	0	0	0	0	0	Dec 16	Sea	W	_	_	INA	CTIV	/E (Sh	oulder)	_	_	-	_	_
Dec 27	at Det	L	1/1	2	2	0	0.0	0.0	0	0	0	0	0	0	Dec 23	Chi	L	_	_	INA	CTIV	/E (Sh	oulder)	_	-	_	_	_
Jan 3	StL	W	_	_	IN	IACTI	IVE (Ł	(nee)	_	_	_	_	_				PI	ACED	ON II	NJURE	ED R	ESER	VE (Sh	oulde	r) 01	V 12	/24	
TOTALS			15/8	66	57	9	2.0	22.0	1	25	3	1	0	0	TOTALS			8/8	41	32	9	0.0	0.0 1	23	2	0	0	0
2016															2019													
Date	Орр	W/L	P/S	Tot	Sol	Ast	Sk	Yds	Int	Yds	PD	FF	FR	Yds	Date	Орр	W/L	P/S	Tot	Sol A	\st_	Sk Y	'ds In	t Yds	PD	FF	FR Y	ds
Sep 12	LAR	W	1/0	1	1	0	0.0	0.0	0	0	0	0	0	0	Sep 8	at TB	W	1/1	5	3	2	0.0	0.0	0	0	0	0	0
Sep 18	at Car	L	1/0	3	2	1	0.0	0.0	0	0	0	0	0	0	Sep 15	at Cin	W	1/1	5	2	3	0.0	0.0	0	0	0	0	0
Sep 25	at Sea	L	1/0	2	1	1		0.0	0	0	0	0	0	0	Sep 22	Pit	W	1/1	3			0.0			1	0	0	0
0ct 2	Dal	L	1/0	4	3	1		0.0	0	0	0	0	0	0	0ct 7	Cle	W	1/1	5	3		0.0		0	0	0		0
Oct 6	Arz	Ĺ	1/0	5	3	2		0.0	0	0	1	0	0	0	Oct 13	at LAR		1/1	2			0.0			0	0		0
Oct 16	at Buf	Ĺ	_	_				Quad)	_	_	_	_	_	_	Oct 20			1/1	4			0.0	- 1		0	0	0	0
Oct 23	TB	Ĺ	1/0	2	1	1		0.0	0	0	0	0	0	0	Oct 27	Car	W	1/1	1			0.0			1	0		0
Nov 6	NO	Ĺ	1/0	1	1	0		0.0	0	0	1	0	0	0	Oct 31	at Arz	W	1/1	4			0.0			Ö	0		0
Nov 13	at Arz	Ĺ	1/0	Ö	0	0	0.0		0	0	0	0	0	0	Nov 11	Sea	Ľ	1/1	5			0.0 (- 1		0	1	1	0
Nov 13	NE	Ĺ	1/0	2	1	1	0.0		0	0	0	0	0	0	Nov 17	Arz	W	1/1	3			0.0 (0	0	i	0
Nov 20	at Mia		1/1			1		0.0			0	0			Nov 17	GB		1/1							0	0		-
	at Chi	L	1/1	3 5	2	-			0	0		0	0	0		at Bal	W	1/1	4 3			0.5 2			0	1	0	0
Dec 4		L			1	4		0.0	0		0		0	0	Dec 1		L								U	0	U	0
Dec 11	NYJ	L	1/1	13	9	4		10.0	0	0	0	0	0	0	Dec 8	at NO	W	-	_			IVE (Ri			_	-	_	_
Dec 18	at Atl	L	1/1	9	7	2		0.0	0	0	0	0	0	0	Dec 15	Atl	L	-	_			IVE (Ri		_	_	-	_	_
Dec 24	at LAR	VV	1/1	7	3	4		0.0	0	0	0	0	0	0	Dec 21	LAR	W	-	_			IVE (Ri		_	_	-	_	_
Jan 1	Sea	L	1/1	4_	3	_1_		0.0	0	0	1	0	0	0_	<u>Dec 29</u>	at Sea	W	-				IVE (Ri				<u> </u>		
TOTALS			15/6	61	38	23	1.0	10.0	0	0	3	0	0	0	TOTALS			12/12	44	31	13	0.5 2	2.0 0	0	2	1	2	0
2017	_		D (0				-								Z													
<u>Date</u>			P/S					Yds							0000													
Sep 10	Car	L	1/1	7	7	0		0.0	1	37	1	0	0	0	2020	_						-						
Sep 17	at Sea	L	1/1	5		3		0.0		0	1			0	Date			P/S										
Sep 21	LAR	L	1/1	7	6	1		0.0	0	0	1	0	0	0	Sep 13		L	1/1	4				0.0 1		1	0		0
Oct 1	at Arz	L	1/1	6	3	3		0.0	0	0	0	0	0	0	Sep 20	at NYJ		1/1	4	3			0 0.0		0	0	0	0
Oct 8	at Ind	L	1/1	7	3	4	0.5	3.0	0	0	0	0	0	0	Sep 27	at NYG	W	1/1	3				0.0		1	0	0	0
Oct 15	at Was	L	1/1	6	4	2	0.0	0.0	0	0	0	0	0	0	Oct 4	Phi	L	1/1	3				0.0		1	0	0	0
Oct 22	Dal	L	1/1	6	5	1		0.0	0	0	0	0	0	0	Oct 11	Mia	L	1/1	7	5			0.0 0.0		0	0	0	0
Oct 29	at Phi	L	1/1	7	5	2		0.0	0	0	0	0	0	0	Oct 18	LAR	W	1/1	0			0.0			0	0	0	0
Nov 5	Arz	Ĺ	1/1	3	2	1		0.0		0	0	0	0	0	Oct 25	at NE	W	_	_			/E (Gr			_	_	_	_
	-		ACED												Nov 1	at Sea		_	_			/E (Gr			_	_	_	_
TOTALS			9/9					3.0			3		0	0	Nov 5	GB	Ĺ	1/1	7			0.0			1	0	0	0
											-		-	-				ACED									_	-
															TOTALS			7/7					0.0 1				0	_
																				. •	-	'	·		•	-	-	
																									ļ			
																							'			'		
																							- 1		1			





LAKEN TOMLINSON





6-3 × 315 × DUKE

2.9.92 × CHICAGO, IL × 7TH YEAR × ACQUIRED TR IN '17 - DET.

AWARDS & HONORS

2018: Bobb McKittrick Award 2020: Bobb McKittrick Award

GOLDMINE

The 49ers hosted the third annual Crucial Catch Fashion Show presented by Dignity Health in October of 2019, featuring cancer warriors representing all cancers as they modeled apparel donated by Levi's. Tomlinson and his teammates were paired with each of the warriors to share their stories of strength and courage with the audience and walk the runway.



Prior to Week 2's matchup in Cincinnati during the 2019 season, the 49ers spent time in Youngstown, OH, where they participated in the Community Blitz. Tomlinson and some of his teammates visited the Akron Children's hospital as players went from room to

room to visit and meet some of the young patients.



In November of 2019, the 49ers teamed up with Martha's Kitchen of San Jose to serve Thanksgiving dinner to over 300 people in need. Members of the team served food, bussed tables and refilled beverages. The team also provided toiletries and giveaways to all those in attendance.




Tomlinson and his teammates joined Levi's in support of breast, colon and pediatric cancer warriors at the Crucial Catch Fashion Show presented by Dignity Health in October of 2018. 49ers players and cancer warriors took to the runway to show off their attire and share their stories of strength and courage with the audience.

TOMLINSON'S GOLDEN NUGGETS

- Moved to America from Jamaica when he was close to 11 years old, where was raised by his single mother in the Rogers Park section of Chicago, IL.
- In 2018 and 2020, was selected as the Bobb McKittrick Award winner, which is given annually to the 49ers offensive lineman who best represents the courage, intensity and sacrifice displayed by the longtime offensive line coach, during his 21 years of service to the 49ers. The award was established by the 49ers in 1999, and is voted on by the offensive line.
- 🤲 Was on the track & field team in high school where he participated in both the discus and shot put competitions.
- Named Academic All-ACC all four years of his college career at Duke (2011-14).

During Week 13 of the 2020 season, 49ers players wore custom cleats as a part of the NFL's annual My Cause, My Cleats campaign. Tomlinson and his teammates highlighted their respective causes, with Tomlinson representing the National Alliance on Mental Illness. The 49ers joined forces



with Martha's Kitchen of San Jose as part of their Community Tuesday kickoff event in September of 2018. Tomlinson and teammates took part in the event by serving dinner to nearly 200 residents in need, refilling beverages and bussing tables. Both the 49ers and Levi's Stadium partner with Martha's Kitchen throughout the year by donating excess food after stadium events. Martha's Kitchen's mission is to "feed the hungry with dignity, no questions asked, no judgements made."







GOLDMINE (CONTINUED)

- Growing up in Jamaica, Tomlinson always aspired to serve in the healthcare industry. After his football career, he plans to become a neurosurgeon. Tomlinson has always taken education seriously, commuting 90 minutes each day to and from school to receive a quality education in high school. He went on to graduate from Duke University with a bachelor's degree in evolutionary anthropology and psychology. While currently focused on football, Tomlinson still finds time to shadow doctors to help prepare for a career in the medical field after his retirement from the NFL. Athletes everywhere can look to Tomlinson as proof that balancing academics and athletics can be difficult but achievable. He enjoys being a role model for kids, but plans to take it a step further. "I want to improve the healthcare system in Jamaica. I believe it is the best way to directly help people in need and make a difference," said Tomlinson.
- NFL players had the opportunity to participate in the NFL's annual My Cause, My Cleats campaign during Week 14 of the 2019 season. Tomlinson and his teammates represented their respective causes with custom-designed cleats in an effort to raise awareness and funding. Tomlinson represented NAMI, and said, "I play for all those struggling with mental health."



 NFL players had the opportunity to participate in the NFL's annual My Cause, My Cleats campaign during a designated home game between Weeks 13-15 of 2018. Tomlinson and his teammates represented their respective causes with custom-designed cleats in an effort to raise awareness and funding. The National Alliance on Mental Illness is dedicated to building better lives for the millions of Americans affected by mental illness.



In 2014, Tomlinson won the Orange Bowl-FWAA Courage Award which is presented by a select group of writers from the FWAA to an athlete that displays courage on and off the field, including overcoming an injury or living through hardship. "My mother has been the greatest influence on my life, and none of this recognition would be possible without her sacrifice, love and support," said Tomlinson as he received the award. After growing up in Jamaica and moving to the United States when he was 10, he gives all the credit for who he is today to his mother. "It means the world to me to make her proud. If not for her, I could still be in Jamaica, living a life of poverty. Every time I go home or have an opportunity to talk to my mother, she always tells me before she hangs up, 'Laken, I love you and I'm extremely proud of you and everything that you do for our family. Keep doing what you are doing. The Lord has a plan for you, Laken."



TOMLINSON'S CAREER STATISTICS

GAMES/STARTS – 94/86: 2015 (16/14); 2016 (16/10); 2017 (15/15); 2018 (16/16); 2019 (16/16); 2020 (16/16) **POSTSEASON GAMES/STARTS – 4/4:** 2016 (1/1); 2019 (3/3)

Additional Statistics:

Tackles – 4: 2015 (1); 2017 (1); 2019 (2) **Fumble Recoveries – 2:** 2018 (1); 2020 (1) **Special Teams Tackles – 1:** 2019 (1)

Milestones:

NFL Debut: at SD (9/13/15); First Start: at SD (9/13/15)

TOMLINSON'S TRANSACTIONS

Originally a 1st—round (28th overall) draft choice by Det. in 2015...Traded to SF on 8/31/17...Signed a three—year contract extension through 2021 with SF on 6/22/18.

354



2020 (SAN FRANCISCO)

- · Started all 16 games on the offensive line.
- Helped the team rush for 122 yds. on 37 carries and did not allow a sack on 33 pass atts. by QB Jimmy Garoppolo vs. LAR (10/18).
- Part of an offensive line that did not allow a sack as QB Nick Mullens threw for 316 yds. on 39 pass attempts vs. Buf. (12/7).

2019 (SAN FRANCISCO)

- Started all 16 games at LG. Also started all 3 postseason games at LG.
- Part of an offensive line that helped the 49ers rush for 259 yds. at Cin. (9/22), the most by the team since 12/20/14 vs. SD (355 rushing yds.). It also marked the most rushing yds. by the team on the road since 11/29/10 at Arz. (261 rushing yds.). Additionally, the offensive line did not allow a sack on 25 pass attempts by QB Jimmy Garoppolo and 1 attempt by WR Dante Pettis.
- Helped the 49ers rush for 275 yds. and 2 TDs on 40 carries (6.9 avg.) vs. Cle. (10/7), the most rushing yds. by the team in a single game since 12/20/14 (355 vs. SD).
- Helped the 49ers rush for 232 yds. and 5 TDs on 38 carries (6.1 avg.) vs. Car. (10/27). The 5 rushing TDs were the most by the 49ers in a single-game since 10/18/92 vs. Atl. (5 rushing TDs).
- Helped the 49ers offense rush for 186 yds. and 2 TDs on 47 carries vs. Min. (1/11/20 - NFC-D). The 47 rushing atts. are the most in a postseason game in franchise history and the 186 rushing yds. are the 5th-most in a postseason game in franchise history.
- Part of an offensive line that helped the 49ers rush for 285 yds. and 4 TDs on 42 atts. (6.8 avg.) vs. GB (1/19/20 NFC-C). The team's 285 total rushing yds. were the 2nd-most in postseason franchise history, and the 6th-most by any team in the postseason since 1970. The 285 rushing yds. by the 49ers offense are the most in a Conference Championship Game since 1970.

2018 (SAN FRANCISCO)

- · Started all 16 games he appeared in at LG.
- Part of an offensive line that did not allow a sack on 22 passing atts. by QB Nick Mullens vs. Oak. (11/1). It marked the first time the team did not allow a sack since 12/31/17 at LAR (33 atts. - QB Jimmy Garoppolo).
- Tomlinson and the offensive line did not allow a sack on 39 atts. by QB Nick Mullens vs. NYG (11/12). It marked the first time since Weeks 3-4 of the 2000 season that the team did not allow a sack in consecutive weeks [34 atts. by QB Jeff Garcia at StL (9/17/00); 26 atts. by Garcia at Dal. (9/24/00)].

2017 (SAN FRANCISCO)

- Started 15 games at LG and helped the 49ers offense register 349.2 yds. per game, the most by the team since 2012 (361.8).
- The 49ers offense rushed for 159 yds. on 19 carries (8.37 avg.) at Sea. (9/17). The team's 8.37 avg. yds. per carry was the 3rd highest avg. against the Seahawks all-time and it also marked the 6th highest single-game avg. by the team in franchise history.
- The 49ers offensive line helped pave the way vs. NYG (11/12) as the team registered a season-high 474 net yds. from scrimmage, including 186 yds. rushing. Also did not allow a sack on 25 atts. by QB C.J. Beathard.
- Part of an offensive line that amassed 461 net yds. of offense (169 rushing, 292 passing) and did not allow a sack at LAR (12/31).

2016 (DETROIT)

- Appeared in all 16 games for the 2nd consecutive season, making 10 starts along the offensive line.
- Started at RG vs. LAR (10/16), helping the Lions offense net 348 total yds. and make two 4th down conversions, while also allowing no sacks in the game.
- Was part of an offensive line that helped the Lions total 308 yds. of offense in a 16-13 victory vs. Min. (11/24).
- Started at LG vs. Chi. (12/11) and helped the Lions tally 114 total rushing yds.
- Started at LG for the 3rd consecutive game at Dal. (12/26).
- Started on an offensive line that allowed Detroit Lions QB Matthew Stafford to throw for 347 yds. and Detroit Lions RB Zach Zenner rush for a career-high 69 yds. and 1 TD vs. Green Bay (1/1/17).
- Started at LG in the Wild Card playoff game at Sea. (1/7/17 NFC WC).

2015 (DETROIT)

- Started in 4 of the team's 16 games in his 1st NFL season.
- Made his 1st career start along the offensive line at SD (9/13).
- · Saw action at guard at Min. (9/20).
- Made his 2nd career start at LG at Sea. (10/5) along an offensive line that allowed no sacks.
- Started at LG vs. Chi. (10/18) where he contributed to an offense that produced 4 TDs, a season-high 546 yds. in total offense, including 155 rushing yds.
- Was part of an offensive line that helped produce 109 rushing yds. and 1 TD vs. Oak. (11/21).
- Started at LG vs. Phi. (11/22) as the offense produced 100-or-more yds. rushing for the 2nd straight game.
- Was part of an offensive line that helped the team reach 100-ormore yds. rushing in four-consecutive games at StL (12/13).

COLLEGE

Started all 52 games in which he appeared in during five years at Duke (2010-14). As a senior in 2014, was a consensus All-America selection and was named First-Team All-ACC by both the league's head coaches and Atlantic Coast Sports Media Association. Started all 13 games as Duke's offensive line led the nation in fewest TFLs allowed per game (3.15) and ranked 1st in the ACC in sacks allowed per passing att. (36.23) and 2nd in sacks allowed per game (1.00). Was named First-Team All-ACC as a junior in 2013. In 2012, played a team-high 1,048 total snaps while starting all 13 games at RG. As a redshirt-freshman in 2011, was named First-Team Freshman All-America by Sporting News after starting all 12 games at RG.

PERSONAL

- Attended Lane Technical College Prep (Chicago, IL) HS where he earned all-state honors as a senior from both the Illinois High School Football Coaches Association and Chicago Tribune after being named team MVP.
- · At Lane, he also competed in track & field in discus and shot put.
- · Married to the former Rachel Roberts.
- Graduated from Duke with degrees in both evolutionary anthropology and psychology.
- Born Laken Tomlinson (2/9/92) in Chicago, IL.





JASON VERRETT





6.18.91 × FAIRFIELD, CA × 8TH YEAR × ACQUIRED FAIN '19

AWARDS & HONORS

2015: Pro Bowl

2020: Hazeltine Iron Man Award, Ed Block Courage

Award



GOLDMINE

Throughout his NFL career, Verrett has been involved in multiple community outreach initiatives, looking to positively impact the public. One that he frequently partakes in is the Play 60 program, which encourages kids to spend at least 60 minutes a day outside. During the events, players engage with young fans through drills, scrimmages, and more. As a professional football player, Verrett knows the importance of staying active and passes that wisdom on when he can. "Fol-



low your heart, keep your dreams alive," he said. "That was something I did when I was younger. I just kept my dream alive, all about football. Making sure I took care of my body. All the right things to keep me going."

 Prior to the 2016 spring workouts, Verrett attempted to break a Guinness World Record. To break the record, Verrett needed to have some pretty decent speed. Evidently, he was too fast. On National High Five Day, the cornerback tried to break the world record for most high fives in one minute. In order to break the record, his attempt needed to be captured on video with a clear shot of each high five. Three hundred fans lined up to help him



with the feat. Reaching every hand in 40 seconds, Verrett ran too quickly for the camera to follow him on a golf cart. Sadly, Verrett had to return to his workout and wasn't able to officially beat the previous record.

• In December of 2018, Verrett spent his time with the Vacaville Neighborhood Boys and Girls Club, providing the kids with 50 winter coats, gift cards, and a bounty of toys. "Our Christmas party brings together the best in our community, especially the kids. They never know what gifts they will receive, or if they will even receive a gift," said Anna Eaton, executive director of the club. "[they] all were especially warmed to know that a community member thought of them."

VERRETT'S GOLDEN NUGGETS

- Named the 49ers Hazeltine Iron Man Award winner for the 2020 season. The award is named for former linebacker Matt Hazeltine, a 13-year performer who played more seasons at linebacker than any other 49ers player. Known for his durability and dedication, Hazeltine passed away in 1987 from ALS, and Bill Walsh established the award in his honor that year. The award is given annually to the most courageous and inspirational defensive player as voted upon by the defensive coaches.
- Named the 49ers Ed Block Courage Award recipient in 2019. The Ed Block Courage Award is named after Ed Block, the former head athletic trainer of the Baltimore Colts of 23 years. Block was a pioneer in his profession and a respected humanitarian whose most passionate cause was helping children of abuse. The award is presented in his name each year to the player that exemplified a commitment to sportsmanship and courage. Ed Block Courage Award winners from each of the 32 NFL teams are honored at a banquet in Baltimore, MD.
- Is distant cousins with ESPN SportsCenter anchor Stan Verrett.
- In June of 2019, Verrett held "Feeva's Fun Fest" in Fairfield, CA, which hosted free activities such as bubble soccer, kickball, Jenga, cornhole and connect four, among others.
- Appeared on an episode of The Tonight Show with Jimmy Fallon prior to the 2014 NFL Draft at Radio City Music Hall. Verrett starred alongside seven other Draft hopefuls, including Odell Beckham Jr. and Teddy Bridgewater.

GOLDMINE (CONTINUED)

• Marvel's blockbuster Black Panther is a favorite of many, including cornerback Jason Verrett. When the film debuted in February of 2017, Verrett took 350 local students from Rodriguez High School to a screening. Verrett, a 2009 graduate of the school, acted like a superhero himself, hoping to uplift the kids who might not have been able to afford to see the film otherwise. The movie, which is set in Oakland and a fictional country in Africa called Wakanda, is highlighted by an African superhero and sports a primarily African-American cast. "I just think it's great. It's Marvel, first of all, plus it's so great for young kids to be able to have a superhero they admire and draw inspiration from," Verrett said.



$\times \times \times \times \times$

VERRETT'S CAREER STATISTICS

					TACKLES					ll ll	NTERCEP'	TIONS		F	UMBLES	
YEAR	TEAM	<u>GP</u>	GS	<u>TOT</u>	<u>SOL</u>	<u>AST</u>	SACKS	YDS	INT	YDS	<u>LG</u>	<u>TD</u>	<u>PD</u>	FF	FR	YDS
2014	SD	6	4	19	18	1	0.0	0.0	1	0	0	0	4	0	0	0
2015	SD	14	13	47	42	5	0.0	0.0	3	68	68t	1	12	0	0	0
2016	SD	4	4	13	11	2	0.0	0.0	1	0	0	0	3	0	0	0
2017	LAC	1	1	1	1	0	0.0	0.0	0	0	_	0	0	0	0	0
2018	LAC	_	_	-	INJU	JRED RES	ERVE (Achilles)	-	_	-	_	-	-	-	-	_
2019	SF	1	0	0	0	0	0.0	0.0	0	0	_	0	0	0	0	0
2020	SF	13	13	60	50	10	0.0	0.0	2	0	0	0	7	0	0	0
TOTALS		39	35	140	122	18	0.0	0.0	7	68	68t	1	26	0	0	0

PLAYOFFS

						TACKLES					IN	TERCEP	TIONS		F	UMBLES	
Y	EAR	TEAM	<u>GP</u>	<u>GS</u>	<u>TOT</u>	<u>SOL</u>	AST	SACKS	YDS	<u>INT</u>	YDS	<u>LG</u>	<u>TD</u>	<u>PD</u>	FF	FR	YDS
2	2018	LAC	-	-	_	INJU	JRED RES	SERVE (Achilles)	-	-	-	-	-	-	-	-	_
2	2019	SF	_	_	-	INJU	JRED RES	SERVE (Knee)	_	_	_	_	_	_	_	_	_
T	OTALS		0	0	0	0	0	0.0	0.0	0	0	_	0	0	0	0	0

Additional Statistics:

Special Teams Tackles - 1: 2016 (1)

Milestones:

NFL Debut: at Arz. (9/8/14); **First Start:** vs. Sea. (9/14/14); **First INT:** Regular Season – at Oak. (10/12/14 - QB Derek Carr); **First INT Returned for a TD:** Regular Season – vs. Chi. (11/9/15 - QB Jay Cutler - 68 yds.)

VERRETT'S CAREER HIGHS

Total Tackles: Regular Season – 11 vs. Buf. (12/7/20) **Solo:** Regular Season – 11 vs. Buf. (12/7/20)

Assists: Regular Season – 3 vs. GB (11/5/20)

Interceptions: Regular Season -1 (7 times) Last vs. Was. (12/13/20) **Passes Defensed:** Regular Season -3 (2 times) Last vs. Chi. (11/9/15)

VERRETT'S TRANSACTIONS

Originally a 1st—round (25th overall) draft choice by SD in 2014...Placed on the Injured Reserve List on 11/15/14...Placed on the Injured Reserve List on 10/7/16... Placed on the Active/Physically Unable to Perform List on 7/29/17...Activated from the Active/Physically Unable to Perform List on 8/4/17...Placed on the Injured Reserve List on 9/23/17...Placed on the Injured Reserve List on 9/11/18...Signed a one—year deal with SF on 3/14/19...Placed on the Injured Reserve List on 10/3/19...Re—signed with SF on a one—year deal on 4/13/20...Re—signed with SF on a one—year deal on 4/1/21.



\times \times \times \times

2020 (SAN FRANCISCO)

- Started all 13 games in which he appeared and recorded 60 tackles, 2 INTs and 7 PDs.
- Intercepted Rams QB Jared Goff on 4th-and-goal in the 3rd Qtr. vs. LAR (10/18), marking his 1st INT of the season and first since 9/11/16 as a member of the San Diego Chargers.
- Intercepted Washington Football Team QB Alex Smith late in the 1st half vs. Was. (12/13), marking his 2nd INT of the season and 7th of his career. His 2 INTs on the season were the most in a season by him since 2015 (3 INTs).

2019 (SAN FRANCISCO)

 Placed on the Injured Reserve List on 10/3, where he spent the rest of the season.

2018 (LOS ANGELES CHARGERS)

Placed on the Injured Reserve List on 9/1, where he spent the entire season.

2017 (LOS ANGELES CHARGERS)

Made the start in the first game of the season at Den. (9/11), registered 1 tackle and was later placed on the Injured Reserve List on 9/23.

2016 (SAN DIEGO)

- Started in each of the team's first 4 games of the season, adding 13 tackles, 3 PDs and 1 INT. Placed on the Injured Reserve List on 10/7.
- Registered 2 tackles, 1 INT and 1 PD at KC (9/11), intercepting Chiefs QB Alex Smith.

2015 (SAN DIEGO)

- Appeared in a career-high 14 games (13 starts), finishing with 47 tackles, 12 PDs and 3 INTs.
- Finished with 3 PDs and 1 INT vs. Chi. (11/9), returning a Bears QB Jay Cutler pass 68 yds. for a TD.
- Registered 4 tackles, 1 INT and 1 PD vs. Den. (12/6), intercepting Broncos QB Brock Osweiler.
- Added a career-high 8 tackles and 1 INT in consecutive weeks at KC (12/13).

2014 (SAN DIEGO)

- Played in 6 games (4 starts) and registered 19 tackles, 4 PDs and 1 INT prior to being placed on the Injured Reserve List on 11/15.
- Made his NFL debut at Arz. (9/8), adding 4 tackles and 1 PD.
- Registered 5 tackles in his first career start vs. Sea. (9/14).
- Finished with a season-high 6 tackles, 2 PDs and the first INT of his career at Oak. (10/12), intercepting Raiders QB Derek Carr.

COLLEGE

Played three seasons (2011-13) at Texas Christian after spending the 2010 season at Santa Rosa (CA) Junior College. Appeared in 37 games (34 starts) for the Horned Frogs, finishing with 160 tackles, 10 TFLs, 35 PDs and 9 INTs. As a senior in 2013, was named Big 12 Co-Defensive Player of the Year and First-Team All-Big 12 in addition to Associated Press Second-Team All-America honors. Made 11 starts and finished with 39 tackles, 14 PDs, 3.5 TFLs, 2 INTs, 1.0 sack and 1 FF. In 2012, started 13 games and tied for the most INTs in the Big 12 (6) to go along with a Big 12-high 22 PDs and was named Third-Team All-America by the AP. As a sophomore, appeared in 13 games (10 start), finished with 58 tackles, 4 PDs, 1.5 TFLs and 1 INT and earned Honorable Mention All-Mountain West honors following his freshman season at Santa Rosa Junior College. At SRJC, earned First-Team All-NorCal and California Community College Athletic Association All-State honors after picking up 44 tackles, 4 INTs and 6 PDs.

PERSONAL

- Attended Rodriguez (Fairfield, CA) HS where he played RB and DB and was a two-time all-Solano County and all-Sac Joaquin selection.
- Born Jason Maurice Verrett (6/18/91) in Fairfield, CA.
- · Graduated from TCU with a bachelor's degree in communication.

INJURY REPORT

2014: Inactive vs. Jax. (9/28) with a hamstring injury. Missed 2 games [vs. KC (10/19) and at Mia. (11/2)] with a shoulder injury. Placed on the Injured Reserve List on 11/15 with a shoulder injury.

2015: Inactive at Den. (1/3/16) with a hamstring injury.

2016: Placed on the Injured Reserve List on 10/7 with a knee injury.

2017: Placed on the Injured Reserve List on 9/23 with a knee injury.

2018: Placed on the Injured Reserve List on 9/1 with an achilles injury.

2019: Inactive at TB (9/8) with an ankle injury and placed on the Injured Reserve List on 10/3 with a knee injury.

2020: Inactive 2 games [vs. Arz. (9/13) and at NYJ (9/20)] with a hamstring injury.



VERRETT'S GAME-BY-GAME

2014 (Sa	an Dieg	0)												
Date	Орр	W/L	P/S	Tot	Sol	Ast	Sk	Yds	Int	Yds	PD	FF	FR	Yds
Sep 8	at Arz	L	1/0	4	3	1	0.0	0.0	0	0	1	0	0	0
Sep 14	Sea	W	1/1	5	5	0	0.0	0.0	0	0	0	0	0	0
Sep 21	at Buf	W	1/0	0	0	0	0.0	0.0	0	0	0	0	0	0
Sep 28	Jax	W	_	_	IN	ACTI	VE (H	lamst	ring)) —	_	-	_	_
0ct 5	NYJ	W	1/1	3	3	0	0.0	0.0	0	0	1	0	0	0
Oct 12	at Oak	W	1/1	6	6	0	0.0	0.0	1	0	2	0	0	0
Oct 19	KC	L	_	_	IN	ACTI	VE (S	hould	der)	_	_	-	_	_
Oct 23	at Den	L	1/1	1	1	0	0.0	0.0	0	0	0	0	0	0
Nov 2	at Mia	L	_	_	IN	ACTI	VE (S	hould	der)	_	_	-	_	_
		PL	ACED	ON II	NJUR	RED F	RESE	RVE	(Sho	ulde	r) ON	<u>i 11.</u>	/15	
TOTALS			6/4	19	18	1	0.0	0.0	1	0	4	0	0	0

2015 (San Diego)														
Date	Орр	W/L	P/S	Tot	Sol	Ast	Sk	Yds	Int	Yds	PD	FF	FR	Yds
Sep 13	Det	W	1/1	4	2	2	0.0	0.0	0	0	1	0	0	0
Sep 20	at Cin	L	1/1	1	1	0	0.0	0.0	0	0	0	0	0	0
Sep 27	at Min	L	1/1	1	1	0	0.0	0.0	0	0	0	0	0	0
Oct 4	Cle	W	_	_	_	DID I	I TOV	PLAY	_	_	_	-	-	_
Oct 12	Pit	L	1/1	2	2	0	0.0	0.0	0	0	1	0	0	0
Oct 18	at GB	L	1/1	1	1	0	0.0	0.0	0	0	0	0	0	0
Oct 25	0ak	L	1/0	1	1	0	0.0	0.0	0	0	0	0	0	0
Nov 1	at Bal	L	1/1	7	5	2	0.0	0.0	0	0	3	0	0	0
Nov 9	Chi	L	1/1	0	0	0	0.0	0.0	1	68t	3	0	0	0
Nov 22	KC	L	1/1	7	7	0	0.0	0.0	0	0	0	0	0	0
Nov 29	at Jax	W	1/1	6	5	1	0.0	0.0	0	0	0	0	0	0
Dec 6	Den	L	1/1	4	4	0	0.0	0.0	1	0	1	0	0	0
Dec 13	at KC	L	1/1	8	8	0	0.0	0.0	1	0	1	0	0	0
Dec 20	Mia	W	1/1	4	4	0	0.0	0.0	0	0	1	0	0	0
Dec 24	at Oak	L	1/1	1	1	0	0.0	0.0	0	0	1	0	0	0
Jan 3	at Den	L		_	IN	ACTI	VE (H	lamst	ring)	<u> </u>	_	_	_	
TOTALS			14/13	47	42	5	0.0	0.0	3	68t	12	0	0	0

2016 (San Diego)														
Date	Орр	W/L	P/S	Tot	Sol	Ast	Sk	Yds	Int	Yds	PD	FF	FR	Yds
Sep 11	at KC	L	1/1	2	2	0	0.0	0.0	1	0	1	0	0	0
Sep 18	Jax	W	1/1	2	1	1	0.0	0.0	0	0	1	0	0	0
Sep 25	at Ind	L	1/1	3	2	1	0.0	0.0	0	0	0	0	0	0
Oct 2	NO	L	1/1	6	6	0	0.0	0.0	-	0	1	0	0	0
		PL	ACED.				RESE	RVE				7		
TOTALS			4/4	13	11	2	0.0	0.0	1	0	3	0	0	0
2017 (Lo	s Ange	les C	hargei	rs)										
Date			P/S	Tot	Sol	Ast	Sk	Yds	Int	Yds	PD	FF	FR	Yds
Sep 11	at Den	L	1/1	1	1	0	0.0	0.0	0	0	0	0	0	0
Sep 17	Mia	L	_	_	IN	ACTI	VE (K	(nee)	_	_	_	_	_	_
Sep 17 Mia L – INACTIVE (Knee) – – – – PLACED ON INJURED RESERVE (Knee) ON 9/23														
TOTALS			1/1	1	1	0	0.0	0.0	0	0	0	0	0	0
2019 (Sa			,						_					
<u>Date</u>			P/S	Tot						Yds	PD	FF	FR	<u>Yds</u>
Sep 8	at TB	W	_	_				(Ankl	e)-	_	_	-	-	_
–Sep 15		W	_	_			TIVE	-	-	-	_	-	-	_
Sep 22	Pit	W	1/0	0	0	0		0.0	0	0	0	0	0	0
			PLACE	D ON	INJ	UREL) RES	SERV	E (Kı	nee) (DN 1	0/3		
======												_		_
TOTALS			1/0	0	0	0	0.0	0	Ò	0.0	0	0	0	0
TOTALS 2020 (Sa	an Franc		1/0	0		0			Ò	0.0	0	0	0	0
	an Franc Opp	cisco	1/0		0		0.0	0		0.0 Yds			_	
2020 (Sa Date Sep 13	Opp Arz	cisco W/L L	1/0	Tot -IN	0 Sol IACT	<u>Ast</u> IVE (I	0.0 Sk	O Yds string)	<u>Int</u> –				_	
2020 (Sa <u>Date</u> Sep 13 Sep 20	Opp Arz at NYJ	cisco W/L L W	1/0) P/S – –	Tot -IN	O Sol IACT	<u>Ast</u> IVE (I	0.0 Sk	0 Yds	<u>Int</u> –	<u>Yds</u> _ _	PD - -	FF -	FR - -	<u>Yds</u> _ _
2020 (Sa Date Sep 13	Opp Arz at NYJ at NYG	eisco W/L L W	1/0 P/S - - 1/1	Tot -IN -IN 2	Sol IACT IACT 2	Ast IVE (I IVE (I 0	O.O Sk Hams	O Yds string)	Int -	Yds –	PD –	FF 0	FR 0	Yds -
2020 (Sa Date Sep 13 Sep 20 Sep 27 Oct 4	Opp Arz at NYJ at NYG Phi	W/L W W W L	1/0 P/S - 1/1 1/1	-IN -IN 2 4	Sol IACT IACT 2 3	Ast IVE (I IVE (I 0 1	Sk Hams Hams 0.0 0.0	Yds string) string) 0.0 0.0	Int - - 0	Yds 0 0	PD 1 0	FF - 0 0	FR - 0 0	Yds - - 0 0
2020 (Sa Date Sep 13 Sep 20 Sep 27 Oct 4 Oct 11	Opp Arz at NYJ at NYG Phi Mia	W/L W W W L L	1/0 P/S - - 1/1 1/1 1/1	Tot -IN 2 4 2	Sol IACT IACT 2 3 2	Ast IVE (I IVE (I 0 1 0	0.0 Sk Hams Hams 0.0 0.0 0.0	Yds etring) o.o o.o o.o	Int - 0 0 0	Yds 0 0 0	PD - 1 0 0	FF - 0 0 0	FR - 0 0 0 0	Yds - 0 0 0
2020 (Sa Date Sep 13 Sep 20 Sep 27 Oct 4 Oct 11 Oct 18	Arz at NYJ at NYG Phi Mia LAR	W/L W W W L L	1/0 P/S - 1/1 1/1 1/1 1/1	Tot -IN -IN 2 4 2 3	Sol IACT IACT 2 3 2 3	Ast IVE (I IVE (I 0 1 0	0.0 Sk Hams 0.0 0.0 0.0 0.0	Yds string) o.0 0.0 0.0 0.0	Int 	Yds - 0 0 0 0	PD - 1 0 0 2	FF - 0 0 0 0	FR - 0 0 0 0 0 0	Yds - 0 0 0
2020 (Sa Date Sep 13 Sep 20 Sep 27 Oct 4 Oct 11 Oct 18 Oct 25	Arz at NYJ at NYG Phi Mia LAR at NE	W/L W W W L L W	1/0 P/S - 1/1 1/1 1/1 1/1 1/1	Tot -IN 2 4 2 3 3	Sol IACT IACT 2 3 2 3	Ast IVE (I IVE (I 0 1 0 0	0.0 Sk Hams 0.0 0.0 0.0 0.0	Yds string) 0.0 0.0 0.0 0.0	Int - 0 0 0 1 0	Yds - 0 0 0 0 0	PD - 1 0 0 2 0	FF - 0 0 0 0	FR - 0 0 0 0 0 0 0	Yds - 0 0 0 0
2020 (Sa Date Sep 13 Sep 20 Sep 27 Oct 4 Oct 11 Oct 18 Oct 25 Nov 1	Arz at NYJ at NYG Phi Mia LAR at NE at Sea	W/L W W W L L W W	1/0 P/S - 1/1 1/1 1/1 1/1 1/1 1/1	Tot -IN 2 4 2 3 3 6	Sol IACT IACT 2 3 2 3 5	Ast IVE (I IVE (I 0 1 0 0 0	0.0 Sk Hams 0.0 0.0 0.0 0.0 0.0	Yds string) 0.0 0.0 0.0 0.0 0.0	Int	Yds - 0 0 0 0 0 0	PD - 1 0 0 2 0 0 0	FF - 0 0 0 0 0 0 0	FR - 0 0 0 0 0 0 0 0	Yds - 0 0 0 0 0 0
2020 (Sa Date Sep 13 Sep 20 Sep 27 Oct 4 Oct 11 Oct 18 Oct 25 Nov 1 Nov 5	Arz at NYJ at NYG Phi Mia LAR at NE at Sea GB	W/L W W W L L W W L	1/0 P/S - 1/1 1/1 1/1 1/1 1/1 1/1 1/1 1/1	Tot -IN 2 4 2 3 3 6 4	Sol ACT ACT 2 3 2 3 3 5 1	Ast IVE (I IVE (I 0 1 0 0 0 2 3	0.0 Sk Hams 0.0 0.0 0.0 0.0 0.0 0.0	Yds string) 0.0 0.0 0.0 0.0 0.0 0.0	Int - 0 0 0 0 0 0	Yds - 0 0 0 0 0 0 0 0	PD - 1 0 0 2 0 0 0 0	FF - 0 0 0 0 0 0 0 0 0	FR - 0 0 0 0 0 0 0 0 0 0	Yds - 0 0 0 0 0 0 0 0
2020 (Sa Date Sep 13 Sep 20 Sep 27 Oct 4 Oct 11 Oct 18 Oct 25 Nov 1 Nov 5 Nov 15	Arz at NYJ at NYG Phi Mia LAR at NE at Sea GB at NO	W/L W W L L W W L L	1/0 P/S - 1/1 1/1 1/1 1/1 1/1 1/1 1/1 1/1 1/1	Tot -IN 2 4 2 3 3 6 4 2	Sol ACT ACT 2 3 2 3 3 5 1 1	Ast IVE (I IVE (I 0 1 0 0 0 2 3 1	0.0 Sk Hams 0.0 0.0 0.0 0.0 0.0 0.0 0.0	Yds string) 0.0 0.0 0.0 0.0 0.0 0.0 0.0	Int 	Yds - 0 0 0 0 0 0 0 0 0	PD 1 0 0 2 0 0 0 1	FF - 0 0 0 0 0 0 0 0 0 0	FR - 0 0 0 0 0 0 0 0 0 0 0	Yds - 0 0 0 0 0 0 0 0 0 0 0 0 0 0 0 0 0 0
2020 (Sa Date Sep 13 Sep 20 Sep 27 Oct 4 Oct 11 Oct 18 Oct 25 Nov 1 Nov 5 Nov 15 Nov 29	Arz at NYJ at NYG Phi Mia LAR at NE at Sea GB at NO at LAR	cisco W/L W W L L W W L L	1/0 P/S - 1/1 1/1 1/1 1/1 1/1 1/1 1/1	Tot -IN 2 4 2 3 3 6 4 2 5	Sol ACT ACT 2 3 2 3 5 1 1 4	Ast IVE (I IVE (I 0 1 0 0 0 2 3 1 1	Sk Hams Hams 0.0 0.0 0.0 0.0 0.0 0.0 0.0 0.0	Yds string) 0.0 0.0 0.0 0.0 0.0 0.0 0.0 0.0	Int	Yds - 0 0 0 0 0 0 0 0 0 0 0	PD - 1 0 0 2 0 0 0 1 0	FF - 0 0 0 0 0 0 0 0 0 0 0 0	FR - 0 0 0 0 0 0 0 0 0 0 0 0 0 0 0 0 0 0	Yds - 0 0 0 0 0 0 0 0 0 0
2020 (Sa Date Sep 13 Sep 20 Sep 27 Oct 4 Oct 11 Oct 18 Oct 25 Nov 1 Nov 5 Nov 15 Nov 29 Dec 7	Arz at NYJ at NYG Phi Mia LAR at NE at Sea GB at NO at LAR Buf	Cisco W/L W W L L W W L L	1/0 P/S - 1/1 1/1 1/1 1/1 1/1 1/1 1/1	Tot -IN 2 4 2 3 3 6 4 2 5 11	Sol ACT ACT 2 3 2 3 3 5 1 1 4 11	Ast IVE (IVE (IVE (IVE (IVE (IVE (IVE (IVE (Sk Hams Jams 0.0 0.0 0.0 0.0 0.0 0.0 0.0 0.0 0.0	Yds Yds string) 0.0 0.0 0.0 0.0 0.0 0.0 0.0 0.0 0.0 0.	Int	Yds 0 0 0 0 0 0 0 0 0 0 0	PD - 1 0 0 2 0 0 0 1 0 1	FF - 0 0 0 0 0 0 0 0 0 0 0 0 0	FR - 0 0 0 0 0 0 0 0 0 0 0 0 0 0 0 0 0 0	Yds - 0 0 0 0 0 0 0 0 0 0 0 0
2020 (Sa Date Sep 13 Sep 20 Sep 27 Oct 4 Oct 11 Oct 18 Oct 25 Nov 1 Nov 5 Nov 15 Nov 29 Dec 7 Dec 13	Arz at NYJ at NYG Phi Mia LAR at NE at Sea GB at NO at LAR Buf Was	Cisco W/L W W L L W W L L L	1/0 P/S - 1/1 1/1 1/1 1/1 1/1 1/1 1/1 1/1 1/1	Tot -IN 2 4 2 3 3 6 4 2 2 5 11 1	Sol ACT ACT 3 2 3 5 1 1 4 1 1 1	Ast IVE (IVE (IVE (IVE (IVE (IVE (IVE (IVE (Sk Hamss 0.0 0.0 0.0 0.0 0.0 0.0 0.0 0.0 0.0 0	Vds string) 0.0 0.0 0.0 0.0 0.0 0.0 0.0 0.0 0.0 0.	Int	Yds - 0 0 0 0 0 0 0 0 0 0 0	PD - 1 0 0 2 0 0 0 1 0	FF - 0 0 0 0 0 0 0 0 0 0 0 0	FR - 0 0 0 0 0 0 0 0 0 0 0 0 0 0 0 0 0 0	Yds - 0 0 0 0 0 0 0 0 0 0
2020 (Sa Date Sep 13 Sep 20 Sep 27 Oct 4 Oct 11 Oct 18 Oct 25 Nov 1 Nov 5 Nov 15 Nov 29 Dec 7 Dec 13 Dec 20	Arz at NYJ at NYG Phi Mia LAR at NE at Sea GB at NO at LAR Buf Was at Dal	Cisco W/L W W L L W W L L L	1/0 P/S - 1/1 1/1 1/1 1/1 1/1 1/1 1/1 1/1 1/1	Tot -IN 2 4 2 3 3 6 4 2 5 5 11 1 -IN	Sol ACT ACT 2 3 2 3 5 1 1 4 11 1 1 ACT	Ast IVE (IVE (IVE (IVE (IVE (IVE (IVE (IVE (0.0 Sk Hams 0.0 0.0 0.0 0.0 0.0 0.0 0.0 0.0 0.0 0.	Vds string) 0.0 0.0 0.0 0.0 0.0 0.0 0.0 0.0 0.0 0.	Int	Yds 0 0 0 0 0 0 0 0 0 0 0	PD - 1 0 0 2 0 0 1 1 1 -	FF - 0 0 0 0 0 0 0 0 0 0 0 -	FR - 0 0 0 0 0 0 0 0 0 0 0 0 0 0 0 0 0 0	Yds
2020 (Sa Date Sep 13 Sep 20 Sep 27 Oct 4 Oct 11 Oct 18 Oct 25 Nov 1 Nov 5 Nov 15 Nov 29 Dec 7 Dec 13 Dec 20 Dec 26	Arz at NYJ at NYG Phi Mia LAR at NE at Sea GB at NO at LAR Buf Was at Dal at Arz	Eisco W/L L W W L L L U W	1/0 P/S - 1/1 1/1 1/1 1/1 1/1 1/1 1/1 1/1 1/1	Tot -IN 2 4 2 3 3 6 4 2 2 5 11 1 -IN 7	Sol ACT ACT 2 3 2 3 5 1 1 4 11 1 ACT 6	Ast IVE (I IVE (I 0 0 0 0 2 3 1 1 0 0 0 VE (I	Sk Hams 1.00 0.0 0.0 0.0 0.0 0.0 0.0 0.0 0.0 0.	Vds string) 0.0 0.0 0.0 0.0 0.0 0.0 0.0 0.0 0.0 0.	Int	Yds 0 0 0 0 0 0 0 0 0 - 0 0 0 0 0 0 0	PD - 1 0 0 2 0 0 0 1 1 0 1 1 - 1	FF - 0 0 0 0 0 0 0 0 0 0 0 0 0 0 0 0 0 0	FR - 0 0 0 0 0 0 0 0 0 0 0 0 0 0 0 0 0 0	Yds - 0 0 0 0 0 0 0 0 0 0 0 0 0 0 0 0 0 0
2020 (Sa Date Sep 13 Sep 20 Sep 27 Oct 4 Oct 11 Oct 18 Oct 25 Nov 1 Nov 5 Nov 15 Nov 29 Dec 7 Dec 13 Dec 20	Arz at NYJ at NYG Phi Mia LAR at NE at Sea GB at NO at LAR Buf Was at Dal	Cisco W/L W W L L W W L L L	1/0 P/S - 1/1 1/1 1/1 1/1 1/1 1/1 1/1 1/1 1/1	Tot -IN 2 4 2 3 3 6 4 2 5 5 11 1 -IN	Sol ACT ACT 2 3 2 3 5 1 1 4 11 1 1 ACT	Ast IVE (IVE (IVE (IVE (IVE (IVE (IVE (IVE (0.0 Sk Hams 0.0 0.0 0.0 0.0 0.0 0.0 0.0 0.0 0.0 0.	Vds string) 0.0 0.0 0.0 0.0 0.0 0.0 0.0 0.0 0.0 0.	Int	Yds 0 0 0 0 0 0 0 0 0 0 0	PD - 1 0 0 2 0 0 1 1 1 -	FF - 0 0 0 0 0 0 0 0 0 0 0 -	FR - 0 0 0 0 0 0 0 0 0 0 0 0 0 0 0 0 0 0	Yds





JIMMIE WARD





7.18.91 × MOBILE, AL × 8TH YEAR × ACQUIRED D-1 IN '14

AWARDS & HONORS 2015: Hazeltine Iron Man Award

GOLDMINE

 Ward and his teammates surprised guests of the CityTeam Men's Program and House of Grace in November of 2018, at Levi's Stadium. The group believed they were just taking a tour of the stadium, but they were in fact joining the 49ers players for a night full of exciting events.



The guests received a makeover and haircut, selected a new outfit from Dockers, snapped a new headshot and then shared a Thanksgiving dinner with the 49ers players.

- Ward's family is no stranger to professional athletics. He is the cousin of former NBA player, Caron Butler. Butler, 10 years older than Ward, watched him grow up in Racine, WI, prior to Ward's move to Mobile, AL.
- While playing youth football, Ward went by the nickname 'Neko' and was teammates with former Alabama QB AJ McCarron with the Mobile Youth Foot-



ball's Municipal Raiders. He played linebacker for the team that won multiple Youth Bowl Championships in Mobile.

• Growing up in Mobile, AL, Ward knew when to separate himself from others in his neighborhood. Said Ward, "From where I come from, the neighborhood that I grew up in, a lot of people don't make it out. There's a lot of stuff. They either flunk out of school, end up having a child so they have to drop out of school and raise that child, or end up going to jail. It really just made me want to do something more than what my peers were doing." Ward would later surround himself with positive influences.

WARD'S GOLDEN NUGGETS

- Named the 49ers Hazeltine Iron Man Award winner for the 2015 season. The award is named for former linebacker Matt Hazeltine, a 13-year performer who played more seasons at linebacker than any other 49ers player. Known for his durability and dedication, Hazeltine passed away in 1987 from ALS, and Bill Walsh established the award in his honor that year. The award is given annually to the most courageous and inspirational defensive player as voted upon by the defensive coaches.
- On the day he was selected by the 49ers in the 1st round of the 2014 NFL Draft, drove three hours to New Orleans to purchase a new purse for his mother's birthday. He said, "I never really bought her anything expensive, because you're a kid. Growing up you would write a card, color a card or just buy a card or simple flowers. That's the most I ever did. She likes purses, so I just decided to get her a purse. It really didn't matter how much it cost, you just wanted to see that smile." His act of generosity shows his true character. "I'm not a selfish person. I just like to see and make other people smile too. It makes me feel better as a person."
- Was best friends growing up with 49ers 2015 2nd round draft pick, S Jaquiski Tartt. The two were teammates at W.P. Davidson High School in Mobile, AL.

CONTINUED)

GOLDMINE (CONTINUED)

 The 49ers and their families hosted 450 underserved boys and girls from the Bay Area for the first-ever 49ers Hope for the Holidays event. Each child had a once-in-a-lifetime experience traveling through Levi's Stadium and left with a brand new bike, helmet, lock, haircut, shoes, toys, glasses, backpack, dinner and more.



WARI	n'e	CAD		CTI	ICC
WAR		CAR	177,		

					TACKLES	i				ll ll	NTERCEP	TIONS		F	UMBLES	
YEAR	TEAM	<u>GP</u>	<u>GS</u>	TOT	SOL	<u>AST</u>	SACKS	<u>YDS</u>	INT	YDS	<u>LG</u>	TD	<u>PD</u>	FF	FR	YDS
2014	SF	8	0	23	17	6	0.0	0.0	0	0	-	0	2	0	0	0
2015	SF	16	8	65	51	14	1.0	9.0	1	29	29t	1	5	0	0	0
2016	SF	11	10	64	49	15	1.0	7.0	1	8	8	0	12	0	0	0
2017	SF	7	6	32	27	5	0.0	0.0	0	0	_	0	1	0	1	43
2018	SF	9	7	23	18	5	0.0	0.0	0	0	_	0	0	0	0	0
2019	SF	13	13	60	46	14	1.0	0.0	0	0	_	0	8	0	0	0
2020	SF	14	14	71	43	28	0.0	0.0	0	0	-	0	4	2	0	0
TOTALS		78	58	337	250	87	3.0	16.0	2	37	29t	1	32	2	1	43

PLAYOFFS

					TACKLES	3				ll ll	NTERCEP	TIONS		F	FUMBLES	;
YEAR	TEAM	GP	<u>GS</u>	<u>TOT</u>	<u>S0L</u>	AST	SACKS	YDS	INT	YDS	<u>LG</u>	TD	PD	FF	FR	YDS
2019	SF	3	3	17	13	4	0.0	0.0	0	0	-	0	0	1	0	0
TOTALS		3	3	17	13	4	0.0	0.0	0	0	_	0	0	1	0	0

Additional Statistics:

Special Teams Tackles - Regular Season - 17: 2014 (3); 2015 (4); 2016 (2); 2018 (1); 2019 (5); 2020 (2) Postseason - 2: 2019 (2)

Special Teams Forced Fumbles – 2: 2016 (1): 2018 (1)

Special Teams Fumble Recoveries - 2: 2016 (1); 2017 (1)

Milestones:

NFL Debut: at Dal. (9/7/14); First Start: vs. Min. (9/14/15); First INT: Regular Season – at Chi. (12/6/15 – QB Jay Cutler); First INT Returned for a TD: Regular Season – at Chi. (12/6/15 – QB Jay Cutler); First Sack: Regular Season – vs. Cin. (12/20/15 – QB AJ McCarron); First FR: Regular Season – at Was. (10/15/17 – TE Vernon Davis); First FF: Regular Season – at LAR (11/29/20 – RB Malcolm Brown); Postseason – at KC (2/2/20 – QB Patrick Mahomes)

WARD'S CAREER HIGHS

Total Tackles: Regular Season – 12 vs. NYJ (12/11/16); Postseason – 10 at KC (2/2/20)

Solo: Regular Season – 9 vs. NYJ (12/11/16); Postseason – 8 at KC

(2/2/20)Assists: Regular Season – 5 vs. Was. (12/13/20); Postseason – 2 at KC

(2/2/20)

Sacks: Regular Season – 1.0 (3 times) Last vs. Arz. (11/17/19)

Interceptions: Regular Season – 1 (2 times) Last vs. NYJ (12/11/16) **Interception Yards:** Regular Season – 29t at Chi. (12/6/15)

Forced Fumbles: Regular Season – 2 at LAR (11/29/20); Postseason – 1 at KC (2/2/20)

Fumble Recoveries: Regular Season – 1 at Was. (10/15/17) **Passes Defensed:** Regular Season – 4 at Arz. (11/13/16)

Interception Return For TD: Regular Season – 29t at Chi. (12/6/15)

WARD'S TRANSACTIONS

Originally a 1st-round (30th overall) draft choice by SF in 2014...Placed on the Injured Reserve List on 11/15/14...Placed on the Injured Reserve List on 12/20/16...Placed on the Active/Non-Football Injury List on 7/28/17...Activated from the Active/Non-Football Injury List on 8/24/17...Placed on the Injured Reserve List on 11/1/17...Placed on the Injured Reserve List on 11/27/18...Re-signed with SF on a one-year deal on 3/15/19...Placed on the Active/Physically Unable to Perform List on 7/26/19...Activated from the Active/Physically Unable to Perform List on 7/30/19...Re-signed with SF on a three-year deal on 3/24/20.

2020

- Started all 14 games in which he appeared and recorded 71 tackles, 4 PDs and 2 FFs.
- Registered a pair of FFs in the 1st half at LAR (11/29), knocking the ball loose from Rams RB Malcolm Brown and Rams QB Jared Goff. The 2 FFs were the first of his career.

2019

- Started all 13 games in which he appeared and registered 60 tackles, 1.0 sack and 8 PDs. Also started all 3 postseason games and notched 17 tackles and 1 FF.
- Part of the 49ers secondary that held the Rams to 48 net yds. passing at LAR (10/13), the fewest by an opponent since 1/3/10 at StL (22 yds.).
- Part of the 49ers secondary held Washington to 50 total net yds. passing at Was. (10/20). Along with the 48 total net yds. passing allowed at LAR (10/13), the team's 98 total net yds. passing allowed combined over the last 2 Weeks are the fewest allowed by the team over a 2-game span since allowing 62 total net yds. passing on 11/6/77 at Atl. (29) and 11/13/77 at NO (33) and the 3rd-fewest by the team in a 2-game span in the Super Bowl era according to the Elias Sports Bureau.
- Registered 6 tackles and 1.0 sack vs. Arz. (11/17), marking his 1st sack of the season and 3rd of his career.
- Helped the 49ers defense hold the Vikings to 147 total net yds. (21 rushing and 126 passing) vs. Min. (1/11/20 NFC-D). The 147 total net yds. allowed are the fewest allowed in a postseason game in franchise history. It also marked the fewest total net yds. allowed in an NFL postseason game since 1/3/15 [Carolina held Arz. to 78 total net yds. (27 rushing and 51 passing)]. The 21 rushing yds. allowed by the 49ers defense is the fewest allowed in a postseason game in franchise history.
- Forced a Chiefs QB Patrick Mahomes fumble at KC (2/2/20 SB), marking his 1st career postseason FF. Also led the team with 10 tackles.

2018

 Saw action in 9 games (7 starts) and registered 23 tackles before being placed on the Injured Reserve List on 11/27.

2017

- Played in 7 games (6 starts) and registered 32 tackles, 1 FR and 1 PD before being placed on the Injured Reserve List on 11/1.
- Tallied his 1st career FR at Was. (10/15), scooping up a fumble by Washington TE Vernon Davis. He returned it 43 yds. and set up a 1-yd. TD run by RB Carlos Hyde on the ensuing play. His 43-yd. return was the longest fumble return by the 49ers since 10/27/13 (at Jax. - LB Dan Skuta - 47 yds.).

2016

- Appeared in 11 games (10 starts) and recorded 64 tackles, 1.0 sack, 1 INT and a career-high 12 PDs before being placed on the Injured Reserve List on 12/20 with a shoulder injury.
- Registered 9 tackles and a career-high 4 PDs at Arz. (11/13).
- Recorded his 1st career special teams forced fumble and fumble recovery at Chi. (12/4), knocking the ball loose from WR Deonte Thompson on a kickoff return.
- Totaled a career-high 12 tackles, 1 INT, 1.0 sack and 3 PDs vs. NYJ (12/11). On the opening possession of the game, intercepted QB Bryce Petty and returned it 8 yds., marking his 1st INT of the year and 2nd of his career. In the 2nd Qtr., sacked Petty for a 7-yd. loss, his 1st sack of the season and 2nd of his career. With 1 INT and 1.0 sack, he became the 1st 49er to record an INT and a sack in the same game since LB NaVorro Bowman at Arz. (12/29/13 1 INT and 1.0 sack).

2015

- Saw action in all 16 games with a career-high 8 starts and set new single-season highs with 65 tackles, 1 INT, 5 PDs and 1.0 sack.
- Intercepted Bears QB Jay Cutler and returned it 29 yds. for a TD, marking his 1st career INT and 1st career TD at Chi. (12/6).
- Registered 7 tackles and added his 1st career sack vs. Cin. (12/20), brining down Bengals QB AJ McCarron for a 9-yd. loss.
- Set a career high with 8 tackles vs. StL (1/3/16) and added 1 PD.

2014

• Played in 8 games and registered 23 tackles and 2 PDs.

COLLEGE

Played in 55 games (39 starts - 12 at CB and 27 at S) and totaled 320 tackles, 11 INTs, including 1 returned for a TD, 2.0 sacks, 4 FFs, 1 FR, 26 PDs, 6 TFLs and 4 blocked kicks for the Huskies. As a senior, Ward ranked 7th in the nation with 7 INTs, en route to earning Second-Team All-America and First-Team All-MAC honors. Started all 14 games at safety, and recorded a team-high 95 tackles, while adding 1.0 sack, 2.5 TFLs and led the conference with 10 PDs. In 2012, earned Third-Team All-America honors from the NFL Draft Report and was a First-Team All-MAC selection. Notched a careerhigh 104 tackles to lead the Huskies defense, and added 3 INTs, 1 FF, 11 PDs and 1 TFL. As a sophomore, earned Second-Team All-MAC honors, and played in 14 games, starting 12 at CB. Registered 100 tackles, 1.0 sack, 1 INT, 1 FF, 4 PDs and 2.5 TFLs. As a true freshman, saw action in all 14 games, tallied 21 tackles, 1 FF, 1 PD and blocked a school-record 3 punts. Named NIU's 2010 Special Teams Player of the Year and Freshman of the Year.

PERSONAL

- · Majored in general studies at Northern Illinois.
- Attended W.P. Davidson (Mobile, AL) HS where he was selected as an honorable mention Class 6A All-State defensive back by the Alabama Sportswriters Association as a senior.
- Also named to the Moblie Press Register's All-Region 4A-6A team following his junior and senior years.
- Born Jimmie Neko Suave Ward (7/18/91) in Racine, WI.

INJURY REPORT

- **2014:** Inactive at Den. (10/19) with a quadricep injury. Placed on the Injured Reserve List on 11/15 with a foot injury.
- **2016:** Inactive 3 games [vs. Dal. (10/2), vs. Arz. (10/6) and at Buf. (10/16)] with a quadricep injury. Placed on the Injured Reserve List on 12/20 with a shoulder injury.
- **2017:** Inactive vs. Car. (9/10) with a hamstring injury. Placed on the Injured Reserve List on 11/1 with an arm injury.
- **2018:** Inactive 2 games [vs. Arz. (10/7) and vs. LAR (10/21)] with a hamstring injury. Placed on the Injured Reserve on 11/27 with a forearm injury.
- **2019:** Placed on the Active/Physically Unable to Perform List on 7/26 with a collarbone injury. Inactive 3 games [at TB (9/8), at Cin. (9/15) and vs. Pit. (9/22)] with a finger injury.
- **2020:** Inactive at NE (10/25) with a quadriceps injury and inactive at Arz. (12/26) with a concussion.



WARD'S GAME-BY-GAME

										V	VAL	KL	5	UA	ME-DY-	UAM	-					
2014															2018						_	
<u>Date</u>	Орр	W/L	P/S	<u>Tot</u>						Yds					<u>Date</u>	Орр	W/L			Sol		
Sep 7	at Dal	W	1/0	2	1	1		0.0	0	0	0	0	0	0	Sep 9	at Min	L	1/0	1	1	0	0.0
Sep 14	Chi	L	1/0	4	2	2		0.0	0	0	0	0	0	0	Sep 16	Det	W	1/0	0	0	0	0.0
Sep 21	at Arz	L	1/0	3	2	1	0.0	0.0	0	0	2	0	0	0	Sep 23	at KC	L	1/1	2	1	1	0.0
Sep 28	Phi	W	1/0	3	3	0	0.0		0	0	0	0	0	0	Sep 30	at LAC	L	1/1	3	1	2	0.0
Oct 5	KC	W	1/0	3	2	1		0.0	0	0	0	0	0	0	0ct 7	Arz	L	_	_			IVE (H
Oct 13	at StL	W	1/0	4	4	0		0.0	0	0	0	0	0	0	Oct 15	at GB	L	1/1	5	4	1	0.0
Oct 19	at Den	L	-	_			VE (C		-	_	_	-	_	_	Oct 21	LAR	L	_	_			IVE (H
Nov 2	StL	L	1/0	1	1	0		0.0	0	0	0	0	0	0	Oct 28	at Arz	L	1/1	3	3	0	0.0
Nov 9	at NO	W	1/0	3	2	1		0.0	0	0	0	0	0	0	Nov 1	0ak	W	1/1	3	3	0	0.0
TOTALO		PL	ACED										_		Nov 12	NYG	L	1/1	5	4	1	0.0
TOTALS			8/0	23	17	6	0.0	0.0	0	0	2	0	0	0	Nov 25	at TB	L PI	1/1 . ACED	1 ON 11	1 W.IIIB	0 !FD 1	0.0 RESE I
2015															TOTALS			9/7	23	18		0.0
Date	Орр		P/S	Tot					Int	Yds	PD			Yds								
Sep 14	Min	W	1/1	3	1	2		0.0	0	0	0	0	0	0	2019							
Sep 20	at Pit	L	1/0	1	1	0		0.0	0	0	0	0	0	0	<u>Date</u>	Орр		P/S	Tot			Sk
Sep 27	at Arz	L	1/0	0	0	0	0.0	0.0	0	0	0	0	0	0	Sep 8	at TB	W	_	_	_	INAC	CTIVE
Oct 4	GB	L	1/1	5	3	2	0.0	0.0	0	0	1	0	0	0	Sep 15	at Cin	W	_	_	_	INAC	CTIVE
Oct 11	at NYG	L	1/0	7	7	0	0.0	0.0	0	0	0	0	0	0	Sep 22	Pit	W	_	_	_	INAC	CTIVE
Oct 18	Bal	W	1/0	4	4	0	0.0	0.0	0	0	0	0	0	0	0ct 7	Cle	W	1/1	3	3	0	0.0
Oct 22	Sea	L	1/0	4	2	2	0.0	0.0	0	0	0	0	0	0	Oct 13	at LAR	W	1/1	5	5	0	0.0
Nov 1	at StL	Ĺ	1/1	3	2	1		0.0	0	0	0	0	0	0	Oct 20	at Was		1/1	4	4	0	0.0
Nov 8	Atl	w	1/1	7	7	Ö		0.0	0	0	1	0	0	0	Oct 27	Car	W	1/1	2	2	0	0.0
Nov 22	at Sea	Ľ	1/0	3	3	0	0.0	0.0	0	0	0	0	0	0	Oct 31	at Arz	W	1/1	6	5	1	0.0
Nov 22 Nov 29	Arz	Ĺ	1/0	5	4	1		0.0	0	0	1	0	0	0	Nov 11	Sea	L	1/1	7	4	3	0.0
									1 -			ı										
Dec 6	at Chi	W	1/0	3	1	2	0.0	0.0	1	29	0	0	0	0	Nov 17	Arz	W	1/1	6	5	1	1.0
Dec 13	at Cle	L	1/1	3	2	1	0.0	0.0	0	0	0	0	0	0	Nov 24	GB	W	1/1	6	5	1	0.0
Dec 20	Cin	L	1/1	7	6	1		9.0	0	0	1	0	0	0	Dec 1	at Bal	L	1/1	6	4	2	0.0
Dec 27	at Det	L	1/1	2	2	0		0.0	0	0	0	0	0	0	Dec 8	at NO	W	1/1	7	5	2	0.0
Jan 3	StL	W	1/1	8	6	2		0.0	0	0	1	0	0	0	Dec 15	Atl	L	1/1	2	2	0	0.0
TOTALS			16/8	65	51	14	1.0	9.0	1	29	5	0	0	0	Dec 21	LAR	W	1/1	2	1	1	0.0
2016															Dec 29 TOTALS	at Sea	W	1/1 13/13	<u>4</u> 60	1 46	3 14	0.0 1.0
Date	Орр	W/L	P/S	Tot	Sol	Ast	Sk	Yds	Int	Yds	PD	FF	FR	Yds	IOIALO			13/13	00	70		1.0
Sep 12	LAR	W	1/1	2	2	0		0.0	0	0	2	0	0	0	2019 Po	stseaso	n					
Sep 18	at Car	L	1/1	11	8	3	0.0	0.0	0	0	0	0	0	0	Date	0pp	W/L	P/S	Tot	Sol	Ast	Sk
Sep 25	at Sea	L	1/1	1	1	0	0.0	0.0	0	0	1	0	0	0	Jan 11	Min	W	1/1	3	2	1	0.0
Oct 2	Dal	L	_	_	IN			Quad)	_	_	_	_	_	_	Jan 19	GB	W	1/1	4	3	1	0.0
Oct 6	Arz	L	_	_) (uad)	_	_	_	_	_	_	Feb 2	at KC	L	1/1	10	8	2	0.0
Oct 16	at Buf	Ĺ	_	_				(uad	_	_	_	_	_	_	TOTALS			3/3	17	13	4	0.0
Oct 23	TB	Ĺ	1/0	3	3		0.0		0	0	0	0	0	0	TOTALO			0,0	• • •		•	0.0
Nov 6	NO	Ĺ	1/1	6			0.0		0	0	1	0		0	2020							
Nov 13	at Arz	Ĺ	1/1	9	6	3		0.0	0	0	4	0	0	0	Date	Onn	W/I	P/S	Tot	Sal	Λct	Сľ
	NE		1/1						l			1	0		_	Opp Arz		1/1				<u>Sk</u>
Nov 20		L		6	6	0		0.0	0	0	1	0		0	Sep 13		L		4	2	2	0.0
Nov 27	at Mia	L	1/1	5	3	2		0.0	0	0	0	0	0	0	Sep 20	at NYJ		1/1	6	3	3	0.0
Dec 4	at Chi	L	1/1	7	4	3		0.0	0	0	0	0	0	0	Sep 27	at NYG		1/1	5	3	2	0.0
Dec 11	NYJ	L	1/1	12	9	3		7.0	1	8	3	0	0	0	0ct 4	Phi	L	1/1	4	3	1	0.0
Dec 18	at Atl	L	1/1	2	2	0		0.0		0	0	0	0	0	Oct 11	Mia	L	1/1	7	5	2	0.0
			.ACED							ulde					Oct 18	LAR	W	1/1	4	3	1	0.0
TOTALS			11/10	64	49	15	1.0	7.0	1	8	12	0	0	0	Oct 25	at NE	W	_	_			IVE (Q
2017															Nov 1 Nov 5	at Sea GB	L L	1/1 1/1	6 4	5 2	1 2	0.0
Date	0pp	W/I	P/S	Tot	Sol	Δet	Sk	νdς	Int	Yds	ΡN	FF	FR	2hV	Nov 3	at NO	Ĺ	1/1	4	2	2	0.0
Sep 10	Car	L		-				lamst			ייי	•••		Ius	Nov 13	at LAR		1/1	5	4	1	0.0
							•		_	_	-	_	_	_								
Sep 17	at Sea		1/0	5	3	2		0.0	l	0	1	0	0	0	Dec 7	Buf	L	1/1	7	3	4	0.0
Sep 21	LAR	Ļ	1/1	7	7	0		0.0	0	0	0	0	0	0	Dec 13	Was	L	1/1	7	2	5	0.0
Oct 1	at Arz	L	1/1	4	4	0		0.0	0	0	0	0	0	0	Dec 20	at Dal	L	1/1	4	3	1	0.0
Oct 8	at Ind	L	1/1	4	3	1		0.0	0	0	0	0	0	0	Dec 26	at Arz	W	_	-			IVE (C
Oct 15	at Was		1/1	3	2	1		0.0	0	0	0	0	1	43	Jan 3	Sea	L	1/1	4	3	1	0.0
Oct 22	Dal	L	1/1	6	6	0		0.0	0	0	0	0	0	0	TOTALS			14/14	71	43	28	0.0
Oct 29	at Phi	L	1/1	3	2	1		0.0		0		0	0	0								
TOTA: 6		PL	ACED							-			_									
TOTALS			7/6	32	27	5	0.0	0.0	0	0	1	0	1	43								

IE-BY-	GAM	1												
2018														
Date	Орр	W/L	P/S	Tot	Sol	Ast	Sk	Yds	Int	Yds	PD	FF	FR	Yds
Sep 9	at Min	L	1/0	1	1	0	0.0	0.0	0	0	0	0	0	0
Sep 16	Det	W	1/0	0	0	0	0.0	0.0	0	0	0	0	0	0
Sep 23	at KC	L	1/1	2	1	1	0.0	0.0	0	0	0	0	0	0
Sep 30	at LAC	L	1/1	3	1	2		0.0	0	0	0	0	0	0
Oct 7	Arz	L	_	_			,	amst	. 0,		-	-	-	_
Oct 15	at GB	L	1/1	5	4	1		0.0		0	0	0	0	0
Oct 21	LAR	L	_	_			,	lamst	_ 0,		_	-	-	_
Oct 28	at Arz	L	1/1	3	3	0		0.0	0	0	0	0	0	0
Nov 1	0ak	W	1/1	3	3	0	0.0	0.0	0	0	0	0	0	0
Nov 12	NYG	L	1/1	5	4	1	0.0	0.0	0	0	0	0	0	0
Nov 25	at TB	L	1/1	1 0N 11	1	0 ED 1		0.0	0 	0	0 • ON	0	0	0
TOTALS		PL	<u>ACED</u> 9/7	<u>טוז וו</u> 23	<u>งมบห</u> 18	<u>Ευ ι</u>		0.0		<u>arm</u> , 0		0	0	0
0010														
2019 Date	Орр	W/L	P/S	Tot	Sol	Ast	Sk	Yds	Int	Yds	PD	FF	FR	ZhY
Sep 8	at TB	W	_	-				(Fing		_	_	-	_	_
Sep 15	at Cin	W	_	_				(Fing		_	_	_	_	_
Sep 22	Pit	W	_	_				(Fing	,	_	_	_	_	_
0ct 7	Cle	W	1/1	3	3	0		0.0	0	0	0	0	0	0
Oct 13	at LAR	W	1/1	5	5	0	0.0	0.0	0	0	2	0	0	0
Oct 20	at Was	W	1/1	4	4	0	0.0	0.0	0	0	0	0	0	0
Oct 27	Car	W	1/1	2	2	0	0.0	0.0	0	0	1	0	0	0
Oct 31	at Arz	W	1/1	6	5	1	0.0	0.0	0	0	0	0	0	0
Nov 11	Sea	L	1/1	7	4	3	0.0	0.0	0	0	1	0	0	0
Nov 17	Arz	W	1/1	6	5	1	1.0	0.0	0	0	1	0	0	0
Nov 24	GB	W	1/1	6	5	1	0.0	0.0	0	0	2	0	0	0
Dec 1	at Bal	L	1/1	6	4	2	0.0	0.0	0	0	1	0	0	0
Dec 8	at NO	W	1/1	7	5	2	0.0	0.0	0	0	0	0	0	0
Dec 15	Atl	L	1/1	2	2	0	0.0	0.0	0	0	0	0	0	0
Dec 21	LAR	W	1/1	2	1	1	0.0	0.0	0	0	0	0	0	0
Dec 29	at Sea	W	1/1	4	1	3	0.0	0.0	0	0	0	0	0	0
TOTALS			13/13	60	46	14	1.0	0.0	0	0	8	0	0	0
2019 Po				_										
<u>Date</u>	Opp	W/L		Tot_	Sol					Yds				
Jan 11	Min	W	1/1	3	2	1	0.0	0.0	0	0	0	0	0	0
Jan 19	GB	W	1/1 1/1	4	3	1	0.0	0.0	0	0	0	0	0	0
Feb 2 TOTALS	at KC	L	3/3	10 17	8 13	2 4	0.0 0.0	0.0 0.0	0 0	<u>0</u> 0	<u>0</u> 0	1	<u>0</u> 0	<u>0</u> 0
			<i>5,</i> 6	••	.0	7	0.0	0.0		3	•	•	•	•
2020 Date	Орр	W/I	P/S	Tot	Sol	Δet	Sk	γhς	Int	Yds	PN	FF	FR	γhς
Sep 13	Arz	L	1/1	4	2	2		0.0	0	0	1	0	0	0
Sep 20	at NYJ	W	1/1	6	3	3		0.0	0	0	0	0	0	0
Sep 27	at NYG		1/1	5	3	2	0.0	0.0	0	0	0	0	0	0
Oct 4	Phi	Ľ	1/1	4	3	1		0.0	0	0	0	0	0	0
Oct 11	Mia	Ĺ	1/1	7	5	2		0.0	0	0	0	0	0	0
Oct 18	LAR	W	1/1	4	3	1		0.0	0	0	0	0	0	0
Oct 25	at NE	W	_	_			VE (C		_	_	_	_	_	_
Nov 1	at Sea	Ĺ	1/1	6	5	1		0.0	0	0	0	0	0	0
Nov 5	GB	Ĺ	1/1	4	2	2		0.0	0	0	0	0	0	0
Nov 15	at NO	Ĺ	1/1	4	2	2	0.0		0	0	2	0	0	0
Nov 29	at LAR	W	1/1	5	4	1		0.0	0	0	1	2	0	0
Dec 7	Buf	Ĺ	1/1	7	3	4		0.0	0	0	0	0	0	0
Dec 13	Was	Ĺ	1/1	7	2	5		0.0	0	0	0	0	0	0
Dec 20	at Dal	L	1/1	4	3	1		0.0	0	0	0	0	0	0
Dec 26	at Arz	W	_	_	IN	ACT		oncu		n) —	_	_	_	_
Jan 3	Sea	L	1/1	4	3	1		0.0		0	0	0	0	0
											7			
TOTALS			14/14	71	43	28	0.0	0.0	0	0	4	2	0	0





FRED WARNER





6-3 × 230 × BRIGHAM YOUNG

11.19.96 * SAN MARCOS, CA * 4TH YEAR * ACQUIRED D-3A IN '18

AWARDS & HONORS

2019: NFC Defensive Player of the Month (November), NFC Defensive Player of the Week (Week 12).

2020: AP First-Team All-Pro, Len Eshmont Award, Bill Walsh Award, NFC Pro Bowl, NFC Defensive Player of the Week (Week 16).



CAREER HIGHLIGHTS

 In 2018, became the first NFL rookie since 2000 to begin his career with 4 consecutive games of at least 10 tackles, according to Gamebook Statistics.

GOLDMINE

Warner credits his mother, Laura, as the number one influence in
his life. He notes that his mother raised him and his siblings all by
herself while making sacrifices along the way. "She taught all of us
about hard work," Warner said. On draft day, Laura was by Fred's
side as he was selected by the 49ers in the third round. "She was
right next to me," he said. "She got the first hug."



 NFL players had the opportunity to participate in the NFL's annual My Cause, My Cleats campaign during Week 14 of the 2019 season. Warner and his teammates represented their respective causes with custom-designed cleats in an effort to raise awareness and funding. Warner represented Cancer CAREPOINT, and said, "I play to honor my grandmother who passed from breast cancer.

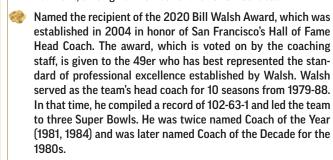


 The 49ers hosted the third annual Crucial Catch Fashion Show presented by Dignity Health in October of 2019, featuring cancer warriors representing all cancers as they modeled apparel donated by Levi's. Warner and his teammates were paired with each of the warriors to share their stories of strength and courage with the audience and walk the runway.



WARNER'S GOLDEN NUGGETS

In 2020, was the recipient of the 49ers Len Eshmont Award, which is voted on by the players and is given to the 49er who best exemplifies the inspirational and courageous play of Len Eshmont, an original member of the 1946 49ers team.



Caught the attention of BYU coaches after a die-hard BYU fan and family friend sent Warner's highlight tape to the coaches and was later offered a scholarship.

At BYU, was roommates with his younger brother Troy, who played cornerback for the Cougars and signed with the Los Angeles Rams as an undrafted free agent in 2021.

GOLDMINE (CONTINUED)

- The 49ers LBs welcomed eight foster youth from Unity Care to Levi's Stadium in December of 2019. This group received gifts and much needed resources, like bedding and new shoes, this holiday season. The linebackers chose to support foster youth to honor teammate Dre Greenlaw who is a former foster youth.
- In October of 2019, Warner teamed up with the St. Baldrick's Foundation, a volunteer-powered charity that funds childhood cancer research grants. During the fundraiser, they assisted in shaving the heads of volunteers as a symbol of support of the cancer warriors.
- The 49ers joined forces with Martha's Kitchen of San Jose as part of their Community Tuesday kickoff event in September of 2018. Warner and teammates took part in the



event by serving dinner to nearly 200 residents in need, refilling beverages and bussing tables. Both the 49ers and Levi's Stadium partner with Martha's Kitchen throughout the year by donating excess food after stadium events. Martha's Kitchen's mission is to "feed the hungry with dignity, no questions asked, no judgements made."



								/4/11								
					TACKLES					II	NTERCEP	TIONS		F	UMBLES	3
YEAR	TEAM	<u>GP</u>	GS	TOT	SOL	<u>AST</u>	SACKS	YDS	INT	YDS	<u>LG</u>	TD	PD	FF.	FR	YDS
2018	SF	16	16	123	84	39	0.0	0.0	0	0	_	0	6	1	1	0
2019	SF	16	16	118	89	29	3.0	31.0	1	46	46t	1	9	3	0	0
2020	SF	16	16	125	79	46	1.0	11.0	2	3	3	0	6	1	2	0
TOTALS		48	48	366	252	114	4.0	42.0	3	49	46t	1	21	5	3	0

PLAYOFFS

					TACKLES					ll ll	NTERCEP	TIONS		F	UMBLES	5
YEAR	TEAM	<u>GP</u>	GS	TOT	<u>SOL</u>	<u>AST</u>	SACKS	YDS	INT	YDS	<u>LG</u>	TD	<u>PD</u>	FF	FR	YDS
2019	SF	3	3	20	11	9	0.0	0.0	1	3	3	0	2	0	0	0
TOTALS		3	3	20	11	9	0.0	0.0	1	3	3	0	2	0	0	0

Additional Statistics:

Special Teams Tackles - 1: 2018 (1)

Milestones:

NFL Debut: at Min. (9/9/18); First Start: at Min. (9/9/18); First FF: Regular Season – at Min. (9/9/18 – RB Dalvin Cook); First FR: Regular Season – at Arz. (10/28/18 - TE Jermaine Gresham); First Sack: Regular Season - vs. Sea. (11/11/19 - QB Russell Wilson); First Multi-Sack Game: Regular Season vs. Sea. (11/11/19 - 2.0; QB Russell Wilson); First INT: Regular Season - vs. LAR (12/21/19 - QB Jared Goff); Postseason - at KC (2/2/20 - QB Patrick Mahomes); First TD: Regular Season – vs. LAR (12/21/19)

WARNER'S CAREER MULTI-SACK GAMES (1)

Date	Орр	Sacks	Yds	QB
11/11/19	vs. Sea.	2.0	18.0	Russell Wilson (2.0)

WARNER'S CAREER HIGHS

Total Tackles: Regular Season – 14 (2 times) Last at Arz. (12/26/20);

Postseason – 7 (2 times) Last at KC (2/2/20)

Solo: Regular Season -11 at Min. (9/9/18); Postseason -5 at KC (2/2/20) Assists: Regular Season - 6 (3 times) Last at Arz. (12/26/20); Postseason -

4 vs. GB (1/19/20)

Passes Defensed: Regular Season – 3 at Arz. (12/26/20); Postseason – 1

(2 times) Last at KC (2/2/20)

Forced Fumbles: Regular Season – 1 (5 times) Last at Arz. (12/26/20)

Fumble Recoveries: Regular Season – 1 (3 times) Last at Arz. (12/26/20)

Sacks: Regular Season – 2.0 vs. Sea. (11/11/19)

Interceptions: Regular Season – 1 (2 times) Last at NE (10/25/20);

Postseason – 1 at KC (2/2/20)

Interception Yards: Regular Season – 46t vs. LAR (12/21/19); Postseason

- 3 at KC (2/2/20)

Long Interception Return: Regular Season – 46t vs. LAR (12/21/19);

Postseason – 3 at KC (2/2/20)

Interception Returns for TD: Regular Season – 1 vs. LAR (12/21/19)

WARNER'S TRANSACTIONS

Originally a 3rd-round (70th overall) draft choice by SF in 2017...Placed on the Reserve/COVID-19 List on 8/31/20...Activated from the Reserve/COVID-19 List on 9/9/20.





2020

- Started all 16 games and registered 125 tackles, 1.0 sack, 2 INTs, 6 PDs, 1 FF and 2 FRs.
- Picked off Giants QB Daniel Jones late in the 1st half at NYG (9/27).
- Led the team with 7 tackles and 1 INT at NE (10/25), picking off Patriots QB Cam Newton. It marked his 2nd INT of the season and 3rd of his career.
- Recovered a Bills QB Josh Allen fumble vs. Buf. (12/7), marking the 2nd FR of his career and 1st since 10/28/18 at Arz.
- Forced and recovered a Cardinals TE Dan Arnold fumble at Arz. (12/26), his 1st FF and 2nd FR of the season. Finished the game with 14 tackles, tying his career-high [14 tackles at LAR (12/30/18)], a career-high 3 PDs, 1 FF and 1 FR.
- Brought down Seahawks QB Russell Wilson vs. Sea. (1/3/21), his 1st sack of the season.

2019

- Started all 16 games and registered 118 tackles and single-season career-highs in sacks (3.0), INTs (1), PDs (9) and FFs (3) this season.
 Also started all 3 postseason games and notched 20 tackles, 1 INT and 2 PDs.
- Forced a fumble by Buccaneers TE O.J. Howard which was recovered by DL Ronald Blair III (9/8), marking his 2nd-career FF. Also led the team with 9 tackles.
- Registered 10 tackles, a career-high 2.0 sacks, 1 FF and 1 PD vs. Sea. (11/11). The 2.0 sacks also marked the first two sacks of his career. Became the first player in the NFL to register at least 10 tackles, 2.0 sacks a 1 FF in a game since Chi. DL Akiem Hicks tallied 10 tackles, 2.0 sacks and 1 FF vs. SF (12/4/16). Became the first 49ers LB to register 2.0-or-more sacks in a game since LBs Ahmad Brooks and Aaron Lynch each had 2.0 sacks vs. Sea. (10/22/15).
- Sacked and striped the ball from Packers QB Aaron Rodgers vs. GB (11/24), marking his 3rd career sack and 4th FF of his career. He also led the team with 11 tackles.
- Intercepted Rams QB Jared Goff and returned the pass 46 yds. for a TD vs. LAR (12/21). It marked his 1st career INT and TD.
- Helped the 49ers defense hold the Vikings to 147 total net yds. (21 rushing and 126 passing) vs. Min. (1/11/20 NFC-D). The 147 total net yds. allowed are the fewest allowed in a postseason game in franchise history. It also marked the fewest total net yds. allowed in an NFL postseason game since 1/3/15 [Carolina held Arz. to 78 total net yds. (27 rushing and 51 passing)]. The 21 rushing yds. allowed by the 49ers defense is the fewest allowed in a postseason game in franchise history.
- Registered 7 tackles and 1 INT at KC (2/2/20 SB), marking his first career postseason INT.

2018

- Started all 16 games and registered 123 tackles, 6 PDs, 1 FF and 1 FR. His 122 tackles ranked 3rd in the NFL among rookies.
- Registered 12 tackles, 1 FF and 1 PD in his NFL debut at Min. (9/9).
 Became the first 49ers defender to register 10-or-more tackles,
 1-or-more FF and 1-or-more PD in a single game since 2013 [NaVorro Bowman at Arz. (12/29/13)].
- With 10 tackles at LAC (9/30), he became the first rookie since 2000 to begin his career with four consecutive games of at least 10 tackles
- Recovered a fumble by Cardinals TE Jermaine Gresham at Arz. (10/28), marking his 1st career FR.
- Registered a career-high 14 tackles at LAR (12/30). His 14 tackles were the 4th-most in a single game by a rookie in 2018.

COLLEGE

Played in 49 games (42 starts) in four years at BYU and registered 264 tackles, 32.0 TFLs, 6.5 sacks, 7 INTs (returning 2 for TDs), 5 FRs, 3 FFs and 13 PDs. His 7 career INTs rank 2nd in school history among LBs. In 2017, was named a team captain and started all 13 games, notching 87 tackles, 9.0 TFLs, 1.0 sack, 1 INT, 1 FF, 1 FR and 5 PDs. As a junior, started all 13 games and notched 86 tackles, 10.5 TFLs, 1.5 sacks, 3 INTs (returning 1 for a TD), 2 FFs and 6 PDs. In 2015, played in all 13 games (12 starts) and tallied 67 tackles, 11.5 TFLs, 4.0 sacks, 2 INTs, 4 FRs and 1 PD. As a freshman, played in 10 games (4 starts) and registered 24 tackles, 1.0 TFL, 1 INT which was returned for a TD and 1 PD.

PERSONAL

- Attended Mission Hills (San Marcos, CA) HS, where he was named Avocado East League Defensive Player of the Year and the All-San Diego Section Defensive Player of the Year. Also earned First-Team All-California honors from USA Today.
- His younger brother, Troy, is a CB on the BYU football team.
- Born Federico Anthony Warner (11/19/96) in San Marcos, CA.
- Graduated with a bachelor's degree in exercise and wellness from BYU.



WARNER'S GAME-BY-GAME

2018														
Date	Opp	W/L	P/S	Tot	Sol	Ast	Sk	Yds	Int	Yds	PD	FF	FR	Yds_
Sep 9	at Min	L	1/1	12	11	1	0.0	0.0	0	0	1	1	0	0
Sep 16	Det	W	1/1	10	8	2	0.0	0.0	0	0	0	0	0	0
Sep 23	at KC	L	1/1	11	9	2	0.0	0.0	0	0	1	0	0	0
Sep 30	at LAC	L	1/1	10	4	6	0.0	0.0	0	0	0	0	0	0
0ct 7	Arz	L	1/1	3	3	0	0.0	0.0	0	0	0	0	0	0
Oct 15	at GB	L	1/1	4	3	1	0.0	0.0	0	0	0	0	0	0
Oct 21	LAR	L	1/1	8	4	4	0.0	0.0	0	0	0	0	0	0
Oct 28	at Arz	L	1/1	7	6	1	0.0	0.0	0	0	0	0	1	0
Nov 1	0ak	W	1/1	7	7	0	0.0	0.0	0	0	1	0	0	0
Nov 12	NYG	L	1/1	4	2	2	0.0	0.0	0	0	2	0	0	0
Nov 25	at TB	L	1/1	7	6	1	0.0	0.0	0	0	1	0	0	0
Dec 2	at Sea	L	1/1	8	2	6	0.0	0.0	0	0	0	0	0	0
Dec 9	Den	W	1/1	4	3	1	0.0	0.0	0	0	0	0	0	0
Dec 16	Sea	W	1/1	9	4	5	0.0	0.0	0	0	0	0	0	0
Dec 23	Chi	L	1/1	5	3	2	0.0	0.0	0	0	0	0	0	0
Dec 30	at LAR	L	1/1	14	9	5	0.0	0.0	0	0	0	0	0	0
TOTALS			16/16	123	84	39	0.0	0.0	0	0	6	1	1	0

2019														
Date	Орр	W/L	P/S	Tot	Sol	Ast	Sk	Yds	Int	Yds	PD	FF	FR	Yds
Sep 8	at TB	W	1/1	9	7	2	0.0	0.0	0	0	1	1	0	0
Sep 15	at Cin	W	1/1	7	4	3	0.0	0.0	0	0	0	0	0	0
Sep 22	Pit	W	1/1	3	3	0	0.0	0.0	0	0	0	0	0	0
0ct 7	Cle	W	1/1	6	5	1	0.0	0.0	0	0	1	0	0	0
Oct 13	at LAR	W	1/1	6	5	1	0.0	0.0	0	0	0	0	0	0
Oct 20	at Was	W	1/1	2	1	1	0.0	0.0	0	0	0	0	0	0
Oct 27	Car	W	1/1	6	5	1	0.0	0.0	0	0	0	0	0	0
Oct 31	at Arz	W	1/1	9	4	5	0.0	0.0	0	0	1	0	0	0
Nov 11	Sea	L	1/1	10	9	1	2.0	18.0	0	0	1	1	0	0
Nov 17	Arz	W	1/1	12	9	3	0.0	0.0	0	0	0	0	0	0
Nov 24	GB	W	1/1	11	11	0	1.0	13.0	0	0	0	1	0	0
Dec 1	at Bal	L	1/1	11	8	3	0.0	0.0	0	0	2	0	0	0
Dec 8	at NO	W	1/1	3	2	1	0.0	0.0	0	0	1	0	0	0
Dec 15	Atl	L	1/1	9	6	3	0.0	0.0	0	0	1	0	0	0
Dec 21	LAR	W	1/1	11	8	3	0.0	0.0	1	46t	1	0	0	0
Dec 29	at Sea	W	1/1	3	2	1	0.0	0.0	0	0	0	0	0	0
TOTALS			16/16	118	89	29	3.0	31.0	1	46t	9	3	0	0

2019 Po	2019 Postseason Date Opp W/L P/S Tot Sol Ast Sk Yds Int Yds PD FF FR Yds														
Date	Орр	W/L	P/S	Tot	Sol	Ast	Sk	Yds	Int	Yds	PD	FF	FR	Yds	
Jan 11	Min	W	1/1	7	4	3	0.0	0.0	0	0	0	0	0	0	
Jan 19	GB	W	1/1	6	2	4	0.0	0.0	0	0	1	0	0	0	
Feb 2	at KC	L	1/1	7	5	2	0.0	0.0	1	3	1	0	0	0	
TOTALS			3/3	20	11	9	0.0	0.0	1	3	2	0	0	0	
2020															
<u>Date</u>	Орр	W/L		Tot		<u>Ast</u>		Yds						<u>Yds</u>	
Sep 13	Arz	L	1/1	9	5	4	0.0	0.0	0	0	1	0	0	0	
Sep 20	at NYJ	W	1/1	12	9	3	0.0	0.0	0	0	0	0	0	0	
Sep 27	at NYG	W	1/1	7	3	4	0.0	0.0	1	0	1	0	0	0	
Oct 4	Phi	L	1/1	5	3	2	0.0	0.0	0	0	0	0	0	0	
Oct 11	Mia	L	1/1	10	7	3	0.0	0.0	0	0	0	0	0	0	
Oct 18	LAR	W	1/1	7	6	1	0.0	0.0	0	0	0	0	0	0	
Oct 25	at NE	W	1/1	7	3	4	0.0	0.0	1	3	1	0	0	0	
Nov 1	at Sea	L	1/1	4	3	1	0.0	0.0	0	0	0	0	0	0	
Nov 5	GB	L	1/1	13	8	5	0.0	0.0	0	0	0	0	0	0	
Nov 15	at NO	L	1/1	5	1	4	0.0	0.0	0	0	0	0	0	0	
Nov 29	at LAR	W	1/1	6	4	2	0.0	0.0	0	0	0	0	0	0	
Dec 7	Buf	L	1/1	6	3	3	0.0	0.0	0	0	0	0	1	0	
Dec 13	Was	L	1/1	5	4	1	0.0	0.0	0	0	0	0	0	0	
Dec 20	at Dal	L	1/1	5	4	1	0.0	0.0	0	0	0	0	0	0	
Dec 26	at Arz	W	1/1	14	8	6	0.0	0.0	0	0	3	1	1	0	
Jan 3	Sea	L	1/1	10	8	2	1.0	11.0	0	0	0	0	0	0	
TOTALS			16/16	125	79	46	1.0	11.0	2	3	6	1	2	0	





KEN WEBSTER



5-11 × 191 × MISSISSIPPI

6.19.96 * STOCKBRIDGE, GA * 3RD YEAR * ACQUIRED FA IN '20

GOLDMINE

 NFL players had the opportunity to participate in the NFL's annual My Cause, My Cleats campaign during Week 14 of the 2019 season. Webster and his teammates represented their respective causes with custom-designed cleats in an effort to raise awareness and funding. Webster represented the Sant La Haitian Neighborhood Center, whose mission is to empower, strengthen and uplift South Florida's Haitian community by providing free access to information and existing services to ensure its successful integration.



WEBSTER'S GOLDEN NUGGET Volunteered with the local Boys and Girls Club while at Mississippi.

WEBSTER'S CAREER STATISTICS

					TACKLES	3				ll ll	NTERCEP	TIONS		F	UMBLES	
YEAR	TEAM	<u>GP</u>	GS	TOT	<u>SOL</u>	AST	SACKS	<u>YDS</u>	INT	YDS	<u>LG</u>	<u>TD</u>	PD	<u>FF</u>	FR	YDS
2019	MIA	8	5	19	17	2	0.0	0.0	0	0	_	0	1	0	0	0
2020	SF	9	0	0	0	0	0.0	0.0	0	0	_	0	0	0	0	0
TOTALS		17	5	19	17	2	0.0	0.0	0	0	_	0	1	0	0	0

Additional Statistics:

Special Teams Tackles – 4: 2020 (4) Special Teams Forced Fumbles – 1: 2020 (1) Fumbles–Lost – 1–1: 2020 (1–1)

Milestones:

NFL Debut: vs. NE (9/15/19); First Start: vs. Was. (10/13/19)

WEBSTER'S CAREER HIGHS

Total Tackles: 7 vs. Phi. (12/15/19) **Assists:** 1 (2 times) Last at Pit. (10/28/19) **Solo:** 7 vs. Phi. (12/15/19) **Passes Defensed:** 1 vs. LAC (9/29/19)

WEBSTER'S TRANSACTIONS

Originally a 7th—round (252nd overall) draft choice by NE in 2019...Waived by NE on 8/31/19...Claimed off waivers by Mia. on 9/1/19...Placed on the Injured Reserve List on 12/10/19...Waived by Mia. on 9/5/20...Signed to Mia. practice squad on 9/6/20...Signed a one—year deal with SF on 9/16/20...Placed on the Injured Reserve List on 12/1/20...Signed a one—year extension through 2021 with SF on 1/21/21.

368





2020 (MIAMI/SAN FRANCISCO)

- · Appeared in 9 games and notched 4 special teams tackles.
- Forced a fumble by Saints WR Deonte Harris on special teams at NO (11/15), his 1st career special teams forced fumble.

2019 (MIAMI)

- Played in 8 games (5 starts) and registered 17 tackles and 1 PD.
- Made NFL debut vs. NE (9/15), recording 1 tackle.
- Recorded a career-high 7 tackles vs. Phi. (12/15).

COLLEGE

Played in 47 games (22 starts) in five years at Mississippi (2014-18) and totaled 125 tackles, 24 PDs and 3 INTs. Appeared in 10 games (3 starts) as a senior in 2018 and recorded 33 tackles, 8 PDs and 2 INTs. As a redshirt junior in In 2017, appeared in 10 games (5 starts) and registered 29 tackles and 2 PDs. Started 1 game as a junior in 2016. As a sophomore in 2015, started all 13 games and notched 41 tackles, 12 PDs and 1 INT. As a freshman in 2014, appeared in all 13 games (1 start) and registered 22 tackles and 2 PDs.

PERSONAL

- Attended Stockbridge (GA) HS, where he was named Class 4A defensive player of the year after recording 54 tackles, 7 INTs, with one returned for a TD, and 2 FFs as a senior.
- Majored in general studies with an emphasis on education, journalism and recreation administration at Mississippi.
- · Son of Latarin Webster and Kay Author Parker.
- Born Kendarius DeMaureya Webster (6/19/96) in Stockbridge, GA.

INJURY REPORT

2019: Inactive 4 games [vs. NYJ (11/3), at Ind. (11/10), vs. Buf. (11/17) and at Cle. (11/24)] and later placed on the Injured Reserve List on 12/10 with an ankle injury.

2020: Placed on the Injured Reserve List on 12/1 with a hamstring injury.

WEBSTER'S GAME-BY-GAME

2019 (M	liami)													
<u>Date</u>	Орр	W/L	P/S	Tot	Sol	Ast	Sk	Yds	Int	Yds	PD	FF	FR	<u>Yds</u>
Sep 8	Bal	L	_	_	_	IN	ACTI	٧E	_	_	_	–	_	_
Sep 15	NE	L	1/0	1	1	0	0.0	0.0	0	0	0	0	0	0
Sep 22	at Dal	L	1/0	0	0	0	0.0	0.0	0	0	0	0	0	0
Sep 29	LAC	L	1/0	2	2	0	0.0	0.0	0	0	1	0	0	0
Oct 13	Was	L	1/1	2	2	0	0.0	0.0	0	0	0	0	0	0
Oct 20	at Buf	L	1/1	4	3	1	0.0	0.0	0	0	0	0	0	0
Oct 28	at Pit	L	1/1	2	1	1	0.0	0.0	0	0	0	0	0	0
Nov 3	NYJ	W	_	_	_	IN	ACTI\	/E (Ar	ıkle)	_	_	–	_	_
Nov 10	at Ind	W	_	_	_	IN	ACTI\	/E (Ar	ıkle)	_	_	-	_	_
Nov 17	Buf	L	_	_	_			/E (Ar		_	_	–	_	_
Nov 24	at Cle	L	_	_	_	IN	ACTI\	/E (Ar	ıkle)	_	_	-	_	_
Dec 15	Phi	W	1/1	7	7	0	0.0	0.0	0	0	0	0	0	0
Dec 8	at NYJ	L	1/1	1	1	0	0.0	0.0	0	0	0	0	0	0
		PL	ACED	ON II	NJUR	ED I	RESE	RVE (Ank	le) 0	N 12	/10		
TOTALS			8/5	19	17	2	0.0	0.0	0	0	1	0	0	0

2020 (M	iami/Sa	n Fra	ncisc	:0)										
Date	Орр	W/L	P/S	Tot	Sol	Ast	Sk	Yds	Int	Yds	PD	FF	FR	Yds
		SI	GNED	TO M	IA PI	RAC	TICE :	SQUA	D O	N 9/6	i			
Sep 13	at NE	L	_	-Pl	RACT	ICE :	SQUA	νD–	_	_	_	_	_	_
				SI	GNE) BY	SF ₀	N 9/	16					
Sep 20	at NYJ	W	1/0	0	0	0	0.0	0.0	0	0	0	0	0	0
Sep 27	at NYG	W	1/0	0	0	0	0.0	0.0	0	0	0	0	0	0
Oct 4	Phi	L	1/0	0	0	0	0.0	0.0	0	0	0	0	0	0
Oct 11	Mia	L	1/0	0	0	0	0.0	0.0	0	0	0	0	0	0
Oct 18	LAR	W	1/0	0	0	0	0.0	0.0	0	0	0	0	0	0
Oct 25	at NE	W	1/0	0	0	0	0.0	0.0	0	0	0	0	0	0
Nov 1	at Sea	L	_	_	-11	NACT	IVE	_	_	_	_	_	_	_
Nov 5	GB	L	1/0	0	0	0	0.0	0.0	0	0	0	0	0	0
Nov 15	at NO	L	1/0	0	0	0	0.0	0.0	0	0	0	0	0	0
Nov 29	at LAR	W	1/0	0	0	0	0.0	0.0	0	0	0	0	0	0
		PL	ACED	ON II	NJUF	ED I	RESE	RVE ((Han	nstrir	ıg) ()N 1	2/1	
Dec 7	Buf	L	_	-IN	IJUR	ED R	ESER	VE (H	lams	tring)	_	_	_	_
Dec 13	Was	L	_	-IN	IJUR	ED R	ESER	IVE (H	lams	tring)	_	_	_	_
Dec 20	at Dal	L	_	-IN	IJUR	ED R	ESER	VE (H	lams	tring)	_	_	_	_
Dec 26	at Arz	W	_	-IN	IJUR	ED R	ESER	IVE (H	lams	string)	_	_	_	_
Jan 3	Sea	L	_	-IN	IJUR	ED R	ESER	VE (H	lams	tring)	_	_	_	
TOTALS			9/0	0	0	0	0.0	0.0	0	0	0	0	0	0







NSIMBA WEBSTER





5-10 × 180 × EASTERN WASHINGTON

1.27.96 × ANTIOCH, CA × 3RD YEAR × ACQUIRED W IN '21-LAR

GOLDMINE

Webster and his twin brother, Nzuzi, each attended Eastern Washington. Nzuzi played DB for EWU for 53 games and finished with 166 tackles, 34 PDs, 3 INTs, 1 FF and 1 FR. When the twins were born, their mother took a tradition from her native Bakango Tribe. "With twins, Nsimba is the name of the first born and Nzuzi is the name of the second born," said Batala.



WEBSTER'S GOLDEN NUGGETS

- First name is pronounced sim-buh.
- Mother, Batala Webster, migrated to America in 1992 after growing up in the capital of the Democratic Republic of the Congo's Kinshasa.

GOLDMINE (CONTINUED)

- Webster's father, Marcus, is from the Bay Area. He has earned a living as a phone technician and considers himself a boxing enthuriact
- Webster was teammates at Eastern Washington for three seasons (2014-16) with 49ers DL Samson Ebukam. The two also played for the Los Angeles Rams for two years (2019-20).



				W	EBSTER'	S CARE	ER STA	TISTIC	S				
					REC	CEIVING				RU	JSHING		
YEAR	TEAM	<u>GP</u>	GS	<u>NO</u>	YDS	AVG	<u>LG</u>	<u>TD</u>	ATT	YDS	AVG	<u>LG</u>	TD
2019	LAR	5	0	0	0	-	-	0	0	0	-	-	TD 0
2020	LAR	16	0	0	0	_	_	0	0	0	_	_	0
TOTALS		21	0	0	0	-	-	0	0	0	-	-	0
PLAYOFFS	6												
					REC	CEIVING				Rl	JSHING		
YEAR	TEAM	<u>GP</u>	<u>GS</u>	<u>NO</u>	<u>YDS</u>	<u>AVG</u>	<u>LG</u>	<u>TD</u>	ATT	<u>YDS</u>	<u>AVG</u>	<u>LG</u>	<u>TD</u>
2020	LAR	2	0	0	0	-	-	0	0	0	-	_	0
TOTALS		2	0	0	0	-	-	0	0	0	-	-	0
					(ICKOFF RETU	IRNS				PUNT R	ETURNS		
YEAR	TEAM	1	NO	YDS	AVG	<u>LG</u>	TD	N	<u> FC</u>	YDS	AVG	<u>LG</u>	TD
2019	LAR		2	57	28.5	30	0		7 6	18	2.6	14	TD 0
2020	LAR		16	347	21.7	30	0	2	5 17	185	7.4	34	0
TOTALS			18	404	22.4	30	0	3	2 23	203	6.3	34	0
PLAYOFFS	3												
				· ·	CICKOFF RETU	IRNS				PUNT R	ETURNS		
YEAR	TEAM		<u>NO</u>	YDS	<u>AVG</u>	<u>LG</u>	<u>TD</u>	N	<u> FC</u>	<u>YDS</u>	<u>AVG</u>	<u>LG</u>	<u>TD</u>
2020	LAR		6	158	26.3	38	0		1 1	9	9.0	9	0
TOTALS			6	158	26.3	38	0		1 1	9	9.0	9	0

Additional Statistics:

Fumbles—Lost — Regular Season — 4—1: 2019 (1—0); 2020 (3—1)

Special Teams Tackles - 10: 2020 (10)

Milestones:

NFL Debut: vs. Chi. (11/17/19); **First Kickoff Return:** Regular Season – at SF (12/21/19 – 27–yd. KOR); Postseason – at Sea. (1/9/21 – 26–yd. KOR); **First Punt Return:** Regular Season – vs. Sea. (12/8/19 – –1–yd. PR); Postseason – at Sea. (1/9/20 – 9–yd. PR)

WEBSTER'S CAREER HIGHS

Punt Returns: Regular Season – 3 (5 times) Last vs. NYJ (12/20/20);

Postseason -1 at Sea. (1/9/21)

Punt Return Yards: Regular Season – 65 vs. NYJ (12/20/20); Postseason

- 9 at Sea. (1/9/21)

Long Punt Return: Regular Season – 34 vs. NYJ (12/20/20); Postseason –

9 at Sea. (1/9/21)

Kick Returns: Regular Season – 4 (2 times) Last at Sea. (12/27/20);

Postseason -4 at GB (1/16/21)

Kick Return Yards: Regular Season - 69 at SF (10/18/20); Postseason -

96 at GB (1/16/21)

Kick Return Long: Regular Season – 30 (2 times) Last at SF (10/18/20);

Postseason – 38 at GB (1/16/21)

WEBSTER'S TRANSACTIONS

Originally signed as an undrafted free agent by LAR on 4/29/19...Waived by LAR on 10/12/19...Signed to LAR practice squad on 10/15/19...Promoted to LAR active roster on 11/16/19...Waived by LAR on 7/20/21...Claimed off waivers by SF on 7/21/21.



 \times \times \times \times

2020 (LOS ANGELES RAMS)

- Appeared in all 16 games for the first time in his career and recorded 16 KORs for 347 yds. (21.7 avg.) and 25 PRs for 185 yds. (7.4 avg.) on special teams. Saw action in 2 postseason contests and added 6 KORs for 158 yds. and 1 PR for 9 yds.
- Registered 3 KORs for a career-high 69 yds. at SF (10/18) and added 2 PRs for 24 yds. on special teams.
- Finished with 3 PRs for 65 yds. (21.7 avg.) and 2 KORs for 48 yds. vs. NYJ (12/20).
- Made postseason debut at Sea. (1/9/21 NFC-WC) and finished with 2 KORs for 62 yds. (31.0 avg.) and 1 PR for 9 yds.

2019 (LOS ANGELES RAMS)

- Saw action in 5 games and finished with 2 KORs for 28.5 yds. and 7 PRs for 18 yds.
- Made NFL debut vs. Chi. (11/17).
- Returned his first KOR 27 yds. at SF (12/21).
- · Finished with 2 PRs for 18 yds. added 1 KOR for 30 yds.

COLLEGE

Played in 44 games (27 starts) at Eastern Washington and registered 156 recepts. for 2,233 yds. and 18 TDs on offense. Returned 48 kickoffs for the Eagles, totaling 1,114 yds. and averaged 23.2 yds. per kickoff return. As a senior in 2018, played in 15 games and finished with 1,379 yds. and 11 TDs on 84 recepts. and earned First-Team All-Big Sky honors. As a junior, named Third-Team All-Big Sky after appearing in 11 games (10 starts) and adding with 59 recepts. for 693 yds. and 5 TDs. In 2016, played in 8 games and finished with 6 recepts. for 64 yds. on offense to go along with 15 KORs for 379 yds. on special teams. As a redshirt freshman in 2015, played in 10 games (1 start) and finished with 772 all-purpose yds., including 7 recepts. for 97 yds. to go along with 680 yds. on 31 KORs. Redshirted in 2014.

PERSONAL

- Attended Deer Valley (Antioch, CA) HS, where he threw and ran for 50 TDs on offense and also played on defense and special teams. Rushed for 1,544 yds. (10.0 per carry) and 28 TDs and threw for 2,026 yds. and 22 TDs.
- Selected by the Bay Area News Group as the All-East Bay Offensive Player of the Year in 2013.
- Majored in communication studies at Eastern Washington.
- Born Nsimba Webster (1/27/96) in Fremont, CA.



						WE	R21FK.2	' GAR	ME-R	Y-GA	VI.	<u> </u>									
2019 (Los	s Angele	s Ran	ns)					20	019 Ret	urns (Lo	os A	ngele	s Ram	s)							
Date `	Opp	W/L	P/S	Rec	Yds	Avg	Lg 1		ate	Opp`			Avg		TD	PR	FC	Yds	Avg	Lg	TD
Sep 8	at Car	W	_	_	INACTIVE	_	_		ep 8	at Car	_	_	_		IACTI		_	_	_	_	_
Sep 15	NO	W	_	_	INACTIVE	_	_	– S	ep 15	NO	_	_	_	-11	NACT	IVE-	_	_	_	_	_
Sep 22	at Cle	W	_	_	INACTIVE	_	_	- S	ep 22	at Cle	_	_	_	-11	NACT	IVE-	_	_	_	_	_
Sep 29	TB	L	_	_	INACTIVE	_	_		ep 29	TB	_	_	_	-11	NACT	IVE-	_	_	_	_	_
Oct 3	at Sea	L	_	_	INACTIVE	_	_		ct 3	at Sea	_	_	_	-11	NACT	IVE-	_	_	_	_	_
				WAIVE	D BY LAR ON 10	0/12							W	AIVE	D BY	LAR	ON 1	0/12			
		S	IGNED	TO LAR	PRACTICE SQU	AD ON	10/15					SIGN	IED TO	LAR	PRA	CTIC	E SQL	JAD ON	l 10/15		
Oct 20	at Atl	W	_	PF	RACTICE SQUAD	-	_	- 0	ct 20	at Atl	_	_	_	−F	'RAC	TICE S	SQUAI) –	-	_	_
Oct 27	Cin	W	_		RACTICE SQUAD	-	_	- 0	ct 27	Cin	-	_	_	−F	PRAC	TICE S	SQUAI) –	_	_	_
Nov 10	at Pit	L	_	PF	RACTICE SQUAD	-	_	– N	ov 10	at Pit	-	_	_	−F	PRAC	TICE S	SQUAI) –	_	_	_
Nov 17	Chi	W	1/0	0	0	_	_	0 N	ov 17	Chi	0	0	_	_	0	0	0	0	_	_	0
Nov 25	Bal	L	_	_	INACTIVE	-	_	– N	ov 25	Bal	-	_	_	-11	NACT	IVE-	_	_	_	_	_
Dec 1	at Arz	W	_	_	INACTIVE	-	_	– D	ec 1	at Arz	-	_	_	-11	NACT	IVE-	_	_	_	_	_
Dec 8	Sea	W	1/0	0	0	_	_		ec 8	Sea	0	0	_	_	0	2	3	-1	-0.5	0	0
Dec 15	at Dal	L	1/0	0	0	-	_		ec 15	at Dal	0	0	_	_	0	1	0	0	0.0	0	0
Dec 21	at SF	L	1/0	0	0	-	_	0 D	ec 21	at SF	1	27	27.0	27	0	2	2	1	0.5	1	0
Dec 29	Arz	W	1/0	0	0	-			ec 29	Arz	1	30	30.0	30	0	2	1	18	9.0	14	0_
TOTALS			5/0	0	0	-	-	0 T	OTALS		2	57	28.5	30	0	7	6	18	2.6	14	0
0000 /1		- D						0	000 D-4												
2020 (Los			ns) P/S	Poo	Vdo	Λνα	la T		020 Ret ate		VD	Yds	Avg	La	TD	PR	FC	Yds	Δνα	la	TD
Date Sep 13	Opp Dal	<u>W/L</u> W	1/0	Rec 0	Yds 0	Avg			ep 13	Opp Dal	<u>KR</u> 1	20	20.0	Lg 20	TD 0	<u>rn</u> 0	<u> </u>	0	Avg _	Lg	TD 0
Sep 13	at Phi	W	1/0	0	0	_		-	ер 13 ер 20	at Phi	1	19	19.0	19	0	0	0	0	_	_	0
Sep 20 Sep 27	at Buf	L	1/0	0	0				ер 20 ер 27	at Buf	0	0	-	-	0	0	0	0	_	_	0
Oct 4	NYG	W	1/0	0	0	_			ct 4	NYG	0	0	_	_	0	0	0	0	_	_	0
Oct 11	at Was		1/0	0	0				ct 11	at Was		0	_	_	0	3	0	11	3.7	8	0
Oct 18	at SF	Ľ	1/0	0	Ö	_		-	ct 18	at SF	3	69	23.0	30	0	2	1	24	12.0	15	0
Oct 26	Chi	W	1/0	0	0	_			ct 26	Chi	0	0	_	_	0	2	i	14	7.0	15	0
Nov 1	at Mia	Ľ	1/0	0	0	_			ov 1	at Mia	1	25	25.0	25	0	3	3	7	2.3	5	0
Nov 15	Sea	W	1/0	0	0	_			ov 15	Sea	2	37	18.5	20	0	1	2	15	15.0	15	0
Nov 23	at TB	W	1/0	0	0	_			ov 23	at TB	0	0	_	_	0	2	2	4	2.0	2	0
Nov 29	SF	Ë	1/0	0	0	_			ov 29	SF	0	0	_	_	0	3	2	9	3.0	7	0
Dec 6	at Arz	W	1/0	Ő	0	_			ec 6	at Arz	2	45	22.5	26	0	3	1	18	6.0	9	0
Dec 10	NE	W	1/0	0	0	_			ec 10	NE NE	0	0		_	0	1	1	8	8.0	8	0
Dec 20	NYJ	Ľ	1/0	0	0	_			ec 20	NYJ	2	48	24.0	24	0	3	1	65	21.7	34	0
Dec 27	at Sea	Ĺ	1/0	0	Ö	_			ec 27	at Sea	3	62	20.7	26	0	2	i	10	5.0	9	0
Jan 3	Arz	W	1/0	0	0	_			an 3	Arz	1	22	22.0	22	0	0	2	0	_	_	0
TOTALS	7112		16/0	0	Ö	_			OTALS	7112	16	347		30	0	25	17	185	7.4	34	0
2020 Pos		•	_		,					tseasor			•	_							
<u>Date</u>	Орр	W/L	P/S	Rec	Yds	Avg			ate	Орр			Avg			PR	FC	Yds_	Avg	<u>Lg</u>	TD
Jan 9	at Sea	W	1/0	0	0	-			an 9	at Sea	2	62	31.0	36	0	1	1	9	9.0	9	0
Jan 16	at GB	L	1/0 2/0	0 0	0 0				<u>an 16</u> Otals	at GB	<u>4</u> 6	96 159	24.0 26.3	38 38	<u>0</u> 0	0 1	0 1	<u>0</u> 9	9.0	9	<u>0</u>
TOTALS			2/0	U	U	_	_	U I	UIALS		O	108	20.3	30	U	- 1	- 1	9	9.0	9	U





KEVIN WHITE





6-3 × 216 × WEST VIRGINIA

6.25.92 ***** EMMAUS, PA ***** 5TH YEAR ***** ACQUIRED FA IN '20

GOLDMINE

 White's younger brothers, Ka'Raun and Kyzir, each made it to the NFL along with their brother Kevin from West Virginia. Ka'Raun spent time with the Seattle Seahawks, Cincinnati Bengals and Pittsburgh Steelers while Kyzir is currently a LB for the Los Angeles Chargers. His sister, Kiyae', plays basketball at Auburn University.



WHITE'S GOLDEN NUGGETS

🥎 Comes from a large family, as he is one of seven children.

Transferred to West Virginia from Lackawanna (PA) Junior College. Went on to have his jersey retired from the school in May of 2016.



WHITE'S CAREER STATISTICS

					R	ECEIVING				R	USHING		
YEAR	TEAM	<u>GP</u>	<u>GS</u>	NO	YDS	<u>AVG</u>	<u>LG</u>	<u>TD</u>	ATT	YDS	<u>AVG</u>	<u>LG</u>	<u>TD</u>
2015	CHI	_	-	_	RESERVE/PHYS	SICALLY UNA	ABLE TO PE	RFORM	_	-	-	-	_
2016	CHI	4	4	19	187	9.8	32	0	1	9	9.0	9	0
2017	CHI	1	1	2	6	3.0	6	0	0	0	-	-	0
2018	CHI	9	0	4	92	23.0	54	0	0	0	_	_	0
2019	Out of Fo	otball											
2020	SF	3	0	0	0	_	_	0	0	0	_	_	0
TOTALS		17	5	25	285	11.4	54	0	1	9	9.0	9	0

Additional Statistics:

Kickoff Returns – 1: 2020 (1) Kickoff Returns Yards – 20: 2020 (1)

Milestones:

NFL Debut: at Hou. (9/11/16); First Start: at Hou. (9/11/16); First Reception: at Hou. (9/11/16 - 5-yd. pass from QB Jay Cutler)

WHITE'S CAREER HIGHS

Receptions: 6 (2 times) Last vs. Det. (10/2/16) **Receiving Yards:** 64 vs. NE (10/21/18)

Long Reception: 54 vs. NE (10/21/18)

WHITE'S TRANSACTIONS

Originally a 1st—round (7th overall) draft choice by Chi. in 2015...Placed on the Reserve/Physically Unable to Perform List on 8/30/15...Placed on the Injured Reserve List on 10/5/16...Placed on the Injured Reserve List on 9/11/17...Placed on the Reserve/COVID—19 List on 7/27/20...Signed a one—year deal with Arz. on 3/15/19...Released by Arz. on 8/21/19...Signed a one—year deal with SF on 8/27/20...Released by SF on 9/5/20...Signed to SF practice squad on 9/6/20... Activated from SF practice squad on 10/10/20...Reverted back to SF practice squad on 10/19/20...Activated from SF practice squad on 11/5/20...Reverted back to SF practice squad on 11/6/20...Placed on the Practice Squad Reserve/COVID—19 List on 12/22/20...Activated from the Practice Squad Reserve/COVID—19 List on 12/31/20...Signed a Reserve/Future contract with SF on 1/4/21.

2021 MEDIA GUIDE 374 SAN FR



2020 (SAN FRANCISCO)

• Spent majority of the season on the team's practice squad. Appeared in 3 games.

2018 (CHICAGO)

- · Appeared in 9 games and finished with 4 recepts. for 92 yds.
- Registered 2 recepts. for a season-high 64 yds. vs. NE (10/21).

2017 (CHICAGO)

Maded the start in the season opener where he registered 2 recepts. for 6 yds. vs. Atl. (9/10) prior to being placed on the Injured Reserve List on 9/11.

2016 (CHICAGO)

• Made 4 starts and finished with 19 recepts. for 187 yds. prior to being placed on the Injured Reserve List on 10/5.

2015 (CHICAGO)

• Placed on the Reserve/Physically Unable to Perform List on 8/30.

COLLEGE

Appeared in 24 games (22 starts) in 2 seasons (2013-14) at West Virginia, finishing with 144 recepts. for 1,954 yds. and 15 TDs. As a senior in 2014, earned First-Team All-American and First-Team All-Big 12 honors after adding 109 recepts. for 1,447 yds. and 10 TDs in 13. Transferred to WVU from Lackawanna College where he registered 36 recepts. for 535 yds. and 6 TDs in two years (2011-12) at the school.

PERSONAL

- Attended Emmaus (PA) High School where he earned all-lehigh valley athletic conference selection at two positions (WR and DB).
- · Majored in multidisciplinary studies at West Virginia.
- Born Kevin White (6/25/92) in Plainville, NJ.

INJURY REPORT

2015: Placed on the Reserve/Physically Unable to Perform List on 8/30 with a leg injury.

2016: Placed on the Injured Reserve List on 10/5 with a leg injury.2017: Placed on the Injured Reserve List on 9/11 with a shoulder injury.

	injui y.																	
						W	HITE'	S GAI	ME-BY-	GAME	2							
2016 (Ch	icago)								2020 (Sa	n Francis	sco)							
Date		W/L	P/S	Rec	Yds	Avq	Lg	TD	Date		W/L	P/S	Rec	Yds		Avq	Lq	TD
Sep 11	at Hou	L	1/1	3	34	11.3	19	0					O SF PR					
Sep 19	Phi	L	1/1	4	36	9.0	19	0	Sep 13	Arz	L	_		ACTICE S	-	_	_	_
Sep 25	at Dal	Ĺ	1/1	6	62	10.3	32	0	Sep 20	at NYJ	W	_		ACTICE S	-	_	_	_
Oct 2	Det	W	1/1	6	55	9.2	19	0	Sep 27	at NYG	W	_	PR	ACTICE S	SQUAD	_	_	_
		PL	ACED C	ON INJU	RED RESERV	E (Leg) ON	10/5		Oct 4	Phi	L	_	PR	ACTICE S	SQUAD	_	_	_
TOTALS			4/4	19	187	9.8	32	0			ACTI	VATED	FROM S	F PRAC	TICE SQ	UAD ON	10/10	
									Oct 11	Mia	L	1/0	0	0		_	_	0
2017 (Ch	icago)										REVI	ERTED	BACK TO	SF PRA	ACTICE	SQUAD (ON 10/12	
Date	Орр	W/L	P/S	Rec	Yds	Avg	Lg	TD			ACTI	VATED	FROM S	F PRAC	TICE SQ	UAD ON	10/17	
Sep 10	Atl	L	1/1	2	6	3.0	6	0	Oct 18	LAR	W	1/0	0	0		_	_	0
		PL	ACED (ON INJU	RED RESERV	E (Shoulde	er) ON 9/1	11			REVI	ERTED	BACK TO	SF PRA	ACTICE	SQUAD (ON 10/19	
TOTALS			1/1	2	6	3.0	6	0	Oct 25	at NE	W	_		ACTICE S		_	_	-
									Nov 1	at Sea	L	_		ACTICE S	-	-	_	_
2018 (Ch	icago)										ACTI		FROM S	F PRAC	TICE SQ	UAD ON	11/5	
<u>Date</u>	Орр	W/L	P/S	Rec	Yds	Avg	Lg	TD	Nov 5	GB	L	1/0	0	0		-	_	0
Sep 9	at GB	L	1/0	0	0	_	_	0			REVI	ERTED	BACK TO			SQUAD (JN 11/6	
Sep 17	Sea	W	1/0	0	0	_	_	0	Nov 15	at NO	L	-		ACTICE S		_	_	_
Sep 23	at Arz	W	1/0	0	0	_	_	0	Nov 29	at LAR		_		ACTICE S		_	_	-
Sep 30	TB	W	1/0	0	0	_	_	0	Dec 7	Buf	L	_		ACTICE S	-	_	_	-
Oct 14	at Mia	L	1/0	0	0	_	_	0	Dec 13	Was	L	_		ACTICE S	-	_	_	-
Oct 21	NE	L	1/0	2	64	32.0	54	0	Dec 20	at Dal	L			ACTICE S		_		-
Oct 28	NYJ	W	1/0	1	6	6.0	6	0	_			PLACE	D ON RE				2/22	
Nov 4	at Buf	W	_	_	INACTIVE	_	_	_	Dec 26	at Arz	W			SERVE/0				-
Nov 11	Det	W	_	_	INACTIVE	_	_	_			AC	TIVATE	D FROM			ID-19 0	N 12/31	
Nov 18	Min	W	_	_	INACTIVE	_	_	_	Jan 3	Sea	L	-		ACTICE S	SQUAD	_		
Nov 22	at Det	W	1/0	0	0	-	-	0	TOTALS			3/0	0	0		_	-	0
Dec 2	at NYG	L	_	_	INACTIVE	_	_	_										
Dec 9	LAR	W	_	_	INACTIVE	_	_	_										
Dec 16	GB	W	_	_	INACTIVE	-	_	_										
Dec 23	at SF	W	-	_	INACTIVE	_	_	_										
<u>Dec 30</u>	at Min	W	1/0	1	22	22.0	22	0										
TOTALS			9/0	4	92	23.0	54	0										





ISAIAH WILLIAMS





6-3 × 296 × AKRON

5.5.93 × CLEVELAND, OH × 2ND YEAR × ACQUIRED FA IN '20

GOLDMINE

 As a member of the Washington Football Team in 2016, introduced Washington's "Read Playbook" to fourth and fifth graders at Bancroft Elementary School in Washington, D.C., teaching children the importance of exercising for 60 minutes a day at a Washington Salute to Play 60 event at Joint Base Anacostia Bolling. Led 100 students at Marine Corps Base Quantico through activity stations at the Salute to Play 60 Combine, read to students as they were prompted to select books delivered by Washington to add to their personal libraries at Savoy Elementary in Washington, D.C., and welcomed 200 elementary school kids into Washington's locker room at FedExField to meet Santa and take home toys for a Christmas shopping experience.



2020 (SAN FRANCISCO)

 Signed to the 49ers practice squad on 12/16, and was activated from the practice squad on 12/19, but did not appear in game action.

2019 (AAF - ATLANTA LEGENDS)

• Signed with the Legends where he appeared in 3 games.

2018 (OAKLAND/NEW ORLEANS)

- Signed to the Raiders practice squad on 10/29, and was released on 11/6.
- Signed to the Saints practice squad on 12/5, and was released on 12/8, before re-signing to the practice squad on 12/12.

WILLIAMS' GOLDEN NUGGETS

- Participated in football, basketball and track & field at John Adams (Cleveland, OH) HS.
- As a member of the Alliance of American Football's (AAF) Atlanta Legends in 2019, was brought in by former 49ers pro personnel assistant, Billy Devaney, who served as the team's general manager.

2017 (KANSAS CITY/INDIANAPOLIS)

 Signed to the Chiefs practice squad on 9/3, and was signed to the Colts active roster on 10/14. Did not appear in game action before being waived on 11/25. Signed to the Colts practice squad on 11/27, where he spent the remainder of the season.

2016 (WASHINGTON)

 Signed to Washington's practice squad on 9/4, where he spent the entire season.

COLLEGE

Appeared in 45 games (24 starts) on both the defensive and offensive lines in 5 years (2011-18) at Akron, and recorded 26 tackles and 1.0 TFL. As a redshirt senior in 2015, appeared in 11 games (10 starts) at tackle. Appeared in all 12 games (11 starts) as a redshirt junior in 2014, all at tackle. Redshirtted as a junior in 2013. Appeared in 11 games (3 starts) on the defensive line as a sophomore in 2012, and recorded 13 tackles. Appeared in 11 games as a freshman in 2011, and registered 13 tackles and 1.0 TFL.

PERSONAL

- Attended John Adams (Cleveland, OH) HS where he recorded 30 tackles, 7.0 TFLs and 5.0 sacks as a senior in 2010.
- · Named to the All-State team in 2010.
- Majored in sport management at Akron.
- · Son of Michael Williams and Peppi Johnson.
- Born Isaiah Williams (5/5/93) in Cleveland, OH.

WILLIAMS' TRANSACTIONS

Originally signed as an undrafted free agent by Was. on 8/3/16...Waived by Was. on 9/3/16...Signed to Was. practice squad on 9/4/16...Signed a Reserve/Future contract with Was. on 1/2/17...Waived by Was. on 9/2/17...Signed to KC practice squad on 9/3/17...Signed to Ind. active roster on 10/14/17...Waived by Ind. on 11/25/17...Signed to Ind. practice squad on 11/27/17...Signed a Reserve/Future contract with Ind. on 1/1/18...Waived by Ind. on 5/9/18...Signed a two—year deal with Was. on 5/22/18...Waived by Was. on 9/1/18...Signed to Oak. practice squad on 10/29/18...Released by Oak. on 11/6/18...Signed to NO practice squad on 12/5/18...Released by NO on 12/8/18...Signed to NO practice squad on 12/12/18...Signed a one—year deal with Bal. on 7/26/19...Waived by Bal. on 8/30/19... Signed to SF practice squad on 12/16/20...Activated from SF practice squad on 1/2/21...Reverted back to SF practice squad on 1/4/21...Signed a Reserve/Future contract with SF on 1/4/21.





K'WAUN WILLIAMS





5-9 × 185 × PITTSBURGH

7.12.91 * MONTVALE, NJ * 7TH YEAR * ACQUIRED FA IN '17

GOLDMINE

 The 49ers hosted the third annual Crucial Catch Fashion Show presented by Dignity Health in October of 2019, featuring cancer warriors representing all cancers as they modeled apparel donated by Levi's. Williams and his teammates were paired with each of the warriors to share their stories of strength and courage with the audience and walk the runway.



- In November of 2019, the 49ers teamed up with Martha's Kitchen of San Jose to serve Thanksgiving dinner to over 300 people in need. Members of the team served food, bussed tables and refilled beverages. The team also provided toiletries and giveaways to all those in attendance.
- NFL players had the opportunity to participate in the NFL's annual My Cause, My Cleats campaign during Week 14 of the 2019 season. Williams and his teammates represented their respective causes with customdesigned cleats in an effort to raise awareness and funding. Williams represented the American Cancer Society, saying, "I play for my mom."





WILLIAMS' GOLDEN NUGGETS

- First name is pronounced KAY-wahn.
- Was given the nickname "The Shark" by the 49ers coaching staff.
- In 2014, was one of five undrafted rookies to earn a spot on the Browns opening day roster. He initially joined the Browns signing with the team after a successful tryout at Cleveland's rookie minicamp.
- Enjoys reading in his free time, listing his favorite books as the biography of Steve Jobs and The Art of War.

GOLDMINE (CONTINUED)

· During the 2019 offseason, members of the 49ers took part in the Second Annual Picnic on the Field, located on the Levi's Stadium field. Williams and his teammates spent the day taking pictures with fans, who enjoyed music, food and games in support of the 49ers Foundation. The foundation, in conjunction with NFL Huddle for 100, partnered with Amazon to fill 1,000 backpacks full of school supplies. Fans and players joined together to assemble the packs, which were distributed throughout the community to children in need.



 Williams and his teammates joined Levi's in support of breast, colon and pediatric cancer warriors at the Crucial Catch Fashion Show presented by Dignity Health in October of 2018. 49ers players and cancer warriors took to the runway to show off their attire and share their stories of strength and courage with the audience.





WILLIAMS' CAREER STATISTICS

					TACKLES					II	NTERCEP	TIONS		F	UMBLES	3
YEAR	TEAM	<u>GP</u>	GS	TOT	SOL	<u>AST</u>	SACKS	YDS	INT	YDS	<u>LG</u>	<u>TD</u>	PD	FF	FR	YDS
2014	CLE	13	4	31	23	8	1.0	6.0	0	0	_	0	8	0	0	0
2015	CLE	13	6	38	30	8	1.0	6.0	0	0	_	0	2	3	2	0
2016	Out of I	Football														
2017	SF	14	5	54	42	12	1.0	3.0	1	27	27	0	5	2	1	0
2018	SF	14	11	45	40	5	0.0	0.0	0	0	_	0	2	0	0	0
2019	SF	15	8	51	35	16	1.0	10.5	2	53	49	0	2	4	0	0
2020	SF	8	4	22	17	5	2.0	15.0	0	0	_	0	4	1	0	0
TOTALS	3	77	38	241	187	54	6.0	40.5	3	80	49	0	23	10	3	0

PLAYOFFS

					TACKLES					ll ll	NTERCEP	TIONS		F	UMBLES	
YEAR	TEAM	<u>GP</u>	GS	TOT	SOL	AST	SACKS	YDS	INT	YDS	<u>LG</u>	<u>TD</u>	PD	FF	FR	YDS
2019	SF	3	1	15	13	2	1.0	10.0	0	0	_	0	0	1	0	0
TOTALS		3	1	15	13	2	1.0	10.0	0	0	_	0	0	1	0	0

Additional Statistics:

- 1.0 vs. GB (1/19/20)

Special Teams Tackles - 9: 2014 (8); 2015 (1)

Milestones:

NFL Debut: at Pit. (9/7/14); First Start: vs. Pit. (10/12/14); First Sack: Regular Season – at Ten. (10/5/14 – QB Charlie Whitehurst); Postseason – vs. GB (1/19/20 – QB Aaron Rodgers); First FF: Regular Season – vs Ten. (9/20/15 – QB Marcus Mariota); Postseason – vs. GB (1/19/20 – QB Aaron Rodgers); First FR: Regular Season – vs. Arz. (11/1/15 – WR Larry Fitzgerald); First INT: Regular Season – vs. Jax. (12/24/17 – QB Blake Bortles)

WILLIAMS' CAREER HIGHS

Total Tackles: Regular Season – 9 vs. Sea. (11/11/19); Postseason – 7 vs. GB (1/19/20)

Solo: Regular Season – 6 (3 times) Last vs. Sea. (11/11/19); Postseason – 7 vs. GB (1/19/20)

Assists: Regular Season – 4 at Cin. (9/15/19); Postseason – 1 (2 times) Last at KC (2/2/20)

Passes Defensed: Regular Season – 2 (4 times) Last vs. Jax. (12/24/17) Sacks: Regular Season – 1.0 (6 times) Last at Arz. (12/26/20); Postseason **Interceptions:** Regular Season – 1 (3 times) Last vs. Cle. (10/7/19) **Interception Yards:** Regular Season – 49 vs. Cle. (10/7/19) **Long Interception Return:** Regular Season – 49 vs. Cle. (10/7/19) **Forced Fumbles:** Regular Season – 2 (2 times) vs. Sea. (11/11/19); Postseason - 1 vs. GB (1/19/20)

Fumble Recoveries: Regular Season – 1 (2 times) Last at Pit. (11/15/15)

WILLIAMS' TRANSACTIONS

Originally signed as an undrafted free agent with Cle. on 5/20/14...Waived by Cle. on 8/29/16...Claimed off waivers by Chi. on 8/30/16...Waived by Chi. on 9/1/16...Signed to a one-year deal with SF on 2/22/17...Signed a three-year extension through 2020 with SF on 9/29/17...Placed on the Injured Reserve List on 10/10/20...Re-signed with SF on a one-year deal on 3/26/21.





- Appeared in 8 games (4 starts) and recorded 22 tackles, 2.0 sacks, 4 PDs and 1 FF.
- Brought down Seahawks QB Russell Wilson for an 8-yd. sack at Sea. (11/1), marking his 1st sack of the season.
- Notched 6 tackles, 1.0 sack and 1 FF at Arz. (12/26), his first FF of the year. He now has a career-high 2.0 sacks on the season and 6.0 in his career.

2019 (SAN FRANCISCO)

- Played in 15 games (8 starts) and registered 51 tackles, 1.0 sack and a single-season career-high in INTs (2) and FFs (4). Appeared in all 3 postseason games (1 start) and notched 15 tackles, 1.0 sack and 1 FF.
- Intercepted Steelers QB Mason Rudolph vs. Pit. (9/22) marking his 1st INT of the season and 2nd of his career.
- Picked off Browns QB Baker Mayfield vs. Cle. (10/7), returning the ball 49 yds., marking the longest INT return of his career. He finished the game with 2 tackles, 0.5 sack, 1 INT and 1 PD.
- Part of the 49ers secondary that held the Rams to 48 net yds. passing at LAR (10/13), the fewest by an opponent since 1/3/10 at StL (22 yds.).
- Part of the 49ers secondary that held Washington to 50 total net yds. passing at Was. (10/20). Along with the 48 total net yds. passing allowed at LAR (10/13), the team's 98 total net yds. passing allowed combined over the last two weeks are the fewest allowed by the team over a 2-game span since allowing 62 total net yds. passing on 11/6/77 at Atl. (29) and 11/13/77 at NO (33) and the 3rd-fewest by the team in a 2-game span in the Super Bowl era according to the Elias Sports Bureau.
- Tallied a career-high 9 tackles, 0.5 sack and 2 FFs vs. Sea. (11/11). It marked the 2nd time in his career that he registered 2-or-more FFs in a single game [11/1/15 vs. Arz. (2 FFs) as a member of the Cleveland Browns]. Became the first member of the 49ers with at least 2 FFs in a game since LB Aldon Smith registered 2 FFs vs. Chi. (11/19/12).
- Forced a Rams WR Cooper Kupp fumble vs. LAR (12/21).
- Forced a Seahawks WR Tyler Lockett fumble at Sea. (12/29).
- Helped the 49ers defense hold the Vikings to 147 total net yds. (21 rushing and 126 passing) vs. Min. (1/11/20 NFC-D). The 147 total net yds. allowed are the fewest allowed in a postseason game in franchise history. It also marked the fewest total net yds. allowed in an NFL postseason game since 1/3/15 [Carolina held Arz. to 78 total net yds. (27 rushing and 51 passing)]. The 21 rushing yds. allowed by the 49ers defense is the fewest allowed in a postseason game in franchise history.
- Tallied a strip-sack of Packers QB Aaron Rodgers vs. GB (1/19/20 -NFC-C) for a 9-yd. loss, marking the first postseason sack and FF of his career. He also added 7 tackles.

2018 (SAN FRANCISCO)

 Appeared in 14 games (11 starts) and registered 45 tackles and 2 PDs.

2017 (SAN FRANCISCO)

- Played in 14 games (5 starts) and registered a career-high 54 tackles while adding 1.0 sack, 1 INT, 2 FFs, 1 FR and 5 PDs.
- With a FF at Ind. (10/8) & at Was. (10/15), became the 1st 49ers player to register a FF in consecutive games since CB Nate Clements in 2010 [vs. Oak. (10/17/10) & at Car. (10/24/10)].
- Sacked Texans QB Tom Savage for a 3-yd. loss at Hou. (12/10), marking his 1st sack of the season, 3rd of his career and his 1st since 9/20/15 vs. Ten., as a member of the Cleveland Browns.
- Registered his 1st career INT vs. Jax. (12/24), intercepting Jaguars QB Blake Bortles and returning the pass 27 yds. His INT led to TE George Kittle's 8-yd. TD recept. on the ensuing drive.
- Notched his 1st FR of the season at LAR (12/31), scooping a fumble by Rams TE Gerald Evertt. The takeaway led to a 12-yd. TD pass from QB Jimmy Garoppolo to WR Aldrick Robinson on the ensuing possession.

2015 (CLEVELAND)

- Appeared in 13 games (6 starts) and registered 38 tackles, 1.0 sack, 2 PDs, 3 FFs and 2 FRs.
- Started and recorded 3 tackles, 1.0 sack and 1 FF vs. Ten. (9/20), stripping the ball loose from Titans QB Marcus Mariota for his 1st career FF.
- Totaled 3 tackles, 2 FFs and 1 FR vs. Arz. (11/1), forcing the ball loose and recovering the fumble of WR Larry Fitzgerald for his 1st career FR.

2014 (CLEVELAND)

- Appeared in 13 games (4 starts) and recorded 31 tackles, 8 PDs and 1.0 sack on defense while adding 8 special teams tackles. He was one of five undrafted rookies to earn a spot on the Browns opening day roster.
- Recorded 6 tackles and 1.0 sack at Ten. (10/5), taking down Titans QB Charlie Whitehurst for the 1st sack of his NFL career.

COLLEGE

Played in 48 games (38 starts) during his four-year career at Pittsburgh. Totaled 161 tackles, 17 PDs, 11.5 TFLs and 7 INTs. Started all 13 games as a senior in 2013 and led the team with 7 PDs while adding 2 INTs. In 2012, appeared in 12 games (11 starts) and recorded 47 tackles and 4 INTs. Started all 13 games as a sophomore and registered 64 tackles, 6 PDs, 5 TFLs, 3 FFs, 1 FR and 1 INT. Appeared in 10 games (1 start) as a freshman in 2010 and recorded 14 tackles and 3 PDs.

PERSONAL

- Attended St. Joseph Regional (Montvale, NJ) HS, where he led his team to back-to-back state championships with a combined 20-4 record during his junior and senior seasons.
- Born K'Waun Lamar Williams (7/12/91) in Paterson, NJ.
- · Majored in communications at Pittsburgh.

INJURY REPORT

- **2014:** Inactive at Jax. (10/19) with a concussion; Inactive vs. Cin. (12/14) and at Car. (12/21) with a hamstring injury.
- **2015:** Inactive vs. Oak. (9/27) and at SD (10/4) with a concussion; Inactive at Sea. (12/20) with a shoulder injury.
- **2017:** Inactive at Phi. (10/29) and vs. Arz. (11/5) with a quadricep injury.
- **2018:** Inactive vs. Den. (12/9) and vs. Sea. (12/16) with a knee injury.
- 2019: Inactive vs. Atl. (12/15) with a concussion.
- **2020:** Placed on the Injured Reserve List on 10/10 with a knee/hip injury. Inactive 3 games [at NO (11/15), at LAR (11/29) and vs. Buf. (12/7)] with an ankle injury. Inactive vs. Sea. (1/3/21) with a shin injury.





WILLIAMS' GAME-BY-GAME

2019 Postseason (San Francisco)

TOTALS

2014 (CI	leveland	d)												
Date	Орр	W/L	P/S	Tot	Sol	Ast	Sk	Yds	Int	Yds	PD	FF	FR	Yds
Sep 7	at Pit	L	1/0	2	2	0	0.0	0.0	0	0	0	0	0	0
Sep 14	NO	W	1/0	0	0	0	0.0	0.0	0	0	0	0	0	0
Sep 21	Bal	L	1/0	0	0	0	0.0	0.0	0	0	0	0	0	0
Oct 5	at Ten	W	1/0	6	6	0	1.0	6.0	0	0	1	0	0	0
Oct 12	Pit	W	1/1	1	1	0	0.0	0.0	0	0	2	0	0	0
Oct 19	at Jax	L	_	_	_	IN	ACTI\	/E (Co	ncu	ssion) —	_	_	_
Oct 26	0ak	W	1/0	0	0	0	0.0	0.0	0	0	0	0	0	0
Nov 2	TB	W	1/1	0	0	0	0.0	0.0	0	0	0	0	0	0
Nov 6	at Cin	W	1/0	4	1	3	0.0	0.0	0	0	2	0	0	0
Nov 16	Hou	L	1/1	7	4	3	0.0	0.0	0	0	1	0	0	0
Nov 23	at Atl	W	1/0	5	5	0	0.0	0.0	0	0	0	0	0	0
Nov 30	at Buf	L	1/0	2	2	0	0.0	0.0	0	0	0	0	0	0
Dec 7	Ind	L	1/1	3	1	2	0.0	0.0	0	0	1	0	0	0
Dec 14	Cin	L	_	_	_	IN	ACTI\	/E (Ha	amst	ring)	_	–	_	_
Dec 21	at Car	L	_	_	_	IN	ACTI\	/E (Ha	amst	ring)	_	–	_	_
Dec 28	at Bal	L	1/0	1	_1_	0	0.0	0.0	0	0	1	0	0	0
TOTALS			13/4	31	23	8	10	6.0	n	0	8	n	n	0

2018 (S	an Franc	cisco)											
<u>Date</u>	Орр	W/L	P/S	Tot	Sol	Ast	Sk	Yds	Int	Yds	PD	FF	FR	Yds
Sep 9	at Min	L	1/1	3	3	0	0.0	0.0	0	0	1	0	0	0
Sep 16	Det	W	1/0	4	3	1	0.0	0.0	0	0	0	0	0	0
Sep 23	at KC	L	1/1	0	0	0	0.0	0.0	0	0	0	0	0	0
Sep 30	at LAC	L	1/1	6	6	0	0.0	0.0	0	0	0	0	0	0
0ct 7	Arz	L	1/0	2	1	1	0.0	0.0	0	0	0	0	0	0
Oct 15	at GB	L	1/1	1	1	0	0.0	0.0	0	0	1	0	0	0
Oct 21	LAR	L	1/1	4	4	0	0.0	0.0	0	0	0	0	0	0
Oct 28	at Arz	L	1/1	2	2	0	0.0	0.0	0	0	0	0	0	0
Nov 1	0ak	W	1/1	3	3	0	0.0	0.0	0	0	0	0	0	0
Nov 12	NYG	L	1/1	5	5	0	0.0	0.0	0	0	0	0	0	0
Nov 25	at TB	L	1/1	3	3	0	0.0	0.0	0	0	0	0	0	0
Dec 2	at Sea	L	1/1	2	2	0	0.0	0.0	0	0	0	0	0	0
Dec 9	Den	W	_	_	_	IN	4CTI\	/E (Kr	nee)	_	_	_	_	_
Dec 16	Sea	W	_	_	_	IN	ACTI\	/E (Kr	nee)	_	_	_	_	_
Dec 23	Chi	L	1/0	5	3	2	0.0	0.0	0	0	0	0	0	0
<u>Dec 30</u>	at LAR	L	1/1	5	4	1_	0.0	0.0	0	0	0	0	0	0

14/11 45 40 5 0.0 0.0 0

2015 (C	leveland	l)												
Date	Орр	W/L	P/S	Tot	Sol	Ast	Sk	Yds	Int	Yds	PD	FF	FR	Yds
Sep 13	at NYJ	L	1/1	2	1	1	0.0	0.0	0	0	0	0	0	0
Sep 20	Ten	W	1/1	3	3	0	1.0	6.0	0	0	0	1	0	0
Sep 27	0ak	L	_	_	_	INA	4CTI\	/E (Co	ncu	ssion) —	-	_	_
Oct 4	at SD	L	_	_	_	INA	ACTI\	/E (Co	ncu	ssion) —	–	-	_
Oct 11	at Bal	W	1/1	2	0	2	0.0	0.0	0	0	0	0	0	0
Oct 18	Den	L	1/0	2	2	0	0.0	0.0	0	0	0	0	0	0
Oct 25	at StL	L	1/0	1	0	1	0.0	0.0	0	0	0	0	0	0
Nov 1	Arz	L	1/0	3	2	1	0.0	0.0	0	0	1	2	1	0
Nov 5	at Cin	L	1/0	4	3	1	0.0	0.0	0	0	0	0	0	0
Nov 15	at Pit	L	1/0	5	5	0	0.0	0.0	0	0	0	0	1	0
Nov 30	Bal	L	1/0	4	3	1	0.0	0.0	0	0	0	0	0	0
Dec 6	Cin	L	1/0	0	0	0	0.0	0.0	0	0	0	0	0	0
Dec 13	SF	W	1/1	4	4	0	0.0	0.0	0	0	0	0	0	0
Dec 20	at Sea	L	_	_	_	IN	ACTI \	/E (St	nould	ler)	_	_	_	_
Dec 27	at KC	L	1/1	4	3	1	0.0	0.0	0	Ó	1	0	0	0
Jan 3	Pit	L	1/1	4	4	0	0.0	0.0	0	0	0	0	0	0
TOTALS			13/6	38	30	8	1.0	6.0	0	0	2	3	2	0

2019 (Sa	n Franc	cisco)											
Date `	Орр	W/L	P/S	Tot	Sol	Ast	Sk	Yds	Int	Yds	PD	FF	FR	Yds
Sep 8	at TB	W	1/0	1	0	1	0.0	0.0	0	0	0	0	0	0
Sep 15	at Cin	W	1/1	7	3	4	0.0	0.0	0	0	0	0	0	0
Sep 22	Pit	W	1/1	2	1	1	0.0	0.0	1	4	1	0	0	0
0ct 7	Cle	W	1/1	2	0	2	0.5	4.5	1	49	1	0	0	0
Oct 13	at LAR	W	1/1	1	0	1	0.0	0.0	0	0	0	0	0	0
Oct 20	at Was	W	1/0	3	3	0	0.0	0.0	0	0	0	0	0	0
Oct 27	Car	W	1/1	2	2	0	0.0	0.0	0	0	0	0	0	0
Oct 31	at Arz	W	1/0	4	4	0	0.0	0.0	0	0	0	0	0	0
Nov 11	Sea	L	1/1	9	6	3	0.5	6.0	0	0	0	2	0	0
Nov 17	Arz	W	1/0	4	3	1	0.0	0.0	0	0	0	0	0	0
Nov 24	GB	W	1/0	2	1	1	0.0	0.0	0	0	0	0	0	0
Dec 1	at Bal	L	1/0	1	1	0	0.0	0.0	0	0	0	0	0	0
Dec 8	at NO	W	1/1	4	3	1	0.0	0.0	0	0	0	0	0	0
Dec 15	Atl	L	_	_	-11	NACT	IVE (Conc	ussic	n)–	_	_	_	_
Dec 21	LAR	W	1/1	5	4	1	0.0	0.0	0	0	0	1	0	0
Dec 29	at Sea	W	1/0	4	4	0	0.0	0.0	0	0	0	1	0	0
TOTALS			15/8	51	35	16	1.0	10.5	2	53	2	4	0	0

2017 (Sa	an Fran	cisco)											
Date	Opp	W/L	P/S	Tot	Sol	Ast	Sk	Yds	Int	Yds	PD	FF	FR	Yds
Sep 10	Car	L	1/0	1	1	0	0.0	0.0	0	0	0	0	0	0
Sep 17	at Sea	L	1/1	6	4	2	0.0	0.0	0	0	2	0	0	0
Sep 21	LAR	L	1/0	7	6	1	0.0	0.0	0	0	0	0	0	0
Oct 1	at Arz	L	1/0	8	5	3	0.0	0.0	0	0	0	0	0	0
Oct 8	at Ind	L	1/1	4	3	1	0.0	0.0	0	0	0	1	0	0
Oct 15	at Was	L	1/0	5	5	0	0.0	0.0	0	0	0	1	0	0
Oct 22	Dal	L	1/1	0	0	0	0.0	0.0	0	0	0	0	0	0
Oct 29	at Phi	L	_	_	IN	ACTI	VE (C	(uadr	icep)) —	_	_	_	_
Nov 5	Arz	L	_	_	IN	ACTI	VE (C	(uadr	icep)) —	_	_	_	_
Nov 12	NYG	W	1/0	4	4	0	0.0	0.0	0	0	0	0	0	0
Nov 26	Sea	L	1/0	2	2	0	0.0	0.0	0	0	0	0	0	0
Dec 3	at Chi	W	1/0	4	4	0	0.0	0.0	0	0	0	0	0	0
Dec 10	at Hou	W	1/0	2	1	1	1.0	3.0	0	0	0	0	0	0
Dec 17	Ten	W	1/1	2	1	1	0.0	0.0	0	0	0	0	0	0
Dec 24	Jax	W	1/0	5	3	2	0.0	0.0	1	27	2	0	0	0
Dec 31	at LAR	W	1/1	4	3	1	0.0	0.0	0	0	1	0	1	0
TOTALS			14/5	54	42	12	1.0	3.0	1	27	5	2	1	0

Date	Opp	W/L	P/S	Tot	Sol	Ast	Sk	Yds	Int	Yds	PD	FF	FR	Yds
Jan 11	Min	W	1/0	2	1	1	0.0	0.0	0	0	0	0	0	0
Jan 19	GB	W	1/0	7	7	0	1.0	10.0	0	0	0	1	0	0
Feb 2	at KC	L	1/1	6	5	1	0.0	0.0	0	0	0	0	0	0
TOTALS			3/1	15	13	2	1.0	10.0	0	0	0	1	0	0

IUIALS			3/ I	15	13	2	1.0	10.0	U	U	U		U	U
2020 (Sa	an Franc	riern	١											
Date	Opp		P/S	Tot	Sol	Ast	Sk	Yds	Int	Yds	PD	FF	FR	Yds
Sep 13	Arz	L	1/1	3	2	1		0.0	0	0	0	0	0	0
Sep 20		W	1/0	1	1	0	0.0	0.0	0	0	1	0	0	0
Sep 27	at NYG	W	1/1	5	3	2	0.0	0.0	0	0	1	0	0	0
Oct 4	Phi	L	1/0	3	2	1	0.0	0.0	0	0	0	0	0	0
		PL	ACED	ON II	NJUR	RED I	RESE	RVE (Kne	e/Hip	10 (c	l 10	/10	
Oct 11	Mia	L	_	-IN	JUR	ED R	ESER	VE (K	nee/	Hip)	´ –	_	_	_
Oct 18	LAR	W	_	-IN	JUR	ED R	ESER	IVE (K	nee/	Hip)	_	_	_	_
Oct 25	at NE	W	_	-IN	JUR	ED R	ESER	IVE (K	nee/	Hip)	_	_	_	_
		AC	TIVAT	ED FI	ROM	INJ	JRED	RES	ERV	E ON	10/	31		
Nov 1	at Sea	L	1/1	2	2	0	1.0	8.0	0	0	0	0	0	0
Nov 5	GB	L	1/0	0	0	0	0.0	0.0	0	0	0	0	0	0
Nov 15	at NO	L	_	_	-11	VACT	IVE (Ankle) —	_	_	_	_	_
Nov 29	at LAR	W	_	_	-11	VACT	IVE (Ankle) —	_	_	_	_	_
Dec 7	Buf	L	_	_	-11	VACT	TVE (Ankle) —	_	_	_	-	_
Dec 13	Was	L	_	_	-11	VACT	IVE (Ankle) —	_	_	_	-	_
Dec 20	at Dal	L	1/1	2	2	0	0.0	0.0	0	0	1	0	0	0
Dec 26	at Arz	W	1/0	6	5	1	1.0	7.0	0	0	1	1	0	0
Jan 3	Sea	L	_	_	-11	VACT	IVE (Shin)	_	_	_	_	_	
TOTALS			8/4	22	17	5	2.0	15.0	0	0	4	1	0	0





TRENT WILLIAMS





6-5 × 320 × OKLAHOMA

7.19.88 * LONGVIEW, TX * 12TH YEAR * ACQUIRED TR IN '20 - WAS.

AWARDS & HONORS

2012: NFC Pro Bowl **2013:** Pro Bowl **2014:** Pro Bowl

2015: AP Second-Team All-Pro, PFWA All-NFC Team,

Pro Bowl

2016: PFWA All-NFC Team, Sporting News First-Team

All-Pro, NFC Pro Bowl

2017: Sporting News First-Team All-Pro, NFC Pro

Bowl

2018: NFC Pro Bowl

2020: NFC Pro Bowl, Garry Niver Award

GOLDMINE

- · When Williams was young, he and his family lost his paternal grandfather, John L. Hawkins, due to Type 2 diabetes. It affected Williams deeply, saying, "Not being able to build that relationship with my grandfather, sometimes I still think about it." To honor his memory and expand the awareness and prevention of diabetes, Williams began to serve as an ambassador for the American Diabetes Association in 2014, and has done so ever since in order to help others focus on the importance of wellness in life. "As we all know, it affects a lot of Americans, not just around the world, but in America we have almost 30 million people living with the disease," Williams said. "It's almost catastrophic, and it can be without the right awareness. Obviously, I lost my grandfather at a young age to this disease, so I have a special interest in working with the ADA every year. To me, I feel like it's something that I have to do," Williams said. "I owe it to my family and to myself to do."
- During Week 13 of the 2020 season, 49ers players wore custom cleats as a part of the NFL's annual My Cause, My Cleats campaign. Williams and his teammates highlighted their respective causes, with Williams representing the DFSP Foundation.
















WILLIAMS' GOLDEN NUGGETS

- Was the 49ers 2020 Garry Niver Award winner, presented annually by the San Francisco Chapter of the Pro Football Writers of America to a 49ers player for his cooperation and professionalism in helping the pro football writers do their jobs.
- Honored in his hometown of Longview, Texas, with "Trent Williams Day" on May 12, 2010 to celebrate his selection in the NFL Draft.
- In 2016, Williams partnered with Nike in order donate over 1,000 shoes to give to each elementary school campus in his hometown of Longview, Texas, for kids who are in need.

GOLDMINE (CONTINUED)

In May of 2017, Williams returned to his roots as he walked through the Lobo Stadium tunnel at his alma mater of Longview High School. Williams returned to Texas to partake in a ceremony held by the school for the 2006 Longview graduate in conjunction with the football team's Green-White Game in order to retire his No. 71 jersey. He became the second former player to have his iersev number retired in the school's history. "It's a surreal feeling," Williams said. "Never in my wildest dreams did I ever imagine getting my jersey retired, especially at a high school like this that's rich in tradition in football. To know that I've done enough in my career, and I feel like I've got a lot left to do, to have my jersey retired, it's a blessing.'



Throughout his career, Williams has made it a priority to assist and help those who shaped him in his younger years. In 2015, Williams donated \$25,000 to his high school alma mater to help fund EKG screening for every member of the football program. He has also donated a new locker room, new shoes for elementary students and Christmas gifts for those in need in his hometown of Longview, Texas. "This is home." his mother, Veronica. said. "Trent loves giving back to the community here. When it's involving children, that's his first love." Williams' former high school coach, John King, added, "The money he's given our football program, our athletic program, our high school, the at-risk kids throughout the district and in this community, he's never forgotten home. He's done a lot of things that haven't gotten recognition. Just a tremendous person."



GOLDMINE (CONTINUED)

• In June of 2018, Williams hosted the 5th Life and Skills Camp, also known as Silverback football camp, at Lobo Stadium in his hometown of Longview, Texas. Williams hosted more than 100 athletes during the afternoon with assistance from Los Angeles Rams LB Travin Howard, who also attended Longview High School, as well as other volunteer coaches. Williams enjoys being able to give back to his community, and said, "This is where I grew up, the place that birthed me. Anytime I get a chance to come back and connect with the community, I love it."



WILLIAMS' CAREER STATISTICS

GAMES/STARTS – 134/133: 2010 (14/13); 2011 (10/10); 2012 (16/16); 2013 (16/16); 2014 (15/15); 2015 (14/14); 2016 (12/12); 2017 (10/10); 2018 (13/13); 2019 (IR); 2020 (14/14)

POSTSEASON GAMES/STARTS - 2/2: 2012 (1/1); 2015 (1/1)

Additional Statistics:

Fumble Recoveries - 2: 2017 (1); 2018 (1)

Tackles - 11: 2010 (1); 2011 (2); 2013 (4); 2014 (1); 2017 (2); 2020 (1)

Milestones

NFL Debut: vs. Dal. (9/12/10); First Start: vs. Dal. (9/12/10); 100th Career Start: at KC (10/2/17)

WILLIAMS' TRANSACTIONS

Originally a 1st—round (4th overall) draft choice by Was. in 2010...Placed on the Reserve/Suspended List on 12/6/11...Signed a five—year extension through 2020 with Was. on 8/30/15...Placed on the Reserve/Suspended List on 11/1/16... Activated from the Reserve/Suspended List on 12/6/16...Placed on the Injured Reserve List on 12/23/17...Placed on the Reserve/Did Not Report List on 7/27/19...Placed on the Exempt List on 10/30/19...Placed on the Reserve/NFI List on 11/7/19...Traded to SF on 4/25/20...Placed on the Reserve/COVID—19 List on 11/4/20...Activated from the Reserve/COVID—19 List on 11/20/20...Activated from the Reserve List on 1/1/21...Re—signed with SF on a six—year deal on 3/23/21.



2020 (SAN FRANCISCO)

- Started all 14 games in which he appeared on the offensive line.
- Helped the team rush for 122 yds. on 37 carries and did not allow a sack on 33 pass atts. by QB Jimmy Garoppolo vs. LAR (10/18).
- Part of an offensive line that did not allow a sack as QB Nick Mullens threw for 316 yds. on 39 pass attempts vs. Buf. (12/7).

2019 (WASHINGTON)

• After being placed on the Reserve/Did Not Report List on 7/27, was placed on the Exempt List on 10/30 and later placed on the Reserve/NFI List on 11/7.

2018 (WASHINGTON)

- · Started all 13 games he appeared at LT and helped RB Adrian Peterson rush for over 1,000 yds.
- Recovered a fumble on offense vs. Car. (10/14).

2017 (WASHINGTON)

- Started all 10 games in which he appeared at LT.
- · Helped Washington's offense rush for 229 yds. on 39 carries (5.9 avg.) at LAR (9/17).
- Made his 100th career start as part of an offensive line that did not allow a sack on 24 atts. by QB Kirk Cousins at KC (10/2).
- Part of an offensive line that helped QB Kirk Cousins throw for 327 vds. vs. Min. (11/12).
- Helped Washington's offense produce 456 net yds. (156 rushing, 300 passing).

2016 (WASHINGTON)

- Started all 12 games in which he appeared at LT and was part of an offensive line that led Washington to team records in net yds. (6,545) and passing yds. (4,758) while allowing only 23 sacks, the 4th-fewest in the NFL.
- · Part of an offensive line that did not allow a sack on 43 atts. by QB Kirk Cousins vs. Pit. (9/12).
- Helped Washington's offense gain 432 net yds. (82 rushing, 350 passing) vs. Dal. (9/18).
- Part of an offensive line that helped Washington rush for 230 yds. vs. Phi. (10/16), the most by the team since the 2012 season [274 rushing yds. vs. Dal. (12/30/12)].
- Helped Washington gain 546 net yds. at Cin. (10/30), the most by the team since 1991 [559 net yds. vs. Atl. (11/10/91).
- Part of an offensive line group that helped Washington's offense rush for 208 yds. and 4 TDs on 35 carries and did not allow a sack on 29 atts. by QB Kirk Cousins at Chi. (12/24).

2015 (WASHINGTON)

- · Started all 14 games in which he appeared at LT. Started 1 postseason game.
- Helped Washington rush for 182 yds. vs. StL (9/20).
- Part of an offensive line that helped the offense amass 510 net yds. (301 passing, 209 rushing) vs. NO (11/15).

2014 (WASHINGTON)

- · Started all 15 games in which he appeared at LT. Started 1 postsea-
- Helped Washington rush for 191 yds. and 3 TDs vs. Jax. (9/14).

2013 (WASHINGTON)

- · Started all 16 games at LT for the second-consecutive season.
- Helped pave the way for 216 rushing yds. at Dal. (10/23).
- · Part of an offensive line that helped the offense rush for 209 yds. and 3 TDs vs. Chi. (10/20).
- · Part of an offensive line that helped Washington rush for 191 yds. on 36 atts. (5.3 avg.) at Min. (11/7).

2012 (WASHINGTON)

- · Started all 16 games at LT and started 1 postseason game.
- Part of an offensive line that helped Washington rush for 183 yds. and 3 TDs vs. Min. (10/14).
- Helped Washington rush for 248 yds. on 38 atts. (6.5 avg.) at NYG (10/21).
- · Helped Washington rush for 274 yds. on 42 atts. (6.5 avg.) vs. Dal. (12/30) in the season finale to clinch the NFC East.

2011 (WASHINGTON)

- · Started all 10 games in which he appeared at LT before being placed on the Injured Reserve List on 12/6.
- Part of an offensive line that helped Washington rush for 172 yds. vs. Arz. (9/18).

2010 (WASHINGTON)

- · Appeared in 14 games (13 starts) as a rookie.
- Made NFL debut and 1st career start vs. Dal. (9/12).
- Part of an offensive line that helped RB Ryan Torain rush for 100 yds. and 2 TDs vs. Ind. (10/17).
- Part of an offensive line that helped RB Ryan Torain rush for 172 yds. on 24 atts. (7.2 avg.) vs. TB (12/12).

COLLEGE

Appeared in 50 games (39 starts) at Oklahoma. Started 12 games as a senior in 2009 and was named First-Team All-American. As a junior in 2008, started all 14 games and earned First-Team All-Big 12 honors. Part of an offensive line that helped Oklahoma finish 3rd in the nation in passing (349.4 ypg), total offense (547.9 ypg) and fewest sacks allowed (0.93 sacks per game), while leading the country in scoring (51.1 ppg). As a sophomore in 2007, appeared in all 14 games (7 starts) and helped the Sooners rank 5th in the nation in scoring (42.3 ppg) and fewest sacks allowed (1.0 sacks per game), while averaging 448.9 ypg. Appeared in 11 games (6 starts) as a freshman in 2006 and was part of an offensive line that led the Big 12 and finished 11th in the nation in fewest sacks allowed per game (1.2) and allowed the Sooners to rush for 177.1 ypg.

PERSONAL

- · Attended Longview (TX) HS, where he was a unanimous firstteam All-District selection as a senior, earned first-team All-East Texas and second-team Texas all-state.
- · Son of Freddie and Veronica Williams.
- Born Trent Williams (7/19/88) in Longview, TX.

INJURY REPORT

2010: Inactive 2 games [at StL (9/26) and at Phi. (10/3)] with a toe, knee injury.

Inactive 2 games [at Car. (10/23) and at Buf. (10/30)] with an ankle injury.

2014: Inactive at SF (12/23) with a knee, ankle injury.

2015: Inactive at NYJ (10/18) with a neck injury.

2017: Inactive 4 games [vs. Dal. (10/29), at Sea. (11/5), vs. NYG (11/23) and vs. Arz. (12/17)] with a knee injury and was placed on the Injured Reserve List on 12/22.

2018: Inactive 3 games [vs. Atl. (11/4), at TB (11/11) and vs. Hou. (11/18)] with a thumb injury.

2019: Placed on the Reserve/NFI List on 11/7 with a head injury.

2020: Placed on the Injured Reserve List on 1/1/21 with an elbow injury.

2021 MEDIA GUIDE





JORDAN WILLIS





6-4 × 270 × KANSAS STATE

5.2.95 * KANSAS CITY, MO * 5TH YEAR * ACQUIRED TR IN '20 - NYJ

GOLDMINE

· Willis comes from a family of hard workers, with that example set for him by his dad, Calvin. Calvin Willis worked in the same auto shop for over 20 years. As he grew in the business, he worked harder to provide a better life for his family. The Willis' moved multiple times throughout Jordan's childhood, including switching grade schools twice and middle schools twice, all across the greater Kansas City area. "I've got a lot of diversity," Jordan said. "Whether it was a social education when we lived in the inner city, and I had a private education as well, so I got a wide variety of different experiences." Eventually, Willis began at Rockhurst High School, an all-boys prep school in Kansas City. A natural-born leader, he used his ambition and work ethic to help those on and off the field, and was elected student-body president by his peers as a senior. "If I'm not playing football, I want to go into coaching," says Willis. "But if it was a job outside of football, I would go into politics, but I would want to go into local politics, because I would want to actually affect people."

WILLIS' GOLDEN NUGGETS

Served as the student body president as a senior at Rockhurst (Kansas City, MO) HS.

Comes from a large family, and is the seventh of 11 children.

Ш	77	5	CAL	KEE	K S	IAI	151	

					TACKLES					ll ll	NTERCEP	TIONS		F	UMBLES	;
YEAR	TEAM	<u>GP</u>	<u>GS</u>	TOT	SOL	AST	SACKS	YDS	INT	YDS	<u>LG</u>	<u>TD</u>	PD	FF	FR	YDS
2017	CIN	16	1	25	17	8	1.0	4.0	0	0	_	0	0	0	0	0
2018	CIN	16	1	20	15	5	1.0	7.0	0	0	_	0	1	0	1	0
2019	CIN/NYJ	J 9	0	5	3	2	1.0	1.0	0	0	_	0	0	1	0	0
2020	NYJ/SF	9	0	13	7	6	2.5	18.5	0	0	_	0	0	0	1	0
TOTALS		50	2	63	42	21	5.5	30.5	0	0	_	0	1	1	2	0

Additional Statistics:

Blocked Punts - 1: 2017 (1)

Milestones:

NFL Debut: vs. Bal. (9/10/17); First Start: vs. Hou. (9/14/17); First Sack: vs. Buf. (10/5/17 – QB Tyrod Taylor); First FR: vs. Bal. (10/13/18 – QB Joe Flacco); First FF: at Jax. (10/27/19 – QB Gardner Minshew)

WILLIS' CAREER HIGHS

Total Tackles: 5 vs. Hou. (9/14/17) **Solo:** 3 (2 times) Last at Bal. (12/31/17)

Assists: 4 vs. Hou. (9/14/17)

Passes Defensed: 1 vs. Bal. (9/13/18)

Sacks: 1.0 (5 times) Last vs. Was. (12/13/20) **Forced Fumbles:** 1 at Jax. (10/27/19)

Fumble Recoveries: 1 (2 times) Last at Buf. (9/13/20)

WILLIS' TRANSACTIONS

Originally a 3rd—round (73rd overall) draft choice by Cin. in 2017...Waived by Cin. on 9/10/19...Claimed off waivers by NYJ on 9/11/19...Traded to SF on 10/27/20...Placed on the Reserve/COVID—19 List on 11/23/20...Placed on the Injured Reserve List on 1/1/21... Re—signed with SF on a one—year deal on 3/23/21.

384



2020 (NEW YORK JETS/SAN FRANCISCO)

- Appeared in 9 games and recorded 13 tackles, a career-high 2.5 sacks and 1 FR.
- Recovered a Bills QB Josh Allen fumble at Buf. (9/13), his 2nd career FR.
- Registered his first sack as a member of the 49ers vs. GB (11/5), bringing down Packers QB Aaron Rodgers for an 11-yd. loss.
- Combined with DT Javon Kinlaw to bring down New Orleans Saints QB Jameis Winston for 0.5 sack at NO (11/15). Has registered at least 0.5 sack in consecutive games (1.0 sack vs. GB - 11/5/20) for the first time in his career.
- Brought down Washington Football Team QB Alex Smith for a 5-yd. sack vs. Was. (12/13).

2019 (CINCINNATI/NEW YORK JETS)

- Appeared in 9 games and recorded 5 tackles, 1.0 sack and 1 FF.
- Brought down Jaguars QB Gardner Minshew at Jax. (10/27) for a strip-sack, his 1st sack of the season and 3rd career sack and 1st career FF.

2018 (CINCINNATI)

- Appeared in all 16 games (1 start) and registered 20 tackles, 1.0 sack, 1 PD and 1 FR.
- Recovered a Ravens QB Joe Flacco fumble vs. Bal. (9/13), his 1st career FR.
- Brought down Broncos QB Case Keenum vs. Den. (12/2), his 1st sack of the season.

2017 (CINCINNATI)

- Appeared in all 16 games (1 start) and recorded 25 tackles and 1.0 sack as a rookie.
- Made NFL debut vs. Bal. (9/10).
- In his first career start, registered a career-high 5 tackles vs. Hou. (9/14).
- Sacked Bills QB Tyrod Taylor vs. Buf. (10/5), his 1st career sack.

COLLEGE

Appeared in 48 games (39 starts) in four seasons (2013-16) at Kansas State and registered 114 tackles, 40.5 TFLs, 26.0 sacks and 7 FFs. As a senior in 2016, started all 13 games and recorded 52 tackles, 17.5 TFLs and 11.5 sacks. Named Big 12 Defensive Player of the Year, First-Team All-Big 12 and Big 12 Defensive Lineman of the Year. As a junior in 2015, started all 13 games and registered 36 tackles, 15.5 TFLs, 9.5 sacks, 3 PDs, 4 FFs and 1 FR. Started all 13 games as a sophomore in 2014 and recorded 25 tackles, 6.5 TFLs, 4.0 sacks and 1 PD. Appeared in 9 games as a freshman and recorded 1 tackle and 1.0 sack.

PERSONAL

- Attended Rockhurst (Kansas City, MO) HS where he recorded recorded 58 tackles and 9.0 sacks as a senior in 2012.
- · Majored in sociology and criminology at Kansas State.
- · Son of Calvin and Demetrica Willis.
- Born Jordan Johnathan Willis (5/2/95) in San Diego, CA.

INJURY REPORT

2020: Placed on the Injured Reserve List on 1/1/21 with an ankle injury.



WILLIS' GAME-BY-GAME

2017 (Ci	ncinnat	ti)												
<u>Date</u>	Орр	W/L	P/S	Tot	Sol	Ast	Sk	Yds	Int	Yds	PD	FF	FR	Yds
Sep 10	Bal	L	1/0	1	0	1	0.0	0.0	0	0	0	0	0	0
Sep 14	Hou	L	1/1	5	1	4	0.0	0.0	0	0	0	0	0	0
Sep 24	at GB	L	1/0	1	1	0	0.0	0.0	0	0	0	0	0	0
Oct 1	at Cle	W	1/0	2	1	1	0.0	0.0	0	0	0	0	0	0
Oct 8	Buf	W	1/0	3	3	0	1.0	4.0	0	0	0	0	0	0
Oct 22	at Pit	L	1/0	1	1	0	0.0	0.0	0	0	0	0	0	0
Oct 29	Ind	W	1/0	1	1	0	0.0	0.0	0	0	0	0	0	0
Nov 5	at Jax	L	1/0	2	1	1	0.0	0.0	0	0	0	0	0	0
Nov 12	at Ten	L	1/0	1	1	0	0.0	0.0	0	0	0	0	0	0
Nov 19	at Den	W	1/0	0	0	0	0.0	0.0	0	0	0	0	0	0
Nov 26	Cle	W	1/0	1	1	0	0.0	0.0	0	0	0	0	0	0
Dec 4	Pit	L	1/0	0	0	0	0.0	0.0	0	0	0	0	0	0
Dec 10	Chi	L	1/0	2	2	0	0.0	0.0	0	0	0	0	0	0
Dec 17	at Min	L	1/0	1	1	0	0.0	0.0	0	0	0	0	0	0
Dec 24	Det	W	1/0	1	0	1	0.0	0.0	0	0	0	0	0	0
<u>Dec 31</u>	at Bal	W	1/0	3	3	0	0.0	0.0	0	0	0	0	0	0
TOTALS			16/1	25	17	8	1.0	4.0	0	0	0	0	0	0

2018 (cinc	unn:	ati)

_0.0 (0.		,												
Date	Орр	W/L	P/S	Tot	Sol	<u>Ast</u>	Sk	Yds	Int	Yds	PD	FF	FR	Yds
Sep 9	at Ind	W	1/0	0	0	0	0.0	0.0	0	0	0	0	0	0
Sep 13	Bal	W	1/0	1	1	0	0.0	0.0	0	0	1	0	1	0
Sep 23	at Car	L	1/1	1	0	1	0.0	0.0	0	0	0	0	0	0
Sep 30	at Atl	W	1/0	0	0	0	0.0	0.0	0	0	0	0	0	0
0ct 7	Mia	W	1/0	3	1	2	0.0	0.0	0	0	0	0	0	0
Oct 14	Pit	L	1/0	1	1	0	0.0	0.0	0	0	0	0	0	0
Oct 21	at KC	L	1/0	2	2	0	0.0	0.0	0	0	0	0	0	0
Oct 28	TB	W	1/0	2	1	1	0.0	0.0	0	0	0	0	0	0
Nov 11	NO	L	1/0	1	0	1	0.0	0.0	0	0	0	0	0	0
Nov 18	at Bal	L	1/0	1	1	0	0.0	0.0	0	0	0	0	0	0
Nov 25	Cle	L	1/0	1	1	0	0.0	0.0	0	0	0	0	0	0
Dec 2	Den	L	1/0	1	1	0	1.0	7.0	0	0	0	0	0	0
Dec 9	at LAC	L	1/0	2	2	0	0.0	0.0	0	0	0	0	0	0
Dec 16	0ak	W	1/0	1	1	0	0.0	0.0	0	0	0	0	0	0
Dec 23	at Cle	L	1/0	2	2	0	0.0	0.0	0	0	0	0	0	0
Dec 30	at Pit	L	1/0	1	1	0	0.0	0.0	0	0	0	0	0	0
TOTALS			16/1	20	15	5	1.0	7.0	0	0	1	0	1	0

2019	(Cincin	nati/New	York	lets)

<u>Date</u>	Opp	W/L	P/S	Tot	Sol	<u>Ast</u>	Sk	Yds	Int	Yds	PD	FF	<u>FR</u>	<u>Yds</u>
					W	ITH	CIN							
Sep 8	at Sea	L	_	_	IN.	ACT	IVE	_	_	_	_	_	_	_
				W	AIVE	D B\	/ CIN	ON 9	/10					
		CL	AIMEI	D OFF	WA	VEF	S BY	NYJ	ON	9/11				
Sep 16	Cle	L	_	_	IN.	ACT	IVE	_	-	_	_	_	_	_
Sep 22	at NE	L	_	_	IN.	ACT	IVE	_	_	_	_	_	_	_
Oct 6	at Phi	L	1/0	1	1	0	0.0	0.0	0	0	0	0	0	0
Oct 13	Dal	W	1/0	0	0	0	0.0	0.0	0	0	0	0	0	0
Oct 21	NE	L	1/0	0	0	0	0.0	0.0	0	0	0	0	0	0
Oct 27	at Jax	L	1/0	1	1	0	1.0	0.0	0	0	0	1	0	0
Nov 3	at Mia	L	1/0	0	0	0	0.0	0.0	0	0	0	0	0	0
Nov 10	NYG	W	_	_	IN.	ACT	IVE	_	_	_	_	_	_	_
Nov 17	at Was	W	_	_	IN.	ACT	IVE	_	_	_	_	_	_	_
Nov 24	0ak	W	_	_	IN.	ACT	IVE	_	_	_	_	_	_	_
Dec 1	at Cin	L	1/0	2	1	1	0.0	0.0	0	0	0	0	0	0
Dec 8	Mia	W	1/0	0	0	0	0.0	0.0	0	0	0	0	0	0
Dec 12	at Bal	L	1/0	0	0	0	0.0	0.0	0	0	0	0	0	0
Dec 22	Pit	W	1/0	1	0	1	0.0	0.0	0	0	0	0	0	0
<u>Dec 29</u>	at Buf	W			IN.	<u>ACT</u>	IVE		_		_	_	_	
TOTALS			9/0	5	3	2	1.0	0.0	0	0	0	1	0	0

2020 (New York Jets/San Francisco)

Date `	Орр	W/L	P/S	Tot	Sol	Ast	Sk	Yds	Int	Yds	PD	FF	FR	Yds
					WI	THI	NYJ							
Sep 13	at Buf	L	1/0	0	0	0	0.0	0.0	0	0	0	0	1	0
Sep 20	SF	L	-	_	INA	\CTI	VE	_	_	_	-	_	-	_
Sep 27	at Ind	L	1/0	0	0	0	0.0	0.0	0	0	0	0	0	0
Oct 1	Den	L	-	_	INA	\CTI	VE	_	_	_	-	_	_	_
Oct 11	Arz	L	-	_	DIE) NC)T PL	AY	_	_	_	_	_	_
Oct 18	at Mia	L	_	_	INA	\CTI	VE	_	_	_	-	_	_	_
				TR	RADE) TC	SF (ON 10)/27					
Nov 1	at Sea	L	1/0	3	1	2	0.0	0.0	0	0	0	0	0	0
Nov 5	GB	L	1/0	1	1	0	1.0	11.0	0	0	0	0	0	0
Nov 15	at NO	L	1/0	4	1	3		2.5	-	0	0	0	0	0
			PLACE)N 11	/23			
Nov 29	at LAR		-		ESER\					_	-	_	-	-
			ACTIV/	ATED									•	
Dec 7	Buf	L	1/0	1	1	0	0.0	0.0	0	0	0	0	0	0
Dec 13	Was	L	1/0		2	-		5.0	0	0	0	0	0	0
Dec 20	at Dal	L	1/0	1	1	0	0.0	0.0	0	0	0	0	0	0
Dec 26	at Arz	W	1/0	1	0	1	0.0	0.0	0	0	0	0	0	0
		PL	ACED						_	<u>(le) 0</u>				
TOTALS			9/0	13	7	6	2.5	18.5	0	0	0	0	1	0





JEFF WILSON JR.





6-0 × 213 × NORTH TEXAS

11.16.95 * ELKHART, TX * 4TH YEAR * ACQUIRED FA IN '18

AWARDS & HONORS

2020: FedEx Ground Player of the Week (Week 7)

GOLDMINE

- Wilson holds a close relationship with his father, Jeff Sr. His father, who played running back at the University of Texas-Arlington before the school decided to end the program, has guided Jeff Jr. throughout his athletic career and life. "He's always been a major part of my life," Wilson said. "I don't even remember him missing a single one of my games. That's the type of father he is."
- When he was 13 years of age, Wilson moved to Elkhart, TX, to live with his father, Jeff



Sr. Wilson and his father used the rural surroundings to their advantage, creating a training program using the equipment they already owned. "We'd go old school," said Wilson. "We'd just hook up a tractor tire to a rope in the front yard, put a little loop around it and now I'm running with the tire. That was kind of like our little sled." The two of them would get up early every day and train, running long distances and catching passes in the yard. "That's why I love the country. There's a lot of things you can do with a lot of different things. You can have fun with it." When his little sister moved out of the house, Wilson and his dad then converted her room into a makeshift gym. "We had the cement weights," Wilson said. "It was basically a rock. If you dropped it on the ground, it would crack. We didn't have a lot of big weights, so we would have, like, three or four 25s on the bar and two to four 10s. We used to make up stuff. That was the beauty of it."

WILSON'S GOLDEN NUGGETS

- Has been drumming since he was two years old. His father, Wilson Sr., sang in a gospel group and Wilson backed him up on the drums.
- Grew up in Elkhart, TX, roughly 10 miles from the hometown of RB Adrian Peterson. Wilson and his dad, Jeff Wilson Sr., regularly attended Peterson's high school games, breaking down his play to emulate his style in practice.

GOLDMINE (CONTINUED)

 NFL players had the opportunity to participate in the NFL's annual My Cause, My Cleats campaign during Week 14 of the 2019 season. Wilson and his teammates represented their respective causes with custom-designed cleats in an effort to raise awareness and funding. Wilson represented MADD, saying, "I play for awareness against drunk driving."





					WILSON'	S CARE	ER ST	ATISTIC!	5				
					R	USHING				R	ECEIVING		
YEAR	TEAM	<u>GP</u>	<u>GS</u>	ATT	<u>YDS</u>	<u>AVG</u>	<u>LG</u>	<u>TD</u>	<u>NO</u>	YDS	<u>AVG</u>	<u>LG</u>	<u>TD</u>
2018	SF	6	2	66	266	4.0	18	0	12	98	8.2	8	0
2019	SF	10	0	27	105	3.9	25	4	3	34	11.3	25t	1
2020	SF	12	3	126	600	4.8	34	7	13	133	10.2	21t	3
TOTALS		28	5	219	971	4.4	34	11	28	265	9.5	25t	4
PLAYOFFS	S												
					R	USHING				R	ECEIVING		
YEAR	TEAM	<u>GP</u>	GS	ATT	YDS	AVG	<u>LG</u>	<u>TD</u>	NO NO	YDS	AVG	<u>LG</u>	TD
2019	SF	1	0	0	0	_	_	0	1	20	20.0	20	0
TOTALS		1	0	0	0	-	-	0	1	20	20.0	20	0

Additional Statistics:

Fumbles–Lost – 5–4: 2018 (3–2); 2020 (2–2) **Special Teams Tackles – 3:** 2018 (1); 2019 (2)

Fumbles Recoveries - 1: 2020 (1)

Tackles - 1: 2020 (1)

Milestones:

NFL Debut: at TB (11/25/18); First Start: vs. Den. (12/9/18); First Reception: Regular Season – at TB (11/25/18 – 8–yd. pass from QB Nick Mullens); Postseason – at KC (2/2/20 – 20–yd. pass from QB Jimmy Garoppolo); First Rushing TD: Regular Season – at Cin. (9/15/19 – 2–yds.); First Receiving TD: Regular Season – vs. Arz. (11/17/19 – 25–yd. pass from QB Jimmy Garoppolo); 100–yd. Games: Regular Season – 2, Last at Arz. (12/26/20 – 183 yds.)

			WILSON	'S CAREE	R 100-Y	ARD RUSH	HING G	AMES (2			
Date	Орр	Rsh	Yds	Avg	TD	Date	Орр	Rsh	Yds	Avg	TD
10/25/20	at NE	17	112	6.6	3	12/26/20	at Arz.	22	183	8.3	0

WILSON'S CAREER HIGHS

Rushes: Regular Season – 23 vs. Den. (12/9/18) Rushing Yards: Regular Season – 183 at Arz. (12/26/20) Long Rush: Regular Season – 34 at Arz. (12/26/20) Rushing TDs: Regular Season – 3 at NE (10/25/20)

Receptions: Regular Season - 8 at Sea. (12/2/18); Postseason - 1 at KC

(2/2/20)

Receiving Yards: Regular Season -73 at Sea. (12/2/18); Postseason -20 at KC (2/2/20)

Long Reception: Regular Season – 25t vs. Arz. (11/17/19); Postseason –

20 at KC (2/2/20)

TD Receptions: Regular Season -1 (4 times) Last vs. Sea. (1/3/21)

WILSON'S TRANSACTIONS

Originally signed as an undrafted free agent by SF on 5/1/18...Waived by SF on 9/1/18...Signed to SF practice squad on 9/2/18...Promoted to SF active roster on 11/24/18...Waived by SF on 8/31/19...Signed to SF practice squad on 9/1/19...Promoted to SF active roster on 9/14/19...Re—signed with SF on a one—year contract on 4/20/20...Placed on the Reserve/COVID—19 List on 7/30/20...Activated from the Reserve/COVID—19 List on 8/4/20...Placed on the Injured Reserve List on 10/31/20...Signed a one—year contract extension through 2021 with SF on 1/26/21.





2020

- Appeared in 12 games (3 starts) and recorded career-highs in carries (126), rushing yds. (603) and rushing TDs (7) to go along with career-highs in recepts. (13), yds. (133) and TDs (3).
- Registered 12 carries for 15 yds. and 1 TD to go along with 3 recepts. for 54 yds. and 1 TD at NYG (9/27). It marked the first time he recorded at least 1 rushing TD and 1 rec. TD in the same game.
- Rushed for a career-high 112 yds. and a career-high 3 TDs on 17 carries (6.6 avg.) at NE (10/25). It marked his first career 100-yd. game.
- His 3 rushing TDs were the most by a 49ers RB on the road since RB Roger Craig registered 3 rushing TDs at LAR (10/16/88).
- Registered 11 carries for 31 yds. and a 1-yd. TD run vs. Was. (12/13).
- Registered 16 carries for 60 yds. and a 1-yd. TD run at Dal. (12/20).
- Registered 22 carries for a career-high 183 yds. at Arz. (12/26), marking his 2nd 100-yd. rushing game of the season. Also added 1 recept. for a 21-yd. TD.
- His 183 rushing yds. were the most by a member of the 49ers in a single game since RB Carlos Hyde registered 193 rushing yds. vs. NYJ (12/11/16) and the 5th-most by a member of the 49ers since 2000.

MOST RUSHING YDS. IN A SINGLE GAME BY A MEMBER OF THE 49ERS, SINCE 2000 **Player** Opp. **Date** Yds. Frank Gore 11/19/06 212 vs. Sea. 2. Frank Gore vs. Sea. 9/20/09 207 3. 201 Charlie Garner at Dal. 9/24/00 Carlos Hyde 193 vs. NYJ 12/11/16 Jeff Wilson Jr. at Arz. 12/26/20 183

- Finished the game vs. Sea. (1/3/21) with 20 carries for 76 yds. and 1 TD to go along with 3 recepts. for 12 yds. and 1 TD. With 1 TD vs. Was. (12/13/20), 1 TD at Dal. (12/20/20) and 1 TD at Arz. (12/26/20), scored at least 1 TD in 4 consecutive games for the 1st time in his career.
- Became the first member of the 49ers to register at least 1 rushing TD and 1 rec. TD in a game twice in one season [1 rushing TD and 1 rec. TD at NYG (9/27/20)] since RB Derek Loville in 1995 [1 rushing TD and 1 rec. TD at Dal. (12/12/95) and 1 rushing TD and 1 rec. TD at Car. (12/10/95)].

2019

- Played in 10 games and registered 27 carries for 105 yds. and 4 TDs. Also added 3 recepts. for 34 yds. and 1 TD. Also appeared in 1 postseason game and had 1 recept. for 20 yds.
- Registered 10 carries for 34 yds. and 2 TDs at Cin. (9/15). Became the first member of the 49ers to register 2-or-more rushing TDs in a single game since RB Carlos Hyde at LAR (12/31/17 - 2 TDs).
- Recorded 8 carries for 18 yds. and 2 TDs vs. Pit. (9/22). Became the
 first member of the 49ers with at least 2 rushing TDs in consecutive games since RB Frank Gore in Weeks 7-8 of the 2013 season.
- On his only offensive snap of the game vs. Arz. (11/17), he registered a game-winning 25-yd. TD recept. to give the 49ers the lead with 0:31 left in the game. It marked his first game-winning TD and first TD recept. of his career.

2018

- After being promoted to the active roster on 11/24, carried the ball 66 times for 266 yds. (4.0 avg.). Added 12 recepts. for 98 rec. yds.
- Registered 15 carries for 61 yds. on the ground along with 8 recepts. for 73 yds. at Sea. (12/2). His 8 recepts. are the most by a 49ers RB since RB Carlos Hyde registered 9 recepts. vs. Arz. (11/5/17).
- Rushed for a career-high 90 yds. on 23 atts. vs. Den. (12/9). His 23 atts. were the most by a 49ers RB since 9/21/17 (RB Carlos Hyde 25 atts. for 84 yds. and 2 TDs vs. LAR)

COLLEGE

Appeared in 41 games (29 starts) during his four-year career at North Texas. Rushed for 3,205 yds. and 32 TDs on 562 atts., while adding 70 recepts. for 527 yds. and 2 TDs. He finished his career ranked 3rd in rushing TDs (32) and 4th in rushing yds. (3,205) in school history. Started all 11 games in which he appeared as a senior and notched 188 carries for 1,215 yds. and 16 TDs. Also had 24 recepts. for 168 yds. In 2016, played in 11 games (10 starts) and recorded 169 carries for 936 yds. and 14 TDs while adding 29 recepts. for 247 yds. and 1 TD. As a sophomore, played in 10 games (7 starts) and rushed for 830 yds. and 1 TD on 155 atts. Also notched 12 recepts. for 71 yds. In 2014, had 50 carries for 224 yds. and 1 TD while adding 5 recepts. for 41 yds. and 1 TD.

PERSONAL

- Attended Elkhart (TX) HS where he was named an AP Class 2A first-team all-state as a senior after rushing for 2,749 yds. and 36 TDs.
- As a senior at North Texas, was a member of the team's leadership council.
- Born Jeffrey Wilson Jr. (11/16/95) in Elkhart, TX.
- · Has one son, Jeff Wilson III.
- · Majored in kinesiology at North Texas.

INJURY REPORT

2020: Inactive vs. LAR (10/18) with a calf injury. Placed on the Injured Reserve List on 10/31 with an ankle injury.



WILSON JR.'S GAME-BY-GAME

									MOK	JK	
2018											
Date	Орр	W/L	P/S	Rsh	Yds	Avg	Lg	TD	Rec	Yds	TD
	• •	SI	GNED '	TO SF I	PRACT	ICE SQU	AD ON	19/2			
Sep 9	at Min	L	_	PR	ACTICE	SQUAD	_	_	_	_	_
Sep 16	Det	W	_	PR	ACTICE	SQUAD	_	_	_	_	_
Sep 23	at KC	L	_	PR	ACTICE	SQUAD	_	_	_	_	_
Sep 30	at LAC	L	_			SQUAD	-	_	-	_	_
Oct 7	Arz	L	_			SQUAD	-	_	-	_	_
Oct 15	at GB	L	_			SQUAD	_	_	-	_	_
Oct 21	LAR	L	_			SQUAD	_	_	_	_	_
Oct 28	at Arz	L	_			SQUAD	_	_	_	_	_
Nov 1	0ak	W	_			SQUAD	_	_	-	_	_
Nov 12	NYG	L	_			SQUAD	_	_	_	_	_
		PF				TIVE ROS			/24		
Nov 25	at TB	L	1/0	7	33	4.7	18	0	1	8	0
Dec 2	at Sea		1/0	15	61	4.1	11	0	8	73	0
Dec 9	Den	W	1/1	23	90	3.9	11	0	1	6	0
Dec 16	Sea	W	1/0	7	46	6.6	16	0	0	0	0
Dec 23	Chi	L	1/0	11	27	2.5	8	0	2	11	0
<u>Dec 30</u>	at LAR	L	1/1	3	9	3.0	7	0	0	0	0
TOTALS			6/2	66	266	4.0	18	0	12	98	0
0010											
2019	0	M ///	D/C	D-L	V-I-	A	1	TD	D	V-I-	TD
<u>Date</u>	Орр	W/L			Yds	Avg CE SQUA	Lg	TD	Rec	Yds	TD
Con 0	ot TD	W	ו עםאוג			SQUAD	אט שו	9/1			
Sep 8	at TB		- OBAOTI			IVE ROS		 NI 0/1	_	_	_
Sep 15	at Cin	W	1/0	נט וט <i>•</i> 10	34	3.4	1 E N (י יפ את 2	0	0	0
Sep 13	Pit	W	1/0	8	18	2.3	5	2	0	0	0
Oct 7	Cle	W	-		NACTIV		_	_	_	_	_
Oct 13	at LAR		1/0	0	0	_	_	0	0	0	0
Oct 20	at Was		1/0	5	20	4.0	6	0	0	0	0
Oct 27	Car	W	1/0	2	6	3.0	4	0	0	0	0
Oct 31	at Arz	W	1/0	0	0	J.U —	-	0	1	2	0
Nov 11	Sea	L	-	_	NACTIV		_	_	_	_	_
Nov 17	Arz	W	1/0	0	0	_	_	0	1	_ 25	1
Nov 17	GB	W	1/0	2	27	_ 13.5	_ 25	0	0	0	0
Dec 1	at Bal	L	1/0	0	0	-	_	0	1	7	0
Dec 8	at NO	W	-	_	NACTIV		_	_	_		_
Dec 15	Atl	L	1/0	0	0	_	_	0	0	0	0
Dec 13	LAR	W	-		NACTIV	 /F _	_	_	_	_	_
Dec 21	at Sea	W	_		NACTI\		_	_	_		

- INACTIVE -- INACTIVE -

10/0 27 105 3.9

Dec 29 at Sea W -

TOTALS

2019 Pos	tseaso	n									
Date	Opp	W/L	P/S	Rsh	Yds	Avg	Lg	TD	Rec	Yds	TD
Jan 11	Min	W	_	- II	NACTI\	/E –	_	_	_	_	_
Jan 19	GB	W	_	- II	NACTI\	/E –	_	_	_	_	_
Feb 2	at KC	L	1/0	0	0	_	_	0	1	20	0
TOTALS			1/0	0	0	-	-	0	1	20	0
2020											
Date	Opp	W/L	P/S	Rsh	Yds	Avg	Lg	TD	Rec	Yds	TD
Sep 13	Arz	L	1/0	0	0	_	_	0	0	0	0
Sep 20	at NYJ	W	1/0	2	3	1.5	2	0	0	0	0
Sep 27	at NYG	i W	1/0	12	15	1.3	4	1	3	54	1
Oct 4	Phi	L	1/0	3	6	2.0	3	0	1	13	0
Oct 11	Mia	L	1/0	4	27	6.8	9	0	0	0	0
Oct 18	LAR	W	_	_	IN/	ACTIVE	(Calf)	_	_	_	_
Oct 25	at NE	W	1/1	17	112	6.6	17	3	2	8	0
		PL	ACED	ON INJ	URED	RESER	VE (Anl	cle) 0	N 10/	31	
Nov 1	at Sea	L	_				E (Ankl		_	_	_
Nov 5	GB	L	_	INJ	URED	Reserv	/E (Ankl	e) —	_	_	_
Nov 15	at NO	L	_	INJ	URED	RESERV	/E (Ankl	e) —	_	_	_
		AC	TIVATE	D FRO	M INJ	ured r	ESERV	E ON	11/28		
Nov 29	at LAR	W	1/0	12	40	3.6	10	0	0	0	0
Dec 7	Buf	L	1/0	7	47	6.7	18	0	2	12	0
Dec 13	Was	L	1/0	11	31	2.8	11	1	1	13	0
Dec 20	at Dal	L	1/0	16	60	3.8	12	1	0	0	0
Dec 26	at Arz	W	1/1	22	183	8.3	34	0	1	21	1
Jan 3	Sea	L	1/1	20	76	3.8	18	1	3	12	_1_
TOTALS			12/3	126	600	4.8	34	7	13	133	3







TAVON WILSON





6-0 × 208 × ILLINOIS

3.19.90 × WASHINGTON, DC × 10TH YEAR × ACQUIRED FA IN '21

GOLDMINE

- Wilson was introduced to the game of football by his grandfather, Freddie Simmons. A football coach, Simmons would break down film with Wilson at a young age, going over both college and NFL tape.
- As a member of the Detroit Lions in 2019, Wilson and Detroit faced Washington



the weekend prior to Thanksgiving. For the first time in his NFL career, he was heading back to the D.C. area as an NFL player. The previous four to five years, Wilson had been donating money to purchase turkeys for families in his hometown region. Wilson took advantage of the schedule and donated turkeys in person.



WILSON'S GOLDEN NUGGETS

- Won Super Bowl XLIX as a member of the New England Patriots and was teammates with current 49ers QB Jimmy Garoppolo.
- Wilson's wife, Samone, launched her own business in 2020 called "Sweat With Samone Fitness," which focuses on comfortable fitness apparel.



WILSON'S CAREER STATISTICS

					TACKLES	8				I	NTERCEP	TIONS		F	UMBLES	
YEAR	TEAM	<u>GP</u>	GS	<u>TOT</u>	SOL.	<u>AST</u>	SACKS	YDS	<u>INT</u>	YDS	<u>LG</u>	<u>TD</u>	PD	<u>FF</u>	FR	YDS
2012	NE	16	4	36	25	11	0.0	0.0	4	87	45	0	6	0	2	0
2013	NE	13	0	1	1	0	0.0	9.0	1	74	74t	1	1	0	0	0
2014	NE	16	0	18	15	3	0.0	7.0	0	0	-	0	2	0	0	0
2015	NE	9	0	10	8	2	0.0	0.0	0	0	_	0	1	0	0	43
2016	DET	15	14	87	72	15	1.0	5.0	2	23	18	0	2	0	2	0
2017	DET	10	9	55	42	13	2.0	19.0	1	23	23	0	2	1	0	0
2018	DET	15	3	32	27	5	1.0	4.0	0	0	-	0	0	0	0	0
2019	DET	16	13	92	65	27	1.0	2.0	0	0	_	0	5	0	2	0
2020	IND	15	2	20	17	3	0.0	0.0	0	0	-	0	1	0	1	0
TOTALS	;	125	45	351	272	79	5.0	30.0	8	207	74t	1	20	1	7	43

PLAYOFFS

					TACKLES	1				ll ll	NTERCEP	TIONS		F	UMBLES	;
YEAR	TEAM	<u>GP</u>	GS	<u>TOT</u>	<u>SOL</u>	<u>AST</u>	SACKS	YDS	INT	YDS	<u>LG</u>	<u>TD</u>	PD	<u>FF</u>	<u>FR</u>	YDS
2012	NE	2	0	3	2	1	0.0	0.0	0	0	-	0	0	0	0	0
2013	NE	2	0	0	0	0	0.0	0.0	0	0	_	0	0	0	0	0
2014	NE	3	0	2	1	1	0.0	0.0	0	0	_	0	0	0	0	0
2016	DET	1	1	7	6	1	0.0	0.0	0	0	_	0	0	0	0	0
2020	IND	1	0	0	0	0	0.0	0.0	0	0	_	0	0	0	0	0
TOTALS	3	9	- 1	12	9	3	0.0	0.0	0	0	_	0	0	0	0	0

Additional Statistics:

Special Teams Tackles - Regular Season - 32: 2012 (5); 2013 (2); 2014 (4); 2015 (3); 2016 (2); 2018 (4); 2019 (6); 2020 (6) Postseason - 1: 2020 (1)

Milestones:

NFL Debut: at Ten. (9/9/12); First Start: vs. Den. (10/7/12); First INT: Regular Season – at Ten. (9/9/12 – QB Jake Locker); First INT Returned for a TD: Regular Season – at Bal. (12/22/13 – QB Tyrod Taylor); First Sack: Regular Season – vs. GB (1/1/17 – QB Aaron Rodgers); First FR: Regular Season – vs. Arz. (9/16/12 – QB Kevin Kolb); First FF: Regular Season – at Min. (10/1/17 – RB Dalvin Cook)

WILSON'S CAREER HIGHS

Total Tackles: Regular Season – 11 (2 times) Last at Min. (12/8/19);

Postseason - 7 at Sea. (1/7/17)

Solo: Regular Season - 10 vs. KC (9/29/19); Postseason - 6 at Sea.

(1/7/17)

Assists: Regular Season -7 at Den. (12/22/19); Postseason -1 (3 times)

Last at Sea. (1/7/17)

Sacks: Regular Season - 1.0 (5 times) Last at Chi. (11/10/19)

Interceptions: Regular Season – 1 (8 times) Last vs. Arz. (9/10/17) Interception Yards: Regular Season – 74t at Bal. (12/22/13)

Forced Fumbles: Regular Season – 1 at Min. (10/1/17)

Fumble Recoveries: Regular Season -1 (7 times) Last vs. GB (11/22/20) Passes Defensed: Regular Season -2 (2 times) Last at Chi. (11/10/19) Interception Return For TD: Regular Season -74t at Bal. (12/22/13)

WILSON'S TRANSACTIONS

Originally a 2nd—round (48th overall) draft choice by NE in 2012...Signed a two—year deal with Det. on 3/10/16...Placed on the Injured Reserve List on 11/27/17... Re—signed with Det. on a two—year deal on 3/13/18...Signed a one—year deal with Ind. on 8/11/20...Signed a one—year deal with SF on 3/22/21.





2020 (INDIANAPOLIS)

- Appeared in 15 games (2 starts) and recorded 20 tackles and 1 PD.
 Also saw action in 1 postseason contest and added 1 tackle on special teams.
- Finished with 4 tackles and 1 PD vs. NYJ (9/27).
- · Added 1 tackle in his first start with Ind. vs. Ten. (11/29).

2019 (DETROIT)

- Saw action in all 16 games (13 starts) and finished with 92 tackles, 5 PDs, 1.0 sack and 1 FR.
- Registered 7 tackles, 2 PDs and 1.0 sack at Chi. (11/17), marking his 1st sack of the season.
- · Finished with a season-high 11 tackles at Min. (12/8).

2018 (DETROIT)

- Saw action in 15 games (3 starts) and registered 32 tackles and 1.0 sack.
- Registered 3 tackles and 1.0 sack at GB (12/30), bringing down Packers QB DeShone Kizer for a 4-yd. loss.

2017 (DETROIT)

- Appeared in 10 games (9 starts) and registered 55 tackles, 2.0 sacks, 2 PDs, 1 INT and 1 FF before being placed on the Injured Reserve List on 11/27.
- Started in the season opener vs. Arz. (9/10) and added 3 tackles. 1 PD and 1 INT of Cardinals QB Carson Palmer.

2016 (DETROIT)

- Appeared in 15 games (14 starts) and recorded 87 tackles, 2 INTs, 2 PDs, 2 FRs and 1.0 sack. Also saw action in 1 postseason contest and added 7 tackles.
- Registered 5 tackles, 1 PD and 1 INT vs. Jax. (11/20).
- Finished with 3 tackles, 1 PD and 1 INT at NO (12/4).
- Added 7 tackles in his lone postseason appearance at Sea. (1/7/17 NFC-WC).

2015 (NEW ENGLAND)

- Appeared in 9 games and finished with 10 tackles and 1 PD.
- Registered 3 tackles at NYJ (12/27).

2014 (NEW ENGLAND)

- Saw action in all 16 games and added 18 tackles and 2 PDs. Also added 2 tackles in 3 postseason contests.
- · Finished with 5 tackles vs. Buf. (12/28).
- Added 1 tackle vs. Ind. (1/18/15 AFC-C).

2013 (NEW ENGLAND)

- Played in 13 games and registered 1 tackle, 1 PD and 1 INT (returned for a TD). Also appeared in 2 postseason contests.
- Registered 1 tackle, 1 PD and 1 INT at Bal. (12/22), returning a Ravens QB Tyrod Taylor pass 74 yds. for a TD.

2012 (NEW ENGLAND)

- Appeared in all 16 games (4 starts) as a rookie and recorded 36 tackles, 6 PDs, 4 INTs and 2 FRs. Also saw action in 2 postseason contests and added 3 tackles.
- Made NFL debut at Ten. (9/9) and registered 4 tackles, 2 PDs and 1 INT.
- Finished with 10 tackles in his first NFL start vs. Den. (10/7).

COLLEGE

Played in 49 games (38 starts) and totaled 214 tackles, 22 PDs, 3 INTs, 3 FRs and 2 FFs for the Illini. As a senior, earned Honorable Mention All-Big Ten honors after starting 13 games and adding 81 tackles, 6 PDs, 2 FFs, 1 FR and 1 INT. In 2010, started all 13 games at safety and recorded 48 tackles, 8 PDs, 2 FRs and 1 INT. As a sophomore, started 12 games and registered 74 tackles, 7 PDs and 1 INT. As a true freshman in 2008, saw action in 11 games and finished with 11 tackles and 1 PD.

PERSONAL

- Attended H.D. Woodson (Washington, DC) HS where he caught 48
 passes for 958 yds. and 10 TDs on offense, while recording 9 INTs
 (2 returned for TDs) on defense as a senior.
- · Majored in communication at Illinois.
- Born Tavon Wilson (3/19/90) in Washington, DC.

INJURY REPORT

2013: Inactive 3 games [at Cin. (10/6), vs. NO (10/13) and at NYJ (10/20)] with a hamstring injury.

2015: Inactive vs. Pit. (9/10) with a quadriceps injury.

2016: Inactive at Chi. (10/2) with a neck injury.

2017: Inactive vs. Atl. (9/24)] and later placed on the Injured Reserve on 11/27 with a shoulder injury.

2018: Inactive vs. GB (10/7) with a back injury.



Date Opp W/L P/S Tot Sol Ast Sk Yds Int Yds PD FF FR Yds



WILSON'S GAME-BY-GAME

2014 (New England)

Nov 23 Det

Dec 14 Mia

Dec 7

Dec 21

Dec 28

TOTALS

Nov 30 at GB

at SD

Buf

2012 (N	ew Engl	and)												
Date	Орр	W/L	P/S	Tot	Sol	Ast	Sk	Yds	Int	Yds	PD	FF	FR	Yds
Sep 9	at Ten	W	1/0	4	3	1	0.0	0.0	1	0	2	0	0	0
Sep 16	Arz	L	1/0	0	0	0	0.0	0.0	0	0	0	0	1	0
Sep 23	at Bal	L	1/0	2	2	0	0.0	0.0	0	0	0	0	0	0
Sep 30	at Buf	W	1/0	3	2	1	0.0	0.0	1	22	1	0	1	0
Oct 7	Den	W	1/1	10	5	5	0.0	0.0	0	0	0	0	0	0
Oct 14	at Sea	L	1/1	1	1	0	0.0	0.0	0	0	1	0	0	0
Oct 21	NYJ	W	1/1	2	2	0	0.0	0.0	0	0	0	0	0	0
Oct 28	at StL	W	1/1	3	3	0	0.0	0.0	1	45	1	0	0	0
Nov 11	Buf	W	1/0	2	0	2	0.0	0.0	0	0	0	0	0	0
Nov 18	Ind	W	1/0	1	1	0	0.0	0.0	1	20	1	0	0	0
Nov 22	at NYJ	W	1/0	0	0	0	0.0	0.0	0	0	0	0	0	0
Dec 2	at Mia	W	1/0	1	1	0	0.0	0.0	0	0	0	0	0	0
Dec 10	Hou	W	1/0	1	1	1	0.0	0.0	0	0	0	0	0	0
Dec 16	SF	L	1/0	0	0	0	0.0	0.0	0	0	0	0	0	0
Dec 23	at Jax	W	1/0	4	4	0	0.0	0.0	0	0	0	0	0	0
Dec 30	Mia	W	1/0	2	1	1	0.0	0.0	0	0	0	0	0	0
TOTALS			16/4	36	25	11	0.0	0.0	4	87	6	0	2	0

Sep /	at Mia	L	1/0	1	1	U	$0.0 \ 0.0$	0	U	U	0	U	U
Sep 14	at Min	W	1/0	0	0	0	0.0 0.0	0	0	0	0	0	0
Sep 21	0ak	W	1/0	1	1	0	0.0 0.0	0	0	0	0	0	0
Sep 29	at KC	L	1/0	1	1	0	0.0 0.0	0	0	1	0	0	0
Oct 5	Cin	W	1/0	0	0	0	0.0 0.0	0	0	0	0	0	0
Oct 12	at Buf	W	1/0	1	1	0	0.0 0.0	0	0	0	0	0	0
Oct 16	NYJ	W	1/0	2	2	0	0.0 0.0	0	0	0	0	0	0
Oct 26	Chi	W	1/0	3	2	1	0.0 0.0	0	0	1	0	0	0
Nov 2	Den	W	1/0	0	0	0	0.0 0.0	0	0	0	0	0	0
Nov 16	at Ind	W	1/0	0	0	0	0.0 0.0	0	0	0	0	0	0

0

0

0

0

0.0 0.0 0 0.0 0.0 0

0.0 0.0

0.0 0.0

0.0 0.0

0.0 0.0

0.0 0.0 0

0

0 0

0

2 0

0 0 0

0

2012 Postseason (New England)

Date	Opp	W/L	P/S	Tot	Sol	Ast	Sk	Yds	Int	Yds	PD	FF	FR	Yds
Jan 13	Hou	W	1/0	3	2	1	0.0	0.0	0	0	0	0	0	0
Jan 20	Bal	L	1/0	0	0	0	0.0	0.0	0	0	0	0	0	0
TOTALS			2/0	3	2	1	0.0	0.0	0	0	0	0	0	0

2014	Postseason	(New	Fngland)	١
2017	i usiscasuii	(IACAA	Liigiaiiu	,

W

W 1/0

at NYJ W 1/0

1/0

1/0

1/0

1/0

16/0

0

2 2 0

18 15 3

Date	Opp	W/L	P/S	Tot	Sol	Ast	Sk	Yds	Int	Yds	PD	FF	FR	Yds
Jan 10	Bal	W	1/0	1	0	1	0.0	0.0	0	0	0	0	0	0
Jan 18	Ind	W	1/0	1	1	0	0.0	0.0	0	0	0	0	0	0
Feb 1	at Sea	W	1/0	0	0	0	0.0	0.0	0	0	0	0	0	0
TOTALS			3/0	2	1	1	0.0	0.0	0	0	0	0	0	0

2013 (New England)

2010 (11	CW Liigi	ulluj												
Date	Орр	W/L	P/S	Tot	Sol	Ast	Sk	Yds	Int	Yds	PD	FF	FR	Yds
Sep 8	at Buf	W	1/0	0	0	0	0.0	0.0	0	0	0	0	0	0
Sep 12	NYJ	W	1/0	0	0	0	0.0	0.0	0	0	0	0	0	0
Sep 22	TB	W	1/0	0	0	0	0.0	0.0	0	0	0	0	0	0
Sep 29	at Atl	W	1/0	0	0	0	0.0	0.0	0	0	0	0	0	0
Oct 6	at Cin	L	_	_				lamst			_	–	_	_
Oct 13	NO	W	-	_	IN.	ACTI	VE (F	lamst	ring)) —	_	-	_	_
Oct 20	at NYJ	L	_	_	IN.	ACTI	VE (F	lamst	ring)) —	_	–	_	_
Oct 27	Mia	W	1/0	0	0	0	0.0	0.0	0	0	0	0	0	0
Nov 3	Pit	W	1/0	0	0	0	0.0	0.0	0	0	0	0	0	0
Nov 18	at Car	L	1/0	0	0	0	0.0	0.0	0	0	0	0	0	0
Nov 24	Den	W	1/0	0	0	0	0.0	0.0	0	0	0	0	0	0
Dec 1	at Hou	W	1/0	0	0	0	0.0	0.0	0	0	0	0	0	0
Dec 8	Cle	W	1/0	0	0	0	0.0	0.0	0	0	0	0	0	0
Dec 15	at Mia	L	1/0	0	0	0	0.0	0.0	0	0	0	0	0	0
Dec 22	at Bal	W	1/0	1	1	0	0.0	0.0	1	74t	1	0	0	0
Dec 29	Buf	W	1/0	0	0	0	0.0	0.0	0	0	1	0	0	0
TOTALS			13/0	1	1	0	0.0	0.0	1	74	1	0	0	0

2015 (New England)

<u>Date `</u>	Opp 0	W/Ĺ	P/S	Tot	Sol	Ast	Sk	Yds	Int	Yds	PD	FF	FR	Yds
Sep 10	Pit	W	_	_	IN	ACT	IVE (C	luad)	_	_	_	_	_	_
Sep 20	at Buf	W	1/0	0	0	0	0.0	0.0	0	0	0	0	0	0
Sep 27	Jax	W	_	_	IN	ACT	IVE –	_	_	_	_	_	_	_
Oct 11	at Dal	W	_	_	IN	ACT	IVE -	_	_	_	_	_	_	_
Oct 18	at Ind	W	1/0	1	1	0	0.0	0.0	0	0	0	0	0	0
Oct 25	NYJ	W	1/0	0	0	0	0.0	0.0	0	0	0	0	0	0
Oct 29	Mia	W	_	_	IN	ACT	IVE –	_	_	_	_	_	_	_
Nov 8	Was	W	1/0	0	0	0	0.0	0.0	0	0	0	0	0	0
Nov 15	at NYG	W	_	_	IN	ACT	IVE –	_	_	_	_	_	_	_
Nov 23	Buf	W	1/0	3	3	0	0.0	0.0	0	0	0	0	0	0
Nov 29	at Den	L	1/0	1	1	0	0.0	0.0	0	0	0	0	0	0
Dec 6	Phi	L	1/0	1	0	1	0.0	0.0	0	0	0	0	0	0
Dec 13	at Hou	W	_	_	IN	ACT	IVE –	_	_	_	_	_	_	_
Dec 20	Ten	W	1/0	1	1	0	0.0	0.0	0	0	1	0	0	0
Dec 27	at NYJ	L	1/0	3	2	1	0.0	0.0	0	0	0	0	0	0
Jan 3	at Mia	L	_	_	DI	D N	OT PL	AY-	_	_	_	_	_	
TOTALS			9/0	10	8	2	0.0	0.0	0	0	1	0	0	0

2013 Postseason (New England)

Date	Орр	W/L	P/S	Tot	Sol	Ast	Sk	Yds	Int	Yds	PD	FF	FR	Yds
Jan 11	Ind	W	1/0	0	0	0	0.0	0.0	0	0	0	0	0	0
Jan 19	at Den	L	1/0	0	0	0	0.0	0.0	0	0	0	0	0	0
TOTALS			2/0	0	0	0	0.0	0.0	0	0	0	0	0	0

2015 Postseason (New England)

Date	Opp	W/L	P/S	Tot	Sol Ast	Sk	Yds	Int	Yds	PD	FF	FR	Yds
Jan 16	KC	W	_	_	INACTI	VE –	_	_	_	_	_	_	_
Jan 24	at Den	L	_	_	INACTI	VE –	_	_	_	_	_	_	_
TOTALS			0/0	0	0 0	0.0	0.0	0	0	0	0	0	0



WILSON'S GAME-BY-GAME

2016 (D	2016 (Detroit)													
Date	Opp	W/L	P/S	Tot	Sol	Ast	Sk	Yds	Int	Yds	PD	FF	FR	Yds
Sep 11	at Ind	W	1/1	4	4	0	0.0	0.0	0	0	0	0	0	0
Sep 18	Ten	L	1/1	7	7	0	0.0	0.0	0	0	0	0	0	0
Sep 25	at GB	L	1/1	3	2	1	0.0	0.0	0	0	0	0	0	0
Oct 2	at Chi	L	_	_	IN	ACTI	VE (N	leck)	_	_	_	_	_	_
Oct 9	Phi	W	1/1	5	5	0	0.0	0.0	0	0	0	0	0	0
Oct 16	LAR	W	1/1	3	2	1	0.0	0.0	0	0	0	0	0	0
Oct 23	Was	W	1/1	4	3	1	0.0	0.0	0	0	0	0	0	0
Oct 30	at Hou	L	1/1	9	6	3	0.0	0.0	0	0	0	0	0	0
Nov 6	at Min	W	1/1	8	8	0	0.0	0.0	0	0	0	0	0	0
Nov 20	Jax	W	1/1	5	5	0	0.0	0.0	1	5	1	0	0	0
Nov 24	Min	W	1/1	8	6	2	0.0	0.0	0	0	0	0	0	0
Dec 4	at NO	W	1/1	3	3	0	0.0	0.0	1	18	1	0	0	0
Dec 11	Chi	W	1/1	5	5	0	0.0	0.0	0	0	0	0	0	0
Dec 18	at NYG	L	1/1	9	7	2	0.0	0.0	0	0	0	0	0	0
Dec 26	at Dal	L	1/0	7	4	3	0.0	0.0	0	0	0	0	0	0
Jan 1	GB	L	1/1	7	5	2	1.0	5.0	0	0	0	0	0	0
TOTALS			15/14	87	72	15	1.0	5.0	2	23	2	0	2	0

2016 Po	stseaso	n (D	etroit)											
TOTALS			15/14	87	72	15	1.0	5.0	2	23	2	0	2	0
Jan 1	GB	L	1/1	7	5	2	1.0	5.0	0	0	0	0	0	0
Dec 26	at Dai	L	1/0	/	4	3	0.0	0.0	U	U	U	U	U	U

Date	Opp	W/L	P/S	Tot	Sol	Ast	Sk	Yds	Int	Yds	PD	FF	FR	Yds
Jan 7	at Sea	L	1/0	7	6	1	0.0	0.0	0	0	0	0	0	0
TOTALS			1/0											

2017 (D	2017 (Detroit) Date Opp W/L P/S Tot Sol Ast Sk Yds Int Yds PD FF FR Yds													
<u>Date</u>	Орр	W/L	P/S	Tot	Sol	Ast	Sk	Yds	Int	Yds	PD	FF	FR	Yds
Sep 10	Arz	W	1/1	3	3	0	0.0	0.0	1	23	1	0	0	0
Sep 18	at NYG	W	1/1	4	2	2	0.0	0.0	0	0	0	0	0	0
Sep 24	Atl	L	_	_	IN	ACTI	VE (S	hould	der)	_	_	-	_	_
Oct 1	at Min	W	1/0	3	3	0	0.0	0.0	0	0	0	1	0	0
Oct 8	Car	L	1/1	10	9	1	0.0	0.0	0	0	0	0	0	0
Oct 15	at NO	L	1/1	4	3	1	0.0	0.0	0	0	0	0	0	0
Oct 29	Pit	L	1/1	11	6	5	0.0	0.0	0	0	0	0	0	0
Nov 6	at GB	W	1/1	3	2	1	1.0	8.0	0	0	0	0	0	0
Nov 12	Cle	W	1/1	7	6	1	1.0	11.0	0	0	0	0	0	0
Nov 19	at Chi	W	1/1	7	6	1	0.0	0.0	0	0	0	0	0	0
Nov 23	Min	L	1/1	3	2	1	0.0	0.0	0	0	1	0	0	0
		PL	ACED	ON II	NJUF	RED F	RESE	RVE	(Sho	ulde	r) O N	111	/27	
TOTALS			10/9	55	42	13	2.0	19.0	1	23	2	1	0	0

2018 (D	2018 (Detroit)													
Date	Opp [*]	W/L	P/S	Tot	Sol	Ast	Sk	Yds	Int	Yds	PD	FF	FR	<u>Yds</u>
Sep 10	NYJ	L	1/1	4	3	1	0.0	0.0	0	0	0	0	0	0
Sep 16	at SF	L	1/0	5	4	1	0.0	0.0	0	0	0	0	0	0
Sep 23	NE	W	1/0	3	1	2	0.0	0.0	0	0	0	0	0	0
Sep 30	at Dal	L	1/0	0	0	0	0.0	0.0	0	0	0	0	0	0
Oct 7	GB	W	_	_	IN	ACTI	VE (B	ack)	_	_	_	-	_	
Oct 21	at Mia	W	1/0	3	3	0	0.0	0.0	0	0	0	0	0	0
Oct 28	Sea	L	1/0	1	1	0	0.0	0.0	0	0	0	0	0	0
Nov 4	at Min	L	1/0	2	2	0	0.0	0.0	0	0	0	0	0	0
Nov 11	at Chi	L	1/1	2	2	0	0.0	0.0	0	0	0	0	0	0
Nov 18	Car	W	1/0	4	4	0	0.0	0.0	0	0	0	0	0	0
Nov 22	Chi	L	1/0	1	0	1	0.0	0.0	0	0	0	0	0	0
Dec 2	LAR	L	1/0	0	0	0	0.0	0.0	0	0	0	0	0	0
Dec 9	at Arz	W	1/0	0	0	0	0.0	0.0	0	0	0	0	0	0
Dec 16	at Buf	L	1/0	0	0	0	0.0	0.0	0	0	0	0	0	0
Dec 23	Min	L	1/0	4	4	0	0.0	0.0	0	0	0	0	0	0
Dec 30	at GB	W	1/1	3	3	0	1.0	4.0	0	0	0	0	0	0
TOTALS			15/3	32	27	5	1.0	4.0	0	0	0	0	0	0

2019 (D	etroit)													
Date	Орр	W/L	P/S	Tot	Sol	Ast	Sk	Yds	Int	Yds	PD	FF	FR	Yds
Sep 8	at Arz	W	1/0	1	1	0	0.0	0.0	0	0	0	0	0	0
Sep 15	LAC	W	1/1	2	1	1	0.0	0.0	0	0	0	0	0	0
Sep 22	at Phi	W	1/0	0	0	0	0.0	0.0	0	0	1	0	0	0
Sep 29	KC	L	1/1	10	10	0	0.0	0.0	0	0	0	0	0	0
Oct 14	at GB	L	1/1	5	3	2	0.0	0.0	0	0	0	0	0	0
Oct 20	Min	L	1/0	2	2	0	0.0	0.0	0	0	0	0	0	0
Oct 27	NYG	W	1/1	7	6	1	0.0	0.0	0	0	0	0	0	0
Nov 3	at 0ak	L	1/1	7	6	1	0.0	0.0	0	0	0	0	0	0
Nov 10	at Chi	L	1/1	7	5	2	1.0	2.0	0	0	2	0	0	0
Nov 17	Dal	L	1/1	5	4	1	0.0	0.0	0	0	0	0	0	0
Nov 24	at Was	L	1/1	8	3	5	0.0	0.0	0	0	0	0	1	14
Nov 28	Chi	L	1/1	6	6	0	0.0	0.0	0	0	0	0	0	0
Dec 8	at Min	L	1/1	11	7	4	0.0	0.0	0	0	0	0	0	0
Dec 15	TB	L	1/1	6	6	0	0.0	0.0	0	0	0	0	0	0
Dec 22	at Den	L	1/1	9	2	7	0.0	0.0	0	0	1	0	0	0
Dec 29	GB	L	1/1	6	3	3	0.0	0.0	0	0	1	0	0	0
TOTALS			16/13	92	65	27	1.0	2.0	0	0	5	0	1	14

2020 (In	2020 (Indianapolis)													
<u>Date</u>	Opp ·	W/L	P/S	Tot	Sol	Ast	Sk	Yds	Int	Yds	PD	FF	FR	Yds
Sep 13	at Jax	L	1/0	0	0	0	0.0	0.0	0	0	0	0	0	0
Sep 20	Min	W	1/0	0	0	0	0.0	0.0	0	0	0	0	0	0
Sep 27	NYJ	W	1/0	4	4	0	0.0	0.0	0	0	1	0	0	0
Oct 4	at Chi	W	1/0	0	0	0	0.0	0.0	0	0	0	0	0	0
Oct 11	at Cle	L	1/0	1	1	0	0.0	0.0	0	0	0	0	0	0
Oct 18	Cin	W	1/0	0	0	0	0.0	0.0	0	0	0	0	0	0
Nov 1	at Det	W	1/0	0	0	0	0.0	0.0	0	0	0	0	0	0
Nov 8	Bal	L	_	_	IN.	ACTI	VE –	_	_	_	_	_	_	_
Nov 12	at Ten	W	1/0	1	1	0	0.0	0.0	0	0	0	0	0	0
Nov 22	GB	W	1/0	0	0	0	0.0	0.0	0	0	0	0	0	0
Nov 29	Ten	L	1/1	1	1	0	0.0	0.0	0	0	0	0	0	0
Dec 6	at Hou	W	1/0	4	3	1	0.0	0.0	0	0	0	0	0	0
Dec 13	at LV	W	1/0	3	1	2	0.0	0.0	0	0	0	0	0	0
Dec 20	Hou	W	1/0	0	0	0	0.0	0.0	0	0	0	0	0	0
Dec 27	at Pit	L	1/0	2	2	0	0.0	0.0	0	0	0	0	0	0
Jan 3	Jax	W	1/1	4	4	0	0.0	0.0	0	0	0	0	0	0
TOTALS			15/2	20	17	3	0.0	0.0	0	0	1	0	0	0

2020 PO	Siseasi	и (ш	ulalla	pons)										
Date	0pp	W/L	P/S	Tot	Sol	Ast	Sk	Yds	Int	Yds	PD	FF	FR	Yds
Jan 9	at Buf	L	1/0	0	0	0	0.0	0.0	0	0	0	0	0	0
TOTAL S			1/0	0	0	0	0.0	0.0	0	0	0	0	0	0





MITCH WISHNOWSKY





6-2 × 220 × UTAH

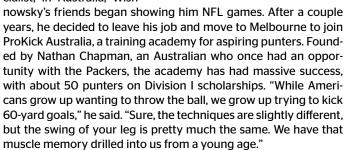
3.3.92 * PERTH, AUSTRALIA * 3RD YEAR * ACQUIRED D-4 IN '19

AWARDS & HONORS

2019: NFC Special Teams Player of the Week (Week 9)

GOLDMINE

- During Week 13 of the 2020 season, 49ers players wore custom cleats as a part of the NFL's annual My Cause, My Cleats campaign. Wishnowsky and his teammates highlighted their respective causes, with Wishnowsky representing the World Wildlife Fund.
- While working as a glazier, a glass installation specialist, in Australia, Wish-



 Prior to Week 2's matchup in Cincinnati during the 2019 season, the 49ers spent time in Youngstown, OH, where they participated in the Community Blitz. Wishnowsky and some of his teammates joined the students at Williamson Elementary School to talk about inclusion and anti-bullying. The players spoke at an assembly before helping the kids write compliment cards and discuss how to be kind to one another.



WISHNOWSKY'S GOLDEN NUGGETS

- Last name is pronounced wish-NOW-ski.
- Left school at the age of 17 to take an apprenticeship as a glass installation specialist.
- Accumulated 62 punts that traveled 50-or-more yards during his career at Utah, 2nd most in the school's history.

GOLDMINE (CONTINUED)

- Wishnowsky is a naturally talented athlete, whether it is something that requires pure strength or skill. While he participated in universally popular athletics, like soccer and rugby, he enjoyed any sort of competition. When he was 12 years old, he won a major West Australian Billiards tournament. Before shifting to football in the U.S., he was a member of a local semi-pro team in the West Australian Football League. While at Santa Barbara Community College, he found that his ideal conditioning was a mix of hitting the weight room and playing beach volleyball.
- Participated in the 49ers Annual Community Day, helping pack more than 31,000 nutritious meals in collaboration with Feeding Children Anywhere. The meals, along with groceries and backpacks, were distributed to those most in need in East San Jose.





				WISHNOV	vsky's (CAREER	STATIST	ICS				
YEAR	TEAM	<u>G</u>	<u>NO</u>	YDS	AVG	RET	YDS	<u>NET</u>	<u>TB</u>	IN 20	LG	BLK
2019	SF	16	52	2,333	44.9	24	131	41.6	2	23	65	0
2020	SF	16	66	3,093	46.9	23	183	41.6	6	25	60	1
TOTALS		32	118	5,426	46.0	47	314	41.6	8	48	65	1
PLAYOF	FS											
YEAR	TEAM	<u>G</u>	<u>NO</u>	YDS	AVG	RET	YDS	<u>NET</u>	<u>TB</u>	IN 20	<u>LG</u>	BLK
2019	SF	3	8	349	43.6	2	0	41.1	1	4	56	0
TOTALS		3	8	349	43.6	2	0	41.1	1	4	56	0

Additional Statistics:

Special Teams Tackles - 6: 2019 (2); 2020 (4)

Milestones:

NFL Debut: at TB (9/8/19); First punt inside-20: Regular Season – at TB (9/8/19); Postseason – vs. Min. (1/11/20)

WISHNOWSKY'S CAREER HIGHS

Punts: Regular Season – 9 vs. Was. (12/13/20); Postseason – 4 vs. Min. (1/11/20)

Gross Average: Regular Season - 54.8 vs. GB (11/5/20); Postseason - 46.5 vs. Min. (1/11/20)

Net Average: Regular Season -50.5 vs. Arz. (11/17/19); Postseason -

43.0 at KC (2/2/20)

Long Punt: Regular Season -65 vs. Sea. (11/11/19); Postseason -56 vs. Min. (1/11/20)

Inside–20: Regular Season -4 (2 times) Last vs. Was. (12/13/20); Postseason -2 vs. Min. (1/11/20)

WISHNOWSKY'S TRANSACTIONS

Originally a 4th-round (110th overall) draft choice by SF in 2019.



2020

• Appeared in all 16 games and registered 66 punts for a 46.9 gross avg. and 41.6 net avg. along with 4 tackles on special teams.

2019

- Appeared in all 16 games as a rookie and registered 52 punts for a 44.9 gross avg. and 41.6 net avg. along with 2 tackles on special teams. Appeared in all 3 postseason contests and recorded 8 punts for a 43.6 gross avg. and 41.1 net avg.
- Earned NFC Special Teams Player of the Week (Week 9) honors after registering a 46.2 gross avg. at Arz. (10/31).

COLLEGE

Played three seasons (2016-18) at Utah after transferring from Santa Barbara (CA) City College in 2014. In three seasons at Utah, appeared in 40 games and registered 175 punts for 8,004 yds. (45.7 avg.), while pinning 74 of his punts inside the 20-yd. line. Also handled kickoff duties, kicking off 68 times for 45 touchbacks. As a senior in 2018, earned AP Second-Team All-America honors and was a finalist for the Ray Guy Award, presented to the nation's best collegiate punter, after appearing in 14 games and notching 59 punts for 2,669 yds. (45.2 avg.), with 24 punts inside the 20-yd. line. He also forced 25 fair catches while registering 20 punts of 50-or-more yds. Was named a Ray Guy Award finalist as a junior after appearing in 13 games, recording 52 punts for 2,282 yds. (43.9 avg.). Earned consensus All-America honors, as well as the Ray Guy Award, in his first season with Utah as a sophomore in 2016 after registering 64 punts for 3,053 yds. (47.7 avg.) in 13 games. Ranked 2nd in the nation in punting avg. (47.7) and punts of 50-or-more yds. (30), while also leading the nation in punts within the 10-yd. line (17). In 2014 at Santa Barbara (CA) City College, played in 11 games and registered 63 punts for 2,509 yds. (39.8 avg.).

PERSONAL

- Attended Lumen Christi (Perth, Australia) College where he played Australian Football and was an Associated & Catholic Colleges of Western Australia (ACC) Honorary Athletics Representative from 2006-07.
- · Graduated with a degree in kinesiology teaching.
- · Son of Marty and Penny Wishnowsky.
- Born Mitch Wishnowsky (3/3/92) in Perth, Australia.

WISHNOWSKY'S GAME-BY-GAME

2019												2020											
Date	Орр	W/L	P/S	No	Yds	Avg	Net	TB	In20	Lg	Blk	Date	Орр	W/L	P/S	No	Yds	Avg	Net	TB	In20	Lg	Blk
Sep 8	at TB	W	1/0	2	91	45.5	45.5	0	1	54	0	Sep 13	Arz	L	1/0	4	178	44.5	34.0	0	3	51	1
Sep 15	at Cin	W	1/0	2	75	37.5	37.5	0	1	39	0	Sep 20	at NYJ	W	1/0	4	199	49.8	44.8	1	2	59	0
Sep 22	Pit	W	1/0	3	150	50.0	43.3	1	1	52	0	Sep 27	at NYG	W	1/0	0	0	_	_	0	0	_	0
0ct 7	Cle	W	1/0	4	176	44.0	45.5	0	2	60	0	Oct 4	Phi	L	1/0	4	177	44.3	42.3	0	2	51	0
Oct 13	at LAR	W	1/0	4	159	39.8	37.8	0	0	51	0	Oct 11	Mia	L	1/0	3	133	44.3	41.3	0	1	58	0
Oct 20	at Was	W	1/0	2	94	47.0	47.0	0	2	48	0	Oct 18	LAR	W	1/0	5	235	47.0	41.2	0	2	51	0
Oct 27	Car	W	1/0	3	121	40.3	40.3	0	3	46	0	Oct 25	at NE	W	1/0	1	45	45.0	45.0	0	1	45	0
Oct 31	at Arz	W	1/0	5	231	46.2	42.8	0	3	50	0	Nov 1	at Sea	L	1/0	4	202	50.5	44.5	0	1	56	0
Nov 11	Sea	L	1/0	5	232	46.4	37.6	1	1	65	0	Nov 5	GB	L	1/0	4	219	54.8	44.8	2	1	60	0
Nov 17	Arz	W	1/0	2	101	50.5	50.5	0	1	51	0	Nov 15	at NO	L	1/0	5	239	47.8	44.2	1	0	53	0
Nov 24	GB	W	1/0	4	182	45.5	46.3	0	1	52	0	Nov 29	at LAR	W	1/0	7	357	51.0	44.0	2	2	60	0
Dec 1	at Bal	L	1/0	2	90	45.0	36.0	0	1	45	0	Dec 7	Buf	L	1/0	2	90	45.0	34.0	0	1	54	0
Dec 8	at NO	W	1/0	3	134	44.7	32.3	0	0	49	0	Dec 13	Was	L	1/0	9	411	45.7	41.7	0	4	58	0
Dec 15	Atl	L	1/0	4	184	46.0	41.3	0	2	55	0	Dec 20	at Dal	L	1/0	4	186	46.5	40.0	0	1	48	0
Dec 21	LAR	W	1/0	5	219	43.8	43.6	0	4	52	0	Dec 26	at Arz	W	1/0	5	195	39.0	39.0	0	2	50	0
Dec 29	at Sea	W	1/0	2	94	47.0	39.0	0	0	51	0	Jan 3	Sea	L	1/0	5	227	45.4	42.6	0	2	49	0
TOTALS			16/0	52	2,333	44.9	41.6	2	23	65	0	TOTALS			16/0	66	3,093	46.9	41.6	6	25	60	1

2019 Postseason

Date	Орр	W/L	P/S	No	Yds	Avg	Net	TB	In20	Lg	Blk
Jan 11	Min	W	1/0	4	186	46.5	41.5	1	2	56	0
Jan 19	GB	W	1/0	2	77	38.5	38.5	0	1	41	0
Feb 2	at KC	L	1/0	2	86	43.0	43.0	0	1	46	0
TOTALS			3/0	8	349	43.6	41.1	1	4	56	0





CHARLIE WOERNER





6-5 × 241 × GEORGIA

10.16.97 × TIGER, GA × 2ND YEAR × ACQUIRED D-6 IN '20

GOLDMINE

• Woerner grew up in a busy household, as he was brother to six siblings: Rachel, Allen, Peter, Jack, Sally and Lucy. As the second youngest of seven kids, Woerner gained his competitive spirit by trying to keep up with his older brothers. Whether it was on the playground or out hunting, Woerner always pushed himself to keep up the pace set by his siblings. "People ask me, 'Who did you look up to when you were young?" Woerner said. "I don't say some pro athlete or college athlete. I've always looked up to my big brothers. They're who I spent all my time with. Definitely, without a doubt, they're the biggest influences in my life."



WOERNER'S GOLDEN NUGGETS

- His last name is pronounced WER-ner.
- Has caught several sharks while fishing in the ocean.
- Woerner followed in the footsteps of his uncle, Scott Woerner, a College Football Hall of Fame defensive back who helped Georgia win a national title in 1980 and was drafted in the 3rd round (80th overall) of the 1981 NFL Draft by the



Atlanta Falcons. Additionally, Woerner's father, Kent, was a fullback at Furman University.

GOLDMINE (CONTINUED)

 Growing up in a small town in Georgia, Woerner and his family love outdoor activities, as they all enjoy hunting wild turkey and other game in the area. "I think a lot of it was just being outside playing," he said. "Mom and Dad would make us stay outside for the whole day. We'd go inside to get water and they'd just shove us right back outside. We were always in the woods running around."





WOERNER	'S CAREER	STATISTICS
---------	-----------	------------

					R	ECEIVING				R	USHING		
YEAR	TEAM	<u>GP</u>	<u>GS</u>	<u>NO</u>	YDS	<u>AVG</u>	<u>LG</u>	<u>TD</u>	<u>ATT</u>	<u>YDS</u>	<u>AVG</u>	<u>LG</u>	TD
2020	SF	14	0	3	36	12.0	_	0	0	0	-	-	0
TOTALS		14	0	3	36	12.0	_	0	0	0	_	_	0

Additional Statistics:

Special Teams Tackles - 3: 2020 (3)

Milestones:

NFL Debut: vs. Arz. (9/13/20); First Reception: vs. Buf. (12/7/20 - 15-yd. pass from QB Nick Mullens)

WOERNER'S CAREER HIGHS

Receptions: 2 vs. Buf. (12/7/20) Long Reception: 18 vs. Buf. (12/7/20)

Receiving Yards: 33 vs. Buf. (12/7/20)

WOERNER'S TRANSACTIONS

Originally a 6th-round (190th overall) draft choice by SF in 2020...Placed on the Reserve/COVID-19 List on 12/19/20...Activated from the Reserve/COVID-19 List on 12/29/20.



\times \times \times \times

2020

• Appeared in 14 games and recorded 3 recepts. for 36 yds.

COLLEGE

Appeared in 54 games (19 starts) in four years (2016-19) at Georgia where he registered 34 recepts. for 376 yds. and 1 TD. Started all 14 games and was the co-recipient of the Frank Sinkwich Award, which is given to the toughest player on the team as a senior in 2019 as he recorded 9 recepts. for 78 yds. and 1 TD. As a junior in 2018, was one of 14 football student-athletes named to the SEC Football Leadership Council and was one of three winners of the Special Teams Most Improved Player award. Played in all 14 games (2 starts) and recorded 11 recepts. for 148 yds. Appeared in 14 games (1 start) as a sophomore in 2017, registering 9 recepts. for 100 yds. Played in 12 games (2 starts) as a freshman in 2016 where he recorded 5 recepts. for 50 yds and was a member of the 2016-17 First-Year SEC Academic Honor Roll.

PERSONAL

- Attended Rabun County (Tiger, GA) HS where he recorded 57 recepts. and 15 TDs as a senior in 2015.
- Graduated with a degree in agribusiness from Georgia.
- Son of Kent and Kathie Woerner.
- Born Charles Kent Woerner (10/16/97) in Tiger, GA.

WOERNER'S GAME-BY-GAME

2020								
Date	Opp	W/L	P/S	Rec	Yds	Avg	Lg	TD
Sep 13	Arz	L	1/0	0	0		_	0
Sep 20	at NYJ	W	1/0	0	0	_	_	0
Sep 27	at NYG	W	1/0	0	0	_	_	0
Oct 4	Phi	L	1/0	0	0	_	_	0
Oct 11	Mia	L	1/0	0	0	_	_	0
Oct 18	LAR	W	1/0	0	0	_	_	0
Oct 25	at NE	W	1/0	0	0	_	_	0
Nov 1	at Sea	L	1/0	0	0	_	_	0
Nov 5	GB	L	1/0	0	0	_	_	0
Nov 15	at NO	L	1/0	0	0	_	_	0
Nov 29	at LAR	W	1/0	0	0	_	_	0
Dec 7	Buf	L	1/0	2	33	16.5	18	0
Dec 13	Was	L	1/0	0	0	_	_	0
			PLACE	D ON RE	SERVE/COV	VID-19 ON ⁻	12/19	
Dec 20	at Dal	L	_	-RE	SERVE/COV	ID-19-	_	-
Dec 26	at Arz	W	_	-RE	SERVE/COV	ID-19-	_	-
		ACTI	VATED	FROM R	ESERVE/CO)VID-19 ON	12/29	
Jan 3	Sea	L	1/0	11	3	3.0	3	0
TOTALS			14/0	3	36	12.0	18	0



2021 SAN FRANCISCO 49ERS DRAFT CLASS



TREY LANCE





6-4 × 224 × NORTH DAKOTA STATE

5.9.00 * MARSHALL, MN * ROOKIE * ACQUIRED D-1 IN '21

GOLDMINE

 On Thursday, April 29, 2021, Lance's hometown of Marshall, Minnesota, celebrated "Trey Day" to honor Lance who was selected 3rd overall. Activities included a high school trivia contest with 200 participants, decorated storefronts, 50 percent off specials at restaurants and draft parties, all televised to commemorate one of Marshall's



own. "It was just emotional watching (the coaches) because there were tears in their eyes," local restaurant owner Dan Fosvick said. "It was so cool to see those guys having a kid they coached go in the draft like that. It was crazy. There was so much talk about it and excitement. Nothing like this has ever happened to the town of Marshall."

- Lance's hard work extended beyond athletics as he earned a 3.9 GPA at Marshall. Not only was Lance a captain on the field and court, but he led his local Fellowship of Christian Athletes chapter.
- In high school, Lance would wake up at at 5 a.m. each morning to work out at the local YMCA with his father, Carlton. "The fact that I was outworking people, that was something I enjoyed knowing," Lance said. "In my mind, I felt like, 'I know this is going to pay off one day.' There were definitely tough days. Waking up that early as a 15-,



16-year-old kid, I did not want to do it. But in my head, I felt guilty if I didn't. And once I started, I've never really stopped."

LANCE'S GOLDEN NUGGETS

- Father, Carlton, played football for Southwest Minnesota State and attended NFL camps with the Houston Oilers and San Francisco 49ers before playing in the CFL for the Saskatchewan Roughriders (1993) and in the World League for the London Monarchs (1995).
- Younger brother, Bryce, is a WR who is committed to play for North Dakota State in 2021.



Appeared in 19 games (17 starts) in 3 years (2018-20) at North Dakota State and completed 208 of 318 passing atts. (65.4 pct.) for 2,947 yds., 30 TDs and 1 INT to go along with 192 rushing atts. for 1,325 yds. and 18 TDs on the ground. As a sophomore in 2020, started 1 game and completed 15 of 30 passing atts. for 149 yds. and 2 TDs prior to their season being canceled due to the COVID-19 pandemic. Also ran for 143 yds. and 2 TDs. Started



all 16 games as a freshman in 2019 and completed 192 of 287 passing atts. (66.9 pct.) for 2,786 yds. and 28 TDs, while also rushing for 1,100 yds. and 14 TDs on 169 carries. Became the first freshman to be awarded the STATS FCS Walter Payton Award as the top offensive player in the Football Championship Subdivision. Also won the STATS FCS Jerry Rice Award as the top freshman player, becoming the first player to win both major FCS legacy awards in the same season. Redshirted in 2018 after appearing in 2 games and completing his only pass att. for 12 yds. and rushing for 82 yds. and 2 TDs.

PERSONAL

- Attended Marshall (MN) HS where he threw for 1,386 yds. and 14 TDs and rushed for 641 yds. and 10 TDs as a senior in 2018. Also recorded 54 tackles and 3 INTs at safety that season.
- · Son of Carlton and Angie Lance.
- Majored in strategic communication with a minor in business administration at North Dakota State.
- Born Trey Lance (5/9/00) in Marshall, MN.

LANCE'S TRANSACTIONS

Originally a 1st-round (3rd overall) draft choice by SF in 2021.





AARON BANKS





6-5 × 325 × NOTRE DAME


9.3.97 * EL CERRITO, CA * ROOKIE * ACQUIRED D-2 IN '21

GOLDMINE

- Originally from El Cerrito, Banks grew up less than an hour from Levi's Stadium. For Draft Day, Banks and his large family rented a house in Napa to wait for his name to be called. Learning his football path brought him right back to where it all started, the moment was not lost on him. "[It's] crazy how this journey brought me right back home," Banks said. The chorus of screams from his family upon hearing his name associated with the hometown team resonates with Banks and his excitement to return.
- At El Cerrito High School, Banks was a dual-sport athlete as a center on the baskteball team and an offensive and defensive lineman on the football team. The basketball team won the North Coast Section champion with Banks in the paint and he also helped El Cerrito to its first-ever NCS football championship in 2013.
- Banks has three dogs, two huskies and a pitbull mix. The dogs are named Waffles, Pancakes and Beans.

COLLEGE

Appeared in 38 games (31 starts) in 4 years (2017-20) at Notre Dame. As a senior in 2020, started all 12 games, including an appearance in the CFP Semifinal. Named First-Team AFCA All-America and Associated Press First-Team All-America as a senior. Started all 13 games as a junior in 2019 and helped the Irish rank 13th nationally in scoring offense. Played in all 13 games (6 starts) as a sophomore in 2018. Did not see game action as a freshman in 2017.



BANKS' GOLDEN NUGGETS

- Was given the nickname 'The Dancing Bear' by former Notre Dame offensive coordinator Chip Long due to his energy and playing style.
- As a sophomore at Notre Dame, hosted pizza night every Thursday night in his apartment to help the offensive line bond off the field. "We have those guys every week, it's our pizza night. But it's not always at our house. We move it around a little bit," Banks said. "Pizza night has been a thing among the o-line for a long time, and it's a tradition."
- While attending El Cerrito (CA) HS, Banks, realizing that the school's weight room was limited, took it upon himself to find additional ways to train in a local gym. "Yeah, we didn't have a lot of weights," Banks said. "So myself and my little brother would go before school, at like 4:30 in the morning and go lift."



PERSONAL

- Attended El Cerrito (CA) HS where he was named American Family Insurance first team all-USA California and first team San Francisco Chronicle all-metro in 2016
- Majored in film, television and theatre at Notre Dame.
- · Born Aaron Banks (9/3/97) in Alameda, CA.

BANKS' TRANSACTIONS

Originally a 2nd-round (48th overall) draft choice by SF in 2021.





TREY SERMON





6-0 × 215 × OHIO STATE

1.30.99 × MARIETTA, GA × ROOKIE × ACQUIRED D-3A IN '21

GOLDMINE

• Sermon cites his mother, Natoshia Mitchell, as one of his biggest inspirations for the resilience she has displayed throughout her life. Mitchell endured the loss of numerous loved ones, car accidents and domestic abuse. Despite all the tragedy she faced, Mitchell became the face of strength for Sermon and his older sister, Oneisha. Her experience led her to found the nonprofit Arise By Faith, which provides resources, programs and support systems for those suffering from domestic abuse. She holds doctorate bachelone.




abuse. She holds doctorate, bachelor's and master's degrees.



- At Sermon's Pro Day in 2020, he raised \$6,497 for the foundation through his vertical leap, citing "My mom is by far the toughest person I know," on the fundraising page. Mitchell also took to her book entitled "When My Soul Cried" to detail all that she and her family has overcome.
- When the 49ers drafted Sermon, he was already familiar with the team's scheme having watched San Francisco's film to prepare for his role at Ohio State. "When I was making the transition to Ohio State, I was looking at a lot of outside zone," Sermon said. "The 49ers were definitely one of the teams that I looked at. Just going through the progressions and the reads because I knew when I got to Ohio State we were going to run a lot of that."

SERMON'S GOLDEN NUGGETS

- Has a niece, Amia, who he served as a father figure to throughout her childhood.
- Born the day before Super Bowl XXXIII, in which his hometown team Atlanta Falcons appeared, his mother looked at him and said, "This is going to be you one day."
- Drawing inspiration from his last name, he developed the nicknames 'Preacher' and 'Minister (of the End Zone)' from his teammates. Also received the nickname 'The Terminator' from public address announcers as only a 5-year old playing tackle football for the first time.



COLLEGE

Appeared in 8 games in 1 year (2020) at Ohio State, rushing for 870 yds. and 4 TDs after transferring to the school from Oklahoma. Appeared in 37 games (15 starts) in 3 years (2017-19) at Oklahoma and recorded 339 carries for 2,076 yds. and 22 TDs to go along with 36 recepts. for 391 yds. and 3 TDs. Appeared in 9 games in 2019 and recorded 385 rushing yds. on 54 carries and 4 TDs to go along with 8 recepts. for 71 yds. and 1 TD.



Appeared in all 14 games (12 starts) in 2018 and hauled in a career-high 947 rushing yds. on 164 carries and 13 TDs to go along with 12 recepts. for 181 yds. Appeared in all 14 games (3 starts) in 2017 and recorded 121 rushes for 744 yds. and 5 TDs with 16 recepts. for 139 yds. and 2 TDs through the air.

PERSONAL

- Attended Sprayberry (Marietta, GA) HS where ran for 1,227 yds. and 16 TDs on 166 carries as a senior in 2016.
- Earned a degree in human relations from Oklahoma.
- Son of Odell Sermon and Natoshia Mitchell.
- Born An'treyon Sermon (1/30/99) in St. Petersburg, FL.

SERMON'S TRANSACTIONS

Originally the first of two 3rd-round (88th overall) draft choices by SF in 2021.





AMBRY THOMAS





6-0 × 190 × MICHIGAN

9.9.99 × DETROIT, MI × ROOKIE × ACQUIRED D-3B IN '21

GOLDMINE

- In June of 2019, Thomas was diagnosed with colitis. He quickly lost 35 pounds and was told he would not be able to play. Thomas dedicated himself to his return throughout a 34-day hospital stay. Thomas became a leader on his team and took charge in every way he could. "I don't know how he did it," former Michigan defensive coordinator Don Brown said. "I really don't. He's a special guy, now. Some guys would have missed a lot of time. Not this guy. He didn't miss a thing. That was the thing I would walk off shaking my head: 'I can't believe this guy is functioning as well as he is. But that's who he is."
- His defensive coordinator wasn't the only coach who was impressed with Ambry's determination. "One thing that really stands out, looking back on it, was Ambry's attitude, his positive attitude, his attention to detail in terms of doing everything the doctors told him," Michigan coach Jim Harbaugh said. "Right down to the rest, the diet, the fluids he was taking in. He was so mature with the attitude that he had."

COLLEGE

Appeared in 39 games (13 starts) in four years (2017-20) at Michigan and recorded 54 tackles, 3.5 TFLs, 9 PDs, 5 FRs, 4 INTs and 1 FF. Also added 39 KORs for 808 yds. (20.7 avg.) on special teams. Elected to opt-out of the 2020 season. As a junior in 2019, started all 13 games and registered 38 tackles, 7 PDs, 3.0 TFLs, 3 INTs and 2 FRs. On special teams, recorded 19 KORs for 412 yds. (21.7 avg.). Appeared in all 13 games as a soph-



omore in 2018, and recorded 9 tackles, 2 PDs, 1 INT and 1 FR. Appeared in all 13 games as a freshman in 2017 and registered 7 tackles, 0.5 TFL, 2 FRs and 1 FF along with 20 KORs for 396 yds. (19.8 avg.) on special teams.

THOMAS' GOLDEN NUGGETS

- After dreaming of playing together in high school, cousin Jaylen Kelly Powell joined Thomas at Michigan to be teammates on the Wolverines squad. "We've been playing with each other all our life," Thomas said of Powell. "In Little League, we played Detroit Dolphins together. We were supposed to play at the same high school together, which was (Martin Luther) King, but he went to Cass (Technical). Every time I play him I act like I don't know him."
- Won two state championships at Martin Luther King (Detroit, MI) HS, which he and his teammates cite as honoring his late high school coach, Dale Harvel.

PERSONAL

- Attended Martin Luther King (Detroit, MI) HS where he led the team to consecutive Michigan Division 2 state championships in 2015 and 2016, including a 12-2 overall record during his senior year in 2016.
- · Son of Jermaine and Carmen Thomas
- Born Ambry Thomas (9/9/99) in Detroit, MI.

THOMAS' TRANSACTIONS

Originally the second of two 3rd-round (102nd overall) draft choices by SF in 2021.





JAYLON MOORE





6-4 × 311 × WESTERN MICHIGAN

1.9.98 * DETROIT, MI * ROOKIE * ACQUIRED D-5A IN '21

GOLDMINE

- While at Western Michigan, Moore played behind Chukwuma Okorafor, who was drafted himself by the Pittsburgh Steelers in the 3rd round (92nd overall) of the 2018 NFL Draft. Okorafor helped Moore's transition from defensive to offensive line. Said Moore about his time with Okorafor, "He taught me a lot. Just watching him, I feel like I'm more comfortable to have seen what he's done and where he's at now, and everything that he's taught me as far as understanding coverages, understanding spacing and just getting to the right spots at the right time."
- Moore was invited and attended the 2021 Reese's Senior Bowl in Mobile, AL. He, along with former WMU teammate D'Wayne Eskridge (pictured below), was part of the National Team. Moore and Eskridge will see each other twice a year as Eskridge was drafted in the 2nd round (56th overall) of the 2021 NFL Draft by the Seattle Seahawks.




MOORE'S GOLDEN NUGGETS

- Gained 25 pounds his senior season at Consortium College Prep (Detroit, MI) to transition from tight end to the offensive line. Under then-head coach P.J. Fleck, he made the transition to offensive line his senior year, leaving his impression on Fleck as a "hidden gem."
- Michigan football is in his family, as cousin Timothy Ford was a member of the Siena Heights University football program.

COLLEGE

Appeared in 36 games (26 starts) in five years (2016-20) at Western Michigan. Played in all 6 games as a redshirt senior in 2020 and blocked for a WMU offense that ranked fourth in the MAC in yds. per game (479.7). Started all 13 games in 2019 and helped the Broncos finish with a top-three MAC ranking in total offensive yds. per game (445.7). Started all 13 games in 2018 and was part of an offensive line that allowed the 2nd-few-



est sacks allowed per game (1.54 avg.) in the MAC. Appeared in 5 games in 2017 as a redshirt freshman. Did not see game action in 2016.

PERSONAL

- Attended Consortium College Prep (Detroit, MI) where he played on the offensive and defensive line, as well as tight end.
- · Son of Latisha Price and James Moore.
- Majored in finance at Western Michigan.
- Born Jaylon Moore (1/9/98) in Detroit, MI.

MOORE'S TRANSACTIONS

Originally the first of three 5th-round (155th overall) draft choices by SF in 2021.











5-10 × 200 × OREGON

10.6.99 × LOS ANGELES, CA × ROOKIE × ACQUIRED D-5B IN '21

GOLDMINE

- Lenoir grew up in a hard-working family that always stressed education and hard work. His father works in construction as his mother works at home, constantly reminding Lenoir of the sacrifices you make for success.
- He also attributes his aspirations to his upbringing and community that pushed him in a competitive environment. "Growing up in South Los Angeles taught me a lot," he said. "It taught me to stay focused in order to be able to go where I want to go, and that's to the NFL. You have to stay in the classroom and do what you're told to do."



LENOIR'S GOLDEN NUGGETS

- His name is pronounced dee-AH-mo-door, luh-NOOR.
- Goes by nicknames 'Demo' or 'Dede.'
- Comes from a large family, as he is the ninth child of 12.
- Was coached by D'Vah Thomas in high school, a long time friend of veteran CB Richard Sherman. With both men serving as mentors, he considers them "family."

COLLEGE

Appeared in 47 games (34 starts) in four years (2017-20) at Oregon and recorded 154 tackles, 27 PDs, 6 INTs, 4.0 TFLs, 2 FFs and 1 FR. As a senior in 2020, started all 7 games and recorded 30 tackles, 1 INT, 1PD and 1FF. Named Associated Press Second-Team All-Pac-12. Started all 14 games in 2019 and registered 47 tackles, 8 PDs, 2.5 TFLs, 1 INT, 1 FF and 1 FR and was named Associated Press Second-Team All-Pac-12. As a sophomore



in 2018, started all 13 games and recorded 52 tackles, 12 PDs and 3 INTs. In 2017, recorded 25 tackles, 6 PDs, 1.5 TFLs and 1 INT.

PERSONAL

- Attended Salesian (Los Angeles, CA) HS where he was named to the Los Angeles Times' all-star team as a senior.
- Recorded 52 tackles, 1 INT and 2 FFs as a senior.
- On offense, racked up 663 rec. yds. and 7 TDs and threw for 595 yds. and 6 TDs.
- Born Deommodore Lenoir (10/6/99) in Los Angeles, CA.

LENOIR'S TRANSACTIONS

Originally the second of three 5th-round (172nd overall) draft choices by SF in 2021.





TALANOA HUFANGA





6-0 × 200 × USC

2.1.00 × CORVALLIS, OR × ROOKIE × ACQUIRED D-5C IN '21

GOLDMINE

- Hufanga grew up on a small farm in Oregon where he and his family raised goats, cows, chickens, pigs, dogs and cats. The family would drive dirt bikes and tractors, but taking care of his goat was always his favorite activity. "Growing up on a farm, it's a different kind of childhood I didn't have neighborhood friends to hang out with," he said. "On the weekends it was mandatory that my brother and I were working. We weeded, cleaned the barn, fed the animals, took eggs out of the chicken coop and maintained the pig pens."
- Hufanga's father, Tevita, grew up in Tonga until the age of 18. In 2014, Tevita took Hufanga to the village of Pea on Tonga's largest island, Tongatapu, to see where their family comes from, "It just kind of humbled me in the sense that I'm grateful for everything I have," Hufanga reflected. "You go to a place like that and see how my pops was raised is very different from how I was raised. He came from living on dirt floors to where he is now, it's a different



lifestyle. It made me work that much harder just to try to do what I can do and be the better version of myself because that was the best version of himself moving and creating a better life for his family." Hufanga brings that culture, enthusiasm, energy and unwavering work ethic to everything he does on and off the field.

HUFANGA'S GOLDEN NUGGETS

- Whis name is pronounced tal-uh-NOE-uh who-FAWN-guh.
- Comes from a family of football players, as brother, T.J., was a linebacker at Oregon State from 2013-14 and cousins Marlon and Tuli Tuipulotu are both defensive linemen at USC.
- Trained with fellow Trojun alum and Hall of Fame S Troy Polamalu in the coming months before being drafted in 2021.
- Plays the ukulele.



COLLEGE

Appeared in 24 (21 starts) games in 3 years (2018-20) at USC and recorded 203 tackles, 16.5 TFLs, 12 PDs, 6.5 sacks, 4 INTs and 4 FFs. As a junior in 2020, started all 6 games and registered 62 tackles, 5.5 TFLs, 5 PDs, 4 INTs, 3.0 sacks and 2 FFs. Started all 10 games in which he appeared as a sophomore in 2019 and recorded 90 tackles, 7.5 TFLs, 3.5 sacks, 3 PDs and 2 FFs. As a freshman in 2018, appeared in 8 games (5 starts) and hauled in 51 tackles, 4 PDs, and 3.5 TFLs.



PERSONAL

- Attended Crescent Valley (Corvallis, OR) HS where recorded 44 tackles, 7 TFLs, 4 INTs, 1 FR and 1 FF as a senior in 2017 and was named the Polynesian High School National Player of the Year.
- As a senior, registered 35 recepts. for 696 yds. and 11 TDs and 39 rushes for 490 yds. and 7 rushing TDs on offense.
- · Majored in communications at USC.
- Born Talanoa Hufanga (2/1/00) in Corvallis, OR.

HUFANGA'S TRANSACTIONS

Originally the third of three 5th-round (180th overall) draft choices by SF in 2021.





ELIJAH MITCHELL





5-10 × 200 × LOUISIANA

5.2.98 × ERATH, LA × ROOKIE × ACQUIRED D-6 IN '21

GOLDMINE

• Mitchell has always paired his love for football with his love for those around him on and off the field. In 2020, Mitchell led his team to a win in the final game, and dedicated the feat to the late Coach Looney, their offensive line coach who died of a heart attack during an August team workout shortly before the start of preseason camp. On what would have been coach Looney's 32nd birthday, Mitchell and the offense ran the ball for 265 rushing yards to cement the victory. "It was very important (to end the season with a win), man," said Mitchell. "We've been through so much with coach Looney, with just everything going on," Mitchell said, "and we just put it in our minds that we just wanted this year to be great, no matter what the circumstances."

COLLEGE

Appeared in 42 games (25 starts) in 4 years (2017-20) at Louisiana and recorded 527 carries for 3,267 yds. and 41 TDs to go along with 49 recepts. for 597 yds. and 5 TDs. As a senior in 2020, appeared in 10 games (9 starts) and recorded 141 carries for 878 yds. and 8 TDs and 1 recept. for 153 yds. and earned First-Team All-Sun Belt Conference honors. Appeared in all 14 games (3 starts) as a junior in 2019 and registered 198



rushes for a career-high 1,147 yds. and 16 TDs to go along with 10 recepts. for 70 yds. and 1 TD and was named First-Team All-Louisiana. Started all 13 games as a sophomore in 2018 and recorded 985 rushing yds. on 146 carries and 13 TDs and 20 recepts. for 349 yds. and 3 TDs. As a freshman in 2017, appeared in 5 games and rushed 42 times for 257 yds. and 4 TDs and added 3 recepts. for 25 yds. and 1 TD through the air.

MITCHELL'S GOLDEN NUGGETS

- His love for the game of football has always been palpable to those around him. "I really believe he's in love with football," UL running backs coach Jabbar Juluke said.
- Prides himself on being known as a tough, hardworking running back and earned that reputation amongst his teammates and coaches at Louisiana. "Those moments make you feel pretty good," Mitchell said. "It means that the coaches trust you with the ball when it is crunch time. It makes you feel like you are a playmaker and someone the team can count on when things get tough."

PERSONAL

- Attended Erath (LA) HS where he recorded 1,903 rushing yds. and 28 TDs his senior season. Finished his high school career with 457 carries for 4,045 yds. and 50 TDs in 3 seasons.
- · Majored in general studies at Louisiana.
- · Son of Milton and Penny Mitchell.
- Born Elijah Mitchell (5/2/98) in Erath, LA.

MITCHELL'S TRANSACTIONS

Originally a 6th-round (194th overall) draft choice by SF in 2021.



ROOKIE FREE AGENTS



ALFREDO GUTIERREZ

OL

6-9 × 332

TECNOLÓGICO DE Monterrey

Grew up playing youth football in Mexico before moving to the U.S. Upon graduating high school, he enrolled in junior college before returning home to Mexico and joining Tec de Monterrey on a full athletic scholarship. Graduated from Tecnológico de Monterrey, where he won a National Championship in 2019. Joins the 49ers as part of the NFL's International Player Pathway program, will be on the roster until the end of training camp, where he is eligible for an international player practice squad exemption, granting the 49ers an extra practice squad member that is ineligible to be activated during the 2021 season. Born 12/29/95 in Tijuana, Mexico.



Appeared in 50 games (7 starts) during his 6 years at Ohio State (2015-20) and registered 84 tackles, 9 TFLs, 3 FRs, 2 INTs and 1 FF. In 2020, appeared in 6 games (4 starts) and tallied 33 tackles, 5 TFLs, 3 FRs, 1 FF and 1 INT after being granted a 6th year of eligibility. As a junior, saw action in 12 games (3 starts) and recorded 13 tackles, 3 TFLs and 1 INT. In 2018, appeared in 12 games and notched 20 tackles and 1 TFL. As a redshirt freshman, saw action in 14 games and registered 14 tackles after appearing in 3 games and finishing with 4 tackles the year prior in 2016. Redshirted in 2015. Attended St. Xavier (Cincinnati, OH) HS where he finished with 71 tackles and 5.0 sacks as a senior. Born 3/25/97 in Cincinnati, OH.



O の JOSH O の PEDERSON

6-5 × 235

LOUISIANA MONROE

Appeared in 44 games (33 starts) during his 5-year career at Louisiana Monroe (2016-20) and registered 99 recepts. for 1,191 yds. and 11 TDs. In 2020, started all 10 games and tallied 32 recepts. for 367 yds. As a junior, earned First-Team All-Sun Belt honors. Started all 12 games and recorded 43 recepts. for 567 yds. and 9 TDs. In 2018, appeared in 11 games (5 starts) and notched 12 recepts. for 121 yds. and 2 TDs. As a redshirt freshman, saw action in 11 games (6 starts) and registered 12 recepts. for 136 yds. Redshirted in 2016. Attended Blue Valley North (Overland Park, KS) HS where he had 73 career receptions for 1,102 yards and 16 touchdowns in 2 seasons. Born 9/22/97 in Green Bay, WI.







50 ELIJAH SULLIVAN

LB

6-0 × 215

KANSAS STATE

Appeared in 48 games (24 starts) during his 6 years at Kansas State (2015-20) and registered 144 tackles, 7.5 TFLs, 6 PDs, 2.0 sacks, 2 INTs, 2 FFs and 1 FR. In 2020, started all 8 games in which he appeared and tallied 40 tackles, 1.5 TFLs, 1 INT and 1 PD after being granted a 6th year of eligibility and earned Honorable Mention All-Big 12 honors. As a junior, started all 13 games and recorded 65 tackles, 5.0 TFLs, 5 PDs, 1.0 sack and 1 INT. In 2018, appeared in 3 games (1 start) and notched 7 tackles before being granted a medical redshirt. As a sophomore, saw action in 13 games (2 starts) and registered 28 tackles, 2 FFs, 1 FR, 1.0 TFL and 1.0 sack. In 2016, appeared in 11 games and finished with 4 tackles. Redshirted in 2015. Attended Tucker (GA) HS where he helped lead the Tigers to a 10-3 record and an appearance in the state playoffs. Born 5/13/97 in Tucker, GA.



AUSTIN WATKINS JR.

WR.

6-9 × 332

LABAMA AT Birmingham

Appeared in 25 games (17 starts) in 3 years at the University of Alabama at Birmingham (2018-20) and registered 98 recepts. for 1,642 yds. and 9 TDs. He transferred to UAB from Dodge City (KS) Community College (2016-17) where he made 19 starts and added 62 recepts. for 706 yds. and 5 TDs. In 2020, earned First-Team All-Conference USA honors as he started all 7 games in which he appeared in and tallied 34 recepts. for 468 yds. and 3 TDs. As a junior, earned Second-Team All-Conference USA honors. Saw action in 14 games (10 starts) and recorded 57 recepts. for 1,092 yds. and 6 TDs, becoming just 1 of 3 players in school history to register 1,000-ormore rec. yds in a single. In 2018, appeared in 4 games and notched 7 recepts. for 82 yds. and was granted a redshirt season. In 2017 at Dodge City CC, made 9 starts and registered 24 recepts. for 330 yds. and 4 TDs. As a freshman in 2016, started all 10 games in which he appeared and finished with 38 recepts. for 376 yds. and 1 TD. Attended North Fort Myers (FL) HS. Born 2/16/98 in Fort Myers, FL.

1 1 0

50+ 2/4 0/0 2/4

5/8

60 **60**



2020 SAN FRANCISCO 49ERS REGULAR SEASON STATISTICS

Date 9/13	W/L L			core 0–24		Oppo Arizo	onent na		Rushing J. Wilson Jr.	No 126		Yds 600	Avg 4.8		Long 34
9/20 9/27	W		30	1–13 6–9		at Ne	ew York Joe ew York G		R. Mostert J. McKinnon J. Hasty	104 81 39		521 319 148	5.0 3.9 3.8		80t 55 20
10/4 10/11 10/18	L L W		1	0–25 7–43 4–16		Mian		ama	B. Aiyuk K. Juszczyk	6 17		77 64	12.8 3.8		38t 10
10/25	W		3	3–6 7–37		at Ne	Angeles R w Englar		T. Coleman C. Beathard	28 6		53 28	1.9 4.7		12 17
11/1 11/5	L L		1	7–34		at Se Greei	n Bay	_	D. Samuel J. Garoppolo	8 10		26 25	3.3 2.5		10
11/15 11/29	Ņ.		2	3–27 3–20		at Lo	ew Orlean s Angeles		G. Kittle N. Mullens	2		17 8	8.5 0.9		9 9 7
12/7 12/13	Ļ		1:	4–34 5–23			nington		A. Walter 49ers	437		3 1,889	3.0 4.3		3 80t
12/20 12/26	Ņ.		2	3–41 0–12		at Da at Ari	izona		Opponents Receiving	430 No		1,703 Yds	4.0		61
1/3 Team Statistics	L S		۷.	3–26	49ers	Seatt		onents	B. Aiyuk K. Bourne	60 49		748 667	Avg 12.5 13.6		Long 49 49t
Total First Dow Rushing	/ns				350 101			311 102	G. Kittle D. Samuel	48		634 391	13.2 11.8		44t
Passing Penalty					217 32			176 33	J. McKinnon J. Reed	33 33 26		253 231	7.7 8.9		35 26 26 47
3rd Down: 3rd Down I		tt			7/197 39.1%			71/200 35.5%	R. James R. Dwelley	23 19		394 245	17.1 12.9		47 36
4th Down: 4th Down F	Made/At	t			6/15 40.0%			13/20 65.0%	K. Juszczyk R. Mostert	19 16		202 156	10.6 9.8		41 76t
Possession Ave	g.				31:23 5,922			28:37 5,030	J. Wilson Jr. T. Taylor	13 10		133	10.2 8.6		21t 29
Avg. Per Ga Total Plays	ame				370.1 1,046			314.4 997	J. Hasty R. Cracraft	7		33 41	4.7 6.8		16 12
Avg. Per Pl Net Yards Rush	ay				5.7 1,889			5.0 1,703	T. Coleman C. Woerner	4		34 36	8.5 12.0		18 18
Avg. Per Ga Total Rush	ame				118.1 437			106.4 430	A. Walter M. Sanu	1		27 9	27.0 9.0		27 9
Net Yards Pass Avg. Per Ga	sing				4,033 252.1			3,327 207.9	49ers Opponents	371 341		4,320 3,526	11.6 10.3		76t 70
Sacked/Yaı Gross Yard:	rds Lost s				9/287 4,320			30/199 3,526	Interceptions J. Taylor	No 2		Yds 8	Avg 4.0		Long 8
Attempts/C Completion	ı Pct.	ons			0/371 55.1%		5	37/341 63.5%	F. Warner J. Verrett	2 2 2		3 0	1.5 0.0		3 0
Had Interce Punts/Average	·			6	17 7/46.2		6	12 69/48.5	E. Moseley J. Kinlaw	1		51 27	51.0 27.0		51 27t
Net Punting Av Penalties/Yard	Š				41.6 5/731			43.8 79/709	R. Sherman J. Tartt	1		18 16	18.0 16.0		18 16
Fumbles/Ball L Touchdowns	LOST				20/14 45			22/8 42	A. Witherspoon A. Al–Shaair	1		0	0.0 0.0		0
Rushing Passing Returns					19 25 1			12 25 5	49ers Opponents	12 17		123 293	10.3 17.2	TD	51 76t
Score By Perio	ds	Q1		Q2	Q3	Q4	OŢ	Pts	Punting M. Wishnowsky 49ers	No 66 67	3,093 3,093	Avg 46.9 46.2	Net 41.6 41.6	TB 6	25 25
49ers Opponents		89 68		84 11	77 83	126 128	0 0	376 390	Opponents	69	3,349	48.5	43.8	6 5	25 23
Scoring	TD	Ru	Pa	Rt	PAT	FG	2Pt	Pts	Punt Returns T. Taylor		Ret 9	FC 14	Yds 112	Avg 12.4	١
R. Gould J. Wilson Jr.	0 10	0 7	0 3	0	36/38	19/23 0/0	0	93 60	R. James R. Cracraft		6 5	6 2	34 40	5.7 8.0	
B. Aiyuk K. Juszczyk	7 6	2 2	5 4	0	0/0 0/0	0/0 0/0	0 0	42 36	B. Aiyuk D. Pettis <u>K. Webster</u>		5 2 2	2 2 2 0	26 14 0	13.0 7.0 0.0	
J. McKinnon J. Reed	6 4	5 0	1 4	0 0	0/0 0/0	0/0 0/0	0 0	36 24	49ers Opponents		25 23	26 28	226 183	9.0 8.0	
R. Mostert K. Bourne	3 2	2 0	1 2	0 0	0/0 0/0	0/0 0/0	0 1	18 14	Kickoff Returns	No		Yds	Avq	0.0	Long
G. Kittle T. Vizcaino	2 0	0	2	0	0/0 2/2	0/0 3/3	0	12 11	J. McKinnon A. Walter	12 5		239	19.9 18.6		21 20 20 20 20
D. Samuel J. Hasty	1	0 1	1 0	0	0/0 0/0	0/0 0/0	0	6 6	R. James J. Hasty	4		93 73 57	18.3 19.0		21 21
J. Kinlaw R. Dwellev	i 1	0	0	1 0	0/0 0/0	0/0 0/0	0 0	6 6	K. White R. Dwelley	1		20 20	20.0 20.0		20 20
R. James	1	0	1	0	0/0	0/0	0	6	D. Pettis 49ers	1 27		18 520	18.0 19.3		34
49ers Opponents	45 42	19 12	25 25	1 5	38/40 37/40	22/26 33/37	1	376 390	Opponents	32		795	24.8		75 40 40
2–Pt. Converst	tions: 49	ers 1/4	4, Opp	onen	ts 1/2				Field Goals R. Gould	1–19 0/ 0		20–29 3/3	30–39 5/ 6		40–49 9/ 10
Sacks: 49ers: K. Hyder	Jr. 8.5	A. Arm	stead	3.5. Г	. Jones	3.0, D. Jni	rdan 3.0	J. Willis	T. Vizcaino 49ers	0/ 0 0/ 0		0/ 0 3/ 3	2/ 2 7/ 8		1/ 1 10/ 11
2.5, K. Williams	2.0, J. K	inlaw 1	.5, K.	Alexa	nder 1.0,	K. Givens	1.0, D. G	reenlaw	Opponents	1/1		7/7	6/6		14/ 15

49ers: K. Hyder Jr. 8.5, A. Armstead 3.5, D. Jones 3.0, D. Jordan 3.0, J. Willis 2.5, K. Williams 2.0, J. Kinlaw 1.5, K. Alexander 1.0, K. Givens 1.0, D. Greenlaw 1.0, D. Johnson 1.0, J. Taylor 1.0, F. Warner 1.0 Total: 30.0 Opponents: 39.0

Fumbles Lost: N. Mullens 4, C. Beathard 3, R. James 2, J. Wilson Jr. 2, R. Mostert 1, D. Pettis 1, K. Webster 1 Total: 14

Opponent Fumble Recoveries: M. Harris 2, F. Warner 2, K. Givens 1, K. Hyder Jr. 1, D. Jordan 1, T. Moore 1 Total: 8

Passing	Att	Cmp	Yds	Cmp%	Yds/Att	TD	
N. Mullens	326	211	2,437	64.7%	7.5	12	
J. Garoppolo	140	94	1,096	67.1%	7.8	7	
C. Beathard	104	66	787	63.5%	7.6	6	
49ers	570	371	4,320	65.1%	7.6	25	
Opponents	537	341	3,526	63.5%	6.6	25	

Gould: (52G, 24G) (46G) (52G, 32G, 55N, 26G) () (37G) (49G) (41G, 32G) () (22G) (32G, 40G) (50N, 46G,
44G, 42G) (45G) () (41G, 31G) (41N, 37N) ()
Vizocino: (((((((((((((((((((

43G) (36G, 30G)

)	10%	Int	Int%	Long	Sack/Lost	Katıng
2	3.7%	12	3.7%	49	19/139	84.1
7	5.0%	5	3.6%	76t	11/77	92.4
3	5.8%	0	0.0%	49t	9/71	105.7
5	4.4%	17	3.0%	76t	39/287	90.1
5	4.7%	12	2.2%	70	30/199	88.6



2020 DEFENSIVE & SPECIAL TEAMS STATISTICS

DEFENSIVE STATISTICS												
PLAYER	Total	TACKLES Solo	Ast	For Loss	Quarterback Sacks	INT	PD	FF	FR			
F. Warner	125	79	46	5	1.0	2	6	1	2			
D. Greenlaw	83	59	24	7	1.0	0	1	0	0			
J. Ward	71	43	28	0	0.0	0	4	2	0			
J. Verrett	60	50	10	2	0.0	2	7	0	0			
K. Hyder Jr.	49	30	19	10	8.5	0	0	0	1			
A. Armstead	49	29	20	6	3.5	0	3	0	<u></u>			
T. Moore	49	34	15	1	0.0	0	1	1	1			
E. Moseley	47	34	13	0	0.0	1	9	Ö	0			
A. Al–Shaair	34	21	13	1	0.0	1	2	1	0			
J. Kinlaw	33	15	18	3	1.5	1	4	0	0			
K. Alexander	30	22	8	3	1.0	0	<u>.</u>	1	0			
M. Harris	29	23	6	0	0.0	0	3	2	<u>Ť</u>			
J. Tartt	28	19	9	1	0.0	1	4	0	0			
J. Taylor	22	20	2	2	1.0	2	3	0	0			
K. Williams	22	17	5	5	2.0	0	4	1	0			
D. Jones	20	14	6	7	3.0	0	1	0	0			
K. Givens	19	14	5	5	1.0	0	1	0	1			
A. Witherspoon	19	16	3	1	0.0	1	4	0	0			
D. Johnson	19	14	5	1	1.0	0	3	0	0			
R. Sherman	18	16	2	1	0.0	1	1	0	0			
D. Jordan	17	11	6	3	3.0	0	1	1	1			
J. Willis	13	7	6	2	2.5	0	0	0	0			
K. Street	11	5	6	1	0.0	0	0	0	0			
N. Bosa	6	3	3	0	0.0	0	0	1	0			
A. Barrett	5	0	5	0	0.0	0	0	0	0			
D. Flannigan-Fowles	3 4	3	1	0	0.0	0	0	0	0			
D. Daniels	4	2	2	0	0.0	0	0	0	0			
D. Ford	3	1	2	0	0.0	0	0	0	0			
B. Allen	3	3	0	0	0.0	0	0	0	0			
S. Thomas	2	0	2	0	0.0	0	0	0	0			
J. Walker	2	2	0	0	0.0	0	0	0	0			
TOTALS	896	606	290	67	30.0	12	62	11	7			
				ovo fo								

	<u>Specia</u>	L IEAMS			
PLAYER	Tot	Solo	Ast	FF	FR
M. Harris	9	7	2	0	1
D. Johnson	8	6	2	0	0
J. Walker	6	5	1	0	0
T. Moore	5	4	1	0	0
D. Flannigan-Fowles	5	5	0	0	0
K. Webster	4	4	0	1	0
D. Greenlaw	4	3	1	0	0
M. Wishnowsky	4	3	1	0	0
J. Cyprien	3	2	1	1	0
R. Dwelley	3	2	1	0	0
A. Witherspoon	3	11	2	0	0
R. Cracraft	3	2	1	0	0
C. Woerner	3	2	1	0	0
J. Tartt	2	2	0	0	0
J. Ward	2	2	0	0	0
J. Hasty	2	2	0	0	0
A. Al-Shaair	2	1	11	0	0
T. Pepper	2	2	00	0	0
M. Nzeocha	2	11	11	0	0
M. Cole	2	2	0	0	0
A. Armstead		1	0	0	0
R. James		0	1	0	0
J. Mayden	1	11	0	0	0
K. Nacua			0	0	0
T. Coleman	1	1	0	0	0
TOTALS	79	62	17	2	1
8	LOCKE	D PATs (1)			

D. Jordan (1) - blocked S. Sloman's PAT vs. LAR

SACKS [30.0]

K. Hyder Jr. (8.5) - 1.0 vs. Arz., 1.0 at NYG, 0.5 vs. Phi., 1.0 vs. Mia., 1.0 at Sea., 1.0 at NO, 2.0 at LAR, 1.0 at Arz.

A. Armstead (3.5) - 1.0 at NYJ, 0.5 vs. Phi., 2.0 at Dal.

D. Jones (3.0) - 1.0 vs. Arz., 1.0 vs. Phi., 1.0 at Arz.

D. Jordan (3.0) - 1.0 at NYG, 1.0 vs. Buf., 1.0 vs. Was.

J. Willis (2.5) – 1.0 vs. GB, 0.5 at NO, 1.0 vs. Was.

K. Williams (2.0) - 1.0 at Sea., 1.0 at Arz.

J. Kinlaw (1.5) – 1.5 at NO

K. Alexander (1.0) - 1.0 vs. Mia.

K. Givens (1.0) – 1.0 at NE **D. Greenlaw (1.0)** – 1.0 at NE

D. Johnson (1.0) – 1.0 vs. Sea.

J. Taylor (1.0) – 1.0 vs. Phi.

F. Warner (1.0) - 1.0 vs. Sea.

INTERCEPTIONS [12]

J. Taylor (2) - 2-8 at NE

J. Verrett (2) – 1–0 vs. LAR, 1–0 vs. Was.

F. Warner (2) – 1–0 at NYG, 1–3 at NE A. Al–Shaair (1) – 1–0 vs. Phi.

J. Kinlaw (1) - 1-27t at LAR

E. Moseley (1) -1-51 at NE

R. Sherman (1) -1-18 at LAR

J. Tartt (1) -1-16 vs. Arz. A. Witherspoon (1) - 1-0 at Arz.

TOUCHDOWNS (1)

J. Kinlaw (1) - 27-yd. INT return at LAR

SINGLE-GAME BESTS

Tackles: 15 by Emmanuel Moseley vs. Arz.

Tackles For Loss: 2, five times, last by Arik Armstead & K'Waun Williams at Arz.

Sacks: 2.0, two times, last by Arik Armstead at Dal.

Interceptions: 2 by Jamar Taylor at NE
Passes Defensed: 3, two times, last by Fred Warner at Arz. Forced Fumbles: 2, two times, last by Jimmie Ward at LAR Fumble Recoveries: 1, five times, last by Fred Warner at Arz. Special Teams Tackles: 3, two times, last by Marcell Harris at Dal.



2020 SAN FRANCISCO 49ERS PARTICIPATION CHART

PLAYER	ARZ 9–13	at NYJ 9-20	at NYG 9–27 WR	PHI 10-4	MIA 10-11 WR	LAR 10–18	at NE 10-25 WR	at SEA	GB 11-5	at NO 11-15	at LAR 11–29	BUF 12-7	WAS 12-13	at DAL 12–20 WR	at ARZ 12–26	SEA 1.–3 (iP G	Ş DNP 1,	æ A
PLAYER Alyuk, Brandon Al-Shaair, Azeez Alexander, Kwon Allen, Brian Alonso, Kiko Angulo, Christian Ansah, Ezekiel* Armstead, Arik Austin, Javon Barrett, Alex Beathard, C. J. Benjamin, Travis^ Benjamin, Bonn Cole Matt Coleman, Evin Coleman, Evin Compton, Ion Comvay, Cody Cracraft, River Cyprien, Johnathan Danjels, Darrion Dwelley, Ross dwards, Chris Finke, Chris Elannigan—Fowles, Demetrius Ford, Dee*	MII I Pa	χVK	WILL	SAM WILL	P	Γ,	SAIVI	ľ	SAM SAM	WΚ	RC	В	WK P	WR NB	SAM NR NR	IA 7	2 † 5 ;	S DNP 1	5
Alonso, Kiko Angulo, Christian Ansah, Ezekiel*	SE DE	WILL PS PS VR VR PE		PS NR PS	WILL RCB RDE RDE	SS NR R.	S VIR DE		NR PUP NR IB	NR PUP NR IR	NR NR NR R	SER SER	NR NR IR IR	SERVICE OF THE PROPERTY OF THE		IK .		} 8	j D
Armstead, Arik Austin, Tavon Barrett, Alex Beathard, C. J	IR NR	Ŋ̈́R	DE PS DNP	DE S	b	DE R	R	NR PS	DE NR DNP ONP PUP NR	DE NR S	IR . DE NR DNP	LDE DR DSDP DSDP DR DR DR	DE NR DNP	DE NB S	DE DR OB	b	6 1 0 (} 0 () 0 5
Benjamin, Travis^ Bergstrom, Tony Blair,III, Bonald&	ÖO NR PUP	OO NR PUP NR_	ÖÖ' NR PUP NR	OO NR PUP NR	OO NR NR NR R	OO NR PUP NR	A OO NR PUP NR	ÖO PÜP	BNP FUP	OO PUP NR	DNP OO DNP PUP NR R	ÖÖ' PÜP	DNP 00 EUP	go gup	OB OO EUP	OB OO EUP	Ö (} 0	ქ ე
Boddy—Cainoun, Briean Bosa, Nick* Bourne, Kendrick Brendel, JakeA	RDE WR	Rise WR	עו		NK P OO	R	ľκ		NR RC QO	NR B QO	NK IR QO	NK B QO	R QO	FUP PS IR QO	FUP PS IR QO	PUP PS IR WR 1] [5] [6]		Ŋ Ŋ
Brunskill, Daniel Coatney, Josiah Cole, Matta	OR PROGRESO OR NEW OR N	RDE WR OO RR NR OO	WR OO RG NR NR OO	RG NR NB	BĞ PS NB	BĞ PS NB		OOG RNR NOO BB	PS NR QO		PS NB QO	PS NB OO PO	PS NR QO	PS NB 00	65 PS 80	Þ	j6 1 1 (1 (6 0 0	ქ 1
Coleman, Shon^ Coleman, Jevin Compton, Jom Conway, Cody	Ь	Р	IŖ.	ROGERO ANNON	OGOROLA CORONO OGOROLA CORONO OGOROL	OGWEORAWWY OGWEORAWWYA	OO IR Ps	OO BB NR	OA R WR WR	PS NO OA GR	OO AA NR BR	90 RG NR	OO IR NR	go R NR	00 IR NR	00 NR	0 <u>1</u> 7 ?		360
Cracraft, River Cyprien, Johnathan Daniels, Darrion	NR SSSS SSSS			25 25 25	PS PS PS	PS A	es es	Ь	WR Es	Þ	<u> </u> R	P R PS	R	P	NR B	NR	ğ :		j I
DWelley, Koss Edwards, Chris Finke, Chris Flangigan, Fowles, Demetrius	NR R	NR NR	NR NR	NR NR	NB NR	NR NR	NR NR	ES TE NR PS	ES NR NR	PST-RSAR-RS	TE IA NR	RS FS PSR NR	TE PS NR	NR PS PS PS NR NR	PS NR	PS NR Will 1	IБ 9 О 0 О 9) D
Ford, Dee* Gaffney, Tyler Garland, Ben*	NR IA	NR C	NR C	IR NR C	IR NR C	R NR C	R NR IR	R VR R QB	R NR IB		R NR B B	R NR IB	R NR B	R NR B	RS THE	PS E	1' (0 (5 ;		5 1
Garoppolo, Jimmy* Givens, Kevin Gould, Robbie# Grasu, Hroniss#	QB C	ÖB B B	A P P	ja B DNP	ÖB DNP	ÖB B B	IR QB C	þ	IK P DNIP	IR P DNP	ËDT	IK P P	XP A	R D A	b	RAC BC	63 (5 (5
rinke, Ciris Finnigan – Fowles, Demetrius Ford, Dee Garfiney, Tyler Garland, Ben* Garoppolo, Jimmy* Garoppolo, Jimmy* Guld, Robbie# Grasu, Hroniss# Greenlaw, Dre Griffith, Jonas Fall, Daeshon Farrell, Chase Farris, Marcell Fasty, Jamycal* Felm, Janye Felm, Jamycal* Felm, Jonie Ford, Jr., Willie Folia, Colin Folia, Jalen*	P SERVICE SERV	SAM NR PS IR		ARR SUS R	NR SUS SS	WILL NR SUS PS	WILL SES SES SES	WILL PSR SPSS SPSS SPSS SPSS SPSS SPSS SPS	DNP WILL NR SUS PS	DNP WILL PS NB	WILL NB	WILL NR S	Will PS NB	WILL ES ES	WILL SSS SSS SSS SSS SSS SSS SSS SSS SSS	4555555	Ĭ3 1 0 (0 (3
Harrell, Chase Harris Jr., Tim Harris, Marcell Hasty JaMycal*	PS PS		b	SUS IR B	SUS BS	SUS BS	SUS IR SS	SUS SS SS	SUS BS	NR NS SAM	SHOW B	Р		SSSS R	SS IR	PS PS	0 2 16 8) }
Heiny, Daniel Henry Jr., Willie Hokit, Josh	SHESK		SE S	AR NR NR	AR NR NR	NR NR NR	SS VR VR	SSSS NR	PS PS NR	S S NR	RC SS NR	R.R.SSSSR		NR NR NR	NR NR NR	NR SS	5 (0 (3 0
	R	Ŗ	₿DE	βÞΕ	RDE	BDE BDE	BDE	KDE	NR BDE WR	NK BDE WR B	NK BDE WR B	NK RDE WR	BDE	NK RDE WR B	NK RDE WR	B.	0 (6 1	} 0 0 4 0 0	j p
Jennings, Jauan* Johnson, Dontae Johnson, Josh	BS NB-	R S NR_	BS NB BDT	RCB NR BDT	PS A NR BDT	PS A NB RDT	SS NR BDT	jr NB Bot	B NB BDT	BDT	R' PS BC	NB	R NB SS ADT	PS DT	β°'' ββτ	PS_	0 (14 0 () ()) ()	<u>)</u> 0
James, Richie y ennings, Jauan* Jonnson, Jontae Jonnson, Josh Jordan, Dion Jordan, Dion Juszczyk, Kyle Kaser, Diew Jordan, Dion Juszczyk, Kyle Kaser, Diew Jordan Kyden, Jordan J	NR BDT EB NR	JE T	EB NB LDT			Р	EB RD1	Р	Б		EB MB	DT FB	₽ E	LDI FB NR RDT		BB 1	4 1 6 1 0 (4 0 1 5 0 1	} }
Kinlaw, Javon Kitle, George Matthews, Jorgan	P. TE NR PS RT	ARST	IA		BRET TEREST	ERROT TERROST	R NR LDT TE NR	FB NR T TE NR ST TE NR ST TE NR ST	NR DT R NB	FB VR DT R VR	FRANCE TO SECTION OF THE SECTION OF	BREAK RET	R NR DT NR					2 0 1	2 2 0
Wayden, Jared WcGlinchey, Mike WcKinnon, Jerick WcKivitz, Colfon	BT DNP	BI	ST RB RB	RT BB	BT B	BT	BT	RT D	NR ST RB	BT BB	BL BL	Ь	NR R BT BG	NR RT BC	R BT B	R BT 1	1 1 1 1 1 1 1 1 1 1 1 1 1 1 1 1 1 1 1	0 0 0 4 0 0	ე ე
Moore, Tarvarius Moseley, Emmanuel Mostert, Raheem*		CB RB NR	RCB	A A	A NR	BCB BB EXP	ES RCB	RCB PS	RCB	SS RCB IB	RG SS BB	SS AB QB QB	RGS ABS QB QB	BC SS RB	S R NR		8		1 4 2
Motley, Parnell Mullens, Nick* Nacua, Kai Neary, Aaron	RCB NR ONP NR NR	NR NR	NR OB NR	OB NE		DNP NB	DNP	§ W	OB NE	PS OB NE	BBS OB PS WH	QB NB	QB NB	RB NR QB PS	R P PS	NR NR NB	0 1 5 1		} 8
Nelsdn, Kyle Nzeocha, Mark Pepper, laybor#	Б	NR	P NR	NR IR E	NR IR Pa	NR IR Pa	R P	NR IR E	NR IR Pun	NK R	NK R	NK R	R	NK P	NK P	NR RC 1	35 (150) 1250		ე ე ე
Poindexter Shawn* Beed, Jordan Beynolds, Ross	NR WR NR B	ŊR	NR NR PUP	NR R NR	VIR P NB	Vik Nik	VIR VIR VIR	NR R NR	NR NR	NR NR PUP	NR PS NR	NR PS TE NR PUP	NR PS NR	NR R NR PUP	NR R NR	DNP 1 DNP 1 DNP DNP	0 (0 ()	ð
Neary, Aaron Nelson, Kyle Nzeocha, Mark Pepper, laybor# Pettis, Dartie Poindexter, Shawn* Reed, Jordan Reynolds, Ross Richburg, Weston& Rosen, Josh Samuel, Deebo Sanu, Monamed Shelman, Richard Shelman, Richard Shelman, Richard Shelman, Richard Shelman, Richard Shelman, Richard	R PUP NR R	NR PUP NR IR	PUP NR R	NR PUP NR B				VR VR VR		ŊR	NRP NR NR NR NR CB NR	ŊК	NR PUP NR WR	PUP NR NR	NR PUP DNP Ab		0 (0 (ე ე გ
Shepley, Richard Sherman, Richard Shuler, Adam	NR PS CB NR	PS IR NR	ēs R NR	PS R NR	PS PS	PS PS	PS PS	(IR PS R VIR VIR	PS IR NR	KR PS R NR	PS LCB NR	NR PS CB NR	DNP CB NR	LCB NR BG			3 1 5 0	}	<u>2</u>
Street, Kentavius Sweet, William		Ь	К	Б	B NB	Ь	5 NR	В NR	NR SS NR	NR NR NR	NR	NR NR	Б	BG NR	NB FGT NR	RBT -	6 9 1	}) Q
Taumoepeau, Charlie Taylor, Jamar* Taylor, Jullian	ASSSER PUP	SSS SSS PUP	PS SS NR PUP	NR SS PS PUP	NR SS NR NB PUP	NR SS NB PUP	NR PUP	NR PUP	ÑR NR WR	NR NR	NB NB NB NB	NR R NR	NR RR NR RR	NR NR NR		NR R NR			ģ 0
Taylor, Trent# Thomas, Solomon* Thompson, Chris*		LDT IR	B	B	Р	Ρ	R R G BR	R R C CB NR	IŘ –	R	R R	B	IA IR IR	B	IŘ.	lk'		5 0	5
Verrett, Jason Vizcaino, Tristan Walker, Joe	AN NB PS	GARSK MRS	i'G B NR	G CB NR	RRGCB SSSSSSSSSSSSSSSSSSSSSSSSSSSSSSSSSSSS	REGENERAL SECTION OF THE SECTION OF		NR P	IK ICB NR	TG TCB NR	R R G R VR	RCB NR	RCB NR	rG SIR	G CB SR	BCB 1	ל לו		300
Tartt, Jaquiski* Laumoepeau, Charlie Layor, Jamar* Layor, Julian Layor, Trent# Lhomas, Solomon* Lhompson, Chris* Lompson, Chris* Lompson, Chris* Lompson, Laken Verrett, Jason Vizcaino, Iristan Walker, Joe Water, Austin Ward, Jimmie Warner, Fred Webster, Ken* White, Keyin Williams, Isajah	DEGAROSENIES	MIKE	es Mike	PS FS MIKE	PS FS MIKE	PS FS WIKE	PS MIKE	ES MIKE	ES MIKE	Es Mike	ES MIKE	A Sike	A FS Mike	BC MIKE	RC Vike	ES Mike)) 1
White, Kevin Williams, Isaiah Williams, K'Waun	PS NB NB	ÞS NR	PS NR NB	PS NR P-	Б	5 NR IB.	PS NR IB	SS STR	NR Pa	PS NR A	PS NR A	SS NR A	NR A	DNP NB	PS PS P-	DNP A	3 (0 (8 4) 0 5
Williams, Sajah Wijiams, K. Waun Wijiams, Trent* Wills, Jordan* Wilson Jr., Jeff Wishnowsky, Mitch Witherspoon, Ahkello Woernet, Charlie	NR B	NR B	NR B	NR B	NR B NR	NR AR	NR BB	LT IR	BC R	F R	BC T	LT P P	[T 	T 	LT BB	BB 3	[4 1 7 9 [6 1	4 0 (3 0 ()]
Witherspoon, Ahkello Woerner, Charlie	Þ	БСВ	Ā	Ā	þ Þ	<u> </u>	<u> </u>	B	ξ _A	A	A	<u> </u>	Þ	ECB	ECB RC	CB :	4 6	8 8	5

Position = Starter, P = Played, DNP = Did Not Play, IA = Inactive, IR = Injured Reserve, PUP = Physically Unable to Perform, PS = Practice Squad, PS-INJ = Practice Squad, Injured, NFI = Non-Football Injury, SUS = Suspended, EXP = Roster Exemption, OO = Reserve/Opt-Out, RC = Reserve/COVID-19, BYE = Week 11, NR = Not on Roster.



2020 SAN FRANCISCO 49ERS GAME-BY-GAME STARTERS

	OFFENSE											
Орр	WR	LT	LG	C	RG	RT	TE	WR	FB	RB	QB	Other
ARZ	Pettis	T. Williams	Tomlinson	Grasu	Brunski		ney Kittle	Bourne	Juszczyk	Mostert	Garoppolo	
at NYJ	Aiyuk	T. Williams	Tomlinson	Garland	Brunski		,	ley Bourne	,	Mostert	Garoppolo	
at NYG	Aiyuk	T. Williams	Tomlinson	Garland	Brunski			ley Bourne		McKinnon		
PHI	Aiyuk	T. Williams	Tomlinson	Garland	Brunski		,			McKinnon		
MIA		T. Williams	Tomlinson	Garland	Brunski					Mostert	Garoppolo	
LAR		T. Williams	Tomlinson	Garland	Brunski		,	,	,	Mostert	Garoppolo	
at NE		T. Williams	Tomlinson	Grasu	Brunski			•			Garoppolo	D II (TE)
at SEA	Aiyuk	T. Williams	Tomlinson	Grasu	Brunski					Coleman	Garoppolo	Dwelley (TE)
GB		Skule	Tomlinson	Brunskil				ley James		McKinnon		Cracraft (WR)
at NO at LAR	Aiyuk Samuel	T. Williams T. Williams	Tomlinson Tomlinson		I Compto I McKivitz			ley James		McKinnon	Mullens	
BUF		T. Williams	Tomlinson		l Compto			ley James	,	Mostert Mostert	Mullens	Pood (TE)
WAS		T. Williams	Tomlinson		l McKivitz			ley Aiyuk		Mostert	Mullens	Reed (TE)
at DAL	Aiyuk	T. Williams	Tomlinson	Brunskil		McGlinch		ley James		Mostert	Mullens	
at ARZ	Aiyuk	T. Williams	Tomlinson			McGlinch			,		Beathard	
SEA	James	Skule	Tomlinson	Brunskil							Beathard	
						NE	ENSE					
Opp	LDE	LDT			SAM		NILL .	LCB	RCB	SS	FS	Other
ARZ	Armstead			Bosa			Alexander	Sherman	Moseley	Tartt	Ward	K. Williams (NB)
at NYJ	Armstead				Greenlaw		Alexander	Moseley	Witherspoor		Ward	IZ MEHER (NID)
at NYG	Armstead			Hyder Jr.	V Chooir		Alexander	Verrett	Moseley	Tartt	Ward Ward	K. Williams (NB)
PHI MIA	Armstead Armstead			Hyder Jr. <i>I</i> Hyder Jr.	AI—SHAAII		Alexander Alexander	Verrett Verrett	Johnson Allen	Tartt Tartt	Ward	In Toylor (MD)
LAR	Armstead			Hyder Jr. Hyder Jr.			Greenlaw	Verrett	Moseley	Tartt	Ward	Ja. Taylor (NB) Ja. Taylor (NB)
at NE	Armstead			Hyder Jr. <i>A</i>	\I_Shaair		Greenlaw	Verrett	Moseley	Harris	Moore	Ja. Taylor (ND)
at SEA	Armstead			Hyder Jr. 7	n-onaan		Greenlaw	Verrett	Moseley	Harris	Ward	K. Williams (NB)
GB	Armstead			Hyder Jr. <i>A</i>	\l_Shaair		Greenlaw	Verrett	Moseley	Tartt	Ward	it. Williams (IVD)
at NO	Armstead			Hyder Jr. 1			Greenlaw	Verrett	Moseley	Moore	Ward	
at LAR	Armstead			Hyder Jr.			Greenlaw	Sherman	Verrett	Moore	Ward	Ja. Taylor (NB)
BUF	Armstead			Hyder Jr.			Greenlaw	Sherman	Verrett	Moore	Ward	D. Johnson (NB)
WAS	Armstead			Hyder Jr.			Greenlaw	Sherman	Verrett	Moore	Ward	D. Johnson (NB)
at DAL	Armstead	l Jones	Kinlaw	Hyder Jr.		Warner 0	Greenlaw	Sherman	Witherspoor	Moore	Ward	K. Williams (NB)
at ARZ	Armstead	l Jones	Street	Hyder Jr. A	\l-Shaair	Warner (Greenlaw	Verrett	Witherspoor	Harris	Moore	

INACTIVES

Hyder Jr. Al-Shaair Warner Flannigan-Fowles Witherspoon Verrett

\mathbf{a}	 	

SEA

ARZ Beathard/Aiyuk/Verrett/Flannigan—Fowles/Garland/Street at NYJ Beathard/Verrett/Flannigan—Fowles/Ford/Compton/Kittle at NYG Garoppolo/Witherspoon/Mostert/Ford/Greenlaw/Compton/Kittle PHI Garoppolo/Witherspoon/Mostert/Moseley/Greenlaw/Compton/Helm

Street

MIA Mullens/Pettis/Johnson/Moseley/Compton/Helm

LAR Beathard/Pettis/Johnson/Wilson Jr./Alexander/Daniels/Compton

at NE Beathard/Pettis/Ward/Tartt/Motley/Alexander at SEA Beathard/James/Samuel/Tartt/Webster/Alexander GB Witherspoon/Coleman/Flannigan—Fowles

at NO Samuel/Witherspoon/K. Williams/Coleman/Flannigan-Fowles

at LAR Witherspoon/K. Williams/Coleman/Edwards/Flannigan-Fowles/Compton

BUF T. Taylor/K. Williams/Moseley/Walter

WAS T. Taylor/K. Williams/Moseley/Walter/Grasu/Jones

at DAL Samuel/Verrett/Grasu/Nzeocha

Armstead Jones

at ARZ Cole/Samuel/Ward/Sherman/Givens/Jordan/Kinlaw

SEA Aiyuk/Samuel/K. Williams/Sherman/Greenlaw/Givens/Kinlaw

Ward

Moore



2020 SAN FRANCISCO 49ERS TRANSACTIONS

- 1–1 Signed NT Earl Mitchell to a one—year deal.
 - Waived DB Antone Exum Jr.
 - Signed DL Jonathan Kongbo to a Reserve/Future contract.
- 1–2 Opened the practice window for LB Kwon Alexander.
- 1–3 Signed S Derrick Kindred to a Reserve/Future contract.
- 1–8 Signed S Chris Edwards to a Reserve/Future contract.
- 1–10 Activated LB Kwon Alexander to the active roster from the Injured Reserve List.
 - Placed DL Kentavius Street on the Injured Reserve List.
- 1–14 Signed OL Leonard Wester to a Reserve/Future contract.
- 1–22 Signed DL Willie Henry Jr. to a Reserve/Future contract.
- 2-4 Signed LB Joey Alfieri, OL Kofi Amichia, CB Jermaine Kelly, G Ross Reynolds, S Jacob Thieneman and WR Chris Thompson to two-year deals. Also signed CB Teez Tabor to a one-year deal.
- 2-5 Signed LB Demetrius Flannigan-Fowles and DL Ray Smith to twoyear deals.
- 2-7 Signed OL Jake Brendel to a one-year deal.
- 2–11 Signed DL Alex Barrett and OL Jaryd Jones–Smith to two-year deals.
- 2-12 Signed DL Ethan Westbrooks to a one-year deal.
- 2-14 Released DL Ethan Westbrooks.
- 3–5 Tendered one–year contracts to exclusive rights free agents OL Daniel Brunskill, TE Ross Dwelley, CB Emmanuel Moseley, QB Nick Mullens and RB Jeff Wilson Jr.
 - Exercised the 2020 contract options for FB Kyle Juszczyk and CB K'Waun Williams.
- 3–16 Signed DL Arik Armstead to a five—year contract extension through the 2024 season.
- 3-17 Tendered one-year contracts to restricted free agents WR Kendrick Bourne and RB Matt Breida.
- 3-18 Traded DL DeForest Buckner to the Indianapolis Colts in exchange for the Colts 2020 first-round (13th overall) draft choice.
- 3-20 Exclusive rights free agent OL Daniel Brunskill signed his one-year tender
- 3-23 Re-signed DL Ronald Blair III to a one-year deal.
- 3–24 Re-signed DB Jimmie Ward to a three-year deal, signed LB Joe Walker to a one-year deal and that exclusive rights free agent TE Ross Dwelley signed his one-year tender.
- 3-25 Signed DL Kerry Hyder Jr. to a one-year deal.
- 3-28 Re-signed OL Ben Garland to a one-year deal.
- 4-1 Released OL Mike Person.
- 4–3 Signed WR Travis Benjamin and OL Tom Compton to one—year deals.
- 4-6 Restricted free agent WR Kendrick Bourne signed his one-year tender.
- 4-13 Re-signed CB Dontae Johnson and CB Jason Verrett to one-year deals.
- 4–16 Restricted free agent RB Matt Breida signed his one—year tender.
- 4–20 Exclusive rights free agent RB Jeff Wilson Jr. signed his one–year ten–der.
- 4–23 Traded the first of the 49ers two 2020 first–round (13th overall) draft choices and the second of the 49ers two seventh–round (245th overall) draft choices to Tampa Bay in exchange for the Buccaneers 2020 first–round (14th overall) draft choice and the Buccaneers fourth–round (117th overall) draft choice.
 - Selected DT Javon Kinlaw in the first round (14th overall) of the 2020 NFL Draft.

Traded the second of the 49ers two 2020 first—round (31st overall) draft choices, the first of the 49ers two fourth—round (117th overall) draft choices and the second of the 49ers two fifth—round (176th overall) draft choices to Minnesota for the Vikings first—round (25th overall) draft choice.

Selected WR Brandon Aiyuk in the first round (25th overall) of the 2020 NFL Draft.

4–25 Acquired T Trent Williams from Washington in exchange for a 2020 fifth–round (156th overall) draft choice and a 2021 third–round draft choice.

T Joe Staley retired from the National Football League.

Traded RB Matt Breida to the Miami Dolphins in exchange for a fifth-round (153rd overall) draft choice.

Traded WR Marquise Goodwin and a sixth—round (210th overall) draft choice to the Philadelphia Eagles for a sixth—round (190th overall) draft choice.

Selected OL Colton McKivitz in the fifth round (153rd overall) of the 2020 NFL Draft.

Selected TE Charlie Woerner in the sixth round (190th overall) of the 2020 NFL Draft.

Selected WR Jauan Jennings in the seventh round (217th overall) of the 2020 NFL Draft.

- 4-27 Waived S Jacob Thieneman.
- 4–28 Signed the following nine undrafted rookie free agents to three–year deals: CB DeMarkus Acy, DL Darrion Daniels, WR Chris Finke, LB Jonas Griffith, TE Chase Harrell, RB JaMycal Hasty, FB Josh Hokit, S Jared Mayden and QB Broc Rutter.
- 5-1 Exclusive rights free agent QB Nick Mullens signed his one-year tender.

Signed RB Salvon Ahmed to a three—year deal.

- 6–15 Signed head coach Kyle Shanahan to a multi–year contract extension.
- 6–19 Signed OL Colton McKivitz to a four—year deal.
- 6-24 Signed WR Jauan Jennings to a four-year deal.
- 6-26 Signed DL Javon Kinlaw and WR Brandon Aiyuk to four-year deals.
- 7–6 Signed CB Jamar Taylor to a one—year deal.
 - Waived/Non-Football Injury CB Teez Tabor.
- 7–27 Placed WR Richie James Jr. on the Reserve/COVID–19 List.
 - Signed TE Charlie Woerner to a four-year deal.
- 7–28 Exclusive rights free agent CB Emmanuel Moseley signed his one—year tender.

Placed the following players on the Active/Physically Unable to Perform List: DL Ronald Blair III, WR Shawn Poindexter, C Weston Richburg, DL Kentavius Street & DL Jullian Taylor.

Placed the following players on the Active/Non–Football Injury List: DB D.J. Reed Jr. & WR Deebo Samuel.

Waived the following players: LB Joey Alfieri, CB Jermaine Kelly, S Derrick Kindred, QB Broc Rutter & OL Ray Smith.

Waived/Non-Football Injury WR Chris Finke.

Waived/Non-Football Illness DL Willie Henry Jr.

- 7-30 Waived DL Alex Barrett
 - Released OL Leonard Wester
 - Placed RB Jeff Wilson Jr. on the Reserve/COVID-19 List.
- 8–2 Re-signed DL Alex Barrett to a one-year deal.
- 8–4 Activated WR Shawn Poindexter & DL Kentavius Street from the Active/ Physically Unable to Perform List.

Activated RB Jeff Wilson Jr. from the Reserve/COVID-19 List.

Activated WR Richie James Jr. from the Reserve/COVID-19 List and placed him on the Active/Non-Football Injury List.

Waived/Non-Football Injury DB D.J. Reed Jr.

Waived S Chris Edwards.

- 8-5 Placed WR Travis Beniamin on the Reserve/Opt-Out List.
- 8-7 Signed DL Dion Jordan to a one-year deal.
 - Placed OL Jake Brendel and T Shon Coleman on the Reserve/Opt-Out List.
- 8–9 Signed TE Jordan Reed to a one-year deal.
- 8-10 Signed general manager John Lynch to a multi-year contract exten-
- 8-12 Signed OL William Sweet to a one-year deal.



- 8–13 Signed OL Spencer Long to a one–year deal. Waived DL Alex Barrett.
- 8–14 Signed TE George Kittle to a five–year contract extension through the 2025 season.
- 8–15 Signed WR Tavon Austin and WR J.J. Nelson to one—year deals. Waived TE Daniel Helm and waived/injured WR Chris Thompson.
- 8-16 Placed OL Spencer Long on the Reserve/Retired List.
- 8–20 Signed WR Jaron Brown, S Johnathan Cyprien and OL Hroniss Grasu to one–year deals and DB Evan Foster to a three–year deal.

 Waived CB DeMarkus Acy and LB Jonas Griffith.

 Placed WR Jalen Hurd on the Injured Reserve List.
- 8–25 Signed TE Erik Swoope to a one–year deal. Waived RB Salvon Ahmed.
- 8–27 Signed WR River Cracraft and WR Kevin White to one—year deals.
 Released WR Jaron Brown and waived/injured DL Jonathan Kongbo
- 8–29 Signed TE MarQueis Gray and OL Dakoda Shepley to one–year deals. Waived OL Kofi Amichia and TE Erik Swoope.
- 8–30 Re–signed DL Alex Barrett to a one–year deal.
 Placed WR J.J. Nelson on the Injured Reserve List.
- 8-31 Placed LB Fred Warner on the Reserve/COVID-19 List.
- 9-2 Signed DL Cameron Malveaux to a one-year deal.
- 9–3 Activated WR Richie James from the Active/Non–Football Injury List. Placed WR Tavon Austin on the Injured Reserve List.
- 9–5 Activated WR Deebo Samuel from Active/Non–Football Injury List. Placed DL Ronald Blair III, C Weston Richburg and DL Jullian Taylor on the Reserve/Physically Unable to Perform List Waived/Injured OL Ross Reynolds.

 Released the following 23 players: DL Alex Barrett, WR River Cracraft, S Johnathan Cyprien, DL Darrion Daniels, LB Evan Foster, OL Hroniss Grasu, TE MarQueis Gray, TE Chase Harrell, CB Tim Harris Jr., RB Ja—Mycal Hasty, FB Josh Hokit, WR Jauan Jennings, CB Dontae Johnson, OL Jaryd Jones—Smith, DL Dion Jordan, DL Cameron Malveaux, S Jared Mayden, WR Shawn Poindexter, OL Dakoda Shepley, OL William Sweet, CB Jamar Taylor, LB Joe Walker & WR Kevin White.
- 9–6 Signed the following 16 players to the team's practice squad: WR River Cracraft, S Johnathan Cyprien, DL Darrion Daniels, OL Hroniss Grasu, TE Chase Harrell, CB Tim Harris Jr., RB JaMycal Hasty, FB Josh Hokit, WR Jauan Jennings, CB Dontae Johnson, DL Dion Jordan, S Jared Mayden, OL Dakoda Shepley, OL William Sweet, LB Joe Walker & WR Kevin White.
- 9-9 Activated LB Fred Warner from the Reserve/COVID-19 List.
- 9-12 Activated OL Hroniss Grasu and CB Dontae Johnson from the team's practice squad.
 Placed WR Deebo Samuel on the Injured Reserve List.
- 9–14 OL Hroniss Grasu and CB Dontae Johnson reverted back to the team's practice squad.
- 9-16 Promoted CB Dontae Johnson to the active roster from the team's practice squad.
 Signed CB Ken Webster from the Miami Dolphins practice squad to a
 - one—year deal.
 - Placed CB Richard Sherman on the Injured Reserve List.
 - Signed CB Brian Allen and CB Christian Angulo to the team's practice squad.
 - Placed CB Tim Harris Jr. on the practice squad Injured Reserve List.
- 9–18 Signed WR Mohamed Sanu to a one-year deal.
 Placed WR Richie James on the Injured Reserve List.
- 9–19 Activated OL Hroniss Grasu from the team's practice squad.
- 9-21 OL Hroniss Grasu reverted back to the team's practice squad.
- 9–22 Released CB Christian Angulo from the team's practice squad.

- 9–23 Signed DL Ezekiel Ansah to a one-year deal.
 - Promoted DL Dion Jordan to the active roster from the team's practice squad.
 - Placed DL Nick Bosa and DL Solomon Thomas on the Injured Reserve List.
 - Signed DL Alex Barrett and RB Austin Walter to the team's practice squad.
- 9–26 Promoted OL Hroniss Grasu to the active roster from the team's practice squad.
 - Activated RB JaMycal Hasty and LB Joe Walker from the team's practice squad.
 - Placed RB Tevin Coleman on the Injured Reserve List.
- 9–28 RB JaMycal Hasty and LB Joe Walker reverted back to the team's practice squad.
- 9-29 Released OL William Sweet from the team's practice squad.
- 9–30 Signed TE Daniel Helm from the Tampa Bay Buccaneers practice squad to a one–year deal and signed LS Taybor Pepper to a one–year deal. Placed LB Mark Nzeocha on the Injured Reserve List and waived LS Kyle Nelson.
 - Opened the practice window for WR Deebo Samuel.
 - Signed OL Cody Conway and TE Charlie Taumoepeau to the team's practice squad.
- 10–1 The NFL placed TE Chase Harrell on the Practice Squad Suspended List.
- 10-2 Signed CB Jamar Taylor to the team's practice squad.
- 10–3 Activated WR Deebo Samuel to the active roster.

 Promoted RB JaMycal Hasty to the active roster from the team's prac
 - tice squad.
 Placed DL Dee Ford and TE Jordan Reed on the Injured Reserve List.
 Activated CB Jamar Taylor and LB Joe Walker from the team's practice
- squad.

 10–5 CB Jamar Taylor and LB Joe Walker reverted back to the team's practice squad.
- 10-6 Released WR Mohamed Sanu.
 - Released TE Charlie Taumoepeau from the team's practice squad.
- 10–7 Promoted DL Alex Barrett to the active roster from the team's practice squad.
 - Opened the practice window for WR Richie James.
 - Restored CB Tim Harris Jr. to the practice squad from the practice squad Injured Reserve List and signed DL Josiah Coatney and DL Adam Shuler to the practice squad.
- 10–10 Promoted CB Jamar Taylor to the active roster from the team's practice squad.
 - Placed DL Ezekiel Ansah and CB K'Waun Williams on the Injured Reserve List.
 - Activated CB Brian Allen and WR Kevin White from the team's practice squad.
- 10-12 CB Brian Allen and WR Kevin White reverted back to the team's practice squad.
- 10–13 Claimed CB Parnell Motley off waivers from the Tampa Bay Bucca-
- 10-17 Activated WR Richie James to the active roster from the Injured Reserve List.
 - Activated DL Darrion Daniels and WR Kevin White from the team's practice squad.
- 10-19 DL Darrion Daniels and WR Kevin White reverted back to the team's practice squad.
- 10–20 CB Parnell Motley completed COVID–19 protocols, passed his physical and added to the team's active roster.
 - Placed OL Ben Garland on the Injured Reserve List.
 - Waived TE Daniel Helm.



- 10–21 Promoted LB Joe Walker to the active roster from the team's practice squad.
 - Signed LB Jonas Griffith to the team's practice squad.
 - Signed TE Daniel Helm to the team's practice squad.
- 10–24 Placed RB Raheem Mostert on the Injured Reserve List. Placed WR Jauan Jennings on the practice squad Injured Reserve List. Activated S Johnathan Cyprien and S Jared Mayden from the team's practice squad.
- 10–26 S Johnathan Cyprien and S Jared Mayden reverted back to the team's practice squad.
- 10–27 Acquired DL Jordan Willis and a seventh–round pick in the 2021 NFL Draft from the New York Jets in exchange for a sixth–round pick in the 2022 NFL Draft.
 - Signed OL Tony Bergstrom and DL Willie Henry Jr. to the team's practice squad.
 - Released CB Brian Allen, OL Cody Conway and DL Adam Shuler from the practice squad.
- 10–28 Signed DL Alex Barrett, WR Chris Finke and CB Parnell Motley to the team's practice squad.
 - Released DL Josiah Coatney from the practice squad.
 - Opened the practice windows for RB Tevin Coleman, TE Jordan Reed and CB K'Waun Williams.
- 10–31 Activated RB Tevin Coleman and CB K'Waun Williams to the active roster from the Injured Reserve List.
 - Activated WR River Cracraft and S Johnathan Cyprien from the team's practice squad.
 - Placed RB Jeff Wilson Jr. on the Injured Reserve List.
- 11–2 WR River Cracraft and S Johnathan Cyprien reverted back to the team's practice squad.
 - Traded LB Kwon Alexander to the New Orleans Saints in exchange for a fifth—round draft choice and LB Kiko Alonso.
- 11-3 Waived WR Dante Pettis and DL Jullian Taylor.
- 11–4 Placed WR Brandon Aiyuk, WR Kendrick Bourne, WR Deebo Samuel and T Trent Williams on the Reserve/COVID–19 List.
- 11–5 Activated TE Jordan Reed to the active roster from the Injured Reserve List.
 - Activated OL Tony Bergstrom and RB Austin Walter from the team's practice squad (standard elevation).
 - Activated WR River Cracraft, S Johnathan Cyprien, TE Daniel Helm and WR Kevin White from the team's practice squad (COVID-19 replacement).
 - Placed QB Jimmy Garoppolo and TE George Kittle on the Injured Reserve List.
 - Signed DL Josiah Coatney to the team's practice squad.
 - Released WR Chris Finke from the team's practice squad.
- 11–6 Activated WR Brandon Aiyuk, WR Kendrick Bourne, WR Deebo Samuel and T Trent Williams from the Reserve/COVID–19 List.
 - OL Tony Bergstrom, WR River Cracraft, S Johnathan Cyprien, TE Daniel Helm, RB Austin Walter and WR Kevin White reverted back to the team's practice squad.
- 11–9 Placed WR Kendrick Bourne on the Reserve/COVID–19 List.

 Promoted WR River Cracraft and S Johnathan Cyprien to the active roster from the team's practice squad.
 - Signed WR Chris Finke to the team's practice squad.
 - Opened the practice window for CB Richard Sherman.
- 11–11 Promoted RB Austin Walter to the active roster from the team's practice squad.
 - Placed S Jaquiski Tartt on the Injured Reserve List.
 - Signed QB Josh Johnson to the team's practice squad.
- 11–13 Activated WR Kendrick Bourne from the Reserve/COVID–19 List.
- 11–14 Activated TE Daniel Helm and S Jared Mayden from the team's practice squad (standard elevation).

- 11–16 TE Daniel Helm and S Jared Mayden reverted back to the team's practice squad.
 - Placed DL Arik Armstead on the Reserve/COVID-19 List.
- 11–17 Placed S Johnathan Cyprien and RB JaMycal Hasty on the Injured Reserve List.
 - Placed S Jared Mayden on the practice squad Injured Reserve List.
- 11–18 Claimed DL Takkarist McKinley off waivers from the Cincinnati Bengals.
 - Placed DT Javon Kinlaw on the Reserve/COVID-19 List.
- 11–19 Placed OL Hroniss Grasu and LB Joe Walker on the Reserve/COVID–19
- 11-20 Waived/failed physical DL Takkarist McKinley.
 - Placed WR Brandon Aiyuk, TE Daniel Helm and T Trent Williams on the Reserve/COVID-19 List.
- 11–23 Placed DL D.J. Jones and DL Jordan Willis on the Reserve/COVID–19 List.
 - Waived/failed physical LB Kiko Alonso.
- 11–24 Signed S Chris Edwards to a one-year deal.
 - Signed S Kai Nacua and WR Shawn Poindexter to the team's practice squad.
 - Opened the practice window for RB Raheem Mostert and RB Jeff Wilson Jr.
- 11–25 Activated DL Arik Armstead and OL Hroniss Grasu from the Reserve/ COVID–19 List.
- 11–27 Activated DT Javon Kinlaw from the Reserve/COVID–19 List. Signed WR Jordan Matthews to the practice squad and released WR Chris Finke.
- 11–28 Activated RB Raheem Mostert, CB Richard Sherman and RB Jeff Wilson Jr. off the Injured Reserve List.
 - Activated LB Joe Walker and T Trent Williams from the Reserve/COVID-19 List.
 - Activated DL Alex Barrett from the team's practice squad (standard elevation).
 - Activated OL Tony Bergstrom, DL Darrion Daniels and DL Willie Henry Jr. from the team's practice squad (COVID-19 replacement).
- 11–30 DL Alex Barrett, OL Tony Bergstrom, DL Darrion Daniels and DL Willie Henry Jr. reverted back to the team's practice squad.
- 12–1 Placed CB Jamar Taylor and CB Ken Webster on the Injured Reserve List.
 - Waived S Chris Edwards.
- 12-2 Promoted S Kai Nacua to the active roster from the team's practice squad.
 - Activated WR Brandon Aiyuk, DL D.J. Jones and DL Jordan Willis from the Reserve/COVID-19 List.
 - Opened the practice window for LB Mark Nzeocha.
 - Signed S Chris Edwards to the team's practice squad.
- 12-3 Removed TE Daniel Helm from the Reserve/COVID-19 List and released him from the team's practice squad.
- 12–7 Activated CB Tim Harris Jr. from the team's practice squad (standard elevation).
- 12–8 CB Tim Harris Jr. reverted back to the team's practice squad.

 Released WR Jordan Matthews from the team's practice squad.
- 12–9 Promoted OL Tony Bergstrom to the active roster from the team's
 - practice squad.
 Signed CB Briean Boddy–Calhoun and TE Daniel Helm to the practice
- 12–12 Promoted DL Alex Barrett and CB Briean Boddy–Calhoun to the active roster from the team's practice squad.
 - Activated DL Darrion Daniels and OL Dakoda Shepley from the team's practice squad (standard elevation).
 - Placed OL Tom Compton on the Injured Reserve List.
 - DL Kevin Givens was granted a roster exemption.



- 12–14 DL Darrion Daniels and OL Dakoda Shepley reverted back to the team's practice squad.
 - Waived DL Alex Barrett and CB Briean Boddy-Calhoun.
- 12–15 Waived S Johnathan Cyprien. Released DL Willie Henry Jr.
- 12–16 Opened the practice window for TE George Kittle. Placed OL Colton McKivitz on the Reserve/COVID-19 List. Signed DL Alex Barrett, CB Briean Boddy-Calhoun, DL Daeshon Hall, OL Aaron Neary and OL Isaiah Williams to the team's practice squad.
 - Released TE Chase Harrell from the team's practice squad.
- 12–17 DL Kevin Givens roster exemption lifted.
 Signed TE Chase Harrell to the team's practice squad.
 Placed RB Austin Walter on the Reserve/COVID–19 List.
 Placed WR Shawn Poindexter on the practice squad Injured Reserve
- 12–19 Activated LB Mark Nzeocha to the active roster from the Injured Reserve List.
 Activated TE Daniel Helm, OL Dakoda Shepley and OL Isaiah Williams from the team's practice squad (COVID–19 replacement).
 Placed TE Charlie Woerner on the Reserve/COVID–19 List.
- 12–21 TE Daniel Helm, OL Dakoda Shepley and OL Isaiah Williams reverted back to the team's practice squad.
- 12–22 Placed QB Josh Johnson and WR Kevin White on the Reserve/COVID–19
 List.
 Opened the practice window for QB Jimmy Garoppolo.
- Signed RB Tyler Gaffney to the team's practice squad.

 12–23 Signed QB Josh Rosen to a one–year deal.

 Signed WR Jordan Matthews to the team's practice squad.

 Placed WR Trent Taylor on the Reserve/COVID–19 List.

 Placed TE Chase Harrell and FB Josh Hokit on the Practice Squad/COVID–19 List.
- 12-24 Signed WR Matt Cole to a two-year deal.

- 12–25 Activated TE George Kittle to the active roster from the Injured Reserve List.
 - Activated OL Colton McKivitz to the active roster from the Reserve/COVID-19 List.
 - Promoted DL Darrion Daniels to the active roster from the team's practice squad.
 - Activated DL Alex Barrett and TE Daniel Helm from the team's practice squad (COVID—19 replacement).
 - Activated CB Tim Harris Jr. and WR Jordan Matthews from the team's practice squad (standard elevation).
 - Placed RB Raheem Mostert and QB Nick Mullens on the Injured Reserve List.
- 12–28 DL Alex Barrett, CB Tim Harris Jr., TE Daniel Helm and WR Jordan Matthews reverted back to the team's practice squad.
 - Activated RB Austin Walter to the active roster from the Reserve/COVID-19 List.
 - FB Josh Hokit was restored to the practice squad from the Practice Squad/COVID-19 List.
 - Placed OL Hroniss Grasu and LS Taybor Pepper on the Reserve/ COVID-19 List.
- 12–29 Activated TE Charlie Woerner to the active roster from the Reserve/ COVID–19 List.
 - Signed LS Colin Holba to a one-year deal.
- 12-30 Signed K Robbie Gould to a renegotiated contract through the 2022 season.
 - Opened the practice window for OL Tom Compton.

 Placed K Robbie Gould on the Reserve/COVID—19 List.
- 12–31 QB Josh Johnson and WR Kevin White were restored to the practice squad from the Practice Squad/COVID-19 List.



2021 SAN FRANCISCO 49ERS TRANSACTIONS

- 1–1 Signed K Tristan Vizcaino to the team's practice squad.
 - Promoted DL Alex Barrett to the active roster from the team's practice
 - Placed T Trent Williams and DL Jordan Willis on the Injured Reserve
- Activated OL Tom Compton to the active roster from the Injured Re-1-2
 - Activated DL Josiah Coatney and OL Isaiah Williams from the team's practice squad (COVID-19 replacement).
 - Activated WR Jordan Matthews and K Tristan Vizcaino from the team's practice squad (standard elevation).
 - Signed P Drew Kaser to the team's practice squad.
 - Released OL Aaron Neary from the team's practice squad.
- DL Josiah Coatney, WR Jordan Matthews, K Tristan Vizcaino and OL 1 - 4Isaiah Williams reverted back to the team's practice squad. Waived P Drew Kaser.
 - Signed the following 13 free agents to Reserve/Future contracts: CB Adonis Alexander, DL Josiah Coatney, S Chris Edwards, LB Jonas Griffith, DL Daeshon Hall, CB Tim Harris Jr., FB Josh Hokit, WR Jauan Jennings, DB Obi Melifonwu, WR Austin Proehl, OL Dakoda Shepley, WR Kevin White and OL Isaiah Williams.
- Waived LS Colin Holba. 1 - 6
 - Signed TE Chase Harrell and S Jared Mayden to Reserve/Future con-
- 1-15 Signed QB Josh Johnson and OL Corbin Kaufusi to Reserve/Future contracts.
- 1-18 Promoted Mike McDaniel to offensive coordinator and DeMeco Rvans to defensive coordinator.
- 1-21 Signed CB Ken Webster to a one-year extension.
- 1 26Signed RB Jeff Wilson Jr. to a one-year extension.
- Signed LS Taybor Pepper to a two-year contract extension through the 2 - 42022 season.
- 2-8 Signed QB Josh Rosen and RB Austin Walter to one-year extensions.
- 2-11 Signed S Kai Nacua to a one-year extension.
 - Announced coaching staff hires/title changes: Butch Barry (assistant offensive line), James Bettcher (senior defensive assistant/run game specialist), Chris Foerster (offensive line), Leonard Hankerson (offensive quality control), Matthew Harper (assistant special teams), Andrew Hayes-Stoker (defensive quality control), Johnny Holland (linebackers), Klay Kubiak (defensive quality control), August Mangin (special teams quality control), Rich Scangarello (quarterbacks), Bobby Slowik (offensive passing game specialist), Darryl Tapp (assistant defensive line) and Cory Undlin (defensive passing game specialist/secondary).
- Promoted Adam Peters to Assistant General Manager. 2-19
- Signed WR River Cracraft to a one-year extension. 2-22
- Claimed CB Mark Fields II off waivers from the Houston Texans. 3 - 3
- Signed TE Ross Dwelley and S Marcell Harris to one-year extensions 3-5 Declined the 2021 contract option for LB Mark Nzeocha.
- 3-12 Tendered a one-year contract to exclusive rights free agent OL Daniel Brunskill.
 - Released DL Ronald Blair III.
- 3-15 Signed FB Kyle Juszczyk to a five-year extension through the 2025
 - Signed CB Emmanuel Moselev to a two-vear extension through the
- 3 17Re-signed CB Briean Boddy-Calhoun and TE Daniel Helm to one-year
- Signed C Alex Mack to a three-year deal. 3 - 18

- 3-19 Signed DL Samson Ebukam to a two-year deal. Signed WR Trent Sherfield to a one-year deal. Re-signed CB Dontae Johnson to a one-year deal. Released WR Chris Thompson.
- 3-22 Signed S Tavon Wilson to a one-year deal. Re-signed S Jaguiski Tartt to a one-year deal. Re-signed DL D.J. Jones to a one-year deal.
- Signed DL Zach Kerr to a one-year deal. 3-23 Re-signed T Trent Williams to a six-year deal. Re-signed DL Jordan Willis to a one-year deal.
- 3-26 Acquired the number three overall draft pick in the 2021 NFL Draft from the Miami Dolphins in exchange for San Francisco's 2021 firstround (12th overall) draft choice, along with the 49ers 2022 and 2023 first-round picks and a 2022 compensatory third-round draft pick Re-signed CB K'Waun Williams to a one-year deal.
- 3-29 Signed LB Nathan Gerry to a one-year deal.
- 3-30 Signed WR Mohamed Sanu to a one-year deal.
- 4-1 Re-signed CB Jason Verrett to a one-year deal.
- 4-7 Signed QB Nate Sudfeld to a one-year deal.
- 4-13 OL Daniel Brunskill signed his one-year tender. Waived TE Chase Harrell.
- 4-21 Signed RB Wayne Gallman II to a one-year deal.
- 4-23 Signed DL Maurice Hurst and DL Arden Key to one-year deals.
- 4-27 Waived DL Josiah Coatney
- 4-28 Re-signed OL Tom Compton to a one-year deal.
- 4-29 Selected QB Trev Lance in the first round (3rd overall) of the 2021 NFL
- 4-30 Waived DB Obi Melifonwu.
 - Traded 2021 2nd round (43rd) and 2021 7th round (230th from New York Jets) draft picks to Las Vegas for 2021 2nd round (48th) and 2021 4th round (121st) draft picks.
 - Traded 2021 4th round (117th) and 2021 4th round (121st from Las Vegas) draft picks to Los Angeles Rams for 2021 3rd round (88th) draft pick.
 - Selected OL Aaron Banks in the second round (48th overall) of the 2021 NFI Draft.
 - Selected RB Trey Sermon in the third round (88th overall) of the 2021 NFL Draft.
 - Selected CB Ambry Thomas in the third round (102nd overall) of the 2021 NFL Draft.
 - Exercised the fifth-year contract option on T Mike McGlinchey for the 2022 season.
- 5–1 Selected OL Jaylon Moore in the fifth round (155th overall) of the 2021 NFL Draft.
 - Selected DB Deommodore Lenoir in the fifth round (172nd overall) of the 2021 NFL Draft.
 - Selected S Talanoa Hufanga in the fifth round (180th overall) of the 2021 NFL Draft.
 - Selected RB Elijah Mitchell in the sixth round (194th overall) of the 2021 NFL Draft.
- 5-4 Waived CB Adonis Alexander, WR Matt Cole and S Chris Edwards.
- 5-12 Waived RB Austin Walter.
- 5-13 Signed the following five draft picks to four-year deals: OL Aaron Banks, OL Javlon Moore, DB Deommodore Lenoir, S Talanoa Hufanga and RB Elijah Mitchell.
 - Signed the following five undrafted free agents: OL Alfredo Gutierrez. LB Justin Hilliard, TE Josh Pederson, LB Elijah Sullivan and WR Austin



- 5–17 Signed WR Marqise Lee to a one—year deal. Waived WR Austin Proehl.
- 5–21 Signed WR Bennie Fowler to a one-year deal. Waived WR Marqise Lee.
- 6–1 Signed WR Andy Jones to a one–year deal.
 Waived TE Daniel Helm.
 Released QB Josh Johnson.
- 6–2 Signed LB James Burgess Jr. to a one–year deal.
 Weston Richburg announced his retirement from the National Football League.
- Signed TE MyCole Pruitt to a one—year deal.

 Signed S Tony Jefferson to a one—year deal.

 Released CB Briean Boddy—Calhoun.
- 6–11 Signed OL Senio Kelemete to a one–year deal. Waived/injured OL Justin Skule.
- 6-17 NFL suspends DL Jordan Willis six games.
- 7-6 Waived LB Nathan Gerry.
- 7-21 Signed RB Trey Sermon to a four—year deal.
 Claimed WR Nsimba Webster off waivers from the Los Angeles Rams.
- 7–26 Signed CB Ambry Thomas to a four-year deal. Released DL Daeshon Hall.
- 7-27 Waived WR Andy Jones.



2020 49ERS OFFENSIVE GAME-BY-GAME TEAM STATISTICS

																	\longrightarrow
	Arz	@NYJ	@NYG	Phi	Mia	LAR	@NE	@Sea	GB	@NO	@LAR	Buf	Was	@Dal	@Arz	Sea	Totals
First Downs		0															
Total	18	17	29	25	19	24	26	24	17	21	18	24	21	28	22	17	350
Rushing	6	3	7	4	7	6	13	6	6	3	6	5	7	9	11	2	101
Passing	10	12	19	20	8	16	13	16	8	<u></u>	10	<u></u>	13	15	11	14	217
Penalty	2	2	3	<u></u> 1	4	2	0	2	3	4	2	1	1	4	0	1	32
renally			3		4		0		3	4				4	U	<u> </u>	32
Third Down																	
	0	7	0	Е	0	Е	Е	C	2	7	0	C	4	C	0	C	77
Conversions	2	13	<u>8</u> 12	<u>5</u> 11	<u>2</u> 10	5	5	<u>6</u> 13	3	<u>7</u> 16	<u>3</u> 14	6	<u>4</u> 15	<u>6</u> 15	2	<u>6</u> 15	<u>77</u>
Attempts	11					13	9		10			11			9		197
<u>Percentage</u>	18.2	53.8	66.7	45.5	20.0	38.5	55.6	46.2	30.0	43.8	21.4	54.5	26.7	40.0	22.2	40.0	<u>39.1</u>
All Davin																	
4th Down	0	0	0	0	0		0	0	0	0		0	0		0		•
Conversions	0	0	0	0	0	1	0	2	0	0	1	0	0	1	0		6
Attempts	2	0	0	1	2	1	0	2	1	1	1	1	1	1	0	11	<u>15</u>
	_																
Time of Possess																	
49ers	28:34	32:13	39:44	30:31	23:07	37:55	38:23	29:02	23:30	32:54	34:03	25:02	32:11	34:56	27:44	32:20	<u>31:23</u>
Total Net Yards																	
<u>Plays</u>	61	59	73	70	59	70	63	66	53	66	70	60	76	81	55	64	<u>1,046</u>
<u>Yards</u>	366	359	420	417	259	390	467	351	337	281	345	402	344	458	398	328	<u>5,922</u>
<u>Average</u>	6.0	6.1	5.8	6.0	4.4	5.6	7.4	5.3	6.4	4.3	4.9	6.7	4.5	5.7	7.2	5.1	5.7
Rushing																	
Attempts	25	29	35	20	19	37	37	22	17	25	33	21	27	36	30	24	437
Yards	123	182	93	116	131	122	197	52	55	49	112	86	108	150	227	86	1,889
Average	4.9	6.3	2.7	5.8	6.9	3.3	5.3	2.4	3.2	2.0	3.4	4.1	4.0	4.2	7.6	3.6	4.3
Passing																	
Net	243	177	327	301	128	268	270	299	282	232	233	316	236	308	171	242	4,033
Sacks	3	3	2	5	5	0	1	3	1	2	2	0	4	2	3	3	39
Yards	16	25	16	37	43	0	. 7	23	9	15	19	0	24	11	11	31	287
Gross	259	202	343	338	171	268	277	322	291	247	252	316	260	319	182	273	4,320
Attempts	33	27	36	45	35	33	25	41	35	39	35	39	45	43	22	37	4,320 570
Completions	19	22	25	32	16	23	20	29	22	24	24	26	25	26	13	25	371
Percentage	57.6	81.5	69.4	<u> </u>	45.7	69.7	80.0	70.7	62.9	61.5	68.6	66.7	55.6	60.5	59.1	67.6	65.1
	0	1		2	43.7		2	1	1	2	1	2	1	2		07.0	
Interceptions	U	<u> </u>	0			00		<u> </u>	l		l		<u> </u>		0	U	<u>17</u>
Dunting																	
Punting	E	4	0	1	3	5	1	4	4	5	7	2	9	4	5	5	67
Number	5		0	4	3 44.0			<u>4</u>						4 40.5			67
<u>Average</u>	35.6	49.8		44.3	44.3	47.0	45.0	50.5	54.8	47.8	51.0	45.0	45.7	46.5	39.0	45.4	46.2
Net	34.0	44.8		42.3	41.3	41.2	45.0	44.5	44.8	44.2	44.0	34.0	41.7	40.0	39.0	42.6	41.6
D																	
Penalties Number	_	_	C		7	7	^	C	4	C	_	7	r	4	4	0	05
Number	5	5	6	6	7	7	6	6	4	6	5	7	5	4	4	2	<u>85</u>
Yards	53	59	45	42	75	63	65	36	33	51	40	43	35	39	27	25	731
Fumbles	_	_	_		_	_		_		_		_	_	_			
Number	00	2	0	1	2	00	00	3	1	2	3	0	2	2	1	1	20
Lost	0	0	0	1	1	0	0	1	1	2	2	0	2	2	1	1	14
Red Zone																	
Number	4	3	6	3	3	2	5	4	3	3	1	5	2	4	3	4	<u>55</u>
Touchdowns	11	3	4	2	2	2	4	4	1	1	1	3	2	3	2	2	37
Field Goals	11	0	2	0	11	0	11	0	1	1	0	0	0	1	0	2	10
Touchdowns																	
Rushing	0	2	3	2	11	0	4	2	1	0	1	0	1	1	0	1	19
Passing	2	2	1	1	1	3	0	2	1	1	0	3	1	3	3	1	25
Returns	0	0	0	0	0	0	0	0	0	0	1	0	0	0	0	0	1



2020 49ERS DEFENSIVE GAME-BY-GAME TEAM STATISTICS

	Δ	ONV.	ANVO	DI:	B.//:-	LAD	AND	@C	CD	@NO		D4	Was	@D-I	@A	Coo	Totalo
First Dayma	Arz	@N1J	@NYG	Phi	Mia	LAR	@NE	@Sea	GB	@N0	@LAR	Buf	Was	@Dal	@Arz	Sea	Totals
First Downs	00	47	10	10	00	47	47	07	04	47	4.4	04	10	4.5	00	04	044
<u>Total</u>	29	<u>17</u>	13	18	22	17	17	27	21	17	<u>14</u>	31	12	15	20	21	311
Rushing	13	5	3	6	6	7	5	7	6	7	5	6	5	3	9	9	102
Passing	12	10	8	9	12	9	10	16	13	8	8	22	7	12	9	11	<u>176</u>
<u>Penalty</u>	4	2	2	3	4	1	2	4	2	2	1	3	0	0	2	1	33
Third Down	_	_						_	_				_	_			
Conversions	7	5	4	4	4	4	1	9	6	2	4	4	3	6	4	4	<u>71</u>
Attempts	14	14	10	13	12	12	6	15	12	12	13	9	15	15	16	12	200
<u>Percentage</u>	50.0	35.7	40.0	30.8	33.3	33.3	16.7	60.0	50.0	16.7	30.8	44.4	20.0	40.0	25.0	33.3	35.5
4th Down				_	_	_	_	_		_	_	_	_	_			
Conversions	0	00	1	2	2	00	00	00	1	00	0	2	0	0	44	1	13
<u>Attempts</u>	0	2	2	2	2	1	0	0	1	0	0	3	0	0	6	1	20
Time of Possess																	
49ers	31:26	27:47	20:16	29:29	36:53	22:05	21:37	30:58	36:30	27:06	25:57	34:58	27:49	25:04	32:16	27:40	28:37
Total Net Yards																	
<u>Plays</u>	78	62	49	59	63	57	49	67	63	56	61	68	62	58	80	65	997
<u>Yards</u>	404	277	231	267	436	311	241	350	405	237	308	449	193	291	350	280	5,030
<u>Average</u>	5.2	4.5	4.7	4.5	6.9	5.5	4.9	5.2	6.4	4.2	5.0	6.6	3.1	5.0	4.4	4.3	5.0
Rushing																	
Attempts	36	29	15	28	33	19	22	28	31	30	28	27	28	22	27	27	430
Yards	180	104	66	93	94	113	94	101	111	114	126	81	98	87	120	121	1,703
Average	5.0	3.6	4.4	3.3	2.8	5.9	4.3	3.6	3.6	3.8	4.5	3.0	3.5	4.0	4.4	4.5	4.0
<u> </u>																	
Passing																	
Net	224	173	165	174	342	198	147	249	294	123	182	368	95	204	230	159	3,327
Sacks	2	1	2	3	2	0	2	2	1	3	2	1	2	2	3	2	30
Yards	6	6	14	19	8	0	15	12	11	16	16	7	13	17	17	22	199
Gross	230	179	179	193	350	198	162	261	305	139	198	375	108	221	247	181	3,526
Attempts	40	32	32	28	28	38	25	37	31	23	31	40	32	34	50	36	537
Completions	26	21	17	18	22	19	15	27	25	14	19	32	15	20	31	20	341
Percentage	65.0	65.6	53.1	64.3	78.6	50.0	60.0	73.0	80.6	60.9	61.3	80.0	46.9	58.8	62.0	55.6	63.5
Interceptions	1	0	1	1	0	1	4	0	0	0	2	0	1	0	1	0	12
intorooptiono																	
Punting																	
Number	4	5	1	6	2	6	2	4	3	5	7	1	8	6	4	5	69
Average	47.8	44.4	54.0	51.2	42.0	48.5	45.0	54.0	51.3	41.0	49.0	68.0	49.8	47.0	44.5	53.2	48.5
Net	40.5	40.4	54.0	46.8	33.5	45.2	45.0	44.0	40.3	41.0	42.3	52.0	47.9	43.2	43.5	46.0	43.8
1401	10.0	10.1	0 1.0	10.0	00.0	10.2	10.0	11.0	10.0	11.0	12.0	02.0	17.0	10.2	10.0	10.0	1010
Penalties																	
Number	9	5	5	3	7	6	3	6	5	5	3	4	5	5	4	4	79
Yards	102	65	28	25	69	34	30	30	45	61	27	50	30	58	20	35	709
larao	102				- 00	- 0 1	- 00	- 00		- 01		- 00	- 00	- 00			
Fumbles																	
Number	2	0	4	2	1	0	2	0	0	5	2	2	0	0	2	0	22
Lost	0	0	2	0	0	0	0	0	0	2	2	1	0	0	1	0	8
<u> </u>																	
Red Zone																	
Number	2	2	0	2	6	3	0	4	3	4	1	5	2	3	3	5	45
Touchdowns	2	0	0	1	3	1	0	4	2	3	1	2	0	3	1	3	26
Field Goals	0	2	0	1	3	1	0	0	1	1	0	2	2	0	1	2	16
ווטוע עטמוט					J	- '					<u> </u>						10
Touchdowns																	
Rushing	2	0	0	1	1	0	0	1	0	2	1	0	0	2	1	1	12
Passing	1	1	0	1	3	2	0	4	4	1	0	4	0	2	0	2	25
Returns	0	0	0	1	0	0	0	0	0	0	<u>U</u>	0	2	<u></u>	0	0	5
กษณากร	U	U	U		U	U	U	U	U	U		U					

Penalty Yards

Time of Poss.

Gross Punting Avg.

Net Punting Avg.





12/26/20

12/7/20

9/27/20

10/11/20

at New York Giants

at Arizona

vs. Buffalo

vs. Miami

2020 SAN FRANCISCO 49ERS TEAM HIGHS & LOWS

SAN FRANCISCO 49ERS

	Bests/Highs	Opponent	Date	Worsts/Lows	Opponent	Date
First Downs	29	at New York Giants	9/27/20	17	3 times, last vs. Sea.	1/3/21
Third-Down %	8-12-67%	at New York Giants	9/27/20	2–11–18%	vs. Arizona	9/13/20
Total Net Yards	467	at New England	10/25/20	259	vs. Miami	10/11/20
Offensive Plays	81	at Dallas	12/20/20	53	vs. Green Bay	11/5/20
Avg. Per Play	7.4	at New England	10/25/20	4.3	at New Orleans	11/15/20
Rushing Yards	227	at Arizona	12/26/20	49	at New Orleans	11/15/20
Rushes	37	2 times, last at NE	10/25/20	17	vs. Green Bay	11/5/20
Rushing Avg.	7.6	at Arizona	12/26/20	2.0	at New Orleans	11/15/20
Net Passing Yards	327	at New York Giants	9/27/20	128	vs. Miami	10/11/20
Completions	32	vs. Philadelphia	10/4/20	13	at Arizona	12/26/20
Attempts	45	2 times, last vs. Was.	12/13/20	22	at Arizona	12/26/20
Completions %	81.5	at New York Jets	9/20/20	45.7	vs. Miami	10/11/20
Avg. Gain Per Passing Play	10.4	at New England	10/25/20	3.2	vs. Miami	10/11/20
Interceptions Thrown	0	5 times, last vs. Sea.	1/3/21	2	6 times, last at Dal.	12/20/20
Fumbles Lost	0	6 times, last vs. Buf.	12/7/20	2	4 times, last at Dal.	12/20/20
Turnovers	0	3 times, last vs. LAR	10/18/20	4	2 times, last at Dal.	12/20/20
Penalties	2	vs. Seattle	1/3/21	7	3 times, last vs. Buf.	12/7/20
Penalty Yards	25	vs. Seattle	1/3/21	75	vs. Miami	10/11/20
Gross Punting Avg.	54.8	vs. Green Bay	11/5/20	35.6	vs. Arizona	9/13/20
Net Punting Avg.	45.0	at New England	10/25/20	34.0	2 times, last vs. Buf.	12/7/20
Time of Poss.	39:44	at New York Giants	9/27/20	23:07	vs. Miami	10/11/20

	Worsts/Lows	Opponent	Date	Bests/Highs	Opponent	Date
First Downs	12	vs. Washington	12/13/20	31	vs. Buffalo	12/7/20
Third-Down %	2-12-17%	2 times, last at NO	11/15/20	9-15-60%	at Seattle	11/1/20
Total Net Yards	193	vs. Washington	12/13/20	449	vs. Buffalo	12/7/20
Offensive Plays	49	2 times, last at NE	10/25/20	80	at Arizona	12/26/20
Avg. Per Play	3.1	vs. Washington	12/13/20	6.9	vs. Miami	10/11/20
Rushing Yards	66	at New York Giants	9/27/20	180	vs. Arizona	9/13/20
Rushes	15	at New York Giants	9/27/20	36	vs. Arizona	9/13/20
Rushing Avg.	2.8	vs. Miami	10/11/20	5.9	vs. Los Angeles Rams	10/18/20
Net Passing Yards	95	vs. Washington	12/13/20	368	vs. Buffalo	12/7/20
Completions	14	at New Orleans	11/15/20	32	vs. Buffalo	12/7/20
Attempts	23	at New Orleans	11/15/20	50	at Arizona	12/26/20
Completions %	46.9	vs. Washington	12/13/20	80.6	vs. Green Bay	11/5/20
Avg. Gain Per Passing Play	2.8	vs. Washington	12/13/20	11.4	vs. Miami	10/11/20
Interceptions Thrown	4	at New England	10/25/20	0	8 times, last vs. Sea.	1/3/21
Fumbles Lost	2	3 times, last at LAR	11/29/20	0	11 times, last vs. Sea.	1/3/21
Turnovers	4	2 times, last at LAR	11/29/20	0	6 times, last vs. Sea.	1/3/21
Penalties	9	vs. Arizona	9/13/20	3	3 times, last at LAR	11/29/20
D H W I .	400		0/40/00	0.0	1 A	10/00/00

9/13/20

11/15/20

10/11/20

9/27/20

OPPONENTS

102

41.0

33.5

20:16

vs. Arizona

vs. Miami

at New Orleans

at New York Giants

20

68.0

54.0

36:53



2020 SAN FRANCISCO 49ERS INDIVIDUAL HIGHS

Long Plays		Player	Opponent	Date
Longest Run (yards)	80t	Raheem Mostert	at New York Jets	9/20/20
Longest TD Run (yards)	80t	Raheem Mostert	at New York Jets	9/20/20
Longest Pass Completion (yards)	76t	Jimmy Garoppolo–Raheem Mostert	vs. Arizona	9/13/20
Longest TD Pass (yards)	76t	Jimmy Garoppolo-Raheem Mostert	vs. Arizona	9/13/20
Longest Interception Return (yards)	51	Emmanuel Moseley	at New England	10/25/20
Longest Kickoff Return (yards)	34	Austin Walter	vs. Green Bay	11/5/20
Longest Punt Return (yards)	21	River Cracraft	vs. Seattle	1/3/21
Longest Punt (yards)	60	Two times, most recently		
		Mitch Wishnowsky	at Los Angeles Rams	11/29/20
Longest Field Goal (yards)	52	Two times, most recently		
		Robbie Gould	at New York Giants	9/27/20
Single-Game Highs		Player	Opponent	Date
Most Points Scored	18	Jeff Wilson Jr.	at New England	10/25/20
Most Touchdowns	3	Jeff Wilson Jr.	at New England	10/25/20
Most Field Goals Attempted	4	Two times, most recently		
		Robbie Gould	at Los Angeles Rams	11/29/20
Most Field Goals Made	3	Three times, most recently		
		Tristan Vizcaino	vs. Seattle	1/3/21
Most Rushing Yards	183	Jeff Wilson Jr.	at Arizona	12/26/20
Most Rushing Attempts	22	Jeff Wilson Jr.	at Arizona	12/26/20
Highest Rushing Avg. (Min. 10 att.)	8.3	Jeff Wilson Jr.	at Arizona	12/26/20
Most Pass Completions	26	Nick Mullens	vs. Buffalo	12/7/20
Most Pass Attempts	45	Nick Mullens	vs. Washington	12/13/20
Most Gross Passing Yards	343	Nick Mullens	at New York Giants	9/27/20
Highest Avg. Yards/Per Att. (Min. 10 att.)	10.4	Jimmy Garoppolo	at New England	10/25/20
Fewest Interceptions Thrown (Min. 10 att.)	0	Nine times, most recently		
		C.J. Beathard	vs. Seattle	1/3/21
Fewest Times Sacked (Min. 10 att.)	0	Three times, most recently		
		Nick Mullens	vs. Buffalo	12/7/20
Most Receptions	15	George Kittle	vs. Philadelphia	10/4/20
Most Receiving Yards	184	Richie James	vs. Green Bay	11/5/20
Most Kickoff Returns	4	Jerick McKinnon	at Arizona	12/26/20
Most Kickoff Return Yards	71	Jerick McKinnon	at New York Jets	9/20/20
Most Punt Returns	4	River Cracraft	vs. Seattle	1/3/21
Most Punt Return Yards	36	River Cracraft	vs. Seattle	1/3/21
Most Interceptions	2	Jamar Taylor	at New England	10/25/20
Most Interception Return Yardage	51	Emmanuel Moseley	at New England	10/25/20
Most Tackles	15	Emmanuel Moseley	vs. Arizona	9/13/20
Most Sacks	2.0	Two times, most recently		
		Arik Armstead	at Dallas	12/20/20



BAY _____

2020 SAN FRANCISCO 49ERS TURNOVER BREAKDOWN

			TAKEAWAYS				
Date	Opponent	Turnover	Starting L.O.S.	Point of Turnover	Resulting L.O.S.	Otr.	Result (pts)
9/13	vs Arz.	Jaguiski Tartt INT (K. Murray)	ARZ 37	ARZ 42	ARZ 26	2	Field Goal (3)
9/20	at NYJ	None					
9/27	at NYG	D. Jordan FR	NYG 47	NYG 42	NYG 42	1	Field Goal (3)
		F. Warner INT (D. Jones)	NYG 25	NYG 32	NYG 32	2	Field Goal (3)
		T. Moore FR (M. Harris FF)	SF 41	SF 19	SF 19	4	End of Game (0)
10/4	vs. Phi.	A. Al-Shaair INT (C. Wentz)	SF 39	SF 35	SF 35	1	Punt (0)
10/11	vs. Mia.	None					. , ,
10/18	vs. LAR	J. Verrett INT (J. Goff)	SF 2*	Endzone	SF 20	3	Punt (0)
10/25	at NE	F. Warner INT (C. Newton)	NE 27	NE 41	NE 38	2	Touchdown (6)
		E. Moseley INT (C. Newton)	NE 38	SF 4	NE 45	2	Interception (0)
		J. Taylor INT (C. Newton)	SF 34	SF 23	SF 31	3	Field Goal (3)
		J. Taylor INT (J. Stidham)	SF 22	SF 18	SF 18	4	Punt (0)
11/1	at Sea.	None					
11/5	vs. GB	None					
11/15	at NO	M. Harris FR (ST)	SF 13	NO 44	NO 49	1	Field Goal (3)
		M. Harris FR (T. Moore FF)	SF 42	SF 36	SF 34	4	Interception (0)
11/29	at LAR	K. Givens FR (J. Ward FF)	LAR 41	LAR 45	SF 49	1	Interception (0)
		R. Sherman INT (J. Goff)	LAR 36	SF 37	LAR 45	1	Fumble (0)
		K. Hyder Jr. FR (J. Ward FF)	SF 39	SF 36	SF 46	2	Missed Field Goal (0)
		J. Kinlaw INT (J. Goff)	LAR 27	LAR 27	Endzone	3	Touchdown (7)
12/7	vs. Buf.	F. Warner FR	BUF 1	BUF 0	BUF 3	1	Touchdown (7)
12/13	vs. Was.	J. Verrett INT (A. Smith)	WAS 42	SF 38	SF 38	2	Fumble (0)
12/20	at Dal.	None					
12/26	at Arz.	F. Warner FR (F. Warner FF)	ARZ 25	ARZ 36	ARZ 36	3	Punt (0)
		A. Witherspoon INT (K. Murray)	SF 14	Endzone	SF 20	4	Missed Field Goal (0)
1/3	vs. Sea.	None					

Regular Season Totals: 20 takeaways resulted in 35 points

L.O.S. – Line of scrimmage

* - Red zone play

(ST) - Special teams play

(TB) – Touchback



2020 SAN FRANCISCO 49ERS TURNOVER BREAKDOWN

		G	VEAWAYS				
Date	Opponent	Turnover	Starting L.O.S.	Point of Turnover	Resulting L.O.S.	Qtr.	Result (pts)
9/13	vs. Arz.	None					
9/20	at NYJ	N. Mullens INT (P. Desir)	SF 39	SF 45	SF 22	3	Field Goal (3)
9/27	at NYG	None					
10/4	vs. Phi.	N. Mullens INT (T. Taylor)	PHI 14*	PHI 6	PHI 27	2	Punt (0)
		N. Mullens FUMBLE (C. LeBlanc FF)	SF 45	SF 42	SF 42	4	Touchdown (7)
		N. Mullens INT (A. Singleton)	SF 25	SF 30	Endzone	4	Touchdown (7)
10/11	vs. Mia.	J. Garoppolo INT (B. McCain)	SF 25	MIA 44	SF 37	2	Field Goal (3)
		J. Garoppolo INT (X. Howard)	SF 25	SF 48	SF 19	2	Field Goal (3)
		C. Beathard FUMBLE (E. Ogbah FF)	SF 42	SF 31	SF 31	4	End of Game (0)
<u>10/18</u>	vs. LAR	None					
10/25	at NE	J. Garoppolo INT (D. McCourty)	SF 35	NE 44	NE 48	1	Field Goal (3)
		J. Garoppolo INT (J. Jackson)	NE 45	NE 2	NE 2	2	Halftime (0)
11/1	at Sea.	J. Garoppolo INT (D. Reed)	SEA 20	SEA 13	SEA 14	1	Touchdown (6)
		D. Pettis FUMBLE (C. Barton FF) (ST)	SEA 35	SF 21	SF 21	3	Touchdown (7)
11/5	vs. GB	N. Mullens INT (R. Greene)	50	GB 45	SF 38	2	Touchdown (7)
		N. Mullens FUMBLE (Z. Smith FF)	GB 44	SF 48	SF 47	3	Field Goal (3)
11/15	at NO	K. Webster FUMBLE (ST)	NO 41	SF 22	SF 21	2	Touchdown (7)
		N. Mullens INT (M. Jenkins)	NO 32	NO 24	NO 33	3	Punt (0)
		R. James FUMBLE (ST)	NO 31	SF 21	SF 22	4	Touchdown (7)
		N. Mullens INT (P. Robinson)	NO 18*	Endzone	NO 20	4	End of Game (0)
11/29	at LAR	N. Mullens INT (J. Fuller)	LAR 35	LAR 27	LAR 27	1	Field Goal (3)
		J. Wilson Jr. FUMBLE (S. Joseph–Day FF)	LAR 45	LAR 45	LAR 48	1	Punt (0)
		R. Mostert FUMBLE (A. Donald FF)	SF 25	SF 23	Endzone	3	Touchdown (7)
12/7	vs. Buf.	N. Mullens INT (M. Hyde)	SF 25	SF 38	SF 5	3	Field Goal (3)
		N. Mullens INT (T. White)	BUF 5*	BUF 2	BUF 2	4	Punt (0)
12/13	vs. Was.	J. Wilson Jr. FUMBLE (C. Young FF)	SF 31	SF 29	SF 26	2	Field Goal (3)
		N. Mullens FUMBLE (D. Payne FF)	SF 49	SF 43	Endzone	2	Touchdown (7)
		N. Mullens INT (K. Curl)	WAS 24	WAS 24	Endzone	3	Touchdown (7)
12/20	at Dal.	R. James FUMBLE (D. Armstrong FF) (ST)	DAL 35	SF 22	SF 22	1	Touchdown (7)
		N. Mullens FUMBLE (D. Lawrence FF)	SF 27	SF 18	SF 24	1	Touchdown (7)
		N. Mullens INT (D. Wilson)	SF 16	SF 28	SF 28	4	Field Goal (3)
		N. Mullens INT (A. Brown)	SF 49	DAL 40	SF 46	4	Touchdown (7)
12/26	at Arz.	C. Beathard FUMBLE (H. Reddick FF)	SF 48	SF 39	SF 47	2	Halftime (0)
1/3	vs. Sea.	C. Beathard FUMBLE (B. Mayowa FF)	SF 25	SF 16	SF 17	4	Touchdown (7)

Regular Season Totals: 31 giveaways resulted in 124 points

L.O.S. - Line of scrimmage

* - Red zone play

(ST) - Special teams play

(TB) – Touchback

GAME-BY-GAME TURNOVER DIFFERENTIAL

<u>Date</u>	<u>Орр</u>	<u>Takeaways</u>	<u>Giveaways</u>	Game Total	<u>Total</u>
9/13	Arz.	1	0	+1	+1
9/20	at NYJ	0	1	-1	0
9/27	at NYG	3	0	+3	+3
10/4	Phi.	1	3	-2	+1
10/11	Mia.	0	3	-3	-2
10/18	LAR	1	0	+1	-1
10/25	at NE	4	2	+2	+1
11/1	at Sea.	0	2	-2	-1
11/5	GB	0	2	-2	-3
11/15	at NO	2	4	-2	-5
11/29	at LAR	4	3	+1	-4
12/7	Buf.	1	2	-1	-5
12/13	Was.	1	3	-2	-7
12/20	at Dal.	0	4	-4	-11
12/26	at Arz.	2	1	+1	-10
1/3	Sea.	0	1	-1	-11

2021 MEDIA GUIDE 42

SAN FRANCISCO 49ERS



2020 SAN FRANCISCO 49ERS THIRD DOWN EFFICIENCY

	49ERS THIRD-AND												
Date	Орр	1	2	3	4	5	6	7	8	9	10	11+	Totals
9/13	Arz.	0/0	0/0	0/2	0/1	1/3	0/0	0/0	1/1	0/1	0/0	0/3	2/11
9/20	at NYJ	0/0	1/2	1/1	1/2	0/0	1/2	0/1	1/2	1/2	0/0	1/1	7/13
9/27	at NYG	2/2	1/1	0/0	0/0	0/1	1/2	0/0	2/2	1/1	1/1	0/2	8/12
10/4	Phi.	2/2	0/0	0/0	0/0	1/1	1/1	1/1	0/0	0/0	0/3	0/3	5/11
10/11	Mia.	1/2	0/0	1/1	0/0	0/1	0/0	0/1	0/0	0/0	0/2	0/3	2/10
10/18	LAR	1/1	1/1	0/0	0/0	0/2	0/1	2/3	1/1	0/1	0/1	0/2	5/13
10/25	at NE	1/1	0/0	1/1	1/1	0/0	0/0	0/1	1/2	0/0	0/0	1/3	5/9
11/1	at Sea.	2/2	0/1	1/1	0/1	1/4	0/0	0/1	1/1	1/1	0/0	0/1	6/13
11/5	GB	1/1	1/1	0/0	0/2	0/2	0/1	1/1	0/0	0/0	0/1	0/1	3/10
11/15	at NO	2/3	1/1	0/0	1/1	1/3	0/0	1/2	0/0	0/1	1/1	0/4	7/16
11/29	at LAR	1/2	1/2	0/1	0/0	0/1	0/2	0/1	0/0	0/0	1/3	0/2	3/14
12/7	Buf.	1/2	2/2	0/0	0/0	0/2	1/2	0/0	0/0	0/0	2/2	0/1	6/11
12/13	Was.	0/1	0/1	0/0	1/2	0/0	1/2	0/0	0/1	0/1	1/1	1/6	4/15
12/20	at Dal.	3/4	1/2	0/0	0/0	0/1	0/1	1/2	0/1	0/0	0/1	1/3	6/15
12/26	at Arz	1/1	0/0	0/1	0/0	0/0	0/0	0/1	0/1	0/0	1/2	0/3	2/9
1/3	at Sea.	0/1	1/1	1/3	0/1	0/1	1/2	0/1	2/3	0/0	0/0	1/2	6/15
Regular	Season Totals:	18/25	10/15	5/11	4/11	4/22	6/16	6/16	9/15	3/8	7/18	5/40	77/197
		72.0	66.7	45.5	36.4	18.2	37.5	37.5	60.0	37.5	38.9	12.5	39.1

					OPF	PONENTS T	HIRD-AND						
Date	Орр	1	2	3	4	5	6	7	8	9	10	11+	Totals
9/13	Arz.	2/2	0/0	0/0	0/0	0/2	2/3	1/2	1/1	0/0	0/2	1/2	7/14
9/20	at NYJ	0/1	0/0	2/4	1/1	2/2	0/0	0/2	0/0	0/1	0/1	0/2	5/14
9/27	at NYG	1/1	1/1	0/0	0/0	0/0	0/0	0/1	1/1	0/2	0/2	1/2	4/10
10/4	Phi.	2/2	1/1	1/1	0/0	0/0	0/2	0/0	0/4	0/2	0/0	0/1	4/13
10/11	Mia.	0/1	0/0	2/3	0/0	0/2	0/0	0/0	0/1	0/0	0/2	2/3	4/12
10/18	LAR	0/0	0/1	0/0	1/2	0/1	1/2	0/1	0/2	1/1	1/1	0/1	4/12
10/25	at NE	0/0	0/0	0/0	0/2	0/1	1/2	0/0	0/0	0/0	0/0	0/1	1/6
11/1	at Sea.	1/1	2/2	2/2	0/0	1/2	1/1	0/0	1/1	0/1	1/2	0/3	9/15
11/5	GB	1/2	0/0	2/2	1/2	1/2	0/0	1/1	0/2	0/0	0/0	0/1	6/12
11/15	at NO	1/1	0/3	1/1	0/2	0/1	0/0	0/0	0/1	0/0	0/0	0/3	2/12
11/29	at LAR	3/4	0/2	0/1	0/1	0/1	1/1	0/0	0/0	0/1	0/0	0/2	4/13
12/7	Buf.	2/4	0/0	0/0	0/0	1/1	1/2	0/1	0/0	0/0	0/0	0/1	4/9
12/13	Was.	1/1	1/1	0/1	0/0	0/1	1/2	0/3	0/2	0/0	0/2	0/2	3/15
12/20	at Dal.	2/2	0/1	0/0	0/1	1/2	0/1	1/2	0/0	1/2	0/2	1/2	6/15
12/26	at Arz	1/2	1/1	1/1	1/2	0/1	0/1	0/1	0/3	0/0	0/2	0/2	4/16
1/3	at Sea.	3/3	0/0	0/1	0/1	0/0	1/1	0/1	0/2	0/1	0/1	0/1	4/12
Regular	Season Totals:	20/27	6/13	11/17	4/14	6/19	9/18	3/15	3/20	2/11	2/17	5/29	71/200
		74.1	46.2	64.7	28.6	31.6	50.0	20.0	15.0	18.2	11.8	17.2	35.5



2020 SAN FRANCISCO 49ERS RED ZONE PRODUCTION

							SAN	FRAN	CISCO ^Z	I9ERS						
Date	Орр	Poss	TD	PAT	2-Pt.	FG	MFG/ BFG	INT	FUM	DWNS/ Punt	HF	GM	PTS	TD%	SCORE PCT.	PTS/ POSS
9/13	Arz.	4	1	1	0	1	0	0	0	2	0	0	10	25.0%	50.0%	2.5
9/20	at NYJ	3	3	3	0	0	0	0	0	0	0	0	21	100.0%	100.0%	7.0
9/27	at NYG	6	4	3	0	2	0	0	0	0	0	0	33	66.7%	100.0%	5.5
10/4	Phi.	3	2	1	0	0	0	1	0	0	0	0	13	66.7%	66.7%	4.3
10/11	Mia.	3	2	2	0	1	0	0	0	0	0	0	17	66.7%	100.0%	5.7
10/18	LAR	2	2	2	0	0	0	0	0	0	0	0	14	100.0%	100.0%	7.0
10/25	at NE	5	4	3	0	1	0	0	0	0	0	0	30	80.0%	100.0%	6.0
11/1	at Sea.	4	4	3	0	0	0	0	0	0	0	0	27	100.0%	100.0%	6.8
11/5	GB	3	1	1	0	1	0	0	0	1	0	0	10	33.3%	66.7%	3.3
11/15	at NO	3	1	1	0	1	0	1	0	0	0	0	10	33.3%	66.7%	3.3
11/29	at LAR	1	1	1	0	0	0	0	0	0	0	0	7	100.0%	100.0%	7.0
12/7	Buf.	5	3	3	0	0	0	1	0	1	0	0	21	60.0%	60.0%	4.2
12/13	Was.	2	2	2	0	0	0	0	0	0	0	0	14	100.0%	100.0%	7.0
12/20	at Dal.	4	3	3	0	1	0	0	0	0	0	0	24	75.0%	100.0%	6.0
12/26	at Arz.	3	2	1	0	0	1	0	0	0	0	0	13	66.7%	66.7%	4.3
1/3	Sea.	4	2	2	0	2	0	0	0	0	0	0	20	50.0%	100.0%	5.0
TOTALS		55	37	32	0	10	1	3	0	4	0	0	284	67.3%	85.5%	5.2

								OPPO	<u> </u>							
Date	Орр	Poss	TD	PAT	2-Pt.	FG	MFG/ BFG	INT	FUM	DWNS/ Punt	HF	GM	PTS	TD%	SCORE PCT.	PTS/ POSS
9/13	Arz.	2	2	2	0	0	0	0	0	0	0	0	14	100.0%	100.0%	7.0
9/20	at NYJ	2	0	0	0	2	0	0	0	0	0	0	6	0.0%	100.0%	3.0
9/27	at NYG	0	0	0	0	0	0	0	0	0	0	0	0	_	_	_
10/4	Phi.	2	1	0	1	1	0	0	0	0	0	0	11	50.0%	100.0%	5.5
10/11	Mia.	6	3	3	0	3	0	0	0	0	0	0	30	50.0%	100.0%	5.0
10/18	LAR	3	1	0	0	1	0	1	0	0	0	0	9	33.3%	66.7%	3.0
10/25	at NE	0	0	0	0	0	0	0	0	0	0	0	0	_	_	_
11/1	at Sea.	4	4	4	0	0	0	0	0	0	0	0	28	100.0%	100.0%	7.0
11/5	GB	3	2	2	0	1	0	0	0	0	0	0	17	66.7%	100.0%	5.7
11/15	at NO	4	3	3	0	1	0	0	0	0	0	0	24	75.0%	100.0%	6.0
11/29	at LAR	1	1	1	0	0	0	0	0	0	0	0	7	100.0%	100.0%	7.0
12/7	Buf.	5	2	2	0	2	0	0	0	1	0	0	20	40.0%	80.0%	4.0
12/13	Was.	2	0	0	0	2	0	0	0	0	0	0	6	0.0%	100.0%	3.0
12/20	at Dal.	3	3	3	0	0	0	0	0	0	0	0	21	100.0%	100.0%	7.0
12/26	at Arz.	3	1	0	0	1	0	1	0	0	0	0	9	33.3%	66.7%	3.0
1/3	Sea.	5	3	2	0	2	0	0	0	0	0	0	26	60.0%	100.0%	5.2
TOTALS		45	26	22	1	16	0	2	0	1	0	0	228	57.8%	93.3%	5.1





2020 SAN FRANCISCO 49ERS BIG PLAYS

Rushes of 10-yards or more; Pass completions of 20-yards or more; Returns of 30-yards or more

	1				
- 171		inn i			. 1 1 1 1 1
	,,,,,,,,,,,,,,,,,,,,,,,,,,,,,,,,,,,,,,,		115		
	,,,,,,,,,,,,,,,,,,,,,,,,,,,,,,,,,,,,,,,	7418		1.474	11 W A
				IRI7 1	

				U/ 1U/ LU Y
			CARDINALS	
Run	Pass	Ret.	Description	
11			Kenyan Drake run	
20			Chase Edmonds run	
		42	Chase Edmonds kickoff return	
25			Kyler Murray run	
11			Kyler Murray run	
22t			Kyler Murray run	
10			Kenyan Drake run	
15			Kyler Murray run	
	33		Kyler Murray to DeAndre Hopkins	
				o loo loo at u

			49EKS
Run	Pass	Ret.	Description
14			Raheem Mostert run
	76t		Jimmy Garoppolo to Raheem Mostert
16			Jerick McKinnon run
	41		Jimmy Garoppolo to Kyle Juszczyk
10			Tevin Coleman run

9/20/20 AT NEW YORK JETS

	49ERS									
Run	Pass	Ret.	Description							
80t			Raheem Mostert run							
55			Jerick McKinnon run							
	24		Nick Mullens to Kendrick Bourne							
16t			Jerick McKinnon run							

			JETS	
Run	Pass	Ret.	Description	
13			Frank Gore run	
12			Josh Malone run	
		32	Josh Malone kickoff return	
10			La'Mical Perine	
	27		Sam Darnold to Chris Hogan	
	30t		Sam Darnold to Braxton Berrios	

9/27/20 AT NEW YORK GIANTS

			49ERS	
Run	Pass	Ret.	Description	
	20		Nick Mullens to Trent Taylor	
	20		Nick Mullens to Ross Dwelley	
11			Jerick McKinnon run	
10t			Jerick McKinnon run	
	26		Nick Mullens to Jerick McKinnon	
19t			Brandon Aiyuk run	
	20		Nick Mullens to Branon Aiyuk	

Run	Pass	Ret.	Description	
19			Daniel Jones run	
	23		Daniel Jones to Darius Slayton	
23			Daniel Jones run	
	29		Daniel Jones to Damion Ratley	
	22		Daniel Jones to Darius Slayton	

10/4/20 VS. PHILADELPHIA

			EAGLES
Run	Pass	Ret.	Description
	20		Carson Wentz to Greg Ward
	28		Carson Wentz to Miles Sanders
11t			Carson Wentz run
14			Jalen Hurts run
	23		Carson Wentz to Richard Rodgers
	42t		Carson Wentz to Travis Fulgham
		30t	Alex Singleton INT return

			43EK5
Run	Pass	Ret.	Description
15			Jerick McKinnon run
10			Deebo Samuel run
38t			Brandon Aiyuk run
	38		Nick Mullens to George Kittle
11			Jerick McKinnon run
	20		Nick Mullens to George Kittle
	20		C.J. Beathard to Kendrick Bourne



\times \times \times \times

2020 SAN FRANCISCO 49ERS BIG PLAYS

Rushes of 10-yards or more; Pass completions of 20-yards or more; Returns of 30-yards or more

-	п	h b 1	//	VS.			
			//	1115			
						1.11	
	ш				ш	1411	VII.

			DOLPHINS
Run	Pass	Ret.	Description
	47		Ryan Fitzpatrick to Preston Williams
	28		Ryan Fitzpatrick to DeVante Parker
17			Ryan Fitzpatrick run
	22t		Ryan Fitzpatrick to DeVante Parker
	70		Ryan Fitzpatrick to Mike Gesicki
	31		Ryan Fitzpatrick to Matt Breida
	32t		Ryan Fitzpatrick to Preston Williams
21			Myles Gaskin run
12			Matt Breida run

			49ERS
Run	Pass	Ret.	Description
37			Raheem Mostert run
11			Raheem Mostert run
	20		Jimmy Garoppolo to Brandon Aiyuk

10/18/20 VS. LOS ANGELES RAMS

				IU/ IU/ LU VJ. LI
			RAMS	
Run	Pass	Ret.	Description	
10			Jared Goff run	
18			Darrell Henderson Jr. run	
11			Darrell Henderson Jr. run	
	31		Jared Goff to Tyler Higbee	
11			Darrell Henderson Jr. run	
13			Darrell Henderson Jr. run	
	40t		Jared Goff to Josh Reynolds	

			49ERS	
Run	Pass	Ret.	Description	
	35		Jimmy Garoppolo to Deebo Samuel	
15			Raheem Mostert run	
	44t		Jimmy Garoppolo to George Kittle	
	25		Jimmy Garoppolo to Kendrick Bourne	
10			JaMycal Hasty run	

10/25/20 AT NEW ENGLAND

			49ERS
Run	Pass	Ret.	Description
	23		Jimmy Garoppolo to Deebo Samuel
13			Jeff Wilson Jr. run
	20		Jimmy Garoppolo to Brandon Aiyuk
17			Jeff Wilson Jr. run
20			JaMycal Hasty run
16t			Jeff Wilson Jr. run
		51	Emmanuel Moseley INT return
	23		Jimmy Garoppolo to Brandon Aiyuk
40	35		Jimmy Garoppolo to Brandon Aiyuk
10			Kyle Juszczyk run

Run	Pass	Ret.	Description	
		33	Gunner Olszewski kickoff return	
	20		Cam Newton to Jakobi Meyers	
		31	Gunner Olszewski kickoff return	
12			Damien Harris run	
	21		Cam Newton to Jakobi Meyers	
10			Damien Harris run	

11/1/20 AT SEATTLE

			49ERS
Run	Pass	Ret.	Description
12			Tevin Coleman run
	25		Nick Mullens to George Kittle
	33		Nick Mullens to Brandon Aiyuk
	20		Nick Mullens to Kendrick Bourne
	29		Nick Mullens to Trent Taylor

		SEAMAWKS
Pass	Ret.	Description
		David Moore run
46t		Russell Wilson to DK Metcalf
35		Russell Wilson to DK Metcalf
		Russell Wilson run
		David Moore run
	46t	46t





2020 SAN FRANCISCO 49ERS BIG PLAYS

Rushes of 10-yards or more; Pass completions of 20-yards or more; Returns of 30-yards or more

	11/5/20 VS. GREEN BAY									
			PACKERS		49ERS					
Run	Pass	Ret.	Description	Run	Pass	Ret.	Description			
11			Aaron Jones run			30	Jerick McKinnon kickoff return			
	36t		Aaron Rodgers to Davante Adams		43		Nick Mullens to Richie James			
11			Aaron Jones run	11			Jerick McKinnon run			
	52t		Aaron Rodgers to Marquez Valdes-Scantling			34	Austin Walter kickoff return			
	49		Aaron Rodgers to Davante Adams		47		Nick Mullens to Richie James			
	24		Aaron Rodgers to Tyler Ervin		36		Nick Mullens to Ross Dwelley			
	34		Aaron Rodgers to Davante Adams		41t		Nick Mullens to Richie James			

11/15/20 AT NEW ORLEANS

49ERS						
Run	Pass	Ret.	Description			
	22		Nick Mullens to Ross Dwelley			
	27		Nick Mullens to Austin Walter			
	26		Nick Mullens to Jordan Reed			
	22		Nick Mullens to Brandon Aiyuk			

SAINTS					

11/29/20 AT LOS ANGELES RAMS

	49ERS						
Run	Pass	Ret.	Description				
	33		Nick Mullens to Deebo Samuel				
	26		Nick Mullens to Deebo Samuel				
10			Jeff Wilson Jr. run				
10			Raheem Mostert run				
19			Jerick McKinnon run				
	26		Nick Mullens to Deebo Samuel				
	29		Nick Mullens to Richie James				
	20		Nick Mullens to Kyle Juszczyk				
	24		Nick Mullens to Deebo Samuel				

KAMS					
Run	Pass	Ret.	Description		
	30		Jared Goff to Robert Woods		
	33		Jared Goff to Cooper Kupp		
61			Cam Akers run		

Brandon Aiyuk Brandon Aiyuk Deebo Samuel

Deebo Samuel

12/7/20 VS. BUFFALO

			BILLS				49ERS
Run	Pass	Ret.	Description	Run	Pass	Ret.	Description
	31		Josh Allen to Cole Beasley	16			Raheem Mostert run
	35		Josh Allen to Cole Beasley	12			Jeff Wilson Jr. run
	22		Josh Allen to Gabriel Davis	18			Jeff Wilson Jr. run
	20		Josh Allen to Cole Beasley		20		Nick Mullens to Brand
	23t		Josh Allen to Isaiah McKenzie		49		Nick Mullens to Brand
		33	Micah Hyde INT return		22		Nick Mullens to Deebo
15			Devin Singletary run	10			Raheem Mostert run
	28t		Josh Allen to Gabriel Davis		23		Nick Mullens to Deebo
15	35 22 20 23t	33	Josh Allen to Cole Beasley Josh Allen to Gabriel Davis Josh Allen to Cole Beasley Josh Allen to Isaiah McKenzie Micah Hyde INT return Devin Singletary run	18	49 22		



\times \times \times \times

2020 SAN FRANCISCO 49ERS BIG PLAYS

Rushes of 10-yards or more; Pass completions of 20-yards or more; Returns of 30-yards or more

	/mm			INGTON
	// -	1115 1		$M = M \times M$
8 b 7	/ []	117 1	11// 10/10/1	10171110
 		V 14. 1	A'# A (!	

			,,				
	FOOTBALL TEAM						
Run	Pass	Ret.	Description				
11			J.D. McKissic run				
		47t	Chase Young fumble return				
17			J.D. McKissic run				
17			J.D. McKissic run				
		76t	Kamren Curl INT return				

	49EKS					
Run	Pass	Ret.	Description			
11			Jeff Wilson Jr. run			
14			Raheem Mostert run			

12/20/20 AT DALLAS

49ERS				
Run	Pass	Ret.	Description	
17			Raheem Mostert run	
	22		Nick Mullens to Richie James	
10			Raheem Mostert run	
	23		Nick Mullens to Richie James	
10			Jeff Wilson Jr. run	
	25		Nick Mullens to Kyle Juszczyk	
12			Jeff Wilson Jr. run	
	23		C.J. Beathard to Jerick McKinnon	
	26		C.J. Beathard to Brandon Aiyuk	
	49t		C.J. Beathard to Kendrick Bourne	
				10 100 10

Run	Pass	Ret.	Description
		30	Rico Dowdle kickoff return
	20		Andy Dalton to Tony Pollard
	22		Andy Dalton to CeeDee Lamb
	45		Andy Dalton to CeeDee Lamb
		33	Rick Dowdle kickoff return
40t			Tony Pollard run
		47t	CeeDee Lamb kickoff return

12/26/20 AT ARIZONA

	49ERS						
Run	Pass	Ret.	Description				
	24		C.J. Beathard to George Kittle				
	21t		C.J. Beathard to Jeff Wilson Jr.				
14			Jeff Wilson Jr. run				
17			C.J. Beathard run				
11			Jeff Wilson Jr. run				
15			Jeff Wilson Jr. run				
16			Brandon Aiyuk run				
23			Jeff Wilson Jr. run				
	27		C.J. Beathard to George Kittle				
34			Jeff Wilson Jr. run				
25			Jeff Wilson Jr. run				
	23		C.J. Beathard to George Kittle				
12			Jeff Wilson Jr. run				

	20	
	38	Kyler Murray to Christian Kirk
10		Kenyan Drake run
11		Kyler Murray run
11		Kyler Murrary run
	45	Kyler Murray to KeeSean Johnson
30		Kyler Murray run
30		

1/3/21 VS. SEATTLE

	SEAHAWKS			
Run	Pass	Ret.	Description	
	29		Russell Wilson to Chris Carson	
	26		Russell Wilson to Tyler Lockett	
	20		Russell Wilson to Will Dissly	
11			Russell Wilson run	
16			Russell Wilson run	

	49ERS			
Run	Pass	Ret.	Description	
	45		C.J. Beathard to Richie James	
18			Jeff Wilson Jr. run	
	41		C.J. Beathard to George Kittle	
	27		C.J. Beathard to Kendrick Bourne	
	21		C.J. Beathard to Kendrick Bourne	

TEAM TOTALS

Won in Overtime

By 49ers: 12/16/18 49ers win vs. Seattle, 26–23
By Opponent: 11/11/19 Seahawks win vs. Seattle, 27–24
Giants win vs. New York, 20–17 – NFC–C

Won by Scoring in the Last Two Minutes of Regulation

By 49ers: 11/29/20 49ers win at Los Angeles Rams, 23–20 (last score at 0:00)

1/5/14 49ers win at Green Bay, 23–20 (last score at 0:00) – NFC–WC

By Opponent: 12/15/19 Falcons win vs. Atlanta, 29–22 (last score at 0:00)

1/20/91 Giants win vs. New York, 15–13 (last score at 0:00) – NFC–C

Tied Game by Scoring in the Last Two Minutes of Regulation

By 49ers: 11/11/19 49ers loss vs. Seattle, 24–27 (0T) (tied game at 0:01) By 0pponent: 10/15/18 Packers win at Green Bay, 33–30 (tied game at 1:55)

Shutout

By 49ers: 10/20/19 49ers win at Washington, 9–0

12/29/96 49ers win vs. Philadelphia, 14-0 - NFC-WC

By Opponent: 11/21/10 Buccaneers win vs. Tampa Bay, 21-0

Won by 20-or-More Points

By 49ers: 10/25/20 49ers win at New England, 33–6 1/29/95 49ers win at San Diego, 49–26 – SB XXIX

By Opponent: 10/11/20 Dolphins win vs. Miami, 43–17

1/12/03 Buccaneers win at Tampa Bay, 31–6 – NFC–D

Won After Trailing by 20-or-More Points

By 49ers: 10/2/11 49ers win at Philadelphia, 24–23 (Eagles ahead 23–3 in 3rd Q)

1/5/03 49ers win vs. New York, 39–38 (Giants ahead 38–14 in 3rd Q) – NFC–WC

By Opponent: 12/20/14 Chargers win vs. San Diego, 38–35 (OT) (49ers ahead 28–7 in 2nd Q)

Held a 28-or-More Point Lead

By 49ers: 11/24/19 49ers win vs. Green Bay, 37–8 (49ers ahead 37–8 in 4th Q)

1/29/95 49ers win vs. San Diego, 49–26 (49ers ahead 49–18 in 4th Q) – SB XXIX

By Opponent: 11/5/20 Packers win vs. Green Bay, 34–17 (Packers ahead 34–3 in 4th Q)

1/4/87 Giants win at New York, 49–3 (Giants ahead 49–3 in 4th Q) – NFC–D

Held a 21-or-More Point Lead

By 49ers: 10/25/20 49ers win at New England, 33–6 (49ers ahead 33–6 in 4th Q)

1/19/20 49ers win vs. Green Bay, 37–20 (49ers ahead 34–13 in 4th Q) – NFC–C

By Opponent: 11/5/20 Packers win vs. Green Bay, 34–17 (Packers ahead 34–10 in 4th Q)

2/3/13 Ravens win vs. Baltimore, 34–31 (Ravens ahead 28–6 in 3rd Q) – SB XLVII

Scored 20-or-More Points in a Quarter

By 49ers: 11/1/20 49ers loss at Seattle, 27–37 (20 points, 4th Q)

1/19/20 49ers win vs. Green Bay, 37–20 (20 points, 2nd Q) – NFC–C
By Opponent: 1/3/21 Seahawks win vs. Seattle, 26–23 (20 points, 4th Q)

2/2/20 Chiefs win at Kansas City, 31–20 (21 points, 4th Q) – SB LIV

Scored 20-or-More Points in a Half

By 49ers: 1/3/21 49ers loss vs. Seattle, 23–26 (20 points, 2nd half)

1/19/20 49ers win vs. Green Bay, 37–20 (27 points, 1st half) – NFC–C

By Opponent: 1/3/21 Seahawks win vs. Seattle, 26–23 (20 points, 2nd half)

2/2/20 Chiefs win at Kansas City, 31–20 (21 points, 2nd half) – SB LIV

Held Opponent without a Touchdown

By 49ers: 10/25/20 49ers win at New England, 33–6 (2 FGs)

12/29/96 49ers win vs. Philadelphia, 14-0 - NFC-WC

By Opponent: 10/20/19 Redskins loss at Washington, 0–9 (3 FGs)

1/12/03 Buccaneers win at Tampa Bay, 31–6 (2 FGs) – NFC–D

Touchdowns Scored by Offense and Defense

By 49ers: 11/29/20 49ers win at Los Angeles Rams, 23–20 (1 offense, 1 defense)

1/3/98 49ers win vs. Minnesota, 38–22 (4 offense, 1 defense) – NFC–D

By Opponent: 11/29/20 Rams loss at Los Angeles, 20–23 (1 offense, 1 defense)

1/13/12 Packers loss vs. Green Bay, 31–45 (3 offense, 1 defense) – NFC–D

2021 MEDIA GUIDE

434

TEAM TOTALS

Touchdowns Scored by Offense, Defense and Special Teams

By 49ers: 10/4/09 49ers win vs. St. Louis, 35–0 (2 offense, 2 defense, 1 special teams)
By Opponent: 9/23/07 Steelers win at Pittsburgh, 37–16 (2 offense, 1 defense, 1 special teams)

Safety Scored

By 49ers: 10/28/18 Penalty on Josh Rosen enforced in the end zone at Arizona

2/3/13 Sam Koch ran out of bounds in end zone, forced by Chris Culliver vs. Baltimore – SB XLVII

By Opponent: 10/27/19 Bruce Irvin sacked Jimmy Garoppolo in the end zone vs. Carolina

Successful Two Point Conversion

By 49ers: 12/13/20 Nick Mullens to Kendrick Bourne vs. Washington

1/5/03 Jeff Garcia pass to Terrell Owens vs. New York Giants – NFC–WC

By Opponent: 10/4/20 Carson Wentz pass to Zach Ertz vs. Philadelphia

1/14/12 Drew Brees pass to Darren Sproles vs. New Orleans - NFC-D

Failed Two Point Conversion Attempt

By 49ers: 11/1/20 Pass failed from Nick Mullens to Jerick McKinnon at Seattle

2/3/13 Pass failed from Colin Kaepernick to Randy Moss vs. Baltimore – SB XLVII

By Opponent: 12/26/20 Pass failed from Kyler Murray to DeAndre Hopkins at Arizona

1/19/20 Pass failed from Aaron Rodgers to Davante Adams vs. Green Bay - NFC-C

OFFENSIVE TOTALS

500-or-More Total Net Yards of Offense

By 49ers: 12/8/19 49ers win at New Orleans, 48–46 (516; 162 rushing, 354 passing)

1/12/13 49ers win vs. Green Bay, 45–31 (579; 323 rushing, 256 passing) – NFC–D

Per Oppoperty 10/15/19 Processor win at Cropp Bay, 23, 20 (521, 116 rushing, 405 passing)

By Opponent: 10/15/18 Packers win at Green Bay, 33-30 (521; 116 rushing, 405 passing)

400-or-More Total Net Yards of Offense

By 49ers: 12/20/20 49ers loss at Dallas, 33–41 (458; 150 rushing, 308 passing)

2/3/13 49ers loss vs. Baltimore, 31–34 (468; 182 rushing, 286 passing) – SB XLVII

By Opponent: 12/7/20 Bills win vs. Buffalo, 34–24 (449; 81 rushing, 368 passing)

1/20/13 Falcons loss at Atlanta, 24–28 (477; 81 rushing, 396 passing) – NFC–C

300-or-More Net Yards Rushing by Team

By 49ers: 12/20/14 49ers loss vs. Chargers, 35–38 (OT) (355)

1/12/13 49ers win vs. Green Bay, 45–31 (323) – NFC–D

By Opponent: 10/16/16 Bills win at Buffalo, 45–16 (312)

200-or-More Net Yards Rushing by Team

By 49ers: 12/26/20 49ers win at Arizona, 20–12 (227)

1/19/20 49ers win vs. Green Bay, 37–20 (285) – NFC–C

By Opponent: 10/22/17 Cowboys win vs. Dallas, 40–10 (265)

1/4/87 Giants win at New York, 49–3 (216) – NFC–D

Individual 200-Yard Rushing Game

By 49ers: 9/20/09 Frank Gore (16–207–2 TDs) vs. Seattle

1/19/20 Raheem Mostert (29–220–4 TDs) vs. Green Bay – NFC–C

By Opponent: 11/22/15 Thomas Rawls (30–209–1 TD) at Seattle

Individual 150-Yard Rushing Game

By 49ers: 12/26/20 Jeff Wilson Jr. (22–183) at Arizona

1/19/20 Raheem Mostert (29–220–4 TDs) vs. Green Bay – NFC–C

By Opponent: 11/5/17 Adrian Peterson (37–159) vs. Arizona

1/4/87 Joe Morris (24–159–2 TDs) at New York Giants – NFC–D

Individual 100-Yard Rushing Game

By 49ers: 12/26/20 Jeff Wilson Jr. (22–183) at Arizona

1/19/20 Raheem Mostert (29–220–4 TDs) vs. Green Bay – NFC–C

By Opponent: 12/1/19 Lamar Jackson (16–101–1 TD) at Baltimore

2/2/20 Damien Williams (17–104–1 TD) at Kansas City – SB LIV

Two 100-Yard Rushers in the Same Game

By 49ers: 12/20/14 Frank Gore (26–158–1 TD) & Colin Kaepernick (7–151–1 TD) vs. San Diego

1/12/13 Colin Kaepernick (16–181–2 TDs) and Frank Gore (23–119–1 TD) vs. Green Bay – NFC–D

By Opponent: 11/8/53 Skeets Quinlan (11–119) & Tank Younger (12–101–1 TD) at Los Angeles Rams

2021 MEDIA GUIDE

435



OFFENSIVE TOTALS

Consecutive 100-Yard Rushing Games

By 49ers: 11/12/18–11/25/18 Matt Breida (17–101–1 TD) vs. New York Giants; Matt Breida (14–106) at Tampa Bay

1/19/14-1/19/20 Colin Kaepernick (11-130) at Seattle - NFC-C; Tevin Coleman (22-105-2 TDs) vs. Minnesota - NFC-D;

Raheem Mostert (29-220-4 TDs) vs. Green Bay - NFC-C

By Opponent: 10/27/19-10/31/19 Christian McCaffrey (14-117-1 TD) vs. Carolina; Kenyan Drake (15-110-1 TD) at Arizona

12/31/83-1/8/84 Billy Sims (20-114-2 TDs) vs. Detroit - NFC-D; John Riggins (36-123-2 TDs) at Washington - NFC-C

Combined 200-Yard Rushing by Two Players

By 49ers: 12/26/20 201 by Jeff Wilson Jr. (22–183) and C.J. Beathard (3–18) at Arizona

1/19/20 263 by Raheem Mostert (29–220–4 TDs) and Deebo Samuel (2–43) vs. Green Bay – NFC–C

By Opponent: 10/22/17 208 by Ezekiel Elliott (26–147–2 TDs) and Rod Smith (8–61) vs. Dallas

Individual with 30-or-More Carries

By 49ers: 10/30/11 Frank Gore (31–134) vs. Cleveland By Opponent: 11/5/17 Adrian Peterson (37–159) vs. Arizona

1/8/84 John Riggins (36–123) at Washington – NFC–C

Individual with 25-or-More Carries

By 49ers: 9/21/17 Carlos Hyde (25–84–2 TDs) vs. Los Angeles Rams
1/19/20 Raheem Mostert (29–220–4 TDs) vs. Green Bay – NFC–C

By Opponent: 11/11/19 Chris Carson (25–89–1 TD) vs. Seattle

1/5/03 Tiki Barber (26–115) vs. New York Giants – NFC–WC

Rushing Play of 80-or-More Yards

By 49ers: 9/20/20 80t, Raheem Mostert at New York Jets

1/1/89 80t, Roger Craig vs. Minnesota – NFC–D

By Opponent: 12/9/07 84t, Chester Taylor vs. Minnesota

Rushing Play of 60-or-More Yards

By 49ers: 9/20/20 80t, Raheem Mostert at New York Jets

1/1/89 80t, Roger Craig vs. Minnesota – NFC-D

By Opponent: 11/29/20 61, Cam Akers at Los Angeles Rams

Rushing Play of 40-or-More Yards

By 49ers: 9/20/20 80t, Raheem Mostert; 55, Jerick McKinnon at New York Jets

1/19/14 58, Colin Kaepernick at Seattle – NFC–C

By Opponent: 12/20/20 40t, Tony Pollard at Dallas

1/19/14 40t, Marshawn Lynch at Seattle – NFC–C

Individual with Two-or-More Rushing Touchdowns

By 49ers: 10/25/20 Jeff Wilson Jr. (17–112–3 TDs) at New England

1/19/20 Raheem Mostert (29–220–4 TDs) vs. Green Bay – NFC–C

By Opponent: 12/20/20 Tony Pollard (12–69–2 TDs) at Dallas

1/12/03 Mike Alstott (17-60-2 TDs) at Tampa Bay - NFC-D

400 Net Yards Passing by Team

By 49ers: 11/17/19 49ers win vs. Arizona, 36–26 (408) By Opponent: 10/15/18 Packers win at Green Bay, 33–30 (405)

1/14/12 Saints loss vs. New Orleans, 32–36 (435) – NFC–D

300 Net Yards Passing by Team

By 49ers: 12/20/20 49ers loss at Dallas, 33–41 (308)

1/5/03 49ers win vs. New York Giants, 39–38 (356) – NFC–WC

By Opponent: 12/7/20 Bills win vs. Buffalo, 34–24 (368)

1/20/13 Falcons loss at Atlanta, 24–28 (396) – NFC–C

Individual with 50-or-More Pass Attempts

By 49ers: 10/7/18 C.J. Beathard (54–34–349–2 INTs–2 TDs) vs. Arizona

1/6/96 Steve Young (65–32–328–2 INTs–0 TDs) vs. Green Bay – NFC–D

By Opponent: 12/26/20 Kyler Murray (50-31-247-1 INT-0 TDs) at Arizona

1/22/12 Eli Manning (58–32–316–0 INTs–2 TDs) vs. New York Giants – NFC–C

Individual with 40-or-More Pass Attempts

By 49ers: 12/13/20 Nick Mullens (45–25–260–1 INT–1 TD) vs. Washington

1/14/12 Alex Smith (42-24-299-0 INTs-3 TDs) vs. New Orleans - NFC-D

By Opponent: 12/26/20 Kyler Murray (50-31-247-1 INT-0 TDs) at Arizona

2/2/20 Patrick Mahomes (42–26–286–2 INTs–2 TDs) at Kansas City – SB LIV

2021 MEDIA GUIDE

436

OFFENSIVE TOTALS

Individual with 30-or-More Pass Completions

By 49ers: 11/17/19 Jimmy Garoppolo (45–34–424–2 INTs–4 TDs) vs. Arizona

1/6/96 Steve Young (65–32–328–2 INTs–0 TD) vs. Green Bay – NFC–D

By Opponent: 12/26/20 Kyler Murray (50–31–247–1 INT–0 TDs) at Arizona

1/19/20 Aaron Rodgers (39–31–326–2 INTs–2 TDs) vs. Green Bay – NFC–C

Individual with 25-or-More Pass Completions

By 49ers: 1/3/21 C.J. Beathard (37–25–273–0 INTs–1 TD) vs. Seattle

1/5/03 Jeff Garcia (44–27–331–1 INT–3 TDs) vs. New York Giants – NFC–WC

By Opponent: 12/26/20 Kyler Murray (50–31–247–1 INT–0 TDs) at Arizona

2/2/20 Patrick Mahomes (42–26–286–2 INTs–2 TDs) at Kansas City – SB LIV

No Sacks Allowed

By 49ers: 12/7/20 49ers loss vs. Buffalo, 24–34 (39 attempts – Nick Mullens)

1/5/03 49ers win vs. New York Giants, 39–38 (44 attempts – Jeff Garcia) – NFC–WC

By Opponent: 10/18/20 Rams loss vs. Los Angeles, 16–24 (38 attempts – Jared Goff)

1/7/95 Bears loss vs. Chicago, 15–44 (19 attempts – Steve Walsh) – NFC–D

Individual 300-Yard Passing Game

By 49ers: 12/7/20 Nick Mullens (39–26–316–2 INTs–3 TDs) vs. Buffalo

2/3/13 Colin Kaepernick (28–16–302–1 INT–1 TD) vs. Baltimore – SB XLVII

By Opponent: 12/7/20 Josh Allen (40–32–375–0 INTs–4 TDs) vs. Buffalo

1/19/20 Aaron Rodgers (39–31–326–2 INTs–2 TDs) vs. Green Bay – NFC–C

Consecutive 300-Yard Passing Games

By 49ers: 12/2/18—12/9/18 Nick Mullens (48—30—414—1 INT—2 TDs) at Seattle; Nick Mullens (33—20—332—1 INT—2 TDs) vs. Denver

By Opponent: 9/16/18–9/23/18 Matthew Stafford (53–34–347–0 INTs–3 TDs) vs. Detroit; Patrick Mahomes (38–24–314–0 INTs–3 TDs) at

Kansas City

1/14/12-1/22/12 Drew Brees (63-40-462-2 INTs-4 TDs) vs. New Orleans - NFC-D; Eli Manning (58-32-316-0 INTs-2

TDs) vs. New York Giants - NFC-C

Individual with Four-or-More Touchdown Passes

By 49ers: 12/8/19 Jimmy Garoppolo (35–26–349–1 INT–4 TDs) at New Orleans 1/29/95 Steve Young (36–24–325–0 INTs–6 TDs) at San Diego – SB XXIX

By Opponent: 12/7/20 Josh Allen (40–32–375–0 INTs–4 TDs) vs. Buffalo

1/14/12 Drew Brees (63–40–462–2 INTs–4 TDs) vs. New Orleans – NFC–D

Individual with Three-or-More Touchdown Passes

By 49ers: 12/7/20 Nick Mullens (39–26–316–2 INTs–3 TDs) vs. Buffalo

1/14/12 Alex Smith (42–24–299–0 INTs–3 TDs) vs. New Orleans – NFC–D

By Opponent: 12/7/20 Josh Allen (40–32–375–0 INTs–4 TDs) vs. Buffalo

2/3/13 Joe Flacco (33–22–287–0 INTs–3 TDs) vs. Baltimore – SB XLVII

Individual with 10-or-More Receptions

By 49ers: 12/13/20 Brandon Aiyuk (10–119) vs. Washington

1/6/96 Jerry Rice (11–117) vs. Green Bay – NFC–D

By Opponent: 1/3/21 Tyler Lockett (12–90–2 TDs) vs. Seattle

Individual with 150-Yard Receiving Game

By 49ers: 11/5/20 Richie James (9–184–1 TD) vs. Green Bay

1/14/12 Vernon Davis (7–180–2 TDs) vs. New Orleans – NFC–D

By Opponent: 11/5/20 Davante Adams (10–173–1 TD) vs. Green Bay

1/20/13 Julio Jones (11–182–2 TDs) at Atlanta – NFC–C

Individual with 100-Yard Receiving Game

By 49ers: 12/13/20 Brandon Aiyuk (10–119) vs. Washington

1/12/14 Anquan Boldin (8—136) at Carolina — NFC—D

By Opponent: 12/7/20 Cole Beasley (9–130–1 TD) vs. Buffalo

2/2/20 Tyreek Hill (9–105) at Kansas City – SB LIV

Two 100-Yard Receivers in the Same Game

By 49ers: 10/7/12 Michael Crabtee (6–113–1 TD) & Vernon Davis (5–106) vs. Buffalo

2/3/13 Michael Crabtree (5-109-1 TD) & Vernon Davis (6-104) vs. Baltimore - SB XLVII

By Opponent: 12/21/19 Tyler Higbee (9–104) & Robert Woods (8–117) vs. Los Angeles Rams

1/20/13 Julio Jones (11–182–2 TDs) & Roddy White (7–100) at Atlanta – NFC–C

2021 MEDIA GUIDE



OFFENSIVE TOTALS

Consecutive 100-Yard Receiving Games

By 49ers: 10/18/20–10/25/20 George Kittle (7–109–1 TD) vs. Los Angeles Rams; Brandon Aiyuk (6–115) at New England

1/14/12–1/12/14 Vernon Davis (7–180–2 TDs) vs. New Orleans – NFC–D; V. Davis (3–112–2 TDs) vs. New York

Giants – NFC–C; Michael Crabtree (9–119–2 TDs) vs. Green Bay – NFC–D; Vernon Davis (5–106–

1 TD) at Atlanta –NFC–C; Michael Crabtree (5–109–1 TD) & Vernon Davis (6–104) vs. Baltimore – SB XLVII; Michael Crabtree (8–125) at Green Bay – NFC–WC; Anquan Boldin (8–136) at Carolina –

NFC-D

By Opponent: 11/1/20_11/5/20 DK Metcalf (12_161_2 TDs) at Seattle; Davante Adams (10_173_1 TD) vs. Green Bay

1/19/20—2/2/20 Davante Adams (9—138) vs. Green Bay — NFC—C; Tyreek Hill (9—105) at Kansas City — SB LIV

Pass Play of 80-or-More Yards

By 49ers: 12/9/18 85t, Nick Mullens to George Kittle vs. Denver By Opponent: 10/31/19 88t, Kyler Murray to Andy Isabella at Arizona

Pass Play of 60-or-More Yards

By 49ers: 9/13/20 76t, Jimmy Garoppolo to Raheem Mostert vs. Arizona

1/22/12 73t, Alex Smith to Vernon Davis vs. New York Giants - NFC-C

By Opponent: 10/11/20 70, Ryan Fitzpatrick to Mike Gesicki vs. Miami

1/19/20 65, Aaron Rodgers to Davante Adams vs. Green Bay – NFC–C

Pass Play of 40-or-More Yards

By 49ers: 1/3/21 45, C.J. Beathard to Richie James; 41, C.J. Beathard to George Kittle vs. Seattle

1/12/14 45, Colin Kaepernick to Anquan Boldin at Carolina – NFC–D

By Opponent: 12/26/20 45, Kyler Murray to KeeSean Johnson at Arizona

2/2/20 44, Patrick Mahomes to Tyreek Hill at Kansas City – SB LIV

Individual with Three-or-More Touchdown Receptions

By 49ers: 10/25/09 Vernon Davis (7–93–3 TDs) at Houston

By Opponent: 9/14/14 Brandon Marshall (5–48–3 TDs) vs. Chicago

1/5/03 Amani Toomer (8–136–3 TDs) vs. New York Giants – NFC–WC

Individual with Two-or-More Touchdown Receptions

By 49ers: 12/26/20 Kyle Juszczyk (2–10–2 TDs) at Arizona

1/12/13 Michael Crabtree (9–119–2 TDs) vs. Green Bay – NFC–D

By Opponent: 1/3/21 Tyler Lockett (12–90–2 TDs) vs. Seattle

Led Team in Both Rushing and Receiving Yards in the Same Game

By 49ers: 9/13/20 Raheem Mostert (15–56 rushing, 4–95–1 TD receiving) vs. Arizona

1/15/94 Ricky Watters (24–118 rushing, 5–46 receiving) vs. New York Giants – NFC–D

By Opponent: 10/22/17 Ezekiel Elliott (26-147-2 TDs rushing, 1-72-1 TD receiving) vs. Dallas

100-Yard Rusher & Receiver in the Same Game

By 49ers: 10/25/20 Jeff Wilson Jr. (17–112–3 TDs) & Brandon Aiyuk (6–115) at New England

2/3/13 Frank Gore (19–110–1 TD), Michael Crabtree (5–109–1 TD) & Vernon Davis (6–104) vs. Baltimore – SB XLVII

By Opponent: 9/21/17 Todd Gurley II (28–113–2 TDs), Robert Woods (6–108) & Sammy Watkins (6–106–2 TDs) vs. Los Angeles Rams

2/2/20 Damien Williams (17–104–1 TD) & Tyreek Hill (9–105) at Kansas City – SB LIV

100-Yard Rusher, 100-Yard Receiver & 300-Yard Passer in the Same Game

By 49ers: 10/7/12 Frank Gore (14–106–1 TD), Michael Crabtree (6–113–1 TD), Vernon Davis (5–106) & Alex Smith (24–18–

303-0 INTs-3 TDs) vs. Buffalo

2/3/13 Frank Gore (19–110–1 TD), Michael Crabtree (5–109–1 TD), Vernon Davis (6–104) & Colin Kaepernick

(28-16-302-1 INT-1 TD) vs. Baltimore - SB XLVII

By Opponent: 9/18/16 Fozzy Whittaker (16–100), Kelvin Benjamin (7–108–2 TDs), Greg Olsen (5–122–1 TD) & Cam Newton (40–24–353–1 INT–

4 TDs) at Carolina

1/5/03 Tiki Barber (26–115–1 TD), Amani Toomer (8–136–3 TDs) & Kerry Collins (43–29–342–1 INT–4 TDs) vs. New

York Giants - NFC-WC

Individual with at Least One Rushing and One Receiving Touchdown in the Same Game

By 49ers: 1/3/21 Jeff Wilson Jr. (20–76–1 TD rushing, 3–12–1 TD receiving) vs. Seattle

1/29/95 Ricky Watters (15–47–1 TD rushing, 3–61–2 TDs receiving) at San Diego – SB XXIX

By Opponent: 11/15/20 Alvin Kamara (8-15-2 TDs rushing, 7-83-1 TD receiving) at New Orleans

2/2/20 Damien Williams (17–104–1 TD rushing, 4–29–1 TD receiving) at Kansas City – SB LIV

2021 MEDIA GUIDE 438 SAN FRANCISCO 49ERS

OFFENSIVE TOTALS

Individual with at Least One Rushing Touchdown and One Touchdown Pass in the Same Game

By 49ers: 10/7/18 C.J. Beathard (54–349–2 INTs–2 TDs passing, 2–7–1 TD rushing) vs. Arizona

1/12/14 Colin Kaepernick (28–15–196–0 INTs–1 TD passing, 8–15–1 TD rushing) at Carolina – NFC–D

By Opponent: 10/4/20 Carson Wentz (28–18–193 –1 INT–1 TD passing, 7–37–1 TD rushing) vs. Philadelphia

2/2/20 Patrick Mahomes (42–26–286–2 INTs–2 TDs passing, 9–29–1 TD rushing) at Kansas City – SB LIV

No Turnovers

By 49ers: 10/18/20 49ers win vs. Los Angeles Rams, 24–16

1/19/20 49ers win vs. Green Bay, 37–20 – NFC–C

By Opponent: 1/3/21 Seahawks win vs. Seattle, 26–23

1/5/14 Packers loss at Green Bay, 20–23 – NFC–WC

Touchdown Scored on First Drive

By 49ers: 11/15/20 49ers loss at New Orleans, 13–27

1/11/20 49ers win vs. Minnesota, 27–10 – NFC–D

By Opponent: 11/5/20 Packers win vs. Green Bay, 34–17

2/3/13 Ravens win vs. Baltimore, 34–31 – SB XLVII

DEFENSIVE TOTALS

Held Opponent Under 200 Net Yards of Total Offense

By 49ers: 12/13/20 49ers loss vs. Washington, 15–23 (193; 98 rushing, 95 passing)

1/11/20 49ers win vs. Minnesota, 27–10 (147; 21 rushing, 126 passing) – NFC–D

By Opponent: 12/4/16 Bears win at Chicago, 26–6 (147; 141 rushing, 6 passing)

1/4/97 Packers win at Green Bay, 35–14 (196; 68 rushing, 128 passing) – NFC–D

Held Opponent Under 300 Net Yards of Total Offense

By 49ers: 1/3/21 49ers loss vs. Seattle, 23-26 (280; 121 rushing, 159 passing)

1/11/20 49ers win vs. Minnesota, 27–10 (147; 21 rushing, 126 passing) – NFC–D

By Opponent: 11/15/20 Saints win at New Orleans, 27-13 (281; 49 rushing, 232 passing)

1/12/03 Buccaneers win at Tampa Bay, 31–6 (228; 62 rushing, 166 passing) – NFC–D

Held Opponent Under 50 Yards Rushing

By 49ers: 9/15/19 49ers win at Cincinnati, 41–17 (25)

1/11/20 49ers win vs. Minnesota, 27–10 (21) – NFC–D

By Opponent: 11/15/20 Saints win at New Orleans, 27–13 (49)

1/11/98 Packers win vs. Green Bay, 23–10 (33) – NFC–C

Held Opponent Under 75 Yards Rushing

By 49ers: 9/27/20 49ers win at New York Giants, 36–9 (66)

1/19/20 49ers win vs. Green Bay, 37–20 (62) – NFC–C

By Opponent: 11/15/20 Saints win at New Orleans, 27–13 (49)

1/12/03 Buccaneers win vs. Tampa Bay, 31–6 (62) – NFC–D

Held Opponent Under 100 Yards Rushing

By 49ers: 12/20/20 49ers loss at Dallas, 33-41 (87)

1/19/20 49ers win vs. Green Bay, 37–20 (62) – NFC–C

By Opponent: 1/3/21 Seahawks win vs. Seattle, 26–23 (86)

1/12/03 Buccaneers win vs. Tampa Bay, 31–6 (62) – NFC–D

Held Opponent Under 100 Net Yards Passing

By 49ers: 12/13/20 49ers loss vs. Washington, 15–23 (95)

1/4/97 49ers loss at Green Bay, 35–14 (71) – NFC–D

By Opponent: 9/17/17 Seahawks win at Seattle, 12–9 (89)

1/19/20 Packers loss vs. Green Bay, 20–37 (69) – NFC–C

Held Opponent Under 150 Net Yards Passing

By 49ers: 12/13/20 49ers loss vs. Washington, 15–23 (95)

1/11/20 49ers win vs. Minnesota, 27–10 (126) – NFC–D

By Opponent: 10/11/20 Dolphins win vs. Miami, 43–17 (128)

1/19/20 Packers loss vs. Green Bay, 20–37 (69) – NFC–C

Interception Return for a Touchdown

By 49ers: 11/29/20 Javon Kinlaw, 27 (QB Jared Goff) at Los Angeles Rams

1/3/98 Ken Norton, 23 (QB Randall Cunningham) vs. Minnesota – NFC–D

By Opponent: 12/13/20 Kamren Curl, 76 (QB Nick Mullens) vs. Washington

1/12/13 Sam Shields, 52 (QB Colin Kaepernick) vs. Green Bay – NFC–D

2021 MEDIA GUIDE

439



DEFENSIVE TOTALS

Individual with Three-or-More Interceptions

By 49ers: 10/8/06 Walt Harris (1-Andrew Walter, 2-Marcus Tuiasosopo) vs. Oakland By Opponent: 11/20/77 Bill Simpson (1-Scott Bull, 2-Jim Plunkett) vs. Los Angeles Rams

Individual with Two-or-More Interceptions

By 49ers: 10/25/20 Jamar Taylor (1 – QB Cam Newton; 1 – QB Jarrett Stidham) at New England

> 1/15/95 Eric Davis (2 – QB Troy Aikman) vs. Dallas – NFC–C

12/30/18 Cory Littleton (2 – QB Nick Mullens) at Los Angeles Rams By Opponent:

William White (2 – QB Steve Young) at Atlanta – NFC–D 1/9/99

Seven-or-More Sacks by Team

By 49ers: 10/27/19 49ers win vs. Carolina, 51-13 (7)

> 1/6/85 49ers win vs. Chicago, 23-0 (9) - NFC-C

Rams win vs. Los Angeles Rams, 39-10 (7) By Opponent: 10/21/18

Six-or-More Sacks by Team

10/27/19 49ers win vs. Carolina, 51-13 (7) By 49ers:

> 1/11/20 49ers win vs. Minnesota, 27-10 (6) - NFC-D

By Opponent: 12/21/19 Rams loss vs. Los Angeles, 31-34 (6)

Five-or-More Sacks by Team

11/24/19 49ers win vs. Green Bay, 37-8 (5) By 49ers:

49ers win vs. Minnesota, 27-10 (6) - NFC-D 1/11/20

By Opponent: 10/11/20 Dolphins win vs. Miami, 43-17 (5)

Individual with Three-or-More Sacks

10/27/19 Nick Bosa (3.0 of QB Kyle Allen) vs. Carolina By 49ers:

1/9/93 Pierce Holt (3.0 of QB Mark Rypien) vs. Washington – NFC-D By Opponent: 10/21/18 Aaron Donald (4.0 of QB C.J. Beathard) vs. Los Angeles Rams

1/17/93 Tony Casillas (3.0 of QB Steve Young) vs. Dallas - NFC-C

Individual with Two-or-More Sacks

By 49ers: 12/20/20 Arik Armstead (2.0 of QB Andy Dalton) at Dallas

> 1/11/20 Nick Bosa (2.0 of QB Kirk Cousins) vs. Minnesota - NFC-D

1/3/21 Benson Mayowa (2.0 of QB C.J. Beathard) vs. Seattle By Opponent:

> 2/3/13 Paul Kruger (2.0 of QB Colin Kaepernick) vs. Baltimore - SB XLVII

Fumble Recovered for Touchdown

D.J. Reed Jr. recovered a Larry Fitzgerald fumble and returned it 4 yards vs. Arizona By 49ers: 11/17/19

12/26/71 Bob Hoskins recovered a Bruce Gossett fumble in end zone vs. Washington - NFC-D

By Opponent: 12/13/20 Chase Young recovered a Nick Mullens fumble and returned it 47 yards vs. Washington

1/4/97 Antonio Freeman recovered an Edgar Bennet fumble in end zone at Green Bay - NFC-D

Kickoff Return for a Touchdown

Richie James Jr., 97 yards vs. Seattle 12/16/18 By 49ers: 1/11/98

Chuck Levy, 95 yards vs. Green Bay - NFC-C

By Opponent: 12/20/20 CeeDee Lamb, 47 vards at Dallas

> 2/3/13 Jacoby Jones, 108 yards vs. Baltimore – SB XLVII

Kickoff Return for a Touchdown on the Opening Kickoff

By 49ers: 11/10/08 Allen Rossum, 104 yards at Arizona

> 12/23/72 Vic Washington, 97 yards vs. Dallas - NFC-D

By Opponent: (could not find an instance when it occurred)

Punt Return for a Touchdown

9/11/11 Ted Ginn Jr., 55 yards vs. Seattle By 49ers: By Opponent: 12/3/17 Tarik Cohen, 61 yards at Chicago

1/4/97 Desmond Howard, 71 yards at Green Bay - NFC-D

> 2021 MEDIA GUIDE 440



- x x x x x

THE LAST TIME ...

SPECIAL TEAMS TOTALS

Blocked Punt Recovered for Touchdown

By 49ers: 10/3/10 Taylor Mays recovered Michael Koenen's punt (blocked by Dominique Zeigler) in the end zone at Atlanta By Opponent: 9/28/14 Brad Smith recovered Andy Lee's punt (blocked by Trey Burton) in the end zone vs. Philadelphia

Blocked Punt

By 49ers: 9/14/14 Aaron Lynch blocked Patrick O'Donnell's punt vs. Chicago

1/6/90 Spencer Tillman blocked Bucky Scribner's punt vs. Minnesota – NFC–D

By Opponent: 9/13/20 Ezekiel Turner blocked Mitch Wishnowsky's punt vs. Arizona

12/16/71 Jon Jaqua blocked Steve Spurrier's punt vs. Washington – NFC–D

Blocked PAT

By 49ers: 10/18/20 Dion Jordan blocked a PAT attempt by Samuel Sloman vs. Los Angeles Rams By Opponent: 12/24/17 Dion Jordan blocked a PAT attempt by Robbie Gould vs. Jacksonville

Missed (not blocked) PAT

By 49ers: 12/26/20 Robbie Gould at Arizona By Opponent: 1/3/21 Jason Myers vs. Seattle

Blocked Field Goal

By 49ers: 1/3/16 Dontae Johnson blocked a 48—yard attempt by Greg Zuerlein vs. St. Louis By Opponent: 12/1/19 Marlon Humphrey blocked a 51—yard attempt by Robbie Gould at Baltimore

Blocked Field Goal returned for a TD

By 49ers: 9/27/09 Nate Clements, 59-yard return after Ray McDonald blocked a 44-yard attempt by Ryan Longwell at

Minnesota

By Opponent: 12/23/12 Richard Sherman, 90-yard return after Red Bryant blocked a 21-yard attempt by David Akers at Seattle

Individual with Five-or-More Field Goals

By 49ers: 12/17/17 Robbie Gould (6–6) vs. Tennessee By Opponent: 10/11/20 Jason Sanders (5–5) vs. Miami

1/20/91 Matt Bahr (5–6) vs. New York Giants – NFC–C

Individual with Four-or-More Field Goals

By 49ers: 12/16/18 Robbie Gould (4–4) vs. Seattle

1/24/82 Ray Wersching (4-4) at Cincinnati - SB XVI

By Opponent: 10/11/20 Jason Sanders (5–5) vs. Miami

1/20/91 Matt Bahr (5–6) vs. New York Giants – NFC–C

Individual with Three-or-More Field Goals

By 49ers: 1/3/21 Tristan Vizcaino (3–3) vs. Seattle

1/19/20 Robbie Gould (3-3) vs. Green Bay - NFC-C

By Opponent: 12/13/20 Dustin Hopkins (3–4) vs. Washington

1/19/14 Steven Hauschka (3–3) at Seattle – NFC–C

Successful Onsides Kick

By 49ers: 9/21/17 Robbie Gould kick recovered by Raheem Mostert vs. Los Angeles Rams (4th Q)
By Opponent: 12/24/17 Josh Lambo kick recovered by Lerentee McCray vs. Jacksonville (4th Q)

Failed Onsides Kick Attempt

By 49ers: 1/3/21 Mitch Wishnowsky kick recovered by Nick Bellore vs. Seattle (4th Q)

By Opponent: 12/24/17 Josh Lambo kick out of bounds vs. Jacksonville (4th Q)

1/19/20 Mason Crosby kick recovered by Mark Nzeocha vs. Green Bay (4th Q) – NFC-C





SUNDAY. SEPTEMBER 13 ARIZONA 24 × SAN FRANCISCO 20 **LEVI'S STADIUM**



In 2020 season opener at Levi's Stadium, the 49ers fell to the Arizona Cardinals in a tough divisional matchup, 20-24. The 49ers quickly put points on the board as K Robbie Gould connected on a 52-yd. FG to put the 49ers ahead 3-0 on the team's first possession of the season. After forcing a Cardinals punt, RB Raheem Mostert hauled in a 76-yd. TD pass from QB Jimmy Garoppolo to put the 49ers ahead 10-0. The 76-yd. TD marked the longest career pass for Garoppolo and the longest recept. for Mostert. After the team's traded 3-n-outs, P Mitch Wishnowksy's punt was blocked by Cardinals LB Ezekiel Turner and recovered on the 49ers 10-yd. line. The Cardinals capitalized on the field position as QB Kyler Murray connected with RB Chase Edmonds on a 10-yd. TD pass on the ensuing play to make the score 10-7. The 49ers responded with a steady march down field that came up short after the Cardinals held on 4th-and-goal from the 1-vd. line. The 49ers defense helped set up another scoring opportunity for San Francisco after LB Dre Greenlaw tipped Murray's pass and S Jaquiski Tartt intercepted the ball, marking Tartt's 4th career INT. San Francisco turned the takeaway into points as Gould connected on a 24-yd FG to put the 49ers ahead 13-7. Late in the 2nd qtr., Arizona moved the ball down field and Cardinals K Zane Gonzalez hit a 56-yd field goal to close San Francisco's lead, 13-10 at halftime. After the teams traded possessions in the 3rd gtr., Arizona took the lead early in the 4th gtr. as Murray scrambled for a 22-yd TD giving the Cardinals their first lead of the day, 17-13. The 49ers responded on their next possession, when Garoppolo found RB Jerick McKinnon in the end zone for a 5-yd. TD, putting the 49ers ahead again 20-17. Arizona responded as Murray led the Cardinals on a 9 play, 75-yd. drive that was capped off by a 1-yd. TD run by RB Kenyan Drake, making the score 24-20. Garoppolo drove the 49ers into the red zone on their final possession, but a 4th-n-5 pass to WR Trent Taylor was knocked away by the Cardinals secondary.

NOTES: RB **Raheem Mostert** registered a 76-yd. TD pass from QB **Jimmy Garoppolo**, the longest recept, of his career and his 3rd career rec. TD. It also marked the longest career pass for Garoppolo. Mostert finished the game with 15 carries for 56 yds. and 4 recepts. for a career-high 95 yds. and 1 TD. Mostert is the first player to lead the team in rushing rds. and rec. yards in the same game since 2017 (RB Carlos Hyde). According to the Elias Sports Bureau, **Mostert's** 76-yd. rec. TD is the 4th-longest TD recept. by a 49ers RB in franchise history and the longest since RB Garrison Hearst had an 81-yd. rec. TD vs. NO (11/22/98) ... RB Jerick McKinnon recorded a 5-yd. rec. TD in the 4th Qtr., his 1st TD of the season and 1st rec. TD since 2017 as a member of the Minnesota Vikings [at. Atl. (12/3/17)] ... DL Kerry **Hvder Jr.** brought down Cardinals QB Kyler Murray for a 5-yd. loss. marking his 1st sack as a member of the 49ers. He now has 11.0 for his career. He finished the game with 3 tackles, 1.0 sack and 1 TFL ... S Jaquiski Tartt intercepted Cardinals QB Kyler Murray's pass that was tipped by LB Dre Greenlaw, marking his 1st INT of the season and 4th of his career. He also added 4 tackles and 1 PD ... DL Nick Bosa notched 6 tackles and 1 FF, knocking the ball loose from Cardinals RB Chase Edmunds, marking his 2nd career FF ... CB Emmanuel Moseley registered a career-high 15 tackles. His previous career-high was 10 tackles vs. Sea. (11/11/19) ... K Robbie Gould connected on a 52-vd. FG. his 30th career FG of 50-or-more vds. Gould's 71.4 FG pct. from 50-or-more yds. (30 of 42) ranks t-3rd in NFL history (min. 20 FGM).

	1st	2nd	3rd	4th	Pts
Arizona	7	3	0	14	24
San Francisco	10	3	0	7	20

SF - R. Gould, 52 FG (6-41, 3:10)

SF - R. Mostert, 76 pass from J Garoppolo (R. Gould) (1–76, 0:12) **ARZ** – C. Edmonds, 10 pass from K. Murray (Z. Gonzalez) (1–10, 0:10)

SF - R. Gould, 24 FG (6–20, 1:59) **ARZ** - Z. Gonzalez, 56 FG (6-37, 0:30) **ARZ** - K. Murray, 22 run (14-94, 6:48)

SF – J. McKinnon 5 pass from J Garoppolo (R. Gould) (6–78, 1:48)

ARZ – K. Drake, 1 run (Z. Gonzalez) (9–75, 3:35)

TEAM STATISTICS	ARZ	<u>SF</u>
<u>First Downs</u>	29	18
Net Yards Gained	404	366
Rushes/Yards	36/180	25/123
Net Yards Passing	224	243
Att/Comp/INT	40/26/1	33/19/0
Sacked/Yards Lost	2/6	3/16
Punts/Average	4/47.8	5/35.6
Fumbles/Lost	2/0	0/0
Penalties/Yards	9/102	5/53
Time of Possession	31:26	28:34
3rd Down Efficiency	7/14 (50%)	2/11 (18%)

RUSHING: CARDINALS - K. Murray 13-91-1 TD, K. Drake 16-60-1 TD, C. Edmonds 6–26, C. Streveler 1–3 ... **49ERS** – R. Mostert 15–56, J. McKinnon 3-24, T. Coleman 4-18, G. Kittle 1-9, J. Garoppolo 1-9, K. Juszczyk 1-7.

RECEIVING: CARDINALS – D. Hopkins 14–151, L. Fitzgerald 4–34, C. Edmonds 3-19-1 TD, D. Arnold 2-21, K. Drake 2-5, C. Kirk 1-0 ... 49ERS - R. Mostert 4-95-1 TD, G. Kittle 4-44, J. McKinnon 3-20-1 TD, K. Bourne 2-34, J. Reed 2-12, T. Taylor 2-7, K. Juszczyk 1-41, T. Coleman 1-6.

PASSING: CARDINALS – K. Murray 40–26–230–1–1 TD ... **49ERS** – J. Garop– polo 33-19-259-0-2 TD.

INTs: CARDINALS – None ... 49ERS – J. Tartt 1–16.

SACKS: CARDINALS – A. Balackson 1–7, C. Jones 1–5, Z. Allen 1–4 ... 49ERS K. Hyder Jr. 1–5, D. Jones 1–1.

49ERS TURNOVER RATIO: +1 (ARZ: 0 fumbles, 1 INT/SF: 0 fumbles, 0 INTs).

Weather: Hazy

Temperature: 66 degrees Wind: North Northwest 6 mph Playing Surface: Grass Time: 3:04







SUNDAY, SEPTEMBER 20 SAN FRANCISCO 31 × NEW YORK JETS 13 **METLIFE STADIUM**



The 49ers defeated the New York Jets, 31-13, as San Francisco played its first of back-to-back games at MetLife Stadium. Wasting no time, the 49ers found the end zone immediately as RB Raheem Mostert scored on an 80-vd. TD run on the first play of the game to put San Francisco ahead 7–0. After trading punts, the Jets put together a 13–play, 38–yd. drive that was capped off by a 41-yd. FG by K Sam Ficken to make the score 7-3. On the ensuing possession, QB Jimmy Garoppolo marched the 49ers downfield and capped a 14-play, 67-yd. drive that was punctuated by an 18-yd. TD recept. by TE Jordan Reed, making the score 14-3. The Jets were stopped on a 4th-n-1 from the 49ers 20-yd. line on their next possession and San Francisco's offense capitalized on the defensive stop. Garoppolo engineered a 13-play, 80-yd. drive and connected with Reed on a 4-yd. TD just before halftime to increase the 49ers lead to 21-3. After forcing a punt on the Jets first possession of the 2nd half, QB Nick Mullens led the 49ers on a 7-play, 46 yd. drive that ended on a 46-yd. FG by K Robbie Gould. After forcing the Jets to punt, Mullens pass was deflected and intercepted by Jets CB Pierre Desir in 49ers territory. San Francisco's defense held the Jets to a 25-yd. FG by Ficken to make the score 24-6. The teams traded possessions before RB Jerick McKinnon scored on a 16-yd. TD run to increase the 49ers lead to 31-6. Late in the 4th qtr., the Jets found the endzone as QB Sam Darnold connected with WR Braxton Berrios for a 30-yd TD recept., making the score 31-13.

NOTES: RB **Raheem Mostert** finished the game with 8 carries for 92 yds. (11.5 avg.) and 1 TD while adding 2 recepts. for 15 yds. His 80-yd. TD run was a career-long run and marked his 10th career TD. With a 75-yd. TD rec. last week vs. Arz. (9/13/20). **Mostert** is the first member of the 49ers to record a TD of 75-or-more yds. in back-to-back games since WR Jerry Rice in 1988 (vs. Was. (11/21/88, at SD (11/27/88). According to the Elias Sports Bureau, **Mostert** is the first player since Cecil Turner in 1970 (95–yd. KR in first game & 96-yd. KR in second game) to have a TD of 75-or-more yds. in each of the first two weeks of a season. Dating back to the 2019 regular season, Mostert has registered at least 1 TD in 8-consecutive regular season games. With 1 rushing TD this week at NYJ (9/20/20), he ties WRs Terrell Owens, Jerry Rice and Freddie Solomon and E Dave Parks for the 2nd-longest streak of consecutive games with at least 1 TD in franchise history ... TE Jordan Reed finished the game with 7 recepts. for 50 yds. and 2 TDs. **Reed** caught an 18-yd. TD recept. and 4-yd. TD recept., his 1st and 2nd TDs as a member of the 49ers and now has 26 in his career. It marked his first TD since 2018 as a member of the Washington Football Team [vs. Hou. (11/18/18)]. **Reed** recorded 2 TDs in the same game for the 8th time in his career and the 1st time since 2017 [at Phi. (10/23/17)]. Reed's 2 rec. TDs are the most in a game by a member of the 49ers since WR Kendrick Bourne in 2019 [2 at NO (12/8/19)] and the most by a 49ers TE since TE Ross Dwelley in 2019 [2 vs. Arz. (11/17/19)] ... RB Jerick McKinnon rushed for 77 yds. and 1 TD on 3 carries. His 16-yd. TD run marked his first rushing TD with the 49ers and 8th of his career. **McKinnon** has found the end zone in consecutive games for the first time since 10/9/17 at Chi. (1 rushing TD) and 10/15/17 vs. GB (1 rushing TD & 1 rec. TD), as a member of the Minnesota Vikings ... DL Arik Armstead brought down Jets QB Sam Darnold for a 6-vd. loss, marking his first sack of the season and 20th of his career. Armstead finished the game with 3 tackles, 1.0 sack and 1 PD.

	1st	2nd	3rd	4th	Pts
San Francisco	7	14	3	7	31
New York Jets	3	0	3	7	13

SF - R. Mostert, 80 run (R. Gould) (1-80, 0:17)

NYJ - S. Ficken, 41 FG (13–38, 6:43)

SF – J. Reed, 18 pass from J. Garoppolo (R. Gould) (14–67, 8:44) J. Reed, 4 pass from J. Garoppolo (R. Gould) (13–80, 3:30)

SF - R. Gould, 46 FG (7-40, 4:15) **NYJ** - S. Ficken, 25 FG (5-15, 1:50)

SF – J. McKinnon, 16 run (R. Gould) (6–77, 3:12)

NYJ - B. Berrios, 30 pass from S. Darnold (S. Ficken) (7–80, 1:44)

TEAM STATISTICS	<u>SF</u>	NYJ
First Downs	17	17
Net Yards Gained	359	277
Rushes/Yards	29/182	29/104
Net Yards Passing	177	173
Att/Comp/INT	27/22/1	32/21/0
Sacked/Yards Lost	3/25	1/6
Punts/Average	4/49.8	5/44.4
Fumbles/Lost	2/0	0/0
Penalties/Yards	5/59	5/65
Time of Possession	32:13	27:47
3rd Down Efficiency	7/13 (54%)	5/14 (36%)

RUSHING: 49ERS - R. Mostert 8-92-1 TD, J. McKinnon 3-77-1 TD, T. Coleman 14-12, J. Wilson Jr. 2-3, N. Mullens 2-(-2) ... **JETS** - F. Gore 21-63, L. Perine 3–17, J. Malone 1–12, S. Darnold 2–7, K. Ballage 1–5, J. Adams 1–0.

RECEIVING: 49ERS – J. Reed 7–50–2 TDs, K. Bourne 4–67, T. Coleman 2–28, B. Aiyuk 2-21, R. Mostert 2-15, T. Taylor 2-10, K. Juszczyk 2-6, R. Dwelley 1-5 ... **JETS** - C. Hogan 6-75, B. Berrios 6-59-1 TD, J. Malone 4-16, B. Perriman 2-12, K. Ballage 2-12, C. Herndon 1-5.

PASSING: 49ERS – J. Garoppolo 16–14–131–0–2 TDs, N. Mullens 11–8–71– 1-0 TDs ... **JETS** - S. Darnold 32-21-179-0-1 TD.

INTs: 49ERS - None ... JETS - P. Desir 1-23.

SACKS: 49ERS – A. Armstead 1–6 ... **JETS** – Q. Williams 2–20, J. Jenkins 1–5.

49ERS TURNOVER RATIO: -1 (SF: 0 fumbles, 1 INT/NYJ: 0 fumbles, 0 INTs).

Weather: Mostly Sunny Temperature: 61 degrees Wind: Northeast 7 mph Playing Surface: Turf Time: 2:56





SUNDAY, SEPTEMBER 27 SAN FRANCISCO 36 × NEW YORK GIANTS 9 **METLIFE STADIUM**



The 49ers overpowered the New York Giants 36-9, at MetLife Stadium to close out a two-game road trip. On the opening drive of the game, QB Nick Mullens led the 49ers on a 10-play, 41-yd. drive that was capped off with a 52 vd. FG by K Robbie Gould as the 49ers took an early 3-0 lead. On the Giants first possession, QB Daniel Jones fumbled the ball and it was recovered by DL Dion Jordan, marking his first career FR. The 49ers turned the takeaway to points with a 32 yd. FG by Gould to finish the 1st qtr., with a 6-0 lead. The Giants responded on their next possession as K Graham Gano connected on a 52-yd. FG, making the score 6-3. Following a missed FG by Gould, New York tied the game on 42-yd. FG by Gano. The 49ers answered as Mullens engineered a 12-play, 75-yd., drive that culminated with a 10-yd. TD run by RB Jerick McKinnon, making the score 13-6. On the Giants next possession, Jones' pass was intercepted by LB Fred Warner at the Giants 32-yd. line. The 49ers capitalized on the field position as Gould connected on a 26-yd. FG ust before halftime. To start the 3rd qtr., the Giants cut into the deficit as Gano hit a 47-yd. FG to narrow the score 16-9. The 49ers responded with their own scoring drive as rookie WR Brandon Aiyuk scored on a 19-yd. TD run, marking his first career TD and putting the 49ers ahead 23–9. To start the 4th qtr., the 49ers continued to add to their lead as Mullens connected with RB Jeff Wilson Jr. for a 19–yd. TD, making the score 29-9. Following a Giants punt, Wilson Jr. punctuated a 15-play, 92-yd. drive with a 2-yd TD run making the score 36-9. On the Giants final possession, S Marcell Harris forced a fumble by Giants WR Darius Slayton that was recovered by DB Tarvarius Moore.

NOTES: QB Nick Mullens completed 25 of 36 atts. (69.4 pct.) for 343 yds., 1 TD and a QB rating of 108.9. It marked his 3rd-career 300-vd. game and first since 12/9/18 vs. Den. (332 passing yds.). Mullens has now thrown for over 220 yds. in each of his 9 career starts, tying the franchise record set by QB Joe Montana (9 starts from 12/9/85 to 12/7/86) for the most consecutive starts throwing for 220 yds.-or-more ... Rookie WR Brandon Aiyuk hauled in 5 recepts, for 70 yds, and added 3 carries for 31 yds, and 1 TD. His 19-yd. TD run marked his first TD of his career. According to the Elias Sports Bureau, Aiyuk is the first 49ers WR since 1970 whose first career TD was a rushing TD ... RB Jerick McKinnon rushed for 38 yds. and 1 TD on 14 carries. His 10-yd. TD run marked his 2nd rushing TD with the 49ers and 9th of his career. With 1 rec. TD vs. Arz. (9/13/20) and 1 rushing TD at NYJ (9/20/20), **McKinnon** has found the end zone in 3-consecutive games for the first time in his career ... RB Jeff Wilson Jr. registered 12 carries for 15 yds. and 1 TD to go along with 3 recepts. for 54 yds. and 1 TD. It marked the first time he has recorded at least 1 rushing TD and 1 rec. TD in the same game ... TE Ross Dwellev tied his career high with 4 recepts, for a career-high 49 yds ... LB Fred Warner picked off Giants QB Daniel Jones late in the 1st half, marking his 1st INT of the season and 2nd of his career. He finished the game with 7 tackles, 1 INT and 1 PD ... DL Kerry Hyder Jr. brought down Giants QB Daniel Jones for a 5-yd. loss, his 2nd sack of the season and 12th of his career. Hyder finished the game with 2 tackles, 1 TFL and 1.0 sack ... In his first game as a member of the 49ers, DL Dion Jordan registered 2 tackles, 1.0 sack, 1 TFL and recovered a fumble by Giants QB Daniel Jones, the 1st FR of his career ... S Marcell Harris forced a Giants WR Darius Slayton fumble, the 3rd FF of his career. The fumble was recovered by DB Tarvarius Moore, his 1st career FR ... With 3 made FGs this week, K **Robbie Gould** has now made 101 FGs as a member of the 49ers. His 101 FGs rank 5th all-time in franchise history. Combined with his 276 career made FGs as a member of the Chicago Bears, Gould became the 13th kicker in NFL history to reach 100 made FGs for 2 different franchises. Gould also became just the 7th kicker in NFL history to record 200 FGM with 1 franchise and 100 FGM with another.

	1st	2nd	3rd	4th	Pts
San Francisco	6	10	7	13	36
New York Giants	0	6	3	0	9

- R. Gould, 52 FG (10-41, 5:17) SF - R. Gould, 32 FG (12-28, 5:25) **NYG** - G. Gano, 52 FG (7-41, 2:30) **NYG** - G. Gano, 42 FG (6-31, 1:37)

- J. McKinnon, 10 run (R. Gould) (12-75, 6:18)

SF - R. Gould, 26 FG (4-24, 0:56) - G. Gano, 47 FG (13-53, 6:54) SF

SF B. Aiyuk, 19 run (R. Gould) (8–75, 4:52)

SF - J. Wilson Jr., 19 pass N. Mullens (pass failed) (4-30, 2:16)

J. Wilson Jr., 2 run (R. Gould) (15–92, 8:21)

TEAM STATISTICS	<u>SF</u>	<u>NYG</u>
<u>First Downs</u>	29	13
Net Yards Gained	420	231
Rushes/Yards	35/93	15/66
Net Yards Passing	327	165
Att/Comp/INT	36/25/0	32/17/1
Sacked/Yards Lost	2/16	2/14
Punts/Average	0/0	1/54.0
Fumbles/Lost	0/0	4/2
Penalties/Yards	6/45	5/28
Time of Possession	39:44	20:16
3rd Down Efficiency	8/12 (67%)	4/10 (40%)
Fumbles/Lost Penalties/Yards Time of Possession	0/0 6/45 39:44	4/2 5/28 20:16

RUSHING: 49ERS – J. McKinnon 14–38–1 TD, B. Aiyuk 3–31– 1 TD, J. Wilson Jr. 12-15-1 TD, J. Hasty 2-9, N. Mullens 4-0 ... GIANTS - D. Jones 5-49, D. Freeman 5-10, W. Gallman 4-7, D. Lewis 1-0.

RECEIVING: 49ERS – B. Aiyuk 5–70, K. Bourne 4–63, R. Dwelley 4–49, J. Wil– son Jr. 3-54-1 TD, J. McKinnon 3-39, J. Reed 2-23, T. Taylor 1-20, M. Sanu 1-9, J. Hasty 1-9, K. Juszczyk 1-7 ... **GIANTS** - G. Tate 5-36, D. Slayton 3-53, E. Engram 3-22, W. Gallman 2-7, D. Ratley 1-29, K. Smith 1-13, D. Lewis 1-10, C. Board 1-9.

PASSING: 49ERS - N. Mullens 36-25-343-0-1 TD ... **GIANTS** - D. Jones 32-17-179-1-0 TDs.

INTs: 49ERS – F. Warner 1–0 ... **GIANTS**– None.

SACKS: 49ERS - D. Jordan 1-9, K. Hyder Jr. 1-5 ... GIANTS - B. Martinez 1-9, L. Williams 1-7.

49ERS TURNOVER RATIO: +3 (SF: 0 fumbles, 0 INTs/ NYG: 2 fumbles, 1 INT).

Weather: Mostly Cloudy Temperature: 75 degrees Wind: South 2 mph Playing Surface: Turf

Time: 3:01





SUNDAY. OCTOBER 4 PHILADELPHIA 25 × SAN FRANCISCO 20 **LEVI'S STADIUM**



The 49ers fell to the Philadelphia Eagles at Levi's Stadium, 25–20, on NBC's Sunday Night Football. San Francisco's defense started strong, with LB Azeez Al-Shaair intercepting a QB Carson Wentz pass that was tipped at the line of scrimmage by DT Javon Kinlaw on Philadelphia's second possession of the game. After trading possessions, the Eagles went 78-yds. down the field on an 8-play drive that finished with an 11-yd. TD run by Wentz. Philadelphia converted the two-point attempt as Wentz completed a short pass to TE Zach Ertz and the Eagles took an 8-0 lead. The 49ers quickly responded on their next possession with a 38-yd. rushing TD by WR Brandon Aiyuk, making the score 8-7 at the end of the 1st Qtr. After a scoreless 2nd Qtr., the 49ers opened the second half with a 12–play, 75–yd. drive culminating in a touchdown as QB Nick Mullens found TE George Kittle for a 5–yd. TD pass, putting the 49ers ahead 14-8. Philadelphia's following possession ended in a 35-yd. FG by K Jake Elliott, narrowing the 49ers lead to 14-11. Following a San Francisco turnover, the Eagles capitalized with a 42-yd. TD pass from Wentz to WR Travis Fulgham, as Philadelphia regaining the lead, 18-14. On the next possession, Mullens was intercepted at the 35-yd. line by LB Alex Singleton, who returned the INT 30-yds. for the score, expanding the Eagles lead to 25–14. The 49ers answered, as QB C.J. Beathard engineered a 12-play, 75-yd., drive that culminated with a 1-yd. TD run by RB Jerick McKinnon. After coming up short on the 2-pt conversion, the 49ers trailed 25-20 with 2:02 to go. After forcing the Eagles to go 3-and-out, the 49ers quickly moved down the field. On the Eagles 33-yd. line with seven seconds to go, Beathard's pass was broken up in the end zone as time expired.

NOTES: TE George Kittle finished the night with 15 recepts. for 183 yds. and 1 TD. his 13th career TD and 9th career game with 100-or-more rec. vds. Kittle is the first TE in NFL history to register 15-or-more recepts. and 175-or-more yds. in a single game. Kittle's 15 recepts. are the most in a single game by a TE in franchise history and the most by any member of the 49ers since WR Terrell Owens registered 20 recepts. vs. Chi. (12/17/00). With 183 rec. yds., Kittle surpassed 3,000 career rec. yds. in 47 career games, which is tied for the 3rd-fewest games to reach 3,000 career rec. yds. by a TE in NFL history. Kittle's 9 games with 100-or-more yds. is tied for the 3rd-most 100-yd. games by a TE in their first 50 career games, since 1970 (TE Jimmy Graham - 9, TE Rob Gronkowski - 12, TE Kellen Winslow - 14). **Kittle** now owns the top 2 and 3 of the top 5 performances for most rec. vds. in a game by a TE in franchise history ... RB Jerick McKinnon registered 14 carries for 54 yds. and 1 TD to go along with 7 recepts. for 43 yds. through the air ... McKinnon has registered at least 1 TD in each of San Francisco's first 4 games of the season [1 rec. TD vs. Arz. (9/13/20), 1 rushing TD at NYJ (9/20/20) & 1 rushing TD at NYG (9/20/20)]. With his rushing TD, he extended his career high for most consecutive games scoring a TD and became the first member of the 49ers since WR Jerry Rice in 1991 to score at least 1 TD in each of the team's first 4 games of a season ... WR Brandon Aiyuk registered 2 recepts. for 18 yds. and saw his only rush of the game go for a 38-yd. TD, marking the 2nd TD of his career. With 1 rushing TD last week at NYG (9/27), Aiyuk is the 1st 49ers WR to record a rushing TD in back-to-back games since WR Deebo Samuel in 2019 [1 vs. LAR (12/21/19) & 1 at Sea. (12/29/19)]. Aiyuk joins WR Tyreek Hill (Weeks 15-16, 2016) & Samuel as the only WRs with rush TDs in consecutive games in the last 5 seasons. Aiyuk's 38-yd.TD run is the longest by a 49ers WR since WR Terrell Owens in 2002 [38-yd. TD run vs. Was. (9/22/02)] ... LB Azeez Al-Shaair intercepted a Eagles QB Carson Wentz pass that was tipped by DT Javon Kinlaw, marking his 1st career INT ... DL D.J. Jones brought down Wentz for a 7-yd. sack, his 2nd of the season 4th of his career ... CB Jamar Taylor sacked Wentz for his 1st sack of the season and the 1st full sack of his career. He now has 1.5 career sacks ... DL Arik Armstead and DL Kerry Hyder Jr. combined to bring down Wentz. Armstead now has 1.5 sacks on the season and 20.5 in his career, and Hyder Jr. now has 2.5 on the season and 12.5 in his career.

	1st	2nd	3rd	4th	Pts
Philadelphia	8	0	3	14	25
San Francisco	7	0	7	6	20

PHI - C. Wentz, 11 run (C. Wentz–Z. Ertz pass), (8–78, 4:03)

SF B. Aiyuk, 38 run (R. Gould) (6–75, 3:30)

SF G. Kittle, 5 pass from N. Mullens (R. Gould) (12–75, 6:34)

PHI – J. Elliott, 35 FG (16–62, 7:31)

PHI - T. Fulgham, 42 pass from C. Wentz (J. Elliott) (7-42, 4:08)

PHI-A. Singleton, 30 interception return (J. Elliott) - J. McKinnon 1 run (pass failed) (12-75, 3:40)

TEAM STATISTICS	<u>PHI</u>	<u>SF</u>
First Downs	18	25
Net Yards Gained	267	417
Rushes/Yards	28/93	20/116
Net Yards Passing	174	301
Att/Comp/INT	28/18/1	45/32/2
Sacked/Yards Lost	3/19	5/37
Punts/Average	6/51.2	4/44.3
Fumbles/Lost	2/0	1/1
Penalties/Yards	3/25	6/42
Time of Possession	29:29	30:31
3rd Down Efficiency	4/13 (31%)	5/11 (45%)

RUSHING: EAGLES – M. Sanders 13–46, C. Wentz 7–37–1 TD, J. Hurts 3–18, C. Clement 2-3, B. Scott 2-1, A. Killins 1-(-12) ... 49ERS - J. McKinnon 14-54-1 TD, B. Aiyuk 1-38-1 TD, D. Samuel 1-10, G. Kittle 1-8, J. Wilson Jr. 3-6.

RECEIVING: EAGLES – G. Ward 4–38, Z. Ertz 4–9, R. Rodgers 3–35, T. Fulgham 2-57, M. Sanders 2-30, J. Hightower 2-22, A. Killins 1-2 ... 49ERS - G. Kittle 15-183-1 TD, J. McKinnon 7-43, D. Samuel 3-35, K. Bourne 3-33, B. Aiyuk 2-18, K. Juszczyk 1-13, J. Wilson Jr. 1-13.

PASSING: EAGLES - C. Wentz 28-18-193-1-1 TD ... **49ERS** - N. Mullens 26-18-200-2-1 TD, C. Beathard 19-14-138-0-0 TDs

INTs: EAGLES - A. Singleton 1-30t, R. McLeod 1-21 ... 49ERS - A. Al-Shaair 1-0.

SACKS: EAGLES – J. Sweat 1–12, H. Ridgeway 1–9, G. Avery 1–7, C. LeBlanc 1–3, D. Barnett 0.5–3, J. Hargrave 0.5–3 ... **49ERS** – D. Jones 1–7, J. Taylor 1-7, A. Armstead 0.5-2.5, K. Hyder Jr. 0.5-2.5.

49ERS TURNOVER RATIO: -2 (PHI: 0 fumbles, 1 INT/ SF: 1 fumble, 2 INTs).

Weather: Sunny Temperature: 84 degrees Wind: North Northwest 12 mph

Playing Surface: Grass Time: 3:09





SUNDAY, OCTOBER 11 MIAMI 43 × SAN FRANCISCO 17 **LEVI'S STADIUM**



The 49ers fell to the Philadelphia Eagles at Levi's Stadium, 25–20, on NBC's Sunday Night Football. San Francisco's defense started strong, with LB Azeez Al-Shaair intercepting a QB Carson Wentz pass that was tipped at the line of scrimmage by DT Javon Kinlaw on Philadelphia's second possession of the game. After trading possessions, the Eagles went 78-yds. down the field on an 8-play drive that finished with an 11-yd. TD run by Wentz. Philadelphia converted the two-point attempt as Wentz completed a short pass to TE Zach Ertz and the Eagles took an 8-0 lead. The 49ers quickly responded on their next possession with a 38-yd. rushing TD by WR Brandon Aiyuk, making the score 8-7 at the end of the 1st Qtr. After a scoreless 2nd Qtr., the 49ers opened the second half with a 12–play, 75–yd. drive culminating in a touchdown as QB Nick Mullens found TE George Kittle for a 5–yd. TD pass, putting the 49ers ahead 14-8. Philadelphia's following possession ended in a 35-yd. FG by K Jake Elliott, narrowing the 49ers lead to 14-11. Following a San Francisco turnover, the Eagles capitalized with a 42-yd. TD pass from Wentz to WR Travis Fulgham, as Philadelphia regaining the lead, 18-14. On the next possession, Mullens was intercepted at the 35-yd. line by LB Alex Singleton, who returned the INT 30-yds. for the score, expanding the Eagles lead to 25–14. The 49ers answered, as QB C.J. Beathard engineered a 12-play, 75-yd., drive that culminated with a 1-yd. TD run by RB Jerick McKinnon. After coming up short on the 2-pt conversion, the 49ers trailed 25-20 with 2:02 to go. After forcing the Eagles to go 3-and-out, the 49ers quickly moved down the field. On the Eagles 33-yd. line with seven seconds to go, Beathard's pass was broken up in the end zone as time expired.

NOTES: FB **Kyle Juszczyk** scored on a 7-yd. rushing TD, his first TD of the season and 2nd career rushing TD. It marked his first rushing TD since 2016 as a member of the Baltimore Ravens [1-yd. TD run at Pit. (12/18/16)] ... QB C.J. Beathard connected with WR Kendrick Bourne for a 19-yd. TD, his 1st TD of the season and 10th of his career ... DL Kerry Hyder Jr. registered 2 tackles and 1.0 sack of Dolphins QB Ryan Fitzpatrick. He has now registered at least 0.5 sack in four of the team's first five games. Hyder Jr. now has a team-high 3.5 on the season, the most in a single-season since he registered 8.0 sacks in 2016 as a member of the Detroit Lions ... LB Kwon Alexander tallied 5 tackles and 1.0 sack of Fitzpatrick, his 1st sack of the season. He now has 8.5 career sacks.

	1st	2nd	3rd	4th	Pts
Miami	14	16	7	6	43
San Francisco	0	7	10	0	17

MIA - A. Shaheen, 3 pass from R. Fitzpatrick (J. Sanders) (6-79, 2:52)

MIA - M. Gaskin, 1 run (J. Sanders) (7–56, 3:19)

SF – K. Juszczyk, 7 run (R. Gould) (3–49, 1:18)

MIA – D. Parker, 22 pass from R. Fitzpatrick (J. Sanders) (7–78, 4:38)

MIA – J. Sanders, 26 FG (6–71, 2:40)

MIA – J. Sanders, 50 FG (4–5, 1:03)

MIA - J. Sanders, 29 FG (3-8, 0:14)

SF - K. Bourne, 19 pass from C. Beathard (R. Gould) (9–74, 3:20)

MIA – P. Williams, 32 pass from R. Fitzpatrick (J. Sanders) (7–75, 3:25)

SF - R. Gould, 37 FG (9-56, 3:56) MIA - J. Sanders, 31 FG (9-62, 7:06)

MIA - J. Sanders, 49 FG (4-2, 1:40)

TEAM STATISTICS	<u>MIA</u>	<u>SF</u>
First Downs	22	19
Net Yards Gained	436	259
Rushes/Yards	33/94	19/131
Net Yards Passing	342	128
Att/Comp/INT	28/22/0	35/16/2
Sacked/Yards Lost	2/8	5/43
Punts/Average	2/42.0	3/44.3
Fumbles/Lost	1/0	2/1
Penalties/Yards	7/69	7/75
Time of Possession	36:53	23:07
3rd Down Efficiency	4/12 (33%)	2/10 (20%)

RUSHING: DOLPHINS - M. Gaskin 16-57-1 TD, M. Breida 9-28, R. Fitzpatrick 3-16, L. Bowden 3-4, C. Fejedelem 1-1, J. Grant 1-(-12) ... **49ERS** - R. Mostert 11-90, J. Wilson Jr. 4-27, K. Juszczyk 2-11-1 TD, D. Samuel 1-3, J. McKinnon 1-0.

RECEIVING: DOLPHINS - M. Gesicki 5-91, M. Gaskin 5-34, P. Williams 4-106-1 TD, D. Parker 2-50-1 TD, I. Ford 2-23, M. Breida 1-31, J. Grant 1-6, C. Cox 1-6, A. Shaheen 1-3-1 TD ... 49ERS - G. Kittle 4-44, B. Aiyuk 3-44, R. Mostert 3-29, K. Bourne 2-30-1 TD, D. Samuel 2-19, J. McKinnon 2-5.

PASSING: DOLPHINS - R. Fitzpatrick 28-22-350-0-3 TDs ... 49ERS - C. Beathard 18-9-94-0-1 TD, J. Garoppolo 17-7-77-2-0 TDs.

INTs: DOLPHINS – X. Howard 1–29, B. McCain 1–19 ... **49ERS** – None.

SACKS: DOLPHINS - E. Ogbah 1-11, J. Baker 1-9, A. Van Ginkel 1-8, E. Roberts 1-8, Z. Sieler 1-7 ... **49ERS** - K. Hyder Jr. 1-6, K. Alexander 1-2.

49ERS TURNOVER RATIO: -3 (MIA: 0 fumbles, 0 INT/SF: 1 fumble, 2 INTs).

Weather: Sunny

Temperature: 73 degrees Wind: West 6 mph Playing Surface: Grass Time: 3:03





SUNDAY, OCTOBER 18 LOS ANGELES RAMS 16 × SAN FRANCISCO 24 **LEVI'S STADIUM**



In an NFC West showdown, San Francisco defeated the Los Angeles Rams, 24-16, on NBC's Sunday Night Football. The 49ers made a statement early, scoring on their first possession with QB Jimmy Garoppolo orchestrating a 6 play, 76-yd., drive capped with a 6-yd. TD pass to WR Deebo Samuel, putting the 49ers ahead 7-0. After the teams traded punts, the 49ers scored again as Garoppolo connected with TE George Kittle for 44-yd. TD on 4th-and-2, increasing the 49ers lead 14-0. On the ensuing possession, the Rams responded with a 10 play, 64-yd. scoring drive of their own as QB Jared Goff connected with WR Robert Woods on a 10-yd. TD pass. DL Dion Jordan blocked K Samuel Sloman's PAT, marking his first career blocked kick, as the 49ers held a 14-6 lead. San Francisco answered with a 13 play, 75-yd. drive that was punctuated with a 2-yd TD pass from Garoppolo to WR Brandon Aiyuk, putting the 49ers up 21-6 at halftime. On the opening drive of the second half, Sloman connected on a 42-yd. FG to make the score 21-9. The teams traded possessions late into the 4th guarter, when K Robbie Gould connected on a 49-yd. FG to put the 49ers up 24-9. The Rams cut into the 49ers lead as Goff connected with WR Josh Reynolds on a 40-yd TD pass to make the score 24-16. With 2:00 to go in the game, San Francisco was facing a 3rd-and-7 from the SF 38-yd. line, as Garoppolo hit Samuel with a quick pitch that the receiver converted into a first down to seal the game.

NOTES: TE George Kittle hauled in 7 recepts. for 109 yds. and 1 TD, including a 44-yd. TD recept. on 4th-and-2. His 109 rec. yds. marked his 2nd 100-yd. rec. game of the season and 10th of his career ... Kittle's 10 career 100-yd. games are the most by a TE in franchise history and rank t-7th among all players ... Kittle has registered 100-or-more rec. yds. in 3 of his past 4 games against the Rams and has also scored a TD in 4 of the past 5 matchups against the Rams ... QB Jimmy Garoppolo completed 23 of 33 atts. for 268 yds., 3 TDs and a QB rating of 124.3 ... Garoppolo threw 3 TD passes in the first half, marking the 3rd time he has done so in his career and first time since 2019 [3 at Arz. [10/31/19)] ... On the first drive of the game, WR Deebo Samuel found the endzone for his 1st TD of the season and 4th rec. TD of his career. He finished the game with 6 recepts. for 66 yds. and 1 TD ... WR Brandon Aiyuk hauled in a 2-yd. TD recept. on 3rd-and-goal, marking his first career TD recept. He finished the game with 2 recepts. for 12 yds. and 1 TD ... The 49ers offensive line helped the team rush for 122 yds. on 37 carries and did not allow a sack on 33 pass atts. by QB Jimmy Garoppolo ... On 4th-and-goal in the 3rd Qtr., CB Jason Verrett intercepted Los Angeles Rams QB Jared Goff, marking his 1st INT of the season, 5th of his career and his first since 9/11/16 as a member of the San Diego Chargers. He also added 3 tackles and 2 PDs on the night ... The DL **Dion Jordan** blocked a Los Angeles Rams K Samuel Sloman PAT, marking his first career blocked kick. It marks the first time San Francisco has blocked a PAT since DL Chris Jones blocked a Sea. K Steven Hauschka PAT vs. Sea. (1/1/17).

	1st	2nd	3rd	4th	Pts
Los Angeles Rams	0	6	3	7	16
San Francisco	7	14	0	3	24

- D. Samuel, 6 pass from J. Garoppolo (R. Gould) (6-76, 3:21) SF - G. Kittle, 44 pass from J. Garoppolo (R. Gould) (10-87, 6:08) **LAR** - R. Woods, 10 pass from J. Goff (kick blocked) (10–64, 5:11) **SF** – B. Aiyuk, 2 pass from J. Garoppolo (R. Gould) (13–75, 7:16)

LAR - S. Sloman, 42 FG (7-48, 2:54) **SF** - R. Gould, 49 FG (7-20, 3:15)

LAR - J. Reynolds, 40 pass from J. Goff (S. Sloman) (10-79, 2:02)

TEAM STATISTICS	<u>LAR</u>	<u>SF</u>
First Downs	17	24
Net Yards Gained	311	390
Rushes/Yards	19/113	37/122
Net Yards Passing	198	268
Att/Comp/INT	38/19/1	33/23/0
Sacked/Yards Lost	0/0	0/0
Punts/Average	6/48.5	5/47.0
Fumbles/Lost	0/0	0/0
Penalties/Yards	6/34	7/63
Time of Possession	22:05	37:55
3rd Down Efficiency	4/12 (33%)	5/13 (38%)

RUSHING: RAMS - D. Henderson 14-88, R. Woods 2-11, J. Goff 1-10, M. Brown 2-4 ... 49ERS - R. Mostert 17-65, J. Hasty 9-37, J. McKinnon 6-18, J. Garoppolo 4-8, D. Samuel 1-(-6).

RECEIVING: RAMS – R. Woods 4–29–1 TD, T. Higbee 3–56, G. Everett 3–27, M. Brown 3-18, C. Kupp 3-11, J. Reynolds 2-45-1 TD, V. Jefferson 1-8, D. Henderson 0-4 ... 49ERS - G. Kittle 7-109-1 TD, D. Samuel 6-66-1 TD, K. Bourne 2-44, B. Aiyuk 2-12-1 TD, R. Mostet 2-11, J. McKinnon 2-10, K. Juszczyk 1-8, T. Taylor 1-8.

PASSING: RAMS – J. Goff 38–19–198–1–2 TDs ... **49ERS** – J. Garoppolo 33– 23-268-0-3 TDs.

INTs: RAMS - None ... 49ERS - J. Verrett 1-0.

SACKS: RAMS - None ... 49ERS - None.

49ERS TURNOVER RATIO: +1 (LAR: 0 fumbles, 1 INT/ SF: 0 fumble, 0 INTs).

Weather: Sunny

Temperature: 86 degrees Wind: Northwest 10 mph Playing Surface: Grass Time: 3:04





SUNDAY, OCTOBER 25 SAN FRANCISCO 33 × NEW ENGLAND 6 **GILLETTE STADIUM**



The 49ers defeated the New England Patriots, 33–6, at Gillette Stadium. San Francisco came out of the gates quick, scoring on their opening possession as QB Jimmy Garoppolo engineered a 9-play, 75-yd. TD drive that was punctuated by a 3-yd. TD run by RB Jeff Wilson Jr. The Patriots cut into the 49ers lead when K Nick Folk connected on a 40-yd. FG to open the 2nd gtr., making the score 7-3. The 49ers matched it on their next possession as K Robbie Gould connected on a 41-yd. FG increasing the 49ers lead to 10-3. The next series, Patriots QB Cam Newton was intercepted by LB Fred Warner on New England's 27-yd. line. The 49ers capitalized on the favorable field position with a quick 5-play, 38-yd. scoring drive, culminating in a 4-yd. TD run by FB Kyle Juszczyk, increasing the lead 16-3. After forcing a quick three-and-out, the 49ers the scored again as Wilson Jr. found the end zone on a 16-yd. TD run to make the score 23-3 to close out the first half. On the opening drive of the 3rd grt., the Folk connected on a 41-yd. FG making the score 23-6. The 49ers quickly responded with a 6-play, 79-yd. scoring drive of their own, as Wilson Jr. scored on a 7-yd. TD run, marking his 3rd rushing TD of the game. On the Patriots next drive, Newton's pass was intercepted by CB Jamar Taylor who returned to San Francisco's 31-yd. line. The 49ers turned the takeaway to points when Gould connected on a 32-yd. FG to cement the 49ers win, 33-6. Taylor notched his 2nd INT of the game as he picked off Patriots QB Jarrett Stidham late in the 4th qtr.

NOTES: San Francisco's 467 net yds. (197 rushing; 270 passing) are the most by the team this season and the most since 12/8/19 at NO (516 net yds. - 162 rushing; 354 passing) ... The **49ers offense** scored at least 30 points for the 3rd game of the season. Dating back to the 2019 season, San Francisco's 11 games scoring 30-or-more points are tied for the 4thmost over that span ... RB Jeff Wilson Jr. rushed for 112 yds. and 3 TDs on 17 carries while rookie WR Brandon Aiyuk hauled in 6 recepts. for 115 yds. It marked the first time the team has had a 100-yd. rusher and 100-yd. receiver in the same game since 12/30/18 at LAR [RB Alfred Morris (111 rushing yds.) and TE George Kittle (149 rec. yds.)] ... RB Jeff Wilson Jr. rushed for a career-high 112 yds. and a career-high 3 TDs on 17 carries (6.6 avg.) marking his first career 100-yd. game and the 49ers first 100yd. rushing game of the season. Wilson Jr.'s 3 rushing TDs are the most by a 49ers RB on the road since RB Roger Craig registered 3 rushing TDs at LAR (10/16/88) ... In his 50th career game, TE George Kittle finished the game with 5 recepts, for 55 yds. Kittle's 3,380 rec. yds. through his first 50 career NFL games are the 3rd-most by a TE in in NFL history ... FB Kyle Juszczyk registered a career-high 4 carries for a career-high 18 yds. and 1 TD. It marked his 2nd rushing TD of the season, setting a new single-season career high ... WR Brandon Aiyuk finished the game with a career-high 6 recepts. for a career-high 115 yds. (19.2 avg.), marking his 1st career 100-yd. rec. game ... LB Fred Warner led the team with 7 tackles and 1 INT, picking off Patriots QB Cam Newton. It marked his 2nd INT of the season and 3rd of his career ... CB Jamar Taylor registered his first career 2 INT game, picking off both Newton and Patriots QB Jarrett Stidham. It marked his 1st and 2nd INTs of the season and 4th and 5th of his career. Taylor is the first 49ers defender to have 2-or-more INTs in a game since LB Chris Borland tallied 2 INTs of QB Eli Manning at NYG (11/16/14) ... CB Emmanuel Moseley picked off Newton just before halftime and returned the INT 51 yds. It marked his 1st INT of the season and 2nd of his career ... On kick return coverage, S **Johnathan Cyprien** forced a Patriots WR Gunner Olszewski fumble, his 1st career special teams FF ... LB Azeez Al-Shaair forced a Patriots FB Jakob Johnson fumble, his 1st career FF ... LB Dre Greenlaw brought down Newton for an 8-yd. loss, his 1st sack of the season and 2nd of his career ... DL Kevin Givens sacked Stidham for a 7-yd. loss, his 1st career sack.

	1st	2nd	3rd	4th	Pts
San Francisco	7	16	7	3	33
New England	0	3	3	0	6

- J. Wilson Jr., 3 run (R. Gould) (9-75, 5:04)

NE - N. Folk, 40 FG (6-30, 2:06)

SF R. Gould, 41 FG (10–56, 5:56)

SF K. Juszczyk, 4 run (kick failed) (5–38, 2:23) J. Wilson Jr., 16 run (R. Gould) (7–84, 3:43)

NE N. Folk, 41 FG (8–50, 4:12)

SF - J. Wilson Jr., 7 run (R. Gould) (6-79, 3:16)

- R. Gould, 32 FG (10-55, 6:20)

TEAM STATISTICS	<u>SF</u>	<u>NE</u>
First Downs	26	17
Net Yards Gained	467	241
Rushes/Yards	37/197	22/94
Net Yards Passing	270	147
Att/Comp/INT	25/20/2	25/15/4
Sacked/Yards Lost	1/7	2/15
Punts/Average	1/45.0	2/45.0
Fumbles/Lost	0/0	2/0
Penalties/Yards	6/65	3/30
Time of Possession	38:23	21:37
3rd Down Efficiency	5/9 (56%)	1/6 (17%)

RUSHING: 49ERS - J. Wilson Jr. 17-112-3 TDs, J. Hasty 9-57, K. Juszczyk 4-18-1 TD, D. Samuel 3-7, J. Garoppolo 1-4, J. McKinnon 3-(-1) ... PATRI-**OTS** – D. Harris 10–58, C. Newton 5–19, R. Burkhead 4–12, J. Stidham 2–3, J. Meyers 1-2.

RECEIVING: 49ERS – B. Aiyuk 6–115, D. Samuel 5–65, G. Kittle 5–55, J. Wilson Jr. 2-8, K. Juszczyk 1-18, J. Hasty 1-16 ... PATRIOTS - J. Meyers 4-60, R. Burkhead 3-35, D. Byrd 1-16, J. Edelman 1-13, D. Harris 1-12, D. Keene 1-8, R. Izzo 1-8, N. Harry 1-6, J. White 1-3, J. Johnson 1-1.

PASSING: 49ERS – J. Garoppolo 25–20–277–2–0 TDs ... **PATRIOTS** – C. Newton 15-9-98-3-0 TDs, J. Stidham 10-6-64-1-0 TDs.

INTs: 49ERS – J. Taylor 2–8, E. Moseley 1–51, F. Warner 1–3 ... **PATRIOTS** – D. McCourty 1-19, J. Jackson 1-0.

SACKS: 49ERS – D. Greenlaw 1–8, K. Givens 1–7 ... **PATRIOTS** – L. Guy 1–7.

49ERS TURNOVER RATIO: +2 (SF: 0 fumbles, 2 INTs/ NE: 0 fumbles, 4 INTs).

Weather: Cloudy **Temperature:** 49 degrees Wind: East Northeast 7 mph Playing Surface: Turf Time: 2:44







SUNDAY. NOVEMBER 1 SAN FRANCISCO 27 × SEATTLE 37 **CENTURYLINK FIELD**



The 49ers lost to the Seattle Seahawks, 37-27, at CenturyLink Field. The Seahawks scored first when QB Russell Wilson connected WR D.K. Metcalf on a 46-yd. TD pass, giving the Seahawks a 6-0 lead. The 49ers quickly responded as QB Jimmy Garoppolo engineered a 14-play, 75-yd. drive that was capped off with a 1-yd. TD run by RB JaMycal Hasty, putting 49ers ahead 7-6. On the Seahawks next possession, Wilson connected with Metcalf on a 2-yd. TD pass to put the Seahawks ahead 13-7. To open the second half, Wilson found RB DeeJay Dallas for a 2-yd. TD pass increasing the Seahawks lead to 20-7. On the ensuing kickoff, Seattle recovered a fumble by WR Dante Pettis. The Seahawks capitalized on the short field as Wilson found WR David Moore on a 6-yd. TD pass, putting the Seattle ahead 27-7. Following a punt by the 49ers, the Seahawks added three more on a 48-yd. FG by K Jason Myers. San Francisco answered on their next drive as QB Nick Mullens led a 11-play, 79-yd. drive that was punctuated with a 1-yd. TD run by RB Jerick McKinnon, making the score 30-14. After forcing the Seahawks to punt, Mullens put together a 6-play, 80-yd. scoring drive capped off with a 16-yd TD pass to TE Ross Dwelley, cutting Seattle's lead to 30–20. The Seahawks responded as Dallas scored on a 1–yd. TD run, increasing Seattle's lead to 37–20. Mullens answered again connecting with WR Brandon Aiyuk on a 3–yd TD pass, making the final score 37–27.

NOTES: QB Nick Mullens completed 18 of 25 atts. for 238 yds., 2 TDs and a passer rating of 128.4. His 128.4 passer rating was the 2nd-highest of his career [151.9 vs. Oak. (11/1/18)] ... WR Brandon Aiyuk registered a career-high 8 recepts. for 91 yds. and 1 TD, his 2nd career rec. TD ... WR Kendrick Bourne finished the game with a career-high 8 recepts. for 81 vds ... Aivuk and Bourne are the first set of 49ers teammates to both register 8-or-more recepts. in a game since WR Michael Crabtree (10 recepts.) and WR Stevie Johnson (9 recepts.) accomplished the feat on 9/21/14 at Arz. ... RB JaMycal Hasty rushed for 29 yds. on the day and the 1st rushing TD of his career, coming on a 1-yd. score ... RB Jerick McKinnon found the end zone on a 1-yd. TD run, his 4th rushing TD of the season and 11th of his career. McKinnon also added 4 recepts. for 40 yds. through the air ... TE Ross Dwelley caught a 16-yd. TD recept., marking his 1st TD of the season and 3rd of his career ... CB K'Waun Williams brought down Seahawks QB Russell Wilson for an 8-yd. sack, marking his 1st sack of the season and 5th of his career ... DL Kerry Hyder Jr. registered a 4-yd. sack of Wilson, extending his team lead to 4.5 sacks on the season.

	1st	2nd	3rd	4th	Pts
San Francisco	0	7	0	20	27
Seattle	6	7	14	10	37

SEA – D. Metcalf, 46 pass from R. Wilson (kick failed) (7–86, 4:06)

SF – J. Hasty, 1 run (R. Gould) (14–75, 8:01)

SEA – D. Metcalf, 2 pass from R. Wilson (J. Myers kick) (8–81, 3:55) **SEA** – D. Dallas, 2 pass from R. Wilson (J. Myers kick) (9–63, 5:01)

SEA – D. Moore, 6 pass from R. Wilson (J. Myers kick) (6–21, 2:07)

SEA – J. Myers, 48 FG (9–46, 4:39)

SF – J. McKinnon, 1 run (R. Gould) (11–79, 4:31)

SF - R. Dwelley, 16 pass from N. Mullens (pass failed) (6–80, 2:06)

SEA – D. Dallas, 1 run (J. Myers kick) (8–47, 0:43)

SF - B. Aiyuk, 3 pass from N. Mullens (R. Gould) (9-81, 1:41)

TEAM STATISTICS	<u>SF</u>	<u>SEA</u>
<u>First Downs</u>	24	27
Net Yards Gained	351	350
Rushes/Yards	22/52	28/101
Net Yards Passing	299	249
Att/Comp/INT	41/29/1	37/27/0
Sacked/Yards Lost	3/23	2/12
Punts/Average	4/50.5	4/54.0
Fumbles/Lost	3/1	0/0
Penalties/Yards	6/36	6/30
Time of Possession	29:02	30:58
3rd Down Efficiency	6/13 (46%)	9/15 (60%)

RUSHING: 49ERS – J. Hasty 12–29–1 TD, T. Coleman 3–20, J. Garoppolo 4–4, J. McKinnon 3-(-1)-1 TD ... **SEAHAWKS** - D. Dallas 18-41-1 TD, D. Moore 2-28, R. Wilson 6-23, N. Bellore 1-5, T. Homer 1-4.

RECEIVING: 49ERS – B. Aiyuk 8–91–1 TD, K. Bourne 8–81, J. McKinnon 4–40, T. Taylor 3-32, G. Kittle 2-39, K. Juszczyk 2-21, R. Dwelley 1-16-1 TD, J. Hasty 1-2 ... **SEAHAWKS** - D. Metcalf 12-161-2 TDs, D. Dallas 5-17-1 TD, T. Lockett 4-33, D. Moore 3-18-1 TD, W. Dissly 1-17, N. Bellore 1-9, J. Hollister

PASSING: 49ERS - N. Mullens 25-18-238-0-2 TDs, J. Garoppolo 16-11-84-1-0 TDs ... **SEAHAWKS** - R. Wilson 37-27-261-0-4 TDs.

INTs: 49ERS - None ... SEAHAWKS - D. Reed 1-1.

SACKS: 49ERS - K. Williams 1-8, K. Hyder Jr. 1-4 ... SEAHAWKS - B. Wagner 2-19, A. Robinson 1-4.

49ERS TURNOVER RATIO: -2 (SF: 1 fumbles, 1 INTs/ SEA: 0 fumbles, 0 INT).

Weather: Sunny

Temperature: 55 degrees Wind: North 4 mph Playing Surface: Turf

Time: 3:07





THURSDAY, NOVEMBER 5 **GREEN BAY 34 × SAN FRANCISCO 17 LEVI'S STADIUM**



The San Francisco 49ers lost to the Green Bay Packers, 34-17, on Thursday Night Football. The Packers scored on their opening possession as QB Aaron Rodgers connected with WR Davante Adams on a 36-yd. TD pass. After trading possessions, QB Nick Mullens engineered an 11-play, 76-vd. drive culminating in a 22-yd. FG by K Robbie Gould, making the score 7-3. The Packers added to their lead as Rodgers found TE Marcedes Lewis for a 1-yd. TD and WR Marquez Valdes-Scantling on a 52-yd. TD to increase their lead to 21-3 at halftime. To open the second half, Rodgers connected with Valdes-Scantling on a 1-yd. pass putting the Packers ahead 28-3. Following a Packers fumble recovery, Green Bay K Mason Crosby tacked on a 19-yd. FG to make the score 31-3. After stopping the 49ers on a 4thand-1 attempt, the Packers added to their lead as Crosby connected on a 53-yd. FG. San Francisco responded with a 4-play, 80-yd. drive capped with a 41-yd. TD pass to WR Richie James making the score 34-10. After forcing a Packers punt, San Francisco put together another touchdown drive as RB Jerick McKinnon scored on a 1-yd TD to make the score 34-17.

NOTES: WR Richie James hauled in a career-high 9 recepts. for a career-high 184 yds. and 1 TD. His 41-yd. TD recept. marked his 1st TD of the season and 3rd of his career. It also marked his 1st career 100-yd. rec. game. James' 184 rec. yds. are the most by a 49ers WR since 9/8/13 when WR Anquan Boldin registered 208 rec. yds. vs. GB. James registered 3 recepts. that went for 40-or-more yds. He became the first player with at least 3 recepts. of 40-plus yds. in the NFL since Chiefs WR Tyreek Hill [3 at NYJ (12/3/17)] and the first member of the 49ers to do so since WR Jerry Rice [3 vs. Min. (12/18/95)] ... RB Jerick McKinnon rushed for 52 yds. and 1 TD on 12 carries while adding 3 recepts, for 16 vds, McKinnon now has a single-season career-high 5 rushing TDs on the year ... DL Jordan Willis registered his first sack as a member of the 49ers, bringing down Packers QB Aaron Rodgers for an 11-yd. loss. He now has 4.0 career sacks.

	1st	2nd	3rd	4th	Pts
Green Bay	7	14	10	3	34
San Francisco	3	0	0	14	17

- D. Adams, 36 pass from A. Rodgers (M. Crosby) (6-75, 3:18)

SF - R. Gould, 22 FG (11-76, 6:11)

 M. Lewis, 1 pass from A. Rodgers (M. Crosby) (9–38, 4:41) GB

GB M. Valdes—Scantling, 52 pass from A. Rodgers (M. Crosby) (8–87, 3:33)

M. Valdes—Scantling, 1 pass from A. Rodgers (M. Crosby) (9–80, 6:00)

GB M. Crosby, 19 FG (7–46, 3:26)

- M. Crosby, 53 FG (12-60, 8:14) GB

SF - R. James, 41 pass from N. Mullens (R. Gould) (4-80, 1:15)

SF J. McKinnon, 1 run (R. Gould) (10–75, 2:35)

TEAM STATISTICS	<u>GB</u>	<u>SF</u>
<u>First Downs</u>	21	17
Net Yards Gained	405	337
Rushes/Yards	31/111	17/55
Net Yards Passing	294	282
Att/Comp/INT	31/25/0	35/22/1
Sacked/Yards Lost	1/11	1/9
Punts/Average	3/51.3	4/54.8
Fumbles/Lost	0/0	1/1
Penalties/Yards	5/45	4/33
Time of Possession	36:30	23:30
3rd Down Efficiency	6/12 (50%)	3/10 (30%)

RUSHING: PACKERS - A. Jones 15-58, T. Ervin 8-24, M. Taylor 1-9, D. Williams 2-8, A. Rodgers 1-7, J. Lovett 3-6, T. Boyle 1(-1) ... 49ERS - J. McKinnon 12-52-1 TD, J. Hasty 4-3, N. Mullens 1-0.

RECEIVING: PACKERS - D. Adams 10-173-1 TD, A. Jones 5-21, T. Ervin 4-48, M. Valdes-Scantling 2-53-2 TDs, R. Tonyan 1-5, D, Shepherd 1-3, M. Lewis 1-1-1 TD, J. Sternberger 1-1 ... **49ERS** - R. James 9-184-1 TD, R. Dwelley 3-52, J. McKinnon 3-16, R. Cracraft 2-13, J. Hasty 2-10, T. Taylor 1-9, K. Juszczyk 1-4, J. Reed 1-3.

PASSING: PACKERS – A. Rodgers 31–25–305–0–4 TDs ... **49ERS** – N. Mullens 35-22-291-1-1 TD.

INTs: PACKERS - R. Greene 1-17 ... 49ERS - None.

SACKS: PACKERS - Z. Smith 1-9 ... **49ERS** - J. Willis 1-11.

49ERS TURNOVER RATIO: -2 (GB: 0 fumbles, 0 INTs/ SF: 1 fumble, 1 INT).

Weather: Sunny

Temperature: 78 degrees Wind: North 5 mph Playing Surface: Grass Time: 3:02







SUNDAY. NOVEMBER 15 SAN FRANCISCO 13 × NEW ORLEANS 27 **MERCEDES-BENZ SUPERDOME**



The 49ers fell to the Saints, 27-13, in New Orleans. On the opening possession of the game, QB Nick Mullens engineered a 13-play, 75-yd. scoring drive culminating in a 4-yd. TD pass to WR Brandon Aiyuk. After 49ers defense forced a 3-n-out on the Saints first possession, the 49ers offense was forced to punt as Saints WR Deonte Harris muffed the punt and it was recovered by S Marcell Harris. The 49ers offense capitalized on the takeaway as K Robbie Gould connected on a 32-yd. FG to put the 49ers ahead 10-0. The Saints responded on their next possession with a 49-yd. FG to make the score 10-3. Following a muffed punt by CB Ken Webster, New Orleans took advantage of the short field as RB Alvin Kamara scored on a 2-yd. TD run to tie the game at 10. The Saints scored on their next possession as QB Drew Brees connected with Kamara on 3-yd. TD pass, making the score 17-10 at halftime. After trading possession in the 3rd gtr., the Saints added to their lead as K Wil Lutz connected on a 23-yd. FG to put New Orleans ahead 20-10. Following a muffed punt by WR Richie James, New Orleans capitalized on the short field as Kamara added a 1-yd. TD run to make the score 27-10. Later in the 4th qtr., Gould connected on a 40-yd. FG to make the final score 27-13.

NOTES: WR Brandon Aiyuk hauled in 7 recepts. for 75 yds. and 1 TD, marking his 3rd TD recept. of the season ... DT Javon Kinlaw registered his first career sack as he brought down Saints QB Taysom Hill. He also tallied a 0.5 sack of Saints QB Jameis Winston, marking his first career multi-sack game. Kinlaw finished the game with 3 tackles and 1.5 sacks ... DL Kerry Hyder Jr. sacked Saints QB Jameis Winston. He now has a team-high 5.5 sacks on the season ... DL Jordan Willis combined with Kinlaw to bring down Winston for 0.5 sack. He now has a career-high 1.5 sacks on the season. Willis has registered at least 0.5 sack in consecutive games (1.0 sack vs. GB - 11/5/20) for the first time in his career ... S Marcell Harris recovered a fumble by Saints QB Taysom Hill, marking his first FR of the season and 2nd of his career. Harris also recovered a fumble by Saints WR Deonte Harris on special teams, marking his first career special teams fumble recovery ... DB Tarvarius Moore forced a fumble by Saints QB Taysom Hill, marking his 1st FF of the season and 2nd of his career ... CB Ken Webster forced a fumble by Saints WR Deonte Harris on special teams, his 1st career special teams forced fumble ... K Robbie Gould connected on both of his FGAs on the day (32 & 40 yds.) and his one PAT. Gould now has 1,702 career points and is the 17th player in NFL history to reach 1,700 career points.

	1st	2nd	3rd	4th	Pts
San Francisco	7	3	0	3	13
New Orleans	0	17	0	10	27

- B. Aiyuk, 4 pass from N. Mullens (R. Gould) (13-75, 7:17)

SF - R. Gould, 32 FG (8-35, 4:44) NO W. Lutz, 49 FG (4–6, 1:08)

NO – A. Kamara, 2 run (W. Lutz) (4–21, 2:33)

NO – A. Kamara, 3 pass from D. Brees (W. Lutz) (6–57, 0:35)

NO - W. Lutz, 23 FG (12–59, 6:06)

 A. Kamara, 1 run (W. Lutz) (3–22, 1:30) NO

- R. Gould, 40 FG (6-53, 1:35)

TEAM STATISTICS	<u>SF</u>	<u>NO</u>
First Downs	21	17
Net Yards Gained	281	237
Rushes/Yards	25/49	30/114
Net Yards Passing	232	123
Att/Comp/INT	39/24/2	23/14/0
Sacked/Yards Lost	2/15	3/16
Punts/Average	5/47.8	5/41.0
Fumbles/Lost	2/2	5/2
Penalties/Yards	6/51	5/61
Time of Possession	32:54	27:06
3rd Down Efficiency	7/16 (44%)	2/12 (17%)

RUSHING: 49ERS – J. McKinnon 18–33, J. Hasty 3–13, K. Juszczyk 1–5, N. Mullens 1-3, A. Walter 1-3, B. Aiyuk 1-(-8) ... **SAINTS** - L. Murray 9-57, T. Hill 8-45, A. Kamara 8-15-2 TDs, D. Brees 1-(-1), J. Winston 4-(-2).

RECEIVING: 49ERS – B. Aiyuk 7–75–1 TD, K. Bourne 8–81, J. McKinnon 4–40, T. Taylor 3-32, G. Kittle 2-39, K. Juszczyk 2-21, R. Dwelley 1-16-1 TD, J. Hasty 1-2 ... **SAINTS** - D. Metcalf 12-161-2 TDs, D. Dallas 5-17-1 TD, T. Lockett 4-33, D. Moore 3-18-1 TD, W. Dissly 1-17, N. Bellore 1-9, J. Hollister 1–6.

PASSING: 49ERS – N. Mullens 38–24–247–2–1 TD, C. Beathard 1–0–0–0 TDs ... **SAINTS** – D. Brees 13–8–76–0–1 TD, J. Winston 10–6–63–0–0 TDs, T. Hill 0-0-0-0.

INTs: 49ERS – None ... SAINTS – M. Jenkins 1–9, P. Robinson 1–0.

SACKS: 49ERS – J. Kinlaw 1.5–7.5, K. Hyder Jr. 1–6, J. Willis 0.5–2.5 ... **SAINTS** - D. Davis 1-9, C. Gardner-Johnson 1-6.

49ERS TURNOVER RATIO: -2 (SF: 2 fumbles, 2 INTs/NO: 2 fumbles, 0 INT).

Weather: Partly Cloudy **Temperature:** 74 degrees Wind: North 16 mph Playing Surface: Turf Time: 3:12





SUNDAY. NOVEMBER 29 SAN FRANCISCO 23 × LOS ANGELES RAMS 20 **SOFI STADIUM**



The 49ers defeated the Los Angeles Rams, 23–20, completing the season sweep of their NFC West Divisional rival. San Francisco's defense set the tone early as DB Jimmie Ward forced a fumble by Rams RB Malcolm Brown, which was recovered by DL Kevin Givens. The 49ers were unable to capitalize on the takeaway and the Rams got on the scoreboard first as K Matt Gay connected on a 48-yd. FG to make the score 3-0. The 49ers quickly responded with a scoring drive of their own when RB Raheem Mostert punched in an 8-yd. TD run to put the 49ers up 7-3. The 49ers defense forced two more turnovers in the first half as CB Richard Sherman picked off Rams QB Jared Goff and Ward notched his second forced fumble on the day, stripping the ball from Goff. The fumble was recovered by DL Kerry Hyder Jr. On the second play of the 3rd qtr., DL Javon Kinlaw picked Jared Goff on Los Angeles' 27-yd. line and returned it for a TD, increasing the 49ers lead 14–3. After trading possessions, QB Nick Mullens orchestrated a 10-play, 55-yd. drive culminating in a 46-yd. FG by K Robbie Gould to put the 49ers up 17-3. The Rams responded with a scoring drive of their own as Gay connected on a 41-yd. FG, making the score 17-6. The next series, Mostert fumbled and CB Troy Hill returned the recovery 20 yds. for a TD, tightening the 49ers lead 17–13. After a 49ers 3–n–out, the Rams put together a quick 3-play scoring drive culminating in 1-yd. TD run by RB Cam Akers, giving Los Angeles the lead, 20-17. The 49ers tied the score, 20-20, when Gould hit a 44-yd. FG with 3:15 left in the game. The 49ers defense held strong and forced the Rams to punt, giving San Francisco the ball on their own 20-yd. line with 2:10 left in the game. Mullens engineered a 11-play, 56-yd. drive, capped with a 42-yd. FG by Robbie Gould as time expired which sealed a 49ers victory, 23-20.

NOTES: The 49ers defense registered 4 takeaways (2 FRs & 2 INTs), marking the 2nd time this season the team had 4 takeways in a game [at NE (10/25/20) – 4 INTs]. San Francisco's 3 takeaways in the 1st half (2 FRs & 1 INT) are the most by the team in the 1st half of a game since 10/7/19 vs. Cle. (2 INTs & 1 FR). The 2 FRs in the 1st half are the most in the 1st half of a game by the 49ers since 9/30/12 at NYJ (2) ... Making his first return to action since Week 1, CB Richard Sherman intercepted Goff for a 19-yd. return, marking his 1st INT of the season and 36th of his career and the most among active players since 2011 ... Making his first return to action since Week 6, RB Raheem Mostert registered 16 carries for 43 yds., including an 8-yd. TD run, his 2nd TD of the season and 11th of his career ... Making his first return to action since Week 7, WR Deebo Samuel finished the game with a career-high 11 recepts. for 133 yds., marking his 1st 100-yd. game of the season and 4th of his career ... DT Javon Kinlaw intercepted Rams QB Jared Goff and returned it 27-yds. for a TD, marking his 1st career INT and 1st career TD. His INT returned for a TD is the 1st by a 49ers defensive lineman since DT Ray McDonald [at Car. (10/24/10)]. Kinlaw's INT returned for a TD is also the 1st INT returned for a TD by a 49ers rookie since CB Dontae Johnson [at StL (10/13/14)] ... DL Kerry Hyder finished with 4 tack les, 2.0 sacks and 1 FR on the day. Hyder extended his team lead in sacks to 7.5 on the season and now has 17.5 in his career. Hyder's 2.0 sacks tied his career-high and marked his 3rd-career multi-sack game. Hyder has registered at least 0.5 sack in 7 of the team's 11 games this season. Hyder also recovered a Goff fumble, his 1st FR of the season and 3rd of his career ... DB Jimmie Ward registered a pair of forced fumbles in the 1st half, knocking the ball loose from Rams RB Malcolm Brown and Goff. The 2 FFs were the first of his career ... DL Kevin Givens recovered the Brown fumble, marking the 1st FR of his career ... With :04 seconds remaining in the game, K **Robbie Gould** knocked in a 42-yd. FG to give the 49ers a 23-20 victory. Throughout his 15-year career, Gould has connected on 16 game-winning FGs in the regular season (losing by 2-or-less points or tied in the 4th Qtr. or tied in OT), with 6 coming as a member of the 49ers. His game-winning FG was the first for **Gould** since 12/21/19 vs. LAR (W, 34-31).

	1st	2nd	3rd	4th	Pts
San Francisco	7	0	10	6	23
Los Angeles Rams	3	0	10	7	20

LAR - M. Gay, 48 FG (6-41, 2:19)

SF - R. Gould, 42 FG (11-56, 2:10)

SF - R. Mostert, 8 run (R. Gould) (5-75, 2:42) J. Kinlaw, 27 interception return (R. Gould)

SF - R. Gould, 46 FG (10–55, 5:36) **LAR** - M. Gay, 41 FG (7-53, 1:52) LAR - T. Hill, 20 fumble return (M. Gay) **LAR** – C. Akers, 1 run (M. Gay) (3–68, 1:15) **SF** - R. Gould, 44 FG (10-49, 5:34)

TEAM STATISTICS	SF	LAR
First Downs	18	14
Net Yards Gained	348	308
Rushes/Yards	33/115	28/126
Net Yards Passing	233	182
Att/Comp/INT	35/24/1	31/19/2
Sacked/Yards Lost	2/19	2/16
Punts/Average	7/51.0	7/49.0
Fumbles/Lost	3/2	2/2
Penalties/Yards	5/40	3/27
Time of Possession	34:03	25:57
3rd Down Efficiency	3/14 (21%)	4/13 (31%)

RUSHING: 49ERS – R. Mostert 16–43–1 TD, J. Wilson Jr. 12–43, J. McKinnon 3-21, K. Juszczy 2-8 ... **RAMS** - C. Akers 9-84-1 TD, D. Henderson 10-19, J. Goff 5-11, R. Woods 1-8, M. Brown 3-4.

RECEIVING: 49ERS – D. Samuel 11–133, K. Bourne 3–34, K. Juszczyk 2–24, J. Reed 2-18, J. McKinnon 2-11, R. Mostert 2-0, R. James 1-29, R. Dwelley 1-3 . **RAMS** – R. Woods 7–80, J. Reynolds 5–40, C. Kupp 2–41, G. Everett 2–16, M. Brown 2-15, T. Higbee 1-6.

PASSING: 49ERS – N. Mullens 35-24-252-1-0 TDs ... **RAMS** – J. Goff 31-19-198-2-0 TDs.

INTs: 49ERS - J. Kinlaw 1-27-1 TD, R. Sherman 1-18 ... RAMS - J. Fuller 1–2.

SACKS: 49ERS – K. Hyder Jr. 2–16 ... **RAMS** – M. Fox 1–11, A. Donald 1–8.

49ERS TURNOVER RATIO: +1 (SF: 2 fumbles, 1 INTs/ LAR: 2 fumbles, 2 INT).

Weather: Sunny Temperature: 72 degrees Wind: West 3 mph Playing Surface: Turf Time: 3:11





MONDAY, DECEMBER 7 BUFFALO 34 × SAN FRANCISCO 24 STATE FARM STADIUM (ARIZONA)



The 49ers fell to the Buffalo Bills, 34–24, at State Farm Stadium in Arizona on Monday Night Football. On the opening drive, the Bills marched down the field, but the 49ers defense stood tall and stopped Buffalo on a 4th-n-goal from the 1-yd. line. On the ensuing possession, QB Nick Mullens drove the 49ers down the Bills 1-yd. line but could not convert on 4th-n-goal. After getting the ball back on their own 1-yard line, Bills QB Josh Allen fumbled the hand off and LB Fred Warner recovered it at Buffalo's 3-yd. line. The 49ers turned the takeaway to points and QB Nick Mullens connected with WR Brandon Aiyuk for a 2-yd. TD to put the 49ers up 7-0. On the ensuing series, the Bills responded with their own 5-play, 77-yd. scoring drive capped by Allen connecting with WR Cole Beasley for a 5-yd. TD to tie the game. The Bills added two more scores to close out the second quarter, with Allen throwing a 4-yd. TD pass to TE Dawson Knox followed by a 37-yd. FG by K Tyler Bass to put the Bills ahead 17–7 at halftime. On the opening drive of the second half, K Robbie Gould nailed a 45-yd. FG to narrow Buffalo's lead 17-10. On the ensuing series, Allen orchestrated an 11-play, 75-yd. drive, culminating in a 23-yd. TD pass to WR Isaiah McKenzie. On the next series, Mullens was intercepted by S Micah Hyde who returned the INT for 33 yds. to the 49ers 5-yd. line. The Bills capitalized on the turnover when Bass hit a 28-yd. FG to increase Buffalo's lead, 27-10. With 3:09 left in the third quarter, Mullens led the 49ers downfield on a 5-play 75-yd. TD drive capped by a 6-yd. TD pass to FB Kyle Juszczyk, making the score 27-17. On the first play of the 4th quarter, DL Dion Jordan sacked Allen for a 7-yd. loss and forced a fumble, marking Jordan's second sack and first FF of the season. After recovering the fumble, the Bills put together a scoring drive that was capped by Allen's 28-yd. TD pass to WR Gabriel Davis. The next series. Mullens was intercepted on Buffalo's 2-vd. line by CB Tre'Davious White. After forcing the Bills to punt, the 49ers put together a final 13-play, 73-yd. scoring drive when Mullens hit TE Jordan Reed for a 5-yd. TD pass, making the final score 34-24.

NOTES: Following a LB **Fred Warner** forced fumble. WR **Brandon Aivuk**'s registered his 4th rec. TD of the season on a 2-yd. TD pass from QB Nick Mullens. Aiyuk finished the game with 5 recepts. for 95 yds. and 1 TD. With 6 total TDs on the season (4 rec. & 2 rush), Aiyuk ranks t-3rd for the most TDs by a 49ers rookie since 1970 ... TE Jordan Reed finished the game with 3 recepts. for 32 yds. and 1 TD, his 3rd rec. TD of the season and 27th of his career ... FB **Kyle Juszczyk** notched a 6-yd. TD recept., his 1st rec. TD of the season and 9th of his career ... LB **Fred Warner** recovered a Bills QB Josh Allen fumble, marking the 2nd FR of his career and 1st since 10/28/18 at Arz. ... DL Dion Jordan brought down Allen for a 7-yd. loss and a FF, his first FF since 12/23/18 vs. KC. as a member of the Seattle Seahawks. Jordan now has 2.0 sacks on the season and 12.5 in his career as well as 3 career FFs.

	1st	2nd	3rd	4th	Pts
Buffalo	0	17	10	7	34
San Francisco	7	0	10	7	24

SF - B. Aiyuk, 2 pass from N. Mullens (R. Gould) (3-3, 0:40) **BUF** – C. Beasley, 5 pass from J. Allen (T. Bass) (5–77, 2:42) **BUF** – D. Knox, 4 pass from J. Allen (T. Bass) (14–69, 7:49)

BUF - T. Bass, 37 FG (7-71, 1:05) **SF** - R. Gould, 45 FG (8-48, 3:46)

BUF – I. McKenzie, 23 pass from J. Allen (11–75, 5:26)

BUF - T. Bass, 28 FG (4-(-4), 2:19)

SF - K. Juszczyk, 6 pass from N. Mullens (R. Gould) (5–75, 2:43) **BUF** – G. Davis, 28 pass from J. Allen (T. Bass) (10–75, 5:36)

SF – J. Reed, 5 pass from N. Mullens (R. Gould) (13–73, 2:47)

BUF	<u>SF</u>
31	24
449	402
27/81	21/86
368	316
40/32/0	39/26/2
1/7	0/0
1/68.0	2/45.0
2/1	0/0
4/50	7/43
34:58	25:02
4/9 (44%)	6/11 (55%)
	31 449 27/81 368 40/32/0 1/7 1/68.0 2/1 4/50 34:58

RUSHING: BILLS – D. Singletary 18–61, J. Allen 6–11, Z. Moss 3–9, ... **49ERS** J. Wilson Jr. 7–47, R. Mostert 9–42, K. Juszczyk 2–5, D. Samuel 1–3, T. Coleman 2-(-11).

RECEIVING: BILLS – S. Diggs 10–92, C. Beasley 9–130–1 TD, D. Knox 4–27–1 TD, G. Davis 3-68-1 TD, D. Singletary 3-22, I. McKenzie 2-31-1 TD, Z. Moss 1-5 ... **49ERS** – D. Samuel 6-73, B. Aiyuk 5-95-1 TD, K. Bourne 4-35, J. Reed 3-32-1 TD, C. Woerner 2-33, R. Dwelley 2-29, J. Wilson Jr. 2-12, K. Juszczyk 1-6-1 TD, R. Mostert 1-1.

PASSING: BILLS – J. Allen 40–32–375–0–4 TDs ... **49ERS** – N. Mullens 39– 26-316-2-3 TDs.

INTs: BILLS – M. Hyde 1–33, T. White 1–0 ... **49ERS** – None.

SACKS: BILLS – None ... **49ERS** – D. Jordan 1–7.

49ERS TURNOVER RATIO: -1 (BUF: 1 fumble, 0 INTs/ SF: 0 fumbles, 2 INTs).

Weather: Indoors Playing Surface: Grass Time: 3:03





SUNDAY. DECEMBER 13 WASHINGTON 23 × SAN FRANCISCO 15 STATE FARM STADIUM (ARIZONA)



The 49ers fell to the Washington Football Team, 23-15, at State Farm Stadium in Arizona. After trading punts for most of the 1st qtr., the 49ers found the end zone first when RB Jeff Wilson Jr. scored on a 1-yd. TD to cap a 7-play, 57-yd, scoring drive to put the 49ers ahead 7-0. The Washington Football Team responded with a 51-yd. FG by K Dustin Hopkins midway through the 2nd qtr. On the 49ers next possession, Wilson Jr. fumbled and the loose ball was recovered by Washington's DT Daron Payne on San Francisco's 26-yd. line. The 49ers defense held the Football Team to a 31-yd. FG by Hopkins to make the score 7-6. On Washington's next possession, CB Jason Verrett picked off QB Alex Smith, marking his 2nd INT of the season. On the ensuing possession, QB Nick Mullens was sacked by Payne and fumbled the ball, which was picked up by DE Chase Young and returned 47 yds. for a TD, making the score 13-7 at halftime. On the opening drive of the second half, the Football Team put together an 11-play, 72-yd. drive, capped off with a 21-yd. FG by Hopkins, putting Washington ahead 16-7. FG. After the teams traded possessions, Mullens was intercepted by S Kamren Curl, who returned it 76 yds. for a TD, making the score 23-7. On the opening drive of the 4th qtr., Mullens orchestrated an 11-play, 75-yd. drive culminating on a 6-yd. TD pass to FB Kyle Juszczyk. After the play, Mullens connected with WR Kendrick Bourne for a two-point conversion making the final score 23-15. The 49ers defense held strong and forced a Washington punt late in the 4th gtr., but San Francisco's offense was unable to convert a 4th-n-12 play late in the game.

NOTES: CB **Jason Verrett** intercepted Washington Football Team QB Alex Smith late in the 1st half, marking his 2nd INT of the season and 7th of his career. Verrett's 2 INTs this season are the most in a season by him since 2015 (3 INTs) ... DL Jordan Willis brought down Smith for a 5-yd. sack. He now has a career-high 2.5 sacks on the season and 5.5 in his career ... DL Dion Jordan sacked Washington Football Team QB Dwayne Haskins Jr. and now has 3.0 sacks on the season and 13.5 in his career. With 1.0 sack last week vs. Buf. (12/7/20), Jordan has recorded at least 1.0 sack in consecutive games for the first time since the 2017 season [1.0 at Dal. (12/24/17) & 1.0 vs. Arz. (12/31/17)] as a member of the Seattle Seahawks ... QB Nick Mullens finished the game completing 25 of 45 atts. for 260 yds. and 1 TD. With 4,186 yds. in his first 15 career starts, Mullens ranks 3rd among all QBs for the most passing yards in their first 15 career starts in the Super Bowl era ... WR Brandon Aiyuk finished with career-highs in recepts. (10) and rec. yds. (119), marking his 2nd career game with 100-ormore rec. yds. Aiyuk's 10 recepts. tied the franchise's rookie single-game record for most recepts. [WR Jerry Rice - 10 recepts. vs. LAR (12/9/85); RB Earl Cooper - 10 recepts. at NO (9/7/80)]. With 660 rec. yds. on the season, Aiyuk ranks 5th in franchise history for the most rec. yds. by a rookie. Aiyuk's 50 recepts. this season ranks 4th in franchise history for the most recepts. by a rookie. Aiyuk is the 3rd 49ers rookie since 1970 to have 8-or-more recepts. and 100-or-more rec. yds. in a single game, joining WR Jerry Rice [10 recepts. for 241 yds. vs. LAR (12/9/85)] and WR Deebo Samuel [8 recepts. for 112 yds. vs. Sea. (11/10/19); 8 recepts. for 134 yds. vs. Arz. (11/17/19)] ... RB Jeff Wilson Jr. registered 11 carries for 31 yds. and a 1-yd. TD run, marking his career-high 5th TD of the season and 9th of his career ... FB Kyle Juszczyk finished with 2 recepts. for 15 yds., including a 6-yd. TD recept., marking his 2nd TD recept. of the season and 10th of his career. With 1 rec. TD last week vs. Buf. (12/7/20), **Juszczyk** has recorded at least 1 rec. TD in back-to-back games for the first time in his career. Juszczyk's 4 total TDs on the season (2 rushing & 2 rec.) are tied for a career-high (2015 – 4 rec. TDs as a member of the Baltimore Ravens).

	1st	2nd	3rd	4th	Pts
Washington	0	13	10	0	23
San Francisco	7	0	0	8	15

SF – J. Wilson Jr., 1 run (R. Gould) (7–57, 4:23)

WAS – D. Hopkins, 51 FG (7–29, 3:49)

WAS – D. Hopkins, 31 FG (6–13, 1:57)

WAS – C. Young, 47 fumble return (D. Hopkins)

WAS - D. Hopkins, 21 FG (11-72, 4:55)

WAS – K. Curl, 76–yd. interception return (D. Hopkins)

BUF - T. Bass, 28 FG (4-(-4), 2:19)

K. Juszczyk, 6 pass from N. Mullens (N. Mullens–K. Bourne pass)

(11-75, 4:42)

TEAM STATISTICS	<u>WAS</u>	<u>SF</u>
<u>First Downs</u>	12	21
Net Yards Gained	193	344
Rushes/Yards	28/98	27/108
Net Yards Passing	95	236
Att/Comp/INT	32/15/1	45/25/1
Sacked/Yards Lost	2/13	4/24
Punts/Average	8/49.8	9/45.7
Fumbles/Lost	0/0	2/2
Penalties/Yards	5/30	5/35
Time of Possession	27:49	32:11
3rd Down Efficiency	3/15 (20%)	4/15 (27%)

RUSHING: FOOTBALL TEAM - J. McKissic 11-68, P. Barber 12-37, C. Sims 1-5, D. Haskins 4-(-12) ... **49ERS** - R. Mostert 14-65, J. Wilson Jr. 11-31-1 TD, D. Samuel 1-9, K. Juszczyk 1-3.

RECEIVING: FOOTBALL TEAM - L. Thomas 6-43, T. McLaurin 2-24, J. McKissic 2–18, P. Barber 2–1, I. Wright 1–9, C. Sims 1–8, S. Sims 1–5 ... **49ERS** – B. Aiyuk 10-119, K. Bourne 3-42, R. James 3-33, R. Dwelley 2-20, K. Juszczyk 2-15-1 TD, J. Reed 2-13, R. Mostert 2-5, J. Wilson Jr. 1-13.

PASSING: FOOTBALL TEAM - A. Smith 19-8-57-1-0 TDs, D. Haskins 12-7-51-0-0 TDs, I. Wright 1-0-0-0 TDs ... **49ERS** - N. Mullens 45-25-260-1-1

INTs: FOOTBALL TEAM – K. Curl 1–76–1 TD ... **49ERS** – J. Verrett 1–0.

SACKS: FOOTBALL TEAM – K. Pierre–Louis 1–9, C. Young 1–8, M. Sweat 1–5, D. Payne 1-2 ... **49ERS** - D. Jordan 1-8, J. Willis 1-5.

49ERS TURNOVER RATIO: -2 (WAS: 0 fumble, 1 INT/ SF: 2 fumbles, 1 INT).

Weather: Indoors Playing Surface: Grass Time: 3:18







SUNDAY, DECEMBER 20 SAN FRANCISCO 33 × DALLAS 41 **AT&T STADIUM**



The 49ers fell to the Dallas Cowboys, 33–41, at AT&T Stadium. After punting on their first possession, the 49ers defense forced a 3-n-out and on the ensuing punt, 49ers WR Richie James fumbled during his punt return and the loose ball was recovered by Dallas at San Francisco's 22-vd. line. The Cowboys capitalized on the turnover with a quick 5-play scoring drive culminating in a 1-yd TD run by Cowboys RB Tony Pollard. On the next series, QB Nick Mullens fumbled while being sacked by Cowboys DE DeMarcus Lawrence and the ball was recovered by Cowboys DE Aldon Smith on San Francisco's 24-yd line. Dallas again converted the turnover into points as QB Andy Dalton connected with WR Michael Gallup for a 3-yd. TD to put the Cowboys ahead 14-0. The 49ers responded with a 13-play, 75-yd. scoring drive culminating in a 5-yd. TD pass to TE Jordan Reed, closing out the first quarter with San Francisco trailing 7–14. Dallas opened the 2nd qrt. with a 48-yd. FG by K Greg Zuerlein to increase the Cowboys' lead 17-7. On the next series, Mullens engineered a 75-yd. scoring drive that ended in a 2-yd. TD pass to WR Brandon Aiyuk, making the score 17-14. To start the third qtr., the 49ers defense forced the Cowboys to punt on their first drive. Taking advantage of the defensive stop, K Robbie Gould connected on a 41 yd. FG to tie the game 17-17. The Cowboys responded quickly with a 6-play scoring drive finishing with a 12-yd. TD pass from Dalton to TE Dalton Schultz putting Dallas back in the lead 24-17. Mullens orchestrated another steady drive downfield that was punctuated with 1-yd. TD run by RB Jeff Wilson Jr. to tie the game once again, 24-24. Early in the 4th qtr., Mullens was picked off by Cowboys S Donovan Wilson on the 49ers 28-yd. line. Dallas quickly turned the takeaway into points as Zuerlein connected on a 46-yd. FG to put the Cowboys ahead 27-24. After the 49ers defense forced a punt on their next possession. Mullens was picked off by Cowboys CB Anthony Brown, who returned the INT to the 49ers 46-yd. line. The Cowboys turned the takeaway to points when Pollard scored on a 40-yd. TD run, increasing Dallas lead to 34-24. On the 49ers next drive, Gould connected on a 31-yd. FG, the 400th FG of his career, to narrow the deficit to 27-34. On the ensuing kickoff, San Francisco attempted an onside kick, which was returned for a touchdown by WR CeeDee Lamb to put Dallas ahead 41-27. The 49ers composed one last scoring drive when QB C.J. Beathard connected with WR Kendrick Bourne on a 49-yd. TD as time expired to make the score 33-41.

NOTES: WR **Brandon Aiyuk** finished the game with 9 recepts. for 73 yds. and 1 TD. Aiyuk now has 733 rec. yds. on the season, the 3rd-most by a rookie in franchise history. Aiyuk's 59 recepts. on the season ranks 2nd by a rookie in franchise history. Aiyuk's 5 career rec. TDs on the season are tied for the 2nd-most by a rookie in franchise history ... QB Nick Mullens completed 21 of 36 atts. for 219 yds. and 2 TDs. Through his first 16 career starts, **Mullens** has registered 4,405 passing yds., the 2nd-most passing yds. in the Super Bowl era through a QB's first 16 career starts ... RB Jeff Wilson Jr. registered 16 carries for 60 yds. and a 1-yd. TD run. He now has 6 rushing TDs on the season, adding to his single-season career high, and has 10 rushing TDs in his career. With 1 TD vs. Was. (12/13/20), Wilson Jr. has scored at least 1 TD in back-to-back games for the 2nd time in his career [2 at Cin. (9/15/19) & 2 vs. Pit. (9/22/19)] ... TE Jordan Reed registered 2 recepts. for 18 yds. and a 5-yd. TD recept. He now has 4 TD recepts. on the season and 28 for his career ... WR Kendrick Bourne finished with 4 recepts. for a career—high 86 yds. and 1 TD, catching a 49—yd. TD pass from QB C.J. Beathard as time expired. He now has 2 TD recepts. on the season and 11 in his career ... DL Arik Armstead finished the game with 8 total tackles and 2.0 sacks, marking his 4th career multi-sack game and first since the 2019 season [2.0 vs. GB (11/24/19)]. Armstead now has 3.5 sacks this season and 22.5 in his career ... With 2 FGM (41 & 31 yds.) on the day, K Robbie Gould became the 11th kicker in NFL hostry to reach 400 career FGM. **Gould** now has 1.729 career points, ranking 15th in NFL history.

	1st	2nd	3rd	4th	Pts
San Francisco	7	7	10	9	33
Dallas	14	3	7	17	41

DAL - T. Pollard, 1 run (G. Zuerlein) (5–22, 2:24)

DAL – M. Gallup, 3 pass from A. Dalton (G. Zuerlein) (5–24, 2:22) **SF** – J. Reed, 5 pass from N. Mullens (R. Gould) (13–75, 6:27)

DAL – G. Zuerlein, 48 FG (8–37, 3:35)

SF - B. Aiyuk, 2 pass from N. Mullens (R. Gould) (13-75, 6:37)

SF - R. Gould, 41 FG (6-48, 2:41)

DAL – D. Schultz, 12 pass from A. Dalton (G. Zuerlein) (6–73, 3:13)

SF – J. Wilson Jr., 1 run (R. Gould) (11–75, 5:27)

DAL – G. Zuerlein, 46 FG (4–0, 0:18)

DAL - T. Pollard, 40 run (G. Zuerlein) (2–46, 0:16)

SF - R. Gould, 31 FG (10-62, 1:47)

DAL - C. Lamb, 47 kickoff return (0-0, 0.06)

SF - K. Bourne, 49 pass from C. Beathard (3-75, 0:34)

TEAM STATISTICS	<u>SF</u>	<u>DAL</u>
First Downs	28	15
Net Yards Gained	458	291
Rushes/Yards	36/150	22/87
Net Yards Passing	308	204
Att/Comp/INT	43/26/2	34/20/0
Sacked/Yards Lost	2/11	2/17
Punts/Average	4/46.5	6/47.0
Fumbles/Lost	2/2	0/0
Penalties/Yards	4/39	5/58
Time of Possession	34:56	25:04
3rd Down Efficiency	6/15 (40%)	6/15 (40%)

RUSHING: 49ERS – R. Mostert 14–68, J. Wilson Jr. 16–60–1 TD, T. Coleman 3-11, N. Mullens 1-7, K. Juszczyk 2-4 ... **COWBOYS** - T. Pollard 12-69-2 TDs, R. Dowdle 4-11, A. Dalton 2-8, N. Brown 1-4, B. Bell 1-2, A. Cooper 2-(-7).

RECEIVING: 49ERS – B. Aiyuk 9–73–1 TD, K. Bourne 4–86–1 TD, R. James 4-56, R. Dwelley 2-28, J. McKinnon 2-22, J. Reed 2-18-1 TD, R. Cracraft 2-11, K. Juszczyk 1-25 ... COWBOYS - T. Pollard 6-63, C. Lamb 5-85, M. Gallup 3-26-1 TD, D. Schultz 2-14-1 TD, A. Cooper 2-10, N. Brown 1-13, B. Bell 1-10.

PASSING: 49ERS – N. Mullens 36–21–219–2–2 TDs, C. Beathard 7–5–100– 0-1 TD ... **COWBOYS** - A. Dalton 33-19-209-0-2 TDs, C. Wilson 1-1-12-0-0 TDs.

INTs: 49ERS – None ... **COWBOYS** – A. Brown 1–14, D. Wilson 1–0.

SACKS: 49ERS – A. Armstead 2–17 ... **COWBOYS** – J. Lewis 1–8, D. Lawrence 1-3.

49ERS TURNOVER RATIO: -4 (SF: 2 fumbles, 2 INTs/ DAL: 0 fumbles, 0 INTs).

Weather: Sunny **Temperature:** 57 degrees Wind: West 6 mph Playing Surface: Turf Time: 3:25

Attendance: 30,092





SATURDAY, DECEMBER 26 SAN FRANCISCO 20 × ARIZONA 12 STATE FARM STADIUM



The 49ers defeated the Cardinals, 20-12, to split the season series with Arizona. On the opening possession of the game, Cardinals QB Kyler Murray led an 11-play, 74 yd. drive that was capped off by a 27-yd. FG by K Mike Nugert to give the Arizona an early 3–0 lead. After both teams traded punts. QB C.J. Beathard engineered a 7-play, 74-yd. drive, culminating with a 21yd. TD pass to RB Jeff Wilson Jr. to put San Francisco ahead 7-3. Both team's continued to trade punts throughout the 2nd qtr., with each defense holding strong. Just before halftime, Nugent connected on a 43-yd. FG to make the score, 6-7. On the opening possession of the 2nd half, the 49ers drove into field range, but K Robbie Gould missed the 41-yd. FG attempt. San Francisco's defense forced a 3-n-out and got the 49ers offense back on the field. Capitalizing on the momentum, Beathard orchestrated a 7-play, 71-yd drive, punctuated by a 9-yd. TD pass by FB Kyle Juszczyk to put the 49ers up, 14-6. The Cardinals responded early in the 4th grt. with a scoring drive of their own when RB Kenyan Drake punched in a 1-yd. TD run. Arizona's 2-point conversion attempt failed when QB Kyler Murray's pass to WR DeAndre Hopkins fell incomplete, making the score 12-14. Following a punt by San Francisco, the 49ers defense held strong again, stopping the Cardinals a on a 4th-n-2 attempt from their own 35 yd. line. The 49ers capitalized on the favorable field position with a quick 2-play scoring drive as Wilson Jr. had a 34-yd. run to bring the ball down to the 1-yd. line and Beathard again connected with Juszczyk, this time on a 1-yd. TĎ pass. Gould's extra point attempt was wide right, making the score 20-12. Arizona tried to respond on their next possession, but Murray was picked off in the end zone by CB Ahkello Witherspoon, ending their scoring threat. The 49ers again marched down the field following the INT, but couldn't add to the score as Gould missed a 37-yd. FG. Arizona had one last chance, but the 49ers defense held strong, stopping a 4th-n-6 attempt by the Cardinals, securing the victory.

NOTES: With a RB Jeff Wilson Jr. 21-yd. TD recept. in the 1st Qtr., San Francisco's offense has scored at least 1 TD in the 1st Qtr. in 6 consecutive games, the first time the team has such a streak since the 2002 season (Weeks 3. 5–9), and is the longest active streak in the NFL this season ... Making his 1st start since 10/28/18 at Arz., QB C.J. Beathard finished the game completing 13 of 22 atts. for 182 yds. and a career-high 3 TDs. He also registered a career-high 125.4 passer rating ... According to ESPN Stats & Info, Beathard, along with QB Jimmy Garoppolo and QB Nick Mullens, became the 3rd different 49ers QB with 3 passing TDs in a game this season, marking the most players with 3-plus TD passes in a single season since the 2015 Dallas Cowboys (3 players) ... RB Jeff Wilson Jr. registered 22 carries for a career-high 183 yds., marking his 2nd 100-yd. rushing game of the season. He also added 1 recept, for a 21-vd, TD. He now has 2 rec. TDs on the season and 3 rec. TDs in his career. Wilson Jr.'s 183 rushing yds. are the most by a member of the 49ers in a single game since RB Carlos Hyde registered 193 rushing yds. vs. NYJ (12/11/16) and the 5th-most by a member of the 49ers since 2000. With 1 TD vs. Was. (12/13/20) and 1 TD at Dal. (12/20/20), Wilson Jr. has scored at least 1 TD in 3 consecutive games for the 1st time in his career ... FB Kyle Juszczyk finished the game with 2 recepts. for 10 yds. and 2 TDs to go along with 1 rush for 3 yds. on the ground. This marked the first multi-TD game of his career. Juszczyk now has 4 rec. TDs this season, tying his career high, and 12 in his career. His 6 total TDs this season is a career-high. Juszczyk is the first 49ers running back/fullback to record 2 TD recepts. in a game since FB Fred Beasley registered 2 TD recepts. at Atl. (9/3/2000) ... DL Kerry Hyder Jr. tallied 2 tackles and 1.0 sack of Murray. He now has 8.5 sacks on the year, setting a new single-season career-high (8.0 sacks in 2016 as a member of the Detroit Lions) ... CB K'Waun Williams finished notched 6 tackles, 1.0 sack and 1 FF, his first FF of the year. He now has a career-high 2.0 sacks on the season and 6.0 in his career ... DL D.J. Jones registered 1 tackle and 1.0 sack of QB Kyler Murray, setting a career-high with his 3rd sack of the season and the 5th of his career ... LB Fred Warner forced and recovered a Cardinals TE Dan Arnold fumble, his 1st FF and 2nd FR of the season. Warner now has 5 career FFs and 3 career FRs. Warner finished the game with 14 tackles, tying his career-high [14 tackles at LAR (12/30/18)], a career-high 3 PDs, 1 FF and 1 FR ... CB Ahkello Witherspoon intercepted Murray in the endzone, marking his 1st INT since the 2019 season [at TB (9/8/19)] and the 4th of his career.

	1st	2nd	3rd	4th	Pts
San Francisco	7	0	7	6	20
Arizona	3	3	0	6	12

ARZ - M. Nugent, 27 FG (11-74, 4:50)

SF - J. Wilson Jr., 21 pass from C. Beathard (R. Gould) (7-74, 4:12)

ARZ - M. Nugent, 43 FG (10-34, 2:35)

SF - K. Juszczyk, 9 pass from C. Beathard (R. Gould) (7–71, 4:03)

ARZ – K. Drake, 1 run (pass failed) (14–87, 6:55)

SF - K. Juszczyk, 1 pass from C. Beathard (kick failed) (2–35, 0:24)

TEAM STATISTICS	<u>SF</u>	<u>ARZ</u>
First Downs	22	20
Net Yards Gained	398	350
Rushes/Yards	30/227	27/120
Net Yards Passing	171	230
Att/Comp/INT	22/13/0	50/31/1
Sacked/Yards Lost	3/11	3/17
Punts/Average	5/39.0	4/44.5
Fumbles/Lost	1/1	2/1
Penalties/Yards	4/27	4/20
Time of Possession	27:44	32:16
3rd Down Efficiency	2/9 (22%)	4/15 (25%)

RUSHING: 49ERS – J. Wilson Jr. 22–183, C. Beathard 3–18, B. Aiyuk 1–16, J. McKinnon 1-4, T. Coleman 2-3, K. Juszczyk 1-3 ... CARDINALS - K. Murray 8-75, K. Drake 18-45-1 TD, D. Foster 1-0.

RECEIVING: 49ERS – G. Kittle 4–92, J. McKinnon 3–28, K. Juszczyk 2–10–2 TDs, J. Wilson Jr. 1–21–1 TD, K. Bourne 1–16, B. Aiyuk 1–15, T. Coleman 1–0 ... CARDINALS – D. Hopkins 8–48, C. Kirk 7–76, Larry Fitzgerald 6–28, D. Ar– nold 3-25, K. Johnson 2-50, C. Edmonds 2-8, K. Drake 2-5, D. Daniels 1-7.

PASSING: 49ERS – C. Beathard 22–13–182–0–3 TDs ... **CARDINALS** – K. Murray 50-31-247-1-0 TDs.

INTs: 49ERS – A. Witherspoon 1–0 ... **CARDINALS** – None.

SACKS: 49ERS – D.J. Jones 1–8, K. Williams 1–7, K. Hyder Jr. 1–2 ... **CARDI–** NALS - H. Reddick 1.5-2.5, M. Golden 0.5-3, D. Kennard 0.5-3, A.Blackson 0.5 - 2.5.

49ERS TURNOVER RATIO: +1 (SF: 1 fumble, 0 INTs/ ARZ: 1 fumble, 1 INTs).

Weather: Mostly Sunny Temperature: 69 degrees Wind: South 4 mph Playing Surface: Turf Time: 2:58







SUNDAY, JANUARY 3 SEATTLE 26 × SAN FRANCISCO 23 STATE FARM STADIUM (ARIZONA)



The 49ers fell to the Seattle Seahawks, 23-26, to close out the 2020 season. After trading punts on the each of the team's first two possessions, Seattle got on the scoreboard first as Seahawks K Jason Myers capped a 10-play, 51-yd, drive with a 36-yd, FG, making the score 3-0. After forcing a 49ers punt, the Seahawks scored again on their next possession as Myers connected on a 30-yd. FG, making the score 6-0. The 49ers defense answered as LB Fred Warner sacked Seahawks QB Russell Wilson on 3rd down, forcing Seattle to punt. The 49ers were able to capitalize on the momentum with a 10-play, 61-yd. drive culminating with a 36-yd FG by K Tristan Vizcaino to make the score 6-3 at halftime. On the opening possession of the 3rd qtr., Vizcaino hit a 47-yd. FG to tie the score, 6-6. After the 49ers defense forced another 3-n-out, the offense took advantage of the favorable field position and added another 33-yd. FG from Vizcaino to take the lead, 9-6. The 49ers defense forced another punt and QB C.J. Beathard engineered an 11-play, 73-yd. drive that was punctuated with RB Jeff Wilson Jr.'s 7-yd. TD run to increase the 49ers lead 16-6. Seattle quickly responded with a touchdown drive of their own as Wilson connected with WR Tyler Lockett for a 6-yd. TD pass capping an 8-play, 75-yd. drive to make the score 16-12. After a 49ers punt, Wilson lead the Seahawks downfield and connected with Lockett for a 4-yd. TD pass to put Seattle back in the lead 19-16. During the next series, Beathard was sacked and fumbled the ball which was recovered by Seahawks DE Rasheem Green at San Francisco's 17-yd. line. Seattle capitalized the favorable field position and put together a quick 3-play scoring drive that finished with an 8-yd TD run by RB Alex Collins. The 49ers put together one last scoring drive capped off by a 3-yd. TD pass to Wilson Jr. to make 23-26. P Mitch Wishnowsky attempted an onside kick with 0:25 seconds left in the game, but Seahawks FB Nick Bellore recovered the kick to seal the game.

NOTES: RB Jeff Wilson Jr. finished the game with 20 carries for 76 yds. and 1 TD to go along with 3 recepts. for 12 yds. and 1 TD, marking his 7th rushing TD of the season and 11th of his career and 3rd rec. TD of the season and 4th of his career. With 1 TD vs. Was. (12/13/20), 1 TD at Dal. (12/20/20) and 1 TD at Arz. (12/26/20), Wilson Jr. scored at least 1 TD in 4 consecutive games for the 1st time in his career. Wilson Jr. is the first member of the 49ers to register at least 1 rushing TD and 1 rec. TD in a game twice in one season [1 rushing TD and 1 rec. TD at NYG (9/27/20)] since RB Derek Loville in 1995 [1 rushing TD and 1 rec. TD at Dal. (12/12/95) and 1 rushing TD and 1 rec. TD at Car. (12/10/95)] ... LB Fred Warner sacked Seattle Seahawks QB Russell Wilson for a loss of 11-yds., marking his 1st sack of the season and 4th of his career. He also added 10 tackles on the day ... CB Dontae **Johnson** sacked Wilson at the end of the 1st half, for the 1st sack of his career ... LB Azeez Al-Shaair finished the game with a career-high 9 tackles to go along with 1 PD ... Making his NFL debut, K Tristan Vizcaino connected on 3 FGAs (36, 47 and 33 yds.) and both PATs on the night, marking the first 3 made FGs and 2 PATs of his career.

	1st	2nd	3rd	4th	Pts
Seattle	3	3	0	20	26
San Francisco	0	3	6	14	23

 SEA –
 J. Myers, 36 FG (10–51, 4:27)

 SEA –
 J. Myers, 30 FG (12–58, 6:03)

 SF –
 T. Vizcaino, 36 FG (10–61, 6:11)

 SF –
 T. Vizcaino, 47 FG (10–53, 5:29)

SF – T. Vizcaino, 33 FG (5–34, 2:11)

 $\textbf{SF} \quad - \quad \text{J. Wilson Jr., 7 run (T. Vizcaino) (11-73, 5:44)}$

SEA – T. Lockett, 6 pass from R. Wilson (kick failed) (8–75, 3:28) SEA – T. Lockett, 4 pass from R. Wilson (J. Myer) (3–17, 0:21)

SEA – A. Collins, 8 run (J. Myers) (3–17, 0:21)

SF - J. Wilson Jr., 3 pass from C. Beathard (T. Vizcaino) (8-75, 1:26)

TEAM STATISTICS	<u>SEA</u>	<u>SF</u>
First Downs	21	17
Net Yards Gained	280	328
Rushes/Yards	27/121	24/86
Net Yards Passing	159	242
Att/Comp/INT	36/20/0	37/25/0
Sacked/Yards Lost	2/22	3/31
Punts/Average	5/53.2	5/45.4
Fumbles/Lost	0/0	1/1
Penalties/Yards	4/35	2/25
Time of Possession	27:40	32:20
3rd Down Efficiency	4/12 (33%)	6/15 (40%)

RUSHING: SEAHAWKS - C. Carson 11-44, R. Wilson 5-29, A. Collins 5-29-1 TD, R. Penny 6-19 ... **49ERS** - J. Wilson Jr. 20-76-1 TD, C. Beathard 3-10, K. Juszczyk 1-0.

RECEIVING: SEAHAWKS – T. Lockett 12–90–2 TDs, D. Metcalf 3–21, C. Carson 2–39, W. Dissly 1–20, J. Hollister 1–6, D. Moore 1–5 ... **49ERS** – G. Kittle 7–68, K. Bourne 5–76, R. James 3–66, J. Wilson Jr. 3–12–1 TD, R. Dwelley 2–21, R. Cracraft 2–17, J. McKinnon 1–6, K. Juszczyk 1–4, C. Woerner 1–3.

PASSING: SEAHAWKS – R. Wilson 36-20-181-0-2 TDs ... **49ERS** – C. Beathard 37-25-273-0-1 TD.

INTs: SEAHAWKS - None ... 49ERS - None.

SACKS: SEAHAWKS – B. Mayowa 2–20, R. Green 1–11 ... **49ERS** – F. Warner 1–11, D. Johnson 1–11.

49ERS TURNOVER RATIO: -1 (SEA: 0 fumble, 0 INT/ SF: 1 fumbles, 0 INT).

Weather: Partly Cloudy **Wind:** North 1 mph **Playing Surface:** Grass

Time: 3:03



ALL-TIME REGULAR SEASON SERVICE

	MOST SEASONS PLAYED				
	<u>Player</u>	<u>Seasons</u>			
1.	John Brodie (1957–1973)	17			
2.	Jerry Rice (1985–2000)	16			
	Jimmy Johnson (1961–1976)	16			
4.	Charlie Krueger (1959–1973)	15			
	Len Rohde (1960–1974)	15			

MOST CONSECUTIVE GAMES	PLAYED
<u>Player</u>	<u>Games</u>
1. Brian Jennings (2000–2012)	208
Len Rohde (1960–1974)	208
3. Jerry Rice (1985–2000)	189
4. Leo Nomellini (1950–1963)	174

	MOST REGULAR SEASON GAMES PLAYED							
	<u>Player</u>	Pos	<u>Years</u>	<u>Seasons</u>	<u>Games</u>			
1.	Jerry Rice	WR	1985-2000	16	238			
	Jimmy Johnson	DB/HB	1961-1976	16	213			
3.	Brian Jennings	TE/LS	2000-2012	13	208			
	Bryant Young	DT	1994-2007	14	208			
	Len Rohde	T	1960-1974	15	208			
6.	John Brodie	QB	1957–1973	17	201			
7.	Charlie Krueger	DT	1959–1973	15	198			
8.	Keith Fahnhorst	T	1974–1987	14	193			
9.	Randy Cross	G/C	1976–1988	13	185			
10.	Jesse Sapolu	G/C	1983–1997	15	182			

	MOST REGULA	R SEAS	ON GAMES PL	AYED BY PO	SITION
	Quarterbacks	Pos	Years	Seasons	Games
1.	John Brodie	QB	1957–1973	17	201
2.	Joe Montana	QB	1979-1992	14	167
3.	Steve Young	QB	1987-1999	13	150
	Y.A. Tittle	QB	1951-1960	10	112
5.	Steve Spurrier	QB	1967-1975	9	92
6.	Alex Smith	QB	2005-2012	8	80
7.	Jeff Garcia	QB	1999-2003	5	74
8.	Colin Kaepernick	QB	2011-2016	6	69
9.	Elvis Grbac	QB	1993-1996	4	43
10.	Steve DeBerg	QB	1978–1980	3	39
	Billy Kilmer	QB	1961–1966	6	39
	Offensive Linemen	Pos	Years	Seasons	Games
1.	Len Rohde	T	1960-1974	15	208
2.	Keith Fahnhorst	T	1974-1987	14	193
3.	Randy Cross	G/C	1976-1988	13	185
4.	Jesse Sapolu	C/G	1983-1997	15	182
5.	Joe Staley	T	2007-2019	13	181
6.	Steve Wallace	T	1986-1996	11	166
7.	Bruce Bosley	C/G	1956-1968	13	163
8.	John Ayers	G	1977-1986	10	148
	Guy McIntyre	G	1984-1993	10	145
10.	Fred Quillan	С	1978–1987	10	143
	WRs/TEs	Pos	Years	Seasons	Games
1.	Jerry Rice	WR	1985-2000	16	238
2.	Brian Jennings	TE/LS	2000-2012	13	208
3.	Brent Jones	TE	1987-1997	11	143
4.	Vernon Davis	TE	2006-2015	9	139
5.	Mike Wilson	WR	1981-1990	10	136
6.	Dwight Clark	WR	1979-1987	9	134
7.	Gene Washington	WR	1969-1977	9	124
8.	Terrell Owens	WR	1996-2003	8	121
	John Taylor	WR	1987-1995	9	121
10.	Freddie Solomon	WR	1978–1985	8	114

	Running Backs	Pos	Years	Seasons	Games
1.	Frank Gore	RB	2005–2014	10	148
2.		FB		12	
	Joe Perry		1950–1963		131
3.	Ken Willard	FB	1965–1973	9	125
4.	Roger Craig	RB	1983–1990	8	121
5.	Tom Rathman	FB	1986–1993	8	115
6.	Fred Beasley	FB	1998–2005	8	114
7.	Terry Jackson	RB	1999-2005	7	100
8.	Hugh McElhenny	HB	1952-1960	9	97
	J.D. Smith	HB	1956-1964	9	97
10.	Dexter Carter	RB	1990-1996	7	90
	Defensive Lineme	n Pos	Years	Seasons	Games
1.	Bryant Young	DT	1994-2007	14	208
2.	Charlie Krueger	DT	1959-1973	15	198
3.	Leo Nomellini	DT	1950-1963	14	174
4.	Roland Lakes	DT	1961–1970	10	140
5.	Cedrick Hardman	DE	1970–1979	10	139
6.		DE	1968–1977	10	131
	Tommy Hart				
7.	Isaac Sopoaga	DT	2005-2012	8	125
8.	Michael Carter	NT	1984–1992	9	121
9.	Dwaine Board	DE	1979–1988	10	117
10.	Justin Smith	DT	2008–2014	7	110
	Dennis Brown	DE	1990–1996	7	110
	Linebackers	<u>Pos</u>	<u>Years</u>	<u>Seasons</u>	<u>Games</u>
1.		LB	1955–1968	14	176
2.	Keena Turner	LB	1980-1990	11	153
	Dave Wilcox	LB	1964-1974	11	153
4.	Frank Nunley	LB	1967-1976	10	137
5.	Willie Harper	LB	1973-1983	11	134
٥.	Mike Walter	LB	1984–1993	10	134
7	Ahmad Brooks	LB	2009–2016	8	120
٠.	Jeff Ulbrich	LB	2000-2009	10	120
9.	Skip Vanderbundt	LB	1969–1977	9	119
9. 10.	Patrick Willis			8	
10.		LB	2007–2014		112
	Ken Norton	LB	1994–2000	7	112
	Secondary	<u>Pos</u>	<u>Years</u>	<u>Seasons</u>	<u>Games</u>
1.	Jimmy Johnson	DB/HB	1961–1976	16	213
2.	Mel Phillips	DB	1966-1977	12	147
3.	Ronnie Lott	S	1981-1990	10	129
4.	Merton Hanks	S	1991-1998	8	125
5.	Don Griffin	CB	1986-1993	8	114
6.	Tim McDonald	S	1993-1999	7	111
7.	Eric Wright	CB	1981-1990	10	110
8.	Tarell Brown	CB	2007–2013	7	100
0.	Bruce Taylor	CB	1970–1977	8	100
10			2004–2011	8	98
10.	Shawntae Spencer	CD	2004-2011	0	90
	<u>Kickers</u>	<u>Pos</u>	<u>Years</u>	<u>Seasons</u>	<u>Games</u>
1.	Ray Wersching	K	1977–1987	11	155
2.	Tommy Davis	K	1959-1969	11	138
3.	Mike Cofer	K	1988-1993	6	96
4.	Joe Nedney	K	2005-2010	6	86
5.	Bruce Gossett	K	1970-1974	5	70
	<u>Punters</u>	Pos	Years	Seasons	Games
1.	Andy Lee	<u>- 55</u>	2004-2014	11	176
2.	Tom Wittum	P	1973–1977	5	70
3.	Bradley Pinion	P	2015–2018	4	64
3. 4.		P	1984–1988	5	59
	Max Runager	P P		3	
5.	Tommy Thompson	۲	1995–1997	3	48

Bryant Young.....3

Charlie Krueger.....3

Leo Nomellini.....2

4. 19 Players1

Last: Team 10/28/18 at Arz.



TIME DECIII

ALL	<u>-TIN</u>	1E	<u>RE</u>	<u> </u>	<u> </u>	JA	IR S	EA	<u>SU</u>	N	SCORII	
		ALL-TIN	/IE LEAD	ING SC	COREF	RS					MOOT TOUGUDOWNO	0
Player 1. Jerry Rice 2. Ray Wersching 3. Tommy Davis 4. Mike Cofer 5. Gordy Soltau 6. Joe Nedney 7. Terrell Owens 8. Robbie Gould 9. Bruce Gossett 10. Frank Gore 11. Phil Dawson 12. Roger Craig 13. Ken Willard	Years 1985–2000 1977–1987 1959–1969 1988–1993 1950–1958 2005–2010 1996–2003 2017–presel 1970–1974 2005–2014 2013–2016 1983–1990 1965–1973	Gms TI 238 18 155 138 96 107 2 86 121 8 nt 60 70 148 7 64 121 6	Os Rsh	Rec 176 0 0 0 25 0 81 0 0 11 0		2-pt 4 0 0 0 0 0 2 0 1 0 0 0 0	PAT 0/0 409/425 348/350 289/296 284/303 154/154 0/0 132/139 163/168 0/0 130/132 0/0 0/0	FG 0/0 190/261 130/276 128/191 70/139 129/149 0/0 114/129 99/153 0/0 99/115 0/0 0/0	Pts 1,130 979 738 673 644 541 502 474 460 458 427 396 366	2 3 4 5 6 7 8 9	MOST TOUCHDOWNS, Player Jerry Rice (WR)	1D 187
14. Gene Washington15. Joe Perry16. Vernon Davis17. Hugh McElhenny18. David Akers19. Billy Wilson20. Dwight Clark Freddie Solomon	1969–1977 1950–1963 2006–2015 1952–1960 2011–2012 1951–1960 1979–1987 1978–1985	124	59 0 57 50 55 0 51 35 0 0 49 0 48 0 48 3	59 7 53 15 0 49 48 43			0/0 6/7 0/0 0/0 78/78 0/0 0/0	0/0 1/6 0/0 0/0 73/94 0/0 0/0	354 351 332 306 297 294 288 288	4 5 6 8 9	B. Joe Nedney Mike Cofer Robbie Gould Phil Dawson Bruce Gossett David Akers Gordie Soltau Wade Richey MOST FGS ATTEMPTEL Player	
Player 1. David Akers 2. Robbie Gould 3. Phil Dawson 4. Jerry Rice 5. Mike Cofer 6. David Akers Ray Wersching 8. Jeff Wilkins 9. Robbie Gould Ray Wersching Led NFL Led Cont	Year 2011 2017 2013 1987 1989 2012 1984 1996 2018 1983	TDs) 0 0 0 23 0 0 0 0 0 0 0 0 0 6 RERECORD	(PM 34 28 44 0 49 44 56 [40 27	34 30 44 0 51 44 56 40 29		1M 444 + 39 32 0 29 29 25 30 33 25	FGA 52 + 41 36 0 36 42 35 34 34 30	0 1 0 1 0 1 0 1 0 1 0 1 0 1 0 1	Pts 66 + 45 40 38 36 31 31 30 26 26	2 3 4 5 6 7 8 9	5. Joe Nedney	
Player 1. David Akers 2. Phil Dawson Joe Nedney Mike Cofer 5. Phil Dawson Phil Dawson David Akers David Akers B. Phil Dawson David Akers David Akers Joe Nedney Ray Wersching Tommy Davis Tommy Davis	at Arz. at StL at Atl. vs. KC at NO at Det. vs. Da at StL at StL at Ste. at NO vs. NO vs. NY at Arz. vs. Arz vs. Arz at Sea at Cin. vs. Phi at Det. at Det.	(9/9/12) (12/29/13) (12/24/05) (10/14/90) (10/15/14) (10/16/11 1. (9/18/11) (10/13/14) (10/13/14) (10/21/73) (10/21/73) (10/21/73) (10/21/73) (10/21/73) (11/13/16) 1. (11/13/16) 1. (11/13/16) 1. (10/18/15) 1. (10/18/15) 1. (10/18/15) 1. (10/18/15) 1. (10/18/16) 1. (10/18/16)) //75) 8) 5) 3) 1) 3) 7/65)	L63666655555555555555555555555555555555		Play 1. Phil 2. Joe 3. Dav 4. Rob 5. Mik FIE Play 1. Rob 2. Joe 2. Phil 3. Ray 4. Mik *Min	Dawson Nedney id Akers bie Gould e Cofer e Cofer ELD GOAL F yer bie Gould, 1 Nedney, 129 Dawson, 99 Wersching, e Cofer, 128- 1, 100 atts.	PCT., Cared 114–129 1–149 110–261 190–261	No14	10 10 10 10 10 10 10 10 10 10 10 10 10 1	2. Tommy Davis	

*Min. 16 atts.

1. Robbie Gould, 2018 (33-34)...97.1

2. Robbie Gould, 2017 (39-41)...95.1

3. Joe Nedney, 2005 (26-28) 92.9

4. Wade Richey, 1999 (21-23).....91.3

5. Joe Nedney, 2007 (17-19) 89.5

ALL-TIME SCORING

Fields Goals Made.....



ALL-TIME REGULAR SEASON SCORING

TOP SINGLE-GAME SCORING PERFORMANCES

	MOST POINTS						
	<u>Player</u>	Game	Points				
1.	Jerry Rice (WR)	at Atl. (10/14/90) – 5 TDs	30				
2.	Gordie Soltau (E)	vs. LA Rams (10/28/51) – 3 TDs, 1 FG, 5 PATs	26				
3.	Tevin Coleman (RB)	vs. Car. (10/27/19) – 4 TDs	24				
	Jerry Rice (WR)	at TB (11/14/93) – 4 TDs	24				
	Billy Kilmer (QB)	at Min. (10/15/61) – 4 TDs	24				
6.	Jeff Wilkins (K)	vs. Atl. (9/29/96) – 6 FGs, 3 PATs	21				
	Gordie Soltaù (E)	vs. Bal. (12/13/53) – 2 TDs, 1FG, 6 PATs	21				

MOST TOUCHDOWNS					
	<u>Player</u>	<u>Game</u>	<u>TDs</u>		
1.	Jerry Rice (WR)	at Atl. (10/14/90)	5		
2.	Tevin Coleman (RB)	vs. Car. (10/27/19)	4		
	Jerry Rice (WR)	at TB (11/14/93)	4		
	Billy Kilmer (QB)	at Min. (10/15/61)	4		

MIOST FIELD GUALS MADE					
<u>Player</u>	<u>Game</u>	FGM			
Robbie Gould	vs. Ten. (12/17/17)	6			
Jeff Wilkins	vs. Atl. (9/29/96)	6			
Ray Wersching	at NO (10/16/83)	6			
Robbie Gould	at Chi. (12/3/17)	5			
Robbie Gould	at Arz. (10/1/17)	5			
Joe Nedney	vs. TB (10/30/05)	5			
Jeff Chandler	vs. Chi. (9/7/03) ´	5			
Bruce Gossett	at Den. (9/23/73)	5			
	Robbie Gould Jeff Wilkins Ray Wersching Robbie Gould Robbie Gould Joe Nedney Jeff Chandler	Player Game Robbie Gould vs. Ten. (12/17/17) Jeff Wilkins vs. Atl. (9/29/96) Ray Wersching at NO (10/16/83) Robbie Gould at Chi. (12/3/17) Robbie Gould at Arz. (10/1/17) Joe Nedney vs. TB (10/30/05) Jeff Chandler vs. Chi. (9/7/03)			

	MIOST FIELD GUALS ATTEMFTED						
	Player	<u>Game</u>	FGA				
1.	Robbie Gould	vs. Ten. (12/17/17)	6				
	David Akers	vs. Arz. (11/20/11)	6				
	Joe Nedney	vs. TB (10/30/05)	6				
	Jeff Wilkins	vs. Atl. (9/29/96)	6				
	Ray Wersching	at NO (10/16/83)	6				
	Tommy Davis	at LA Rams (10/17/65)	6				
	Tommy Davis	at Dal. (11/20/60)	6				
	Gordie Soltau	at GB (11/23/58)	6				

	MOST PAIS MADE				
	<u>Player</u>	<u>Game</u>	PATs Made		
1.	Mike Cofer	vs. Atl. (10/18/92)	8		
2.	Mike Cofer	at Det. (12/19/93)	7		
	Mike Cofer	vs. Chi. (12/23/91)	7		
	Bruce Gossett	at Atl. (10/29/72)	7		
	Tommy Davis	vs. Chi. (9/19/65)	7		
	Tommy Davis	at Det. (10/1/61)	7		

	MIOST PAIS ATTEMPTED					
	<u>Player</u>	<u>Game</u>	PATs Att.			
1.	Mike Cofer	vs. Atl. (10/18/92)	8			
2.	Mike Cofer	at Det. (12/19/93)	7			
	Mike Cofer	vs. Chi. (12/23/91)	7			
	Bruce Gossett	at Atl. (10/29/72)	7			
	Tommy Davis	vs. Chi. (9/19/65)	7			
	Tommy Davis	at Det. (10/1/61)	7			

	MOST CONSECUTIVE FIELD GOALS MADE	
	<u>Player</u>	FG
1.	Robbie Gould (10/29/17 to 10/7/18)	33
2.	Phil Dawson (10/6/13 to 12/29/13)	27
3.	Robbie Gould (10/15/18 to 9/8/19)	
4.	Phil Dawson (9/14/15 to 12/13/15)	19
5.	Joe Nedney (11/26/06 to 9/30/07)	
6.	Mike Cofer (12/4/88 to 10/1/89)	
7.	Wade Richey (12/27/98 to 11/7/99)	
	Gary Anderson (9/14/97 to 11/10/97)	
9.	Robbie Gould (12/1/19 to 9/27/20)	
	Robbie Gould (9/10/17 to 10/15/17)	
	David Akers (10/9/11 to 11/13/11)	

	MOST TOUCHDOWNS, Season
	Player TD
1.	Jerry Rice (1987), 22 rec., 1 rush
2.	Jerry Rice (1995), 15 rec., 1 rush, 1 fum. rec
	Jerry Rice (1989), 17 rec
4.	Terrell Owens (2001), 16 rec
	Jerry Rice (1993), 15 rec, 1 rush
	Jerry Rice (1986), 15 rec., 1 rush
	MOST FGs MADE, Season
4	Player FGM
1.	David Akers (2011)
2. 3.	Robbie Gould (2017)
3. 4.	Robbie Gould (2018)
4. 5.	Jeff Wilkins (1996)
٥.	3011 WIIKI13 (1330)
	MOST CONSECUTIVE GAMES WITH FG MADE
	<u>Player</u> <u>Games</u>
1.	David Akers (9/11/11 to 12/30/12)32
2.	Bruce Gossett (11/29/70 to 10/1/72)21
	MOST FGs ATTEMPTED, Season
	Player FGA
1.	David Akers (2011)
2.	David Akers (2012)
3.	Robbie Gould (2017)41
4.	Mike Cofer (1988)
5.	Phil Dawson (2013)
	Gary Anderson (1997)
	Mike Cofer (1990)
	Mike Cofer (1989)
	Bruce Gossett (1971)
	MOST PATS MADE, Season
	<u>Player</u> <u>PAT</u>
1.	Doug Brien (1994)60
2.	Mike Cofer (1993) 59
3.	Ray Wersching (1984) 56
4.	Mike Cofer (1992)53
5.	Ray Wersching (1985) 52
	Tommy Davis (1965)
	MOST CONSECUTIVE PATS MADE
	Player PAT
1.	Tommy Davis (9/27/59 to 12/12/65)
	MOCT DATA ATTEMPTED CARRAGE
	MOST PATS ATTEMPTED, Season Player PAT
1.	Doug Brien (1994)
2.	Mike Cofer (1993)
3.	Ray Wersching (1984)
4.	Mike Cofer (1992)
5.	Ray Wersching (1985)
	Tommy Davis (1965)
Ī	MOST CONSECUTIVE GAMES WITH A TOUCHDOWN
1.	Player Games Jerry Rice (12/19/86 to 12/27/87)
2.	Raheem Mostert (11/24/19 to 9/20/20)
	Terrell Owens (11/8/98 to 12/27/98)
	Jerry Rice (12/8/89 to 11/27/89)
	Freddie Solomon (10/28/84 to 12/14/84
	Dave Parks (11/7/65 to 9/11/66)



ALL-TIME REGULAR SEASON PASSING

	ALL-TIME LEADING PASSERS (BY YARDS)											
											QB	INT
	<u>Player</u>	<u>Years</u>	<u>Gms</u>	<u>Att</u>	<u>Cmp</u>	<u>Pct</u>	Yards	TD	<u>INT</u>	<u>Lg</u>	Rat	Pct.
1.	Joe Montana	1979-1992 (14)	167	4,600	2,929	63.7	35,124	244	123	96t	93.5	2.7
2.	John Brodie	1957-1973 (17)	201	4,491	2,469	55.0	31,548	214	224	83t	72.3	5.0
3.	Steve Young	1987–1999 (13)	150	3,648	2,400	65.8	29,907	221	86	97t	101.4	2.4
4.	Jeff Garcia	1999-2003 (5)	74	2,360	1,449	61.4	16,408	113	56	76t	88.3	2.4
5.	Y.A. Tittle	1951-1960 (10)	112	2,194	1,226	55.9	16,016	108	134	78t	70.0	6.1
6.	Alex Smith	2005-2012 (8)	80	2,177	1,290	59.3	14,280	81	63	75	79.1	2.9
7.	Colin Kaepernick	2011-2016 (6)	69	1,692	1,011	59.8	12,271	72	30	80t	88.9	1.8
8.	Jimmy Garoppolo	2017-present (4) 31	883	596	67.5	7,352	46	26	76t	98.1	2.9
9.	Steve DeBerg	1978–1980 (3)	39	1,201	670	55.8	7,220	37	60	93t	63.1	5.0
10.	Steve Spurrier	1967-1975 (9)	92	840	441	52.5	5,250	33	48	81t	61.2	5.7
11.	Nick Mullens	2018-2020 (3)	19	600	387	64.5	4,714	25	22	85t	87.2	3.7
12.	Tim Rattay	2000-2005 (6)	32	586	356	60.8	3,941	24	18	89t	81.6	3.1
13.	Frankie Albert	1950-1952 (3)	36	601	316	52.6	3,847	27	43	60	57.7	7.2
14.	Shaun Hill	2007-2009 (3)	18	522	322	61.7	3,490	23	11	61	87.3	2.1
15.	C.J. Beathard	2017-2020 (4)	19	497	291	58.6	3,469	18	13	83t	81.1	2.6
16.	Jim Plunkett	1976-1977 (2)	26	491	254	51.7	3,285	22	30	85t	62.5	6.1
17.	Elvis Grbac	1994-1996 (3)	42	430	284	66.0	3,098	18	16	81t	85.6	3.7
18.	Blaine Gabbert	2014-2016 (3)	15	449	272	60.6	2,994	16	13	75t	80.2	2.9
19.	Steve Bono	1989-1993 (5)	34	359	220	61.3	2,558	14	7	78	87.7	1.9
20.	Ken Dorsey	2004-2005 (2)	11	316	171	54.1	1,712	8	11	59	63.7	3.5

			MOSTP	ASSING	YAKDS II	N SINGL	E SEASC	M			
										QB	INT
	<u>Player</u>	<u>Year</u>	Att	<u>Cmp</u>	Pct	Yards	TD	INT	<u>Lg</u>	Rat	Pct
1.	Jeff Garcia	2000	561	355	63.3	4,278	31	10	69t	97.6	1.8
2.	Steve Young	1998	517	322	62.3	4,170	36	12	81t	101.1	2.3
3.	Steve Young	1993	462	314	68.0	4,023	29	16	80t	(101.5)	3.5
4.	Jimmy Garoppo	lo 2019	476	329	69.1	3,978	27	13	75t	102.0	2.9
5.	Steve Young	1994	461	324	70.3	3,969	$\overline{35}$	10	69t	112.8	2.2
6.	Joe Montana	1990	520	321	61.7	3,944	26	16	78t	89.0	3.1
7.	Joe Montana	1983	515	332	64.5	3,910	26	12	77t	94.6	2.3
8.	Joe Montana	1985	494	303	61.3	3,653	27	13	73	91.3	2.6
9.	Steve DeBerg	1979	578	347	60.0	3,652	17	21	50	73.1	3.6
10.	Joe Montana	1984	432	279	64.6	3,630	28	10	80t	102.9	2.3
	/ \ —										

Led NFL Led Conference

MOST CO		
<u>Player</u>	Game(s)	<u>Cmp</u>
1. Joe Montana	last 5 vs. Cle. (11/29/87)	22
	first 17 at GB (12/6/87)	
2. Steve Young	at Was. (11/24/96)	19

<u></u>	CONSECUTIVE I	PASSES WITHOUT INTERCEPTION	<u>on</u>
	<u>Player</u>	Game(s)	<u>Atts</u>
1.	Alex Smith	12 passes at Bal. (11/24/11) to	249
		33 passes at Min. (9/23/12)	
2.	Steve Young	22 passes vs. Min. (10/3/93) to	184
		12 passes at LA Rams (11/28/93)	
3.	Joe Montana	12 passes at Phi. (9/24/89) to	154
		6 passes vs. GB (11/19/89)	

	CONSECUTIVE GAMES WITH TOUCHDOWN PASS							
	<u>Player</u>	Game(s)	<u>Gms</u>					
1.	C. Kaepernick	at NO (10/17/13) to vs. Was. (11/23/14)	18					
	Steve Young	at Det. (10/9/94) to vs. StL (11/26/95)	18					
		note: DNP in 5 games in 1995						
3.	Steve Young	vs. NYJ (9/6/98) to vs. StL (12/27/98)	15					
		note: EQ on 11/8/98						
	Jeff Garcia	at SD (12/3/00) to vs. Buf. (12/2/01)	15					

	BEST QB RATING, Car	<u>eer</u>
	<u>Player</u>	QB Rat
1.	Steve Young	101.4
2.	Jimmy Garoppolo	98.1
3.	Joe Montana	93.5
4.	Colin Kaepernick	88.9
5.	Jeff Garcia	88.3
6.	Shaun Hill	87.3
7.	Nick Mullens	87.2
8.	Tim Rattay	81.6
9.	Alex Smith	79.1
10.	John Brodie	72.3
	(min. 500 attempts)	

AVG Yds PER ATTEMPT, Career					
<u>Player</u>	<u>Y/A</u>				
1. Jimmy Garoppolo	8.3				
2. Steve Young	8.2				
3. Nick Mullens	7.9				
4. Joe Montana	7.6				
5. Y.A. Tittle	7.3				
(min. 500 attempts)					

	MOST ATTEMPTS, Care	er
	Player	Att
1.	Joe Montana	4,600
2.	John Brodie	
3.	Steve Young	
4.	Jeff Garcia	
5.	Y.A. Tittle	
6.	Alex Smith	
7.	Colin Kaepernick	
8.	Steve DeBerg	
9.	Jimmy Garoppolo	
10.	Steve Spurrier	840
	otoro oparrior	0 10
	MOST COMPLETIONS, Ca	reer
	Player	Comp
1.	Joe Montana	
2.	John Brodie	
3.	Steve Young	
4.	Jeff Garcia	
5.	Alex Smith	
6.	Y.A. Tittle	
7.	Colin Kaepernick	1,220
8.	Ctove DePorg	1,011
	Steve DeBerg	
9.	Jimmy Garoppolo	
10.	Steve Spurrier	441
	MOST TD PASSES, Care	oor
	Player	TD
4	Joe Montana	
1.		
2.	Steve Young	
3.	John Brodie	
4.	Jeff Garcia	
5.	Y.A. Tittle	
6.	Alex Smith	
7.	Colin Kaepernick	72
8.	Jimmy Garoppolo	46
9.	Steve DeBerg	37
10.	Steve Spurrier	33
	MOOT INT. O	
	MOST INTs, Career	
_	<u>Player</u>	INT
1.		
2.	Y.A. Tittle	
3.	Joe Montana	
4.	Steve Young	
5.		
6.	Steve DeBerg	
7.	Jeff Garcia	
8.		
9.	Frankie Albert	43
10.	Colin Kaepernick	30
	Jim Plunkett	30
J	BEST COMPLETION PCT., O	<u>Career</u>
	Player C	omp. %
1.	Jimmy Garoppolo	67.5
2.	Steve Young	
3.	Nick Mullens	64.5
4.	Joe Montana	63.7
5.	Shaun Hill	61.7
6.	Jeff Garcia	
7.		
8.	,	59.8
9.	Alex Smith	
	Y.A. Tittle	
	(min 500 attempts)	



ALL-TIME REGULAR SEASON PASSING

TOD	CINICI		~ A B // II		
1111			-/\!\/		MI.
IUI	JIIIUI	\		PASSI	IVU

	MOST PASSING YARDS							
	Player	Game	<u>Yards</u>					
1.	Joe Montana	at Atl. (10/14/90)	476					
2.	Steve Young	at LA Rams (11/28/93)	462					
3.	Joe Montana	at LA Rams (12/11/89)	458					
4.	Steve Young	vs. Buf. (9/13/92)	449					
5.	Joe Montana	at Was. (11/17/86)	441					

	MOST ATTEMPTS								
	MOST ATTEMPTS								
	<u>Player</u>	<u>Game</u>	Att						
1.	Joe Montana	at Was. (11/17/86)	60						
2.	Joe Montana	at Atl. (10/6/85)	57						
	Tim Rattay	vs. Arz. (10/10/04)	57						
4.	Jeff Garcia	at Dal. (12/8/02)	55						
5.	C.J. Beathard	vs. Arz. (10/7/18)	54						
	Jeff Garcia	at Car. (11/18/01)	54						
	Steve DeBerg	at Atl. (12/16/79)	54						
	John Brodie	at Chi. (11/13/66)	54						

MOST COMPLETIONS				
	<u>Player</u>	<u>Game</u>	<u>Cmp</u>	
1.	Tim Rattay	vs. Arz. (10/10/04)	38	
2.	Joe Montana	at Atl. (10/6/85)	37	
3.	Jeff Garcia	vs. Chi. (12/17/00)	36	
	Jeff Garcia	at Dal. (12/8/02)	36	
5.	Jimmy Garoppolo	vs. Arz. (11/17/19)	34	
	C.J. Beathard	vs. Arz. (10/7/18)	34	
	Jeff Garcia	at Car. (11/18/01)	34	
	Joe Montana	at Pit. (9/13/87)	34	

MOST TOUCHDOWN PASSES				
<u>Player</u>	<u>Game</u>	TD		
Joe Montana	at Atl. (10/14/90)	6		
Joe Montana	at Phi. (9/24/89)	5		
Joe Montana	at Atl. (10/6/85)	5		
Steve Spurrier	at Chi. (11/19/72)	5		
John Brodie	at Min. (11/28/65)	5		
	Player Joe Montana Joe Montana Joe Montana Steve Spurrier	Player Joe Montana Joe Montana Joe Montana Joe Montana At Atl. (10/14/90) At Phi. (9/24/89) At Atl. (10/6/85) At Chi. (11/19/72)		

MUST INTERCEPTIONS			
<u>Player</u>	<u>Game</u>	INT	
John Brodie	at Det. (11/4/73)	6	
Steve DeBerg	at Dal. (10/12/80)	5	
Scott Bull	vs. Pit. (11/27/78)	5	
Tom Owen	at Cle. (12/1/74)	5	
John Brodie	vs. Bal. (11/29/64)	5	
Y.A. Tittle		5	
Y.A. Tittle	at Bal. (11/30/58)	5	
Frankie Albert	vs. Pit. (12/7/52)	5	
	Player John Brodie Steve DeBerg Scott Bull Tom Owen John Brodie Y.A. Tittle Y.A. Tittle	Player Game John Brodie at Det. (11/4/73) Steve DeBerg at Dal. (10/12/80) Scott Bull vs. Pit. (11/27/78) Tom Owen at Cle. (12/1/74) John Brodie vs. Bal. (11/29/64) Y.A. Tittle vs. Bal. (12/5/59) Y.A. Tittle at Bal. (11/30/58)	

HIGHEST COMPLETION PERCENTAGE (20+ atts)

	<u>Player</u>	<u>Game</u>	Pct.
1.	Steve Young	vs. Det. (10/20/91), 18-20	90.0
2.	Steve Young	vs. NO (9/14/97), 18-21	85.7
3.	John Brodie	vs. Atl. (9/29/68), 17-20	85.0
4.	Joe Montana	vs. Atl. (9/25/83), 27-32	84.4

AVERAGE YARDS PER ATTEMPT (20+ atts)

	<u>Player</u>	<u>Game</u>	Y/A
1.	Steve Young	vs. Det. (12/19/93)	15.39
2.	Steve Young	vs. LA Rams (11/28/93)	14.44
3.	Steve Young	vs. Atl. (10/18/92)	14.25
4.	Steve Young	vs. Atl. (9/21/97)	14.00

	MOST ATTEMPTS, Season			
	<u>Player</u>	<u>Att</u>		
1.	Steve DeBerg (1979)	578		
	Jeff Garcia (2000)			
3.	Jeff Garcia (2002)	528		
	Joe Montana (1990)			
5.	Steve Young (1998)	517		

MOST COMPLETIONS, Season

_	<u>Player</u>	Cmp
1.	Jeff Garcia (2000)	355
2.	Steve DeBerg (1979)	347
3.	Joe Montana (1983)	332
4.	Jimmy Garoppolo (20	19)329
5.	Jeff Garcia (2002)	328

	MOST TD PASSES, Season	
	<u>Player</u>	TD
١.	Steve Young (1998)	36
2.	Steve Young (1994)	35
3.	Jeff Garcia (2001)	32
ŀ.	Jeff Garcia (2000)	31
	Joe Montana (1987)	31

MOST INTs, Season ayer IN

1.	Y.A. Tittle (1955)	28
	John Brodie (1971)	
	Frankie Albert (1950)	
	Steve DeBerg (1978)	
	John Brodie (1966)	
	(.000)	

BEST COMP. PCT., Season

	<u>Player</u>	<u>Pct</u>
1.	Steve Young (1994)	70.3
2.	Joe Montana (1989)	70.2
3.	Jimmy Garoppolo (2019)69.1
1	Ctove Vouna (1002)	CO 0
4.	Steve Young (1993)	სწმ.Մ
	Steve Young (1993)	

BEST QB RATING, Season

	Player	Rat
1.	Steve Young (1994).	112.8
2.	Joe Montana (1989)	112.4
3.	Steve Young (1992).	107.0
4.	Steve Young (1997).	104.7
5.	Joe Montana (1984)	102.9

FEWEST INTs, Season

	<u>Player</u>	<u>INT</u>
1.	Alex Smith (2011)	5
2.	Steve Young (1997)	6
	Steve Young (1996)	6
4.	Steve Young (1992)	
5.	Colin Kaepernick (2013)	
	Shaun Hill (2008)	
	Joe Montana (1989)	
	Steve Young (1991)	
	,	

AVG Yds PER ATTEMPT, Season

	<u>Player</u>	<u>Y/A</u>
1.	John Brodie (1961)	9.14
2.	Joe Montana (1989)	9.12
3.	Steve Young (1991)	9.02
4.	Steve Young (1993)	8.71
5.	Steve Young (1992)	8.62

49ERS QB WIN	IS/LO	SSES A	S STAF	RTER
Player	Win	Loss	Ties	Pct
Joe Montana	100	39		0.719
Steve Young	91	33		0.734
John Brodie	74	77	8	0.491
Y.A. Tittle	45	31	2	0.592
Alex Smith	38	36	1	0.513
Jeff Garcia	35	36		0.493
Colin Kaepernick	28	30		0.483
Jimmy Garoppolo	22	8		0.733
Steve Spurrier	13	12	1	0.519
Frankie Albert	13	16	1	0.448
Jim Plunkett	11	15		0.423
Shaun Hill	10	6		0.625
Steve DeBerg	7	28		0.200
Elvis Grbac	6	3		0.667
Steve Bono	5	1		0.833
Nick Mullens	5	11		0.313
George Mira	4	2		0.667
Tom Owen	4	4		0.500
Blaine Gabbert	4	9		0.308
Tim Rattay	4	12		0.250
Jeff Kemp	3	2	1	0.583
Troy Smith	3	3		0.500
Scott Bull	3	4		0.429
Joe Reed	3	4		0.429
Matt Cavanaugh	2	0		1.000
Norm Snead	2	5		0.286
J.T. O'Sullivan	2	6		0.250
Lamar McHan	2	7		0.222
Ken Dorsey	2	8		0.200
C.J. Beathard	2	10		0.167
Bob Gagliano	1	0		1.000
Jimmy Cason	1	0		1.000
Jim Druckenmiller	1	0		1.000
Ty Detmer	1	0		1.000
Mike Moroski	1	1		0.500
Jimmy Powers	1	1		0.500
Earl Morrall	1	3		0.250
Trent Dilfer	1	5		0.167
Chris Weinke	0	1		0.000
Bobby Waters	0	2		0.000
Dennis Morrison	0	2		0.000
Cody Pickett	0	2		0.000

300—YARD GAMES, Career Player Games 1. Joe Montana 35 2. Steve Young 28 3. Jeff Garcia 14 4. John Brodie 6

0

0

551

6

485

0.000

0.000

0.531

	300-YARD GAMES, Season	
	<u>Player</u>	<u>Games</u>
1.	Steve Young (1998)	7
2.	Jeff Garcia (2000)	6
3.	Steve Young (1994)	5
	Joe Montana (1982, '85, '87, '90).	5

462

Steve Stenstrom

Brian Hoyer



STARTING QB YEARLY RECORDS

Year	Player	Record as a Starter
1950	Frankie Albert	3–9
1951	Frankie Albert	6–4–1
1001	Y.A. Tittle	1-0
1952	Frankie Albert	4–3
	Y.A. Tittle	3–2
1953	Y.A. Tittle	8–2
1000	Jim Powers	1–1
1954	Y.A. Tittle	6–4–1
1004	Jim Cason	1–0
1955	Y.A. Tittle	4–8
1956	Y.A. Tittle	4–3–1
1300	Earl Morrall	1–3
1957	Y.A. Tittle	7–4
1007	John Brodie	1–0
1958	Y.A. Tittle	3–3
1300	John Brodie	3–3
1959	Y.A. Tittle	6–4
1555	John Brodie	1–1
1960	John Brodie	4–4
1300	Y.A. Tittle	3–1
1961	John Brodie	7–6–1
1962	John Brodie	6-8
1963	Lamar McHan	2–7
1303	John Brodie	0-3
	Bob Waters	0-3
1964	John Brodie	3–9
1304	George Mira	1–1
1965	John Brodie	7–5–1
1903	George Mira	7-3-1 0-1
1966	John Brodie	5-6-2
1900	George Mira	1-0
1967	John Brodie	5–5
1907	George Mira	2–0
	Steve Spurrier	0-2
1968	John Brodie	7-6-1
1969	John Brodie	2-6-2
1303	Steve Spurrier	2–2
1970	John Brodie	10–3–1
1971	John Brodie	9–5
1972	John Brodie	2–3
1012	Steve Spurrier	6-2-1
1973	John Brodie	2–4
	Steve Spurrier	2–3
	Joe Reed	1–2
1974	Tom Owen	4–3
	Joe Reed	2–2
	Dennis Morrison	0–2
	Norm Snead	0–1
1975	Norm Snead	2–5
	Steve Spurrier	3–3
	Tom Owen	0–1
1976	Jim Plunkett	6–6
	Scott Bull	2-0
1977	Jim Plunkett	5–9
1978	Steve DeBerg	1–10
	Scott Bull	1–4
1979	Steve DeBerg	2–13
-	Joe Montana	0-1
1980	Steve DeBerg	4–5
	Joe Montana	2–5
1981	Joe Montana	13–3
1982	Joe Montana	3–6
1983	Joe Montana	10–6
1984	Joe Montana	14–1
	Matt Cavanaugh	1-0
1985	Joe Montana	9–6
-	Matt Cavanaugh	1-0
	-	

Year Player Record as a Starter 1986 Joe Montana 6-2 Jeff Kemp 3-2-1 Mike Moroski 1-1 1987 Joe Montana 10-1 Steve Young 2-1 Bob Gagliano 1-0 1988 Joe Montana 8-5 Steve Young 2-1 1989 Joe Montana 14-1 1990 Joe Montana 14-1 1991 Steve Young 0-1 1991 Steve Young 5-5 Steve Bono 5-1 5-1 1992 Steve Young 10-6 1993 Steve Young 10-6 1994 Steve Young 10-6 1995 Steve Young 8-3 Elvis Grac 3-2 1996 Steve Young 19-3 Elvis Grbac 3-1 1996 Steve Young 12-3 Jim Druckenmiller 1-0 1998 Steve Young 12-3			
1986 Joe Montana G-2 Jeff Kemp 3-2-1 Mike Moroski 1-1 1987 Joe Montana 10-1 Steve Young 2-1 Bob Gagliano 1-0 Bob Gagliano 1-0 1988 Joe Montana 8-5 Steve Young 2-1 1989 Joe Montana 11-2 Steve Young 3-0 1990 Joe Montana 14-1 Steve Young 3-0 1990 Joe Montana 14-1 Steve Young 3-0 1990 Joe Montana 14-1 Steve Young 3-0 1991 Steve Young 3-5 Steve Bono 5-5 Steve Bono 5-5 Steve Bono 5-1 1992 Steve Young 10-6 1994 Steve Young 10-6 1994 Steve Young 13-3 1995 Steve Young 13-3 1995 Steve Young 3-3 Elvis Grbac 3-2 Elvis Grbac 3-1 1997 Steve Young 12-3 Jim Druckenmiller 1-0 1998 Steve Young 11-4 Ty Detmer 1-0 1999 Jeff Garcia 2-8 Steve Young 2-1 Steve Young 2-1 Steve Young 3-1 Steve Young 3-1 Steve Young 3-1 Steve Young 11-4 Ty Detmer 1-0 1999 Jeff Garcia 2-8 Steve Young 2-1 Steve Stenstrom 0-3 Steve Young 2-1 Steve Stenstrom 0-3 Jeff Garcia 12-4 2002 Jeff Garcia 10-6 2003 Jeff Garcia 10-6 2004 Tim Rattay 1-8 Ken Dorsey 1-2 Cody Pickett 0-2 Cody Pickett 0-3 Cody Pickett 0-4	Veer	Dlaver	December a Charter
Jeff Kemp 3-2-1 Mike Moroski			
Mike Moroski	1900		
1987			
Bob Gagilano 1-0	1987		
1988 Joe Montana Steve Young 2—1		Steve Young	2–1
Steve Young		Bob Gagliano	1-0
1989 Joe Montana 11-2 Steve Young 3-0	1988		
Steve Young			
1990 Joe Montana 14-1	1989		
Steve Young Steve Young S-5	1000		
1991 Steve Young 5-5	1990		
Steve Bono S-1	1991		
1992 Steve Young 14-2 1993 Steve Young 10-6 1994 Steve Young 13-3 1995 Steve Young 8-3 Elvis Grbac 3-2 1996 Steve Young 9-3 Elvis Grbac 3-1 1997 Steve Young 12-3 Jim Druckenmiller 1-0 1998 Steve Young 11-4 Ty Detmer 1-0 1999 Jeff Garcia 2-8 Steve Young 2-1 Steve Stenstrom 0-3 Steve Stenstrom 0-3 2000 Jeff Garcia 6-10 2001 Jeff Garcia 10-6 2002 Jeff Garcia 10-6 2003 Jeff Garcia 5-8 Tim Rattay 1-8 Ken Dorsey 1-6 2004 Tim Rattay 1-8 Ken Dorsey 1-6 2005 Alex Smith 2-5 Tim Rattay 1-3 Ken Dorsey 1-2 Cody Pickett 0-2 Cody Pickett 0-2 2006 Alex Smith 7-9 2007 Alex Smith 7-9 2008 Shaun Hill 2-0 Chris Weinke 0-1 Shaun Hill 3-3 J.T. O'Sullivan 2-6 2009 Alex Smith 3-3 2011 Alex Smith 3-7 Troy Smith 3-3 2011 Alex Smith 3-5 Jimmy Garoppolo 5-0 C.J. Beathard 0-5 Jimmy Garoppolo 13-3 2020 Jimmy Garoppolo 3-3 Nick Mullens 3-5 Jimy Garoppolo 3-3 Nick Mullens 2-6	1001	· ·	
1994 Steve Young 13-3 1995 Steve Young 8-3 Elvis Grbac 3-2 1996 Steve Young 9-3 Elvis Grbac 3-1 1997 Steve Young 12-3 Jim Druckenmiller 1-0 1998 Steve Young 11-4 Ty Detmer 1-0 1999 Jeff Garcia 2-8 Steve Young 2-1 Steve Stenstrom 0-3 2000 Jeff Garcia 6-10 2001 Jeff Garcia 10-6 2002 Jeff Garcia 10-6 2003 Jeff Garcia 5-8 Tim Rattay 1-8 Ken Dorsey 1-6 2005 Alex Smith 2-5 Tim Rattay 1-3 Ken Dorsey 1-2 Cody Pickett 0-2 Cody Pickett 0-2 Cody Pickett 0-2 Consider Mill 5-3 J.T. O'Sullivan 2-6 2008 Shaun Hill 5-3 J.T. O'Sullivan 2-6 2010 Alex Smith 3-7 Troy Smith 3-3 2011 Alex Smith 3-7 Troy Smith 3-3 2012 Alex Smith 3-3 2014 Colin Kaepernick 5-2 2015 Blaine Gabbert 1-4 2016 Colin Kaepernick 3-5 Colin Kaepernick 1-4 Colin Kaepernick 1-5 Jimmy Garoppolo 1-2 C.J. Beathard 1-4 Brian Hoyer 0-6 Jimmy Garoppolo 1-2 C.J. Beathard 0-5 C.J.	1992		
1995 Steve Young Steve Stenstrom Steve	1993	Steve Young	
Elvis Grbac 3-2 1996 Steve Young 9-3 Elvis Grbac 3-1 1997 Steve Young 12-3 Jim Druckenmiller 1-0 1998 Steve Young 11-4 Ty Detmer 1-0 1999 Jeff Garcia 2-8 Steve Young 2-1 Steve Young 2-1 Steve Stenstrom 0-3 2000 Jeff Garcia 6-10 2001 Jeff Garcia 12-4 2002 Jeff Garcia 12-4 2002 Jeff Garcia 10-6 2003 Jeff Garcia 10-6 2003 Jeff Garcia 10-6 2004 Tim Rattay 2-1 Tim Rattay 1-8 Ken Dorsey 1-6 2005 Alex Smith 2-5 Tim Rattay 1-3 Ken Dorsey 1-2 Cody Pickett 0-2 Cody Pickett 0-2 2006 Alex Smith 2-5 Tirent Differ 1-5 Shaun Hill 2-0 Chris Weinke 0-1 Chris Weinke 0-1 2008 Shaun Hill 3-3 J.T. O'Sullivan 2-6 2010 Alex Smith 3-7 Troy Smith 3-3 2010 Alex Smith 3-7 Troy Smith 3-3 2011 Alex Smith 3-3 2012 Alex Smith 3-3 2014 Colin Kaepernick 3-8 2015 Blaine Gabbert 1-4 Colin Kaepernick 3-5 Colin Kaepernick 3-6 2016 Blaine Gabbert 1-4 Colin Kaepernick 1-10 Jimmy Garoppolo 1-2 C.J. Beathard 1-4 Brian Hoyer 0-6 2018 Nick Mullens 3-5 Jimmy Garoppolo 1-2 C.J. Beathard 0-5 Jimmy Garop			
1996 Steve Young 12-3	1995		5 5
Elvis Grbac 3-1	1000		
1997 Steve Young 12-3 Jim Druckenmiller 1-0 1998 Steve Young 11-4 Ty Detmer 1-0 1999 Jeff Garcia 2-8 Steve Young 2-1 Steve Stenstrom 0-3 2000 Jeff Garcia 6-10 2001 Jeff Garcia 12-4 2002 Jeff Garcia 12-4 2002 Jeff Garcia 10-6 2003 Jeff Garcia 10-6 2003 Jeff Garcia 5-8 Tim Rattay 2-1 2004 Tim Rattay 1-8 Ken Dorsey 1-6 2005 Alex Smith 2-5 Tim Rattay 1-3 Ken Dorsey 1-2 Cody Pickett 0-2 Cody Pickett 0-1 Chris Weinke 0-1 Colin Kaepernick 3-3 Colin Kaepernick 5-2 Colin Kaepernick 5-2 Colin Kaepernick 5-2 Colin Kaepernick 5-2 Colin Kaepernick Colin Kaepernick 2-6 Colin Kaepernick 2-6 Colin Kaepernick Colin Kaeper	1990		
Jim Druckenmiller	1997		
1998	1001		
1999 Jeff Garcia 2-8 Steve Young 2-1 Steve Stenstrom 0-3 2000 Jeff Garcia 6-10 2001 Jeff Garcia 12-4 2002 Jeff Garcia 10-6 2003 Jeff Garcia 10-6 2003 Jeff Garcia 5-8 Tim Rattay 2-1 2004 Tim Rattay 1-8 Ken Dorsey 1-6 2005 Alex Smith 2-5 Tim Rattay 1-3 Ken Dorsey 1-2 Cody Pickett 0-2 2006 Alex Smith 7-9 2007 Alex Smith 2-5 Trent Dilfer 1-5 Shaun Hill 2-0 Chris Weinke 0-1 2008 Shaun Hill 3-3 J.T. O'Sullivan 2-6 2009 Alex Smith 3-3 2010 Alex Smith 3-7 Troy Smith 3-3 2011 Alex Smith 3-3 2011 Alex Smith 3-3 2011 Alex Smith 3-3 2012 Alex Smith 3-3 2012 Alex Smith 3-3 2014 Colin Kaepernick 5-2 2015 Blaine Gabbert 3-5 Colin Kaepernick 2-6 2016 Blaine Gabbert 1-4 Colin Kaepernick 2-6 2017 Jimmy Garoppolo 5-0 C.J. Beathard 1-4 Brian Hoyer 0-6 2018 Nick Mullens 3-5 Jimmy Garoppolo 1-2 C.J. Beathard 1-4 Brian Hoyer 0-6 2019 Jimmy Garoppolo 3-3 Nick Mullens 2-6	1998		
Steve Young Steve Stenstrom O-3 Steve Stenstrom O-3 O-			
Steve Stenstrom Q-3	1999		
2000 Jeff Garcia 6-10 2001 Jeff Garcia 12-4 2002 Jeff Garcia 10-6 2003 Jeff Garcia 5-8 Tim Rattay 2-1 2004 Tim Rattay 1-8 Ken Dorsey 1-6 2005 Alex Smith 2-5 Tim Rattay 1-3 Ken Dorsey 1-2 Cody Pickett 0-2 2006 Alex Smith 7-9 2007 Alex Smith 2-5 Trent Dilfer 1-5 5 Shaun Hill 2-0 2-5 Chris Weinke 0-1 2-6 2008 Shaun Hill 5-3 J.T. O'Sullivan 2-6 2009 Alex Smith 5-5 Shaun Hill 3-3 2010 Alex Smith 3-7 Troy Smith 3-3 2011 Alex Smith 3-7 Troy Smith 3-3 2012 Alex Smith <t< th=""><th></th><th></th><th></th></t<>			
2001 Jeff Garcia 12-4 2002 Jeff Garcia 10-6 2003 Jeff Garcia 5-8 Tim Rattay 2-1 2004 Tim Rattay 1-8 Ken Dorsey 1-6 2005 Alex Smith 2-5 Tim Rattay 1-3 Ken Dorsey 1-2 Cody Pickett 0-2 2006 Alex Smith 7-9 2007 Alex Smith 2-5 Trent Differ 1-5 Shaun Hill 2-0 Chris Weinke 0-1 2008 Shaun Hill 5-3 J.T. O'Sullivan 2-6 2009 Alex Smith 3-7 Troy Smith 3-3 2010 Alex Smith 3-7 Troy Smith 3-3 2011 Alex Smith 3-3 2012 Alex Smith 3-3 2012 Alex Smith 6-2-1 Colin Kaepernick 5-2 2013 Colin Kaepernick 12-4 2014 Colin Kaepernick 12-4 2015 Blaine Gabbert 3-5 Colin Kaepernick 2-6 2016 Blaine Gabbert 3-5 Colin Kaepernick 3-5 Colin Ka	0000		
2002 Jeff Garcia 10-6			
2003 Jeff Garcia Tim Rattay 2-1			
Tim Rattay 2-1 2004 Tim Rattay 1-8 Ken Dorsey 1-6 2005 Alex Smith 2-5 Tim Rattay 1-3 Ken Dorsey 1-2 Cody Pickett 0-2 2006 Alex Smith 7-9 2007 Alex Smith 2-5 Trent Differ 1-5 Shaun Hill 2-0 Chris Weinke 0-1 2008 Shaun Hill 5-3 J.T. O'Sullivan 2-6 2009 Alex Smith 5-5 Shaun Hill 3-3 2010 Alex Smith 3-7 Troy Smith 3-3 2010 Alex Smith 3-7 Troy Smith 3-3 2011 Alex Smith 13-3 2012 Alex Smith 6-2-1 Colin Kaepernick 5-2 2013 Colin Kaepernick 12-4 2014 Colin Kaepernick 2-6 2015 Blai			
New Part		Tim Rattay	2–1
Alex Smith 2-5 Tim Rattay 1-3 Ken Dorsey 1-2 Cody Pickett 0-2 2006 Alex Smith 7-9 2007 Alex Smith 2-5 Trent Differ 1-5 Shaun Hill 2-0 Chris Weinke 0-1 2008 Shaun Hill 5-3 J.T. O'Sullivan 2-6 2009 Alex Smith 5-5 Shaun Hill 3-3 2010 Alex Smith 3-7 Troy Smith 3-3 2011 Alex Smith 13-3 2012 Alex Smith 6-2-1 Colin Kaepernick 5-2 2013 Colin Kaepernick 12-4 2014 Colin Kaepernick 8-8 2015 Blaine Gabbert 3-5 Colin Kaepernick 2-6 2016 Blaine Gabbert 1-4 Colin Kaepernick 1-10 2017 Jimmy Garoppolo 5-0 C.J. Beathard 1-4 Brian Hoyer 0-6 2018 Nick Mullens 3-5 Jimmy Garoppolo 1-2 C.J. Beathard 0-5 Jimmy Garoppolo 13-3 2020 Jimmy Garoppolo 3-3 Nick Mullens 2-6	2004	Tim Rattay	1–8
Tim Rattay			1–6
Ken Dorsey 1-2 Cody Pickett 0-2 2006 Alex Smith 7-9 2007 Alex Smith 2-5 Trent Differ 1-5 Shaun Hill 2-0 Chris Weinke 0-1 2008 Shaun Hill 5-3 J.T. O'Sullivan 2-6 2009 Alex Smith 5-5 Shaun Hill 3-3 2010 Alex Smith 3-7 Troy Smith 3-3 2011 Alex Smith 13-3 2012 Alex Smith 6-2-1 Colin Kaepernick 5-2 2013 Colin Kaepernick 5-2 2014 Colin Kaepernick 12-4 2014 Colin Kaepernick 2-6 2015 Blaine Gabbert 3-5 Colin Kaepernick 2-6 2016 Blaine Gabbert 1-4 Colin Kaepernick 1-10 2017 Jimmy Garoppolo 5-0 C.J. Beathard 0-6	2005		
Cody Pickett 0-2 2006 Alex Smith 7-9 2007 Alex Smith 2-5 Trent Dilfer 1-5 Shaun Hill 2-0 Chris Weinke 0-1 2008 Shaun Hill 5-3 J.T. O'Sullivan 2-6 2009 Alex Smith 5-5 Shaun Hill 3-3 2010 Alex Smith 3-7 Troy Smith 3-3 2011 Alex Smith 13-3 2012 Alex Smith 6-2-1 Colin Kaepernick 5-2 2013 Colin Kaepernick 5-2 2014 Colin Kaepernick 12-4 2014 Colin Kaepernick 8-8 2015 Blaine Gabbert 3-5 Colin Kaepernick 1-4 Colin Kaepernick 1-4 2016 Blaine Gabbert 1-4 Colin Kaepernick 1-10 2017 Jimmy Garoppolo 5-0 C.J. Beathard 0-6			
2006 Alex Smith 7-9 2007 Alex Smith 2-5 Trent Dilfer 1-5 Shaun Hill 2-0 Chris Weinke 0-1 2008 Shaun Hill 5-3 J.T. O'Sullivan 2-6 2009 Alex Smith 5-5 Shaun Hill 3-3 2010 Alex Smith 3-7 Troy Smith 3-3 2011 Alex Smith 13-3 2012 Alex Smith 6-2-1 Colin Kaepernick 5-2 2013 Colin Kaepernick 12-4 2014 Colin Kaepernick 12-4 2014 Colin Kaepernick 2-6 2015 Blaine Gabbert 3-5 Colin Kaepernick 1-4 Colin Kaepernick 1-4 2016 Blaine Gabbert 1-4 Colin Kaepernick 1-10 2017 Jimmy Garoppolo 5-0 C.J. Beathard 1-4 Brian Hoyer 0-6			
2007 Alex Smith Trent Dilfer 1-5 Shaun Hill 2-0 Chris Weinke 0-1 2008 Shaun Hill 5-3 J.T. O'Sullivan 2-6 2009 Alex Smith 5-5 Shaun Hill 3-3 2010 Alex Smith 3-7 Troy Smith 3-3 2011 Alex Smith 13-3 2012 Alex Smith 6-2-1 Colin Kaepernick 5-2 2013 Colin Kaepernick 5-2 2014 Colin Kaepernick 12-4 2015 Blaine Gabbert 3-5 Colin Kaepernick 2-6 2016 Blaine Gabbert 1-4 Colin Kaepernick 1-4 Colin Kaepernick 1-4 2016 Blaine Gabbert 1-4 Colin Kaepernick 1-4 Colin Kaepernick 1-0 2017 Jimmy Garoppolo 5-0 C.J. Beathard 0-6 2018 Nick Mullens<	2006		
Shaun Hill 2-0 Chris Weinke 0-1			
Chris Weinke 0-1 2008 Shaun Hill 5-3 J.T. O'Sullivan 2-6 2009 Alex Smith 5-5 Shaun Hill 3-3 2010 Alex Smith 3-7 Troy Smith 3-3 2011 Alex Smith 13-3 2012 Alex Smith 6-2-1 Colin Kaepernick 5-2 2013 Colin Kaepernick 12-4 2014 Colin Kaepernick 8-8 2015 Blaine Gabbert 3-5 Colin Kaepernick 2-6 2016 Blaine Gabbert 1-4 Colin Kaepernick 1-4 Colin Kaepernick 1-4 Colin Kaepernick 1-0 2017 Jimmy Garoppolo 5-0 C.J. Beathard 1-4 Brian Hoyer 0-6 2018 Nick Mullens 3-5 Jimmy Garoppolo 1-2 C.J. Beathard 0-5 2019 Jimmy Garoppolo 13-3		Trent Dilfer	1–5
2008 Shaun Hill 5-3 J.T. O'Sullivan 2-6 2009 Alex Smith 5-5 Shaun Hill 3-3 2010 Alex Smith 3-7 Troy Smith 3-3 2011 Alex Smith 13-3 2012 Alex Smith 6-2-1 Colin Kaepernick 5-2 2013 Colin Kaepernick 12-4 2014 Colin Kaepernick 8-8 2015 Blaine Gabbert 3-5 Colin Kaepernick 2-6 2016 Blaine Gabbert 1-4 Colin Kaepernick 1-4 Colin Kaepernick </th <th></th> <th></th> <th></th>			
J.T. O'Sullivan 2-6			
2009 Alex Smith Shaun HIII 5-5 Shaun HIII 2010 Alex Smith 3-7 Troy Smith 3-7 Troy Smith 2011 Alex Smith 13-3 2012 Alex Smith 6-2-1 Colin Kaepernick 5-2 2013 Colin Kaepernick 12-4 2014 Colin Kaepernick 8-8 2015 Blaine Gabbert 3-5 Colin Kaepernick 2-6 2016 Blaine Gabbert 1-4 Colin Kaepernick 1-4 Colin Kaepernick 1-10 1-4 2017 Jimmy Garoppolo 5-0 C.J. Beathard 1-4 Brian Hoyer 0-6 2018 Nick Mullens 3-5 Jimmy Garoppolo 1-2 C.J. Beathard 0-5 2019 Jimmy Garoppolo 13-3 Nick Mullens 2-6 2020 Jimmy Garoppolo 3-3 Nick Mullens 2-6	2008		
Shaun Hill 3-3 2010 Alex Smith 3-7 Troy Smith 3-3 2011 Alex Smith 13-3 2012 Alex Smith 6-2-1 Colin Kaepernick 5-2 2013 Colin Kaepernick 12-4 2014 Colin Kaepernick 8-8 2015 Blaine Gabbert 3-5 Colin Kaepernick 2-6 2016 Blaine Gabbert 1-4 Colin Kaepernick 1-10 2017 Jimmy Garoppolo 5-0 C.J. Beathard 1-4 Brian Hoyer 0-6 2018 Nick Mullens 3-5 Jimmy Garoppolo 1-2 C.J. Beathard 0-5 2019 Jimmy Garoppolo 3-3 2020 Jimmy Garoppolo 3-3 Nick Mullens 2-6	2000		
2010 Alex Smith Troy Smith 3-7 Troy Smith 3-3 2011 Alex Smith 13-3 2012 Alex Smith 6-2-1 Colin Kaepernick 5-2 2013 Colin Kaepernick 12-4 2014 Colin Kaepernick 8-8 2015 Blaine Gabbert 3-5 Colin Kaepernick 2-6 2016 Blaine Gabbert 1-4 Colin Kaepernick 1-10 2017 Jimmy Garoppolo 5-0 Colin Kaepernick 1-10 2017 Jimmy Garoppolo 5-0 Colin Kaepernick 1-4 Colin Kaepernick 2018 Nick Mullens 3-5 Colin Kaepernick 1-4 Colin Kaepernick 2017 Jimmy Garoppolo 5-0 Colin Kaepernick 1-4 Colin Kaepernick 2018 Nick Mullens 3-5 Colin Kaepernick 1-4 Colin Kaepernick 1-4 Colin Kaepernick 2018 Nick Mullens 3-5 Colin Kaepernick 1-4 Colin Kaepernick 1-4 Colin Kaepernick 2019 Nick Mullens 3-5 Colin Kaepernick 1-4 Colin Kaepernick 1-4 Colin Kaepernick 1-4 Colin Kaepernick 2019 Nick Mullens <th>2009</th> <th></th> <th></th>	2009		
Troy Smith 3-3	2010		
2011 Alex Smith 13-3 2012 Alex Smith 6-2-1 Colin Kaepernick 5-2 2013 Colin Kaepernick 12-4 2014 Colin Kaepernick 8-8 2015 Blaine Gabbert 3-5 Colin Kaepernick 2-6 2016 Blaine Gabbert 1-4 Colin Kaepernick 1-10 2017 Jimmy Garoppolo 5-0 C.J. Beathard 1-4 Brian Hoyer 0-6 2018 Nick Mullens 3-5 Jimmy Garoppolo 1-2 C.J. Beathard 0-5 2019 Jimmy Garoppolo 13-3 2020 Jimmy Garoppolo 3-3 Nick Mullens 2-6			
Colin Kaepernick 5-2 2013 Colin Kaepernick 12-4 2014 Colin Kaepernick 8-8 2015 Blaine Gabbert 3-5 Colin Kaepernick 2-6 2016 Blaine Gabbert 1-4 Colin Kaepernick 1-10 2017 Jimmy Garoppolo 5-0 C.J. Beathard 1-4 Brian Hoyer 0-6 2018 Nick Mullens 3-5 Jimmy Garoppolo 1-2 C.J. Beathard 0-5 2019 Jimmy Garoppolo 13-3 2020 Jimmy Garoppolo 3-3 Nick Mullens 2-6	2011		13–3
2013 Colin Kaepernick 12-4 2014 Colin Kaepernick 8-8 2015 Blaine Gabbert 3-5 Colin Kaepernick 2-6 2016 Blaine Gabbert 1-4 Colin Kaepernick 1-10 2017 Jimmy Garoppolo 5-0 C.J. Beathard 1-4 Brian Hoyer 0-6 2018 Nick Mullens 3-5 Jimmy Garoppolo 1-2 C.J. Beathard 0-5 2019 Jimmy Garoppolo 13-3 2020 Jimmy Garoppolo 3-3 Nick Mullens 2-6	2012		
2014 Colin Kaepernick 8-8 2015 Blaine Gabbert 3-5 Colin Kaepernick 2-6 2016 Blaine Gabbert 1-4 Colin Kaepernick 1-10 2017 Jimmy Garoppolo 5-0 C.J. Beathard 1-4 Brian Hoyer 0-6 2018 Nick Mullens 3-5 Jimmy Garoppolo 1-2 C.J. Beathard 0-5 2019 Jimmy Garoppolo 13-3 2020 Jimmy Garoppolo 3-3 Nick Mullens 2-6			
2015 Blaine Gabbert Colin Kaepernick 3-5 Colin Kaepernick 2016 Blaine Gabbert Delaw Francisk 1-4 Colin Kaepernick 2017 Jimmy Garoppolo Jimmy Garoppolo Delaw Francisk 1-4 Delaw Francisk 2018 Nick Mullens Nick Mullens Nick Mullens 3-5 Delaw Francisk 2019 Jimmy Garoppolo Delaw Garoppolo Nick Mullens 1-3 Delaw Francisk 2020 Jimmy Garoppolo Nick Mullens 2-6			
Colin Kaepernick 2–6 2016 Blaine Gabbert 1–4 Colin Kaepernick 1–10 2017 Jimmy Garoppolo 5–0 C.J. Beathard 1–4 Brian Hoyer 0–6 2018 Nick Mullens 3–5 Jimmy Garoppolo 1–2 C.J. Beathard 0–5 2019 Jimmy Garoppolo 13–3 2020 Jimmy Garoppolo 3–3 Nick Mullens 2–6			
2016 Blaine Gabbert Colin Kaepernick 1-4 2017 Jimmy Garoppolo 5-0 C.J. Beathard 1-4 Brian Hoyer 0-6 2018 Nick Mullens 3-5 Jimmy Garoppolo 1-2 C.J. Beathard 0-5 2019 Jimmy Garoppolo 13-3 Jimmy Garoppolo 3-3 Nick Mullens 2-6	2013		
Colin Kaepernick 1-10 2017 Jimmy Garoppolo 5-0 C.J. Beathard 1-4 Brian Hoyer 0-6 2018 Nick Mullens 3-5 Jimmy Garoppolo 1-2 C.J. Beathard 0-5 2019 Jimmy Garoppolo 13-3 2020 Jimmy Garoppolo 3-3 Nick Mullens 2-6	2016		
2017 Jimmy Garoppolo 5-0 C.J. Beathard 1-4 Brian Hoyer 0-6 2018 Nick Mullens 3-5 Jimmy Garoppolo 1-2 C.J. Beathard 0-5 2019 Jimmy Garoppolo 13-3 2020 Jimmy Garoppolo 3-3 Nick Mullens 2-6		Colin Kaepernick	1–10
Brian Hoyer 0-6 2018 Nick Mullens 3-5 Jimmy Garoppolo 1-2 C.J. Beathard 0-5 2019 Jimmy Garoppolo 13-3 2020 Jimmy Garoppolo 3-3 Nick Mullens 2-6	2017	Jimmy Garoppolo	
2018 Nick Mullens 3-5 Jimmy Garoppolo 1-2 C.J. Beathard 0-5 2019 Jimmy Garoppolo 13-3 2020 Jimmy Garoppolo 3-3 Nick Mullens 2-6			
Jimmy Garoppolo	0040		
C.J. Beathard 0-5 2019 Jimmy Garoppolo 13-3 2020 Jimmy Garoppolo 3-3 Nick Mullens 2-6	2018		
2019 Jimmy Garoppolo 13–3 2020 Jimmy Garoppolo 3–3 Nick Mullens 2–6			
2020 Jimmy Garoppolo 3–3 Nick Mullens 2–6	2019		
Nick Mullens 2–6			
			1–1





ALL-TIME REGULAR SEASON RUSHING

	ALL-TIME LEADING RUSHERS (BY YARDS)							
	<u>Player</u>	<u>Years</u>	<u>Gms</u>	<u>Att</u>	<u>Yards</u>	Avg	<u>Lg</u>	TD
1.	Frank Gore	2005-2014 (10)	148	2,442	11,073	4.5	80t	64
2.	Joe Perry	1950-1960, '63 (12)	131	1,475	7,344 +	5.0	78t	50
3.	Roger Craig	1983–1990 (8)	121	1,686	7,064	4.2	71	50
4.	Ken Willard	1965–1973 (9)	125	1,582	5,930	3.7	69t	45
5.	Garrison Hearst	1997-2003 (7)	73	1,189	5,535	4.7	96t	26
6.	J.D. Smith	1956-1964 (9)	97	1,007	4,370	4.3	80t	37
7.	Hugh McElhenny	1952-1960 (9)	97	877	4,288	4.9	89t	35
8.	Kevan Barlow	2001-2005 (5)	72	891	3,614	4.1	78t	24
9.	Steve Young (QB)	1987-1999 (13)	150	608	3,581	5.9	49t	37
10.	Wendell Tyler	1983-1986 (4)	48	624	3,112	5.0	40	17
11.	Delvin Williams	1974–1977 (4)	54	669	2,966	4.4	80t	20
12.	Wilbur Jackson	1974-1979 (6)	72	745	2,955	4.0	80	10
13.	Ricky Watters	1992-1994 (3)	43	653	2,840	4.3	43	25
14.	Carlos Hyde	2014-2017 (4)	50	655	2,729	4.2	61	21
15.	Charlie Garner	1999-2000 (2)	32	499	2,371	4.8	53	11
16.	Colin Kaepernick (QB)	2011-2016 (6)	69	375	2,300	6.1	90t	13
17.	Matt Breida	2017-2019 (3)	43	381	1,902	5.0	83t	6
	Tom Rathman	1986-1993 (8)	115	516	1,902	3.7	35	26
19.	Vic Washington	1971-1973 (3)	40	483	1,813	3.8	42	14
20.	Paul Hofer	1976-1981 (6)	77	416	1,746	4.2	47	16

⁺ does not include AAFC Statistics

	MOST RUSHING YARDS IN SINGLE SEASON							
	Player	<u>Year</u>	<u>Att</u>	Yards	Avg	<u>Lg</u>	TD	
1.	Frank Gore	2006	312	1,695	5.4	72	8	
2.	Garrison Hearst	1998	310	1,570	5.1	96t	7	
3.	Roger Craig	1988	310	1,502	4.8	46t	9	
4.	Wendell Tyler	1984	246	1,262	5.1	40	7	
5.	Charlie Garner	1999	241	1,229	5.1	53	4	
6.	Frank Gore	2012	258	1,214	4.7	37	8	
7.	Frank Gore	2011	282	1,211	4.3	55	8	
8.	Garrison Hearst	2001	252	1,206	4.8	(43t)	4	
9.	Delvin Williams	1976	248	1,203	4.9	80t	7	
10.	Charlie Garner	2000	258	1,142	4.4	42	7	
11.	Frank Gore	2013	276	1,128	4.1	51	9	
12.	Frank Gore	2009	229	1,120	4.9	80t	10	
13.	Frank Gore	2013	255	1,106	4.3	55t	4	
13.	Frank Gore	2007	260	1,102	4.2	43t	5	
14.	Roger Craig	1989	271	1,054	3.9	27	6	
15.	Roger Craig	1985	214	1,050	4.9	62t	9	
16.	Joe Perry	1954	(173)	1,049	6.1	58	8	
17.	Frank Gore	2008	240	1,036	4.3	41t	6	
	J.D. Smith	1959	207	1,036	5.0	73t	10	

(Led NFL) Led Conference

	MOST ATTEMPTS, Career
	<u>Player</u> <u>Att</u>
1.	Frank Gore2,442
2.	Roger Craig
3.	Ken Willard1,582
4.	Joe Perry
5.	Garrison Hearst1,189
6.	J.D. Smith1,007
7.	Kevan Barlow891
8.	Hugh McElhenny877
9.	Wilbur Jackson745
10.	Delvin Williams669
	MOST TOUCHDOWNS, Career
	Player <u>TD</u>
1.	Frank Gore64
2.	Roger Craig50
	Joe Perry50
4.	Ken Willard45
5.	J.D. Smith37
	Steve Young (QB)37
7.	Hugh McElhenny35
8.	Garrison Hearst26
9.	Tom Rathman26
10.	Ricky Watters25
	HIGHEST RUSHING AVG., Career
	<u>Player</u> <u>Avg</u>
1.	Colin Kaepernick (QB)6.13
2.	Steve Young (QB)5.89
3.	Matt Breida4.99
4.	Wendell Tyler4.99
5.	Joe Perry4.97
6.	Jeff Garcia (QB)4.94
7.	Hugh McElhenny4.89
8.	Charlie Garner4.75
9.	Garrison Hearst4.66
10.	Frank Gore4.53
	(min. 300 attempts)
	100-YARD GAMES, Career
	Player Games
1.	Frank Gore
2.	Joe Perry20
3.	Garrison Hearst16
4.	Roger Craig14
5.	J.D. Smith12
٥.	Hugh McElhenny12
	riagii Moemoniy
	1,000-YD SEASONS, Career
	Player Seasons
1.	Frank Gore
2.	Garrison Hearst3
	Roger Craig3
4.	Charlie Garner2
	Joe Perry2
	•
(CONSECUTIVE 1,000-YD SEASONS
	<u>Player</u> <u>Seasons</u>
1.	Frank Gore (2011–14)4
	Frank Gore (2006–09)4
0	011:- 0 (4000 00)
3.	Charlie Garner (1999–00)2
3.	Garrison Hearst (1997–98)2
3.	Garrison Hearst (1997–98)





ALL-TIME REGULAR SEASON RUSHING

TOP SINGLE-GAME RUSHING

	MC	OST RUSHING YARDS				
	<u>Player</u>	<u>Game</u>	<u>Yards</u>			
1.	Frank Gore	vs. Sea. (11/19/06)	212			
2.	Frank Gore	vs. Sea. (9/20/09)	207			
3.	Charlie Garner	at Dal. (9/24/00)	201			
4.	Garrison Hearst	vs. Det. (12/14/98)	198			
5.	Delvin Williams	at StL (10/31/76)	194			

	MOST RUSHING ATTEMPTS				
	<u>Player</u>	<u>Game</u>	Att		
1.	Charlie Garner	at Dal. (9/24/00)	36		
2.	Maurice Hicks	at Arz. (12/12/04)	34		
	Delvin Williams	at StL (10/31/76)	34		
4.	Frank Gore	vs. Cle. (10/30/11)	31		
	Frank Gore	at Den. (12/31/06)	31		
	Garrison Hearst	vs. Sea. (12/1/02)	31		
	J.D. Smith	at Bal. (10/7/62)	31		
	J.D. Smith	at Chi. (10/14/62)	31		

	พบจา กบอกเหน เบบบทบบพพอ					
	<u>Player</u>	<u>Game</u>	<u>TD</u>			
1.	Billy Kilmer (QB)	at Min. (10/15/61)	4			
3.	(13 times) Last: Jeff Wilson Jr.	at NE (10/25/20)	3			

	HIGHEST RUSHING AVERAGE (10+ Attempts)					
	<u>Player</u>	<u>Game</u>	<u>Avg</u>			
1.	Joe Perry	vs. Det. (11/2/58)	13.4			
2.	Frank Gore	vs. Sea. (9/20/09)	12.9			
3.	Matt Breida	vs. Det. (9/16/18)	12.5			
4.	Wilbur Jackson	vs. NO (11/27/77)	11.9			
5.	Hugh McElhenny	at Chi. (10/17/54)	11.4			
	Carlos Hyde	vs. NYJ (12/11/16)	11.4			

	MOST CONSECUTIVE 100-YARD RUSHING GAMES				
	<u>Player</u>	Game(s)	<u>Games</u>		
1.	Frank Gore	at Phi. (10/2/11) to at Was. (11/6/11)	5		
2.	Garrison Hearst	vs. NYG (11/30/98) to at NE (12/20/98)	4		
3.	Frank Gore	vs. Oak. (10/17/10) to vs. Den. (10/31/10)	3		
	Frank Gore	at Det. (11/12/06) to at StL (11/26/06)	3		
	J.D. Smith	at Bal. (10/7/62) to at GB (10/21/62)	3		
	Billy Kilmer (QB)	at Det. (10/1/61) to at Min. (10/15/61)	3		

MOST RUSHING ATTEMPTS, Season				
	<u>Player</u>	<u>Att</u>		
1.	Frank Gore (2006)	312		
2.	Roger Craig (1988)			
	Garrison Hearst (1998)			
4.	Frank Gore (2011)	282		
5.				
	MOST RUSHING TOUCHDOWNS, Seas	on		
	Player	<u>on</u> TD		
1.				
١.	Derek Loville (1995)	10		
	Ricky Watters (1993)	10		
	Billy Kilmer, QB (1961)	10		
	J.D. Smith (1959)			
	Joe Perry (1953)			
	· -·· , (,			
	HIGHEST RUSHING AVG., Season			
	<u>Player</u>	<u>Avg</u>		
1.	Hugh McElhenny (1952)			
2.	Colin Kaepernick (QB) (2014)			
3.	Joe Perry (1958)			
4.	Joe Perry (1954)			
5.	Raheem Mostert (2019)	5.64		
	MOST 100-YARD RUSHING GAMES, Se	ason		
	Player	Games		
1.	Frank Gore (2006)			
2.	Roger Craig (1988)			
3.	Garrison Hearst (1998)			
4.	Frank Gore (2011)			
	Frank Gore (2009)			
	J.D. Smith (1959)			
	Joe Perry (1953)			
	, (,			

	MOST CONSECUTIVE GAMES WITH A RUSHING TD				
	<u>Player</u>	Game(s)	<u>Games</u>		
1.	Joe Perry	at GB (11/22/53) to at GB (10/10/54)	7		
2.	Raheem Mostert	vs. GB (11/24/19 to at Sea. (12/29/19)	6		
	Derek Loville	vs. Car. (11/5/95) to at Car. (12/10/95)	6		
4.	Hugh McElhenny	vs. Was. (9/26/54) to vs. Det. (10/24/54)	5		





ALL-TIME REGULAR SEASON RECEIVING

	ALL-TIME LEADING RECEIVERS (BY RECEPTIONS)							
	<u>Player</u>	<u>Years</u>	<u>Gms</u>	Rec	<u>Yards</u>	Avg	<u>Lg</u>	TD
1.	Jerry Rice	1985-2000 (16)	238	1,281	19,247	15.0	96t	176
2.	Terrell Owens	1996-2003 (8)	121	592	8,572	14.5	79t	81
3.	Roger Craig (RB)	1983-1990 (8)	121	508	4,442	8.7	73	16
4.	Dwight Clark	1979-1987 (9)	134	506	6,750	13.3	80t	48
5.	Vernon Davis (TE)	2006-2015 (10)	139	441	5,640	12.9	73t	55
6.	Brent Jones (TE)	1987-1997 (11)	143	417	5,195	12.5	69t	33
7.	Billy Wilson	1951-1960 (10)	100	407	5,902	14.5	77t	49
8.	Gene Washington	1969-1977 (9)	124	371	6,664	18.0	79t	59
9.	Michael Crabtree	2009-2014 (6)	79	347	4,327	12.5	60t	26
	John Taylor	1987-1995 (9)	121	347	5,598	16.1	97t	43
11.	Frank Gore (RB)	2005-2014 (10)	148	342	2,883	8.4	55t	11
12.	J.J. Stokes	1995-2002 (8)	111	327	4,139	12.7	53	30
13.	Freddie Solomon	1978-1985 (8)	114	310	4,873	15.7	93t	43
14.	Tom Rathman	1986-1993 (8)	115	294	2,490	8.5	36	8
15.	Bernie Casey	1961-1966 (6)	79	277	4,008	14.5	68t	27
16.	Ken Willard (RB)	1965-1973 (9)	125	273	2,156	7.9	62	16
17.	George Kittle	2017-present (4)	53	264	3,579	13.6	85t	14
18.	Gordie Soltau	1950-1958 (9)	107	249	3,487	14.0	54t	25
19.	Anquan Boldin	2013-2015 (3)	46	237	3,030	12.8	76t	16
20.	Earl Cooper	1980–1985 (6)	88	213	1,908	9.0	73t	12

	MOST RECEPTIONS IN SINGLE SEASON						
	<u>Player</u>	<u>Year</u>	Rec	Yards	Avg	<u>Lg</u>	<u>TD</u>
1.	Jerry Rice	1995	122	1,848	15.1	81t	15
2.	Jerry Rice	1994	112	1,499	13.4	69t	13
3.	Jerry Rice	1996	108	1,254	11.6	39	8
4.	Terrell Owens	2002	100	1,300	13.0	76t	$\bigcirc 13$
	Jerry Rice	1990	100	1,502	15.0	64t	$\bigcirc 13$
6.	Jerry Rice	1993	98	1,503	15.3	80t	$\bigcirc 15)$
7.	Terrell Owens	2000	97	1,451	15.0	69t	13
8.	Terrell Owens	2001	93	1,412	15.2	60t	$\bigcirc 16$
9.	Roger Craig	1985	92	1,016	11.0	73	6
10.	George Kittle (TE)	2018	88	(1,377)+	15.6	85t	5
11.	Derek Loville (RB)	1995	87	662	7.6	31	3
12.	Jerry Rice	1986	86	1,570	18.3	66t	$\boxed{15}$
13.	George Kittle (TE)	2019	85	1,053	12.4	61t	5
	Anquan Boldin	2013	85	1,179	13.9	63	7
	Michael Crabtree	2012	85	1,105	13.0	49t	9
	Dwight Clark	1981	85	1,105	13.0	78t	4
17.	Jerry Rice	1992	84	1,201	14.3	80t	10
18.	Anquan Boldin	2014	83	1,062	12.8	76t	5
	Earl Cooper	1980	83	567	6.8	66t	4
20.	Eric Johnson	2004	82	825	10.1	25	2
	Jerry Rice	1998	82	1,157	14.1	75t	9
	Jerry Rice	1989	82	(1,483)	18.1	68t	(17)
_	Dwight Clark	1980	82	991	12.1	71t	8
Led	NFL Led Conference	+ NFL	Record by TE				

	MOST RECEIVING YARD	S Caroor
	Player	<u>Yds</u>
1.	Jerry Rice	
2.	Terrell Owens	
3.	Dwight Clark	6,750
4.	Gene Washington	6,664
5.	Billy Wilson	
6.	John Taylor	
7.	Vernon Davis (TE)	
8.	Brent Jones (TE)	
9.	Freddie Solomon	
10.	Roger Craig (RB)	
10.	Roger Graig (Rb)	4,442
	MOST TOUCHDOWNS,	Career
		TD
_	<u>Player</u>	
1.	Jerry Rice	
2.	Terrell Owens	
3.	Gene Washington	
4.	Vernon Davis (TE)	
5.	Billy Wilson	49
6.	Dwight Clark	48
7.	Freddie Solomon	
	John Taylor	
9.	Brent Jones (TE)	
10.	J.J. Stokes	
10.	0.0. 0.0000	
	BEST RECEIVING AVG.	. Career
	Player	Avg
1.	Gene Washington	
2.	John Taylor	
3.	Dave Parks	
4.	Freddie Solomon	
5.	Jerry Rice	15.0
	(min. 200 recepts.)	
	100 VADD CAMES	
	100-YARD GAMES, 0	
	<u>Player</u>	<u>Games</u>
1.	Jerry Rice	66
2.	Terrell Owens	25
3.	Gene Washington	17
4.	Dwight Clark	
5.	John Taylor	
٥.	•	
	1,000-YD SEASONS,	<u>Career</u>
	Player	Seasons
1.	Jerry Rice	
2.	Terrell Owens	5
3.	George Kittle (TE)	
٥.		
	Anquan Boldin	2
	John Taylor	2



ALL-TIME REGULAR SEASON RECEIVING

TOP SINGLE-GAME RECEIVING

	MOST RECEVING YARDS					
	<u>Player</u>	<u>Game</u>	<u>Yards</u>			
1.	Jerry Rice (WR)	vs. Min. (12/18/95)	289			
2.	John Taylor (WR)	at LA Rams (12/11/89)	286			
3.	Terrell Owens (WR)	vs. Chi. (12/17/00)	283			
4.	Jerry Rice (WR)	vs. LA Rams (12/9/85)	241			
5.	Dave Parks (WR)	at Bal. (10/3/65)	231			
6.	Jerry Rice (WR)	at Atl. (10/14/90)	225			
	Bernie Casey (WR)	at Chi. (11/13/66)	225			
8.	George Kittle (TE)	vs. Den. (12/9/18)	210			
9.	Anquan Boldin (WR)	vs. GB (9/8/13)	208			
10.	Jerry Rice (WR)	at Was. (11/17/86)	204			

MOST RECEPTIONS				
	<u>Player</u>	<u>Game</u>	Rec	
1.	Terrell Owens	vs. Chi. (12/17/00)	20	
2.	Jerry Rice	vs. LA Rams (11/20/94)	16	
3.	George Kittle	vs. Phi. (10/4/20)	15	
4.	Jerry Rice	vs. Min. (12/18/95)	14	
5.	George Kittle	vs. Atl. (12/15/19)	13	
	Anquan Boldin	vs. GB (9/8/13)	13	
	Eric Johnson	vs. Arz. (10/10/04)	13	
	Terrell Owens	vs. Phi. (11/25/02)	13	
	Jerry Rice	at Atl. (10/14/90)	13	

MOST RECEIVING TOUCHDOWNS						
	<u>Player</u>	<u>Game</u>	<u>TD</u>			
1.	Jerry Rice	at Atl. (10/14/90)	5			
2.	Jerry Rice	at TB (11/14/93)	4			
3.	(17 times) Last: Vernon Davis	at Hou. (10/25/09)	3			

RECEIVING AVERAGE (5+ RECEPTIONS)						
	Player Game Avg					
1.	John Taylor	at Atl. (12/3/89), 5-162	32.4			
2.	Jerry Rice	at Dal. (11/12/95), 5-161	32.2			
3.	Gene Washington	vs. NE (10/31/71), 5-160	32.0			
4.	Jerry Rice	at GB (11/4/90), 6-187	31.2			
5.	George Kittle	vs. Den. (12/9/18)	30.0			

MOST CONSECUTIVE GAMES WITH A RECEPTION					
<u>Player</u>	Game(s)	<u>Games</u>			
 Jerry Rice 	(12/9/85) to (12/23/00)	225*			
2. Terrell Owens	(10/20/96) to (12/21/03)	115			
3. Dwight Clark	(9/14/80 to (9/13/87)	105			
* NFL Record (str	eak extended to 274 in '04 as membe	er of Raiders)			

MOST RECEIVING TOUCHDOWNS, S	Season				
Player	TD				
1. Jerry Rice (1987)					
2. Jerry Rice (1989)					
3. Terrell Owens (2001)	16				
4. Jerry Rice (1995)	15				
Jerry Rice (1993)					
Jerry Rice (1986)					
7. Terrell Owens (1998)					
Jerry Rice (1991)					
9. (6 times) Last: Vernon Davis (2013)	13				
MOST RECEIVING YARDS, Seas	son				
<u>Player</u>	<u>Yards</u>				
1. Jerry Rice (1995)	1,848				
2. Jerry Rice (1986)	1,570				
3. Jerry Rice (1993)	1,503				
4. Jerry Rice (1990)	1,502				
5. Jerry Rice (1994)	1,499				
6. Jerry Rice (1989)					
7. Terrell Owens (2000)					
8. Terrell Owens (2001)					
9. George Kittle (2018)					
10. Dave Parks (1965)					
CONSECUTIVE GAMES WITH A TOUCHDOW	N RECEPTION				
<u>Player</u>	Games				
1. Jerry Rice (12/19/86 to 12/27/87)	13				
2. Terrell Owens (11/8/98 to 12/27/98)	8				
Jerry Rice (12/8/89 to 11/27/89)					
Dave Parks (11/7/65 to 9/11/66)					
BEST RECEIVING AVERAGE, Sea	son				
Player	<u>Son</u> Avg				
1. Freddie Solomon (1983)					
Gene Washington (1974)					
3. Gene Washington (1979)					
4. Jerry Rice (1988)					
5. Torrey Smith (2015)					
(min. 25 receptions)	20.1				
MOST 100-YARD RECEIVING GAME	S Sassan				
Player	<u>s, season</u> Games				
1. Jerry Rice (1995)					
, ,					
Jerry Rice (1990) Terrell Owens (2001)	1				
Dwight Clark (1982)					
Dwight Glark (1962)	0				
CONSECUTIVE 100-YARD RECEIVING GAMES					
<u>Player</u>	<u>Games</u>				
1. Jerry Rice (10/29/95 to 11/20/95)					
2. Jerry Rice (12/10/95 to 12/24/95)					
Jerry Rice (9/10/89 to 9/24/89)	3				
Jerry Rice (9/11/88 to 9/25/88)					
Jerry Rice (11/15/87 to 11/29/87)					
Dwight Clark (12/11/82 to 12/26/82)					
Dwight Clark (9/12/82 to 11/21/82)					
, , , , , , , , , , , , , , , , , , , ,					



ALL-TIME REGULAR SEASON SCRIMMAGE YARDS

	ALL-1	TIME LEADERS IN T	OTAL	YARDS FR	OM SCRII	MMAGE		
	Player	<u>Years</u>	<u>Gms</u>	Touches	<u>Yards</u>	Avg	Yds/Gm	TD
1.	Jerry Rice (WR)	1985-2000 (16)	238	1,365	19,872	14.6	83.5	186
2.	Frank Gore (RB)	2005-2014 (10)	148	2,784	13,956	5.0	94.3	75
3.	Roger Craig (RB)	1983-1990 (8)	121	2,194	11,506	5.2	95.1	66
4.	Terrell Owens (WR)	1996-2003 (8)	121	613	8,734	14.2	72.2	83
5.	Joe Perry (RB)	1950-1960, '63 (12)	131	1,660	8,624	5.2	65.8	57
6.	Ken Willard (RB)	1965-1973 (9)	125	1,855	8,086	4.4	64.7	61
7.	Garrison Hearst (RB)	1997–2003 (7)	73	1,363	7,139	5.2	97.8	33
8.	Hugh McElhenny (HB)	1952-1960 (9)	97	1,072	6,954	6.5	71.7	50
9.	Dwight Clark (WR)	1979–1987 (9)	134	512	6,800	13.3	50.7	48
10.	Gene Washington (WR)	1969–1977 (9)	124	376	6,663	17.7	53.7	59
11.	Billy Wilson (E)	1951-1960 (10)	100	407	5,902	14.5	59.0	49
12.	Vernon Davis (TE)	2006-2015 (10)	139	447	5,655	12.7	40.7	55
13.	John Taylor (WR)	1987-1995 (9)	121	353	5,629	15.9	46.5	43
14.	J.D. Smith (HB)	1956-1964 (9)	97	1,128	5,479	4.9	56.5	42
15.	Freddie Solomon (WR)	1978–1985 (8)	114	357	5,202	14.6	45.6	46
16.	Brent Jones (TE)	1987–1997 (11)	143	417	5,195	12.5	36.3	33
17.	Kevan Barlow (RB)	2001-2005 (5)	72	1,028	4,757	4.6	66.1	27
18.	Tom Rathman (RB)	1986-1993 (8)	115	810	4,392	5.4	38.2	34
19.	Michael Crabtree (WR)	2009-2014 (6)	79	350	4,345	12.4	55.0	26
20.	Ricky Watters (RB)	1992–1994 (3)	43	793	4,290	5.4	99.8	33

MO	ST TOTAL Y	ARDS FROM S	CRIMMAGE IN :	SINGLE SEAS	ON	
<u>Player</u>	<u>Year</u>	Touches	Yards	Avg	Yds/Gm	<u>TD</u>
Frank Gore	2006	373	2,180	5.8	136.3	9
Garrison Hearst	1998	349	2,105	6.0	131.6	9
Roger Craig	1985	306	2,066	6.8	129.1	15
Roger Craig	1988	386	2,036	5.3	(127.3)	10
Jerry Rice	1995	127	1,884	14.8	117.8	16
Charlie Garner	2000	326	1,789	5.5	111.8	10
Charlie Garner	1999	297	1,764	5.9	110.3	6
Jerry Rice	1986	96	1,642	17.1	102.6	16
Ricky Watters	1994	305	1,596	5.2	99.8	11
Jerry Rice	1994	119	1,592	13.4	99.5	15
Jerry Rice	1993	101	1,572	15.6	98.3	$\bigcirc 16$
Garrison Hearst	2001	293	1,553	5.3	97.1	5
Frank Gore	2007	313	1,538	4.9	102.5	6
Roger Craig	1989	320	1,527	4.8	95.4	7
Frank Gore	2009	281	1,526	5.4	109.0	13
	Player Frank Gore Garrison Hearst Roger Craig Roger Craig Jerry Rice Charlie Garner Charlie Garner Jerry Rice Ricky Watters Jerry Rice Jerry Rice Garrison Hearst Frank Gore Roger Craig	Player Year Frank Gore 2006 Garrison Hearst 1998 Roger Craig 1985 Roger Craig 1988 Jerry Rice 1995 Charlie Garner 2000 Charlie Garner 1999 Jerry Rice 1986 Ricky Watters 1994 Jerry Rice 1993 Garrison Hearst 2001 Frank Gore 2007 Roger Craig 1989	Player Year Touches Frank Gore 2006 373 Garrison Hearst 1998 349 Roger Craig 1985 306 Roger Craig 1988 386 Jerry Rice 1995 127 Charlie Garner 2000 326 Charlie Garner 1999 297 Jerry Rice 1986 96 Ricky Watters 1994 305 Jerry Rice 1994 119 Jerry Rice 1993 101 Garrison Hearst 2001 293 Frank Gore 2007 313 Roger Craig 1989 320	Player Year Touches Yards Frank Gore 2006 373 2,180 Garrison Hearst 1998 349 2,105 Roger Craig 1985 306 2,036 Roger Craig 1988 386 2,036 Jerry Rice 1995 127 1,884 Charlie Garner 2000 326 1,789 Charlie Garner 1999 297 1,764 Jerry Rice 1986 96 1,642 Ricky Watters 1994 305 1,596 Jerry Rice 1994 119 1,592 Jerry Rice 1993 101 1,572 Garrison Hearst 2001 293 1,553 Frank Gore 2007 313 1,538 Roger Craig 1989 320 1,527	Player Year Touches Yards Avg Frank Gore 2006 373 2,180 5.8 Garrison Hearst 1998 349 2,105 6.0 Roger Craig 1985 306 2,066 6.8 Roger Craig 1988 386 2,036 5.3 Jerry Rice 1995 127 1,884 14.8 Charlie Garner 2000 326 1,789 5.5 Charlie Garner 1999 297 1,764 5.9 Jerry Rice 1986 96 1,642 17.1 Ricky Watters 1994 305 1,596 5.2 Jerry Rice 1994 119 1,592 13.4 Jerry Rice 1993 101 1,572 15.6 Garrison Hearst 2001 293 1,553 5.3 Frank Gore 2007 313 1,538 4.9 Roger Craig 1989 320 1,527 4.8 <td>Frank Gore 2006 373 2,180 5.8 136.3 Garrison Hearst 1998 349 2,105 6.0 131.6 Roger Craig 1985 306 2,066 6.8 129.1 Roger Craig 1988 386 2,036 5.3 127.3 Jerry Rice 1995 127 1,884 14.8 117.8 Charlie Garner 2000 326 1,789 5.5 111.8 Charlie Garner 1999 297 1,764 5.9 110.3 Jerry Rice 1986 96 1,642 17.1 102.6 Ricky Watters 1994 305 1,596 5.2 99.8 Jerry Rice 1994 119 1,592 13.4 99.5 Jerry Rice 1993 101 1,572 15.6 98.3 Garrison Hearst 2001 293 1,553 5.3 97.1 Frank Gore 2007 313 1,538 4.9 10</td>	Frank Gore 2006 373 2,180 5.8 136.3 Garrison Hearst 1998 349 2,105 6.0 131.6 Roger Craig 1985 306 2,066 6.8 129.1 Roger Craig 1988 386 2,036 5.3 127.3 Jerry Rice 1995 127 1,884 14.8 117.8 Charlie Garner 2000 326 1,789 5.5 111.8 Charlie Garner 1999 297 1,764 5.9 110.3 Jerry Rice 1986 96 1,642 17.1 102.6 Ricky Watters 1994 305 1,596 5.2 99.8 Jerry Rice 1994 119 1,592 13.4 99.5 Jerry Rice 1993 101 1,572 15.6 98.3 Garrison Hearst 2001 293 1,553 5.3 97.1 Frank Gore 2007 313 1,538 4.9 10

	MOST TOUGHTS Cores	
	MOST TOUCHES, Career	uoboo
4	Player Tou Frank Gore	uches
1.		
2.	9	
3. 4.		
4. 5.	coc : city illinininininininininininininininininin	
5. 6.	,	1,300
7.		
8.		1,120
9.		1,072
9. 10.		
10.		
	BEST YARDS PER TOUCH, Care	<u>er</u>
	<u>Player</u>	Avg
1.	Jerry Rice	14.6
2.	Hugh McElhenny	6.5
3.		
4.	Ricky Watters	5.4
5.		
6.	Garrison Hearst	5.2
7.		5.2
8.	201111111111111111111111111111111111111	
9.		
10.		4.9
	(min. 750 touches)	
	MOST TOUCHES, Season	
		uches
1.		
2.		
3.		349
4.	· · · · · · · · · · · · · · · · · · ·	
5.	` '	
	BEST YARDS PER TOUCH, Season Player	
1.		Avg
2.		15.0
2. 3.	Jorny Dica (1902)	1/10
3. 4.	,	14.0
4. 5.		1/6
5.	(min. 100 touches)	14.0
	(IIIIII. 100 touches)	

(Led NFL)

Led Conference

TOP SINGLE-GAME SCRIMMAGE YARD TOTALS

MOST YARDS IN SINGLE GAME				MOST TOUCHES IN SINGLE GAME			
	<u>Player</u>	<u>Game</u>	Yards		<u>Player</u>	<u>Game</u>	Touches
1.	Jerry Rice	vs. Min. (12/18/95)	299	1.	Maurice Hicks	at Arz. (12/12/04)	39
2.	Terrell Owens	vs. Chi. (12/17/00)	288		Charlie Garner	at Dal. (9/24/00)	39
3.	John Taylor	at LA Rams (12/11/89)	286	3.	Delvin Williams	at StL (10/31/76)	35
4.	Delvin Williams	vs. Was. (11/7/76)	279	4.	Derek Loville	vs. Buf. (12/3/95)	34
5.	Jerry Rice	vs. LA Rams (12/9/85)	255	5.	Frank Gore	at Den. (12/31/06)	33
6.	Frank Gore	vs. Sea. (9/20/09)	246		Frank Gore	at Sea. (12/14/06)	33
7.	Frank Gore	vs. Sea. (11/19/06)	238		Kevan Barlow	at Phi. (12/21/03)	33
8.	Charlie Garner	at Dal. (9/24/00)	235		Garrison Hearst	vs. Sea. (12/1/02)	33
9.	Dave Parks	at Bal. (10/3/65)	231		J.D. Smith	at Bal. (10/7/62)	33
10.	Garrison Hearst	vs. NYJ (9/6/98)	225	10.	(4x) Last: Frank Gore	vs. Det. (12/27/09)	32
	Jerry Rice	at Atl. (10/14/90)	225				
	Bernie Casey	at Chi. (11/13/66)	225				



ALL-TIME REGULAR SEASON INTERCEPTIONS

		ALL-TIME IN	TERCEPTI	ON LEADE	RS			
	Player	<u>Years</u>	<u>Gms</u>	INT	Yards	Avg	Lg	TD
1.	Ronnie Lott	1981-1990 (10)	129	51	643	12.6	83t	5
2.	Jimmy Johnson	1961-1976 (16)	213	47	615	13.1	63	2
3.	Kermit Alexander	1963-1969 (7)	94	36	499	13.9	66t	1
4.	Merton Hanks	1991-1998 (8)	125	31	380	12.3	67t	2
5.	Dwight Hicks	1979–1985 (7)	96	30	586	19.5	72	3
6.	Lowell Wagner	1950–1953, '55 (5)	47	25	331	13.2	40	0
7.	Tony Parrish	2002-2006 (5)	66	22	504	22.9	60	1
	Don Griffin	1986–1993 (8)	114	22	49	2.2	23	0
	Rex Berry	1951–1956 (6)	66	22	404	18.4	44t	3
10.	Dave Baker	1959–1961 (3)	38	21	294	14.0	40	0
11.	Tim McDonald	1993–1999 (7)	111	20	325	16.3	73t	3
	Dick Moegle	1955–1959 (5)	47	20	232	11.6	40	1
13.	Zack Bronson	1997–2003 (7)	84	19	346	18.2	97t	2
14.	Eric Wright	1981-1990 (10)	110	18	256	14.2	60t	2
	Bruce Taylor	1970–1977 (8)	109	18	201	11.2	70	0
16.	Carlton Williamson	1981–1987 (7)	88	17	294	17.3	82	1
17.	Tim McKyer	1986–1989 (4)	51	16	62	3.9	21t	1
18.	Walt Harris	2006-2008 (3)	46	15	151	10.1	42	1
	Abe Woodson	1958–1964 (7)	89	15	159	10.6	61	0
20.	Dashon Goldson	2007-2012 (6)	81	14	152	10.9	39t	1
	Skip Vanderbundt	1969–1977 (9)	119	14	165	11.8	37t	2
	Frank Nunley	1967–1976 (10)	137	14	136	9.7	24	0
	Dave Wilcox	1964–1974 (11)	153	14	149	10.6	35	1

MOST INTERCEPTIONS IN SINGLE SEASON							
	<u>Player</u>	<u>Year</u>	<u>INT</u>	<u>Yards</u>	Avg	<u>Lg</u>	TD
1.	Ronnie Lott	1986	\bigcirc	134	13.4	57t	1
	Dave Baker	1960	10	96	9.6	28	0
3.	Tony Parrish	2003	9	202	22.4	49	0
	Dwight Hicks	1981	9	239	26.6	72	1
	Kermit Alexander	1968	9	155	17.2	66t	1
	Lowell Wagner	1951	9	115	12.8	40	0
7.	Walt Harris	2006	8	84	10.5	42	1
	Dick Moegle	1957	8	107	13.4	40	0
	Jim Cason	1951	8	147	18.4	65t	1
10.	Tony Parrish	2002	7	204	29.1	60	0
	Ahmed Plummer	2001	7	45	6.4	24	0
	Zack Bronson	2001	7	165	23.6	97t	\bigcirc
	Merton Hanks	1994	7	93	13.3	38	0
	Dave Waymer	1990	7	64	9.1	24	0
	Tim McKyer	1988	7	11	1.6	7	0
	Eric Wright	1983	$\overline{7}$	164	23.4	60t	\bigcirc
	Ronnie Lott	1981	7	117	16.7	41t	$\overline{3}$
	Rex Berry	1953	7	142	20.3	29	\bigcirc
Led	NFL Led Conference	e					

	MOST INT RETURN YARDS, Career
	<u>Player</u> <u>Yards</u>
1.	Ronnie Lott643
2.	Jimmy Johnson615
3.	Dwight Hicks586
4.	Tony Parrish504
5.	Kermit Alexander499
6.	Rex Berry404
7.	Merton Hanks380
8.	Zack Bronson346
9.	Lowell Wagner331
10.	Tim McDonald325
10.	Titii WcDollaid525
M	OST INTS RETURNED FOR TD, Career
	Player TD
1.	Ronnie Lott5
2.	
۷.	Rex Berry3
	Dwight Hicks3
	Tim McDonald3
	Deion Sanders3
6.	(11 Players) Last: Dontae Johnson2
٠,	MOST INT RETURN YARDS, Season
<u>.</u>	
	<u>Player</u> <u>Yards</u>
1.	Deion Sanders (1994)303
2.	Dwight Hicks (1981)239
3.	Tony Parrish (2002)204
4.	Tony Parrish (2004)202
5.	Zack Bronson (2001)165
MC	OST INTS RETURNED FOR TD, Season
	<u>Player</u> <u>TD</u>
1.	Deion Sanders (1994)3
	Ronnie Lott (1981)
3.	Zack Bronson (2001)2
	Tim McDonald (1995)2
	Ken Norton (1995)2
	Tom Holmoe (1986)2
	Dwight Hicks (1983)2
	Eric Wright (1983)
	Claim Vandarhundt (1070)
	Skip Vanderbundt (1972)2
	MOST INTS BY A NON-DB, Season
	Player INT
1	Jim Fahnhorst, LB (1986)4
1.	
	Keena Turner, LB (1984)4

TOP SINGLE-GAME INTERCEPTION TOTALS

MOST INTERCEPTIONS IN SINGLE GAME				MOST INTERCEPTION RETURN YARDS IN SINGLE GAME			
	<u>Player</u>	<u>Game</u>	INT		<u>Player</u>	<u>Game</u>	<u>Yards</u>
1.	Dave Baker	at LA Rams (12/4/60)	4	1.	Dwight Hicks	at Was. (10/4/81)	104
2.	Walt Harris	vs. 0ak. (10/8/06)	3	2.	Zack Bronson	at Chi. (10/28/01)	97
	Ronnie Heard	vs. Arz. (10/27/02)	3	3.	Merton Hanks	vs. NO (11/22/93)	94
	Rod Woodson	vs. NO (9/14/97)	3		Al Randolph	vs. Chi. (12/11/66)	94
	Eric Wright	at Min. (9/8/83)	3	5.	Deion Sanders	at Atl. (10/16/94)	93
	Tony Leonard	vs. Cin. (10/1/78)	3	6.	Deion Sanders	at SD (12/11/94)	90
	Dave Baker	at Dal. (11/20/60)	3		Kermit Alexander	at Pit. (11/24/68)	90
				8.	NaVorro Bowman	vs. Atl. (12/23/13)	89
	MOST INTS RETURNED FOR TD IN SINGLE GAME			9.	Tory Nixon	at GB (10/26/86)	88
	<u>Player</u>	<u>Game</u>	<u>INT</u>	10.	Patrick Willis	at Sea. (9/14/08)	86
1.	Ken Norton	at StL (10/22/95)	2		Eric Davis	vs. StL (11/26/95)	86
2	55 Players	73 Times	1				



ALL-TIME REGULAR SEASON SACKS

	ALL-TIM	E SACK LEADERS	
	Player	<u>Years</u>	Sacks
1.	Bryant Young (DT)	1994–2007 (14)	89.5
2.	Charles Haley (LB)	1986–1999 (7)	66.5
3.	Ahmad Brooks (LB)	2009–2016 (8)	51.5
4.	Dana Stubblefield (DT)	1993–2002 (7)	46.5
5.	Dwaine Board (DE)	1982–1988 (10)	45.0
6.	Aldon Smith (LB)	2011–2014 (4)	44.0
7.	Justin Smith (DT)	2008-2014 (7)	43.5
8.	Chris Doleman (DE)	1996–1998 (3)	38.0
9.	Andre Carter (DE)	2001–2005 (5)	32.0
10.	Jeff Stover (DE)	1982–1988 (7)	30.5
11.	Roy Barker (DE)	1996–1998 (3)	30.0
12.	Pierce Holt (DE)	1988–1992 (5)	29.5
13.	DeForest Buckner (DL)	2016-2019 (4)	28.5
14.	Larry Roberts (DE)	1986–1993 (8)	28.0
	Fred Dean (DE)	1981–1985 (5)	28.0
16.	Tim Harris (LB)	1991–1995 (4)	26.0
17.	Kevin Fagan (DE)	1987–1993 (7)	25.5
18.	Dennis Brown (DE)	1990–1996 (7)	24.5
19.	Arik Armsted (DL)	2015-2020 (6)	22.5
	Michael Carter (NT)	1984–1992 (9)	22.5

Note: Includes figures since 1982, when sacks first became an official	I statistic
-------------------------------------------------------------------------------	-------------

	MOST SACKS IN SINGLE SEASON						
	Player	<u>Year</u>	Sacks				
1.	Aldon Smith	2012	19.5				
2.	Fred Dean	1983	17.5				
3.	Tim Harris	1992	17.0				
4.	Charles Haley	1990	16.0				
5.	Chris Doleman	1998	15.0				
	Dana Stubblefield	1997	15.0				
7.	Aldon Smith	2011*	14.0				
8.	Dwaine Board	1983	13.0				
9.	Andre Carter	2002	12.5				
	Roy Barker	1996	12.5				
	Led Conference *Rookie Year						

	MUST SACKS IN SINGLE GAME						
	<u>Player</u>	<u>Game</u>	<u>Sacks</u>				
1.	Fred Dean	vs. NO (11/13/83)	6.0				
2.	Aldon Smith	vs. Chi. (11/19/12)	5.5				
3.	Roy Barker	at StL (10/25/98)	4.0				
	Chris Doleman	at NO (10/11/98)	4.0				
	Dana Stubblefield	at Phi. (11/10/97)	4.0				
	Pierce Holt	vs. NYG (11/27/89)	4.0				
	Dwaine Board	at LA Raiders (9/22/85)	4.0				

ALL-TIME REGULAR SEASON PUNTING

	ALL-TIME LEADING PUNTERS (BY AVERAGE)										
	<u>Player</u>	<u>Years</u>	Punts	Yards	<u>Avg</u>	Net	<u>Lg</u>	<u>In20</u>	Blk		
1.	Andy Lee	2004-2014 (11)	941	43,468	46.2	39.5	82	300	4		
2.	Mitch Wishnowsky	2019-2020 (2)	118	5,426	46.0	41.6	65	48	1		
3.	Tommy Davis	1959–1969 (11)	511	22,833	44.7	NA	82	NA	2		
4.	Bradley Pinion	2015–2018 (4)	334	14,599	43.7	39.9	65	112	1		
5.	Frankie Albert	1950–1952 (3)	139	5,830	41.9	NA	70	NA	1		
6.	Tommy Thompson	1995–1997 (3)	208	8,711	41.9	35.6	65	55	3		
7.	Tom Wittum	1973–1977 (5)	380	15,494	40.8	NA	68	NA	9		
8.	Jim Miller	1980–1982 (3)	214	8,686	40.6	31.7	80	36	1		
9.	Jason Baker	2001–2002 (2)	111	4,501	40.5	34.1	64	33	0		
10.	Max Runager	1984–1988 (5)	281	11,394	40.5	33.8	62	36	5		
	*minimum 100 punt	S									

	BEST PUNTING AVERAGE IN SINGLE SEASON										
	<u>Player</u>	<u>Year</u>	<u>Punts</u>	Yards	<u>Avg</u>	<u>Net</u>	Lg	<u>In20</u>	Blk		
1.	Andy Lee	2011	78	3,970	50.9	44.0	68	28	1		
2.	Andy Lee	2013	79	3,804	48.2	41.7	62	27	0		
3.	Andy Lee	2012	67	3,226	48.1	43.2	66	36	0		
4.	Andy Lee	2008	66	3,155	47.8	39.0	(82)	13	1		
5.	Andy Lee	2009	99	4,711	47.6	41.0	64	30	0		
6.	Andy Lee	2007	$\boxed{105}$	4,968	47.3	41.0	74	42	0		
7.	Mitch Wishnowsky	2020	66	3,093	46.9	41.6	60	25	1		
8.	Andy Lee	2014	72	3,369	46.8	39.6	71	28	1		
9.	Andy Lee	2010	91	4,203	46.2	38.2	64	34	0		
10.	Tommy Davis	1965	54	2,471	45.8	NA	65	NA	0		
_	_										

	MUST PUNTS IN SINGLE GAME							
	<u>Player</u>	<u>Game</u>	Punts					
1.	. Tom Wittum	vs. LA Rams (11/21/76)	11					
2	. Andy Lee	vs. Sea. (9/30/07)	10					
	Jim Miller	vs. Atl. (11/8/81)	10					
	Jim Miller	vs. LA Rams (10/25/81)	10					
	Mike Connell	at Atl. (11/5/78)	10					
	Mike Connell	vs. Cin. (10/1/78)	10					
	Tom Wittum	at Atl. (11/6/77)	10					
	Tom Wittum	vs. Atl. (10/23/76)	10					
	Tommy Davis	at Det. (10/6/63)	10					

BEST PUNT A	VG. IN SINGLE GAME	
<u>Player</u>	<u>Game</u>	Avg
 Andy Lee 	vs. Sea. (9/11/11)	59.6
2. Andy Lee	at Bal. (11/24/11)	57.6
3. Andy Lee	at Pit. (9/23/07)	57.2
Andy Lee	at StL (1/1/12)	56.8
5. Andy Lee	at NE (12/16/12)	56.6
6. Andy Lee	vs. Dal. (9/18/11)	55.3
7. Klaus Wilmsmeyer	vs. Det. (10/9/94)	55.0
8. Andy Lee	at StL (12/21/08)	54.8
*minimum 4 nunts	,	

	MOST PUNTS, Career
	Player Punts
1.	Andy Lee941
2.	Tommy Davis511
3.	Tom Wittum380
4.	Max Runager281
5.	Steve Spurrier230
	MOST PUNTS INSIDE 20, Career
	Player IN20
1.	Andy Lee300
2.	Bradley Pinion112
3.	Max Runager84
4.	Tommy Thompson55
5.	Barry Helton50
	*inside-the-20 became official stat in 1976
	MOST PUNTS, Season
	Player Punts
1.	Andy Lee (2005)
2.	Andy Lee (2007)
3.	Bradley Pinion (2016)100
4.	Andy Lee (2009)
5.	Andy Lee (2004)
	Mike Connell (1978)96
	MOST PUNTS INSIDE 20, Season
	Player IN20
1.	Andy Lee (2007)
2.	Andy Lee (2012)36
3.	Andy Lee (2010)34
4.	Bradley Pinion (2017)31
	Bradley Pinion (2015)31
6.	Andy Lee (2009)30
	Max Runager (1985)30
	*inside-the-20 became official stat in 1976



ALL-TIME REGULAR SEASON PUNT RETURNS

	ALL-TIME LEADERS IN PUNT RETURNS (BY AVERAGE)									
	<u>Player</u>	<u>Years</u>	PR	FC	Yards	<u>Avg</u>	<u>Lg</u>	TD		
1.	Manfred Moore	1974-1975 (2)	21	0	309	14.7	88t	1		
2.	Jim Cason	1950-1952, '54 (4)	24	NA	288	12.0	33	0		
3.	Ted Ginn Jr.	2010-2012 (3)	94	48	1,113	11.8	78t	2		
4.	Allen Rossum	2008-2009 (2)	27	8	307	11.4	45	0		
5.	Iheanyi Uwaezuoke	1996-1998 (3)	34	14	373	11.0	36	0		
6.	LaMichael James	2012-2014 (3)	23	12	251	10.9	40	0		
7.	Dana McLemore	1982-1987 (6)	142	38	1,531	10.8	93t	4		
8.	Jimmy Williams	2001-2004 (4)	55	18	576	10.5	89t	1		
9.	Dexter Carter	1990-1996 (7)	117	56	1,213	10.4	78t	2		
10.	John Taylor	1987-1995 (9)	149	55	1,517	10.2	95t	2		
	*minimum 20 return	c								

*minimum 20 returns

	BEST PUNT RETURN AVERAGE IN SINGLE SEASON									
	<u>Player</u>	<u>Year</u>	<u>PR</u>	FC	<u>Yards</u>	Avg	<u>Lg</u>	TD		
1.	Jimmy Williams	2002	20	8	336	16.8	89t	1		
2.	Hugh McElhenny	1952	20	NA	284	14.2	94t	1		
3.	Ted Ginn Jr.	2010	24	18	321	13.4	78t	1		
4.	Joe Arenas	1951	21	NA	272	13.0	51	0		
5.	John Taylor	1988	44	7	556	$) \qquad \boxed{12.6}$	95t	\bigcirc		
6.	Dana McLemore	1987	21	7	265	12.6	83t	1		
7.	Ted Ginn Jr.	2011	38	18	466	12.3	55t	1		
8.	Dexter Carter	1993	34	20	411	12.1	72t	1		
9.	Bruce Taylor	1970	43	10	516	12.0	76	0		
10.	John Taylor	1989	36	20	417	11.6	37	0		
*mir	minimum 20 returns									

Led Conference

TOP SINGLE-GAME PUNT RETURN PERFORMANCES

	MOST PUNT RETURN YARDS IN SINGLE GAME							
	<u>Player</u>	<u>Game</u>	Yards					
1.	Tony Leonard	vs. NO (10/17/76)	141					
2.	Bruce Taylor	at Hou. (11/15/70)	133					
3.	Dexter Carter	vs. Min. (10/3/93)	131					
4.	Dexter Carter	vs. Min. (12/18/95)	126					
5.	Dana McLemore	vs. LA Rams (1/2/83)	125					

MOST PUNT RETURNS IN SINGLE GAME

<u>Player Game</u> <u></u>	<u>Returns</u>
1. Tony Leonard vs. NO (10/17/76)	9
Ralph McGill at Atl. (10/29/72)	9
3. Michael Lewis vs. StL (11/18/07)	7
Dana McLemore at NO (11/25/84)	7
Tony Leonard at Atl. (11/6/77)	7
Tony Leonard vs. LA Rams (11/21/76)	7
Ralph McGill at Phi. (11/30/75)	7
Ralph McGill vs. Atl. (10/12/75)	7

BEST PUNT RETURN AVERAGE IN SINGLE GAME

	<u>Player</u>	<u>Game</u>	Avg
1.	Ted Ginn Jr.	at StL (12/26/10)	32.3
2.	Dexter Carter	vs. Min. (12/18/95)	31.5
3.	Dana McLemore	vs. LA Rams (1/2/83)	31.3
4.	Abe Woodson	at GB (10/21/62)	30.3
5.	John Taylor	vs. Was. (11/21/88)	28.3
6.	Chuck Levy	at Phi. (11/10/97)	27.3
7.	Dexter Carter	vs. Min. (10/3/93)	26.2
8.	Dana McLemore	at NYG (10/8/84)	25.8
9.	Bruce Taylor	vs. NYG (12/21/75)	25.7
10.	Freddie Solomon	vs. TB (10/26/80)	25.0
	*minimum of 3 punt returns		

	MOST PUNT RETURNS, Caree	<u>er</u>
	Player	PR
1.	John Taylor	149
2.	Dana McLemore	142
	Bruce Taylor	142
4.	Joe Arenas	
5.	Kermit Alexander	120
6.	Dexter Carter	117
7.	Freddie Solomon	106
8.	Ralph McGill	105
	Abe Woodson	105
10.	Hugh McElhenny	99
N	MOST PUNT RETURN YARDS, Ca	
	<u>Player</u>	<u>Yards</u>
1.	Dana McLemore	
2.	John Taylor	
3.	Bruce Taylor	
4.	Dexter Carter	
5.	Ted Ginn Jr	
6.	Ralph McGill	
7.	Abe Woodson	
8.	Freddie Solomon	
9.	Kermit Alexander	
10.	Joe Arenas	774
	MOCT DUNT DETUDN TD. O.	
	MOST PUNT RETURN TDs, Car	
4	Player Dana McLemore	<u>TD</u>
1.		
2.	Kermit Alexander	
	Dexter Carter	
	Ted Ginn Jr.	
	Freddie Solomon	
	John Taylor	
	Abe Woodson	
		2
	MOST PUNT RETURNS, Seaso	<u>on</u>
1	MOST PUNT RETURNS, Seaso Player	on PR
1.	MOST PUNT RETURNS, Seaso Player R.W. McQuarters (1998)	on PR 47
2.	MOST PUNT RETURNS, Seaso Player R.W. McQuarters (1998) Dana McLemore (1984)	on PR 47 45
	MOST PUNT RETURNS, Season Player R.W. McQuarters (1998)	PR474544
2.	MOST PUNT RETURNS, Season Player R.W. McQuarters (1998)	PR474544
 2. 3. 5. 	MOST PUNT RETURNS, Season Player R.W. McQuarters (1998)	PR47454443
2.	MOST PUNT RETURNS, Seaso Player R.W. McQuarters (1998)	PR4745444338
 2. 3. 5. 	MOST PUNT RETURNS, Seaso Player R.W. McQuarters (1998)	PR 47 45 44 44 43 38 38
 2. 3. 5. 	MOST PUNT RETURNS, Seaso Player R.W. McQuarters (1998)	PR47454443383838
 2. 3. 6. 	MOST PUNT RETURNS, Seaso Player R.W. McQuarters (1998)	PR 47 45 44 44 43 38 38 38 38
 2. 3. 5. 	MOST PUNT RETURNS, Seaso Player R.W. McQuarters (1998)	PR 47 45 44 44 43 38 38 38 38 38 36
 2. 3. 6. 	MOST PUNT RETURNS, Seaso Player R.W. McQuarters (1998)	PR 47 45 44 44 43 38 38 38 38 38 36
2. 3. 5. 6.	MOST PUNT RETURNS, Seaso Player R.W. McQuarters (1998)	PR 47 47 45 44 44 43 38 38 38 38 36 36

1. John Taylor (1988)2 Freddie Solomon (1980).....2



ALL-TIME REGULAR SEASON KICKOFF RETURNS

	ALL-TIME LEADERS IN KICKOFF RETURNS (BY AVERAGE)								
	<u>Player</u>	<u>Years</u>	KR	Yards	<u>Avg</u>	<u>Lg</u>	TD		
1.	Abe Woodson	1958-1964 (7)	166	4,873	29.4	105t	5		
2.	LaMichael James	2012-2014 (3)	26	738	28.4	62	0		
3.	Joe Arenas	1951-1957 (7)	139	3,798	27.3	96	1		
4.	Allen Rossum	2008-2009 (2)	54	1,411	26.1	104t	1		
5.	Lenny Lyles	1959-1960 (2)	42	1,091	26.0	97t	1		
6.	Vic Washington	1971-1973 (3)	84	2,178	25.9	98t	1		
7.	Bruce Ellington	2014-2016 (3)	50	1,279	25.6	40	0		
8.	Mike Holmes	1974-1975 (2)	27	671	24.9	57	0		
9.	J.D. Smith	1956-1964 (9)	36	882	24.5	39	0		
10.	Amos Lawrence	1981-1982 (2)	26	627	24.1	92t	1		
	*minimum 25 returi	าร							

	BEST KICKOFF RETURN AVERAGE IN SINGLE SEASON						
	<u>Player</u>	<u>Year</u>	<u>KR</u>	<u>Yards</u>	Avg	<u>Lg</u>	<u>TD</u>
1.	Joe Arenas	1953	16	551	34.4	82	0
2.	Abe Woodson	1963	29	935	32.2	(103t)	\bigcirc 3
3.	Abe Woodson	1962	\bigcirc 37 \bigcirc	1,157	31.3	79	0
4.	Lenny Lyles	1960	17	526	30.9	97t	\bigcirc
5.	Joe Arenas	1956	27	801	29.7	96	\bigcirc 1
6.	Abe Woodson	1960	17	498	29.3	64	0
7.	Abe Woodson	1961	27	782	29.0	98t	\bigcirc
8.	Vic Washington	1972	27	771	28.6	98t	\bigcirc
9.	Ted Ginn Jr.	2011	29	800	27.6	102t	\bigcirc
10.	Abe Woodson	1964	32	880	27.5	70	0
	*minimum 1.25 ret/game						

(Led NFL)

Led Conference

TOP SINGLE-GAME KICKOFF RETURN PERFORMANCES

	MOST KICKOFF RETURN YARDS IN SINGLE GAME					
	<u>Player</u>	<u>Game</u>	Yards			
1.	Abe Woodson	vs. Det. (11/11/62)	210			
2.	Abe Woodson	at Det. (9/23/62)	205			
3.	Lenny Lyles	vs. Bal. (12/18/60)	202			
4.	Maurice Hicks	vs. SD (10/15/06)	195			
5.	Allen Rossum	vs. Phi. (10/12/08)	194			

	INIUST RICKUFF RETURNS IN SINGLE GAINE					
	<u>Player</u>	<u>Game</u>	<u>Returns</u>			
1.	Maurice Hicks	vs. SD (10/15/06)	9			
	Allen Rossum	vs. Phi. (10/12/08)	9			
3.	Maurice Hicks	at Was. (1023/05)	8			
4.	(15 times) Last: Ted Ginn Jr.	at SD (12/16/10)	7			

	BEST KICKOFF RETURN AVERAGE IN SINGLE GAME				
	<u>Player</u>	Game	Avg		
1.	Lenny Lyles	vs. Bal. (12/18/60)	67.3		
2.	Doug Cunningham	vs. NO (10/22/67)	53.0		
3.	Abe Woodson	vs. Min. (9/29/63)	51.0		
4.	Allen Rossum	vs. Arz. (11/10/08)	46.5		
5.	Amos Lawrence	vs. LA Rams (11/22/81)	46.0		
	Abe Woodson	vs. NYG (11/17/63)	46.0		
	*minimum of 3 kickoff returns				

	MOST KICKOFF RETURNS FO	OR TOUCHDOWN IN SI	NGLE GAME
	<u>Player</u>	<u>Game</u>	<u>TD</u>
1.	(22 times) Last: Richie James	vs. Sea. (12/16/18)	1

		MOST KICKOFF RETURNS, Career
		<u>Player</u> <u>KR</u>
	1.	Dexter Carter217
	2.	Maurice Hicks185
	3.	Abe Woodson166
	4.	Joe Arenas
	5.	Kermit Alexander137
	6.	Ted Ginn Jr87
	7.	Vic Washington84
	8.	Carl Monroe
	9.	James Owens
	10.	Paul Hofer 68
	10.	Doug Cunningham
		Doug Cullilligham00
	MC	OST KICKOFF RETURN YARDS, Career
		<u>Player</u> <u>Yards</u>
	1.	Abe Woodson4,873
1	2.	Dexter Carter4,707
	3.	Maurice Hicks4,242
'	4.	Joe Arenas3,798
)	5.	Kermit Alexander3,271
	6.	Vic Washington2,178
)	7.	Ted Ginn Jr2,045
)	8.	James Owens1,728
)	9.	Carl Monroe
	10.	Doug Cunningham1,613
	N.	INST KICKNEE RETURN The Carpor
	<u>N</u>	OST KICKOFF RETURN TDs, Career
		<u>Player</u> <u>TD</u>
	1.	Player TD Abe Woodson5
		Player TD Abe Woodson .5 Dexter Carter .2
	1.	Player TD Abe Woodson .5 Dexter Carter .2 James Owens .2
	1. 2.	Player TD Abe Woodson .5 Dexter Carter .2 James Owens .2 Dave Williams .2
	1.	Player TD Abe Woodson .5 Dexter Carter .2 James Owens .2
	1. 2. 5.	Player TD Abe Woodson 5 Dexter Carter 2 James Owens 2 Dave Williams 2 (11 times) Last: Richie James 1 MOST KICKOFF RETURNS, Season
	1. 2. 5.	Player TD Abe Woodson .5 Dexter Carter .2 James Owens .2 Dave Williams .2 (11 times) Last: Richie James .1 MOST KICKOFF RETURNS, Season Player KR
	1. 2. 5.	Player TD Abe Woodson .5 Dexter Carter .2 James Owens .2 Dave Williams .2 (11 times) Last: Richie James .1 MOST KICKOFF RETURNS, Season Player KR Maurice Hicks (2007) .63
	1. 2. 5.	Player TD Abe Woodson .5 Dexter Carter .2 James Owens .2 Dave Williams .2 (11 times) Last: Richie James .1 MOST KICKOFF RETURNS, Season Player KR Maurice Hicks (2007) .63 Maurice Hicks (2006) .57
	1. 2. 5.	Player TD Abe Woodson .5 Dexter Carter .2 James Owens .2 Dave Williams .2 (11 times) Last: Richie James .1 MOST KICKOFF RETURNS, Season Player KR Maurice Hicks (2007) .63 Maurice Hicks (2006) .57 Vinny Sutherland (2001) .50
	1. 2. 5.	Player TD Abe Woodson .5 Dexter Carter .2 James Owens .2 Dave Williams .2 (11 times) Last: Richie James .1 MOST KICKOFF RETURNS, Season Player KR Maurice Hicks (2007) .63 Maurice Hicks (2006) .57 Vinny Sutherland (2001) .50 Dexter Carter (1994) .48
	1. 2. 5. 1. 2. 3.	Player TD Abe Woodson .5 Dexter Carter .2 James Owens .2 Dave Williams .2 (11 times) Last: Richie James .1 MOST KICKOFF RETURNS, Season Player KR Maurice Hicks (2007) .63 Maurice Hicks (2006) .57 Vinny Sutherland (2001) .50 Dexter Carter (1994) .48 Ted Ginn Jr. (2010) .47
	1. 2. 5. 1. 2. 3. 4. 5.	Player TD Abe Woodson .5 Dexter Carter .2 James Owens .2 Dave Williams .2 (11 times) Last: Richie James .1 MOST KICKOFF RETURNS, Season Player KR Maurice Hicks (2007) .63 Maurice Hicks (2006) .57 Vinny Sutherland (2001) .50 Dexter Carter (1994) .48 Ted Ginn Jr. (2010) .47 Allen Rossum (2008) .47
	1. 2. 5.	Player TD Abe Woodson .5 Dexter Carter .2 James Owens .2 Dave Williams .2 (11 times) Last: Richie James .1 MOST KICKOFF RETURNS, Season Player KR Maurice Hicks (2007) .63 Maurice Hicks (2006) .57 Vinny Sutherland (2001) .50 Dexter Carter (1994) .48 Ted Ginn Jr. (2010) .47 Allen Rossum (2008) .47 Dexter Carter (1996) .41
	1. 2. 5. 1. 2. 3. 4. 5.	Player TD Abe Woodson .5 Dexter Carter .2 James Owens .2 Dave Williams .2 (11 times) Last: Richie James .1 MOST KICKOFF RETURNS, Season Player KR Maurice Hicks (2007) .63 Maurice Hicks (2006) .57 Vinny Sutherland (2001) .50 Dexter Carter (1994) .48 Ted Ginn Jr. (2010) .47 Allen Rossum (2008) .47 Dexter Carter (1996) .41 Dexter Carter (1990) .41
	1. 2. 5. 1. 2. 3. 4. 5.	Player TD Abe Woodson .5 Dexter Carter .2 James Owens .2 Dave Williams .2 (11 times) Last: Richie James .1 MOST KICKOFF RETURNS, Season Player KR Maurice Hicks (2007) .63 Maurice Hicks (2006) .57 Vinny Sutherland (2001) .50 Dexter Carter (1994) .48 Ted Ginn Jr. (2010) .47 Allen Rossum (2008) .47 Dexter Carter (1996) .41
	1. 2. 5. 1. 2. 3. 4. 5. 7.	Player TD Abe Woodson 5 Dexter Carter 2 James Owens 2 Dave Williams 2 (11 times) Last: Richie James 1 MOST KICKOFF RETURNS, Season Player KR Maurice Hicks (2007) 63 Maurice Hicks (2006) 57 Vinny Sutherland (2001) 50 Dexter Carter (1994) 48 Ted Ginn Jr. (2010) 47 Allen Rossum (2008) 47 Dexter Carter (1996) 41 Dexter Carter (1990) 41 James Owens (1979) 41
	1. 2. 5. 1. 2. 3. 4. 5. 7.	Player
	1. 2. 5. 1. 2. 3. 4. 5. 7.	Player
	1. 2. 5. 1. 2. 3. 4. 5. 7.	Player



49ERS LONGEST PLAYS

	LONGEST RUNS FROM SCRIMMAGE	
96t	Garrison Hearst vs. NYJ	9/6/98
90t	Colin Kaepernick vs. SD	12/20/14
89t	Hugh McElhenny at Dal. Texans	
86t 83t	Hugh McElhenny at GB	
82t	Hugh McElhenny vs. Dal. Texans	
80	Wilbur Jackson vs. NO	
80t	Raheem Mostert at NYJ	9/20/20
80t	Frank Gore vs. Sea	
80t	Delvin Williams vs. Was	
80t 79t	J.D. Smith vs. GB Frank Gore vs. Sea	
79t 78t	Kevan Barlow vs. Pit.	
78t	Joe Perry vs. Dal. Texans	
78t	Joe Perry vs. GB	
	LONGEST RUNS FROM SCRIMMAGE BY QUARTE	
90t	Colin Kaepernick vs. SD	
50t	Colin Kaepernick vs. Mia	
50	Colin Kaepernick at StL	12/2/12
49t	Steve Young vs. Min	
45	Y.A. Tittle at Bal. Colts	
44t	Blaine Gabbert at Chi	
42	Frankie Albert at GB	11/26/50
071	LONGEST PASSES	11/0/01
97t		11/3/91
96t 95t	Joe Montana to Jerry Rice at SD Joe Montana to John Taylor at LA Rams	12/11/88
93t	Steve DeBerg to Freddie Solomon vs. Atl	
92t	Joe Montana to John Taylor at LA Rams	
89t	Tim Rattay to Brandon Lloyd vs. Dal	9/25/05
85t	Nick Mullens to George Kittle vs. Den	12/9/18
85t	Jim Plunkett to Delvin Williams vs. Was	
83t	John Brodie to Dave Parks at LA Rams	
83t 82t	C.J. Beathard to Marquise Goodwin vs. NYG	
82	Steve Young to Terry Kirby at Atl	
81t	Steve Young to Garrison Hearst vs. NO	11/22/98
81t	•	11/12/95
81t	Steve Spurrier to Ted Kwalick vs. NO	10/22/72
80t	(8x) Last time: C. Kaepernick to Brandon Lloyd at StL	10/13/14
	LONGEST PUNTS	
86	Larry Barnes vs. Chi	
82	Andy Lee vs. NE	
82	Tommy Davis vs. Min	
81 81	Andy Lee at TB Tommy Davis at StL Cardinals	
80	Jim Miller at Den.	
79	Tommy Davis at Chi.	
76	Larry Barnes vs. Bal	
75	Verl Lillywhite vs. Cle	
74	Andy Lee vs. Bal.	
74	Tommy Davis vs. Chi	
72	Jon Kilgore vs. Chi.	12/6/69
2=	LONGEST PUNT RETURNS	2 4 10 4 10 0
95t	John Taylor vs. Was	11/21/88
	Hugh McElhenny at Chi	
	Jimmy Williams vs. Sea	
	Manfred Moore vs. Atl.	
	Abe Woodson at GB	
83t	Dana McLemore vs. Chi	12/14/87
	Abe Woodson vs. Det	
	Dana McLemore at NYG	
	Ted Ginn Jr. at StL	
181	DEVICE POLICE AS INIII	12/18/95

	LONGEST KICKOFF RETURNS	
105t	Abe Woodson at LA Rams	11/9/50
103t 104t	Allen Rossum at Arz	11/11/08
103t	Abe Woodson vs. Min.	
102t	Ted Ginn Jr. vs. Sea	
101t	Terry Kirby vs. Car	
101t	James Owens at Det	
99t	Abe Woodson at NYG	11/17/63
98t	Dexter Carter vs. NO	12/1/91
98t	Vic Washington at Atl	10/29/72
98t 97t	Abe Woodson at DetRichie James vs. Sea	10/1/61
97t 97t	Vic Washington vs. Dal.	12/10/10
97t 97t	Lenny Lyles vs. Bal	12/23/72
96t	Dexter Carter at Was.	11/6/94
	LONGEST INTERCEPTION RETURNS	
97t	Zack Bronson at Chi.	10/28/01
94t	Alvin Randolph vs. Chi	
93t	Deion Sanders at Atl	10/16/94
90t	Deion Sanders at SD	12/11/94
89t	NaVorro Bowman vs. Atl	12/23/13
88t	Tory Nixon at GB	10/26/86
86t	Patrick Willis at Sea.	
86t	Eric Davis vs. StL	
83t	Ronnie Lott at KCCarlton Williamson vs. Sea.	12/26/82
82 77t	Tom Holmoe vs. StL Cardinals	11/25/85
74t	Deion Sanders vs. NO	
73	Eric Reid at Sea.	12/14/14
	LONGEST FUMBLE RETURNS	
99t	Don Griffin vs. Chi.	12/23/91
96t	Lee Woodall vs. Buf	12/3/95
80t	Dwaine Carpenter at Chi.	10/31/04
80t	Dwight Hicks at Was.	10/4/81
78t	Derrick Johnson at Arz. (Mexico City)	10/2/05
75t	Clark Miller at Det	11/14/65
73t	Skip Vanderbundt at Dal	11/23/72
71t	Darnell Walker at Min	10/24/99
71 66t	Gerard Williams vs. NO Windlan Hall vs. Phi	12/2/72
65t	Keena Turner at Was.	
63t	Tommy Hart at StL Cardinals	10/24/71
	LONGEST FIELD GOALS	
63	David Akers at GB	9/9/12
56	Phil Dawson at Arz	
56	Joe Nedney at StL	
56	Mike Cofer at Atl	10/14/90
55	Phil Dawson vs. KC	
55	Phil Dawson at NO	
55	David Akers at Det.	10/16/11
55	David Akers vs. Dal.	
54 54	Phil Dawson at StL David Akers at Sea	
54 54	Steve Mike–Mayer at LA Rams	
54	Bruce Gossett vs. NO	10/21/73
53	(10x) Last time: Robbie Gould vs. NYG	11/12/18
	LONGEST RETURNS OF FIELD GOAL ATTEN	MPT
92t	Bruce Taylor at NO	
74t	Nate Clements at NYG	10/19/08
62t	Johnny Jackson at Dal.	
58t	Bruce Taylor at NO	9/26/71
41t	Donald Strickland vs. Phi	10/12/08
38	Kermit Alexander vs. Phi	11/20/66
30	Kermit Alexander at Phi	9/20/64



× FAITHFU THE BAY

NFL RECORDS BY 49ERS

Most Consecutive Seasons Leading NFL in Passer Rating

4 Steve Young (1991–94)

Highest Single-Game Completion Percentage (min. 15 atts.)

94.7 Alex Smith at Arz. (10/29/12)

Most Seasons Leading League in Passing Touchdowns

4 Steve Young (1992–94, '98); tied with Johnny Unitas (1957–60), Len Dawson (1962–63, 1965–66), Brett Favre (1995–97, 2003), Drew Brees (2008–09, 2011–12), Peyton Manning (2000, '04, '06, '13)

Most Receiving Touchdowns in a Game

5 Jerry Rice at Atl. (10/14/90); tied with Chi. Bob Shaw vs. Bal. (10/2/50) and SD Kellen Winslow vs. Oak. (11/22/81)

Most Interceptions in a Game

4 Dave Baker vs. LA Rams (12/4/60); tied with 12 others

Most Interceptions Returned for a Touchdown in a Game

2 Ken Norton vs. StL (10/22/95); tied with 26 others

Most Seasons Leading League in Kickoff Return Avg.

3 Abe Woodson (1959, 1962–63)

Most Points in a Season, No Touchdowns, Single Season

166 David Akers (2011)

Most Field Goals Attempted in a Season

52 David Akers (2011)

Most Field Goals Made in a Season

44 David Akers (2011)

Most Receiving Yards by a Tight End in a Season

1,377 George Kittle (2018)

49ERS NFL LEADERS

RUSHING CHAMPIONS (Yards)			
1953	Joe Perry	1,018	
1954	Joe Perry	1,049	
	PASSING CHAMPIONS (Passo	er Rating)	
1970	John Brodie	93.9	
1987	Joe Montana	102.1	
1989	Joe Montana		
1991	Steve Young		
1992	Steve Young		
1993	Steve Young		
1994	Steve Young		
1996	Steve Young		
1997	Steve Young		
	RECEIVING CHAMPIONS (Re	ceptions)	
1954	Billy Wilson	60	
1956	Billy Wilson	60	
1957	Billy Wilson	52	
1965	Dave Parks	80	
1968	Clifton McNeil	71	
1982	Dwight Clark	60	
1985	Roger Craig	92	
1990	Jerry Rice	100	
1996	Jerry Rice	108	

49ERS NFL LEADERS

	RECEIVING CHAMPIONS (Touchdowns)
1953	Billy Wilson
1972	Gene Washington
1986	Jerry Rice
1987	Jerry Rice22
1989	Jerry Rice
1990	Jerry Rice
1991	Jerry Rice
1993	Jerry Rice16
1994	Jerry Rice
2001	Terrell Owens
2002	Terrell Owens
2009	Vernon Davis #
2000	RECEIVING CHAMPIONS (Yards)
4070	
1970	Gene Washington
1986	Jerry Rice
1989	Jerry Rice
1990	Jerry Rice
1993	Jerry Rice
1994	Jerry Rice
1995	Jerry Rice
2018	George Kittle (TE)1,377
	PUNTING CHAMPIONS (Average)
1962	Tommy Davis45.6
2011	Andy Lee50.9
	-
	SCORING
1052	SCORING Cordia Soltau 04
1952	Gordie Soltau
1953	Gordie Soltau 94 Gordie Soltau 114
1953 1984	Gordie Soltau 94 Gordie Soltau 114 Ray Wersching 131
1953 1984 1987	Gordie Soltau 94 Gordie Soltau 114 Ray Wersching 131 Jerry Rice 138
1953 1984 1987 1989	Gordie Soltau 94 Gordie Soltau 114 Ray Wersching 131 Jerry Rice 138 Mike Cofer 136
1953 1984 1987	Gordie Soltau 94 Gordie Soltau 114 Ray Wersching 131 Jerry Rice 138 Mike Cofer 136 David Akers 166*
1953 1984 1987 1989 2011	Gordie Soltau 94 Gordie Soltau 114 Ray Wersching 131 Jerry Rice 138 Mike Cofer 136 David Akers 166* KICKOFF RETURNS (Average)
1953 1984 1987 1989 2011	Gordie Soltau 94 Gordie Soltau 114 Ray Wersching 131 Jerry Rice 138 Mike Cofer 136 David Akers 166* KICKOFF RETURNS (Average) Joe Arenas 34.4
1953 1984 1987 1989 2011 1953 1959	Gordie Soltau 94 Gordie Soltau 114 Ray Wersching 131 Jerry Rice 138 Mike Cofer 136 David Akers 166* KICKOFF RETURNS (Average) Joe Arenas 34.4 Abe Woodson 29.4
1953 1984 1987 1989 2011 1953 1959 1962	Gordie Soltau 94 Gordie Soltau 114 Ray Wersching 131 Jerry Rice 138 Mike Cofer 136 David Akers 166* KICKOFF RETURNS (Average) Joe Arenas 34.4 Abe Woodson 29.4 Abe Woodson 31.3
1953 1984 1987 1989 2011 1953 1959	Gordie Soltau 94 Gordie Soltau 114 Ray Wersching 131 Jerry Rice 138 Mike Cofer 136 David Akers 166* KICKOFF RETURNS (Average) Joe Arenas 34.4 Abe Woodson 29.4 Abe Woodson 31.3 Abe Woodson 32.2
1953 1984 1987 1989 2011 1953 1959 1962	Gordie Soltau 94 Gordie Soltau 114 Ray Wersching 131 Jerry Rice 138 Mike Cofer 136 David Akers 166* KICKOFF RETURNS (Average) Joe Arenas 34.4 Abe Woodson 29.4 Abe Woodson 31.3
1953 1984 1987 1989 2011 1953 1959 1962	Gordie Soltau 94 Gordie Soltau 114 Ray Wersching 131 Jerry Rice 138 Mike Cofer 136 David Akers 166* KICKOFF RETURNS (Average) Joe Arenas 34.4 Abe Woodson 29.4 Abe Woodson 31.3 Abe Woodson 32.2 FIELD GOALS MADE
1953 1984 1987 1989 2011 1953 1959 1962 1963	Gordie Soltau 94 Gordie Soltau 114 Ray Wersching 131 Jerry Rice 138 Mike Cofer 136 David Akers 166* KICKOFF RETURNS (Average) Joe Arenas 34.4 Abe Woodson 29.4 Abe Woodson 31.3 Abe Woodson 32.2 FIELD GOALS MADE Tommy Davis 19
1953 1984 1987 1989 2011 1953 1959 1962 1963	Gordie Soltau 94 Gordie Soltau 114 Ray Wersching 131 Jerry Rice 138 Mike Cofer 136 David Akers 166* KICKOFF RETURNS (Average) Joe Arenas 34.4 Abe Woodson 29.4 Abe Woodson 31.3 Abe Woodson 32.2 FIELD GOALS MADE
1953 1984 1987 1989 2011 1953 1959 1962 1963	Gordie Soltau 94 Gordie Soltau 114 Ray Wersching 131 Jerry Rice 138 Mike Cofer 136 David Akers 166* KICKOFF RETURNS (Average) Joe Arenas 34.4 Abe Woodson 29.4 Abe Woodson 31.3 Abe Woodson 32.2 FIELD GOALS MADE Tommy Davis 19 David Akers 44* Robbie Gould 39
1953 1984 1987 1989 2011 1953 1959 1962 1963 1960 2011 2017	Gordie Soltau 94 Gordie Soltau 114 Ray Wersching 131 Jerry Rice 138 Mike Cofer 136 David Akers 166* KICKOFF RETURNS (Average) Joe Arenas 34.4 Abe Woodson 29.4 Abe Woodson 31.3 Abe Woodson 32.2 FIELD GOALS MADE Tommy Davis 19 David Akers 44* Robbie Gould 39 PUNT RETURNS (Yards)
1953 1984 1987 1989 2011 1953 1959 1962 1963 2011 2017	Gordie Soltau 94 Gordie Soltau 114 Ray Wersching 131 Jerry Rice 138 Mike Cofer 136 David Akers 166* KICKOFF RETURNS (Average) Joe Arenas 34.4 Abe Woodson 29.4 Abe Woodson 31.3 Abe Woodson 32.2 FIELD GOALS MADE Tommy Davis 19 David Akers 44* Robbie Gould 39 PUNT RETURNS (Yards) Abe Woodson 174
1953 1984 1987 1989 2011 1953 1959 1962 1963 1960 2011 2017	Gordie Soltau 94 Gordie Soltau 114 Ray Wersching 131 Jerry Rice 138 Mike Cofer 136 David Akers 166* KICKOFF RETURNS (Average) Joe Arenas 34.4 Abe Woodson 29.4 Abe Woodson 31.3 Abe Woodson 32.2 FIELD GOALS MADE Tommy Davis 19 David Akers 44* Robbie Gould 39 PUNT RETURNS (Yards) Abe Woodson 174 John Taylor 556
1953 1984 1987 1989 2011 1953 1959 1962 1963 2011 2017	Gordie Soltau 94 Gordie Soltau 114 Ray Wersching 131 Jerry Rice 138 Mike Cofer 136 David Akers 166* KICKOFF RETURNS (Average) Joe Arenas 34.4 Abe Woodson 29.4 Abe Woodson 31.3 Abe Woodson 32.2 FIELD GOALS MADE Tommy Davis 19 David Akers 44* Robbie Gould 39 PUNT RETURNS (Yards) Abe Woodson 174
1953 1984 1987 1989 2011 1953 1959 1962 1963 2011 2017	Gordie Soltau 94 Gordie Soltau 114 Ray Wersching 131 Jerry Rice 138 Mike Cofer 136 David Akers 166* KICKOFF RETURNS (Average) Joe Arenas 34.4 Abe Woodson 29.4 Abe Woodson 31.3 Abe Woodson 32.2 FIELD GOALS MADE Tommy Davis 19 David Akers 44* Robbie Gould 39 PUNT RETURNS (Yards) Abe Woodson 174 John Taylor 556
1953 1984 1987 1989 2011 1953 1959 1962 1963 1960 2011 2017	Gordie Soltau 94 Gordie Soltau 114 Ray Wersching 131 Jerry Rice 138 Mike Cofer 136 David Akers 166* KICKOFF RETURNS (Average) Joe Arenas 34.4 Abe Woodson 29.4 Abe Woodson 31.3 Abe Woodson 32.2 FIELD GOALS MADE Tommy Davis 19 David Akers 44* Robbie Gould 39 PUNT RETURNS (Yards) Abe Woodson 174 John Taylor 556 INTERCEPTIONS
1953 1984 1987 1989 2011 1953 1959 1962 1963 2011 2017 1960 1988	Gordie Soltau 94 Gordie Soltau 114 Ray Wersching 131 Jerry Rice 138 Mike Cofer 136 David Akers 166* KICKOFF RETURNS (Average) Joe Arenas 34.4 Abe Woodson 29.4 Abe Woodson 31.3 Abe Woodson 32.2 FIELD GOALS MADE Tommy Davis 19 David Akers 44* Robbie Gould 39 PUNT RETURNS (Yards) Abe Woodson 174 John Taylor 556 INTERCEPTIONS Dave Baker 10

*NFL Record #Shared NFL Lead



ROOKIE SEASON RECORDS

<u> </u>		77.0	7. 7. 7. 7
		RUSHING ATTEMPTS	
No 1. 2. 3. 4. 5. 6. 7. 8. 9.	Att 191 189 174 171 129 127 125 109 105 98	Player Vic Washington Ken Willard Wilbur Jackson Earl Cooper John H. Johnson Frank Gore Kevan Barlow Don Lisbon Matt Breida Hugh McElhenny	Year 1971 1965 1974 1980 1954 2005 2001 1963 2017 1952
		RUSHING YARDS	
No 1. 2. 3. 4. 5. 6. 7. 8. 9.	Yds 811 778 725 720 705 684 681 608 512 509	Player Vic Washington Ken Willard Roger Craig Earl Cooper Wilbur Jackson Hugh McElhenny John H. Johnson Frank Gore Kevan Barlow Billy Kilmer	Year 1971 1965 1983 1980 1974 1952 1954 2005 2001 1961
	F	RUSHING TOUCHDOWNS	
No 1. 2. 3. 4. 6. 8. 10.	10 9 8 6 6 5 5 4 4 3 3 3 3 3 3 3 3 3	Player Billy Kilmer John H. Johnson Roger Craig Hugh McElhenny William Floyd Ken Willard Dicky Moegle Carlos Hyde Kevan Barlow Deebo Samuel (WR) C.J. Beathard (QB) Frank Gore Earl Cooper Delvin Williams Vic Washington J.D. Smith	Year 1961 1954 1983 1952 1994 1965 1955 2014 2001 2019 2017 2005 1980 1974 1971
		RECEPTIONS	
No 1. 2. 3. 4. 5. 6. 8.	83 60 57 51 49 48 48 43 43	Player Earl Cooper (RB) Brandon Aiyuk Deebo Samuel Gene Washington Jerry Rice Michael Crabtree Roger Craig (RB) George Kittle (TE) Trent Taylor Eric Johnson (TE)	Year 1980 2020 2019 1969 1985 2009 1983 2017 2017 2001
		RECEIVING YARDS	
No 1. 2. 3. 4. 5. 6. 7. 8. 9.	Yds 927 802 748 711 703 625 567 520 517	Player Jerry Rice Deebo Samuel Brandon Aiyuk Gene Washington Dave Parks Michael Crabtree Earl Cooper (RB) Terrell Owens J.J. Stokes George Kittle (TE)	Year 1985 2019 2020 1969 1964 2009 1980 1996 1995 2017

	<u> </u>	<u> </u>	17/12
	RE	CEIVING TOUCHDOW	NS
No 1. 2.	TD 8 5 5 5 4 4 4 4 4	Player Dave Parks Brandon Aiyuk Dante Pettis Jimmy Thomas R.C. Owens Terrell Owens J.J. Stokes Roger Craig Earl Cooper Vic Washington Ken Willard	Year 1964 2020 2018 1969 1957 1996 1995 1983 1980 1971
	4	Carroll Hardy	1955
		PASSES ATTEMPTED	
No 1. 2. 3. 4. 5. 6. 8. 9.	Att 224 184 165 78 53 52 51 50 48 34	Player C.J. Beathard Tom Owen Alex Smith Earl Morrall George Mira Jim Druckenmiller Dennis Morrison Steve Spurrier Scott Bull Billy Kilmer	Year 2017 1974 2005 1956 1964 1997 1974 1967 1976
		PASSES COMPLETED	
No 1. 2. 3. 4. 5. 7.	Comp 123 88 84 38 23 23 21 21 21 21	Player C.J. Beathard Tom Owen Alex Smith Earl Morrall Steve Spurrier George Mira Jim Druckenmiller Scott Bull Dennis Morrison Billy Kilmer	Year 2017 1974 2005 1956 1967 1964 1997 1976 1975
No	Yds	PASSING YARDS Players	Year
1. 2. 3. 4. 5. 6. 7. 8. 9.	1,430 1,327 875 621 331 286 252 239 227 211	C.J. Beathard Tom Owen Alex Smith Earl Morrall George Mira Billy Kilmer Scott Bull Jim Druckenmiller Dennis Morrison Steve Spurrier	2017 1974 2005 1956 1964 1961 1976 1997 1974
		ASSING TOUCHDOWN	
No 1. 2. 3.	10 4 2 2 2 1 1 1 1 1	Player Tom Owen C.J. Beathard Scott Bull George Mira John Brodie Alex Smith Jim Druckenmiller Bill Musgrave Joe Montana Dennis Morrison Bob Waters Earl Morrall	Year 1974 2017 1976 1964 1957 2005 1997 1991 1979 1974 1960 1956

		PASSES INTERCEPTED	
No 1. 2. 3. 4. 6.	INT 15 11 7 6 6 5 5 4 4	Player Tom Owen Alex Smith Steve Spurrier C.J. Beathard Earl Morrall Dennis Morrison George Mira Jim Druckenmiller Scott Bull Billy Kilmer	YEAR 1974 2005 1967 2017 1956 1974 1964 1997 1976
		PUNT RETURNS	
No 1. 2. 3. 4. 5. 6.	Ret 47 38 35 30 23 22 22 21 21	Player R.W. McQuarters Don Griffin Anthony Leonard Trent Taylor Bruce Ellington Brandon Williams Ralph McGill Vinny Sutherland Joe Arenas	Year 1998 1986 1976 2017 2014 2006 1972 2001 1951
		PUNT RETURN YARDS	
No 1. 2. 3. 4. 5. 6. 7.	Yds 406 377 293 284 281 272 219	Player R.W. McQuarters Don Griffin Anthony Leonard Hugh McElhenny Trent Taylor Joe Arenas Ralph McGill	Year 1998 1986 1976 1952 2017 1951 1972
	PUN	T RETURN TOUCHDOWNS	
<u>No</u> 1.	<u>TD</u> 1	<u>Player</u> Otis Amey	<u>Year</u> 2005
	1 1 1 1 1 1	R.W. McQuarters Don Griffin Dana McLemore Anthony Leonard Manfred Moore Hugh McElhenny	1998 1986 1982 1976 1974 1952
	1 1 1 1 1	R.W. McQuarters Don Griffin Dana McLemore Anthony Leonard Manfred Moore Hugh McElhenny	1998 1986 1982 1976 1974 1952
No 1. 2. 3. 4. 5.	1 1 1 1	R.W. McQuarters Don Griffin Dana McLemore Anthony Leonard Manfred Moore Hugh McElhenny	1998 1986 1982 1976 1974
1. 2. 3. 4. 5.	Att 96 91 79 78 77	R.W. McQuarters Don Griffin Dana McLemore Anthony Leonard Manfred Moore Hugh McElhenny PUNTING ATTEMPTS Player Andy Lee Bradley Pinion Tom Wittum Barry Helton	1998 1986 1982 1976 1974 1952 Year 2004 2015 1973 1988 1980
1. 2. 3. 4.	1 1 1 1 1 1 1 1 Att 96 91 79 78	R.W. McQuarters Don Griffin Dana McLemore Anthony Leonard Manfred Moore Hugh McElhenny PUNTING ATTEMPTS Player Andy Lee Bradley Pinion Tom Wittum Barry Helton Jim Miller	1998 1986 1982 1976 1974 1952 Year 2004 2015 1973 1988
1. 2. 3. 4. 5. No 1. 2. 3. 4.	1 1 1 1 1 1 1 1 1 1 1 1 1 1 1 1 1 7 9 6 91 79 77 77 77 77 77 77 77 77 77 77 77 77	R.W. McQuarters Don Griffin Dana McLemore Anthony Leonard Manfred Moore Hugh McElhenny PUNTING ATTEMPTS Player Andy Lee Bradley Pinion Tom Wittum Barry Helton Jim Miller PUNTING YARDS Player Andy Lee Bradley Pinion Tom Wittum Jim Miller	1998 1986 1982 1976 1974 1952 Year 2004 2015 1973 1988 1980 Year 2004 2015 1973 1989



ROOKIE SEASON RECORDS (CONT.)

KICKOFF RETURNS				
No	Ret	<u>Player</u>	<u>Year</u>	
1.	50	Vinny Sutherland	2001	
2.	41	James Owens	1979	
3.	41	Dexter Carter	1971	
4.	33	Vic Washington	1990	
5.	26	Rasheed Marshall	2005	
	26	Anthony Leonard	1976	
7.	24	Bruce Ellington	2014	

KICKOFF RETURN YARDS					
No	<u>Yds</u>	<u>Player</u>	<u>Year</u>		
1.	1,140	Vinny Sutherland	2001		
2.	1,002	James Owens	1979		
3.	858	Vic Washington	1971		
4.	783	Dexter Carter	1990		
5.	614	Bruce Ellington	2014		
6.	580	Richie James	2018		

	KICK	OFF RETURN TOUCHDO	WNS
No	TD	Player	Year
1.	1	Richie James	2018
	1	Amos Lawrence	1981
	1	James Owens	1979
	1	Dave Williams	1977

INTERCEPTIONS				
No	INT	Player	Year	
1.	7	Ronnie Lott	1981	
2.	6	Tim McKyer	1986	
	6	Dicky Moegle	1955	
4.	5	Kermit Alexander	1963	
	5	Jimmy Johnson	1961	
	5	Dave Baker	1959	
	5	Fred Bruney	1953	
	5	Jim Powers	1950	

INTERCEPTION RETURN YARDS					
No	Yds	Player	<u>Year</u>		
1.	138	Alvin Randolph	1967		
2.	117	Ronnie Lott	1981		
3.	116	Jimmy Johnson	1961		
4.	81	Todd Shell	1984		
5.	77	Rex Berry	1951		
		•			

	INTERCE	PTION RETURN TOUCH	OOWNS
No	TD	<u>Player</u>	Year
1.	3	Ronnie Lott	1981
2.	1	Javon Kinlaw	2020
	1	Dontae Johnson	2014
	1	Tim McKyer	1986
	1	Bill Belk	1968
	1	Alvin Randolph	1966

TOTAL TOUCHDOWNS				
No	TD	<u>Player</u>	<u>Year</u>	
1.	12	Roger Craig	1983	
2.	10	Billy Kilmer	1961	
	10	Hugh McElhenny	1952	
4.	9	Earl Cooper	1980	
	9	Ken Willard	1965	
	9	John H. Johnson	1954	

TOTAL POINTS				
No	Pts	<u>Player</u>	<u>Year</u>	
1.	105	Doug Brien	1994	
2.	103	Wade Richey	1997	
3.	72	Roger Craig	1983	

SACKS				
No	Sacks	Player	Year	
1.	14.0	LB Aldon Smith	2011	
2.	12.0	LB Charles Haley	1986	
3.	10.5	DT Dana Stubblefield	1993	
4.	9.0	DL Nick Bosa	2019	
5.	6.5	DE Andre Carter	2001	
6.	6.0	DT DeForest Buckner	2016	
	6.0	LB Aaron Lynch	2014	

ROOKIE SINGLE GAME RECORDS

RUSHING YARDS							
No	<u>Yds</u>	Player	<u>Date</u>	<u>Opp.</u>			
1.	170	Hugh McElhenny	10/5/52	Dal.			
2.	134	Amp Lee	12/13/92	Min.			
3.	131	Billy Kilmer	10/8/61	LA Rams			
4.	125	Vic Washington	11/28/71	NYJ			
5.	124	Dexter Carter	12/17/90	LA Rams			
	124	John H. Johnson	11/20/54	Pit.			
7.	118	Jimmy Thomas	12/6/69	Chi.			
8.	108	Frank Gore	1/1/06	Hou.			
9.	100	Ricky Watters	9/6/92	NYG			
	•						
	RUSHING TOUCHDOWNS						

หบอกเหน ไปบนกมนพทอ					
No	TD	Player	<u>Date</u>	Opp.	
1.	4	Billy Kilmer	10/15/61	Min.	
2.	3	Ricky Watters	10/18/92	Atl.	
	3	Roger Craig	12/4/83	TB	

	RECEPTIONS			
No	REC	<u>Player</u>	<u>Date</u>	Opp.
1.	10	Brandon Aiyuk	12/13/20	Was.
	10	Jerry Rice	12/9/85	LA Rams
	10	Earl Cooper	9/7/80	NO
3.	9	Earl Cooper	9/14/80	StL
4.	8	Eight times, most recently	/	
		Brandon Aiyuk	11/1/20	Sea.

<u>No</u> 1.	<u>TD</u> 2	Player 11x (last: Dante Pettis)	<u>Date</u> 12/9/18	<mark>Opp.</mark> Den.
		RECEIVING Y	YARDS	
No	2hV	Player	Date	Onn

Yds	Plaver	Date	Opp.
241		12/9/85	LA Rams
146	Davé Parks	10/25/64	Min.
134	Deebo Samuel	11/17/19	Arz.
131	Aaron Thomas	11/19/61	Chi.
129	Dante Pettis	12/2/18	at Sea.
	146 134 131	241 Jerry Rice 146 Dave Parks 134 Deebo Samuel 131 Aaron Thomas	241 Jerry Rice 12/9/85 146 Dave Parks 10/25/64 134 Deebo Samuel 11/17/19 131 Aaron Thomas 11/19/61

				^	
		TOTAL TOUC	CHDOWNS		
No	TD	Player	Date	<u>Орр.</u>	
1.	4	Billy Kilmer	10/15/61	Min.	
2.	3	Roger Craig	12/4/83	TB	
		0 0			
		PUNT RETU	RN YARDS		
No	Yds	<u>Player</u>	<u>Date</u>	<u>Орр.</u>	
1.	141	Anthony Leonard	10/17/76	NO	
2.	133	Bruce Taylor	11/15/70	Houston	
3.	125	Dana McLemore	1/2/83	LA Rams	
4.	122	Hugh McElhenny	10/19/52	Chi.	
5.	109	Ralph McGill	10/29/72	Atl.	
	·				
	KICKOFF RETURN YARDS				
No	Yds	<u>Player</u>	<u>Date</u>	<u>Орр.</u>	
1.	179	Vic Washington	11/14/71	NO	
2.	172	LaMichael James	12/23/12	Sea.	
3.	163	Jamal Willis	10/15/95	Ind.	
4.	159	D.J. Reed Jr.	9/16/18	Det.	
	159	Doug Cunningham	10/22/67	NO	
6.	147	Dana McLemore	12/2/82	LA Rams	
	147	Vinny Sutherland	11/18/01	Car.	
		INTERCE	PTIONS		
No	INT	<u>Player</u>	<u>Date</u>	<u>Opp.</u> NYG	
1.	2	Chris Borland	11/16/14		
	2 2 2	Tim McKyer	12/19/86	LA Rams	
	2	Ronnie Lott	10/11/81	Det.	
	2	Carlton Williamson	11/20/01	NVC	

<u>INT</u>	<u>Player</u>	<u>Date</u>	<u>Opp.</u>
2	Chris Borland	11/16/14	NYG
2	Tim McKyer	12/19/86	LA Rams
2	Ronnie Lott	10/11/81	Det.
2	Carlton Williamson	11/29/81	NYG
2	Ricky Churchman	11/30/80	NE
2	Jimmy Johnson	11/5/61	Det.
2	Dicky Moegle	10/23/55	Chi.
2	Rex Berry	10/21/51	Chi.
2	Jimmy Powers	10/22/50	Det.



ROOKIE HIGHLIGHTS

	LONG RUNS FROM SCRIMMAGE				
No	Yds	Player	<u>Opp.</u>	<u>Date</u>	
1.	89t	Hugh McElhenny	at Dal.	10/5/52	
2.	82t	Hugh McElhenny	vs. Dal.	10/26/52	
3.	75t	Jimmy Thomas	vs. Chi.	12/6/69	
4.	74t	Dexter Carter	at Atl.	10/14/90	
5.	72t	Frank Gore	at Was.	10/23/05	

	LONG RECEPTIONS				
No	Yds	<u>Player</u>	<u>Opp.</u>	<u>Date</u>	
1.	83t	Dave Parks	at LA Rams	10/18/64	
2.	80t	Dave Parks	vs. Min.	10/25/64	
3.	79t	Dave Parks	at Min.	11/8/64	
4.	78	Keith Henderson	vs. Atl.	11/12/89	
	78t	Carroll Hardy	vs. Det.	10/30/55	

	LONG PUNTS			
No	<u>Yds</u>	<u>Player</u>	<u>Opp.</u>	<u>Date</u>
1.	86	Larry Barnes	vs. Chi.	9/29/57
2.	81	Andy Lee	at TB	11/21/04
3.	71	Tommy Davis	vs. Chi.	10/25/59
4.	70	Chad Stanley	at Jac.	9/12/99
5.	65 65	Mitch Wishnowsky Jim Miller	vs. Sea. at NYJ	11/11/19 9/21/80

	LONG PUNT RETURNS				
No Yds Player Opp.				<u>Date</u>	
1.	94t	Hugh McElhenny	vs. Chi.	10/16/52	
2.	93t	Dana McLemore	vs. LA Rams	1/2/83	
3.	3. 88t Manfred Moore		vs. Atl.	11/24/74	
4.	76t	Don Griffin	vs. Atl.	11/23/86	
	76	Bruce Taylor	at Chi.	11/8/70	

	LONG KICKOFF RETURNS				
No Yds Player			<u>Opp.</u>	<u>Date</u>	
1.	97t	Richie James	vs. Sea.	12/16/18	
2.	94	Doug Cunningham	vs. NO	11/22/67	
3.	92t	Amos Lawrence	vs. LA Rams	11/22/81	
4.	90	D.J. Reed Jr.	vs. Det.	9/16/18	
5.	85t	James Owens	vs. Den.	11/18/79	

	100-	YARD RUSHING GAM	<u>ES</u>
	<u>Player</u>	<u>Game</u>	Yards (Att-Lg-TD)
1.	Hugh McElhenny	at Dal. Texans (10/5/52)	170 (7-89t-1)
2.	Joe Perry**	vs. Bal. (10/29/50)	142 (16-49-0)
3.	Joe Perry**	vs. GB (12/10/50)	135 (9-78t-1)
4.	Amp Lee	at Min. (12/13/92)	134 (23–43–1)
5.	Billy Kilmer	vs. LA Rams (10/8/61)	131 (19–26–2)
6.	Vic Washington	at NYJ (11/28/71)	125 (27–20–1)
7.	Dexter Carter	at LA Rams (12/17/90)	124 (13-74t-1)
	John Henry Johnson	at Pit. (11/20/54)	124 (17-24t-1)
9.	Jimmy Thomas	vs. Chi. (12/6/69)	118 (6-75t-1)
10.	Billy Kilmer	at Min. (10/15/61)	115 (20–21–4)
11.	Ken Willard	at Min. (11/28/65)	113 (18–21–0)
12.	Frank Gore	vs. Hou. (1/1/06)	108 (25–28–0)
	Joe Arenas	vs. GB (12/9/51)	108 (12–14–2)
14.	Billy Kilmer	at Det. (10/1/61)	103 (16-31-2)
	Hugh McElhenny	at Chi. (10/19/52)	103 (12-25t-2)
**Pla	ayer who was in his 1s	st NFL season, but had pre	vious pro experience.

		LONG RETUNS OF FI	ELD GOAL ATTEM	PTS
No	<u>Yds</u>	<u>Player</u>	Орр.	<u>Date</u>
1.	92t	Bruce Taylor	at NO	12/13/70
2.	62t	Johnny Jackson	at Dal.	10/15/89
		LONG CO	MPLETIONS	
No	<u>Yds</u>	<u>Player</u>	<u>Орр.</u>	<u>Date</u>
1.	83t	C.J. Beathard	vs. NYG	11/12/17
2.	79t	George Mira	at Min.	11/8/64
3.	68t	Tom Owen	at Chi.	11/17/74
4.	53t	Tom Owen	vs. Atl.	11/24/74
5.	50t	Harry Sydney	vs. NO	11/15/87
	50	Jim Powers	at Det.	10/8/50
		LONG INTERCE	PTION RETURNS	
No	<u>Yds</u>	<u>Player</u>	<u>Орр.</u>	<u>Date</u>
1.	94t	Alvin Randolph	vs. Chi.	12/11/66
2.	70t	Jason Webster	vs. Atl.	11/19/00
	70	Bruce Taylor	vs. GB	11/1/70
4.	63	Jimmy Johnson	vs. GB	12/10/61
5.	53t	Todd Shell	at NO	11/25/84
		LONG FIE	LD GOALS	
No	<u>Yds</u>	<u>Player</u>	<u>Орр.</u>	<u>Date</u>
1.	54	Steve Mike-Mayer	at LA Rams	11/9/75
2.	52	Jose Cortez	vs. StL	9/23/01
3.	49	Jose Cortez	at NYJ	10/1/01
4.	48	Chase McLaughlin	vs. GB	11/24/19
	48	Doug Brien	at NO	11/28/94
6.	47	Chase McLaughlin	vs. Sea.	11/11/19
	47	Doug Brien	at LA Rams	9/18/94
	<u> </u>	1.0110.7111	N E DETUDUO	
		LONG FUME	BLE RETURNS	
No	Yds	Plaver	Opp.	Date

No	Yds	P <u>layer</u>	Opp.	<u>Date</u>
1.	75t	Derrick Johnson	at Arz.	10/2/05
2.	34	Eric Davis	at LA Rams	12/17/90
3.	18	Ed Pine	at Min.	12/2/62
4.	17	Jamie Winborn	at NO	1/6/02
5.	16	Jack Capple	vs. Min.	10/24/65

100-YARD RECEIVING GAMES			
	<u>Player</u>	Game	Yards (Rec-TD)
1.	Jerry Rice	vs. LA Rams (12/9/85)	241 (10–1)
2.	Dave Parks	vs. Min. (10/25/64)	146 (5–1)
3.	Deebo Samuel	vs. Arz. (11/17/10)	134 (8–0)
4.	Aaron Thomas	vs. Chi. (11/19/61)	131 (3–2)
5.	Dante Pettis	at Sea. (12/2/18)	129 (5–2)
6.	Clyde Conner	vs. GB (12/8/56)	125 (7–1)
7.	Monty Stickles	vs. NYG (9/25/60)	123 (8–0)
8.	Carroll Hardy	at GB (11/20/55)	122 (4–2)
9.	Brandon Aiyuk	vs. Was. (12/13/20)	119 (10–0)
10.	Bernie Casey	vs. GB (12/10/61)	118 (5–1)
	Hugh McElhenny	at NYG (11/9/52)	118 (4–0)
12.	Brandon Aiyuk	at NE (10/25/20)	115 (6–0)
13.	Deebo Samuel	vs. Sea. (11/11/19)	112 (8–0)
	Dave Parks	at LA Rams (10/18/64)	112 (3–1)
15.	Jerry Rice	vs. Dal. (12/22/85)	111 (7–0)
16.	Terrell Owens	vs. Car. (12/8/96)	110 (5–1)
17.	J.J. Stokes	at Atl. (12/24/95)	106 (5–1)
	Alyn Beals**	vs. LA Rams (10/1/50)	106 (7–0)
19.	Deebo Samuel	at Sea. (12/29/19)	102 (5–0)
	Don Lisbon	vs. Dal. (11/10/63)	102 (5–2)
	Alex Loyd	at Cle. (11/12/50)	102 (5–0)
22.	George Kittle	at LAR (12/31/17)	100 (4–0)

**Player who was in his 1st NFL season, but had previous pro experience.

477



CAREER 100/300 YARD GAMES

	CAREER 100-YARD RUSHIN	C CAMES
No	Player	W-L-T
39	Frank Gore	31-8-0
20	Joe Perry	16-4-0
16	Garrison Hearst	15–1–0
14	Roger Craig	11-3-0
12	Hugh McElhenny	8-4-0
12	J.D. Smith	7–5–0
10	Wendell Tyler	8-2-0
10	Delvin Williams	5-5-0
9	Ricky Watters	8-1-0
<u>9</u>	Ken Willard Charlie Garner	5–3–1 3–3–0
5	Matt Breida	3-2-0
5	Kevan Barlow	2-3-0
4	Billy Kilmer	4-0-0
4	Carlos Hyde	1-3-0
3	Wilbur Jackson	2-1-0
3	Paul Hofer	0-3-0
2	Joe Cribbs	2-0-0
2	Larry Schreiber	2-0-0
2	Maurice Hicks	2-0-0
2	C.R. Roberts	2-0-0
2 2	Jeff Wilson Jr.	2-0-0 0-2-0
1	Colin Kaepernick Joe Arenas	<u> </u>
1	Dexter Carter	1-0-0
1	Tevin Coleman	1-0-0
1	Lenvil Elliott	1-0-0
1	Keith Henderson	1-0-0
1	John Henry Johnson	1-0-0
1	Terry Kirby	1-0-0
1	Amp Lee	1-0-0
1	Gary Lewis	1-0-0
1	Verl Lillywhite	1-0-0
1	Lawrence Phillips	1-0-0 1-0-0
1	Jimmy Thomas Vic Washington	1-0-0
1	Brian Westbrook	1-0-0
1	Alfred Morris	0-1-0
1	Raheem Mostert	0-1-0
1	O.J. Simpson	0-1-0
1	Steve Young	0-1-0
211		153–57–1
	CAREER 300-YARD PASSIN	G GAMES
No	Player	W-L-T
35	Joe Montana	26-9-0
28	Steve Young	21-7-0
14	Jeff Garcia	5-9-0
<u>6</u>	John Brodie Colin Kaepernick	4-1-1 4-2-0
<u> </u>	Jimmy Garoppolo	5-0-0
5	Y.A. Tittle	4–1–0
5	Steve DeBerg	0-5-0
4	Nick Mullens	2-2-0
3	Elvis Grbac	2-1-0
3	Alex Smith	1-2-0
2	Steve Bono	2-0-0
2	Blaine Gabbert	1-1-0
2	Jeff Kemp	1-1-0
2	Brian Hoyer	0-2-0
<u>2</u> 1	Steve Spurrier	0-2-0
1	Troy Smith Tim Rattay	1-0-0 1-0-0
1	George Mira	1-0-0
1	Tom Owen	1-0-0
1	J.T. O'Sullivan	1-0-0
1	C. J. Beathard	0-1-0
1	Shaun Hill	0-1-0
1	Mike Moroski	0-1-0
132		83–48–1

	CAREER 100-YARD RECEI	VING GAMES
No	Player	W-L-T
66	Jerry Rice	46–20–0
25	Terrell Owens	15–10–0
17	Gene Washington	11-5-1
16	Dwight Clark	11-5-0
12	John Taylor	10-2-0
11		5-6-0
11	Freddie Solomon	2-8-1
	Dave Parks	
10	George Kittle	6-4-0
10	Gordie Soltau	5-5-0
10	Billy Wilson	4-4-2
10	Bernie Casey	3-5-2
9	Vernon Davis	4–5–0
8	R.C. Owens	5–2–1
8	Michael Crabtree	5-3-0
5	Anquan Boldin	4-1-0
5	Monty Stickles	3-2-0
4	Deebo Samuel	3-1-0
4	Marquise Goodwin	2-2-0
4	Paul Hofer	2-2-0
4	J.J. Stokes	2–2–0
3	Garrison Hearst	2–1–0
3	Dick Witcher	2-1-0
3	Clifton McNeil	1-2-0
3	Ted Kwalick	0-2-1
3	Brandon Lloyd	0-3-0
2	Clyde Conner	2-0-0
2		
	Roger Craig	2-0-0
2	Emmanuel Sanders	2-0-0
2	Brandon Aiyuk	1-1-0
2	J.R. Boone	1-1-0
2	Isaac Bruce	1-1-0
2	Antonio Bryant	1-1-0
2	John David Crow	1–1–0
2	Eric Johnson	1-1-0
2	Hugh McElhenny	1–1–0
1	Danny Abramowicz	1-0-0
1	Jimmy Johnson	1-0-0
1	Brent Jones	1-0-0
1	Don Lisbon	1-0-0
1	Willie McGee	1-0-0
1	Jeff Moore	1-0-0
1	Renaldo Nehemiah	1-0-0
1	Ted Popson	1-0-0
1	Tom Rathman	1-0-0
1	J.D. Smith	1-0-0
1	Aaron Thomas	1-0-0
1	Ricky Watters	1-0-0
1	Mike Wilson	1-0-0
1	Arnaz Battle	0-1-0
1	Alyn Beals	0-1-0
1	Jimmy Cason	0-1-0
1	Curtis Conway	0-1-0
1	Pierre Garçon	0-1-0
1	Charlie Garner	
1	Frank Gore	0-1-0
1	Carroll Hardy	0-1-0
1	Richie James	0-1-0
1	Jeremy Kerley	0-1-0
1	Alex Loyd	0-1-0
1	Joshua Morgan	0-1-0
	Quinton Patton	0-1-0
	Dante Pettis	0-1-0
	Joe Perry	0-1-0
1	Mike Sherrard	0-1-0
1	Torrey Smith	0-1-0
1	Jimmy Thomas	0-1-0
1	Cedrick Wilson	0-1-0
316		179–129–8



49ERS 300-YARD PASSERS

316 – Nick Mullens vs. Buf.	12/7/20 (26 of 39)
343 – Nick Mullens at NYG	9/27/20 (25 of 36)
349 – Jimmy Garoppolo at NO	
424 – Jimmy Garoppolo vs. Arz.	
317 – Jimmy Garoppolo at Arz.	10/31/19 (28 of 37)
332 – Nick Mullens vs. Den.	12/9/18 (20 of 33)
414 – Nick Mullens at Sea.	12/2/18 (30 of 48)
349 – C.J. Beathard vs. Arz.	10/7/18 (34 of 54)
381 – Jimmy Garoppolo vs. Ten.	12/17/17 (31 Of 43)
334 – Jimmy Garoppolo at Hou.	12/10/17 (20 Of 33)
353 – Brian Hoyer at Ind.	10/8/17 (29 of 46)
332 – Brian Hoyer vs. LAR	9/21/17 (23 of 37)
398 – Colin Kaepernick vs. NO	
354 – Blaine Gabbert vs. StL	1/3/16 (28 of 44)
318 – Blaine Gabbert vs. Arz.	11/29/15 (25 of 36)
340 – Colin Kaepernick vs. Bal.	10/18/15 (16 of 27)
335 – Colin Kaepernick at Pit.	9/20/15 (33 of 46)
343 – Colin Kaepernick at StL	10/13/14 (22 of 36)
310 – Colin Kaepernick at Arz.	
412 – Colin Kaepernick vs. GB	
303 – Alex Smith vs. Buf.	10/7/12 (18 of 24)
356 – Troy Smith vs. StL	11/14/10 (17 of 28)
309 – Alex Smith vs. Phi.	10/10/10 (25 of 39)
310 – Alex Smith at Sea.	12/6/09 (27 of 45)
303 – Shaun Hill at Dal.	
321 – J.T. O'Sullivan at Sea.	9/14/08 (20 of 32)
417 – Tim Rattay vs. Arz.	10/10/04 (38 of 57)
344 – Jeff Garcia at Cin.	12/14/03 (26 of 33)
337 – Jeff Garcia at SD	11/17/02 (25 of 43)
305 – Jeff Garcia at Car.	11/18/01 (34 of 54)
332 – Jeff Garcia at Atl.	10/14/01 (27 of 41)
335 – Jeff Garcia vs. Atl. 402 – Jeff Garcia vs. Chi.	9/9/01 (26 of 40)
305 – Jeff Garcia vs. NO	12/17/00 (36 of 44)
323 – Jeff Garcia at SD	12/10/00 (25 of 38) 12/3/00 (18 of 32)
307 – Jeff Garcia at Car.	10/22/00 (25 of 39)
336 – Jeff Garcia at GB	10/22/00 (23 of 39) 10/15/00 (27 of 42)
336 – Jeff Garcia vs. Oak.	
373 – Jeff Garcia at Atl.	1/3/00 (26 of 34)
303 – Jeff Garcia at Car.	12/18/99 (29 of 46)
437 – Jeff Garcia at Cin.	12/5/99 (33 of 49)
342 – Steve Young at Atl.	11/15/98 (21 of 40)
331 – Steve Young vs. Ind.	10/18/98 (33 of 51)
309 – Steve Young at NO	10/11/98 (21 of 40)
329 – Steve Young at Buf.	10/4/98 (23 of 38)
387 – Steve Young vs. Atl.	9/27/98 (28 of 39)
303 – Steve Young at Was.	0/14/00 (01 of 00)
363 – Steve Young vs. NYJ	0/0/00 (00 - 5.40)
336 – Steve Young vs. Atl.	0/04/07/47 -4 04)
393 – Steve Young vs. Car.	12/8/96 (27 of 41)
316 – Steve Young at Atl.	40/04/05 (04 .5.44)
425 – Steve Young vs. Min.	12/18/95 (30 of 49)
336 – Steve Young at Car.	12/10/95 (31 of 45)
382 – Elvis Grbac at Mia.	11/20/95 (31 of 41)
305 – Elvis Grbac at Dal.	11/12/95 (20 of 30)
327 – Elvis Grbac at Car.	11/5/95 (26 of 37)
348 – Steve Young at Det.	9/25/95 (27 of 44)
331 – Steve Young vs. Atl.	9/10/95 (27 of 40)
350 – Steve Young vs. Den.	12/17/94 (20 of 29)
304 – Steve Young at SD	12/11/94 (25 of 32)
325 – Steve Young vs. LA Rams	
355 – Steve Young at LA Rams	9/18/94 (31 of 39)
308 – Steve Young vs. LA Raiders	9/5/94 (19 of 32)
354 – Steve Young at Det.	
462 – Steve Young at LA Rams	11/28/93 (26 of 32)
311 – Steve Young at TB	11/14/93 (23 of 29)

040 01 1/2 101	11/00/00 (01 (05)
342 – Steve Young vs. Phi.	11/29/92 (24 of 35)
399 – Steve Young vs. Atl.	10/18/92 (18 of 28)
449 – Steve Young vs. Buf.	9/13/92 (26 of 37)
338 – Steve Young vs. Chi.	12/23/91 (21 of 32)
347 – Steve Bono vs. NO	12/1/91 (27 of 41)
306 – Steve Bono at LA Rams	11/25/91 (18 of 33)
348 – Steve Young vs. Atl.	10/13/91 (22 of 38)
348 – Steve Young vs. SD	9/8/91 (26 of 36)
411 – Joe Montana at GB	11/4/90 (25 of 40)
476 – Joe Montana at Atl.	10/14/90 (32 of 49)
318 – Joe Montana at Hou.	10/7/90 (20 of 28)
398 – Joe Montana vs. Atl.	9/23/90 (24 of 36)
390 – Joe Montana vs. Was.	9/16/90 (29 of 44)
458 – Joe Montana at LA Rams	12/11/89 (30 of 42)
325 – Joe Montana vs. GB	11/19/89 (30 of 42)
302 – Joe Montana vs. NO	11/6/89 (22 of 31)
428 – Joe Montana at Phi.	9/24/89 (25 of 34)
302 – Joe Montana at Sea.	9/25/88 (20 of 29)
343 – Joe Montana vs. Atl.	9/18/88 (32 of 48)
308 – Joe Montana at GB	12/6/87 (26 of 35)
342 – Joe Montana vs. Cle.	11/29/87 (23 of 31)
304 – Joe Montana at TB	11/22/87 (29 of 45)
334 – Joe Montana at 15	10/18/87 (31 of 39)
316 – Joe Montana at Pit.	9/13/87 (34 of 49)
441 – Joe Montana at Was.	11/17/86 (33 of 60)
332 – Mike Moroski at NO	11/2/86 (23 of 40)
359 – Jeff Kemp vs. Min.	10/12/86 (23 of 42)
332 – Jeff Kemp vs NO	9/21/86 (29 of 44)
356 – Joe Montana at TB	9/7/86 (32 of 46)
322 – Joe Montana vs. Dal.	12/22/85 (24 of 34)
354 – Joe Montana at NO	12/15/85 (25 of 38)
328 – Joe Montana vs. LA Rams	12/9/85 (26 of 36)
306 – Joe Montana at LA Rams	10/27/85 (22 of 30)
429 – Joe Montana at Atl.	10/6/85 (37 of 57)
301 – Joe Montana vs. Cin.	11/4/84 (27 of 42)
365 – Joe Montana at LA Rams	10/28/84 (21 of 31)
353 – Joe Montana at Hou.	10/21/84 (25 of 35)
381 – Joe Montana vs. Was.	9/10/84 (24 of 40)
358 – Joe Montana at LA Rams	10/23/83 (25 of 39)
316 – Joe Montana vs. LA Rams	10/9/83 (28 of 42)
341 – Joe Montana at StL Cardinals	9/18/83 (20 of 32)
356 – Joe Montana vs. SD	12/11/82 (31 of 46)
305 – Joe Montana vs. LA Rams	12/2/82 (26 of 37)
334 – Joe Montana vs. NO	11/28/82 (27 of 42)
408 – Joe Montana at StL Cardinals	11/21/82 (26 of 39)
336 – Joe Montana at Den.	9/19/82 (26 of 37)
345 – Steve DeBerg at Atl.	9/28/80 (32 of 51)
345 – Steve DeBerg vs. Atl.	12/16/79 (29 of 54)
348 – Steve DeBerg vs. Chi. Bears	10/28/79 (26 of 41)
306 – Steve DeBerg vs. Sea.	10/7/79 (31 of 40)
321 – Steve DeBerg at Hou.	
	9/17/78 (20 to 32)
316 – Tom Owen at Chi.	11/17/74 (15 of 26)
320 – Steve Spurrier vs. Min.	10/14/73 (31 of 48)
315 – Steve Spurrier at GB	11/5/72 (19 of 37)
317 – John Brodie at Chi.	11/8/70 (21 of 28)
356 – John Brodie at LAN	11/9/69 (25 of 42)
301 – John Brodie vs. GB	12/1/68 (24 of 39)
324 – George Mira at Atl.	12/10/67 (20 of 34)
327 – John Brodie at Chi.	11/13/66 (28 of 54)
328 – John Brodie vs. GB	12/10/61 (19 of 29)
322 – John Brodie vs. Chi.	11/19/61 (11 of 19)
316 – Y.A. Tittle at Det.	10/16/55 (15 of 31)
371 – Y.A. Tittle vs. Bal.	12/13/53 (29 of 44)
301 – Y.A. Tittle at LA Rams	11/8/53 (18 of 32)
304 – Y.A. Tittle vs. Chi.	11/1/53 (25 of 43)
341 – Y.A. Tittle at NYG	11/9/52 (16 of 29)



49ERS 100-YARD RUSHERS SINCE 1970

183 – Jeff Wilson Jr. at Arz.	12/26/20 (22 carries)
112 – Jeff Wilson Jr. at NE	10/25/20 (17 carries)
146 – Raheem Mostert at Bal.	12/1/19 (19 carries)
105 – Tevin Coleman vs. Car.	10/27/19 (11 carries)
114 – Matt Breida vs. Cle.	10/7/19 (11 carries)
<u> 121 – Matt Breida at Cin.</u>	9/15/19 (12 carries)
<u>111 – Alfred Morris at LAR</u>	12/30/18 (16 carries)
<u>106 – Matt Breida at TB</u>	11/25/18 (14 carries)
101 – Matt Breida vs. NYG	
138 – Matt Breida vs. Det.	
124 – Carlos Hyde at Sea.	
193 – Carlos Hyde vs. NYJ	
113 – Colin Kaepernick at Mia.	
102 – Carlos Hyde at Sea.	
168 – Carlos Hyde vs. Min.	
144 – Frank Gore vs. Arz.	
158 – Frank Gore vs. SD	12/20/14 (26 carries)
151 – Colin Kaepernick vs. SD	
107 – Frank Gore vs. KC	10/5/14 (18 carries)
119 – Frank Gore vs. Phi.	
110 – Frank Gore vs. Sea.	
101 – Frank Gore vs. Arz.	10/13/13 (25 carries)
153 – Frank Gore at StL	9/26/13 (20 carries)
131 – Frank Gore vs. Sea.	
106 – Frank Gore vs. Buf.	
112 – Frank Gore at GB	9/9/12 (16 carries)
107 – Frank Gore at Was.	
134 – Frank Gore vs. Cle.	
141 – Frank Gore at Det.	
125 – Frank Gore vs. TB	
127 – Frank Gore at Phi.	10/2/11 (15 carries)
136 – Brian Westbrook at Arz.	11/29/10 (23 carries)
118 – Frank Gore vs. Den. (London)	
102 – Frank Gore at Car.	
149 – Frank Gore vs. Oak.	
112 – Frank Gore vs. NO	
107 – Frank Gore at StL	1/3/10 (23 carries)
107 – Frank Gore at Phi.	12/20/09 (16 carries)
167 – Frank Gore vs. Arz.	12/14/09 (25 carries)
104 – Frank Gore vs. Chi.	
207 – Frank Gore vs. Sea.	
106 – Frank Gore vs. StL	
101 – Frank Gore vs. Phi.	
130 – Frank Gore vs. Det.	,
138 – Frank Gore vs. Cin.	
116 – Frank Gore at Arz.	
153 – Frank Gore at Den.	
144 – Frank Gore at Sea.	
130 – Frank Gore vs. GB	
134 – Frank Gore at StL	
212 – Frank Gore vs. Sea.	
159 – Frank Gore at Det.	, ,
111 – Frank Gore at Chi.	
134 – Frank Gore vs. Oak.	
127 – Frank Gore vs. StL	9/17/06 (29 carries)

400 - Freels Occasion Head	4 (4 (00 (05
108 – Frank Gore vs. Hou	1/1/06 (25 carries)
109 – Maurice Hicks at StL	12/24/05 (10 carries)
101 – Kevan Barlow vs. TB	10/30/05 (26 carries)
103 – Kevan Barlow at NE 139 – Maurice Hicks at Arz.	1/2/05 (25 carries) 12/12/04 (34 carries)
114 – Kevan Barlow at NO	, , ,
154 – Kevan Barlow at No	9/19/04 (20 carries) 12/21/03 (30 carries)
154 – Kevan Barlow at Pili. 154 – Kevan Barlow vs. Arz.	, ,
117 – Garrison Hearst vs. TB	12/7/03 (18 carries)
	10/19/03 (20 carries) 12/1/02 (31 carries)
124 – Garrison Hearst vs. Sea.	
116 – Garrison Hearst vs. StL	10/6/02 (13 carries)
103 – Garrison Hearst vs. Mia.	12/16/01 (26 carries)
124 – Garrison Hearst vs. Buf	12/2/01 (25 carries)
106 – Garrison Hearst at Ind.	11/25/01 (12 carries)
145 – Garrison Hearst vs. NO	11/11/01 (17 carries)
102 – Charlie Garner vs. KC	11/12/00 (25 carries)
109 – Charlie Garner vs. Oak.	10/8/00 (24 carries)
201 – Charlie Garner at Dal.	9/24/00 (36 carries)
129 – Charlie Garner vs. Was	12/26/99 (16 carries)
107 – Charlie Garner vs. Atl.	12/12/99 (26 carries)
166 – Charlie Garner vs. Pit	11/7/99 (20 carries)
102 – Lawrence Phillips at Arz.	9/27/99 (9 carries)
107 – Garrison Hearst at NE	12/20/98 (27 carries)
198 – Garrison Hearst vs. Det.	12/14/98 (24 carries)
139 – Garrison Hearst at Car.	12/6/98 (20 carries)
166 – Garrison Hearst vs. NYG	11/30/98 (20 carries)
138 – Garrison Hearst at Was	9/14/98 (22 carries)
187 – Garrison Hearst vs. NYJ	9/6/98 (20 carries)
104 – Garrison Hearst vs. Dal.	11/2/97 (22 carries)
105 – Garrison Hearst at Atl.	10/19/97 (18 carries)
141 – Garrison Hearst at Car.	9/29/97 (28 carries)
105 – Terry Kirby at Atl.	12/2/96 (12 carries)
105 – Ricky Watters at NO	11/28/94 (26 carries)
103 – Ricky Watters vs. TB	10/23/94 (14 carries)
116 – Ricky Watters vs. NO	11/22/93 (16 carries)
135 – Ricky Watters at NO	9/26/93 (25 carries)
112 – Ricky Watters vs. Atl.	9/19/93 (19 carries)
134 – Amp Lee at Min.	12/13/92 (23 carries)
<u> 163 – Ricky Watters at LA Rams</u>	11/22/92 (26 carries)
115 – Ricky Watters vs. NO	11/15/92 (21 carries)
104 – Ricky Watters at NE	,
100 – Ricky Watters at NYG	
104 – Keith Henderson vs. Det.	
102 – Steve Young vs. NO	,
124 – Dexter Carter at LA Rams	, ,
105 – Roger Craig vs. Buf.	
109 – Roger Craig vs. Atl.	
131 – Roger Craig at Ind.	
115 – Roger Craig vs. NO	
103 – Roger Craig at Atl.	12/4/88 (23 carries)
162 – Roger Craig at Phx.	, ,
190 – Roger Craig at LA Rams	
143 – Roger Craig vs. Den.	
107 – Roger Craig at Sea.	9/25/88 (21 carries)
110 – Roger Craig at NYG	9/11/88 (18 carries)



49ERS 100-YARD RUSHERS SINCE 1970 (CONT.)

104 - Roger Craig at LA Rams	11/1/87 (23 carries)
107 – Joe Cribbs at NE	12/14/86 (23 carries)
101 - Roger Craig vs. Atl.	11/23/86 (17 carries)
105 – Joe Cribbs vs. StL	11/9/86 (21 carries)
111 – Wendell Tyler vs. KC	11/17/85 (16 carries)
117 – Roger Craig at Den.	11/11/85 (22 carries)
107 – Wendell Tyler at Det.	10/20/85 (16 carries)
107 - Roger Craig vs. Atl.	9/15/85 (11 carries)
125 – Wendell Tyler at Min.	9/8/85 (21 carries)
117 – Wendell Tyler at NO	11/25/84 (15 carries)
108 – Wendell Tyler at Hou.	10/21/84 (23 carries)
101 – Wendell Tyler at NYG	10/8/84 (14 carries)
113 – Wendell Tyler at Phi.	9/23/84 (21 carries)
102 – Wendell Tyler vs. TB	12/4/83 (16 carries)
108 – Wendell Tyler at StL	9/18/83 (18 carries)
107 – Wendell Tyler at Min.	9/8/83 (19 carries)
125 – Lenvil Elliot vs. NO	12/7/80 (20 carries)
147 – Paul Hofer at NO	11/11/79 (17 carries)
106 – Paul Hofer at Oak.	11/4/79 (13 carries)
104 – Paul Hofer vs. LA Rams	11/19/78 (20 carries)

<u>108 – O.J. Simpson vs. Chi.</u>	9/10/78 (27 carries)
107 – Delvin Williams at Min.	12/4/77 (27 carries)
190 – Wilbur Jackson vs. NO	11/27/77 (16 carries)
123 – Wilbur Jackson at NO	11/13/77 (22 carries)
110 – Delvin Williams at NO	11/13/77 (25 carries)
106 – Delvin Williams vs. Det.	10/23/77 (27 carries)
104 – Delvin Williams at SD	12/5/76 (26 carries)
156 – Wilbur Jackson vs. Min.	11/29/76 (30 carries)
153 – Delvin Williams vs. Min.	11/29/76 (20 carries)
180 - Delvin Williams vs. Was.	11/7/76 (23 carries)
194 – Delvin Williams at StL Cardinals	10/31/76 (34 carries)
121 – Delvin Williams at GB	9/12/76 (25 carries)
104 – Delvin Williams at Atl.	12/14/75 (10 carries)
106 – Delvin Williams vs. Chi.	11/16/75 (12 carries)
106 – Larry Schreiber vs. Atl.	11/24/74 (20 carries)
117 – Ken Willard vs. Phi.	12/2/73 (15 carries)
104 – Larry Schreiber vs. Bal.	11/12/72 (17 carries)
125 – Vic Washington at NYJ	11/28/71 (27 carries)
129 – Ken Willard at NYJ	11/28/71 (15 carries)
105 – Ken Willard vs. Cle.	9/27/70 (22 carries)



49ERS 100-YARD RECEIVERS SINCE 1970

119 – Brandon Aiyuk vs. Was.	12/13/20 (10 catches)
133 – Deebo Samuel at LAR	11/29/20 (11 catches)
184 – Richie James vs. GB	11/5/20 (9 catches)
115 – Brandon Aiyuk at NE	10/25/20 (6 catches)
109 – George Kittle vs. LAR	10/18/20 (7 catches)
183 – George Kittle vs. Phi.	10/4/20 (15 catches)
102 – Deebo Samuel at Sea.	12/29/19 (5 catches)
134 – George Kittle vs. Atl.	12/15/19 (13 catches)
157 – Emmanuel Sanders at NO	12/8/19 (7 catches)
129 – George Kittle vs. GB	11/24/19 (6 catches)
134 – Deebo Samuel vs. Arz.	11/17/19 (8 catches)
112 – Deebo Samuel vs. Sea.	11/11/19 (8 catches)
112 – Emmanuel Sanders at Arz.	10/31/19 (7 catches)
103 – George Kittle at LAR	10/13/19 (8 catches)
149 – George Kittle at LAR	12/30/18 (9 catches)
210 – George Kittle vs. Den.	12/9/18 (7 catches)
129 – Dante Pettis at Sea.	12/2/18 (5 catches)
108 – George Kittle vs. Oak.	11/1/18 (4 catches)
126 – Marquise Goodwin at GB	10/15/18 (4 catches)
125 – George Kittle at LA Chargers	9/30/18 (6 catches)
100 – George Kittle at LA Rams	12/31/17 (4 catches)
114 – Marquise Goodwin vs. Ten.	12/17/17 (10 catches)
106 – Marquise Goodwin at Hou.	12/10/17 (6 catches)
116 – Marquise Goodwin at Ind.	10/8/17 (5 catches)
142 – Pierre Garçon vs. LAR	9/21/17 (7 catches)
106 – Quinton Patton vs. NO	11/6/16 (6 catches)
102 – Jeremy Kerley vs. Arz.	10/0/10/0 11
102 – Anguan Boldin vs. Bal.	
107 – Anguan Boldin at NYG	10/11/15 (8 catches)
120 – Torrey Smith at Pit.	9/20/15 (6 catches)
137 – Anguan Boldin vs. Was.	
103 – Stevie Johnson at Arz.	, ,
149 – Anguan Boldin at Arz.	10/00/10 (0+)
102 – Michael Crabtree vs. Atl.	
180 – Vernon Davis vs. Arz.	10/13/13 (8 catches)
208 – Anguan Boldin vs. GB	9/8/13 (13 catches)
172 – Michael Crabtree vs. Arz.	12/30/12 (8 catches)
107 – Michael Crabtree at NE	12/16/12 (7 catches)
101 - Michael Crabtree at StL	12/2/12 (7 catches)
113 - Michael Crabtree vs. Buf.	10/7/12 (6 catches)
106 – Vernon Davis vs. Buf.	
118 – Vernon Davis at StL	1/1/12 (8 catches)
120 - Michael Crabtree vs. Arz.	11/20/11 (7 catches)
114 – Vernon Davis at Cin.	9/25/11 (8 catches)
122 – Michael Crabtree at StL	12/26/10 (6 catches)
106 - Joshua Morgan at SD	10/10/10 /7 astabas)
126 – Vernon Davis at GB	12/5/10 (4 catches)
105 – Michael Crabtree vs. Phi.	10/10/10 (9 catches)
104 – Vernon Davis vs. Phi.	10/10/10 (5 catches)
102 – Frank Gore at KC	9/26/10 (9 catches)
111 – Vernon Davis at Sea.	
108 – Vernon Davis at GB	11/22/09 (6 catches)
102 – Vernon Davis vs. Ten.	
125 – Isaac Bruce at Dal.	11/23/08 (8 catches)
120 – Arnaz Battle at NO	9/28/08 (7 catches)
153 – Isaac Bruce at Sea.	
131 – Antonio Bryant vs. StL	, ,
114 – Antonio Bryant at Arz.	
119 – Brandon Lloyd vs. Sea.	
102 – Brandon Lloyd at Arz.	
142 – Brandon Lloyd vs. Dal.	
101 – Cedrick Wilson vs. Car.	•
20011	

162 – Eric Johnson vs. Arz.	10/10/04 (13 catches)
113 – Eric Johnson vs. StL	10/3/04 (10 catches)
112 – Curtis Conway at NO	9/19/04 (8 catches)
127 – Terrell Owens at Cin.	12/14/03 (8 catches)
155 – Terrell Owens vs. Pit.	11/17/03 (8 catches)
<u>152 – Terrell Owens vs. TB</u>	10/19/03 (6 catches)
112 – Terrell Owens vs. Chi.	9/7/03 (7 catches)
123 – Terrell Owens at Dal.	12/8/02 (12 catches)
166 – Terrell Owens vs. Phi.	11/25/02 (13 catches)
171 – Terrell Owens at SD	11/17/02 (7 catches)
191 – Terrell Owens at Oak.	11/3/02 (12 catches)
132 – Terrell Owens vs. Arz.	10/27/02 (8 catches)
116 – Terrell Owens at NO	1/6/02 (2 catches)
103 – Terrell Owens at Ind.	11/25/01 (6 catches)
100 – Terrell Owens vs. NO	11/11/01 (8 catches)
125 – Terrell Owens vs. Det.	11/4/01 (9 catches)
<u>105 – Garrison Hearst at Chi.</u>	10/28/01 (4 catches)
183 – Terrell Owens at Atl.	10/14/01 (9 catches)
118 – Terrell Owens vs. Car.	10/7/01 (8 catches)
283 – Terrell Owens vs. Chi.	12/17/00 (20 catches)
129 – Terrell Owens vs. NO	12/10/00 (6 catches)
115 – Terrell Owens vs. StL	
	10/29/00 (8 catches)
112 – Charlie Garner at Car.	10/22/00 (7 catches)
176 – Terrell Owens vs. Oak.	10/8/00 (12 catches)
108 – Terrell Owens at StL	9/17/00 (6 catches)
143 – Jerry Rice at Atl.	1/3/00 (6 catches)
130 – J.J. Stokes at Atl.	1/3/00 (5 catches)
157 – Jerry Rice at Cin.	12/5/99 (9 catches)
145 – Terrell Owens at Cin.	12/5/99 (9 catches)
120 – Terrell Owens vs. StL	11/21/99 (6 catches)
115 – Jerry Rice at NE	12/20/98 (5 catches)
140 – Terrell Owens vs. NYG	11/30/98 (5 catches)
103 – Garrison Hearst vs. NO	11/22/98 (4 catches)
169 – Jerry Rice at Atl.	11/15/98 (10 catches)
120 – Terrell Owens at StL.	10/25/98 (5 catches)
<u>110 – J.J. Stokes vs. Ind.</u>	10/18/98 (9 catches)
162 – Jerry Rice vs. Atl.	9/27/98 (8 catches)
105 – Garrison Hearst vs. Atl.	9/27/98 (4 catches)
111 – J.J. Stokes vs. NYJ	9/6/98 (7 catches)
129 – Jerry Rice vs. Car.	12/8/96 (10 catches)
-	,
110 – Terrell Owens vs. Car.	12/8/96 (5 catches)
116 – Ted Popson vs. Cin.	10/20/96 (8 catches)
108 – Jerry Rice at StL	10/6/96 (7 catches)
127 – Jerry Rice at Car.	9/22/96 (10 catches)
153 – Jerry Rice at Atl.	12/24/95 (12 catches)
106 – J.J. Stokes at Atl.	12/24/95 (5 catches)
289 – Jerry Rice vs. Min.	12/18/95 (14 catches)
121 – Jerry Rice at Car.	12/10/95 (6 catches)
149 – Jerry Rice at Mia.	11/20/95 (8 catches)
161 – Jerry Rice at Dal.	11/12/95 (5 catches)
111 – Jerry Rice vs. Car.	11/5/95 (8 catches)
108 – Jerry Rice vs. NO	10/29/95 (8 catches)
181 – Jerry Rice at Det.	9/25/95 (11 catches)
167 – Jerry Rice vs. Atl.	9/10/95 (11 catches)
121 – Jerry Rice vs. Den.	12/17/94 (9 catches)
106 – Rickey Watters vs. Den.	12/17/94 (4 catches)
144 – Jerry Rice at SD	12/11/94 (12 catches)
165 – Jerry Rice vs. LA Rams	11/20/94 (16 catches)
147 – Jerry Rice at LA Rams	9/18/94 (11 catches)
103 – John Taylor at LA Rams	9/18/94 (7 catches)
169 – Jerry Rice vs. LA Raiders	9/5/94 (7 catches)
132 – Jerry Rice at Det.	12/19/93 (4 catches)



49ERS 100-YARD RECEIVERS SINCE 1970 (CONT.)

115 – John Taylor at Det.	12/19/93 (4 catches)
115 – John Taylor at Det. 105 – Jerry Rice at Atl.	12/11/93 (6 catches)
166 – Jerry Rice at LA Rams	11/28/93 (8 catches)
150 – John Taylor at LA Rams	11/28/93 (6 catches)
172 – Jerry Rice at TB	11/14/93 (8 catches)
155 – Jerry Rice vs. Phx.	10/24/93 (9 catches)
118 – Jerry Rice vs. TB	12/19/92 (7 catches)
133 – Jerry Rice vs. Phi.	11/29/92 (8 catches)
183 – Jerry Rice vs. Atl.	10/18/92 (7 catches)
159 – Mike Sherrard vs. Buf.	9/13/92 (6 catches)
112 – John Taylor vs. Buf.	9/13/92 (5 catches)
405 L D' Ob.:	12/23/91 (5 catches)
125 – Jerry Rice vs. Cni. 113 – John Taylor at Sea.	12/8/91 (7 catches)
154 – Jerry Rice vs. NO	12/1/91 (9 catches)
121 – John Taylor at LA Rams	11/25/91 (6 catches)
127 – John Taylor at EA Harris	11/3/91 (2 catches)
138 – Jerry Rice vs. Atl.	10/13/91 (7 catches)
150 – Jerry Rice vs. SD	9/8/91 (9 catches)
118 – Jerry Rice at Min.	12/30/90 (9 catches)
104 – Jerry Rice at LA Rams	12/17/90 (5 catches)
101 – Jerry Rice at Cin.	12/9/90 (8 catches)
147 – Jerry Rice at Cili.	11/11/90 (12 catches)
187 – Jerry Rice at GB	11/4/90 (6 catches)
00F L D' LAH	10/14/90 (13 catches)
225 – Jerry Rice at Ati. 132 – John Taylor at Hou.	10/7/90 (4 catches)
171 – Jerry Rice vs. Atl.	9/23/90 (8 catches)
125 – Brent Jones vs. Atl.	9/23/90 (5 catches)
160 – John Taylor vs. Was.	9/16/90 (8 catches)
101 – Jerry Rice vs. Chi.	12/24/89 (4 catches)
286 – John Taylor at LA Rams	12/11/89 (11 catches)
162 – John Taylor at EA Harris	12/3/89 (5 catches)
117 – Jerry Rice vs. NYG	11/27/89 (7 catches)
106 – Jerry Rice vs. GB	11/19/89 (9 catches)
112 – Jerry Rice vs. NE	10/22/89 (6 catches)
103 – Tom Rathman vs. NE	10/22/89 (11 catches)
149 – Jerry Rice at NO	10/8/89 (7 catches)
136 – John Taylor at Phi.	9/24/89 (6 catches)
164 – Jerry Rice at Phi.	9/24/89 (6 catches)
122 – Jerry Rice at TB	9/17/89 (8 catches)
163 – Jerry Rice at Ind.	9/10/89 (6 catches)
171 – Jerry Rice at SD	11/27/88 (6 catches)
10F James Diagree Mag	11/21/88 (3 catches)
163 – Jerry Rice vs. was. 163 – Jerry Rice at Sea.	9/25/88 (6 catches)
163 – Jerry Rice vs. Atl.	9/18/88 (8 catches)
109 – Jerry Rice at NYG	9/11/88 (4 catches)
126 – Jerry Rice vs. Cle.	11/29/87 (7 catches)
103 – Jerry Rice at TB	11/22/87 7 catches)
108 – Jerry Rice vs. NO	11/15/87 (4 catches)
104 – Mike Wilson at Cin.	9/20/87 (7 catches)
106 – Jerry Rice at Pit.	9/13/87 (8 catches)
204 – Jerry Rice at Was.	11/17/86 (12 catches)
156 – Jerry Rice vs. StL	11/9/86 (4 catches)
144 – Jerry Rice vs. Min.	10/12/86 (7 catches)
172 – Jerry Rice vs. Ind.	10/5/86 (6 catches)
120 – Jerry Rice vs. NO	9/21/86 (7 catches)
100 – Dwight Clark vs. NO	9/21/86 (7 catches)
157 – Jerry Rice at LA Rams	9/21/86 (7 catches) 9/14/86 (6 catches)
100 – Dwight Clark at TB	9/7/86 (7 catches)
100 - DWIGHT GIAIN AT 1D	arriou (r catches)

111 – Jerry Rice vs. Dal.	12/22/85 (7 catches)
241 – Jerry Rice vs. LA Rams	12/9/85 (10 catches)
132 – Roger Craig at LA Rams	10/27/85 (6 catches)
<u> 167 – Roger Craig at Atl.</u>	10/6/85 (12 catches)
<u> 125 – Renaldo Nehemiah vs. Min.</u>	12/8/84 (6 catches)
105 – Freddie Solomon at Cle.	11/11/84 (5 catches)
124 – Dwight Clark vs. Cin.	11/4/84 (7 catches)
<u> 127 – Dwight Clark at Hou.</u>	10/21/84 (5 catches)
105 – Dwight Clark vs. Was.	9/10/84 (5 catches)
103 – Freddie Solomon vs. Atl.	9/25/83 (6 catches)
121 – Freddie Solomon at StL	9/18/83 (3 catches)
104 – Dwight Clark at KC	12/26/82 (4 catches)
101 – Dwight Clark vs. Atl.	12/19/82 (8 catches)
135 – Dwight Clark vs. SD	12/11/82 (12 catches)
102 – Jeff Moore at LA Rams	12/2/82 (8 catches)
103 – Dwight Clark at StL	11/21/82 (6 catches)
<u> 127 – Dwight Clark at Den.</u>	9/19/82 (9 catches)
109 – Freddie Solomon at Den.	9/19/82 (4 catches)
106 – Dwight Clark vs. LA Raiders	9/12/82 (6 catches)
124 – Freddie Solomon at LA Rams	11/22/81 (5 catches)
128 – Dwight Clark vs. Atl.	11/8/81 (7 catches)
109 – Dwight Clark vs. LA Rams	10/25/81 (8 catches)
<u> 135 – Dwight Clark vs. Dal.</u>	10/11/81 (4 catches)
113 – Freddie Solomon vs. Chi.	9/13/81 (5 catches)
155 – Dwight Clark vs. NO	12/7/80 (6 catches)
<u>104 – Freddie Solomon at GB</u>	11/9/80 (5 catches)
<u> 148 – Dwight Clark at Dal.</u>	10/12/80 (8 catches)
132 – Freddie Solomon vs. Atl.	9/28/80 (5 catches)
<u>135 – Paul Hofer vs. StL</u>	9/14/80 (9 catches)
114 – Paul Hofer at NO	9/7/80 (7 catches)
130 – Paul Hofer at Atl.	12/16/79 (9 catches)
104 – Paul Hofer at NYG	10/14/79 (9 catches)
144 – Freddie Solomon vs. NO	9/23/79 (8 catches)
107 – Freddie Solomon at Min.	9/2/79 (4 catches)
110 – Freddie Solomon at Hou.	9/17/78 (3 catches)
130 – Gene Washington vs. Dal.	12/12/77 (5 catches)
112 – Gene Washington vs. Det.	10/23/77 (4 catches)
104 – Willie McGee at Sea.	9/26/76 (5 catches)
101 – Gene Washington at Phi.	11/30/75 (6 catches)
144 – Gene Washington at LA Rams	11/9/75 (5 catches)
121 – Gene Washington at Dal.	11/10/74 (7 catches)
133 – Ted Kwalick at Det.	11/4/73 (8 catches)
<u>101 – Dan Abramowicz vs. NO</u>	10/21/73 (4 catches)
118 – Gene Washington vs. Min.	10/14/73 (8 catches)
119 – Gene Washington vs. Min.	12/16/72 (4 catches)
114 – Gene Washington at Chi.	11/19/72 (4 catches)
164 – Gene Washington at GB	11/5/72 (6 catches)
102 – Ted Kwalick vs. NO	10/22/72 (2 catches)
126 – Ted Kwalick vs. NYG	10/15/72 (6 catches)
140 – Gene Washington vs. SD	9/17/72 (8 catches)
160 – Gene Washington vs. NE	10/31/71 (5 catches)
112 – Gene Washington at Phi.	10/3/71 (3 catches)
131 – Gene Washington at NO	12/13/70 (5 catches)
115 – Gene Washington vs. Atl.	12/6/70 (3 catches)
119 – Gene Washington at Chi.	11/8/70 (5 catches)
126 – Gene Washington vs. NO	10/18/70 (4 catches)
145 – Gene Washington at LA Rams	10/11/70 (7 catches)



FAITHFUL THE BAY

ALL-TIME RETURNS FOR TOUCHDOWNS

	ALL-TIME INTERCEPTION	N RETURNS F	OR TDs
Date	Player	Yds	<u>Opp.</u>
11/29/20 12/21/19	Kinlaw, Javon Warner, Fred	27 46	at LAR vs. LAR
9/8/19	Witherspoon, Ahkello	25	at TB
9/8/19	Sherman, Richard	31	at TB
9/30/18 12/24/17	Exum Jr., Antone Johnnson, Dontae	32 50	at LAC vs. Jax.
12/6/15	Ward, Jimmie	29	at Chi.
12/20/14	Bethea, Antoine	49	vs. SD
10/13/14 12/23/13	Johnson, Dontae Bowman, NaVorro	20 89	at StL vs. Atl.
10/6/13	Brock, Tramaine	18	vs. Hou.
11/25/12	Whitner, Donte	42	at NO
11/25/12 10/9/11	Brooks, Ahmad Rogers, Carlos	50 31	at NO vs. TB
1/2/11	Brown, Tarell	62	vs. Arz.
12/12/10	Goldson, Dashon	39	vs. Sea.
10/24/10 10/4/09	Willis Patrick	31 23	at Car. vs. StL
9/14/08	Willis, Patrick	86	at Sea.
12/31/06	Harris, Walt	28	at Den.
1/1/06 11/27/05	Spencer, Shawntae	40 61	vs. Hou. at Ten.
9/25/05	Parrish, Tony	34	vs. Dal.
9/7/03	Plummer, Ahmed	68	vs. Chi.
10/6/02 11/25/01	Bronson Zack	37 48	vs. StL at Ind.
10/28/01	Bronson, Zack	97	at Chi.
12/3/00	Brown, Tarell Goldson, Dashon McDonald, Ray Willis, Patrick Willis, Patrick Harris, Walt Adams, Mike Spencer, Shawntae Parrish, Tony Plummer, Ahmed Webster, Jason Bronson, Zack Bronson, Zack Montgomery, Monty Webster, Jason Walker, Darnell Shulters, Lance Norton, Ken Jr. Hanks, Merton	46 70	at SD
11/19/00 10/17/99	Walker, Darnell	70 27	vs. Atl. vs. Car.
	Shulters, Lance	64	at NO
1/3/98	Norton, Ken Jr.	23	vs. Min.*
12/15/97 9/29/96	Hanks, Merton Pope, Marquez	55 55	vs. Den. vs. Atl.
11/26/95	Davis, Eric	86	vs. StL
10/22/95	Norton, Ken Jr.	35	at StL
10/22/95 9/10/95	Norton, Ken Jr. McDonald, Tim	21 13	at StL vs. Atl.
9/3/95	McDonald, Tim	52	at NO
1/15/95	Davis, Eric	44	vs. Dal.*
12/11/94 11/6/94	Sanders, Deion McDonald, Tim	90 73	at SD at Was.
10/16/94	Sanders, Deion	93	at Atl.
9/25/94 11/22/93	Sanders, Deion	74 67	vs. NO
10/31/93	Hanks, Merton McGruder, Michael	31	vs. NO vs. LA Rams
10/3/93	Davis, Eric Johnson, John Carter, Michael Lott, Ronnie Fuller, Jeff	41	vs. Min.
9/6/92 1/12/91	Johnson, John Carter, Michael	56 61	at NYG vs. Was.*
1/6/90	Lott, Ronnie	58	vs. Was. vs. Min.*
1/9/88		48	vs. Min.*
11/9/86 10/26/86	Holmoe, Tom Nixon, Tory	78 88	vs. StL Cardinals at GB
10/26/86	Lott, Ronnie	55	at GB
10/5/86	McKyer, Tim	21	vs. Ind.
9/28/86 10/13/85	Holmoe, Tom Williamson, Carlton	66 43	at Mia. vs. Chi.
12/2/84	McLemore, Dana	54	at Atl.
11/25/84	Shell, Todd	53	at NO
12/19/83 10/16/83	Wright, Eric Hicks, Dwight	48 62	vs. Dal. at NO
9/18/83	Collier, Tim	32	at StL Cardinals
9/18/83	Hicks, Dwight	40	at StL Cardinals
9/8/83 12/26/82	Wright, Erič Lott, Ronnie	60 83	at Min. at KC
1/3/82	Lott, Ronnie	20	vs. NYG*
11/22/81	Lott, Ronnie	25	at LA Rams
10/11/81 10/4/81	Lott, Ronnie Hicks, Dwight	41 32	vs. Dal. at Was.
9/27/81	Lott, Ronnie	26	vs. NO
10/1/78	Leonard, Anthony	30	vs. Cin.
10/19/75 12/15/74	Allen, Nate Wilcox, Dave	37 21	vs. NO vs. NO
11/23/72	Vanderbundt, Skip	21	at Dal.
10/29/72	Vanderbundt, Skip	37	at Atl.
10/1/72 12/20/70	Simpson, Mike Johnson, Jimmy	32 36	at NO at Oak.
9/27/70	Phillips, Mel	35	vs. Cle.
10/26/69	Woitt, Johnny	57	at Bal.
11/24/68 * – Postseaso	Belk, Bill on	6	at Pit.
. 55155456	· 		

Date 11/24/68 9/15/68 12/11/66 11/24/66 11/22/59 11/30/58 10/27/57 12/8/56 10/16/55 10/17/54 9/26/54 12/6/53 10/12/52 10/14/51 11/5/50	Player Alexander, Kermit Hindman, Stan Randolph, Alvin Dowdle, Mike Johnson, Jimmy Mertens, Jerry Hazeltine, Matt Herchman, Bill Moegle, Dick Berry, Rex Brown, Hardy Berry, Rex Berry, Rex Burke, Don Livingston, Howie	Yds 66 25 94 27 35 30 13 54 32 44 41 34 29 35 65	at Pit. at Bal. Colts vs. Chi. at Det. at Atl. at Bal. Colts at Bal. Colts at Bal. Colts at Bal. Colts vs. Chi. vs. GB at Det. at Chi. vs. Was. vs. GB at Det. at Pit. at LA Rams
11/5/50	Livingston, Howie	35	at LA Rams

	ALL-TIME FUMBLE	RETURNS FOR	TDs
Date	Player	Yds	<u>Орр.</u>
11/17/19	Reed Jr., D.J.	4	vs. Arz.
11/11/19	Buckner, DeForest	12	vs. Sea.
9/7/14	Culliver, Chris	35	at Dal.
12/15/13	Hunter, Kendall	2_	at TB
10/27/13	Skuta, Dan	.47	at Jax.
10/20/13	Osgood, Kassim	end zone	at Ten.
12/16/12	Gore, Frank	9	at NE
9/30/12	Rogers, Carlos	51	at NYJ
10/4/09	McDonald, Ray	11	vs. StL
10/4/09 12/7/08	McKillop, Ścott	end zone	vs. StL
11/25/07	Staley, Joe Banta–Cain, Tully	end zone end zone	vs. NYJ at Arz.
10/8/06	Oliver, Melvin	12	vs. Oak.
10/2/05	Johnson, Derrick	78	at Arz. (Mex. City)
10/2/05	Smith, Derek	end zone	at Arz. (Mex. City)
11/28/04	Smith, Derek	46	vs. Mia.
10/31/04	Carpenter, Dwaine	80	at Chi.
10/26/03	Harris, Kwame	1	at Arz.
10/28/01	Peterson, Julian	26	at Chi.
10/24/99	Walker, Darnell	71	at Min.
10/17/99	McMillan, Mark	.41	vs. Car.
10/10/99	Bryant, Junior	end zone	at StL
12/15/97	Greene, Kevin	40	vs. Den.
11/10/97	Hanks, Merton	38	at Phi.
11/17/96	Doleman, Chris	end zone	vs. Bal.
12/24/95 12/3/95	Rice, Jerry Woodall, Lee	end zone 96	at Atl. vs. Buffalo
11/12/95	Hanks, Merton	38	at Dal.
10/16/94	McDonald, Tim	49	at Atl.
11/14/93	Tamm, Ralph	1	at TB
10/17/93	Davis, Eric	47	at Dal.
11/1/92	Sherrard, Mike	38	at Phx. Cardinals
12/23/91	Griffin, Don	99	vs. Chi.
11/12/89	Haley, Charles	3	vs. Atl.
12/27/87	Taylor, John	26	vs. LA Rams
12/1/85	Turner, Keena	65	at Was.
10/20/85	McIntyre, Guy	end zone	at Det.
9/22/85 12/2/84	McColl, Milt	28 33	at LA Raiders at Atl.
10/23/83	Johnson, Gary Board, Dwaine	end zone	at LA Rams
10/4/81	Hicks, Dwight	80	at Was.
10/3/76	Elam, Cleveland	31	vs. NYJ
11/16/75	Hart, Tommy	10	vs. Chi.
10/26/75	McGill, Ralph	14	at NE
12/15/74	Belk, Bill	19	vs. NO
12/2/73	Hall, Windlan	66	vs. Phi.
11/23/72	Vanderbundt, Skip	73	at Dal.
12/26/71	Hoskins, Bob	end zone	vs. Was.*
10/31/71	Blue, Forrest	25	vs. NE
10/24/71	Hart, Tommy	63	at StL Cardinals
10/19/69	Lakes, Roland	2 12	vs. Atl.
10/27/68 10/15/67	Witcher, Dick Windsor, Bob	2	at Det. at Phi.
12/11/66		14	vs. Chi.
10/9/66	Alexander, Kermit Hazeltine, Matt	22	vs. GB
11/28/65	Kopay, Dave	end zone	at Min.
11/14/65	Miller, Clark	75	at Det.
11/14/65	Wilcox, Dave	8	at Det.
10/24/65	Chapple, Jack	8	vs. Min.
9/19/65	Krueger, Charlie	6	vs. Chi.
10/14/62	Woodson, Abe	37	at Chi.
10/18/59	Hazeltine, Matt	40	at Det.





ALL-TIME BLOCKED FGs RETURNED FOR TDs (1970-Present) <u>Date</u> 9/27/09 Opp. <u>Player</u> <u>Yds</u> Clements, Nate 59 at Min. 10/19/08 Clements, Nate 74 at NYG 10/12/08 Strickland, Donald 41 vs. Phi. 10/15/89 Jackson, Johnnie 62 at Dal. 9/26/71 Taylor, Bruce 58 at NO 12/13/70 Taylor, Bruce 92 at NO

	ALL TIME BUNE	DETURNO FOR TR	
	ALL-TIME PUNT	RETURNS FOR TDs	
<u>Date</u>	<u>Player</u>	<u>Yds</u>	<u>Орр.</u>
9/11/11	Ginn Jr., Ted	55	vs. Sea.
12/26/10	Ginn Jr., Ted	78	at StL
9/11/05	Amey, Otis	75	vs. StL
10/10/04	Battle, Arnaz	71	vs. Arz.
12/1/02	Williams, Jimmy	89	vs. Sea.
12/27/98	McQuarters, R.W.	72	vs. StL
11/10/97	Levy, Chuck	73	at Phi.
12/18/95	Carter, Dexter	78	vs. Min.
10/3/93	Carter, Dexter	72	vs. Min.
11/9/92	Hanks, Merton	48	at Atl.
11/21/88	Taylor, John	95	vs. Was.
10/2/88	Taylor, John	77	vs. Det.
12/14/87	McLemore, Dana	83	vs. Chi.
11/23/86	Griffin, Don	76	vs. Atl.
10/8/84	McLemore, Dana	79	at NYG
12/19/83	McLemore, Dana	56	vs. Dal.
1/2/83	McLemore, Dana	93	vs. LA Rams
12/7/80	Solomon, Freddie	57	vs. NO
10/26/80	Solomon, Freddie	53	vs. TB
10/17/76	Leonard, Anthony	60	vs. NO
9/26/76	McGill, Ralph	50	at Sea.
11/24/74	Moore, Manfred	88	vs. Atl.
12/11/66	Alexander, Kermit	44	vs. Chi.
11/15/64	Alexander, Kermit	70	vs. GB
10/21/62	Woodson, Abe	85	at GB
11/5/61	Woodson, Abe	80	vs. Det.
12/16/56	Arenas, Joe	67	at Bal. Colts
10/19/52	McElhenny, Hugh	94	at Chi.
19.26/52	O'Donahue, Pat	23	vs. Dal.
10/28/51	Nomellini, Leo	20	vs. LA Rams
* - Postseason			

ALL-TIME KICKOFF RETURNS FOR TDs							
<u>Date</u>	<u>Player</u>	<u>Yds</u>	<u>Орр.</u>				
12/16/18	James, Richie	97	vs. Sea.				
9/11/11	Ginn Jr., Ted	102	vs. Sea.				
11/10/08	Rossum, Allen	104	at Arz.				
11/2/03	Wilson, Cedrick	95	vs. StL				
1/11/98	Levy, Chuck	95	vs. GB*				
11/16/97	Kirby, Terry	101	vs. Car.				
11/6/94	Carter, Dexter	96	at Was.				
12/1/91	Carter, Dexter	98	vs. NO				
12/20/87	Cribbs, Joe	92	vs. Atl.				
12/1/85	Monroe, Carl	95	at Was.				
11/22/81	Lawrence, Amos	92	at LA Rams				
11/2/80	Owens, James	101	at Det.				
11/18/79	Owens, James	85	vs. Den.				
11/19/78	Williams, Dave	89	vs. LA Rams				
12/4/77	Williams, Dave	80	at Min.				
12/23/72	Washington, Vic	97	vs. Dal.*				
10/29/72	Washington, Vic	98	at Atl.				
11/17/63	Woodson, Abe	99	at NYG				
9/29/63	Woodson, Abe	95	at Min.				
9/15/63	Woodson, Abe	103	vs. Min.				
10/1/61	Woodson, Abe	98	at Det.				
12/18/60	Lyles, Lenny	97	vs. Bal. Colts				
11/22/59	Woodson, Abe	105	at LA Rams				
11/4/56	Arenas, Joe	90	vs. Det.				

ALL-TIME BLOCKED PUNTS RETURNED FOR TDs

(1970-Present)

<u>Date</u>	<u>Player</u>	<u>Yds</u>	<u>Opp.</u>
10/3/10	Taylor Mays	0	at Atl.
9/25/77	Mike Baldassin	0	vs. Mia.
9/21/75	Dave Washington	15	at Min.
12/15/73	Windlan Hall	0	vs. Pit.

ALL-TIME 1,000/3,000 YARD SEASONS

	RUSHING			RECEIVING		PASSING		
Yds	<u>Player</u>	<u>Year</u>	Yds	Player	Year	Yds	<u>Player</u>	Year
1,695	Frank Gore	2006	1,848	Jerry Rice	1995	4,278	Jeff Garcia	2000
1,570	Garrison Hearst	1998	1,570	Jerry Rice	1986	4,170	Steve Young	1998
1,502	Roger Craig	1988	1,503	Jerry Rice	1993	4,023	Steve Young	1993
1,262	Wendell Tyler	1984	1,502	Jerry Rice	1990	3,978	Jimmy Garoppolo	2019
1,229	Charlie Garner	1999	1,499	Jerry Rice	1994	3,969	Steve Young	1994
1,214	Frank Gore	2012	1,483	Jerry Rice	1989	3,944	Joe Montana	1990
1,211	Frank Gore	2011	1,451	Terrell Owens	2000	3,910	Joe Montana	1983
1,206	Garrison Hearst	2001	1,412	Terrell Owens	2001	3,653	Joe Montana	1985
1,203	Delvin Williams	1976	1,377	George Kittle	2018	3,652	Steve DeBerg	1979
1,142	Charlie Garner	2000	1,344	Dave Parks	1965	3,630	Joe Montana	1984
1,128	Frank Gore	2013	1,306	Jerry Rice	1988	3,565	Joe Montana	1981
1,120	Frank Gore	2009	1,300	Terrell Owens	2002	3,538	Jeff Garcia	2001
1,106	Frank Gore	2014	1,254	Jerry Rice	1996	3,521	Joe Montana	1989
1,102	Frank Gore	2007	1,206	Jerry Rice	1991	3,465	Steve Young	1992
1,054	Roger Craig	1989	1,201	Jerry Rice	1992	3,369	Colin Kaepernick	2014
1,050	Roger Craig	1985	1,179	Anquan Boldin	2013	3,344	Jeff Garcia	2002
1,049	Joe Perry	1954	1,157	Jerry Rice	1998	3,200	Steve Young	1995
1,036	Frank Gore	2008	1,105	Michael Crabtree	2012	3,197	Colin Kaepernick	2013
1,036	J.D. Smith	1959	1,105	Dwight Clark	1981	3,144	Alex Smith	2011
1,024	Kevan Barlow	2003	1,102	Terrell Owens	2003	3,112	John Brodie	1965
1,019	Garrison Hearst	1997	1,100	Gene Washington	1970	3,054	Joe Montana	1987
1,018	Joe Perry	1953	1,097	Terrell Owens	1998	3,029	Steve Young	1997
1,013	Ricky Watters	1992	1,078	Jerry Rice	1987	3,020	John Brodie	1968
			1,077	John Taylor	1989			
			1,062	Anquan Boldin	2014			
			1,053	George Kittle	2019			
			1,032	R.C. Owens	1961			
			1,016	Roger Craig	1985			

JIDE **485**



49ERS YEARLY STATISTICAL LEADERS

	RUSHING (BASED ON YARDS)								
Year	Player	Att	Yds	Avg	Lg	TD	Rank		
1946	Standlee, Norm	134	683	5.1		2			
1947	Strzykalski, John	143	906	6.3	50	5			
1948	Strzykalski, John	141	915	6.5	_	4			
1949	Perry, Joe	115	783	6.8	59	8			
1950	Perry, Joe	124	647	5.2	78t	5	5		
1951	Perry, Joe	136	677	5.0	58t	3	5		
1952	Perry, Joe	158	725	4.6	78t	8	3		
1953	Perry, Joe	192	1,018	5.3	51t	10	1		
1954	Perry, Joe	173	1,049	6.1	58	8	1		
1955	Perry, Joe	156	701	4.5	42	2	5		
1956	McElhenny, Hugh	185	916	5.0	86t	8	3		
1957	McElhenny, Hugh	102	478	4.7	61	1	15		
1958	Perry, Joe	125	758	6.1	73t	4	3		
1959	Smith, J.D.	207	1,036	5.0	73t	10	2		
1960	Smith, J.D.	174	780	4.5	41	5	5		
1961	Smith, J.D.	167	823	4.9	33	8	5		
1962	Smith, J.D.	258	907	3.5	28	6	6		
1963	Smith, J.D.	162	560	3.5	52t	5	13		
1964	Kopay, Dave	75	271	3.6	18	0	32		
1965	Willard, Ken	189	778	4.1	32	5	4		
1966	Willard, Ken	191	763	4.0	49	5	<u>5</u>		
<u>1967</u>	Willard, Ken	169	510	3.0	20	5	17		
1968	Willard, Ken	227	967	4.3	69t	7	2		
1969	Willard, Ken	171	557	3.3	18	7	13		
<u>1970</u>	Willard, Ken	236	789	3.3	20	7	9/6		
<u>1971</u>	Willard, Ken	216	855	4.0	49	4	15/9		
1972	Washington, Vic	141	468	3.3	33	3	42/20		
1973	Washington, Vic	151	534	3.5	25	8	32/15		
1974	Jackson, Wilbur	174	705	4.1	64	0	17/8		
<u>1975</u>	Williams, Delvin	117	631	5.4	52	3	21/13		
<u>1976</u>	Williams, Delvin	248	1,203	4.9	80t	7	3/2		
<u>1977</u>	Williams, Delvin	268	931	3.5	40	7	10/5		
<u>1978</u>	Simpson, O.J.	161	593	3.7	34	1	39/19		
<u>1979</u>	Hofer, Paul	123	615	5.0	47	7	33/17		
1980	Cooper, Earl	171	720	4.2	47	5	23/12		
<u>1981</u>	Patton, Ricky	152	543	3.6	28	4	35/16		
1982	Moore, Jeff	85	281	3.3	19	4	37/16		
1983	Tyler, Wendell	176	856	4.9	39	4	19/10		
1984	Tyler, Wendell	246	1,262	5.1	40	7	5/5		
1985	Craig, Roger	214	1,050	4.9	62t	9	13/8		
1986	Craig, Roger	204	830	4.1	25	7_	13/8		
1987	Craig, Roger	215	815	3.8	25	3	8/5		
1988	Craig, Roger	310	1,502	4.8	46t	9	3/2		
1989	Craig, Roger	271	1,054	3.9	27	6	10/5		
1990	Carter, Dexter	114	460	4.0	74t	1	39/19		
1991	Henderson, Keith	137	561	4.1	25	2	30/11		
1992	Watters, Ricky	206	1,013	4.9	43	9	13/8		
1993	Watters, Ricky	208	950	4.6	39	10	12/8		
1994	Watters, Ricky	239	877	3.7	23	6	15/8		
1995	Loville, Derek	218	723	3.3	27	10	24/13		
<u>1996</u>	Kirby, Terry	134	559	4.2	31	3	33/15		
1997	Hearst, Garrison	234	1,019	4.4	51 06t	4	15/7		
1998	Hearst, Garrison	310	1,570	<u>5.1</u>	96t	7	3/2		
1999	Garner, Charlie	241	1,229	5.1	53	4	8/5		
2000	Garner, Charlie	258	1,142	4.4	42	7	16/7		
2001	Hearst, Garrison	252	1,206	4.8	43t	4	10/5		

		PASSI	NG (B	ASED	ON YAR	(DS)			
Year	Player	Att	Cmp	Pct	Yds	TD	INT	Rtg	Rank
1946	Albert, Frank	197	104	52.9	1,404	14	14		
1947	Albert, Frank	242	128	52.9	1,692	18	15		
1948	Albert, Frank	264	154	58.3	1,990	29	10	_	
1949	Albert, Frank	260	129	49.6	1,862	27	16		
1950	Albert, Frank	306	155	50.7	1,767	14	23	52.6	8
1951	Albert, Frank	166	90	50.7	1,116	5	10	60.2	8
1952	Tittle, Y.A.	208	106	51.0	1,407	11	12	66.4	5
1953	Tittle, Y.A.	259	149	57.5	2,121	20	16	84.0	3
1954	Tittle, Y.A.	295	170	57.6	2,205	9	9	78.7	7
1955	Tittle, Y.A.	287	147	51.2	2,185	17	28	56.6	4
1956	Tittle, Y.A.	218	124	56.9	1,641	7	12	68.6	7
1957	Tittle, Y.A.	279	176	63.1	2,157	13	15	80.6	6
1958	Tittle, Y.A.	208	120	57.7	1,467	9	15	63.9	3
1959	Tittle, Y.A.	199	102	51.3	1,331	10	15	58.0	4
1960	Brodie, John	207	103	49.8	1,111	6	9	57.5	5
1961	Brodie, John	283	155	54.8	2,588	14	12	84.7	4
1962	Brodie, John	304	175	57.6	2,272	18	16	79.0	6
1963	McHan, Lamar		83	42.3	1,243	8	11	54.3	15
1964	Brodie, John	392	193	49.2	2,498	14	16	64.6	12
1965	Brodie, John	391	242	61.9	3,112	30	16	95.3	3
1966	Brodie, John	427	232	54.3	2,810	16	22	65.8	8
1967	Brodie, John	349	168	48.1	2,013	11	16	57.6	11
1968	Brodie, John	404	234	57.9	3,020	22	21	78.0	3
1969	Brodie, John	347	194	55.9	2,405	16	15	74.9	7
1970	Brodie, John	378	223	59.0	2,941	24	10	93.8	1/1
1971	Brodie, John	387	208	53.7	2,642	18	24	65.0	12/6
1972	Spurrier, Steve	269	147	54.6	1,983	18	16	75.9	8/5
1973	Brodie, John	194	98	50.5	1,126	3	12	43.0	N/A
1974	Owen, Tom	184	88	47.8	1,327	10	15	56.1	25/11
1975	Snead, Norm	189	108	57.1	1,337	9	10	73.0	11/5
1976	Plunkett, Jim	243	126	51.9	1,592	13	16	63.0	17/8
1977	Plunkett, Jim	248	128	51.6	1,693	9	14	62.1	17/8
1978	DeBerg, Steve	302	137	45.4	1,570	8	22	40.0	28/17
1979	DeBerg, Steve	578	347	60.0	3,652	17	21	73.1	13/5
1980	Deberg, Steve	321	186	57.9	1,998	12	17	66.7	25/13
1981	Montana, Joe	488	311	63.7	3,565	19	12	88.4	4/1
1982	Montana, Joe	346	213	61.6	2,613	17	11	88.0	5/3
1983	Montana, Joe	515	332	64.5	3,910	26	12	94.6	5/3
1984	Montana, Joe	432	279	64.6	3,630	28	10	102.9	2/1
1985	Montana, Joe	494	303	61.3	3,653	27	13	91.3	3/1
1986	Montana, Joe	307	191	62.2	2,236	8	9	80.7	9/2
<u>1987</u>	Montana, Joe	398	266	66.8	3,054	31	13	102.1	1/1
1988	Montana, Joe	397	238	59.9	2,981	18	10	87.9	6/3
1989	Montana, Joe	386	271	70.2	3,521	26	8	112.4	1/1
<u>1990</u>	Montana, Joe	520	321	61.7	3,944	26	16	89.0	7/3
1991	Young, Steve	279	180	64.5	2,517	17	8	101.8	1/1
1992	Young, Steve	402	268	66.7	3,465	25	7	107.0	1/1
1993	Young, Steve	462	314	68.0	4,023	29	16	101.5	1/1
1994	Young, Steve	461	324	70.3	3,969	35	10	112.8	1/1
1995	Young, Steve	447	299	66.9	3,200	20	11	92.3	5/4
1996	Young, Steve	316	214	67.7	2,410	14	6	97.2	1/1
<u>1997</u>	Young, Steve	356	241	67.7	3,029	19	6	104.7	1/1
1998	Young, Steve	517	322	62.3	4,170	36	12	101.1	3/2
1999	Garcia, Jeff	375	225	60.0	2,544	11	11	77.9	17/10
2000	Garcia, Jeff	561	355	63.3	4,287	31	10	97.6	5/4
2001	Garcia, Jeff	504	316	62.7	3,538	32	12	94.8	3/2



49ERS YEARLY STATISTICAL LEADERS (CONT.)

RUSHING (BASED ON YARDS)								
Year	Player	Att	Yds	Avg	Lg	TD	Rank	
2002	Hearst, Garrison	215	972	4.5	40	8	21/9	
2003	Barlow, Kevan	201	1,024	5.1	78t	6	17t/6t	
2004	Barlow, Kevan	244	822	3.4	60	7	26/12	
2005	Gore, Frank	127	608	4.8	72t	3	32/14	
2006	Gore, Frank	312	1,695	5.4	72	8	3/1	
2007	Gore, Frank	260	1,102	4.2	43t	5	13/5	
2008	Gore, Frank	240	1,036	4.3	41t	6	13t/9	
2009	Gore, Frank	229	1,120	4.9	80t	10	11t/5	
2010	Gore, Frank	203	853	4.2	64	3	21/8	
2011	Gore, Frank	282	1,211	4.3	55	8	6/3	
2012	Gore, Frank	258	1,214	4.7	37	8	10/5	
2013	Gore, Frank	276	1,128	4.1	51	9	9/7	
2014	Gore, Frank	255	1,106	4.3	52t	4	9/5	
2015	Hyde, Carlos	115	470	4.1	22	3	47/24	
2016	Hyde, Carlos	217	988	4.6	47	6	14/6	
2017	Hyde, Carlos	240	938	3.9	61	8	13/5	
2018	Breida, Matt	153	814	5.3	66t	3	21/11	
2019	Mostert, Raheem	137	772	5.6	41t	8	26/12	
2020	Wilson Jr., Jeff	126	600	4.8	34	7	35/19	

PASSING (BASED ON YARDS)											
Year	Player	Att	Cmp	Pct	Yds	TD	INT	Rtg	Rank		
2002	Garcia, Jeff	528	328	62.1	3,344	21	10	85.6	11t/4		
2003	Garcia, Jeff	392	225	57.4	2,704	18	13	80.1	15/8		
2004	Rattay, Tim	325	198	60.9	2,169	10	10	78.1	20/10		
2005	Smith, Alex	165	84	50.9	875	1	11	40.8	DNQ		
2006	Smith, Alex	442	257	58.1	2,890	16	16	74.8	22/11		
2007	Dilfer, Trent	219	113	51.6	1,166	7	12	55.1	N/A		
2008	Hill, Shaun	288	181	62.8	2,046	13	8	87.5	12/7		
2009	Smith, Alex	372	225	60.5	2,350	18	12	81.5	19/9		
2010	Smith, Alex	342	204	59.6	2,370	14	10	82.1	21/9		
2011	Smith, Alex	445	273	61.3	3,144	17	5	90.7	9/7		
2012	Kaepernick, C.	218	136	62.4	1,814	10	3	98.3	DNQ		
2013	Kaepernick, C.	416	243	58.4	3,197	21	8	91.6	20/10		
2014	Kaepernick, C.	452	274	60.6	3,165	17	10	85.1	17/9		
2015	Gabbert, Blaine	282	178	63.1	2,031	10	7	86.2	30/15		
2016	Kaepernick, C.	331	196	57.7	2,241	16	4	90.7	29/14		
2017	Beathard, C.J.	224	123	54.9	1,430	4	6	69.2	34/18		
2018	Mullens, Nick	274	176	64.2	2,277	13	10	90.8	30/16		
2019	Garoppolo, J.	476	329	69.1	3,978	27	13	102.0	12/8		
2020	Mullens, Nick	326	211	64.7	2,437	12	12	84.1	26/13		



49ERS YEARLY STATISTICAL LEADERS

RECEIVING (BASED ON CATCHES)												
Year	Player	No	Yds	Avg	Lg	TD	Rank					
1946	Beals, Alyn	40	586	14.7	_	10						
1947	Beals, Alyn	47	655	13.9	54	10						
1948	Beals, Alyn	46	591	12.8	_	14	_					
1949	Beals, Alyn	44	678	15.4	_	12	_					
1950	Loyd, Alex	32	402	12.6	38	0	18					
1951	Soltau, Gordy	59	826	14.0	48t	7	2					
1952	Soltau, Gordy	55	774	14.1	49t	7	4					
1953	Wilson, Billy	51	840	16.5	61t	10	6					
1954	Wilson, Billy	60	830	13.8	43	5	1					
1955	Wilson, Billy	53	831	15.7	72t	7	2					
1956	Wilson, Billy	60	889	14.8	77t	5	1					
1957	Wilson, Billy	52	757	14.6	40	6	1					
1958	Conner, Clyde	49	512	10.4	26	5	5					
1959	Wilson, Billy	44	540	12.3	57t	4	6					
1960	Conner, Clyde	38	531	14.0	65t	2	1					
1961	Owens, R.C.	55	1,032	18.8	54	5	7					
1962	Casey, Bernie	53	819	15.5	48t	6	11					
1963	Casey, Bernie	47	762	16.2	68t	7	14					
1964	Casey, Bernie	58	808	13.9	63t	4	6					
1965	Parks, Dave	80	1,344	16.8	53t	12	1					
1966	Parks, Dave	66	974	14.8	65t	5	3					
1967	Witcher, Dick	46	705	15.3	63t	3	17					
1968	McNeil, Clifton	71	994	14.0	65t	7	1					
1969	Washington, Gene	51	711	13.9	52	3	10					
	Cunningham, Doug, RB	51	484	9.5	58	0	11					
1970	Washington, Gene	53	1,100	20.8	79t	12	4/3					
1971	Kwalick, Ted	52	664	12.8	42t	5	4/2					
1972	Washington, Gene	46	918	20.0	62t	12	13/7					
1973	Kwalick, Ted	47	729	15.5	48	5	10/6					
1974	Schreiber, Larry, RB	30	217	7.2	16	1	60/36					
1975	Washington, Gene	44	735	16.7	68t	9	31/10					
1976	Washington, Gene	33	457	13.8	55t	6	52/25					
	Jackson, Wilbur, RB	33	324	9.8	32	1	53/27					
1977	Washington, Gene	32	638	19.9	47t	5	52/22					
1978	Solomon, Freddie	31	458	14.8	58t	2	83/42					
1979	Hofer, Paul, RB	58	662	11.4	44	2	17/7					
1980	Cooper, Earl, RB	83	567	6.8	66t	4	2/1					
1981	Clark, Dwight	85	1,105	13.0	78t	4	2/1					
	Clark, Dwight	60	913	15.2	51	5	1/1					
1983	Clark, Dwight	70	840	12.0	46t	8	11/5					
1984	Craig, Roger, RB	71	675	9.5	64t	3	11/6					
1985	Craig, Roger, RB	92	1,016	11.0	73	6	1/1					
1986	Rice, Jerry	86	1,570	18.3	66t	15	2/1					
1987	Craig, Roger, RB	66	492	7.5	35t	1	3/2					
1988	Craig, Roger, RB	76	534	7.0	22	1	7/5					
1989	Rice, Jerry	82	1,483	18.1	68t	17	5/4					
1990	Rice, Jerry	100	1,502	15.0	64t	13	1/1					
1991	Rice, Jerry	80	1,206	15.1	73t	14	5/3					
1992	Rice, Jerry	84	1,201	14.3	80t	10	5/3					
1993	Rice, Jerry	98	1,503	15.3	80t	15	2/2					
1994	Rice, Jerry	112	1,499	13.4	69t	13	2/1					
1995	Rice, Jerry	+122	*1,848	15.1	81t	15	2/2					
1996	Rice, Jerry	108	1,254	11.6	39	8	1/1					
1997	Owens, Terrell	60	936	15.6	56t	8	32t/13t					
1998	Rice, Jerry	82	1,157	14.1	75t	9	7t/3t					
1999	Rice, Jerry	67	830	12.4	62	<u>5</u>	31t/19					
2000	Owens, Terrell	97	1,451	15.0	69t	13	5/2					
2001	Owens, Terrell	93	1,412	15.2	60t	16	9/4					
2001	Owens, Terrell	100	1,300	13.0	76t	13	4t/2					
2002	Owens, Terrell	80	1,102	13.8	75t	9	12/7					
2003	OWOIIS, IGHTH	00	1,102	10.0	<i>i</i> Jl	<u> </u>	12/1					

	PUNTING (BASE					
<u>Year</u>	Player	No	Avg	Lg	Blck	Rank
1946	Albert, Frank	54	41.0	73	0	
1947	Albert, Frank	40	44.0	69	1	
1948	Albert, Frank	35	44.8	82	0	
1949	Albert, Frank	31	48.2	<u>72</u>	0	
1950 1951	<u>Lillywhite, Verl</u> Albert, Frank	26 34	39.1 44.3	<u>57</u> 66	0	11 2
1952	Albert, Frank	68	42.6		0	5
1953	Powers, Jim	42	40.6	55	1	8
1954	Brown, Pete	49	37.5	51	0	11
1955	Luna, Bob	63	40.6	63	3	8
1956	Morrall, Earl	45	37.9	57	0	16
1957	Jessup, Bill	38	43.6	62	0	13
1958	Atkins, Bill	25	39.3	51	0	11
1959	Davis, Tommy	59	45.7	71	0	3
<u>1960</u>	Davis, Tommy	62	44.1	74	0	3
<u>1961</u>	Davis, Tommy	50	45.4	67	0	3
1962	Davis, Tommy	48	45.6	82	0	1
<u>1963</u>	Davis, Tommy	73	45.4	64	2	4
<u>1964</u>	Davis, Tommy	79	45.6	68	0	4
<u>1965</u>	Davis, Tommy	54	45.8	65	0	2
1966	Davis, Tommy	63	41.4	60	0	6
1967	Spurrier, Steve	73	37.6	61	1	12
1968	Spurrier, Steve	68	39.0	54	0	12
1969	Kilgore, Jon	36	40.3	72	0	9
1970	Spurrier, Steve	75	38.4	58	0	14/11
1971	McCann, Jim	49	38.7	54	1	25/12
1972	McCann, Jim	64	39.7	63	1	21/10
1973	Wittum, Tom	79	43.7	62	<u>0</u> 1	4/1 4/2
1974 1975	Wittum, Tom Wittum, Tom	68 67	41.2 41.9	67 64	3	3/2
1976	Wittum, Tom	89	40.8	68	2	3/2
1977	Wittum, Tom	77	36.4	54	3	26/13
1978	Connell, Mike	96	37.3	59	1	21/10
1979	Melville, Dan	71	37.0	53	1	25/14
1980	Miller, Jim	77	40.9	65	0	10/5
1981	Miller, Jim	93	41.5	65	0	15/6
1982	Miller, Jim	44	38.1	80	1	25/13
1983	Orosz, Tom	65	39.3	61	1	25/11
1984	Runager, Max	56	41.8	59	1	17/17
1985	Runager, Max	86	39.8	57	1	26/13
1986	Runager, Max	83	41.6	62	2	10/6
1987	Runager, Max	55	39.2	56	1	22/11
1988	Helton, Barry	78	39.3	53	1	21/11
<u>1989</u>	Helton, Barry	55	40.5	56	1	12/8
<u>1990</u>	Helton, Barry	69	36.8	56	1	28/1
<u>1991</u>	Prokop, Joe	40	38.5	58	0	27/13
1992	Wilmsmeyer, Klaus	49	39.1	58	0	26/14
1993	Wilmsmeyer, Klaus	42	40.9	61	0	23/11
1994	Wilmsmeyer, Klaus	54	41.4	60	0	14t/7t
1995	Thompson, Tommy	<u>57</u>	40.6	65	0	25/13t
1996	Thompson, Tommy	73	44.1	65	2	10/4
1997	Thompson, Tommy	78 60	40.8	<u>55</u>	1	30/15
1998	Roby, Reggie Stanley, Chad	60	41.9	66 70	0	22/9 26/11
1999 2000	Stanley, Chad	69 69	39.7 39.5	70 56	<u>2</u> 1	26/11 27/12
2000	Baker, Jason	69	40.8	64	0	23/13
2002	Baker, Jason	42	40.8	51	0	25t/13
2002	LaFleur, Bill	68	38.7	56	1	29t/16
2004	Lee, Andy	96	41.6	81	0	20/10
2005	Lee, Andy	107	41.6	58	1	25/12
					•	



49ERS YEARLY STATISTICAL LEADERS (CONT.)

	RECEIVIN	G (BAS	ED ON CA	ATCHES)			
<u>Year</u>	Player	No	Yds	Avg	Lg	TD	Rank
2004	Johnson, Eric, TE	82	825	10.1	25	2	35/14
2005	Lloyd, Brandon	48	733	15.3	89t	5	44/20
2006	Gore, Frank, RB	61	485	8.0	39	1	40t/21t
2007	Gore, Frank, RB	53	436	8.2	23t	1	54t/27t
2008	Bruce, Isaac	61	835	13.7	63	7	37/19
2009	Davis, Vernon, TE	78	965	12.4	73t	13	19t/10
2010	Davis, Vernon, TE	56	914	16.3	66t	7	51/23
2011	Crabtree, Michael	72	874	12.1	52t	4	24t/15t
2012	Crabtree, Michael	85	1,105	13.0	49t	9	14/9
2013	Boldin, Anquan	85	1,179	13.9	63	7	16/10
2014	Boldin, Anquan	83	1,062	12.8	76t	5	18/11
2015	Boldin, Anguan	69	789	11.4	51	4	37t/19t
2016	Kerley, Jeremy	64	667	10.4	33t	3	64/35
2017	Hyde, Carlos	59	350	5.9	18	0	43t/25
2018	Kittle, George, TE	88	1,377*	15.6	85t	5	14/9
2019	Kittle, George, TE	85	1,053	12.4	61t	5	17/10
2020	Aiyuk, Brandon	60	748	12.5	49	5	48t/30

+ Team	Record	* NFL	Record

	PUNTING (BA	SED ON G	ROSS AVG.) (MIN. 25	PUNTS)	
<u>Year</u>	Player	No	Avg	Lg	Blck	Rank
2006	Lee, Andy	81	44.8	66	0	7/6
2007	Lee, Andy	105	47.3	74	0	2/1
2008	Lee, Andy	66	47.8	82	1	4/3
2009	Lee, Andy	99	47.6	64	0	2/2
2010	Lee, Andy	91	46.2	64	0	4/2
2011	Lee, Andy	78	50.9	68	1	1/1
2012	Lee, Andy	67	48.1	66	0	4/2
2013	Lee, Andy	79	48.2	62	0	3/1
2014	Lee, Andy	72	46.8	71	1	6/2
2015	Pinion, Bradley	86	43.9	62	0	27/13
2016	Pinion, Bradley	100	44.0	65	0	29/15
2017	Pinion, Bradley	75	43.4	59	0	28/14
2018	Pinion, Bradley	68	43.7	64	1	28t/16
2019	Wishnowsky, M	itch 52	44.9	65	0	22/11
2020	Wishnowsky, M		46.9	60	1	9/5



49ERS YEARLY STATISTICAL LEADERS

	SCOR	ING (B <i>i</i>	ASED ON P	OINTS)			FIELD GOAL PERCENTAGE						
Year	Player	TD	PAT	FG	Pts	Rank	Year	Player	Att I		Pct	Lg	Rank
1946	Beals, Alyn	10	1	0	61		1946	Vetrano, Joe	7	4	.571	26	
1947	Beals, Alyn	10	0	0	60		1947	Vetrano, Joe	8	4	.500	30	
1948	Beals, Alyn	14	0	0	84		<u>1948</u>	Vetrano, Joe	8	5	.625	47	
1949	Beals, Alyn	12	11	0	73		<u>1949</u>	Vetrano, Joe	4	3	.750	28	
1950	Soltau, Gordie	1_	26	4	44	22	<u>1950</u>	Soltau, Gordie	8	4	.500	26	DNQ
1951	Soltau, Gordie	7	30	6	90	5	<u>1951</u>	Soltau, Gordie	18	6	.333	42	9
1952	Soltau, Gordie	7	34	6	94		<u>1952</u>	Soltau, Gordie	12	6	.500	31	5_
1953	Soltau, Gordie	6	48	10	114		1953	Soltau, Gordie	15	10	.667	39	2
<u>1954</u>	Soltau, Gordie	2	31	11	76	4	<u>1954</u>	Soltau, Gordie	18	11	.611	37	3
1955	Soltau, Gordie Wilson, Billy	1	<u>27</u> 0	<u>3</u> 0	42 42	24 24	<u>1955</u> 1956	Soltau, Gordie Soltau, Gordie	12 20	3 13	.250 .650	28 40	11
1956	Soltau, Gordie	1	26	13	<u>42</u> 71	6	1956 1957	Soltau, Gordie	<u>20</u>	9	.600	37	<u>3</u> 5
1957	Soltau, Gordie	0	33	9	60	9	1958	Soltau, Gordie	21	8	.381	39	9
1958	Soltau, Gordie	0	29	8	53	20	1959	Davis, Tommy	26	12	.462	43	5
1959	Davis, Tommy	0	31	12	67	9	1960	Davis, Tommy	32	19	.594	40	7
1960	Davis, Tommy	0	21	19	78	9	1961	Davis, Tommy	22	12	.545	46	6
1961	Davis, Tommy	0	44	12	80	8	1962	Davis, Tommy	23	10	.435	42	15
1962	Davis, Tommy	0	36	10	66	16	1963	Davis, Tommy	31	10	.323	46	22
1963	Davis, Tommy	0	24	10	54	21	1964	Davis, Tommy	25	8	.320	*53	19
1964	Davis, Tommy	0	30	8	54	24	1965	Davis, Tommy	27	17	.630	*53	<u>5t</u>
1965	Davis, Tommy	0	52	17	103	4	<u>1966</u>	Davis, Tommy	31	16	.516	46	15t
1966	Davis, Tommy	0	38	16	86	12	<u>1967</u>	Davis, Tommy	33	14	.424	50	23
<u>1967</u>	Davis, Tommy	0	33	14	75	10	<u>1968</u>	Davis, Tommy	16	9	.563	38	14
1968	Davis, Tommy	0	26	9	53	19	<u>1969</u>	Davis, Tommy	10	3	.300	48	DNQ
1969	Willard, Ken	10	0	0	60	21	<u>1970</u>	Gossett, Bruce	31	21	.677	48	5/3
<u>1970</u>	Gossett, Bruce	0	39	21	102	6/4	1971	Gossett, Bruce	36	23	.639	48	9/5
1971 1072	Gossett, Bruce	<u> </u>	32 41	23 18	101 95	5/3	<u>1972</u>	Gossett, Bruce	29	18 26	.621	50 54	15/ <u>6</u> 1**/1
1972 1973	Gossett, Bruce Gossett, Bruce	0	26	26	104	13/7 7/4	<u>1973</u> 1974	Gossett, Bruce Gossett, Bruce	33 24	<u>20</u> 11	.788 .458	46	22/11
1974	Gossett, Bruce	0	25	11	58	25/8	1975	Mike–Mayer, Steve	28	14	.500	40	22t/11
1975	Mike–Mayer, Steve	0	27	14	<u>56</u> 69	22/9	1976	Mike-Mayer, Steve	28	16	.571	45	16t/9
1976	Mike-Mayer, Steve	0	26	16	74	25/9	1977	Wersching, Ray	17	10	.588	50	15/5
1977	Williams, Delvin	9	0	0	54	14/10	1978	Wersching, Ray	23	15	.652	45	12/6
1978	Wersching, Ray	0	24	15	69	22/9	1979	Wersching, Ray	24	20	.833	47	2/1
1979	Wersching, Ray	0	32	20	92	12/5	1980	Wersching, Ray	19	15	.789	47	2/1
1980	Wersching, Ray	0	33	15	78	18/10	1981	Wersching, Ray	23	17	.739	48	5/4
1981	Wersching, Ray	0	30	17	81	22/13	<u>1982</u>	Wersching, Ray	17	12	.706	45	15/8
1982	Wersching, Ray	0	23	12	59	9/4	1983	Wersching, Ray	30	25	.833	52	5t/1t
	Wersching, Ray	0	51	25	126	3/3	1984	Wersching, Ray	35	25	.714	53	17/11
1984	Wersching, Ray	0	<u>56</u>	25	131	1/1	1985	Wersching, Ray	21	13	.619	45	22/11
1985	Wersching, Ray	0	52	13	91	21/11	1986	Wersching, Ray	35	25	.714	50	11t/5t
1986	Wersching, Ray	0	41	25	116	3/3	<u>1987</u>	Wersching, Ray	17	13	.765	45	12/6
1987	Rice, Jerry	23	0	0	138	1/1	<u>1988</u>	Cofer, Mike	38	27 29	.711	52 47	17/10
1988	Cofer, Mike	0	40	27	121	2/1	1989 1000	Cofer, Mike Cofer, Mike	36 36	<u>29</u> 24	.806 .667	*56	4/2 26t/11t
1989 1990	Cofer, Mike Cofer, Mike	0	49 39	29 24	<u>136</u> 111	1/1 4/3	<u>1990</u> 1991	Cofer, Mike	28	14	.500	50	28/14
1991	Cofer, Mike	0	49	14	91	17/8	1992	Cofer, Mike	27	18	.667	46	21/11
1992	Cofer, Mike	0	53	18	107	8/4	1993	Cofer, Mike	26	16	.615	46	26/12
1993	Cofer, Mike	0	59	16	107	11t/6	1994	Brien, Doug	20	15	.750	48	20/7
1994	Brien, Doug	0	60	15	105	11t/4	1995	Wilkins, Jeff	13	12	.923	40	DNQ
1995	Rice, Jerry	17	1(2PT)	0	104	19/10	1996	Wilkins, Jeff	34	30	.882	49	4/3
1996	Wilkins, Jeff	0	40	30	130	4/2	1997	Anderson, Gary	36	29	.806	51	11/7
1997	Anderson, Gary	0	38	29	125	3/2	1998	Richey, Wade	27	18	.667	46	27t/13t
1998	Richey, Wade	0	49	18	103	14/6	1999	Richey, Wade	23	21	.913	52	1**/1
1999	Richey, Wade	0	30	21	93	21/8	2000	Richey, Wade	22	15	.682	47	28/14
2000	Richey, Wade	0	43	15	88	28/13	2001	Cortez, Jose	25	18	.720	52	21/12
2001	Cortez, Jose	0	47	18	101	16/8	2002	Cortez, Jose	24	18	.750	45	26/13t
2002	Owens, Terrell	14	0	0	84	8t/3*	2003	Peterson, Todd	15	12	.800	48	DNQ
2003	Peterson, Todd	0	22	12	<u>58</u>	30/14	2004	Peterson, Todd	22	18	.818	51	15t/6t
2004	Peterson, Todd	0	23	18	77	42/18	2005	Nedney, Joe	28	26	.929	56	3/2



49ERS YEARLY STATISTICAL LEADERS (CONT.)

		SCORING (B	ASED ON	POINTS)	
Year	Player	TD	PAT	FG	Pts	Rank
2005	Nedney, Joe	0	19	26	97	22t/8t
2006	Nedney, Joe	0	29	29	116	7t/4t
2007	Nedney, Joe	0	22	17	73	35/17
2008	Nedney, Joe	0	34	29	121	15/9
2009	Nedney, Joe	0	33	17	84	28t/14
2010	Nedney, Joe	0	17	11	50	65t/31t
2011	Akers, David	0	34	44	166	1/1
2012	Akers, David	0	44	29	131	9/5
2013	Dawson, Phil	0	44	32	140	6t/3
2014	Dawson, Phil	0	33	25	108	19/9
2015	Dawson, Phil	0	20	24	92	24/12
2016	Dawson, Phil	0	33	18	87	30/14
2017	Gould, Robbie	<u> </u>	28	39	145	3/2
2018	Gould, Robbie	9 0	27	33	126	9/4
2019	Gould, Robbie	9 0	41	23	110	14/9
2020	Gould, Robbie	9 0	36	19	93	29/15

	FIELD GOAL PERCENTAGE												
Year	Player	Att	Made	Pct	Lg	Rank							
2006	Nedney, Joe	35	29	.829	51	16/9							
2007	Nedney, Joe	19	17	.895	50	5/1							
2008	Nedney, Joe	33	29	.878	53	12/7							
2009	Nedney, Joe	21	17	.810	51	21/9							
2010	Reed, Jeff	10	9	.900	47	NA							
2011	Akers, David	52	44	.846	55	14/7							
2012	Akers, David	42	29	.690	63*	30/14							
2013	Dawson, Phil	36	32	.889	56	14t/6t							
2014	Dawson, Phil	31	25	.806	55	25/13							
2015	Dawson, Phil	27	24	.889	54	10/7							
2016	Dawson, Phil	21	18	.857	53	11/6							
2017	Gould, Robbie	41	39	.951	52	2/2							
2018	Gould, Robbie	34	33	.971**	53	1/1							
2019	Gould, Robbie	31	23	.742	47	25/13							
2020	Gould, Robbie	23	19	.826	52	17/8							

^{*} LONGEST FIELD GOAL IN NFL THAT YEAR; ** LEADER BASED ON FIELD GOAL PCT OF KICKERS WITH 15-OR-MORE MADE; DNQ - DID NOT QUALIFY FOR THE LEAGUE MINIMUM



49ERS YEARLY STATISTICAL LEADERS

Flager F		KICKOFF RETURNS	(BAS	ED ON AVG	i.) (MIN.	20 RET	URNS)			PUNT RETURNS (BA	SED (ON AVERAC	GE) (MIN	. 10 RET	URNS)	
1946 Eshmont Len	YEAR	Plaver	No	Yds	Ava	La	TD	Rank	Year	Plaver	No	Yds	Ava	La	TD	Rank
1948 Hall Chrost 13 alor 24 alor 25 alor 26 alor 27 alor 27 alor 28																
Perry, Jose	1947	Eshmont, Len	9	177	19.7	_	0		1947	•	12	137	11.4	_	0	DNQ
1950	1948	Hall, Forrest	13	369	28.4		0	3	1948	Cason, Jim	22	309	14.0	_	0	DNQ
1951 Arenas, Joe 21 542 25.8 49 0 8 895 22.0 40 0 61 1952 McElhemy, Hugh 18 396 22.0 40 0 61 1952 McElhemy, Hugh 18 396 22.0 40 0 16 1952 McElhemy, Hugh 15 104 6.9 25 0 7	1949	Perry, Joe	14	337	24.1		0		1949	Cason, Jim	21	351	16.7	_	0	DNQ
1958 McElhemy, Hugh 18 396 22.0 40 0 16 1655 34.4 82 0 1 15 1958 Archans. Joe 16 551 34.4 82 0 1 15 1958 Archans. Joe 16 362 22.6 41 0 11 1954 Archans. Joe 23 117 51 23 0 6 1955 Archans. Joe 27 801 29.7 961 1 2 1956 Archans. Joe 21 15 25 26 7 0 1 1956 Archans. Joe 27 801 29.7 961 1 2 1956 Archans. Joe 28 10 2 10 10 10 10 10 10	1950	Cathcart, Sam	14	329	23.9	62	0	20	1950	Cathcart, Sam	16	185	11.6	29	0	10
1959 Arenas, Joe 16 S51 34.4 82 0 1 1954 Arenas, Joe 24 594 24.8 42 0 7 1 1954 Arenas, Joe 24 594 24.8 42 0 7 1 1955 Arenas, Joe 27 27 28 1956 Arenas, Joe 27 28 27 28 28 28 28 28	1951	Arenas, Joe	21	542	25.8	49	0	8	1951	Arenas, Joe	21	272	13.0	51	0	6
1955	1952	McElhenny, Hugh	18	396	22.0	40	0	<u>16</u>	<u>1952</u>	McElhenny, Hugh		284	14.2		1_	
1956 Avensa, Joe 24 594 24.8 42 0 7 1956 Avensa, Joe 21 555 2.6 7 0 17 18 1956 Avensa, Joe 24 657 27.4 64 0 2 1956 Avensa, Joe 25 80 3.2 26 0 13 1958 Smith, J.D. 15 336 23.7 33 0 8 1958 Smith, J.D. 15 368 23.7 33 0 8 1958 Smith, J.D. 15 368 23.7 33 0 8 1958 Smith, J.D. 15 368 23.7 33 0 8 1958 Smith, J.D. 15 143 9.5 65 0 6 1958 Uples, Lenny 17 526 30.9 971 1 22 1950 Woodson, Abe 15 143 9.5 65 0 6 6 1950 Woodson, Abe 17 12 1950 Woodson, Abe 13 174 13.4 46 0 1 1 1 1 1 1 1 1 1	1953	Arenas, Joe		551	34.4	82	0	1	<u>1953</u>			104			0	
1956 Arenas Joe 27 801 29.7 961 1 2 1956 Arenas Joe 24 65.7 27.4 64 0 2 1957 Arenas Joe 25 80 3.2 26 0 13 1958 Milth J.D. 15 336 23.7 3.9 0 8 1959 Lyles Lenny 25 565 22.6 46 0 10 1959 Lyles Lenny 17 566 30.9 971 1 2 1951 Woodson, Abe 17 762 29.0 981 1 3 1951 Woodson, Abe 27 762 29.0 981 1 3 1952 Woodson, Abe 13 174 13.4 48 0 1 1 1951 Woodson, Abe 27 762 29.0 981 1 3 1952 Woodson, Abe 13 174 13.4 48 0 1 1 1 1 1 1 1 1 1		Arenas, Joe								Arenas, Joe						
1958 Smith J.D. 15 356 237 39 0 8 1958 Smith J.D. 15 356 237 39 0 8 1959 Modeson, Abe 15 143 9.5 65 0 6 6 1959 Modeson, Abe 15 143 9.5 65 0 6 6 1959 Modeson, Abe 15 143 9.5 65 0 6 6 1959 Modeson, Abe 15 143 9.5 65 0 6 6 1959 Modeson, Abe 16 172 10.8 601 1 4 1958 Modeson, Abe 27 762 29 0 981 1 3 1961 Modeson, Abe 16 172 10.8 601 1 4 1958 Modeson, Abe 37 1.157 31.3 79 0 1 1962 Modeson, Abe 19 179 9.4 651 1 4 1958 Modeson, Abe 27 762 29 0 181 1 1 1958 Modeson, Abe 19 179 9.4 651 1 4 1958 Modeson, Abe 19 179 9.4 651 1 4 1958 Modeson, Abe 19 179 9.4 651 1 4 1958 Modeson, Abe 19 179 9.4 651 1 4 1958 Modeson, Abe 19 179 9.4 651 1 4 1958 Modeson, Abe 19 179 9.4 651 1 4 1958 Modeson, Abe 19 179 9.4 651 1 4 1958 Modeson, Abe 19 179 9.4 651 1 4 1958 Modeson, Abe 19 179 9.4 651 1 4 1 1958 Modeson, Abe 19 179 9.4 651 1 4 1 1958 Modeson, Abe 19 179 9.4 651 1 4 1 1958 Modeson, Abe 19 179 9.4 651 1 4 1 1958 Modeson, Abe 19 179 9.4 651 1 4 1 1958 Modeson, Abe 19 179 9.4 651 1 4 1 1958 Modeson, Abe 19 179 9.4 651 1 4 1 1958 Modeson, Abe 19 179 9.4 651 1 4 1 1 1 1 1 1 1		Arenas, Joe								· · · · · · · · · · · · · · · · · · ·					0	
1958 Michael 1958 McElhemy 17 526 369 37 39 0 8 1958 McElhemy 17 526 369 371 1 2 1960 Myles, Lenny 17 526 30.9 971 1 2 1961 Woodson, Abe 27 782 29.0 981 1 3 1962 Woodson, Abe 27 782 29.0 981 1 3 1962 Woodson, Abe 29 933 32.2 1031 3 1 1963 Woodson, Abe 29 933 32.2 1031 3 1 1963 Woodson, Abe 13 174 13.4 48 0 1 1 1 1963 Woodson, Abe 29 933 32.2 1031 3 1 1963 Woodson, Abe 13 179 9.4 851 1 4 1965 Alexander, Kermit 32 741 23.2 46 0 2.0 1 1965 Alexander, Kermit 32 741 23.2 46 0 2.0 1 1965 Alexander, Kermit 31 79 984 26.6 56 0 7 1966 Alexander, Kermit 31 79 984 26.6 56 0 7 1966 Alexander, Kermit 31 85 7.3 3 1 1 1 1 1 1 1 1		Arenas, Joe													1_	
1969 Lyles, Lenny																
1961 Woodson, Abe 77 782 299. 98t 1 3 1961 Woodson, Abe 37 1,157 31,3 79 0 1 1 1962 Woodson, Abe 37 1,157 31,3 79 0 1 1 1963 Woodson, Abe 29 935 32,2 1031 3 1 1 1963 Woodson, Abe 29 935 32,2 1031 3 1 1 1963 Woodson, Abe 29 355 32,2 1031 3 1 1 1 1 1 1 1 1										•						
1962 Woodson Abe 27 782 29.0 98t 1 3 395 Woodson Abe 16 172 10.8 80t 1 4 1963 Woodson Abe 29 935 32.2 103t 3 1 1964 Woodson Abe 29 935 32.2 103t 3 1 1964 Woodson Abe 32 880 27.5 70 0 4 1964 Alexander, Kermit 21 189 90.0 70t 1 1.8 1965 Alexander, Kermit 37 984 26.6 56 0 7 1966 Alexander, Kermit 30 198 6.6 44t 4 6 1966 Alexander, Kermit 31 826 26.6 94 0 5 1966 Alexander, Kermit 30 198 6.6 44t 4 6 1966 Alexander, Kermit 30 198 6.6 44t 4 6 1966 Alexander, Kermit 30 198 6.6 44t 4 6 1966 Alexander, Kermit 30 198 6.6 44t 4 6 1966 Alexander, Kermit 30 198 6.6 44t 4 6 1966 Alexander, Kermit 30 198 6.6 44t 4 6 1966 Alexander, Kermit 30 198 6.6 44t 4 6 1966 Alexander, Kermit 30 198 6.6 44t 4 6 1966 Alexander, Kermit 30 198 6.6 44t 4 6 1966 Alexander, Kermit 30 198 6.6 44t 4 6 1966 Alexander, Kermit 30 198 6.6 44t 4 6 1966 Alexander, Kermit 30 198 6.6 44t 4 6 1966 Alexander, Kermit 30 198 6.6 44t 4 6 1966 Alexander, Kermit 30 198 6.6 44t 4 6 1966 Alexander, Kermit 30 198 6.6 44t 4 6 1966 Alexander, Kermit 30 198 6.6 44t 4 6 1966 Alexander, Kermit 30 198 6.6 44t 4 6 1966 Alexander, Kermit 30 198 6.6 44t 4 6 1966 Alexander, Kermit 30 198 6.6 44t 4 6 1966 Alexander, Kermit 30 198 6.6 44t 4 6 1966 Alexander, Kermit 30 198 6.6 44t 4 6 1966 Alexander, Kermit 30 198 6.6 44t 4 6 1966 Alexander, Kermit 30 198 6.6 44t 4 6 1966 Alexander, Kermit 30 198 6.6 44t 4 6 1966 Alexander, Kermit 30 30 30 30 30 30 30 3																
1962 Woodson, Abe 37 1,157 31.3 79 0 1 1962 Woodson, Abe 13 179 9.4 851 1 4 1964 Woodson, Abe 29 935 32.2 1031 3 1 1963 Woodson, Abe 13 195 7.3 13 0 13 13 1964 Woodson, Abe 32 880 27.5 70 0 4 1966 Alexander, Kermit 32 741 23.2 46 0 20 1965 Alexander, Kermit 35 262 7.5 40 0 7 1966 Alexander, Kermit 37 984 266 56 0 20 1965 Alexander, Kermit 35 262 7.5 40 0 7 1966 Alexander, Kermit 20 360 180 35 24 1898 Alexander, Kermit 20 360 180 35 24 1899 370 370 370 370 370 370 370 370 370 370 370 370 370 370 370 370 370 370 370 370 370 370 370 370 370 370 370 370 370 370 370 370 370 370 370 370 370 370 370 370 370 370 370 370 370 370 370 370 370 370 370 370 370 370 370 370 370 370 370 370 370 370 370 370 370 370 370 370 370 370 370 370 370 370 370 370 370 370 370 370 370 370 370 370 370 370 370 370 370 370 370 370 370 370 370 370 370 370 370 370 370 370 370 370 370 370 370 370 370 370 370 370 370 370 370 370 370 370 370 370 370 370 370 370 370 370 370 370 370 370 370 370 370 370 370 370 370 370 37										,						
1964 Woodson Abe 29 935 32 2103 3 1 1964 Woodson Abe 23 880 27.5 70 0 4 1965 Alexander, Kermit 37 93 73 13 0 13 1965 Alexander, Kermit 37 93 87 87 87 87 87 87 87 8																
1965 Mexander, Kermit 32 741 23.2 46 0 20 1965 Alexander, Kermit 31 32 741 23.2 46 0 20 1965 Alexander, Kermit 30 198 6.6 44t 4 6 6 6 6 6 7 1966 Alexander, Kermit 30 198 6.6 44t 4 6 6 6 6 7 1966 Alexander, Kermit 30 198 6.6 44t 4 6 6 6 6 6 7 1966 Alexander, Kermit 30 198 6.6 44t 4 6 6 6 6 6 6 6 6 6															•	
1965 Alexander, Kermit 32								_		· · · · · · · · · · · · · · · · · · ·						
1966 Alexander, Kermit 37 984 26.6 56 0 7 1967 Cunningham, Doug 37 249 9.2 57 0 3 3 3 3 8 6 6 8 4 4 6 6 6 8 8 3 5 0 24 3 9 9 2 57 0 3 3 9 8 Alexander, Kermit 20 360 18.0 35 0 24 1968 Alexander, Kermit 24 87 3.6 26 0 16 1999 Smith, Noland 14 310 22.1 60 0 DN0 1969 Smith, Noland 10 46 4.6 18 0 19 1970 Tucker, Bill 25 577 23.1 43 0 16/9 1971 Taylor, Bruce 43 235 6.9 38 0 15/6 1972 Washington, Vic 37 771 28.6 981 1 4/3 1972 Mashington, Vic 27 771 28.6 981 1 4/3 1972 Mashington, Vic 27 771 28.6 981 1 4/3 1972 Mashington, Vic 27 24.5 57 0 15/6 1972 Washington, Vic 27 570 28.6 29 38 0 26/10 1973 Washington, Vic 27 571 28.6 0 16/10 1973 Washington, Vic 27 571 28.6 0 10/10 1974 Holmes, Milke 25 612 24.5 57 0 15/6 1974 McGill, Ralph 20 161 8.3 47 0 20/9 1975 Mcore, Manfred 26 650 25.0 52 0 10/5 1975 McGill, Ralph 20 161 8.3 47 0 20/9 1976 Leonard, Anthony 26 553 21.3 39 0 29/13 1976 Leonard, Anthony 26 553 21.3 39 0 29/13 1976 Leonard, Anthony 26 553 21.3 39 0 29/13 1976 Leonard, Anthony 27 298 19.0 29/13 1978 Williams, Dave 34 745 21.9 891 23/8 1976 Leonard, Anthony 27 249 9.2 57 0 30/13 1978 Williams, Dave 34 745 21.9 891 23/8 1975 McGill, Ralph 20 161 8.3 47 0 20/9 1978 Williams, Dave 34 745 21.9 891 23/8 1978 Leonard, Anthony 22 154 7.0 19 0 30/13 1978 Williams, Dave 31 726 23.4 1011 4/3 1980 McLemore, Dana 31 726 23.4 1011 4/3 1980 McLemore, Dana 31 726 23.4 1011 4/3 1981 Lawrence, Annos 17 437 25.7 921 1 3/2 1981 McLemore, Dana 33 70 90 10/10 1988										•						
1968 Alexander, Kermit 20 360 18.0 35 0 24 1968 Alexander, Kermit 21 37 3.6 26 0 16 16 1999 Smith, Noland 14 310 22.1 60 0 0 0 1970 Tucker, Bill 25 577 23.1 43 0 16/9 1970 Tucker, Bill 25 577 23.1 43 0 16/9 1970 Taylor, Bruce 43 516 12.0 76 0 271 1971 Washington, Vic 27 771 28.6 981 1 4/3 1972 Washington, Vic 27 771 28.6 981 1 4/3 1972 Washington, Vic 27 771 28.6 981 1 4/3 1972 Washington, Vic 27 771 28.6 981 1 4/3 1972 McGill, Ralph 22 219 10.0 33 0 4/3 1973 Washington, Vic 27 570 15/6 1974 Holmes, Mike 25 612 24.5 57 0 15/6 1974 Holmes, Mike 25 612 24.5 57 0 15/6 1974 McGill, Ralph 20 161 8.3 47 0 20/13 1975 Moore, Manfred 26 650 25.0 52 0 10/5 1975 McGill, Ralph 31 290 9.4 34 0 18/9 1976 Leonard, Anthony 26 553 21.3 39 0 29/13 1978 Williams, Dave 34 745 21.9 981 1 23/8 1978 Williams, Dave 34 745 21.9 981 1 23/8 1978 Leonard, Anthony 22 154 7.0 19 0 30/13 1978 Williams, Dave 34 745 21.9 981 1 5/3 1978 Leonard, Anthony 22 154 7.0 19 0 30/13 1978 Williams, Dave 34 745 21.9 391 1 5/3 1978 Leonard, Anthony 22 154 7.0 19 0 30/13 1978 Williams, Dave 34 745 21.9 391 1 5/3 1978 Leonard, Anthony 22 154 7.0 19 0 30/13 1978 Williams, Dave 34 745 21.9 391 30/14 1978 Leonard, Anthony 22 154 7.0 19 0 30/13 1978 Leonard, Anthony 23 11.0 5/7 2 3/2 1978 Leonard, Anthony 24 154 7.0 19 0 30/13 1978 Leonard, Anthony 25 154 7.0 19 0 30/13 1978 Leonard, Anthony 25 154 7.0 19 0 30/13 1978 Leonard, Anthony 25 154 7.0 19 0 30/13 1978 Leonard, Anthony 25 154 7.0 19 0 30/13 1978 Leonard,																
1969 Smith, Noland 14 310 22.1 60 0 DNO 1969 Smith, Noland 10 46 4.6 18 0 19 1970 Taylor, Bruce 43 516 12.0 76 0 271 1971 Washington, Vic 33 858 26.0 74 0 12/8 1971 Taylor, Bruce 34 235 6.9 38 0 15/6 1972 Washington, Vic 24 549 22.9 38 0 26/10 1973 Washington, Vic 24 549 22.9 38 0 26/10 1974 Holmes, Mike 25 612 24.5 57 0 15/6 1974 McBill, Ralph 20 161 8.3 47 0 20/13 1975 Moore, Manfred 26 650 25.0 52.0 10/5 1975 McBill, Ralph 20 161 8.3 47 0 20/13 1976 Leonard, Anthony 26 553 21.3 39 0 29/13 1976 Leonard, Anthony 26 553 21.3 39 0 29/13 1976 Leonard, Anthony 26 553 21.3 39 0 29/13 1978 Williams, Dave 34 745 21.9 991 1 23/8 1978 Silepte, Jack 11 129 11.7 28 0 DNO 1979 Owens, James 31 726 23.4 1011 1 47/3 1978 Silepte, Jack 11 129 11.7 28 0 DNO 1980 Owens, James 31 726 23.4 1011 1 47/3 1980 Solenon, Freddie 23 142 6.2 14 0 23/9 1982 McLemore, Dana 30 576 20.8 44 0 19/9 1984 McLemore, Dana 30 576 20.8 44 0 19/9 1985 McLemore, Dana 30 576 20.8 44 0 20/14 1985 McLemore, Dana 30 576 20.8 44 0 20/14 1988 Taylor, John 26 21.6 25 21.1 27 2985 10.7 26 20.1 20.1 2985 McLemore, Dana 30 576 20.8 44 0 20/14 1988 Taylor, John 26 21.6 25 21.1 20.2 21.9 21.0 21.4 21.4 22.4 23.4 23.4 23.4 23.4 23.4 23.4 23.4 23.4 23.4 23.4 23.4 23.4 23.4 23.4 23.4 23.4 23.4 23.4 23.4 23.4 23.4 23.4 23.4 23.4 23.4 23.4 23.4 23.4 23.4 23.4 23.4 23.4 23.4 23.4 23.4 23.4 23.4 23.4 23.4 23.4 23.4 23.4 23.4 23.4 23.4 23.4 23.4 23.4 23.4 23.4 23.4 23.4 23.4 23.4 23.4 23.4 23.4 23.4 23.4 23.4 23.4																
1970 Tucker, Bill 25 577 23.1 43 0 16/9 1970 Tucker, Bill 25 577 23.1 43 0 16/9 1970 Tucker, Bill 25 577 23.1 43 0 16/9 1970 Tucker, Bill 25 577 23.1 43 0 16/9 1970 Tucker, Bill 25 577 28.6 98t 1 4/3 1971 Tucker, Bill 25 577 28.6 98t 1 4/3 1973 Washington, Vic 27 771 28.6 98t 1 4/3 1973 Washington, Vic 24 549 22.9 38 0 26/10 1973 Washington, Vic 24 549 22.9 38 0 26/10 1973 Washington, Vic 24 549 22.9 38 0 26/10 1975 Moore, Manfred 26 650 25.0 52 0 10/5 1975 Moore, Manfred 26 650 25.0 52 0 10/5 1975 Moore, Manfred 26 650 25.0 52 0 10/5 1975 Moore, Manfred 26 650 25.0 52 0 10/5 1975 Moore, Manfred 26 650 25.0 52 0 10/5 1975 Moore, Manfred 26 650 25.0 52 0 10/5 1975 Moore, Manfred 26 650 25.0 52 0 10/5 1975 Moore, Manfred 26 650 25.0 52 0 10/5 1975 Moore, Manfred 26 650 25.0 52 0 10/5 1975 Moore, Manfred 26 650 25.0 52 0 10/5 1975 Moore, Manfred 26 650 25.0 52 0 10/5 1975 Moore, Manfred 26 650 25.0 52 0 10/5 1975 Moore, Manfred 26 650 25.0 52 0 10/5 1975 Moore, Manfred 26 650 25.0 52 0 10/5 1975 Moore, Manfred 26 650 25.0 52 0 10/5 1975 Moore, Manfred 26 650 25.0 52 0 10/5 1975 Moore, Manfred 27 28 34 0 18/9 1975 Moore, Manfred 28 28 28 28 28 28 28 2																
1970 Tucker, Bill 25 577 23.1 43 0 16/9 1970 Taylor, Bruce 43 516 12.0 76 0 2/1 1971 Washington, Vic 27 771 28.6 981 1 4/3 1972 McGill, Ralph 22 219 10.0 33 0 4/3 1973 Washington, Vic 24 549 22.9 38 0 26/10 1974 McGill, Ralph 22 219 10.0 33 0 4/3 1973 Washington, Vic 24 549 22.9 38 0 26/10 1974 McGill, Ralph 22 219 10.0 33 0 4/3 1975 McGill, Ralph 22 219 10.0 33 0 4/3 1975 McGill, Ralph 22 219 10.0 33 0 4/3 1975 McGill, Ralph 25 612 24.5 57 0 15/6 1974 McGill, Ralph 20 161 83 47 0 20/13 1975 McGill, Ralph 31 290 9.4 34 0 18/9 1976 Leonard, Anthony 36 871 24.2 48 0 12/7 1976 Leonard, Anthony 22 154 7.0 19 0 30/13 1978 Williams, Dave 34 745 21.9 891 1 23/8 1978 McGill, Ralph 31 290 9.4 34 0 18/9 1979 McGill, Ralph 31 290 9.4 34 0 18/9 1976 Leonard, Anthony 35 293 8.4 601 1 20/9 1976 Leonard, Anthony 22 154 7.0 19 0 30/13 1978 Williams, Dave 34 745 21.9 891 1 23/8 1978 McLemore, Dana 31 726 23.4 1011 1 4/3 1980 Solomon, Freddie 23 142 6.2 14 0 23/9 1982 McLemore, Dana 36 377 297 23/9 23/9 39/9 30/14 1982 McLemore, Dana 30 576 19.2 39 0 30/14 1983 McLemore, Dana 30 576 29.8 44 0 19/9 1984 McLemore, Dana 30 576 29.8 44 0 19/9 1985 Mchemore, Carl 27 561 20.8 44 0 19/9 1985 Mchemore, Dana 30 576 29.8 14 5/3 1980 Solomon, Freddie 23 147 16 23 39 10 10/1 1985 Mchemore, Dana 30 576 29.8 14 5/3 1980 30/14 1980 30/14 1980 30/14 1980 30/14 1980 30/14 1980 30/14 1980 30/14 1980 30/14 1980 30/14 1980 30/14 1980 30/14 1980 30/14 1980 30/14 1980 30/14 1980 30/14 1980 30/14 198		· · · · · · · · · · · · · · · · · · ·								·						
1971 Washington, Vic 33 858 26.0 74 0 12/8 1972 Washington, Vic 27 771 28.6 981 1 4/3 1973 Washington, Vic 27 771 28.6 981 1 4/3 1973 Washington, Vic 24 549 22.9 38 0 26/10 1973 Taylor, Bruce 15 207 13.8 61 0 1/11 1974 Holmes, Mike 25 612 24.5 57 0 15/6 1973 Taylor, Bruce 15 207 13.8 61 0 1/11 1974 Holmes, Mike 25 612 24.5 57 0 15/6 1973 Taylor, Bruce 15 207 13.8 61 0 1/11 1974 Holmes, Mike 25 612 24.5 57 0 15/6 1973 Taylor, Bruce 15 207 13.8 61 0 1/11 1974 Holmes, Mike 25 612 24.5 57 0 15/6 1975 Mocili, Ralph 20 161 8.3 47 0 20/13 1975 Mocili, Ralph 20 161 8.3 47 0 20/13 1976 Leonard, Anthony 26 55.3 21.3 39 0 29/13 1976 Leonard, Anthony 35 293 8.4 601 1 20/19 1977 Hofer, Paul 36 871 24.2 48 0 12/7 1977 Leonard, Anthony 35 293 8.4 601 1 20/19 1978 Mocilians, Dave 34 745 21.9 891 1 23/8 1978 Steptoe, Jack 11 129 11.7 28 0 DNO 1980 Owens, James 31 726 23.4 1011 1 4/3 1980 Owens, James 31 726 23.4 1011 1 4/3 1980 Solomon, Freddie 23 142 6.2 14 0 23/9 1981 Lixer, David 14 6.2 14 0 23/9 1982 McLemore, Dana 16 35.3 22.1 45 0 18/9 1982 McLemore, Dana 16 35.3 22.1 45 0 18/9 1982 McLemore, Dana 30 576 19.2 39 30/14 1983 McLemore, Dana 30 576 19.2 39 30/14 1985 McLemore, Dana 31 31 10.7 561 16/2 1986 Crawford, Derrick 15 280 13.7 34 0 DNO 1985 McLemore, Dana 34 331 10.7 561 16/2 1986 Crawford, Derrick 15 280 13.7 34 0 DNO 1985 McLemore, Dana 34 331 10.7 561 16/2 1986 Crawford, Derrick 15 280 13.7 34 0 DNO 1985 McLemore, Dana 35 21.1 50 DNO 1985 McLemore, Dana 36 377 9.9 761																
1972 Washington, Vic 27 771 28.6 98t 1 4/3 1973 Washington, Vic 24 549 22.9 38 0 26/10 1974 1974 1975 Moore, Manfred 26 650 25.0 52 0 10/5 1975 Moore, Manfred 26 650 25.0 52 0 10/5 1975 Moore, Manfred 26 650 25.0 52 0 10/5 1976 Leonard, Anthony 26 553 21.3 39 0 29/13 1976 Leonard, Anthony 26 553 21.3 39 0 29/13 1976 Leonard, Anthony 26 553 21.3 39 0 29/13 1976 Leonard, Anthony 26 553 21.3 39 0 29/13 1976 Leonard, Anthony 25 293 8.4 60t 1 20/13 1978 Williams, Dave 34 745 21.9 891 1 23/8 1979 Solomon, Freddie 23 142 6.2 14 0 23/9 1980 Wens, James 31 726 23.4 1011 1 4/3 1980 Solomon, Freddie 27 298 11.0 577 2 3/2 1981 Lawrence, Amos 17 437 25.7 921 1 3/2 1983 McLemore, Dana 16 353 22.1 45 0 18/9 1983 McLemore, Dana 16 353 22.1 45 0 18/9 1984 McLemore, Dana 30 576 19.2 39 0 30/14 1983 McLemore, Dana 30 576 19.2 39 0 30/14 1983 McLemore, Carl 27 561 20.8 44 0 19/9 1986 Cardword, Derrick 15 280 18.7 34 0 DNO 1986 Cardword, Derrick 15 280 18.7 34 0 DNO 1986 McLemore, Dana 45 521 11.6 791 1 4/2 1986 Cardword, Derrick 15 280 18.7 34 0 DNO 1986 McLemore, Dana 45 521 11.6 791 1 4/2 1987 McLemore, Dana 45 521 11.6 791 1 4/2 1988 DuBose, Doug 32 608 19.0 44 0 27/11 1989 Taylor, John 36 417 11.6 37 0 5/4 1998 Carter, Dexter 41 783 19.1 35 0 21/11 1999 Taylor, John 36 417 11.6 37 0 5/4 1999 Taylor, John 36 417 11.6 37 0 5/4 1999 Taylor, John 31 267 8.6 24 0 9/5 1999 Taylor, John 31 267 8.6 24 0 9/5 1999 Taylor, John 31 267 8.6 24 0 9/5 1999 Taylor, John 31 267 8.6 24 0 9/5		· · · · · · · · · · · · · · · · · · ·								•						
1973 Washington, Vic 24 549 22.9 38 0 26/10 1974 Molines, Mike 25 612 24.5 57 0 15/6 1975 Moroe, Manfred 26 650 25.0 52 0 10/5 1975 Mocili, Ralph 31 290 9.4 34 0 18/9 1976 Leonard, Anthony 26 553 21.3 39 0 29/13 1976 Leonard, Anthony 26 553 21.3 39 0 29/13 1976 Leonard, Anthony 35 293 8.4 60t 1 20/9 1977 Hofer, Paul 36 871 24.2 48 0 12/7 1978 Williams, Dave 34 745 21.9 89! 1 23/8 1978 Steptoe, Jack 11 129 11.7 28 0 DNQ 1979 Owens, James 41 1.002 24.4 851 1 5/3 1980 Solomon, Freddie 27 298 11.0 571 2 3/2 1981 Lawrence, Amos 17 437 25.7 921 1 3/2 1981 Hicks, Dwight 19 171 9.0 39 0 DNQ 1982 McLemore, Dana 16 353 22.1 45 0 18/9 1984 McLemore, Dana 30 576 19.2 39 0 30/14 1985 Monroe, Carl 27 561 20.8 44 0 19/9 1984 McLemore, Dana 30 576 19.2 39 0 30/14 1985 Monroe, Carl 28 717 25.6 951 1 4/3 1986 Cardword, Derrick 15 280 18.7 34 0 DNQ 1985 McLemore, Dana 45 521 11.6 791 1 4/2 1986 Cardword, Derrick 15 280 18.7 34 0 DNQ 1985 McLemore, Dana 45 521 11.6 791 1 4/2 1986 Cardword, Derrick 15 280 18.7 34 0 DNQ 1986 Carter, Dexter 37 839 22.7 981 1 5/3 1991 Carter, Dexter 41 783 19.1 35 0 21/11 1990 Taylor, John 26 212 8.2 30 0 13/8 1992 Carter, Dexter 25 494 19.8 60 0 18/11 1993 Carter, Dexter 48 21.7 82 0 0 0 0 1995 Taylor, John 26 212 8.2 30 0 13/8 1996 Carter, Dexter 23 522 22.7 46 0 0 0 1996 Carter, Dexter 48 21.7 82 0 0 0 0 0 0 1996 Carter, Dexter 48 21.7 83 22.0 59 0 22/12 1994 Carter, Dexter 48 21.7 83 65 0 0 0 19/9 1996 Carter, Dexter 48 21.7 83 65 0																
1974 Holmes, Mike 25 612 24.5 57 0 15/6 1974 McGill, Ralph 20 161 8.3 47 0 20/13 1975 Moore, Manfred 26 650 25.0 52 0 10/5 1975 McGill, Ralph 20 161 8.3 47 0 20/13 1976 Leonard, Anthony 26 553 21.3 39 0 29/13 1976 Leonard, Anthony 35 293 8.4 60t 1 20/9 1977 Hofer, Paul 36 871 24.2 48 0 12/7 1977 Leonard, Anthony 22 154 7.0 19 0 30/13 1978 Williams, Dave 34 745 21.9 89t 1 23/8 1978 Steptoe, Jack 11 129 11.7 28 0 DNQ 1979 Owens, James 41 1,002 24.4 85t 1 5/3 1978 Steptoe, Jack 11 129 11.7 28 0 DNQ 1980 Owens, James 31 726 23.4 101t 1 4/3 1980 Solomon, Freddie 23 142 6.2 14 0 23/9 1981 Lawrence, Amos 17 437 25.7 92t 1 3/2 1981 Hicks, Dwight 19 171 9.0 39 0 DNQ 1982 McLemore, Dana 16 353 22.1 45 0 18/9 1982 McLemore, Dana 7 156 22.3 93t 1 DNQ 1983 McLemore, Dana 30 576 19.2 39 0 30/14 1984 Monroe, Carl 27 561 20.8 44 0 19/9 1984 McLemore, Dana 31 331 10.7 56t 1 6/2 1985 Monroe, Carl 28 717 25.6 95t 1 4/3 1986 Crawford, Derrick 15 280 18.7 34 0 DNQ 1986 Crawford, Derrick 15 280 18.7 34 0 DNQ 1987 McLemore, Dana 38 258 6.8 22 0 21/9 1989 Carter, Dexter 41 783 19.1 35 0 21/11 1989 Flagler, Terrence 32 643 20.1 41 0 18/11 1989 Taylor, John 36 417 11.6 37 0 5/4 1999 Carter, Dexter 47 78 27 78 78 79 76t 1 5/2 1992 Logan, Marc 22 478 21.7 82 0 9/6 1992 Logan, Marc 22 478 21.7 82 0 9/6 1994 Carter, Dexter 48 1.105 23.0 96t 15/11 1995 Carter, Dexter 48 1.105 23.0 96t 15/11 1994 Carter, Dexter 48 1.105 23.0 96t 15/11 1994 Carter, Dexter 48 1.105 23.0 96t 15/11 1994 Carter,										•						
1975 Moore, Manfred 26 650 25.0 52 0 10/5 1975 McGill, Ralph 31 290 9.4 34 0 18/9 1976 Leonard, Anthony 26 553 21.3 39 0 29/13 1976 Leonard, Anthony 25 254 7.0 19 0 30/13 1978 Williams, Dave 34 745 21.9 89t 1 23/8 1979 Leonard, Anthony 22 154 7.0 19 0 30/13 1978 Williams, Dave 34 745 21.9 89t 1 23/8 1979 Leonard, Anthony 22 154 7.0 19 0 30/13 1978 Williams, Dave 34 745 21.9 89t 1 23/8 1979 Leonard, Anthony 22 23 142 6.2 14 0 23/9 1980 Owens, James 31 726 23.4 101t 1 4/3 1979 Solomon, Freddie 23 142 6.2 14 0 23/9 1981 Lawrence, Amos 17 437 25.7 92t 1 3/2 1981 Lawrence, Dana 16 353 22.1 45 0 18/9 1982 McLemore, Dana 30 576 19.2 39 0 30/14 1983 McLemore, Dana 30 576 19.2 39 0 30/14 1984 Monroe, Carl 27 56t 20.8 44 0 19/9 1984 McLemore, Dana 37 156 22.3 93t 1 DNQ 1985 Monroe, Carl 28 717 25.6 95t 1 4/3 1985 Monroe, Carl 28 717 25.6 95t 1 4/3 1986 Crawford, Derrick 15 280 18.7 34 0 DNQ 1986 Griffin, Don 33 377 9.9 76t 1 5/2 1988 DuBose, Doug 32 608 19.0 44 0 27/11 1989 Flagler, Terrence 32 643 20.1 41 0 18/11 1989 Taylor, John 34 556 12.6 95t 2 1/1 1989 Taylor, John 36 417 11.6 37 0 5/4 1999 Carter, Dexter 41 783 19.1 35 0 21/11 1999 Carter, Dexter 41 783 19.1 35 0 21/11 1994 Carter, Dexter 48 11.05 23.0 96t 1 5/11 1994 Carter, Dexter 48 11.05 23.0 96t 1 5/11 1994 Carter, Dexter 48 11.05 23.0 96t 1 5/11 1994 Carter, Dexter 48 11.05 23.0 96t 1 5/11 1994 Carter, Dexter 48 11.05 23.0 96t 1 5/11 1994 Carter, Dexter 48 11.05 23.0 59 0 22/14 1997 Davacuoke, Iheany 34 373 11.0																
1976 Leonard, Anthony 26 553 21.3 39 0 29/13 1977 Leonard, Anthony 35 293 8.4 60t 1 20/9 1977 Hofer, Paul 36 871 24.2 48 0 12/7 1977 Leonard, Anthony 22 154 7.0 19 0 30/13 1978 Williams, Dave 34 745 21.9 89t 1 23/8 1979 Steptoe, Jack 11 129 11.7 28 0 DNQ 1979 Owens, James 41 1.002 24.4 85t 1 5/3 1980 Owens, James 31 726 23.4 101t 1 4/3 1980 Solomon, Freddie 27 298 11.0 57t 2 3/2 1981 Lawrence, Amos 17 437 25.7 92t 1 3/2 1981 Hoks, Dwight 19 171 9.0 39 0 DNQ 1982 McLemore, Dana 16 353 22.1 45 0 18/9 1983 McLemore, Dana 30 576 19.2 39 0 30/14 1983 McLemore, Dana 30 576 19.2 39 0 30/14 1984 McLemore, Dana 31 331 10.7 56t 1 6/2 1985 Monroe, Carl 27 561 20.8 44 0 19/9 1984 McLemore, Dana 31 331 10.7 56t 1 6/2 1986 Crawford, Derrick 15 280 18.7 34 0 DNQ 1986 Griffin, Don 38 377 9.9 76t 1 5/2 1987 Rodgers, Del 17 358 21.1 50 0 DNQ 1986 Griffin, Don 38 377 9.9 76t 1 5/2 1989 Flagler, Terrence 32 643 20.1 41 0 18/11 1989 Taylor, John 36 417 11.6 37 0 5/4 1990 Carter, Dexter 41 783 19.1 35 0 21/11 1990 Taylor, John 36 417 11.6 37 0 5/4 1994 Carter, Dexter 48 1.105 23.0 96t 1 5/31 1994 Carter, Dexter 38 321 8.4 26 0 4/1 1995 Taylor, John 31 267 8.6 24 0 9/5 1996 Carter, Dexter 48 1.105 23.0 96t 1 15/11 1995 Taylor, John 31 267 8.6 24 0 9/5 1996 Carter, Dexter 48 1.105 23.0 96t 1 15/11 1996 Carter, Dexter 48 1.105 23.0 96t 1 15/11 1996 Carter, Dexter 48 1.105 23.0 96t 1 15/11 1996 Carter, Dexter 48 1.105 23.0 59 0 22/12 1996 Carter, Dexter 48 1.105 23.0 50 0 0 0 1996																
1977 Hofer, Paul 36 871 24.2 48 0 12/7 1977 Leonard, Anthony 22 154 7.0 19 0 30/13 1978 Williams, Dave 34 745 21.9 898 1 23/8 1978 Steptoe, Jack 11 129 11.7 28 0 DNQ 1980 Owens, James 41 1,002 24.4 85t 1 5/3 1978 Solomon, Freddie 27 298 11.0 57t 2 3/2 1981 Lawrence, Amos 17 437 25.7 92t 1 3/2 1981 Hicks, Dwight 19 17t 9.0 39 0 DNQ 1982 McLemore, Dana 16 353 22.1 45 0 18/9 1982 McLemore, Dana 16 353 22.1 45 0 18/9 1982 McLemore, Dana 30 576 19.2 39 0 30/14 1982 McLemore, Dana 30 576 19.2 39 0 30/14 1983 McLemore, Dana 31 331 10.7 56t 1 6/2 1985 Monroe, Carl 27 56t 20.8 44 0 19/9 1983 McLemore, Dana 31 331 10.7 56t 1 6/2 1985 Monroe, Carl 28 717 25.6 95t 1 4/3 1985 McLemore, Dana 31 331 10.7 56t 1 6/2 1985 Monroe, Carl 28 717 25.6 95t 1 4/3 1985 McLemore, Dana 38 258 6.8 22 0 21/9 1987 Rodgers, Del 17 358 21.1 50 0 DNQ 1986 Griffing Don 38 377 9.9 76t 1 5/9 1989 Flagler, Terrence 32 643 20.1 41 0 18/11 1986 Taylor, John 44 556 12.6 85t 1 2/2 1989 Flagler, Devter 37 839 22.7 88t 1 5/3 1991 Taylor, John 36 417 11.6 37 0 5/4 1999 Logan, Marc 22 478 21.7 82 0 9/6 1992 Logan, Marc 25 494 19.8 60 0 18/11 1995 Carter, Dexter 48 1.105 23.0 96t 1 15/11 1996 Carter, Dexter 48 1.105 23.0 96t 1 15/11 1996 Carter, Dexter 48 1.105 23.0 96t 1 15/11 1996 Carter, Dexter 48 1.105 23.0 96t 1 15/11 1996 Carter, Dexter 48 1.105 23.0 96t 1 15/11 1996 Carter, Dexter 48 1.105 23.0 96t 1 15/11 1996 Carter, Dexter 48 1.105 23.0 96t 1 15/11 1996 Carter, Dexter 48 1.105 23.0 96t 1 15/11 19																
1978 Williams, Dave 34 745 21.9 89t 1 23/8 1978 Steptoe, Jack 11 129 11.7 28 0 DNO 1979 Owens, James 41 1,002 24.4 85t 1 5/3 1979 Solomon, Freddie 23 142 6.2 14 0 23/9 1980 Owens, James 31 726 23.4 101t 1 4/3 1980 Solomon, Freddie 27 298 11.0 57t 2 3/2 1981 Lawrence, Amos 17 437 25.7 92t 1 3/2 1981 Hicks, Dwight 19 171 9.0 39 0 DNO 1982 McLemore, Dana 16 353 22.1 45 0 18/9 1982 McLemore, Dana 31 331 10.7 56t 1 6/2 1984 Monroe, Carl 27 56t 20.8 44 0 19/9 1983 McLemore, Dana 31 331 10.7 56t 1 6/2 1985 Monroe, Carl 28 717 25.6 95t 1 4/3 1985 McLemore, Dana 38 258 6.8 22 0 21/9 1986 Crawford, Derrick 15 280 18.7 34 0 DNO 1986 Griffin, Don 38 377 9.9 76t 1 5/2 1987 Rodgers, Del 17 358 21.1 50 0 DNO 1986 Griffin, Don 38 377 9.9 76t 1 5/2 1987 Rodgers, Del 17 358 21.1 50 0 DNO 1986 Griffin, Don 38 377 9.9 76t 1 5/2 1987 Rodgers, Del 17 358 21.1 50 0 DNO 1988 Taylor, John 44 556 12.6 83t 1 2/2 1989 Taylor, John 26 212 8.2 30 0 13/8 1991 Carter, Dexter 41 783 19.1 35 0 21/11 1989 Taylor, John 26 212 8.2 30 0 13/8 1991 Carter, Dexter 48 1,105 23.0 96t 1 15/11 1994 Carter, Dexter 48 1,105 23.0 96t 1 15/11 1994 Carter, Dexter 48 1,105 23.0 96t 1 15/11 1994 Carter, Dexter 48 1,105 23.0 96t 1 15/11 1995 Carter, Dexter 48 1,105 23.0 96t 1 15/11 1995 Carter, Dexter 48 1,105 23.0 96t 1 15/11 1995 Carter, Dexter 48 1,105 23.0 96t 1 15/11 1995 Carter, Dexter 48 1,105 23.0 96t 1 15/11 1995 Carter, Dexter 48 1,105 23.0 96t 1 15/11 1995 Carter, Dexter 48 1,105 23.0 96t 1 15/11 1995										•						
1979 Owens, James 41 1,002 24.4 85t 1 5/3 1979 Solomon, Freedile 23 142 6.2 14 0 23/9 1980 Owens, James 31 726 23.4 101t 1 4/3 1980 Solomon, Freedile 27 298 11.0 57t 2 3/2 27t 27																
1980 Owens, James 31 726 23.4 101t 1 4/3 1980 Solomon, Freddie 27 298 11.0 57t 2 3/2 1981 Lawrence, Amos 17 437 25.7 92t 1 3/2 1982 McLemore, Dana 16 353 22.1 45 0 18/9 1982 McLemore, Dana 7 156 22.3 93t 1 DNQ 1983 McLemore, Dana 30 576 19.2 39 0 30/14 1983 McLemore, Dana 31 331 10.7 56t 1 6/2 1984 Monroe, Carl 27 56t 20.8 44 0 19/9 1984 McLemore, Dana 31 331 10.7 56t 1 6/2 1985 Monroe, Carl 28 717 25.6 95t 1 4/3 1985 McLemore, Dana 38 258 6.8 22 0 21/9 1986 Crawford, Derrick 15 280 18.7 34 0 DNQ 1987 McLemore, Dana 38 377 9.9 76t 1 5/2 1988 DuBose, Doug 32 608 19.0 44 0 27/11 1989 Flagler, Ferrence 32 643 20.1 41 0 18/11 1989 Taylor, John 36 417 11.6 37 0 5/4 1990 Carter, Dexter 41 783 19.1 35 0 21/11 1989 Taylor, John 36 417 11.6 37 0 5/4 1992 Logan, Marc 22 478 21.7 82 0 9/6 1992 Carter, Dexter 48 1.105 23.0 96t 1 15/11 15/2 1994 Carter, Dexter 23 522 22.7 46 0 DNQ 1995 Carter, Dexter 48 1.105 23.0 96t 1 15/11 1994 Carter, Dexter 23 522 22.7 46 0 DNQ 1995 Carter, Dexter 24 333 17.4 30 DNQ 1995 Carter, Dexter 48 1.05 23.3 37 0 DNQ 1995 Carter, Dexter 41 909 22.2 71 0 21/10 1996 Carter, Dexter 43 909 22.2 71 0 21/10 1996 Carter, Dexter 23 522 22.7 46 0 DNQ 1995 McQuarters, R.W. 47 406 8.6 72t 1 19/10 1999 McQuarters, R.W. 47 406 8.6 72t 1 19/10 1999 McQuarters, R.W. 47 406 8.6 72t 1 19/10 1999 McQuarters, R.W. 47 406 8.6 72t 1 19/10 19/10 19/10 19/10 19/10 19/10 19/10 19/10 19/10 19/10 19/10 19/10 19/10 19/10 19/10 19/10 19/10 19/10 19/10 19/10 19/10 19/10 19/10																
1981 Lawrence, Amos 17 437 25.7 92t 1 3/2 1981 Hicks, Dwight 19 171 9.0 39 0 DNQ 1982 McLemore, Dana 16 353 22.1 45 0 18/9 1982 McLemore, Dana 7 156 22.3 93t 1 DNQ 1983 McLemore, Dana 31 331 10.7 56t 1 6/2 1984 Monroe, Carl 27 56f 19.2 39 0 30/14 1984 McLemore, Dana 31 331 10.7 56t 1 6/2 1985 Monroe, Carl 28 717 25.6 95t 1 4/3 1985 McLemore, Dana 45 521 11.6 79t 1 4/2 1986 Crawford, Derrick 15 280 18.7 34 0 DNQ 1986 Crawford, Derrick 15 280 18.7 34 0 DNQ 1986 Crawford, Derrick 15 280 18.7 34 0 DNQ 1986 Crawford, Derrick 17 358 21.1 50 0 DNQ 1986 Criffin, Don 38 377 9.9 76t 1 5/2 1988 DuBose, Doug 32 608 19.0 44 0 27/11 1989 Flagler, Terrence 32 668 19.0 44 0 27/11 1988 Taylor, John 36 417 11.6 37 0 5/4 1990 Carter, Dexter 41 783 19.1 35 0 21/11 1990 Taylor, John 36 417 11.6 37 0 5/4 1991 Carter, Dexter 48 1.105 23.0 96t 1 5/3 1991 Taylor, John 36 417 11.6 37 0 5/2 1992 Carter, Dexter 25 494 19.8 60 0 18/11 1993 Carter, Dexter 48 1.105 23.0 96t 1 15/11 1994 Carter, Dexter 48 1.105 23.0 96t 1 15/11 1994 Carter, Dexter 48 1.105 23.0 96t 1 15/11 1994 Carter, Dexter 38 321 8.4 26 0 14/11 1995 Carter, Dexter 48 1.105 23.0 96t 1 15/11 1994 Carter, Dexter 38 321 8.4 26 0 14/11 1995 Carter, Dexter 48 1.105 23.0 96t 1 15/11 1994 Carter, Dexter 38 321 8.4 26 0 14/11 1995 Carter, Dexter 48 1.105 23.0 96t 1 15/11 1994 Carter, Dexter 38 321 8.4 26 0 14/11 1995 Carter, Dexter 38 321 8.4 26 0 14/11 1995 Carter, Dexter 48 1.105 23.0 96t 1 15/11 1994 Carter, Dexter 36 317 8.3 52 0																
McLemore, Dana 16 353 22.1 45 0 18/9 1982 McLemore, Dana 7 156 22.3 93t 1 DNQ 1983 McLemore, Dana 30 576 19.2 39 0 30/14 1983 McLemore, Dana 31 331 10.7 56t 1 6/2 1984 Monroe, Carl 28 717 25.6 95t 1 4/3 1985 McLemore, Dana 38 258 6.8 22 0 21/9 1986 Crawford, Derrick 15 280 18.7 34 0 DNQ 1986 Crawford, Derrick 15 280 18.7 34 0 DNQ 1986 Griffin, Don 38 377 9.9 76t 1 5/2 1987 Rodgers, Del 17 358 21.1 50 0 DNQ 1987 McLemore, Dana 31 331 10.7 56t 1 6/2 1986 Crawford, Derrick 15 280 18.7 34 0 DNQ 1986 Griffin, Don 38 377 9.9 76t 1 5/2 1988 DuBose, Doug 32 608 19.0 44 0 27/11 1988 Taylor, John 44 556 12.6 83t 1 2/2 1989 Flagler, Terrence 32 643 20.1 41 0 18/11 1989 Taylor, John 36 417 11.6 37 0 5/4 1990 Carter, Dexter 41 783 19.1 35 0 21/11 1990 Taylor, John 26 212 8.2 30 0 13/8 1991 Carter, Dexter 37 839 22.7 98t 1 5/3 1992 Logan, Marc 22 478 21.7 82 0 9/6 1992 Grant, Alan 29 249 8.6 46 0 12/6 1993 Carter, Dexter 48 1,105 23.0 96t 1 15/11 1994 Carter, Dexter 38 321 8.4 26 0 14/11 1995 Carter, Dexter 48 1,105 23.0 96t 1 15/11 1994 Carter, Dexter 38 321 8.4 26 0 14/11 1995 Carter, Dexter 41 909 22.2 71 0 21/10 1996 Carter, Dexter 41 909 22.2 71 0 21/10 1996 Carter, Dexter 38 321 8.4 26 0 14/11 1999 Carter, Dexter 38 321 8.4 26 0 14/11 1999 Carter, Dexter 38 321 8.4 26 0 14/11 1999 Carter, Dexter 38 321 8.4 26 0 14/11 1999 Carter, Dexter 38 321 8.4 26 0 14/11 1999 Carter, Dexter 38 321 8.4 26 0 14/11 1999 Carter, Dexter 36 317 8.8 52 0 18/9 19/9 18/9 18/9 18/9 18																
1983 McLemore, Dana 30 576 19.2 39 0 30/14 1983 McLemore, Dana 31 331 10.7 56t 1 6/2 1984 Monroe, Carl 27 561 20.8 44 0 19/9 1986 Monroe, Carl 28 717 25.6 95t 1 4/3 1985 Monroe, Carl 28 717 25.6 95t 1 4/3 1985 McLemore, Dana 38 258 6.8 22 0 21/9 1986 Crawford, Derrick 15 280 18.7 34 0 DNQ 1986 Griffin, Don 38 377 9.9 76t 1 5/2 1988 DuBose, Doug 32 608 19.0 44 0 27/11 1989 Flagler, Terrence 32 643 20.1 41 0 18/11 1989 Carter, Dexter 41 783 19.1 35 0 21/11 1989 Carter, Dexter 37 839 22.7 98t 1 5/3 1991 Carter, Dexter 37 839 22.7 98t 1 5/3 1992 Carter, Dexter 25 494 19.8 60 0 18/11 1993 Carter, Dexter 25 494 19.8 60 0 18/11 1993 Carter, Dexter 48 1,105 23.0 96t 1 15/11 1996 Carter, Dexter 48 1,105 23.0 96t 1 15/11 1996 Carter, Dexter 48 1,105 23.0 96t 1 15/11 1996 Carter, Dexter 48 1,105 23.0 96t 1 15/11 1996 Carter, Dexter 48 1,105 23.0 96t 1 15/11 1996 Carter, Dexter 48 1,105 23.0 96t 1 15/11 1996 Carter, Dexter 48 1,105 23.0 96t 1 15/11 1994 Carter, Dexter 38 321 8.4 26 0 14/11 1995 Carter, Dexter 41 909 22.2 71 0 21/10 1996 Carter, Dexter 36 317 8.8 52 0 18/9 1999 McQuarters, R.W. 26 568 21.8 37 0 DNQ 1999 McQuarters, R.W. 47 406 8.6 72t 1 19/10 1999 McQuarters, R.W. 47 406 8.6 72t 1 19/10 1999 McQuarters, R.W. 47 406 8.6 72t 1 19/10 1999 McQuarters, R.W. 47 406 8.6 72t 1 19/10 19/90 Carter, Dexter 38 36 36 36 37 38 36 22.6 95t 1 16/10 2004 Miliams, Jimmy 35 240 6.9 20 0 26/11 2004 Robertson, Jamal 25 560 22.4 37 0 11/5 2004 Battle, Arnaz 31 266 8.6 71t 1 15/6 2004										•						
1984 Monroe, Carl 27 561 20.8 44 0 19/9 1985 Monroe, Carl 28 717 25.6 95t 1 4/3 1985 Monroe, Carl 28 717 25.6 95t 1 4/3 1985 Monroe, Carl 28 717 25.6 95t 1 4/3 1985 Monroe, Carl 28 717 25.6 95t 1 4/3 1986 Crawford, Derrick 15 280 18.7 34 0 DNQ 1987 Molemore, Dana 38 258 6.8 22 0 21/9 1987 Rodgers, Del 17 358 21.1 50 0 DNQ 1988 Griffin, Don 38 377 9.9 76t 1 5/2 1988 DuBose, Doug 32 608 19.0 44 0 27/11 1989 Flagler, Terrence 32 643 20.1 41 0 18/11 1989 Taylor, John 36 417 11.6 37 0 5/4 1990 Carter, Dexter 41 783 19.1 35 0 21/11 1989 Taylor, John 36 417 11.6 37 0 5/4 1991 Carter, Dexter 37 839 22.7 98t 1 5/3 1992 Logan, Marc 22 478 21.7 82 0 9/6 1993 Carter, Dexter 25 494 19.8 60 0 18/11 1993 Carter, Dexter 25 494 19.8 60 0 18/11 1993 Carter, Dexter 48 1.105 23.0 96t 1 15/11 1994 Carter, Dexter 34 411 12.1 72t 1 5/2 1994 Carter, Dexter 41 909 22.2 71 0 21/10 1995 Carter, Dexter 41 909 22.2 71 0 21/10 1995 Taylor, John 11 56 5.1 11 0 DNQ 1997 Levy, Chuck 36 793 22.0 59 0 22/12 1998 Carter, Dexter 36 317 8.8 52 0 18/9 1999 McQuarters, R.W. 26 568 21.8 37 0 DNQ 1999 McQuarters, R.W. 47 406 8.6 72t 1 19/10 19/90 McQuarters, R.W. 47 406 8.6 72t 1 19/10 19/90 McQuarters, R.W. 47 406 8.6 72t 1 19/10 19/90 McQuarters, R.W. 18 90 5.0 32 0 DNQ 2000 Williams, Jimmy 35 765 21.9 50 0 29/18 2002 Williams, Jimmy 20 336 16.8 89t 1 1/1 2004 Robertson, Jamal 25 560 22.4 37 0 11/5 2004 Battle, Arnaz 31 266 8.6 71t 1 15/6 2004 2004 2004 2004 2004 2004 2004 2004 2004 2004 2004		•														
1985 Monroe, Carl 28 717 25.6 95t 1 4/3 1985 McLemore, Dana 38 258 6.8 22 0 21/9 1986 Crawford, Derrick 15 280 18.7 34 0 DNQ 1986 Griffin, Don 38 377 9.9 76t 1 5/2 1987 Rodgers, Del 17 358 21.1 50 0 DNQ 1987 McLemore, Dana 21 265 12.6 83t 1 2/2 1988 DuBose, Doug 32 608 19.0 44 0 27/11 1988 Taylor, John 44 556 12.6 95t 2 1/1 1989 Taylor, John 36 417 11.6 37 0 5/4 1990 Carter, Dexter 41 783 19.1 35 0 21/11 1990 Taylor, John 36 417 11.6 37 0 5/4 1991 Carter, Dexter 37 839 22.7 98t 1 5/3 1991 Taylor, John 31 267 8.6 24 0 9/5 1992 Logan, Marc 22 478 21.7 82 0 9/6 1992 Grant, Alan 29 249 8.6 46 0 12/6 1993 Carter, Dexter 48 1,105 23.0 96t 1 15/11 1994 Carter, Dexter 48 1,105 23.0 96t 1 15/11 1995 Carter, Dexter 41 909 22.2 71 0 21/10 1995 Carter, Dexter 41 909 22.2 71 0 21/10 1995 Carter, Dexter 41 909 22.2 71 0 21/10 1995 Carter, Dexter 41 909 22.2 71 0 21/10 1995 Carter, Dexter 41 909 22.2 71 0 21/10 1995 Carter, Dexter 41 909 22.2 71 0 21/10 1996 Carter, Dexter 36 317 8.8 52 0 18/9 1997 Levy, Chuck 36 793 22.0 59 0 22/12 1997 Uwaezuoke, Iheanyi 34 373 11.0 36 0 11/6 1998 McQuarters, R.W. 47 406 8.6 72t 1 19/10 1999 McQuarters, R.W. 47 406 8.6 72t 1 19/10 1999 McQuarters, R.W. 47 406 8.6 72t 1 19/10 1999 McQuarters, R.W. 18 90 5.0 32 0 DNQ 2001 Sutherland, Vinny 50 1,140 22.8 65 0 19/11 2002 Williams, Jimmy 35 765 21.9 50 0 29/18 2002 Williams, Jimmy 35 240 6.9 20 0 26/11 2004 Robertson, Jamal 25 560 22.4 37 0 11/5 2004 Battle, Arnaz 31 266 8.6 71t 1 15/6 2004 2																
1986 Crawford, Derrick 15 280 18.7 34 0 DNQ 1986 Griffin, Don 38 377 9.9 76t 1 5/2 1987 Rodgers, Del 17 358 21.1 50 0 DNQ 1987 McLemore, Dana 21 265 12.6 83t 1 2/2 1988 DuBose, Doug 32 608 19.0 44 0 27/11 1989 Flagler, Terrence 32 643 20.1 41 0 18/11 1989 Taylor, John 36 417 11.6 37 0 5/4 1990 Carter, Dexter 41 783 19.1 35 0 21/11 1989 Taylor, John 26 212 8.2 30 0 13/8 1991 Carter, Dexter 37 839 22.7 98t 1 5/3 1991 Taylor, John 31 267 8.6 24 0 9/5 1992 Logan, Marc 22 478 21.7 82 0 9/6 1992 Grant, Alan 29 249 8.6 46 0 12/6 1993 Carter, Dexter 48 1,105 23.0 96t 1 15/11 1994 Carter, Dexter 48 1,105 23.0 96t 1 15/11 1994 Carter, Dexter 48 1,105 23.0 96t 1 15/11 1994 Carter, Dexter 23 522 22.7 46 0 DNQ 1995 Taylor, John 11 56 5.1 11 0 DNQ 1995 Taylor, John 11 56 5.1 11 0 DNQ 1997 Levy, Chuck 36 793 22.0 59 0 22/12 1997 Levy, Chuck 36 793 22.0 59 0 22/12 1997 Uwaezuoke, Iheanyi 34 373 11.0 36 0 11/6 1998 McQuarters, R.W. 47 406 8.6 72t 1 19/10 1998 McQuarters, R.W. 47 406 8.6 72t 1 19/10 1999 McQuarters, R.W. 47 406 8.6 72t 1 19/10 1999 McQuarters, R.W. 47 406 8.6 72t 1 19/10 1909 McQuarters, R.W. 47 406 8.6 72t 1 19/10 1909 McQuarters, R.W. 47 406 8.6 72t 1 19/10 1909 McQuarters, R.W. 47 406 8.6 72t 1 19/10 19/10 19/10 19/10 19/10 19/10 19/10 19/10 19/10 19/10 19/10 19/10 19/10 19/10 19/10 19/10 19/10 19/10 19/10 19/10 19/10 19/10 19/10 19/10 19/10 19/10 19/10 19/10 19/10 19/10 19/10 19/10 19/10 19/10 19/10 19/10 19/10 19/10 19/10 19/10 19/10 19/10 19/10 19/10 19/10 19/10																
1987 Rodgers, Del 17 358 21.1 50 0 DNQ 1987 McLemore, Dana 21 265 12.6 83t 1 2/2 1988 DuBose, Doug 32 608 19.0 44 0 27/11 1989 Flagler, Terrence 32 643 20.1 41 0 18/11 1989 Taylor, John 36 417 11.6 37 0 5/4 1990 Carter, Dexter 41 783 19.1 35 0 21/11 1990 Taylor, John 36 417 11.6 37 0 5/4 1991 Carter, Dexter 37 839 22.7 98t 1 5/3 1991 Taylor, John 31 267 8.6 24 0 9/5 1992 Logan, Marc 22 478 21.7 82 0 9/6 1993 Carter, Dexter 25 494 19.8 60 0 18/11 1994 Carter, Dexter 48 1,105 23.0 96t 1 15/11 1995 Carter, Dexter 48 1,105 23.0 96t 1 15/11 1995 Carter, Dexter 48 1,105 23.0 96t 1 15/11 1995 Carter, Dexter 23 522 22.7 46 0 DNQ 1995 Taylor, John 11 56 5.1 11 0 DNQ 1996 Carter, Dexter 41 909 22.2 71 0 21/10 1995 Taylor, John 11 56 5.1 11 0 DNQ 1996 Carter, Dexter 41 909 22.2 71 0 21/10 1996 Carter, Dexter 36 317 8.8 52 0 18/9 1997 Levy, Chuck 36 793 22.0 59 0 22/12 1997 Uwaezuoke, Iheanyi 34 373 11.0 36 0 11/6 1999 McQuarters, R.W. 26 568 21.8 37 0 DNQ 2000 Williams, Kevin 30 536 17.9 33 0 DNQ 2000 Williams, Kevin 35 765 21.9 50 0 29/18 2002 Williams, Jimmy 35 765 21.9 50 0 29/18 2002 Williams, Jimmy 35 765 21.9 50 0 29/18 2002 Williams, Jimmy 35 240 6.9 20 0 26/11 2004 Robertson, Jamal 25 560 22.4 37 0 11/5 2004 Battle, Arnaz 31 266 8.6 71t 1 15/6 2004 2004 2004 2004 2004 2004 2004 2004 2004 2004 2004 2004 2004 2004 2004 2004 2004 2004 2004 2004 2004 2004 2004 2004 2004 2004 2004 2004 2004 2004 2004 2004 2004 2004 2004 2004 2004 2004 2004 2004 2004 2004 2004 20																
1988 DuBose, Doug 32 608 19.0 44 0 27/11 1989 Flagler, Terrence 32 643 20.1 41 0 18/11 1989 Taylor, John 36 417 11.6 37 0 5/4 1990 Carter, Dexter 41 783 19.1 35 0 21/11 1990 Taylor, John 36 417 11.6 37 0 5/4 1991 Carter, Dexter 37 839 22.7 98t 1 5/3 1991 Taylor, John 31 267 8.6 24 0 9/5 1992 Logan, Marc 22 478 21.7 82 0 9/6 1992 Grant, Alan 29 249 8.6 46 0 12/6 1993 Carter, Dexter 25 494 19.8 60 0 18/11 1993 Carter, Dexter 34 411 12.1 72t 1 5/2 1994 Carter, Dexter 48 1.105 23.0 96t 1 15/11 1995 Carter, Dexter 23 522 22.7 46 0 DNQ 1995 Carter, Dexter 38 321 8.4 26 0 14/11 1995 Carter, Dexter 41 909 22.2 71 0 21/10 1995 Carter, Dexter 36 317 8.8 52 0 18/9 1998 Levy, Chuck 36 793 22.0 59 0 22/12 1999 McQuarters, R.W. 26 568 21.8 37 0 DNQ 2000 Williams, Kevin 30 536 17.9 33 0 DNQ 2000 Williams, Kevin 30 536 17.9 33 0 DNQ 2000 Williams, Jimmy 35 765 21.9 50 0 29/18 2002 Williams, Jimmy 35 765 21.9 50 0 29/18 2002 Williams, Jimmy 35 240 6.9 20 0 26/11 2004 Robertson, Jamal 25 560 22.4 37 0 11/5 2004 Battle, Arnaz 31 266 8.6 71t 1 15/6 2004 2004 2004 2004 2004 2004 2004 2004 2004 2004 2004 2004 2004 2004 2004 2004 2004 2004 2004 2004 2004 2004 2004 2004 2004 2004 2004 2004 2004 2004 2004 2004 2004 2004 2004 2004 2004 2004 2004 2004 2004 2004 2004 2004 2004 2004 2004 2004 2004 2004 2004 2004 2004 2004 2004 2004 2004 2004 2004 2004 2004 2004 2004 2004 2004 2004 2004 2004 2004 2004 2004 2004 2004 2004 2004 2004 2004 2004 2004 2004 2004 2004 2004 2004 2004 2004																
1989 Flagler, Terrence 32 643 20.1 41 0 18/11 1989 Taylor, John 36 417 11.6 37 0 5/4 1990 Carter, Dexter 41 783 19.1 35 0 21/11 1990 Taylor, John 26 212 8.2 30 0 13/8 1991 Carter, Dexter 37 839 22.7 98t 1 5/3 1991 Taylor, John 31 267 8.6 24 0 9/5 1992 Logan, Marc 22 478 21.7 82 0 9/6 1992 Grant, Alan 29 249 8.6 46 0 12/6 1994 Carter, Dexter 25 494 19.8 60 0 18/11 1993 Carter, Dexter 34 411 12.1 72t 1 5/2 1994 Carter, Dexter 48 1,105 23.0 96t 1 15/11 1994 Carter, Dexter 38 321 8.4 26 0 14/11 1995 Carter, Dexter 23 522 22.7 46 0 DNQ 1995 Taylor, John 31 267 8.6 24 0 9/5 1992 Grant, Alan 29 249 8.6 46 0 12/6 1992 Grant, Alan 29 249 8.6 46 0 12/6 1992 Grant, Alan 29 249 8.6 46 0 12/6 1994 Carter, Dexter 38 321 8.4 26 0 14/11 1995 Carter, Dexter 38 321 8.4 26 0 14/11 1997 Levy, Chuck 36 793 22.0 59 0 22/12 1995 Taylor, John 31 267 8.6 24 0 9/5 1992 Grant, Alan 29 249 8.6 46 0 12/6 1992 Grant, Alan 29 249 8.6 46 0 12/6 1992 Grant, Alan 29 249 8.6 46 0 12/6 1992 Grant, Alan 29 249 8.6 46 0 12/6 1992 Grant, Alan 29 249 8.6 46 0 12/6 1992 Grant, Alan 29 249 8.6 46 0 12/6 1992 Grant, Alan 29 249 8.6 46 0 12/6 1992 Grant, Alan 29 249 8.6 46 0 12/6 1992 Grant, Alan 29 249 8.6 46 0 12/6 1992 Grant, Alan 29 249 8.6 46 0 12/6 1992 Grant, Alan 29 249 8.6 46 0 12/6 1992 Grant, Alan 29 249 8.6 46 0 12/6 1992 Grant, Alan 29 249 8.6 46 0 12/6 1992 Grant, Alan 29 249 8.6 41 1993 Grater, Dexter 34 411 12.1 72t 1 5/2 1992 Grant, Alan 29 249 8.6 41 1992 Gran																
1990 Carter, Dexter 41 783 19.1 35 0 21/11 1990 Taylor, John 26 212 8.2 30 0 13/8 1991 Carter, Dexter 37 839 22.7 98t 1 5/3 1992 Logan, Marc 22 478 21.7 82 0 9/6 1993 Carter, Dexter 25 494 19.8 60 0 18/11 1994 Carter, Dexter 48 1,105 23.0 96t 1 15/11 1995 Carter, Dexter 48 1,105 23.0 96t 1 15/11 1995 Carter, Dexter 23 522 22.7 46 0 DNQ 1996 Carter, Dexter 41 909 22.2 71 0 21/10 1997 Levy, Chuck 36 793 22.0 59 0 22/12 1998 Levy, Chuck 22																
1991 Carter, Dexter 37 839 22.7 98t 1 5/3 1991 Taylor, John 31 267 8.6 24 0 9/5 1992 Logan, Marc 22 478 21.7 82 0 9/6 1992 Grant, Alan 29 249 8.6 24 0 9/5 1993 Carter, Dexter 25 494 19.8 60 0 18/11 1994 Carter, Dexter 48 1,105 23.0 96t 1 15/11 1995 Carter, Dexter 23 522 22.7 46 0 DNQ 1996 Carter, Dexter 41 909 22.2 71 0 21/10 1997 Levy, Chuck 36 793 22.0 59 0 22/12 1998 Levy, Chuck 22 383 17.4 30 0 DNQ 1999 McQuarters, R.W. 26 568 21.8 <td></td> <td>-</td> <td></td>		-														
1992 Logan, Marc 22 478 21.7 82 0 9/6 1992 Grant, Alan 29 249 8.6 46 0 12/6 1993 Carter, Dexter 25 494 19.8 60 0 18/11 1993 Carter, Dexter 34 411 12.1 72t 1 5/2 1994 Carter, Dexter 48 1,105 23.0 96t 1 15/11 1994 Carter, Dexter 38 321 8.4 26 0 14/11 1995 Carter, Dexter 23 522 22.7 46 0 DNQ 1995 Taylor, John 11 56 5.1 11 0 DNQ 1996 Carter, Dexter 41 909 22.2 71 0 21/10 1995 Taylor, John 11 56 5.1 11 0 DNQ 1997 Levy, Chuck 36 793 22.0 59 0 22/12 <td></td>																
1993 Carter, Dexter 25 494 19.8 60 0 18/11 1993 Carter, Dexter 34 411 12.1 72t 1 5/2 1994 Carter, Dexter 48 1,105 23.0 96t 1 15/11 1995 Carter, Dexter 23 522 22.7 46 0 DNQ 1996 Carter, Dexter 41 909 22.2 71 0 21/10 1997 Levy, Chuck 36 793 22.0 59 0 22/12 1998 Levy, Chuck 36 793 22.0 59 0 22/12 1999 McQuarters, R.W. 26 568 21.8 37 0 DNQ 1999 McQuarters, R.W. 26 568 21.8 37 0 DNQ 2000 Williams, Kevin 30 536 17.9 33 0 DNQ 2001 Sutherland, Vinny 50															0	
1994 Carter, Dexter 48 1,105 23.0 96t 1 15/11 1994 Carter, Dexter 38 321 8.4 26 0 14/11 1995 Carter, Dexter 23 522 22.7 46 0 DNQ 1996 Carter, Dexter 41 909 22.2 71 0 21/10 1997 Levy, Chuck 36 793 22.0 59 0 22/12 1998 Levy, Chuck 22 383 17.4 30 0 DNQ 1999 McQuarters, R.W. 26 568 21.8 37 0 DNQ 2000 Williams, Kevin 30 536 17.9 33 0 DNQ 2001 Sutherland, Vinny 50 1,140 22.8 65 0 19/11 2002 Williams, Jimmy 35 765 21.9 50 0 29/18 2004 Robertson, Jamal 25				494		60						411			1	
1995 Carter, Dexter 23 522 22.7 46 0 DNQ 1995 Taylor, John 11 56 5.1 11 0 DNQ 1996 Carter, Dexter 41 909 22.2 71 0 21/10 1996 Carter, Dexter 36 317 8.8 52 0 18/9 1997 Levy, Chuck 36 793 22.0 59 0 22/12 1997 Uwaezuoke, Iheanyi 34 373 11.0 36 0 11/6 1998 Levy, Chuck 22 383 17.4 30 0 DNQ 1998 McQuarters, R.W. 47 406 8.6 72t 1 19/10 1999 McQuarters, R.W. 26 568 21.8 37 0 DNQ 1999 McQuarters, R.W. 18 90 5.0 32 0 DNQ 2001 Sutherland, Vinny 50 1,140 22.8 65 0																
1996 Carter, Dexter 41 909 22.2 71 0 21/10 1996 Carter, Dexter 36 317 8.8 52 0 18/9 1997 Levy, Chuck 36 793 22.0 59 0 22/12 1997 Uwaezuoke, Iheanyi 34 373 11.0 36 0 11/6 1998 Levy, Chuck 22 383 17.4 30 0 DNQ 1998 McQuarters, R.W. 47 406 8.6 72t 1 19/10 1999 McQuarters, R.W. 26 568 21.8 37 0 DNQ 1998 McQuarters, R.W. 18 90 5.0 32 0 DNQ 2000 Williams, Kevin 30 536 17.9 33 0 DNQ 2000 Williams, Kevin 26 220 8.5 25 0 DNQ 2001 Sutherland, Vinny 35 765 21.9 50 0							0								0	
1997 Levy, Chuck 36 793 22.0 59 0 22/12 1997 Uwaezuoke, Iheanyi 34 373 11.0 36 0 11/6 198 1998 1998 Levy, Chuck 22 383 17.4 30 0 DNQ 1998 McQuarters, R.W. 47 406 8.6 72t 1 19/10 1999 1999 McQuarters, R.W. 26 568 21.8 37 0 DNQ 1999 McQuarters, R.W. 18 90 5.0 32 0 DNQ 2000 2001 Sutherland, Vinny 50 1,140 22.8 65 0 19/11 2001 2001 Sutherland, Vinny 21 147 7.0 19 0 DNQ 2002 2002 Williams, Jimmy 20 336 16.8 89t 1 1/1 2003 Williams, Jimmy 35 765 21.9 50 0 29/18 2002 Williams, Jimmy 35 240 6.9 20 0 26/11 2003 2004 <td></td> <td></td> <td>41</td> <td>909</td> <td></td> <td></td> <td>0</td> <td>21/10</td> <td>1996</td> <td></td> <td>36</td> <td></td> <td></td> <td>52</td> <td>0</td> <td>18/9</td>			41	909			0	21/10	1996		36			52	0	18/9
1998 Levy, Chuck 22 383 17.4 30 0 DNQ 1998 McQuarters, R.W. 47 406 8.6 72t 1 19/10 1999 McQuarters, R.W. 26 568 21.8 37 0 DNQ 1999 McQuarters, R.W. 18 90 5.0 32 0 DNQ 2000 Williams, Kevin 30 536 17.9 33 0 DNQ 2000 Williams, Kevin 26 220 8.5 25 0 DNQ 2001 Sutherland, Vinny 50 1,140 22.8 65 0 19/11 2001 Sutherland, Vinny 21 147 7.0 19 0 DNQ 2002 Williams, Jimmy 35 765 21.9 50 0 29/18 2002 Williams, Jimmy 20 336 16.8 89t 1 1/1 2003 Wilson, Cedrick 37 836 22.6 95t 1															0	
1999 McQuarters, R.W. 26 568 21.8 37 0 DNQ 1999 McQuarters, R.W. 18 90 5.0 32 0 DNQ 2000 Williams, Kevin 30 536 17.9 33 0 DNQ 2000 Williams, Kevin 26 220 8.5 25 0 DNQ 2001 Sutherland, Vinny 50 1,140 22.8 65 0 19/11 2001 Sutherland, Vinny 21 147 7.0 19 0 DNQ 2002 Williams, Jimmy 35 765 21.9 50 0 29/18 2002 Williams, Jimmy 20 336 16.8 89t 1 1/1 2003 Wilson, Cedrick 37 836 22.6 95t 1 16/10 2003 Williams, Jimmy 35 240 6.9 20 0 26/11 2004 Robertson, Jamal 25 560 22.4 37				383	17.4	30						406			1	19/10
2000 Williams, Kevin 30 536 17.9 33 0 DNQ 2000 Williams, Kevin 26 220 8.5 25 0 DNQ 2001 Sutherland, Vinny 50 1,140 22.8 65 0 19/11 2001 Sutherland, Vinny 21 147 7.0 19 0 DNQ 2002 Williams, Jimmy 35 765 21.9 50 0 29/18 2002 Williams, Jimmy 20 336 16.8 89t 1 1/1 2004 Robertson, Jamal 25 560 22.4 37 0 11/5 2004 Battle, Arnaz 31 266 8.6 71t 1 15/6											18				0	
2001 Sutherland, Vinny 50 1,140 22.8 65 0 19/11 2001 Sutherland, Vinny 21 147 7.0 19 0 DNQ 2002 Williams, Jimmy 35 765 21.9 50 0 29/18 2002 Williams, Jimmy 20 336 16.8 89t 1 1/1 2003 Wilson, Cedrick 37 836 22.6 95t 1 16/10 2003 Williams, Jimmy 35 240 6.9 20 0 26/11 2004 Robertson, Jamal 25 560 22.4 37 0 11/5 2004 Battle, Arnaz 31 266 8.6 71t 1 15/6															0	
2002 Williams, Jimmy 35 765 21.9 50 0 29/18 2002 Williams, Jimmy 20 336 16.8 89t 1 1/1 2003 Wilson, Cedrick 37 836 22.6 95t 1 16/10 2003 Williams, Jimmy 35 240 6.9 20 0 26/11 2004 Robertson, Jamal 25 560 22.4 37 0 11/5 2004 Battle, Arnaz 31 266 8.6 71t 1 15/6	2001	Sutherland, Vinny	50	1,140	22.8		0	19/11	2001	Sutherland, Vinny		147			0	DNQ
<u>2004 Robertson, Jamal 25 560 22.4 37 0 11/5 2004 Battle, Arnaz 31 266 8.6 71t 1 15/6</u>	2002	Williams, Jimmy	35	765	21.9	50	0	29/18	2002	Williams, Jimmy		336	16.8	89t	1	1/1
	2003	Wilson, Cedrick	37	836	22.6	95t	1	16/10	2003	Williams, Jimmy	35	240	6.9	20	0	26/11
2005 Hicks, Maurice 34 689 20.3 40 0 36/18 2005 Amey, Fred 11 125 11.4 75t 1 DNQ	2004		25			37	0				31				1	
	2005	Hicks, Maurice	34	689	20.3	40	0	<u>36/18</u>	2005	Amey, Fred	11	125	11.4	75t	1	DNQ



49ERS YEARLY STATISTICAL LEADERS (CONT.)

	KICKOFF RETURNS	(BAS	ED ON AV	G.) (MIN.	20 RET	URNS)	
YEAR	Player	No	Yds	Avg	Lg	TD	Rank
2006	Hicks, Maurice	57	1,428	25.1	64	0	12/4
2007	Hicks, Maurice	63	1,502	23.8	55	0	20/9
2008	Rossum, Allen	47	1,259	26.8	104t	1	6/3
2009	Robinson, Michael	18	414	23.0	40	0	DNQ
2010	Ginn Jr., Ted	47	992	21.1	61	0	33/17
2011	Ginn Jr., Ted	29	800	27.6	102t	1	3/2
2012	James, LaMichael	14	417	29.8	62	0	DNQ
2013	James, LaMichael	12	321	26.8	41	0	DNQ
2014	Ellington, Bruce	24	614	25.6	38	0	7/3
2015	Ellington, Bruce	26	665	25.6	40	0	9/7
2016	Shepherd, JaCorey	21	456	21.7	41	0	9/7
2017	Bolden Jr., Victor	19	396	20.8	34	0	DNQ
2018	James, Richie	23	580	25.2	97t	1	7/2
2019	James, Richie	20	428	21.4	81	0	10/5
2020	McKinnon, Jerick	12	239	19.9	30	0	DNQ

	PUNT RETURNS (BA	ASED 0	N AVERA	GE) (MIN.	20 RET	URNS)	
<u>Year</u>	Player	No	Yds	Avg	Lg	TD	Rank
2006	Williams, Brandon	22	147	6.7	25	0	28/15
2007	Lewis, Michael	44	336	7.6	51	0	18/9
2008	Rossum, Allen	15	223	14.9	45	0	DNQ
2009	Battle, Arnaz	21	61	2.9	18	0	28/13
2010	Ginn Jr., Ted	24	321	13.4	78t	1	3/2
2011	Ginn Jr., Ted	38	466	12.3	55t	1	4/3
2012	Ginn Jr., Ted	32	326	10.2	38	0	11/3
2013	James, LaMichael	23	251	10.9	40	0	10t/6t
2014	Ellington, Bruce	23	188	8.2	23	0	13/7
2015	Ellington, Bruce	19	137	7.2	36	0	DNQ
2016	Kerley, Jeremy	21	158	7.5	26	0	16/9
2017	Taylor, Trent	30	281	9.4	39	0	10/6
2018	Taylor, Trent	10	78	7.8	18	0	DNQ
2019	James, Richie	33	264	8.0	32	0	7t/3
2020	Taylor, Trent	9	112	12.4	20	0	DNQ

^{*}DNQ - Insufficient returns to qualify for NFL rankings

^{*}DNQ - Insufficient returns to qualify for NFL rankings



							INTER
Year	Player	No	Yds	Avg	Lg	TD	Rank
1946	Casanega, Ken	8	146	18.3	68	0	
1947	Eshmont, Len	6	72	12.0	_	0	
1948	Carr, Eddie	7	144	20.6	56	1	
1949	Cason, Jim	9	152	19.9		0	
1950	Powers, Jim	5	42	8.4	26	0	18t
1951	Wagner, Lowell	9	115	12.8	40	0	<u>3t</u>
1952	Wagner, Lowell	6	69	11.5	30	0	10t
1953	Berry, Rex	7	142	20.3	29	1	<u>8t</u>
<u>1954</u>	Berry, Rex	3	69	23.0	34t	1_	<u>29t</u>
	Brown, Hardy	3	42	14.0	41t	1	<u>29t</u>
	Williams, Johnny	3	28	9.3	15	0	<u>29t</u>
	Arenas, Joe	3	26	8.7	26	0	29t
1955	Moegle, Dick	6	50	8.3	37	0	<u>7t</u>
1956	Moegle, Dick	6	75	12.5	31t	1	9t
1957	Moegle, Dick	8	107	13.4	40	0	6
1958	Ridlon, Jim	4	10	2.5	3	0	14t
1959	Baker, Dave	5	75	15.0	29	0	6t
1960	Baker, Dave	10	96	9.6	28	00	2t
1961	Baker, Dave	6	123	20.5	10	0	17t
1962	Woodson, Abe	2	31	15.5	31	0	92t
	Hazeltine, Matt	2	24	12.0	12	0	92t
	Pine, Ed	2	16	8.0	13	0	92t
1000	Mertens, Jerry	2	70	17.4	0	0	92t
1963	Alexander, Kermit	<u>5</u> 5	72 65	17.4 13.0	38	<u>0</u> 0	25t
1964	Alexander, Kermit	<u>5</u> 6	<u>65</u> 47		24 26	0	22t
1965 1966	Johnson, Jimmy Alexander, Kermit	4	73	7.8 18.3	55	0	8t 32t
1900		4				<u>U</u>	
1967	Johnson, Jimmy Alexander, Kermit	4	72	14.3 14.4	35t 48	0	32t 21t
1968	Alexander, Kermit	9	155	17.2	66t	1	3
1969	Alexander, Kermit	9	39	7.8	22	0	<u>3</u> 15t
1303	Johnson, Jimmy	5	18	3.6	18	0	15t
1970	Taylor, Bruce	3	70	23.3	70	0	46t/23t
1370	Phillips, Mel	3	49	16.3	35t	1	46t/23t
	Nunley, Frank	3	42	14.0	24	0	46t/23t
	Taylor, Roosevelt	3	27	9.0	19	0	46t/23t
1971	Taylor, Bruce	3	68	22.7	49	0	58t/29t
1071	Johnson, Jimmy	3	16	5.3	10	0	58t/29t
	Taylor, Roosevelt	3	13	4.3	13	0	58t/29t
1972	Johnson, Jimmy	4	18	4.5	15	0	20t/7t
1973	Taylor, Bruce	6	30	5.0	22	0	4t/2t
1974	McGill, Ralph	5	71	14.2	45	0	13t/6t
1975	Taylor, Bruce	3	29	9.7	15	0	54t/26t
1976	Rhodes, Bruce	3	42	14.0	30	0	43t/24t
1977	Washington, Dave	2	68	34.0	50	0	91t/37t
	Phillips, Mel	2	23	11.5	23	0	91t/37t
1978	Crist, Chuck	6	59	26.5	32	0	10t/9t
1979	Hicks, Dwight	5	57	11.4	29	0	17t/8t
1980	Hicks, Dwight	4	73	18.3	44	0	39t/17t
	Churchman, Ricky	4	7	1.8	7	0	39t/17t
1981	Hicks, Dwight	9	239	26.6	72	1	3t/2t
1982	Hicks, Dwight	3	5	1.7	3	0	21t/8t
1983	Wright, Eric	7	164	23.4	60t	2	6t/4t
1984	Turner, Keena	4	51	12.8	21	0	33t/17t
	Lott, Ronnie	4	26	6.5	15	0	33t/17t
1985	Lott, Ronnie	6	68	11.3	25	0	10t/3t
1986	Lott, Ronnie	10	134	13.4	57t	1	1/1
1987	Lott, Ronnie	5	62	12.4	34	0	7t/4t
	Griffin, Don	5	1	0.2	1	0	7t/4t

Year Player No Yds Avg Lg TD Rank 1988 McKyer, Tiim 7 11 1.6 7 0 6t/5 1989 Lott, Ronnie 5 34 6.8 28 0 17t/91 1990 Waymer, Dave 7 64 9.1 24 0 32t/21 1991 Waymer, Dave 4 77 19.3 42 0 23t/13t 1992 Griffin, Don 5 4 0.8 2 0 15t/5t 1993 McGruder, Michael 5 89 17.8 37 1 14t/6t 1994 Hanks, Merton 7 93 13.3 38 0 4t/11 1995 Drakeford, Tyronne 5 54 10.8 37 0 15t/10t 1996 Pope, Marquez 6 98 16.3 35t 1 4t/21 1997 Hanks, Merton 4 37	PTIONS							
1989	Year	Player	No	Yds	Avg	Lg	TD	Rank
1990 Waymer, Dave	1988	McKyer, Tim	7	11	1.6	7	0	6t/5
1991 Waymer, Dave	1989	Lott, Ronnie	5	34	6.8	28	0	17t/9t
1992 Griffin, Don 5	1990	Waymer, Dave	7	64	9.1	24	0	3t/2t
1993 McGruder, Michael 5 89 17.8 37 1 14t/6t 1994 Hanks, Merton 7 93 13.3 38 0 4t/4t 1995 Drakeford, Tyronne 5 54 10.8 37 0 15t/10t Hanks, Merton 5 31 6.2 23 0 15t/10t 1996 Pope, Marquez 6 98 16.3 55t 1 4t/2t 1997 Hanks, Merton 6 103 17.2 55t 1 5t/3t 1998 Walker, Darnell 4 78 19.5 36 0 24t/11t Hanks, Merton 4 37 9.3 37 0 24t/11t McDonald, Tim 4 22 5.5 18 0 24t/11t 1999 Schulters, Lance 6 127 21.2 64t 1 6t/3t 2000 Bronson, Zack 3 75 25.0 43 0 46t/21t Montgomery, Monty 3 68 22.7 46t 1 46t/21t 2001 Bronson, Zack 7 165 23.6 97t 2 7t/4t 2002 Parrish, Tony 7 204 29.1 60 0 3t/2t 2003 Parrish, Tony 9 202 22.4 49 0 1t/1t 2004 Parrish, Tony 9 202 22.4 49 0 1t/1t 2005 Spencer, Shawntae 4 85 21.3 61t 1 19t/9t Adams, Mike 4 36 9.0 40t 1 19t/9t Adams, Mike 4 36 9.0 40t 1 19t/9t Adams, Walt 3 25 8.3 24 0 30t/13t Spikes, Takeo 3 14 4.7 13 0 30t/13t Spikes, Takeo 3 9 9.8 34 0 23t/14t 2011 Goldson, Dashon 4 39 9.8 34 0 3t/2t 2012 Goldson, Dashon 6 53 8.8 21 0 4t/2t Spikes, Takeo 3 9 3.0 6 0 31t/2t 2014 Cox, Perrish 5 12 2.4 10 0 3t/2t 2015 Acker, Kenneth 3 45 15.0 45 0 24t/10t Brock, Tramaine 5 82 16.4 41 1 5t/5t 2014 Cox, Perrish 5 12 2.4 10 0 3t/2t 2015 Acker, Kenneth 3 45 15.0 45 0 24t/10t Brock, Tramaine 5 82 16.4 41 1 5t/5t 2016 Hodges, Gerald 2 27 13.5 21 0 53t/28t 2017 Arm	1991	Waymer, Dave	4	77	19.3	42	0	23t/13t
1994 Hanks, Merton	1992	Griffin, Don	5	4	0.8	2	0	15t/5t
1995 Drakeford, Tyronne 5 54 10.8 37 0 15t/10t	1993	McGruder, Michael	5	89	17.8	37	1	14t/6t
Hanks, Merton 5 31 6.2 23 0 15t/10t 1996 Pope, Marquez 6 98 16.3 55t 1 4t/2t 1997 Hanks, Merton 6 103 17.2 55t 1 5t/3t 1998 Walker, Darnell 4 78 19.5 36 0 24t/11t Hanks, Merton 4 37 9.3 37 0 24t/11t Hanks, Merton 4 37 9.3 37 0 24t/11t Bronson, Zack 4 34 8.5 28 0 24t/11t McDonald, Tim 4 22 5.5 18 0 24t/11t 1999 Schulters, Lance 6 127 21.2 64t 1 6t/3t 2000 Bronson, Zack 3 75 25.0 43 0 46t/21t 2001 Bronson, Zack 7 165 23.6 97t 2 7t/4t Plummer, Ahmed 7 45 6.4 24 0 7t/4t 2002 Parrish, Tony 7 204 29.1 60 0 3t/2t 2003 Parrish, Tony 9 202 22.4 49 0 1t/1t 2004 Parrish, Tony 9 202 22.4 49 0 1t/1t 2005 Spencer, Shawntae 4 85 21.3 61t 1 19t/9t Adams, Mike 4 36 9.0 40t 1 19t/9t 2006 Harris, Walt 8 84 10.5 42 1 3t/1t 2007 Clements, Nate 4 74 18.5 62 0 23t/11t 4 Harris, Walt 3 25 8.3 24 0 30t/13t 2008 Harris, Walt 4 42 10.5 23 0 23t/11t 2009 Goldson, Dashon 4 39 9.8 34 0 23t/14t 2010 Clements, Nate 3 46 15.3 39 0 3tt/2t Spikes, Takeo 3 14 4.7 13 0 30t/13t 2011 Goldson, Dashon 6 53 8.8 21 0 4t/2t 2012 Goldson, Dashon 6 53 8.8 21 0 4t/2t 2013 Brock, Tramaine 5 82 16.4 41 1 5t/5t 2014 Cox, Perrish 5 12 2.4 10 0 3t/2t 2015 Acker, Kenneth 3 45 15.0 45 0 24t/10t 2016 Hodges, Gerald 2 27 13.5 21 0 4t/2t 2017 Armstrong, Ray—Ray 2 29 14.5 29 0 53t/28t Witherspoon, A. 2 42 21.0 23 0 53t/28t 2018 Exum Jr., Antone 1 32 32.0 32 1 99t/46t 2019 Sherman, Richard 3 65 21.7 31t 1 20t/7t 2020 Taylor, Jamar 2 8 4.0 8 0 41t/22t 2010 Clemett,	1994	Hanks, Merton		93	13.3	38	0	4t/4t
1996 Pope, Marquez 6 98 16.3 55t 1 4t/2t 1997 Hanks, Merton 6 103 17.2 55t 1 5t/3t 1998 Walker, Darnell 4 78 19.5 36 0 24t/11t Hanks, Merton 4 37 9.3 37 0 24t/11t Bronson, Zack 4 34 8.5 28 0 24t/11t McDonald, Tim 4 22 5.5 18 0 24t/11t 1999 Schulters, Lance 6 127 21.2 64t 1 6t/3t 2000 Bronson, Zack 3 75 25.0 43 0 46t/21t Montgomery, Monty 3 68 22.7 46t 1 46t/21t 2001 Bronson, Zack 7 165 23.6 97t 2 7t/4t 2002 Parrish, Tony 7 204 29.1 60 0 3t/2t 2003 Parrish, Tony 9 202 22.4 49 0 1t/1t 2004 Parrish, Tony 4 64 16.0 26 0 21t/10t 2005 Spencer, Shawntae 4 85 21.3 61t 1 19t/9t Adams, Mike 4 36 9.0 40t 1 19t/9t 2006 Harris, Walt 8 84 10.5 42 1 3t/1t 2007 Clements, Nate 4 74 18.5 62 0 23t/11t 2008 Harris, Walt 3 25 8.3 24 0 30t/13t 2009 Goldson, Dashon 4 39 9.8 34 0 23t/14t 2010 Clements, Nate 3 46 15.3 39 0 31t/2t Spikes, Takeo 3 14 4.7 13 0 30t/13t 2010 Clements, Nate 3 46 15.3 39 0 31t/2t Spikes, Takeo 3 14 4.7 13 0 30t/13t 2011 Goldson, Dashon 4 39 9.8 34 0 23t/14t 2012 Goldson, Dashon 5 53 8.8 21 0 4t/2t 2013 Brock, Tramaine 5 82 16.4 41 1 5t/5t 2014 Cox, Perrish 5 12 2.4 10 0 3t/2t 2015 Acker, Kenneth 3 45 15.0 45 0 24t/10t 2016 Hodges, Gerald 2 27 13.5 21 0 4t/2t 2017 Armstrong, Ray-Ray 2 29 14.5 29 0 53t/28t 2018 Exum Jr., Antone 1 32 32.0 32 1 99t/46t 2019 Sherman, Richard 3 65 21.7 31t 1 20t/7t 2019 Sherman, Richard 3 65 21.7 31t 1 20t/7t 2019 Sherman, Richard 3 65 21.7 31t 1 20t/7t 2010 Contant 20 20 20 20t/7t	1995	Drakeford, Tyronne		54	10.8	37	0	15t/10t
1997 Hanks, Merton 6 103 17.2 55t 1 5t/3t 1998 Walker, Darnell 4 78 19.5 36 0 24t/11t Hanks, Merton 4 37 9.3 37 0 24t/11t Bronson, Zack 4 34 8.5 28 0 24t/11t McDonald, Tim 4 22 5.5 18 0 24t/11t 1999 Schulters, Lance 6 127 21.2 64t 1 6t/3t 2000 Bronson, Zack 3 75 25.0 43 0 46t/21t Montgomery, Monty 3 68 22.7 46t 1 46t/21t 2001 Bronson, Zack 7 165 23.6 97t 2 7t/4t Plummer, Ahmed 7 45 6.4 24 0 7t/4t 2002 Parrish, Tony 7 204 29.1 60 0 3t/2t 2003 Parrish, Tony 9 202 22.4 49 0 1t/1t 2004 Parrish, Tony 4 64 16.0 26 0 21t/10t 2005 Spencer, Shawntae 4 85 21.3 61t 1 19t/9t Adams, Mike 4 36 9.0 40t 1 19t/9t 2006 Harris, Walt 8 84 10.5 42 1 3t/1t 2007 Clements, Nate 4 74 18.5 62 0 23t/11t 2008 Harris, Walt 3 25 8.3 24 0 30t/13t Spikes, Takeo 3 14 4.7 13 0 30t/13t Spikes, Takeo 3 9.8 34 0 23t/14t 2010 Clements, Nate 3 46 15.3 39 0 31t/21t Spikes, Takeo 3 9 3.0 6 0 31t/21t Spikes, Takeo 3 9 3.0 6 0 31t/21t 2011 Goldson, Dashon 6 53 8.8 21 0 4t/2t Rogers, Carlos 6 106 17.7 31t 1 4t/2t 2012 Goldson, Dashon 3 21 7.0 20 0 29t/17t 2013 Brock, Tramaine 5 82 16.4 41 1 5t/5t 2014 Cox, Perrish 5 12 2.4 10 0 31t/21t 2015 Acker, Kenneth 3 45 15.0 45 0 24t/10t 2016 Hodges, Gerald 2 27 13.5 21 0 47t/23t 2017 Armstrong, Ray-Ray 2 29 14.5 29 0 53t/28t Witherspoon, A. 2 42 21.0 23 0 53t/28t Witherspoon, A. 2 42 21.0 23 0 53t/28t Witherspoon, A. 2 42 21.0 23 0 53t/28t 2019 Sherman, Richard 3 65 21.7 31t 1 20t/7t 2020 Taylor, Jamar 2 8 4.0 8		Hanks, Merton	5	31	6.2	23	0	15t/10t
1998 Walker, Darnell	1996		6	98	16.3	55t	1	4t/2t
Hanks, Merton	1997	Hanks, Merton	6	103	17.2	55t	1	5t/3t
Bronson, Zack	1998	Walker, Darnell	4	78	19.5	36	0	24t/11t
McDonald, Tim							0	
1999 Schulters, Lance 6 127 21.2 64t 1 6t/3t		Bronson, Zack	4		8.5	28	0	24t/11t
2000 Bronson, Zack 3 75 25.0 43 0 46t/21t Montgomery, Monty 3 68 22.7 46t 1 46t/21t 2001 Bronson, Zack 7 165 23.6 97t 2 7t/4t Plummer, Ahmed 7 45 6.4 24 0 7t/4t 2002 Parrish, Tony 7 204 29.1 60 0 3t/2t 2003 Parrish, Tony 9 202 22.4 49 0 1t/1t 2004 Parrish, Tony 4 64 16.0 26 0 21t/1ot 2005 Spencer, Shawntae 4 85 21.3 61t 1 19t/9t 2006 Harris, Walt 8 84 10.5 42 1 3t/1t 2007 Clements, Nate 4 74 18.5 62 0 23t/1t 2008 Harris, Walt 3 25 8.3<		McDonald, Tim	4	22		18	0	
Montgomery, Monty 3 68 22.7 46t 1 46t/21t 2001 Bronson, Zack 7 165 23.6 97t 2 7t/4t Plummer, Ahmed 7 45 6.4 24 0 7t/4t 2002 Parrish, Tony 7 204 29.1 60 0 3t/2t 2003 Parrish, Tony 9 202 22.4 49 0 1t/1t 2004 Parrish, Tony 4 64 16.0 26 0 21t/1ot 2005 Spencer, Shawntae 4 85 21.3 61t 1 19t/9t 2006 Harris, Walt 8 84 10.5 42 1 3t/1t 2006 Harris, Walt 8 84 10.5 42 1 3t/1t 2008 Harris, Walt 3 25 8.3 24 0 30t/13t 2009 Goldson, Dashon 4 39 9.8 <td>1999</td> <td>Schulters, Lance</td> <td>6</td> <td>127</td> <td>21.2</td> <td>64t</td> <td>1</td> <td>6t/3t</td>	1999	Schulters, Lance	6	127	21.2	64t	1	6t/3t
2001 Bronson, Zack 7 165 23.6 97t 2 7t/4t Plummer, Ahmed 7 45 6.4 24 0 7t/4t 2002 Parrish, Tony 7 204 29.1 60 0 3t/2t 2003 Parrish, Tony 9 202 22.4 49 0 1t/1t 2004 Parrish, Tony 4 64 16.0 26 0 21t/10t 2005 Spencer, Shawntae 4 85 21.3 61t 1 19t/9t 2006 Harris, Walt 8 84 10.5 42 1 3t/1t 2007 Clements, Nate 4 74 18.5 62 0 23t/1t 4 4 42 10.5 23 0 23t/1t 2007 Clements, Nate 3 25 8.3 24 0 30t/13t 2009 Goldson, Dashon 4 39 9.8 <t< td=""><td>2000</td><td>Bronson, Zack</td><td></td><td>75</td><td>25.0</td><td>43</td><td>0</td><td>46t/21t</td></t<>	2000	Bronson, Zack		75	25.0	43	0	46t/21t
Plummer, Ahmed 7 45 6.4 24 0 7t/4t 2002 Parrish, Tony 7 204 29.1 60 0 3t/2t 2003 Parrish, Tony 9 202 22.4 49 0 1t/1t 2004 Parrish, Tony 4 64 16.0 26 0 21t/1ot 2005 Spencer, Shawntae 4 85 21.3 61t 1 19t/9t Adams, Mike 4 36 9.0 40t 1 19t/9t 2006 Harris, Walt 8 84 10.5 42 1 3t/1t 2007 Clements, Nate 4 74 18.5 62 0 23t/1t 2008 Harris, Walt 3 25 8.3 24 0 30t/13t 2009 Goldson, Dashon 4 39 9.8 34 0 23t/14t 2010 Clements, Nate 3 46 15.3			3	68		46t	1	46t/21t
2002 Parrish, Tony 7 204 29.1 60 0 3t/2t 2003 Parrish, Tony 9 202 22.4 49 0 1t/1t 2004 Parrish, Tony 4 64 16.0 26 0 21t/10t 2005 Spencer, Shawntae 4 85 21.3 61t 1 19t/9t Adams, Mike 4 36 9.0 40t 1 19t/9t 2006 Harris, Walt 8 84 10.5 42 1 3t/1t 2007 Clements, Nate 4 74 18.5 62 0 23t/1t 2008 Harris, Walt 3 25 8.3 24 0 30t/13t 2009 Goldson, Dashon 4 39 9.8 34 0 23t/14t 2010 Clements, Nate 3 46 15.3 39 0 31t/2t Spikes, Takeo 3 9 3.0	2001	Bronson, Zack		165	23.6	97t	2	7t/4t
2003 Parrish, Tony 9 202 22.4 49 0 1t/1t 2004 Parrish, Tony 4 64 16.0 26 0 21t/10t 2005 Spencer, Shawntae 4 85 21.3 61t 1 19t/9t 2006 Harris, Walt 8 84 10.5 42 1 3t/1t 2007 Clements, Nate 4 74 18.5 62 0 23t/11t 2008 Harris, Walt 4 42 10.5 23 0 23t/11t 2008 Harris, Walt 3 25 8.3 24 0 30t/13t 2009 Goldson, Dashon 4 39 9.8 34 0 23t/14t 2010 Clements, Nate 3 46 15.3 39 0 31t/21t Spikes, Takeo 3 9 3.0 6 0 31t/21t Spikes, Takeo 3 9 3.0					6.4	24	0	7t/4t
2004 Parrish, Tony 4 64 16.0 26 0 21t/10t 2005 Spencer, Shawntae 4 85 21.3 61t 1 19t/9t 2006 Harris, Walt 8 84 10.5 42 1 3t/1t 2006 Harris, Walt 8 84 10.5 42 1 3t/1t 2007 Clements, Nate 4 74 18.5 62 0 23t/1t 2008 Harris, Walt 3 25 8.3 24 0 30t/13t 2009 Goldson, Dashon 4 39 9.8 34 0 23t/14t 2010 Clements, Nate 3 46 15.3 39 0 31t/21t Spikes, Takeo 3 9 3.0 6 0 31t/21t Spikes, Takeo 3 9 3.0 6 0 31t/21t Spikes, Takeo 3 9 3.0 6	2002	Parrish, Tony	7	204	29.1	60	0	3t/2t
2005 Spencer, Shawntae 4 85 21.3 61t 1 19t/9t 2006 Harris, Walt 8 84 10.5 42 1 3t/1t 2007 Clements, Nate 4 74 18.5 62 0 23t/11t 2008 Harris, Walt 4 42 10.5 23 0 23t/11t 2008 Harris, Walt 3 25 8.3 24 0 30t/13t Spikes, Takeo 3 14 4.7 13 0 30t/13t 2009 Goldson, Dashon 4 39 9.8 34 0 23t/14t 2010 Clements, Nate 3 46 15.3 39 0 31t/21t Spikes, Takeo 3 9 3.0 6 0 31t/21t 2010 Goldson, Dashon 6 53 8.8 21 0 4t/2t 2012 Goldson, Dashon 3 21 7.0 <td>2003</td> <td></td> <td>9</td> <td>202</td> <td>22.4</td> <td>49</td> <td>0</td> <td>1t/1t</td>	2003		9	202	22.4	49	0	1t/1t
Adams, Mike 4 36 9.0 40t 1 19t/9t 2006 Harris, Walt 8 84 10.5 42 1 3t/1t 2007 Clements, Nate 4 74 18.5 62 0 23t/11t 2008 Harris, Walt 4 42 10.5 23 0 23t/11t 2008 Harris, Walt 3 25 8.3 24 0 30t/13t 2009 Goldson, Dashon 4 39 9.8 34 0 23t/14t 2010 Clements, Nate 3 46 15.3 39 0 31t/21t Spikes, Takeo 3 9 3.0 6 0 31t/21t Spencer, Shawntae 3 0 0.0 0 0 31t/21t 2011 Goldson, Dashon 6 53 8.8 21 0 4t/2t 2012 Goldson, Dashon 3 21 7.0 20	2004	Parrish, Tony	4			26	0	21t/10t
2006 Harris, Walt 8 84 10.5 42 1 3t/1t 2007 Clements, Nate 4 74 18.5 62 0 23t/11t 2008 Harris, Walt 4 42 10.5 23 0 23t/11t 2008 Harris, Walt 3 25 8.3 24 0 30t/13t 2009 Goldson, Dashon 4 39 9.8 34 0 23t/14t 2010 Clements, Nate 3 46 15.3 39 0 31t/21t Spikes, Takeo 3 9 3.0 6 0 31t/21t <	2005	Spencer, Shawntae	4		21.3	61t	1	
2007 Clements, Nate 4 74 18.5 62 0 23t/11t Harris, Walt 4 42 10.5 23 0 23t/11t 2008 Harris, Walt 3 25 8.3 24 0 30t/13t Spikes, Takeo 3 14 4.7 13 0 30t/13t 2009 Goldson, Dashon 4 39 9.8 34 0 23t/14t 2010 Clements, Nate 3 46 15.3 39 0 31t/21t Spikes, Takeo 3 9 3.0 6 0 31t/21t 2011 Gold				36		40t		
Harris, Walt	2006	Harris, Walt	8	84				
2008 Harris, Walt 3 25 8.3 24 0 30t/13t Spikes, Takeo 3 14 4.7 13 0 30t/13t 2009 Goldson, Dashon 4 39 9.8 34 0 23t/14t 2010 Clements, Nate 3 46 15.3 39 0 31t/21t Spikes, Takeo 3 9 3.0 6 0 31t/21t Spencer, Shawntae 3 0 0.0 0 0 31t/21t 2011 Goldson, Dashon 6 53 8.8 21 0 4t/2t Rogers, Carlos 6 106 17.7 31t 1 4t/2t 2012 Goldson, Dashon 3 21 7.0 20 0 29t/17t 2013 Brock, Tramaine 5 82 16.4 41 1 5t/5t 2014 Cox, Perrish 5 12 2.4 10 0	2007	Clements, Nate	4		18.5	62	0	23t/11t
Spikes, Takeo 3 14 4.7 13 0 30t/13t 2009 Goldson, Dashon 4 39 9.8 34 0 23t/14t 2010 Clements, Nate 3 46 15.3 39 0 31t/21t Spikes, Takeo 3 9 3.0 6 0 31t/21t Spencer, Shawntae 3 0 0.0 0 0 31t/21t 2011 Goldson, Dashon 6 53 8.8 21 0 4t/2t Rogers, Carlos 6 106 17.7 31t 1 4t/2t 2012 Goldson, Dashon 3 21 7.0 20 0 29t/17t 2013 Brock, Tramaine 5 82 16.4 41 1 5t/5t 2014 Cox, Perrish 5 12 2.4 10 0 3t/2t 2015 Acker, Kenneth 3 45 15.0 45 0		Harris, Walt	4	42	10.5	23	0	23t/11t
2009 Goldson, Dashon 4 39 9.8 34 0 23t/14t 2010 Clements, Nate 3 46 15.3 39 0 31t/21t Spikes, Takeo 3 9 3.0 6 0 31t/21t Spencer, Shawntae 3 0 0.0 0 0 31t/21t 2011 Goldson, Dashon 6 53 8.8 21 0 4t/2t Rogers, Carlos 6 106 17.7 31t 1 4t/2t 2012 Goldson, Dashon 3 21 7.0 20 0 29t/17t 2013 Brock, Tramaine 5 82 16.4 41 1 5t/5t 2014 Cox, Perrish 5 12 2.4 10 0 3t/2t 2015 Acker, Kenneth 3 45 15.0 45 0 24t/10t Brock, Tramaine 3 26 8.7 26 0	2008	Harris, Walt		25	8.3	24	0	30t/13t
2010 Clements, Nate 3 46 15.3 39 0 31t/21t Spikes, Takeo 3 9 3.0 6 0 31t/21t Spencer, Shawntae 3 0 0.0 0 0 31t/21t 2011 Goldson, Dashon 6 53 8.8 21 0 4t/2t Rogers, Carlos 6 106 17.7 31t 1 4t/2t 2012 Goldson, Dashon 3 21 7.0 20 0 29t/17t 2013 Brock, Tramaine 5 82 16.4 41 1 5t/5t 2014 Cox, Perrish 5 12 2.4 10 0 3t/2t 2015 Acker, Kenneth 3 45 15.0 45 0 24t/10t Brock, Tramaine 3 26 8.7 26 0 24t/10t 2016 Hodges, Gerald 2 27 13.5 21 0		Spikes, Takeo	3		4.7	13	0	30t/13t
Spikes, Takeo 3 9 3.0 6 0 31t/21t Spencer, Shawntae 3 0 0.0 0 0 31t/21t 2011 Goldson, Dashon 6 53 8.8 21 0 4t/2t Rogers, Carlos 6 106 17.7 31t 1 4t/2t 2012 Goldson, Dashon 3 21 7.0 20 0 29t/17t 2013 Brock, Tramaine 5 82 16.4 41 1 5t/5t 2014 Cox, Perrish 5 12 2.4 10 0 3t/2t 2015 Acker, Kenneth 3 45 15.0 45 0 24t/10t Brock, Tramaine 3 26 8.7 26 0 24t/10t 2016 Hodges, Gerald 2 27 13.5 21 0 47t/23t 2017 Armstrong, Ray-Ray 2 29 14.5 29 0 <td>2009</td> <td>Goldson, Dashon</td> <td></td> <td>39</td> <td>9.8</td> <td>34</td> <td>0</td> <td></td>	2009	Goldson, Dashon		39	9.8	34	0	
Spencer, Shawntae 3 0 0.0 0 0 31t/21t 2011 Goldson, Dashon 6 53 8.8 21 0 4t/2t Rogers, Carlos 6 106 17.7 31t 1 4t/2t 2012 Goldson, Dashon 3 21 7.0 20 0 29t/17t 2013 Brock, Tramaine 5 82 16.4 41 1 5t/5t 2014 Cox, Perrish 5 12 2.4 10 0 3t/2t 2015 Acker, Kenneth 3 45 15.0 45 0 24t/10t Brock, Tramaine 3 26 8.7 26 0 24t/10t 2016 Hodges, Gerald 2 27 13.5 21 0 47t/23t 2017 Armstrong, Ray-Ray 2 29 14.5 29 0 53t/28t Witherspoon, A. 2 42 21.0 23 <td< td=""><td>2010</td><td>Clements, Nate</td><td></td><td></td><td></td><td>39</td><td>0</td><td>31t/21t</td></td<>	2010	Clements, Nate				39	0	31t/21t
2011 Goldson, Dashon 6 53 8.8 21 0 4t/2t Rogers, Carlos 6 106 17.7 31t 1 4t/2t 2012 Goldson, Dashon 3 21 7.0 20 0 29t/17t 2013 Brock, Tramaine 5 82 16.4 41 1 5t/5t 2014 Cox, Perrish 5 12 2.4 10 0 3t/2t 2015 Acker, Kenneth 3 45 15.0 45 0 24t/10t Brock, Tramaine 3 26 8.7 26 0 24t/10t 2016 Hodges, Gerald 2 27 13.5 21 0 47t/23t 2017 Armstrong, Ray-Ray 2 29 14.5 29 0 53t/28t Reid, Eric 2 0 0.0 0 0 53t/28t 2018 Exum Jr., Antone 1 32 32.0 32<		Spikes, Takeo	3	9	3.0	6	0	
Rogers, Carlos 6 106 17.7 31t 1 4t/2t 2012 Goldson, Dashon 3 21 7.0 20 0 29t/17t 2013 Brock, Tramaine 5 82 16.4 41 1 5t/5t 2014 Cox, Perrish 5 12 2.4 10 0 3t/2t 2015 Acker, Kenneth 3 45 15.0 45 0 24t/10t Brock, Tramaine 3 26 8.7 26 0 24t/10t 2016 Hodges, Gerald 2 27 13.5 21 0 47t/23t 2017 Armstrong, Ray-Ray 2 29 14.5 29 0 53t/28t Reid, Eric 2 0 0.0 0 0 53t/28t Witherspoon, A. 2 42 21.0 23 0 53t/28t 2018 Exum Jr., Antone 1 32 32.0 32 1<			3		0.0	0	0	31t/21t
2012 Goldson, Dashon 3 21 7.0 20 0 29t/17t 2013 Brock, Tramaine 5 82 16.4 41 1 5t/5t 2014 Cox, Perrish 5 12 2.4 10 0 3t/2t 2015 Acker, Kenneth 3 45 15.0 45 0 24t/10t Brock, Tramaine 3 26 8.7 26 0 24t/10t 2016 Hodges, Gerald 2 27 13.5 21 0 47t/23t 2017 Armstrong, Ray-Ray 2 29 14.5 29 0 53t/28t Reid, Eric 2 0 0.0 0 0 53t/28t Witherspoon, A. 2 42 21.0 23 0 53t/28t 2018 Exum Jr., Antone 1 32 32.0 32 1 99t/46t 2019 Sherman, Richard 3 65 21.7 <t< td=""><td>2011</td><td>Goldson, Dashon</td><td></td><td>53</td><td>8.8</td><td></td><td>0</td><td>4t/2t</td></t<>	2011	Goldson, Dashon		53	8.8		0	4t/2t
2013 Brock, Tramaine 5 82 16.4 41 1 5t/5t 2014 Cox, Perrish 5 12 2.4 10 0 3t/2t 2015 Acker, Kenneth 3 45 15.0 45 0 24t/10t Brock, Tramaine 3 26 8.7 26 0 24t/10t 2016 Hodges, Gerald 2 27 13.5 21 0 47t/23t 2017 Armstrong, Ray-Ray 2 29 14.5 29 0 53t/28t Reid, Eric 2 0 0.0 0 0 53t/28t Witherspoon, A. 2 42 21.0 23 0 53t/28t 2018 Exum Jr., Antone 1 32 32.0 32 1 99t/46t 2019 Sherman, Richard 3 65 21.7 31t 1 20t/7t 2020 Taylor, Jamar 2 8 4.0 8			6	106	17.7	31t	1	4t/2t
2014 Cox, Perrish 5 12 2.4 10 0 3t/2t 2015 Acker, Kenneth 3 45 15.0 45 0 24t/10t Brock, Tramaine 3 26 8.7 26 0 24t/10t 2016 Hodges, Gerald 2 27 13.5 21 0 47t/23t 2017 Armstrong, Ray-Ray 2 29 14.5 29 0 53t/28t Reid, Eric 2 0 0.0 0 0 53t/28t Witherspoon, A. 2 42 21.0 23 0 53t/28t 2018 Exum Jr., Antone 1 32 32.0 32 1 99t/46t 2019 Sherman, Richard 3 65 21.7 31t 1 20t/7t 2020 Taylor, Jamar 2 8 4.0 8 0 41t/22t Verrett, Jason 2 0 0.0 0 0						20		29t/17t
2015 Acker, Kenneth 3 45 15.0 45 0 24t/10t Brock, Tramaine 3 26 8.7 26 0 24t/10t 2016 Hodges, Gerald 2 27 13.5 21 0 47t/23t 2017 Armstrong, Ray-Ray 2 29 14.5 29 0 53t/28t Reid, Eric 2 0 0.0 0 0 53t/28t Witherspoon, A. 2 42 21.0 23 0 53t/28t 2018 Exum Jr., Antone 1 32 32.0 32 1 99t/46t 2019 Sherman, Richard 3 65 21.7 31t 1 20t/7t 2020 Taylor, Jamar 2 8 4.0 8 0 41t/22t Verrett, Jason 2 0 0.0 0 0 41t/22t		Brock, Tramaine					1_	
Brock, Tramaine 3 26 8.7 26 0 24t/10t 2016 Hodges, Gerald 2 27 13.5 21 0 47t/23t 2017 Armstrong, Ray-Ray 2 29 14.5 29 0 53t/28t Reid, Eric 2 0 0.0 0 0 53t/28t Witherspoon, A. 2 42 21.0 23 0 53t/28t 2018 Exum Jr., Antone 1 32 32.0 32 1 99t/46t 2019 Sherman, Richard 3 65 21.7 31t 1 20t/7t 2020 Taylor, Jamar 2 8 4.0 8 0 41t/22t Verrett, Jason 2 0 0.0 0 0 41t/22t	2014	Cox, Perrish	5	12	2.4	10	0	3t/2t
2016 Hodges, Gerald 2 27 13.5 21 0 47t/23t 2017 Armstrong, Ray-Ray 2 29 14.5 29 0 53t/28t Reid, Eric 2 0 0.0 0 0 53t/28t Witherspoon, A. 2 42 21.0 23 0 53t/28t 2018 Exum Jr., Antone 1 32 32.0 32 1 99t/46t Tartt, Jaquiski 1 23 23.0 23 0 99t/46t 2019 Sherman, Richard 3 65 21.7 31t 1 20t/7t 2020 Taylor, Jamar 2 8 4.0 8 0 41t/22t Verrett, Jason 2 0 0.0 0 0 41t/22t	2015	Acker, Kenneth		45	15.0	45	0	24t/10t
2017 Armstrong, Ray-Ray 2 29 14.5 29 0 53t/28t Reid, Eric 2 0 0.0 0 0 53t/28t Witherspoon, A. 2 42 21.0 23 0 53t/28t 2018 Exum Jr., Antone 1 32 32.0 32 1 99t/46t Tartt, Jaquiski 1 23 23.0 23 0 99t/46t 2019 Sherman, Richard 3 65 21.7 31t 1 20t/7t 2020 Taylor, Jamar 2 8 4.0 8 0 41t/22t Verrett, Jason 2 0 0.0 0 0 41t/22t		Brock, Tramaine		26		26	0	24t/10t
Reid, Eric 2 0 0.0 0 0 53t/28t Witherspoon, A. 2 42 21.0 23 0 53t/28t 2018 Exum Jr., Antone 1 32 32.0 32 1 99t/46t Tartt, Jaquiski 1 23 23.0 23 0 99t/46t 2019 Sherman, Richard 3 65 21.7 31t 1 20t/7t 2020 Taylor, Jamar 2 8 4.0 8 0 41t/22t Verrett, Jason 2 0 0.0 0 0 41t/22t	2016	Hodges, Gerald		27	13.5	21	0	47t/23t
Witherspoon, A. 2 42 21.0 23 0 53t/28t 2018 Exum Jr., Antone 1 32 32.0 32 1 99t/46t Tartt, Jaquiski 1 23 23.0 23 0 99t/46t 2019 Sherman, Richard 3 65 21.7 31t 1 20t/7t 2020 Taylor, Jamar 2 8 4.0 8 0 41t/22t Verrett, Jason 2 0 0.0 0 0 41t/22t	2017			29	14.5	29	0	53t/28t
2018 Exum Jr., Antone 1 32 32.0 32 1 99t/46t Tartt, Jaquiski 1 23 23.0 23 0 99t/46t 2019 Sherman, Richard 3 65 21.7 31t 1 20t/7t 2020 Taylor, Jamar 2 8 4.0 8 0 41t/22t Verrett, Jason 2 0 0.0 0 0 41t/22t		Reid, Eric	2	0	0.0	0	0	53t/28t
Tartt, Jaquiski 1 23 23.0 23 0 99t/46t 2019 Sherman, Richard 3 65 21.7 31t 1 20t/7t 2020 Taylor, Jamar 2 8 4.0 8 0 41t/22t Verrett, Jason 2 0 0.0 0 0 41t/22t		Witherspoon, A.		42	21.0	23	0	53t/28t
2019 Sherman, Richard 3 65 21.7 31t 1 20t/7t 2020 Taylor, Jamar 2 8 4.0 8 0 41t/22t Verrett, Jason 2 0 0.0 0 0 41t/22t	2018	Exum Jr., Antone	1	32	32.0	32	1	99t/46t
2020 Taylor, Jamar 2 8 4.0 8 0 41t/22t Verrett, Jason 2 0 0.0 0 0 41t/22t		_			23.0		0	99t/46t
Verrett, Jason 2 0 0.0 0 0 41t/22t	2019			65	21.7	31t	1	20t/7t
·	2020				4.0			
Warner, Fred 2 3 1.5 3 0 41t/22t								
		Warner, Fred	2	3	1.5	3	0	41t/22t



49ERS YEARLY STATISTICAL LEADERS

				ALL-PI	JRPOSE Y	ARDS (SINCE 1	950)						
Voor	Player	No F	Rush Yds	No	Rec Yds	Off Yds	Pun No	t Ret Yds	Ki No	ck Ret Yds		Def Yds	Tot Yds
<u>Year</u> 1950	Perry. Joe	124	647	13	69	716	0	1 us 0	12	223	<u>1us</u> 0		939
1951	Perry, Joe	136	677	18	167	844	0	0	1	32	0		876
1952	McElhenny, Hugh	98	684	26	367	1,051	20	284	20	284	680	0	1,731
1953 1954	McElhenny, Hugh Perry, Joe	112 173	503 1.049	30 26	474 203	977 1,252	<u>15</u> 0	104 0	<u>15</u> 0	368 0	472 0	<u>0</u>	1,449 1,252
1955	Wilson, Billy	0	0	53	831	831	0	0	0	0	0		831
1956	McElHenny, Hugh	185	916	16	193	1,109	15	38	13	300	338	0	1,447
1957 1958	McElhenny, Hugh Perry, Joe	102 125	478 758	37 23	458 218	936 976	0	0 0	0 0	<u>0</u> 0	0 0	<u>0</u>	936 976
1959	Smith, J.D.	207	1,036	13	133	1,169	0	0	0	0	0	0	1,169
1960	Smith, J.D.	174	780	36	181	961	0	0	0	0	0	0	961
1961	Smith, J.D.	167	823	28	343	1,166	0	0	0	0	0		1,166
1962 1963	Woodson, Abe Woodson, Abe	0 0	0 0	<u>0</u> 0	<u> </u>	0 0	19 13	179 95	37 29	1,157 935	1,336 1,030	<u> </u>	1,336 1,030
1964	Woodson, Abe	0	0	0	0	0	22	133	32	880	1,013	0	1,013
1965	Parks, Dave	0	0	80	1,344	1,344	0	0	0	0	0	0	1,344
1966	Alexander, Kermit	0	0	0	0	0	30	198	37	984	1,182	0	1,182
1967 1968	Cunningham, Doug Willard, Ken	<u>0</u> 227	<u>0</u> 967	0 36	<u>0</u> 232	<u> </u>	27 0	249 0	31 0	826 0	1,07 <u>5</u> 0	<u> </u>	1,075 1,199
1969	Cunningham, Doug	147	541	51	484	1,025	0	0	0	0	0	0	1,025
1970	Washington, Gene	0	0	53	1,100	1,100	0	0	0	0	0	0	1,100
1971	Washington, Vic	191	811	36	317	1,128	0	0	33	858	858	0	1,986
1972 1973	Washington, Vic McGill, Ralph	141 0	<u>468</u> 0	43 0	393 0	861 0	0 22	<u>0</u> 186	<u>27</u> 17	771 374	771 560	<u> </u>	1,632 560
1974	Jackson, Wilbur	174	705	23	190	895	0	0	0	0	0	0	895
1975	Williams, Delvin	117	631	34	370	1,001	0	0	0	0	0	0	1,001
1976	Williams, Delvin	248	1,203	27	283	1,486	0	0	0	0	0	0	1,486
1977 1978	Williams, Delvin Williams, Dave	268 0	931	<u>20</u> 0	<u>179</u> 0	1,110 0	0	0 0	<u>0</u> 34	<u>0</u> 745	<u>0</u> 745	<u> </u>	1,110 745
1979	Hofer, Paul	123	615	58	662	1,277	0	0	0	0	0	0	1,277
1980	Cooper, Earl	171	720	83	567	1,287	0	0	0	0	0	0	1,287
1981	Clark, Dwight	3	32	85	1,105	1,137	0	0	0	0	0	0	1,137
1982 1983	Clark, Dwight Craig, Roger	<u>0</u> 176	<u>0</u> 725	60 48	913 427	913 1,152	0	0	<u> </u>	0	0 0	<u> </u>	913 1,152
1984	Tyler, Wendell	246	1,262	46 28	230	1,132	0	0	0	0	0	0	1,132
1985	Craig, Roger	214	1,050	92	1,016	2,066	0	0	0	0	0	0	2,066
1986	Rice, Jerry	10	72	86	1,570	1,642	0	0	0	0	0	0	1,642
1987 1988	Craig, Roger Craig, Roger	215 310	815 1,502	66 76	492 534	1,307 2,036	0	<u>0</u> 0	<u> </u>	<u> </u>	0 0	<u> </u>	1,307 2,036
1989	Taylor, John	1	1,302	60	1,077	1,083	36	417	2	51	468	0	1,551
1990	Rice, Jerry	2	0	100	1,502	1,502	0	0	0	0	0	0	1,502
1991	Rice, Jerry	1	2	80	1,206	1,208	0	0	0	0	0	0	1,208
1992 1993	Watters, Ricky Rice, Jerry	206 3	1,013 69	43 98	405 1,503	1,418 1,572	0	<u>0</u> 0	<u> </u>	0	0 0	<u>0</u> 0	1,418 1,572
1994	Watters, Ricky	239	877	66	719	1,572	0	0	0	0	0	0	1,572
1995	Rice, Jerry	5	36	122	1,848	1,884	0	0	0	0	0	0	1,884
1996	Rice, Jerry	11	77	108	1,254	1,331	0	0	0	0	0	0	1,331
1997 1998	Hearst, Garrison Hearst, Garrison	234 310	1,019 1,570	21 39	194 535	1,213 2,105	0	0	<u> </u>	0	0 0	<u> </u>	1,213 2,105
1999	Garner, Charlie	241	1,229	<u>59</u>	535	1,764	0	0	0	0	0	0	1,764
2000	Garner, Charlie	258	1,142	68	647	1,789	0	0	0	0	0	0	1,789
2001	Hearst, Garrison	252	1,206	41	347	1,553	0	0	0	0	0	0	1,553
2002 2003	Owens, Terrell Barlow, Kevan	<u>7</u> 201	79 1,024	100 35	1,300 307	1,379 1,331	0	0	<u> </u>	0	0	<u>0</u> 0	1,379 1,331
2003	Barlow, Kevan	244	822	35	212	1,034	0	0	0	0	0	0	1,034
2005	Hicks, Maurice	59	308	3	12	320	0	0	34	689	689	0	1,009
2006	Gore, Frank	312	1,695	61	485	2,180	0	0	0	0	0	0	2,180
2007 2008	Gore, Frank Rossum, Allen	260 1	1,102 1	53 1	<u>436</u> 4	1,538 5	<u>0</u> 15	<u>0</u> 223	<u>0</u> 47	0 1,259	0 1,482	<u>0</u> 0	1,538 1,487
2009	Gore, Frank	229	1,120	52	406	1,526	0	0	0	0	1,402	0	1,526
2010	Ginn Jr., Ted	2	11	12	163	174	24	321	47	992	1,313	0	1,487
2011	Gore, Frank	282	1,211	17	114	1,325	0	0	0	0	0	0	1,325
2012 2013	Gore, Frank Gore, Frank	258 292	1,214 1,128	28 16	234 141	1,448 1,269	0	0	<u> </u>	0	0	<u>0</u> 0	1,448 1,269
2013	Gore, Frank	255	1,126	11	111	1,209	0	0	0	0	0	0	1,217
2015	Boldin, Anguan	0	0	69	789	789	0	0	0	0	0	0	789
2016	Hyde, Carlos	217	988	27	163	1,151	0	0	0	0	0	0	1,151
2017 2018	Hyde, Carlos Kittle, George	240 1	938 10	59 88	350 1,377	1,288 1,387	0 0	0 	<u> </u>	<u>0</u>	<u>0</u>	<u>0</u> 0	1,288 1,387
2019	Kittle, George	<u> </u>	22	<u> </u>	1,053	1,36 <i>1</i> 1,075	0	0	0	0	0	0	1,075
2020	Aiyuk, Brandon	6	77	60	748	825	2	26	0	0	26	Ö	856



BEST PERFORMANCES VS. 49ERS

SCORING

Points

36 Gale Sayers, at Chi. (12/12/65)

Touchdowns

6 Gale Sayers, at Chi. (12/12/65)

PATs

- 8 Rafael Septien, at Dal. (10/12/80)
- 8 Paige Cothren, vs. LA Rams (10/5/58)

PAT Attempts

- Rafael Septien, at Dal. (10/12/80)
- 8 Paige Cothren, vs. LA Rams (10/5/58)

Field Goals

- 6 Neil Rackers, at Arz. in Mexico City (10/2/05)
- 5 Jason Sanders, vs. Mia. (10/11/20)
- 5 Morten Andersen, at Atl. (9/3/00)
- 5 Chris Jacke, at GB (10/14/96)
- 5 Morten Andersen, at NO (10/25/87)
- 5 Lou Michaels, at Bal. (9/25/66)

Field Goal Attempts

7 Morten Andersen, at NO (10/25/87)

Long Field Goal

- 59 Graham Gano, at Was. (11/6/11)
- 59 Morten Andersen, at Atl. (12/24/95)
- 56 Al Del Greco, at Hou. (10/27/96)
- 55 John Kasay, at Car. (10/24/10)
- 54 Josh Brown, at StL (1/3/10)
- 54 Jan Stenerud, vs. KC (12/6/71)

RUSHING

Attempts

- 35 Clinton Portis, vs. Was. (12/18/04)Marcel Shipp, at Arz. (10/26/03)
- 32 Calvin Hill, at Dal. (11/10/74) Steven Jackson, at StL Rams (12/21/08)

Yards

- 209 Thomas Rawls, at Sea. (11/22/15), 30 att.
- 192 Erric Pegram, vs. Atl. (9/19/93), 27 att.
- 181 Willie Galimore, vs. Chi. (9/16/62), 22 att.
- 175 Barry Sanders, vs. Det. (12/23/96), 28 att.
- 174 Rudi Johnson, at Cin. (12/14/03), 21 att.
- 174 Leroy Kelly, vs. Cle. (11/3/68), 27 att.

Touchdowns

4 LaDainian Tomlinson, vs. SD (10/15/06) Gale Sayers, at Chi. (12/12/65) Rick Casares, vs. Chi. (10/28/56)

Long

84t Chester Taylor, vs. Min. (12/9/07)

PASSING

Attempts

- 65 Tom Brady, at NE (12/16/12)
- 61 Brett Favre, at GB (10/14/96)
- 60 Richard Todd, at NYJ (9/21/80)
- 58 Glenn Foley, vs. NYJ (9/6/98)
- 58 Jay Schroeder, at Was. (12/1/85)

Completions

- 42 Richard Todd, at NYJ (9/21/80)
- 41 Eli Manning, at NYG (10/11/15)
- 37 Matt Ryan, vs. Atl. (12/23/13)
- 36 Tom Brady, at NE (12/16/12)
- 35 Dieter Brock, at LA Rams (10/27/85)

Yards

- 484 Kurt Warner, at Arz. (11/25/07)
- 471 Brad Johnson, vs. Was. (12/26/99)
- 460 Don Meredith, vs. Dal. (11/10/63)
- 447 Richard Todd, at NYJ (9/21/80)
- 444 Dan Fouts vs. SD (12/11/82)

Touchdowns

- 5 Drew Brees, at NO (12/8/19)
- 5 Donovan McNabb, at Phi. (9/18/05)
- 5 Kurt Warner, at StL (10/10/99)
- 5 Vince Ferragamo, at LA Rams (10/23/83)
- 5 Dan Fouts, vs. SD (12/11/82)

Interceptions

- 7 Steve DeBerg, at TB (9/7/86)
- 6 Steve Grogan, vs. NE (11/30/80)

Long

96t Tobin Rote to Billy Grimes, vs. GB (12/10/50)

Times Sacked

- 10 Phil Simms, vs. NYG (11/23/80)
- 10 James Harris, at LA Rams (10/11/76)
- 10 Bill Munson, vs. LA Rams (12/6/64)

RECEIVING

Receptions

- 17 Clark Gaines, at NYJ (9/21/80)
- 14 DeAndre Hopkins vs. Arz. (9/13/20)
- 14 Roy Helu Jr. at Was. (11/6/11)
- 13 Julio Jones, vs. Atl. (12/15/19)
- 12 DK Metcalf at Sea. (11/1/20)
- 12 Roddy White, vs. Atl. (12/23/13)
- 12 Reggie Wayne, at Ind. (11/1/09)
- 12 Tim Hightower, at Ari. (9/13/09)
- 12 Cris Carter, vs. Min. (12/18/95)
- 12 Michael Irvin, at Dal. (10/17/93)

Yards

- 220 Don Beebe, at GB (10/14/96)
- 214 Harlon Hill, vs. Chi. (10/31/54)
- 213 Terrell Owens, at Dal. (11/23/08)
- 210 Roddy White, vs. Atl. (10/11/09)
- 202 Paul Flatley, vs. Min. (10/24/65)

Touchdowns

- 4 Isaac Bruce, at StL (10/10/99)
- 4 Ahmad Rashad, at Min. (9/2/79)
- 4 Harlon Hill, vs. Chi. (10/31/54)

Long

96t Billy Grimes, vs. GB (12/10/50)

INTERCEPTIONS

Interceptions

- 3 Bill Simpson, vs. LA Rams (11/20/77)
- 3 Gene Howard, at LA Rams (11/21/71)
- 3 Roy Winston, vs. Min. (10/25/64)
- 3 Jerry Richardson, at LAN (10/18/64)
- 3 Donald Doll, at Det. (10/8/50)

Yards

- 107 Aaron Martin, at LA Rams (10/18/64)
- 101 Tom Pridemore, at Atl. (9/20/81)

Long

101t Tom Pridemore, at Atl. (9/20/81)

SACKS

Sacks

- 4.5 Kevin Greene, vs. LA Rams (12/18/88)
- 4.0 Aaron Donald, vs. LA Rams (10/21/18)
- 3.5 Michael Bennett, at Sea. (11/22/15)

PUNTING

Punts

- 12 Wilbur Summers, vs. Det. (10/23/77)
- 12 Rusty Jackson, vs. LA Rams (11/21/76)

Average

58.5 Reggie Roby, at Mia. (9/28/86) (min. 4 pts)

Long

90 Don Chandler, at GB (10/10/65)

PUNT RETURNS

Returns

- 8 Rolland Lawrence, vs. Atl. (10/9/77)
- 7 Nate Burleson, at Sea. (12/6/09)
- 7 Alvin Pearman, at Jac. (12/18/05)
- 7 J.T. Smith, at Phx. (11/6/88)
- Robbie Martin, vs. Ind. (10/5/86)
 LeRoy Irvin, vs. LA Rams (10/25/81
- LeRoy Irvin, vs. LA Rams (10/25/81)
 Roland Lawrence, vs. Atl. (10/23/76)

Yards

184 Tom Watkins, at Det. (10/6/63)

Long

90t Tom Watkins, at Det. (10/6/63)

KICKOFF RETURNS

Returns

- 9 Ahmad Merritt, vs. Chi. (9/7/03)
- 9 Eric Metcalf, vs. Atl. (9/29/96)

Yards

- 222 Leon Washington, vs. Sea. (12/12/10)
- 208 Ron Smith, at Chi. (11/19/72)

Long

- 101 Percy Harvin, at Min. (9/27/09)
- 101 Mel Gray, vs. NO (9/21/86)



ERS SINGLE-SEASON TEAM RECORDS

SCORING

Most Points Scored

505 (1994, 16 games) 479 (2019, 16 games)

479 (1998, 16 games)

Highest Average

31.6 (1994, 16 games) 31.0 (1953, 12 games)

30.6 (1987, 15 games)

Fewest Points Scored

198 (1963, 14 games)

208 (1960, 12 games) 209 (1982, 9 games)

213 (1950, 12 games)

Lowest Average

13.7 (2007, 16 games) 13.7 (1978, 16 games)

14.1 (1963, 14 games)

TOUCHDOWNS

Most Scored

66 (1994, 16 games)

61 (1998, 16 games) (1993, 16 games)

59 (1987, 16 games)

Fewest Scored

21 (1960, 12 games)

23 (2005, 16 games)

Most Allowed

56 (2016, 16 games)

(2004, 16 games)

(1979, 16 games)

53 (1999, 16 games)

Fewest Allowed

23 (2011, 16 games)

23 (1971, 14 games)

24 (1984, 16 games)

24 (1982, 9 games)

24 (1951, 12 games)

Most by Rushing Allowed

25 (2016, 16 games)

24 (1979, 16 games)

(1955, 12 games)

23 (1956, 12 games)

Most by Passing Allowed

36 (1999, 16 games)

35 (2018, 16 games)

30 (2016, 16 games)

29 (1980, 16 games)

KICKING

Most Field Goals Made

44 (2011, 16 games)

39 (2017, 16 games)

33 (2018, 16 games)

32 (2013, 16 games)

30 (2019, 16 games)

30 (1996, 16 games)

Most PATs Made

60 (1994, 16 games)

59 (1993, 16 games)

56 (1984, 16 games)

RUSHING

Most Attempts

585 (1978, 16 games)

576 (1976, 14 games) 564 (1977, 14 games)

Most Yards Gained

2,544 (1998, 16 games)

2,523 (1988, 16 games)

2,498 (1954, 12 games)

Highest Average

5.7 (1954, 12 games)

5.2 (1998, 16 games)

5.1 (2012, 16 games)

Most Touchdowns

28 (1954, 12 games)

27 (1961, 14 games) 26 (1993, 16 games)

26 (1953, 12 games)

PASSING

Most Attempts

644 (1995, 16 games)

607 (2017, 16 games)

602 (1979, 16 games)

597 (1980, 16 games)

583 (2000, 16 games)

583 (1990, 16 games)

Most Completions

432 (1995, 16 games)

(2020, 16 games)

366 (2000, 16 games) 363 (1980, 16 games)

362 (2017, 16 games)

Highest Completion Pct.

70.3 (1994, 16 games)

70.2 (1989, 16 games)

69.2 (2019, 16 games)

67.6 (1993, 16 games)

67.1 (1995, 16 games)

Most Yds Gained (Gross)

4,779 (1995, 16 games)

4,584 (1989, 16 games)

4,510 (1998, 16 games)

4,480 (1993, 16 games)

4,400 (2000, 16 games)

Most Touchdowns

44 (1987, 15 games) 41 (1998, 16 games)

37 (1994, 16 games)

35 (1965, 14 games)

35 (1989, 16 games)

Highest Avg. Gain Per Att.

9.49 (1989, 16 games)

8.84 (1961, 14 games)

8.55 (1993, 16 games)

TOTAL NET YARDS

Most Yards Gained

6,800 (1998, 16 games)

6,435 (1993, 16 games)

6,366 (1984, 16 games)

6,268 (1989, 16 games) 6,195 (1992, 16 games)

2021 MEDIA GUIDE

FIRST DOWNS

Most First Downs

381 (1998, 16 games)

372 (1993, 16 games)

362 (1994, 16 games)

357 (1987, 15 games)

356 (1984, 16 games) Most by Rushing

141 (2002, 16 games)

141 (1988, 16 games)

138 (1984, 16 games)

Most by Passing

231 (1995, 16 games)

223 (1998, 16 games)

217 (2020, 16 games)

Most by Penalty

45 (2018, 16 games)

34 (2014, 16 games)

34 (1978, 16 games)

32 (2020, 16 games)

31 (2019, 16 games)

31 (2011, 16 games) **FUMBLES**

Most Opp. Fumbles Recovered

27 (1978, 16 games)

22 (1959, 12 games)

21 (1981, 16 games)

(1950, 12 games)

INTERCEPTIONS

Most Thrown

36 (1978, 16 games)

29 (1958, 12 games)

28 (1974, 14 games)

28 (1955, 12 games)

Most Intercepted

39 (1986, 16 games)

33 (1951, 12 games)

27 (1981, 16 games)

PENALTIES

Most Penalties

134 (2000, 16 games)

133 (1998, 16 games)

123 (2017, 16 games)

Most Yards Penalized

1,156 (1998, 16 games) 1,135 (2000, 16 games)

1,045 (1999, 16 games)

QUARTERBACK SACKS*

Most Sacks Recorded

60 (1985, 16 games)

57 (1983, 16 games)

54 (1997, 16 games)

Most Sacks Allowed 55 (2008, 16 games)

55 (2007, 16 games)

53 (1998, 16 games) **Fewest Sacks Allowed**

20 (1982, 9 games)

22 (2002, 16 games) 24 (1991, 16 games)

.938 - 1984

Best Season, Win Percentage

Best Season. Win Total

Won 15, Lost 1 - 1984

Worst Season, Win Percentage

.125 - 1978, 1979, 2004, 2016

Longest Winning Streak

15 - 11/27/89 to 11/18/90

Longest Winning Streak at Home

19 - 12/23/96 to 10/3/99

Longest Losing Streak at Home

11 – 10/2/16 to 11/5/17

Longest Winning Streak on Road

18 - 11/27/88 to 12/30/90

Longest Losing Streak on Road

18 - 12/4/77 to 12/16/79

Longest Losing Streak

13 - 9/18/16 to 12/18/16 **Most Consecutive Wins to Start Season**

Most Consecutive Wins to End Season

9 - 1984

Most Consecutive Losses to Start Season

Most Consecutive Losses to End Season

5 - 1963

Total Shutouts by 49ers 31 – Last at Was. (10/20/19)

Most Shutouts in a Season

3 - 2001

Most Consecutive Games Scored Points

from 35-7 deficit in 2nd qtr.)

420 - 10/16/77 to 9/19/04

Largest Comeback Victory 38-35 (OT) victory vs. New Orleans at Candlestick Park, December 7, 1980 (came back

*Since 1982



9ERS SINGLE-GAME TEAM RECORDS

SCORING

Most Points Scored

- 56 vs. Atl. (10/18/92)
- 55 at Det. (12/19/93)
- 52 vs. Chi. (12/23/91)
- 52 vs. Chi. (12/19/65)
- 51 vs. Min. (12/8/84)
- 51 vs. Car. (10/27/19)

Most Points Allowed

- 61 at Chi. (12/12/65)
- 59 at Dal. (10/12/80)
- 56 vs. LAN (11/9/58)

Most Points by Both Teams

- 94 49ers 48, Saints 46 (at NO), 12/8/19
- 83 49ers 41, Vikings 42 (at SF), 10/24/65
- 81 49ers 20, Bears 61 (at Chi.), 12/12/65

Most Points Scored in 1st Quarter

- 27 vs. GB (12/7/58)
- 21 (Several times) Last: vs. Min. (12/18/95)

Most Points Allowed in 1st Quarter

24 at Chi. (10/29/06)

Most Points Scored in 2nd Quarter

- 28 at Min. (9/8/83)
- 28 vs. LA Rams (10/28/51)
- 24 (Several times) Last: vs. Atl. (12/4/94)

Most Points Allowed in 2nd Quarter

- 28 at Min. (9/29/63)
- 27 at NYG (10/14/79)

Most Points Scored in 1st Half

- 42 vs. Atl. (10/18/92)
- 41 at Min. (9/8/83)
- 38 vs. LA Rams (10/28/51)

Most Points Allowed in 1st Half

- 41 at Chi. (10/29/06)
- 38 at Dal. (10/12/80)

Most Points Scored in 3rd Quarter

- 21 vs. Arz. (1/2/11)
- 21 at NO (9/4/88)
- 21 at StL (9/18/83)
- 21 vs. Hou. (12/13/81)
- 21 vs. NO (10/21/73)

Most Points Allowed in 3rd Quarter

- 24 vs. StL (10/6/74)
- 21 (Several times) Last: at Den. (10/19/14)

Most Points Scored in 4th Quarter

- 28 vs. Chi. (12/22/91)
- 28 at Phi. (9/24/89)
- 28 at LA Rams (10/23/83)

Most Points Allowed in 4th Quarter

- 28 at StL (12/30/02)
- 24 at NE (12/16/12)
- 23 vs. Phi. (10/12/08)

Most Points Scored in 2nd Half

- 35 vs. Atl. (9/15/85)
- 31 at LA Rams (10/23/83)
- 30 vs. NO (10/21/73)

Most Points Allowed in 2nd Half

- 36 at NO (11/23/69)
- 35 at Jac. (9/12/99)

Most Decisive Victory

49 49ers 49 at Lions 0, 10/1/61

Most Decisive Loss

45 Cowboys 59 vs. 49ers 14, 10/12/80

TOUCHDOWNS

Most Scored

- 8 vs. Atl. (10/18/92)
- vs. Car. (10/27/19)
- vs. Arz. (12/7/03)
- at Det. (12/19/93)
- vs. Chi. (12/23/91)
- 7 vs. LA Rams (12/27/87) 7 at Atl. (10/29/72)
- 7 vs. Chi. (9/19/65))
- at Det. (10/1/61)
- vs. GB (12/7/58)
- 7 vs. Dal. Texans (10/26/52)

Most Allowed

- 9 at Chi. (12/12/65)
- 8 at Dal. (10/12/80)
- 8 at LA Rams (11/9/58)

Most Scored by Rushing

6 at Det. (10/1/61)

Most Allowed by Rushing

- 5 at Chi. (12/12/65)
- 5 vs. Chi. (10/28/56)
- 5 vs. Cle. (10/2/55)

Most Scored by Passing

6 at Atl. (10/14/90)

Most Allowed by Passing

5 (7 times) Last: at NO (12/8/19)

KICKING

Most Field Goals Made

- 6 vs. Ten. (12/17/17)
- 6 vs. Atl. (9/29/96)
- 6 at NO (10/16/83)

Most Field Goals Allowed

6 vs. Arz. (10/2/05), Mex. City

NET YARDS

Most Yards Gained

- 621 vs. Buf. (10/7/12) (311 rush, 310 pass)
- 598 vs. Buf. (9/13/92) (159 rush, 439 pass)
- 597 vs. Bal. (12/13/53) (252 rush, 345 pass)
- 590 vs. Atl. (10/18/92) (191 rush, 399 pass)

Most Yards Allowed

- 584 at Chi. (12/12/65) (183 rush, 401 pass)
- 583 at Phi. (9/18/05) (140 rush, 443 pass)
- 577 vs. LA Rams (11/9/58) (324 rush, 253 pass)

Fewest Yards Gained

- 61 at Det. (10/6/63) (71 rush, -10 pass)
- 81 vs. GB (12/10/60) (71 rush, 10 pass)
- 88 vs. LA Rams (11/21/76) (70 rush, 18 pass)

Fewest Yards Allowed

- 44 vs. Atl. (10/23/76) (83 rush, -39 pass)
- 65 at Det. (10/12/52) (40 rush, 25 pass)
- 82 vs. NO (10/21/73) (97 rush, -15 pass)

FIRST DOWNS

Most First Downs

- 36 vs. Ind. (10/18/98)
- 33 vs. Hou. (11/8/87)
- 32 vs. LA Rams (11/20/94)

Most First Downs Allowed

- 32 at NE (12/16/12)
- 32 at StL (9/17/00)

Fewest First Downs

- 3 vs. Bal. (11/22/59)
- 5 at Bal. (10/13/63)

Fewest First Downs Allowed

- 2 vs. NO (10/21/73)
- 4 at Det. (10/12/52)

Most by Rushing

- 21 vs. Det. (12/14/98)
- 20 at Min. (10/15/61)

Fewest by Rushing

- 0 at Min. (12/14/69)
- 0 at Bal. (10/13/63)

Most Allowed by Rushing

19 at GB (10/11/59)

Fewest Allowed by Rushing

0 (8 times) Last: at StL (9/26/13)

Most by Passing

- 24 at Cin. (12/5/99)
- 24 at Atl. (10/14/90)

Most Allowed by Passing

- 25 at NYJ (9/21/80)
- 23 vs. Dal. (11/10/63)

Fewest by Passing 1 (6 times) Last: vs. TB (10/30/05)

Fewest Allowed by Passing

- 0 vs. NO (10/21/73) 0 vs. LA Rams (10/10/71)

Most by Penalty

8 at NO (10/11/98) Most Allowed by Penalty

8 vs. 0ak. (10/8/00)

RUSHING

Most Attempts

- 59 at Min. (12/4/77)
- 56 vs. Det. (10/25/63)

56 at GB (Milw.) (10/10/54)

- 56 vs. Bal. (10/29/50) **Most Attempts Allowed**
 - 62 at Chi. (11/19/50)

59 at Dal. (10/12/80)

Fewest Attempts 10 at GB (11/22/09)

Most Yards Gained

355 vs. SD (12/20/14)

328 vs. Det. (12/14/98) 324 at Min. (10/15/61)

Most Yards Allowed

324 at LA Rams (11/9/58)

Fewest Yards Allowed

- **Fewest Yards Gained** 5 vs. Hou. (12/7/75)
 - 12 at Min. (12/14/69)
 - 7 at Arz. (10/29/12) 7 at NO (10/1/72)



49ERS SINGLE-GAME TEAM RECORDS

PASSING

Most Attempts

- 63 vs. Phi. (11/25/02)
- 60 at Was. (12/17/86)
- 57 vs. Arz. (10/10/04)
- 57 at Atl. (10/6/85)

Most Attempts Allowed

- 65 at NE (12/16/12)
- 61 at GB (10/14/96)
- 60 at NYJ (9/21/80)
- 58 vs. NYJ (9/6/98)
- 58 at Mia. (9/28/86)
- 58 at Was. (12/1/85)

Fewest Attempts

- 8 vs. NO (11/27/77)
- 8 vs. Min. (11/29/76)
- 12 at Atl. (11/6/77)
- 12 at GB (9/12/76)
- 12 vs. LAN (10//28/51)

Fewest Attempts Allowed

- 4 vs. NO (10/15/78)
- 6 at NYG (10/16/77)
- 7 at NO (11/13/77)

Most Completions

- 38 vs. Arz. (10/10/04)
- 37 at Atl. (10/6/85)
- 36 at Dal. (12/8/02)
- 36 vs. Phi. (11/25/02)
- 36 vs. Chi. (12/17/00)

Most Completions Allowed

- 42 at NYJ (11/21/80)
- 41 at NYG (10/11/15)
- 37 vs. Atl. (12/23/13) 36 at NE (12/16/12)
- 35 at Arz. (11/25/07)
- 35 at LA Rams (10/27/85)
- 35 at Mia. (9/28/86)

Fewest Completions

- 1 at Chi. (11/13/05)
- 3 vs. Min. (11/29/76)
- 4 vs. Pit. (9/19/77)

Fewest Completions Allowed

- 2 vs. NO (10/15/78)
- 2 at NYG (10/16/77)
- 2 vs. LA Rams (10/10/71)

Most Yards Gained (gross)

- 488 at LA Rams (11/29/93)
- 476 at Atl. (10/14/90)
- 458 at LA Rams (12/11/89)

Most Yards Allowed (gross)

- 486 at Arz. (11/25/07)
- 471 vs. Was. (12/26/99)
- 460 vs. Dal. (11/10/63)

Fewest Yards Gained (gross)

- 28 at Chi. (11/13/05)
- 32 vs. Min. (11/29/76)
- 33 at LAN (11/4/51)
- 34 vs. GB (12/10/60)

Fewest Yards Allowed (gross)

- 13 vs. Chi. (9/16/62)
- 13 vs. LA Rams (10/10/71)
- 17 vs. NO (10/21/73)
- 31 vs. NO (10/15/78)

PENALTIES

Most Penalties

- 22 at Buf. (10/4/98)
- 16 at Atl. (1/3/00)
- 15 at Det. (10/16/11)
- 15 vs. Car. (12/8/96)
- 15 at Was. (11/17/86)

Most Penalties by Opponent

17 at Atl. (11/5/78)

Fewest Penalties

0 (3 times) Last: at NO (1/6/02)

Fewest Penalties by Opponent

0 (5 times) Last: at Bal. (10/26/69)

Most Yards Penalized

- 178 at Buf. (10/4/98)
- 177 at LA Rams (9/18/94)
- 168 at StL (10/24/71)

Most Yards Opponent Penalized

- 165 at Min. (10/13/66)
- 136 at LA Rams (10/8/78)
- 135 vs. StL (11/14/10)
- 133 vs. Cin. (10/1/78)

Fewest Yards Penalized

0 (3 times) Last: at NO (1/6/02)

Fewest Yards Opponent Penalized

0 (5 times) Last: at Bal. (10/26/69)

FUMBLES

Most Committed

10 at Det. (12/17/78)

Most Lost

- 6 at Min. (10/15/61)
- 6 at Cle. (11/12/50)

Most Committed by Opponent

- 8 vs. Min. (10/24/65)
- 8 at NYG (12/1/57)

Most Lost by Opponent

6 at NYG (12/1/57)

INTERCEPTIONS

Most Intercepted

- 7 at TB (9/7/86)
- 6 vs. NO (9/14/97)
- 6 vs. NE (11/30/80)
- 6 at Chi. (10/17/54)
- 6 vs. LA Rams (10/28/51)

Most Thrown

- 7 at LA Rams (10/18/64)
- 6 vs. Bal. (12/5/59)
- 6 at Det. (11/4/73)

Most Interception Yards

- 171 vs. StL (11/26/95)
- 163 at GB (10/26/86)

Most Interception Yards By Opponent

499

- 314 at LA Rams (10/18/64)
- 147 vs. Was. (12/18/04)

TURNOVERS

Most Forced by Defense

- 9 at Oak. (12/20/70), 4 FRs, 5 INTs
- 8 vs. NO (9/14/97), 2 FRs, 6 INTs
- 8 vs. Cin. (10/1/78), 3 FRs, 5 INTs
- 8 at Chi. (10/17/54), 2 FRs, 6 INTs

Most Committed

- 10 at Dal. (10/12/80), 5 FRs, 5 INTs
- 9 at Cle. (11/12/50), 6 FRs, 3 INTs

PUNTS

Most Punts

- 11 vs. LA Rams (11/21/76)
- 11 at Chi. (10/17/54)

Most Punts by Opponent

- 12 vs. Det. (10/23/77)
- 12 vs. LA Rams (11/21/76)

Fewest Punts

0 (8 times) Last at NYG (9/27/20)

Fewest Punts by Opponent

0 (2 times) Last: at NO (10/20/02)

PUNT RETURNS

Most Punt Returns

- 9 vs. NO (10/17/76)
- 9 at Atl. (10/29/72)
- 8 (6 times) Last: vs. StL (11/21/82)

Most Punt Returns by Opponent

- 9 at Det. (10/6/63)
- 9 vs. Atl. (10/9/77)

Most Punt Return Yards

- 146 vs. Phi. (9/27/59)
- 141 vs. NO (10/17/76) 137 vs. LAN (1/2/83)

Most Punt Return Yards by Opponent

- 231 at Det. (10/6/63)
- 166 vs. LA Rams (10/25/81)

KICKOFF RETURNS

- **Most Kickoff Returns**
 - 10 vs. SD (10/15/06)

9 (6 times): Last vs. Phi. (10/12/08) **Most Kickoff Returns by Opponent**

- 10 vs. Atl. (9/29/96)
- 9 (6 times) Last vs. Chi. (9/7/03)

Most Kickoff Return Yards by Opponent

Most Kickoff Return Yards

- 256 at Det. (11/14/54) 248 at Det. (9/23/62)
- 260 at Dal. (11/11/65) 233 vs. NO (9/21/86)

SACKS

Most Sacks Made

- 10 vs. NYG (11/23/80)
- 10 at LA Rams (10/11/76)
- 10 vs. LA Rams (12/6/64)

Most Sacks Allowed

- 9 at Cle. (12/13/15) 9 at Bal. (11/24/11)
- at GB (11/1/98) 9 vs. LA Rams (12/18/88)

ALL-TIME TEAM HIGHS AND LOWS

	49ERS HIGH		<u>CATEGORY</u>		49ERS LOWS	
56	vs. Atl.	10/18/92	POINTS	0	(13 times) last vs. TB	11/21/10
8	vs. Atl.	10/18/92	TOUCHDOWNS	0	last at Was.	10/20/19
6	at Det.	10/1/61	RUSHING TOUCHDOWNS	0	last at Arz.	12/26/20
6	at Atl.	10/14/90	PASSING TOUCHDOWNS	0	last at LAR	11/29/20
6	last vs. Ten.	12/17/17	FIELD GOALS ATTEMPTED	0	last vs. Was.	12/13/20
6	last vs. Ten.	12/17/17	FIELD GOALS MADE	0	last at Arz.	12/26/20
36	vs. Ind.	10/18/98	TOTAL FIRST DOWNS	3	vs. Bal.	11/22/59
21	vs. Det.	12/14/98	RUSHING FIRST DOWNS	0	last at Min.	12/14/69
24	(2 times) last at Cin.	12/5/99	PASSING FIRST DOWNS	1	(6 times) last vs. TB	10/30/05
621	vs. Buf.	10/7/12	TOTAL NET YARDS	61	at Det. at GB	10/6/63
59	at Min.	12/4/77	RUSHING ATTEMPTS	10		11/22/09
355	vs. SD	12/20/14	NET RUSHING YARDS	5	vs. Hou. at Det.	12/7/75
475	at LA Rams	11/29/93	NET YARDS PASSING	-10 0		10/6/63
9	(4 times) last at Cle.	12/13/15	QB SACKS ALLOWED	0	last vs. Buf.	12/7/20
<u>488</u> 63	at LA Rams vs. Phi.	11/29/93 11/25/02	GROSS YARDS PASSING PASS ATTEMPTS	28 8	at Chi.	11/13/05
	vs. Arz.		PASS COMPLETIONS	o 1	(2 times) last vs. NO at Chi.	11/27/77
38		10/10/04				11/13/05
7 9	at LA Rams at Oak.	10/18/64 12/20/70	INTERCEPTIONS THROWN TOTAL TAKEAWAYS	0	last vs. Sea. last vs. Sea.	1/3/21 1/3/21
10	at Det.	12/20/70		0 0	last vs. Sea.	1/3/21
6	at Min.	10/15/61	FUMBLES BY FUMBLES LOST	0	last vs. Buf.	12/7/20
11	(2 times) last vs. LAN	11/21/76	PUNTS	0	(8 times) last at NYG	9/27/20
61.0	at Cle.	9/13/93	PUNTING AVERAGE	0	(8 times) last at NYG	9/27/20
22	at Buf.	10/4/98	PENALTIES		(3 times) last at NO	1/6/02
178	at Buf.	10/4/98	YARDS PENALIZED	0 0	(3 times) last at NO	1/6/02
	at Dui.	10/4/90	TANDO I LIVALIZED	0	(5 tillies) last at NO	170/02
	OPPONENT'S HIG		<u>CATEGORY</u>		OPPONENT'S LOW	
61	at Chi.	12/12/65	POINTS	0	(31 times) last at Was.	10/20/19
9	at Chi.	12/12/65	TOUCHDOWNS	0	(97 times) last at NE	10/25/20
5	(3 times) last at Chi.	12/12/65	RUSHING TOUCHDOWNS	0	last vs. Was.	12/13/20
5	(7 times) last at NO	12/8/19	PASSING TOUCHDOWNS	0	last at Arz.	12/26/20
7	vs. NO	10/25/87	FIELD GOALS ATTEMPTED	0	last at Sea.	12/29/19
6	at Arz.	10/2/05	FIELD GOALS MADE	0	last at Sea.	12/29/19
32	at StL	9/17/00	TOTAL FIRST DOWNS	2	vs. NO	10/21/73
19	at GB	10/11/59	RUSHING FIRST DOWNS	0	(8 times) last at StL	9/26/13
25	at NYJ	9/21/80	PASSING FIRST DOWNS	0	(2 times) last vs. NO	10/21/73
<u>584</u>	at Chi.	12/12/65	TOTAL NET YARDS	44	vs. Atl.	10/23/76
62	vs. Chi.	9/24/50	RUSHING ATTEMPTS	8	vs. StL	11/2/03
324	at LA Rams	11/9/58	NET RUSHING YARDS	7	(2 times) last at Arz.	10/29/12
456	at Arz.	11/25/07	NET YARDS PASSING	-39	vs. Atl.	10/23/76
10	(3 times) last vs. NYG	11/23/80	QB SACKS ALLOWED	0	last vs. LAR	10/18/20
486	at Arz.	11/25/07	GROSS YARDS PASSING	13	(2 times) last vs. LAN	10/10/71
65 42	at NE	12/16/12	PASS ATTEMPTS	4	vs. NO	10/15/78
42	vs. NYJ	9/21/80	PASS COMPLETIONS	2	(3x) vs. NO	10/15/78
7 10	at TB	9/7/86	INTERCEPTIONS THROWN	0	last vs. Sea.	1/3/21
10 8	at Dal.	10/12/80	TOTAL TAKEAWAYS FUMBLES BY	0 0	last vs. LAR	10/18/20
6	(2 times) last vs. Min. at NYG	10/24/65 12/1/57	FUMBLES BY FUMBLES LOST	0	last vs. Sea. last vs. Sea.	<u>1/3/21</u> 1/3/21
12	(2 times) last vs. Det.	10/23/77	PUNTS	0	(2 times) last at NO	10/20/02
62.0	at GB	10/23/77	PUNTING AVERAGE	0	(2 times) last at NO	10/20/02
17	at Atl.	11/5/78	PENALTIES	0	(5 times) last at Bal.	10/26/69
165	at Min.	10/13/66	YARDS PENALIZED	0	(5 times) last at Bal.	10/26/69
100	at Willi.	10/13/00	IANUS FENALIZED	U	(a tillica) idal at Ddl.	10/20/09





49ERS POSTSEASON HISTORY

Overall Playoff Record: 32–21 Home: 22–9 Away: 5–10 Neutral Site: 5–2 Super Bowl Championships: (5) 1981, 1984, 1988, 1989, 1994

		Super Bowl Cham	ipionships: (5) 1981	1, 1984, 1988, 19	989, 1994	
Date	Game	Winner	Loser	Score	Site	Head Coach
957 Season						
Dec. 22, 1957	Playoff Game	Detroit	49ers	31–27	Kezar Stadium	Frankie Albert
1970 Season						
Dec. 27, 1970	NFC Divisional	49ers	Minnesota	17–14	Metropolitan Stadium	Dick Nolan
lan. 3, 1971	NFC Championship	Dallas	49ers	17–10	Kezar Stadium	Dick Nolan
971 Season						
Dec. 26, 1971	NFC Divisional	49ers	Washington	24-20	Candlestick Park	Dick Nolan
Jan. 2, 1972	NFC Championship	Dallas	49ers	14-3	Texas Stadium	Dick Nolan
972 Season						
Dec. 23, 1972	NFC Divisional	Dallas	49ers	30-28	Candlestick Park	Dick Nolan
1981 Season						
lan. 3, 1982	NFC Divisional	49ers	N.Y. Giants	38-24	Candlestick Park	Bill Walsh
Jan. 10, 1982	NFC Championship	49ers	Dallas	28-27	Candlestick Park	Bill Walsh
Jan. 24, 1982	Super Bowl XVI	49ers	Cincinnati	26-21	Pontiac Silverdome	Bill Walsh
983 Season						
Dec. 31, 1983	NFC Divisional	49ers	Detroit	24-23	Candlestick Park	Bill Walsh
Jan. 8, 1984	NFC Championship	Washington	49ers	24–21	RFK Stadium	Bill Walsh
1984 Season	in a snampionomp		10010	<u> </u>	Til IX Ottaulalli	Siii Waloii
Dec. 29, 1984	NFC Divisional	49ers	N.Y. Giants	21–10	Candlestick Park	Bill Walsh
Jan. 6, 1985	NFC Championship	49ers	Chicago	23–0	Candlestick Park	Bill Walsh
	Super Bowl XIX	49ers	Miami	38–16	Stanford Stadium	Bill Walsh
lan. 20, 1985 I 985 Season	ουμει ουνι λίλ	43CIS	iviiallii	30-10	Statilulu Staululli	DIII WAISII
Dec. 29, 1985	NFC Wild Card	N.Y. Giants	49ers	17–3	Giants Stadium	Bill Walsh
	INFO WIIU GALU	IV. T. GIZIIIS	49015	11-3	uiaiiis siauluiii	DIII WAISII
1986 Season	NEC Divisional	M.V. Cianta	40 oro	40.0	Cianta Stadium	Dill Malah
lan. 4, 1987	NFC Divisional	N.Y. Giants	49ers	49–3	Giants Stadium	Bill Walsh
1987 Season	NEC Divisions!	Minnost	40000	00 04	Candlestial Devil	Dill Malala
Jan. 9, 1988	NFC Divisional	Minnesota	49ers	36–24	Candlestick Park	Bill Walsh
1988 Season	NEO Divisional	40	Minner	04.0	On a dia akia la Davida	DHIMALA
Jan. 1, 1989	NFC Divisional	49ers	Minnesota	34–9	Candlestick Park	Bill Walsh
Jan. 8, 1989	NFC Championship	49ers	Chicago	28–3	Soldier Field	Bill Walsh
Jan. 22, 1989	Super Bowl XXIII	49ers	Cincinnati	20–16	Joe Robbie Stadium	Bill Walsh
1989 Season						_
Jan. 6, 1990	NFC Divisional	49ers	Minnesota	41–13	Candlestick Park	George Seifer
Jan. 14, 1990	NFC Championship	49ers	L.A. Rams	30–3	Candlestick Park	George Seifer
Jan. 28, 1990	Super Bowl XXIV	49ers	Denver	55–10	LA Superdome	George Seifer
1990 Season						
Jan. 12, 1991	NFC Divisional	49ers	Washington	28-10	Candlestick Park	George Seifer
Jan. 20, 1991	NFC Championship	N.Y. Giants	49ers	15–13	Candlestick Park	George Seifer
1992 Season	-					
Jan. 9, 1993	NFC Divisional	49ers	Washington	20-13	Candlestick Park	George Seifer
Jan. 17, 1993	NFC Championship	Dallas	49ers	30-20	Candlestick Park	George Seifer
1993 Season						
Jan. 15, 1994	NFC Divisional	49ers	N.Y. Giants	44-3	Candlestick Park	George Seifer
Jan. 23, 1994	NFC Championship	Dallas	49ers	38–21	Texas Stadium	George Seifer
994 Season				- -		
Jan. 7, 1995	NFC Divisional	49ers	Chicago	44–15	Candlestick Park	George Seifer
Jan. 15, 1995	NFC Championship	49ers	Dallas	38–28	Candlestick Park	George Seifer
lan. 29, 1995	Super Bowl XXIX	49ers	San Diego	49–26	Joe Robbie Stadium	George Seifer
1995 Season	οπλει σολλι ννιν	43513	טמוו טוכעט	43-20	JUE HUNNIE SLAUIUIII	uculyc ociici
	NFC Divisional	Green Bay	40ere	27–17	3Com Park	George Seifer
Jan. 6, 1996	INLO DINISIONAL	uieeli Day	49ers	21-11	SUUIII FAIK	ueurge seller
1 996 Season	NEC Wild C	10 aus	Dhiled-Inti-	14.0	OCam Dayl	Onn O-!f
Dec. 29, 1996	NFC Wild Card	49ers	Philadelphia	14-0	3Com Park	George Seifer
Jan. 4, 1997	NFC Divisional	Green Bay	49ers	35–14	Lambeau Field	George Seifer
1997 Season	UEO D					
Jan. 3, 1998	NFC Divisional	49ers	Minnesota	38–22	3Com Park	Steve Mariuco
Jan. 11, 1998	NFC Championship	Green Bay	49ers	23–10	3Com Park	Steve Mariuco



49ERS POSTSEASON HISTORY (CONT.)

Date	Game	Winner	Loser	Score	Site	Head Coach
1998 Season						
Jan. 3, 1999	NFC Wild Card	49ers	Green Bay	30-27	3Com Park	Steve Mariucci
<u>Jan. 9, 1999</u>	NFC Divisional	Atlanta	49ers	20-18	Georgia Dome	Steve Mariucci
2001 Season					-	
Jan. 13, 2002	NFC Wild Card	Green Bay	49ers	25-15	Lambeau Field	Steve Mariucci
2002 Season						
Jan. 5, 2003	NFC Wild Card	49ers	N.Y. Giants	39-38	3Com Park	Steve Mariucci
Jan. 12, 2003	NFC Divisional	Tampa Bay	49ers	31-6	Raymond James Stadium	Steve Mariucci
2011 Season						
Jan. 14, 2012	NFC Divisional	49ers	New Orleans	36-32	Candlestick Park	Jim Harbaugh
Jan. 22, 2012	NFC Championship	N.Y. Giants	49ers	20-17 (OT)	Candlestick Park	Jim Harbaugh
2012 Season						
Jan. 12, 2013	NFC Divisional	49ers	Green Bay	45-31	Candlestick Park	Jim Harbaugh
Jan. 20, 2013	NFC Championship	49ers	Atlanta	28-24	Georgia Dome	Jim Harbaugh
Feb. 3, 2013	Super Bowl XLVII	Baltimore	49ers	34-31	Mercedes-Benz Superdome	Jim Harbaugh
2013 Season						
Jan. 5, 2014	NFC Wild Card	49ers	Green Bay	23-20	Lambeau Field	Jim Harbaugh
Jan. 12, 2014	NFC Divisional	49ers	Carolina	23-10	Bank of America Stadium	Jim Harbaugh
Jan. 19, 2014	NFC Championship	Seattle	49ers	23-17	CenturyLink Field	Jim Harbaugh
2019 Season						
Jan. 11, 2020	NFC Divisional	49ers	Minnesota	27-10	Levi's Stadium	Kyle Shanahan
Jan. 19, 2020	NFC Championship	49ers	Green Bay	37-20	Levi's Stadium	Kyle Shanahan
Feb. 2, 2020	Super Bowl LIV	Kansas City	49ers	31–20	Hard Rock Stadium	Kyle Shanahan

49ERS PLAYOFF RECORD VS. OPPONENT

Chicago	3-0	1.000	San Diego	1-0	1.000	N.Y. Giants	4-4	.500
Cincinnati	2-0	1.000	New Orleans	1-0	1.000	Dallas	2–5	.400
Carolina	1-0	1.000	Minnesota	5–1	.833	Baltimore	0-1	.000
Denver	1-0	1.000	Washington	3–1	.750	Kansas City	0-1	.000
L.A. Rams	1-0	1.000	Atlanta	1–1	.500	Seattle	0-1	.000
Miami	1-0	1.000	Detroit	1–1	.500	Tampa Bay	0-1	.000
Philadelphia	1-0	1.000	Green Bay	4-4	.500			

THE 49ERS PLAYOFF RECORD WHEN...

23-1	Winning the turnover battle	13–3	Rushing for 150 yards-or-more
5–19	Losing the turnover battle	3–13	Rushing for less than 100 yards
4-1	Tying the turnover battle	23–2	Rushing 30 times—or—more
7–0	Committing no turnovers	6–0	Opponents pass for 300 net yards-or-more
26-4	Leading at halftime	19–13	Opponents pass for 250 net yards-or-less
5–13	Trailing at halftime	9–18	Opponents rush for 100 yards-or-more
1-4	Tied at halftime	23–3	Opponents rush for less than 100 yards
29-6	Leading after three quarters	6–15	Opponents rush 30 times—or—more
3–15	Trailing after three quarters	28–13	Playing on grass
21–6	Scoring first	4–8	Playing on turf
30-8	Scoring 20-or-more points	22–9	Playing at home
17–2	Holding opponents under 17 points	5–10	Playing on the road
5–3	Passing for 300 net yards-or-more	12–9	Decided by touchdown-or-less
19–14	Passing for 250 net yards-or-less	0–1	Game goes into overtime
29–8	Rushing for 100 yards-or-more		



49ERS INDIVIDUAL PLAYOFF RECORDS - SERVICE & SCORING

SERVICE								
<u>Player</u>	<u>Games</u>	<u>Starts</u>						
Jerry Rice (WR)	23	23						
2. Jesse Sapolu (C/G)	22	19						
3. Brent Jones (TE)	21	19						
4. Steve Young (QB)	20	14						
5t. Harris Barton (T)	19	19						
Ronnie Lott (S)	19	19						
Joe Montana (QB)	19	19						

MOST TOUCHDOWNS, Career									
<u>Player</u>	<u>Games</u>	<u>TDs</u>							
1. Jerry Rice (WR)	23	19							
2. Ricky Watters (RB)	7	10							
3. Roger Craig (RB)	16	9							

	MOST TOUCHDOWNS, Game (Non-QB)										
	<u>Player</u>	<u>Game</u>	<u>TDs</u>								
1.	Ricky Watters (RB)	vs. NYG (1/15/94), NFC-D	5								
2.	Raheem Mostert (RB)	vs. GB (1/19/20), NFC-C	4								
3t.	Roger Craig (RB)	Mia. (1/20/85), SB	3								
	William Floyd (FB)	Chi. (1/7/95), NFC-D	3								
	Jerry Rice (WR)	Min. (1/1/89), NFC-D	3								
	Jerry Rice (WR)	SD (1/29/95), SB	3								
	Jerry Rice (WR)	Den. (1/28/90), SB	3								
	Larry Schreiber (RB)	Dal. (12/23/72), NFC-D	3								
	Ricky Watters (RB)	SD (1/29/95), SB	3								

	MOST POINTS, Career										
	<u>Player</u>	<u>Years</u>	<u>Gms</u>	<u>TDs</u>	<u>Rsh</u>	Rec	Ret	<u>2-pt</u>	<u>PAT</u>	<u>FG</u>	<u>Pts</u>
1.	Jerry Rice (WR)	1985-2000	23	19	0	19	0	0	0/0	0/0	114
2.	Mike Cofer (K)	1988-93	12	0	0	0	0	0	42/46	12/19	78
3.	Ray Wersching (K)	1977-87	11	0	0	0	0	0	30/30	13/22	69
4.	Ricky Watters (RB)	1991-94	7	10	7	3	0	0	0/0	0/0	60
5.	Roger Craig (RB)	1983-90	15	9	7	2	0	0	0/0	0/0	54

MOST POINTS, Game			
	<u>Player</u>	<u>Game</u>	<u>Points</u>
1.	Ricky Watters (RB)	vs. NYG (1/15/94), NFC-D - 5 TDs	30
2.	Raheem Mostert (RB)	vs. GB (1/19/20), NFC-C - 4 TDs	24
3t.	Jerry Rice (WR)	vs. SD (1/29/95), SB – 3 TDs	18
	Ricky Watters (RB)	vs. SD (1/29/95), SB – 3 TDs	18
	William Floyd (FB)	vs. Chi. (1/7/95), NFC-D - 3 TDs	18
	Jerry Rice (WR)	vs. Den. (1/28/90), SB - 3 TDs	18
	Jerry Rice (WR)	vs. Min. (1/1/89), NFC-D - 3 TDs	18
	Roger Craig (RB)	vs. Mia. (1/20/85), SB - 3 TDs	18
	Larry Schreiber (RB)	vs. Dal. (12/23/72), NFC-D - 3 TDs	18

	MOST PATs, Career			
	Player PATS			
1.	Mike Cofer (12 games)42			
2.	Ray Wersching (11 games) 30			
3.	David Akers (5 games)17			
٠.	Doug Brien (3 games) 17			
	MOST PATs, Game			
	<u>Player</u> <u>PATs</u>			
1t.	Doug Brien7			
	vs. SD (1/29/95), SB			
	Mike Cofer7			
	vs. Den. (1/28/90), SB			
3.	David Akers 6			
	vs. GB (1/12/13), NFC-D			
MOST FGs Made, Career				
	Player FGM			
1.	Ray Wersching (11 games)			
2.	Mike Cofer (12 games) 12			
	David Akers (5 games) 8			
	MOST FGs Made, Game			
	<u>Player</u> <u>FGM</u>			
1.	Ray Wersching (11 games)4			
2.	vs. Cin. (1/24/82), SB Robbie Gould and 5 players 3			
۷.	Last vs. GB (1/19/20), NFC-C			
	Last vs. ab (1/15/20), Nr 0 0			
	MOST FGs Attempted, Career			
	Player FGA			
1.	Ray Wersching (11 games) 20			
2.	Mike Cofer (12 games) 19			
3.	David Akers (5 games)9			
	MOOT FOR Attracted Course			
	MOST FGs Attempted, Game			
4	Player FGA Mike Cofer			
1.	Mike Cofer4 vs. LA Rams (1/14/90), NFC–CG			
	vs. Cin. (1/22/89), SB			
	Ray Wersching4			
	at Cin. (1/24/82), SB			
3.	Robbie Gould and 5 players 3			
	Last vs. GB (1/19/20), NFC-C			
	LONGEST FIELD GOAL MADE			
1.	Player YDS Robbie Gould54			
1.	vs. GB (1/19/20), NFC-C			
2.	Phil Dawson			
۷.	at Car. (1/12/14), NFC–D			
3.	Wade Richey			
	vs. GB (1/3/99), NFC–WC			
	,,,,,,,,,,,,,,,,,,,,,,,,,,,,,,,,,,,,,,,			





49ERS INDIVIDUAL PLAYOFF RECORDS - PASSING

MOST PASSING YARDS, Career											
										QB	INT
<u>Player</u>	Playoff Seasons	<u>Gms</u>	<u>Att</u>	<u>Cmp</u>	<u>Pct</u>	<u>Yds</u>	<u>TD</u>	INT	<u>Lg</u>	<u>Rat</u>	Pct.
 Joe Montana 	1981-90 (9)	19	593	375	63.2	4,758	39	17	44	98.2	2.9
Steve Young	1987-98 (11)	22	471	292	62.0	3,326	20	13	51t	85.8	2.8
3. Colin Kaepernick	2011-16 (6)	6	162	94	58.0	1,374	7	5	45	87.3	3.1
4. John Brodie	1970-72 (3)	5	143	71	49.7	973	4	7	78t	60.7	4.9
5. Jeff Garcia	2001-02 (2)	3	117	71	60.7	757	4	5	76t	73.2	4.3

MUST PASSING YARDS, Game									
									QB
<u>Player</u>	<u>Game</u>	<u>Att</u>	<u>Cmp</u>	<u>Pct</u>	<u>Yds</u>	<u>TD</u>	<u>INT</u>	<u>Lg</u>	<u>Rat</u>
 Joe Montana 	vs. Cin. (1/22/89), SB	36	23	63.9	357	2	0	44	115.2
2. Joe Montana	at Was. (1/8/84), NFC-CG	48	27	56.3	347	3	1	76t	91.2
3t. Jeff Garcia	vs. NYG (1/5/03), NFC-WC	44	27	61.4	331	3	1	76t	97.8
Joe Montana	vs. Mia. (1/20/85), SB	35	24	68.6	331	3	0	40	127.2
5. Steve Young	vs. GB (1/6/96), NFC-D	65	32	49.2	328	0	2	32	51.3

	LONGEST PASS PLAY	
<u>Player</u>	<u>Lg</u>	<u>Date</u>
1. John Brodie to Gene Washington	78t	vs. Was. (12/26/71), NFC-D
2t. Jeff Garcia to Terrell Owens	76t	vs. NYG (1/5/03), NFC-WC
Joe Montana to Freddie Solomon	76t	at Was. (1/8/84), NFC-CG
4. Alex Smith to Vernon Davis (TE)	73t	vs. NYG (1/22/12), NFC-CG
5. Joe Montana to Jerry Rice	72t	vs. Min. (1/6/90), NFC-D
6. Joe Montana to John Taylor	61t	vs. NYG (1/20/91), NFC-CG
7. Joe Montana to Jerry Rice	61t	at Chi. (1/8/84), NFC-CG

	MOST TD PASSES, Career						
	<u>Player</u> <u>TD</u>						
1.	Joe Montana (19 games)39						
2.	Steve Young (22 games)20						
3.	Colin Kaepernick (6 games)7						
4.	Alex Smith (2 games)5						
5t.	Jeff Garcia (3 games)4						
	John Brodie (5 games)4						

	MOST TD PASSES, Game	
	<u>Player</u>	<u>TD</u>
1.	Steve Young	6
	vs. SD (1/29/95), SB	
2.	Joe Montana	5
	vs. Den. (1/28/90), SB	
3.	Joe Montana	4
	vs. Min. (1/6/90), NFC-D	

HIGHEST COMPLETION PERCENTAGE, G	ame
<u>Player</u>	Pct
1. Joe Montana	86.7
vs. LA Rams (1/14/90), NFC–CG	
2. Steve Young	77.3
vs. NYG (1/15/94), NFC–D	
3. Colin Kaepernick	76.2
at Atl. (1/20/13), NFC-CG	
4. Joe Montana	75.9
vs. Den. (1/28/90), SB	
5. Steve Young	72.7
vs. Chi. (1/7/95), NFC—D	
(min. 20 atts.)	

HIC	<u>GHEST COMPLETION PERCENTAGE,</u>	<u>Career</u>
	<u>Player</u>	<u>Pct</u>
1.	Jimmy Garoppolo (3 games)	63.8
2.	Joe Montana (19 games)	63.2
3.	Steve Young (22 games)	62.0
4.	Jeff Garcia (3 games)	60.7
5.	Colin Kaepernick (6 games)	58.0
	(min. 50 atts.)	

NFC-WC: NFC Wild Card; NFC-D: NFC Divisional Playoff; NFC-CG: NFC Championship; NFLP – NFL Playoff Game; SB: Super Bowl * denotes NFL playoff record

	HIGHEST QB RATING, Ca	reer
	<u>Player</u>	Rating
1.	Alex Smith	
2.	Joe Montana	98.2
3.	Colin Kaepernick	87.3
4.	Steve Young	85.8
5.	Jimmy Garoppolo	75.9
	(min. 50 atts.)	
	HIGHEST QB RATING, Ga	me
	Player	Rating
1.	Joe Montana	
٠.	vs. Den. (1/28/90), SB	1 17.0
2.	Joe Montana	142.5
	vs. Min. (1/6/90), NFC-D	
3.	Joe Montana	136.0
	at Chi. (1/8/89), NFC-CG	
4.	Steve Young	134.8
	vs. SD (1/29/95), SB	
5.	Colin Kaepernick	127.7
	at Atl. (1/20/13), NFC-CG	
	(min. 20 atts.)	
	MOST ATTEMPTS, Care	er
	Player	Att
1.	Joe Montana (19 games)	
2.	Steve Young (20 games)	
3.	Colin Kaepernick (6 games)	
	MOST ATTEMPTS, Gan	
	<u>Player</u>	<u>Att</u>
1.	Steve Young	*65
_	vs. GB (1/6/96), NFC–D	40
2.	Joe Montana	48
2	at Was. (1/8/84), NFC-CG	47
3.	Joe Montana at NYG (12/29/85), NFC-WC	47
	at NTG (12/29/05), NFC-WC	,
	MOST COMPLETIONS, Ca	
	<u>Player</u>	<u>Comp</u>
1.	Joe Montana (19 games)	
2.	Steve Young (20 games)	
	Colin Kaepernick (6 games)	
t.	() /	
	Jeff Garcia (3 games)	/1
	MOST COMPLETIONS, Ga	ame
	<u>Player</u>	<u>Comp</u>
1.	Steve Young	32
	vs. GB (1/6/96), NFC–D	
2.	Jeff Garcia	27
	vs. NYG (1/5/03), NFC-WC	
	Steve Young	27
	at Dal. (1/23/94), NFC-CG	07
	Joe Montana	27
	at Was. (1/8/84), NFC-CG	
L	<u>OWEST INT PERCENTAGE,</u>	Career
	Player	<u>Pct</u>
1.	Alex Smith	0.0
2.	Steve Young	
3.	Joe Montana	
4.	Colin Kaepernick	
5.	Jeff Garcia	4.3
	(min_50 atts)	



49ERS INDIVIDUAL PLAYOFF RECORDS - RUSHING

MOST ATTEMPTS, Career					
	<u>Player</u>	<u>Games</u>	<u>Atts</u>		
1.	Roger Craig	16	202		
2.	Frank Gore	8	140		
3.	Ricky Watters	7	105		
4.	Steve Young (QB)	22	96		
5.	Wendell Tyler	6	72		

MOST ATTEMPTS, Game						
<u>Player</u>	<u>Game</u>	<u>Atts</u>				
Raheem Mostert	vs. GB (1/19/20), NFC-C	29				
Ken Willard	at Min. (12/27/70), NFC-D	27				
Larry Schreiber	vs. Dal. (12/23/72), NFC-D	26				
Terry Kirby	vs. Min. (1/3/98), NFC-D	25				
Ricky Watters	vs. NYG (1/15/94), NFC-D	24				
Roger Craig	vs. LA Rams (1/14/90), NFC-CG	24				
	Raheem Mostert Ken Willard Larry Schreiber Terry Kirby Ricky Watters	Player Game Raheem Mostert vs. GB (1/19/20), NFC-C Ken Willard at Min. (12/27/70), NFC-D Larry Schreiber vs. Dal. (12/23/72), NFC-D Terry Kirby vs. Min. (1/3/98), NFC-D Ricky Watters vs. NYG (1/15/94), NFC-D				

	MOST YARDS GAINED, Career						
	<u>Player</u>	<u>Games</u>	<u>Atts</u>	<u>Avg</u>	<u>Yds</u>		
1.	Roger Craig	16	202	4.0	817		
2.	Frank Gore	8	140	4.6	646		
3.	Steve Young (QB)	20	96	6.2	594		
4.	Colin Kaepernick (QB)	6	51	9.9	507		
5.	Ricky Watters	7	105	4.6	481		

MOST YARDS GAINED, Game						
	<u>Player</u>	<u>Game</u>	<u>Yds</u>			
1.	Raheem Mostert	vs. GB (1/19/20), NFC-C	220			
2.	Colin Kaepernick (QB)	vs. GB (1/12/13), NFC-D	181			
3.	Roger Craig	vs. Min. (1/1/89), NFC-D	135			
4.	Colin Kaepernick (QB)	at Sea. (1/19/14), NFC-CG	130			
5.	Garrison Hearst	vs. GB (1/3/99), NFC-WC	128			

HIGHEST AVERAGE YARDS PER GAME				
<u>Player</u>		<u>Games</u>	Yds/Gm	
1. Raheem Mo	ostert	3	112.0	
Colin Kaepe	rnick (QB)	6	84.5	
3. Frank Gore		8	80.8	
4. Ricky Watte	rs	7	68.7	
Wendell Tyle	er	6	57.8	
(min. 50 atts.)				

	MOST RUSHING TOUCHDOWNS, Career	
	<u>Player</u> <u>TDs</u>	
1.	Steve Young (QB) (22 games) 8	
2t.	Roger Craig (16 games)7	
	Ricky Watters (7 games)7	
4t.	Raheem Mostert (3 games)5	
	Frank Gore (8 games)5	
	William Floyd (7 games)5	
	MOST RUSHING TOUCHDOWNS, Game	
	Player TDs	
1.	Ricky Watters	
٠.	vs. NYG (1/15/94), NFC–D	
2.	Raheem Mostert4	
	vs. GB (1/19/20), NFC–C	
3t.	William Floyd	
0	vs. Chi. (1/7/95), NFC–D	
	Larry Schreiber	
	vs. Dal. (12/23/72), NFC-D	
5t.	Tevin Coleman2	
	vs. Min. (1/11/20), NFC–D	
	Frank Gore 2	
	at Atl. (1/20/13), NFC-C	
	Colin Kaepernick (QB)2	
	vs. GB (1/12/13), NFC–D	
	Terry Kirby2	
	vs. Min. (1/3/98), NFC—D	
	Tom Rathman2	
	vs. Den. (1/28/90), SB	
	Roger Craig	
	vs. Min. (1/1/89), NFC–D	
	LONG RUNS FROM SCRIMMAGE	
	<u>Player</u> <u>Yds</u>	
1.	Roger Craig80t	
	vs. Min. (1/1/89), NFC—D	
2.	Hugh McElhenny71	
	vs. Det. (12/22/57), NFLP	
3.	Colin Kaepernick (QB)	
	at Sea. (1/19/14), NFC-CG	
4.	Colin Kaepernick (QB)	
_	vs. GB (1/12/13), NFC–D	
5.	Joe Montana (QB)	
C+		
6t.	Colin Kaepernick (QB)	
	at GB (175/14), NFC-WC Frank Gore	
	vs. NO (1/14/12), NFC–D	
	Steve Young (QB)	
	vs. Min. (1/9/88), NFC–D	
	10. mm. (170/00), 111 0 D	



49ERS INDIVIDUAL PLAYOFF RECORDS - RECEIVING

MOST RECEPTIONS, Career				
	<u>Player</u>	<u>Games</u>	<u>Recepts</u>	
1.	Jerry Rice	23	124	
2.	Roger Craig (RB)	16	63	
3.	Brent Jones (TE)	21	60	
4.	Dwight Clark	9	48	
5.	John Taylor	17	46	

MOST RECEPTIONS, Game			
	<u>Player</u>	<u>Game</u>	Recepts
1.	Jerry Rice	vs. GB (1/6/96), NFC-D	11
2.	Jerry Rice	vs. Cin. (1/22/89), SB	11
3.	Jerry Rice	vs. SD (1/29/95), SB	10
4t.	6 players		9

MOST YARDS GAINED, Career			
	<u>Player</u>	<u>Games</u>	<u>Yds</u>
1.	Jerry Rice	23	1,811
2.	Brent Jones (TE)	21	740
3.	John Taylor	17	734
4.	Dwight Clark	9	726
5.	Roger Craig (RB)	16	606

MOST YARDS GAINED, Game				
	<u>Player</u>	<u>Game</u>	Recepts	
1.	Jerry Rice	vs. Cin. (1/22/89), SB	215	
2.	Vernon Davis (TE)	vs. NO (1/14/12), NFC-D	180	
3.	Terrell Owens	vs. NYG (1/5/03), NFC-WC	177	
4.	Jerry Rice	vs. SD (1/29/95), SB	149	
5.	Jerry Rice	vs. Den. (1/28/90), SB	148	

MUST RECEIVING YDS PER GAME, Career (Min. 15 Recepts)			
	<u>Player</u>	<u>Games</u>	<u>Avg</u>
1.	Dwight Clark	9	80.7
2.	Jerry Rice	23	78.7
3.	Anquan Boldin	3	75.7
4t.	Vernon Davis (TE)	8	75.0
	Gene Washington	5	75.0

	<u>Player</u>	<u>TDs</u>
1.	Jerry Rice (23 games)	19
2.	Vernon Davis, TE (8 games)	7
3t.	John Taylor (17 games)	6
	Freddie Solomon (8 games)	6
5.	Brent Jones, TE (21 games)	
	Michael Crabtree (8 games)	
	Terrell Owens (9 games)	

MOST RECEIVING TOUCHDOWNS, Game		
<u>Player</u>	<u>TDs</u>	
1t. Jerry Rice	3	
vs. SD (1/29/95), SB		
Jerry Rice	3	
vs. Den. (1/28/90), SB		
Jerry Rice	3	
vs. Min. (1/1/89), NFC-D		
4t. 11 times	2	

	(Min. 15 Recepts)	
	<u>Player</u>	<u>Avg</u>
1.	Gene Washington (5 games)	23.4
2.	Vernon Davis, TE (8 games)	22.2
3.	John Taylor (17 games)	16.0
4.	Freddie Solomon (9 games)	15.8
	Dwight Clark (9 games)	

<u>Player</u>	Recepts
I. Jerry Rice (23 games)	14
2. Vernon Davis, TE (8 games)	
3. Terrell Owens (5 games)	5
4. Michael Crabtree (8 games)	
5t. J.J. Stokes (8 games)	
John Taylor (17 games)	



49ERS INDIVIDUAL PLAYOFF RECORDS - DEFENSE

MOST INTERCEPTIONS, Career				
	<u>Player</u>	<u>Games</u>	<u>INTs</u>	
1.	Ronnie Lott	19	8	
2.	Eric Davis	8	6	
3t.	Riki Ellison	6	3	
	Dwight Hicks	8	3	
	Eric Wright	7	3	

	MOST INTERCEPTIONS, Game			
	IVIU	31 INTERCEPTIONS, daille		
	<u>Player</u>	<u>Game</u>	<u>INTs</u>	
1t.	Eric Davis	vs. Dal. (1/15/95), NFC-CG	2	
	Ronnie Lott	vs. Min. (1/1/89), NFC-D	2	
	Riki Ellison	vs. Det. (12/31/83), NFC-D	2	
	Ronnie Lott	vs. NYG (1/3/82), NFC-D	2	
	Skip Vanderbundt	vs. Dal. (12/23/72), NFC-D	2	

LONGEST INTERCEPTION RETURN				
	<u>Player</u>	<u>Game</u>	Ret. Yds	
1.	Michael Carter	vs. Was. (1/12/91), NFC-D	61t	
2.	Ronnie Lott	vs. Min. (1/6/90), NFC-D	58t	
3.	Jeff Fuller	vs. Min. (1/9/88), NFC-D	48t	

	MOST INTERCEPTION RETURN YARDS, Career					
	Player Games Ret. Yds					
1.	Ronnie Lott	19	152			
2.	Tim McKyer	8	68			
3.	Chet Brooks	2	66			
4.	Michael Carter	12	61			
5.	Eric Davis	8	51			

	MOST INTERCEPTION RETURN YARDS, Game			
	<u>Player</u>	<u>Game</u>	Ret. Yds	
1.	Michael Carter	vs. Was. (1/12/91), NFC-D	61	
2.	Ronnie Lott	vs. Min. (1/6/90), NFC-D	58	
3.	Jeff Fuller	vs. Min. (1/9/88), NFC-D	48	
4.	Eric Davis	vs. Dal. (1/15/95), NFC-CG	44	
5t.	Dashon Goldson	vs. NO (1/14/12), NFC-D	41	
	Tim McKyer	vs. Min. (1/6/90), NFC-D	41	

MOST SACKS, Career (since 1982)			
	<u>Player</u>	<u>Sacks</u>	
1.	Charles Haley (12 games)	7.5	
2t.	Ahmad Brooks (8 games)	6.5	
	Dwaine Board (7 games)	6.5	
	Tim Harris (6 games)		
5.	Fred Dean (5 games)		

	MOST SACKS, Game (since 1982)	
	Player	Sacks
1.	Pierce Holt	3.0
	vs. Was. (1/9/93), NFC-D	
2t.	Ahmad Brooks	2.5
	at Car. (1/12/14), NFC-D	
	Ray McDonald	2.5
	vs. NYG (1/22/12), NFC-CG	
	Larry Roberts	2.5
	vs. Min. (1/1/89), NFC-D	



49ERS INDIVIDUAL PLAYOFF RECORDS - RETURNS

PUNT RETURNS

MOST PUNT RETURNS, Career				
	<u>Player</u>	<u>Games</u>	Ret	
1.	John Taylor	17	18	
2.	Dana McLemore	7	17	
3t.	Dexter Carter	8	10	
	Bruce Taylor	5	10	
5.	Kyle Williams	2	9	

MOST PUNT RETURNS, Game			
	<u>Player</u>	<u>Game</u>	Ret
1.	Kyle Williams	vs. NYG (1/22/12), NFC-CG	8
2.	Dana McLemore	vs. Mia. (1/20/85), SB	5
3.	Bruce Taylor	at Min. (12/27/70), NFC-D	5
4t.	John Taylor	at Chi. (1/8/89), NFC-CG	4
	Dana McLemore	vs. Chi. (1/6/85), NFC-CG	4

MOST PUNT RETURN YARDS, Career			
	<u>Player</u>	<u>Games</u>	<u>Yds</u>
1.	John Taylor	17	189
2.	Dana McLemore	7	156
3.	Dexter Carter	8	80
4.	Kyle Williams	2	76
5.	Ted Ginn Jr.	5	75

MOST PUNT RETURN YARDS, Game					
	<u>Player</u> <u>Game</u> <u>Yds</u>				
1.	Kyle Williams	vs. NYG (1/22/12), NFC-CG	70		
2t.	Dana McLemore	vs. Chi. (1/6/85), NFC-CG	69		
	Bruce Taylor	at Min. (12/27/70), NFC-D	69		
4.	John Taylor	vs. Cin. (1/22/89), SB	56		
5.	Dana McLemore	vs. Mia. (1/20/85), SB	51		

LONGEST PUNT RETURN, Game			
	<u>Player</u>	<u>Game</u>	<u>Yds</u>
1.	John Taylor	vs. Cin. (1/22/89), SB	45
2.	Ted Ginn Jr.	vs. Bal. (2/3/13), SB	32
3t.	Dexter Carter	vs. NYG (1/15/94), NFC-D	31
	John Taylor	vs. NYG (1/20/91), NFC-CG	31
5.	Dana McLemore	vs. Mia. (1/20/85), SB	28

	PUNT RETURN AVERAGE, Career				
	<u>Player</u>	<u>Games</u>	<u>Avg</u>		
1.	Ted Ginn Jr.	4	15.0		
2.	John Taylor	7	10.5		
3.	Richie James Jr.	3	9.8		
4.	Dana McLemore	7	9.2		
5.	Kyle Williams (min. 5 returns)	2	8.4		

PUNT RETURN AVERAGE, Game			
	<u>Player</u>	<u>Game</u>	<u>Avg</u>
1.	John Taylor	vs. Cin. (1/22/89), SB	18.7
2.	Dana McLemore	vs. Chi. (1/6/85), NFC-CG	17.3
3.	Bruce Taylor	at Min. (12/27/70), NFC-D	13.8
4.	John Taylor	vs. Den. (1/28/90), SB	12.7
5.	Dana McLemore	vs. Mia. (1/20/85), SB	10.2

⁻There has been no punt returned for a TD in franchise postseason history

KICKOFF RETURNS

MOST KICKOFF RETURNS, Career			
	<u>Player</u>	<u>Games</u>	Ret
1.	Dexter Carter	8	19
2.	LaMichael James	6	14
3.	Vinny Sutherland	3	13
4t.	R.W. McQuarters	2	9
	Vic Washington	3	9

	MOST KICKOFF RETURNS, Game			
	<u>Player</u>	<u>Game</u>	Ret	
1.	R.W. McQuarters	vs. GB (1/3/99), NFC-WC	6	
2t.	Vinny Sutherland	vs. NYG (1/5/03), NFC-WC	5	
	Vinny Sutherland	at GB (1/13/02), NFC-WC	5	
	Dana McLemore	at Was. (1/8/84), NFC-CG	5	
5t.	6 times		4	

MOST KICKOFF RETURN YARDS, Career			
	<u>Player</u>	<u>Games</u>	Yds
1.	Dexter Carter	8	341
2.	LaMichael James	5	332
3.	Vinny Sutherland	3	282
4.	Vic Washington	3	250
5.	R.W. McQuarters	2	185

MOST KICKOFF RETURNS YARDS, Game			
	<u>Player</u>	<u>Game</u>	<u>Yds</u>
1.	Vic Washington	vs. Dal. (12/23/72), NFC-D	136
2.	R.W. McQuarters	vs. GB (1/3/99), NFC-WC	128
3.	Chuck Levy	vs. GB (1/11/98), NFC-CG	127
4.	Vinny Sutherland	at GB (1/13/02), NFC-WC	99
5.	Dana McLemore	at Was. (1/8/84), NFC-CG	98

LONGEST KICKOFF RETURN, Game						
	<u>Player</u> <u>Game</u> <u>Yds</u>					
1.	Vic Washington	vs. Dal. (12/23/72), NFC-D	97t*			
	Chuck Levy	vs. GB (1/11/98), NFC-CG	95t*			
3.	Marc Logan	vs. Dal. (1/17/93), NFC-CG	50			
4.	Kyle Williams	vs. NYG (1/22/12), NFC-CG	40			
5.	LaMichael James	at GB (1/5/14), NFC-WC	37			

^{*}Only kickoffs returned for TDs in franchise postseason history

KICKOFF RETURN AVERAGE, Career					
	<u>Player</u> <u>Games</u> <u>Avg</u>				
1.	Chuck Levy	4	31.0		
2.	Vic Washington	3	27.8		
3.	Terrence Flagler	5	25.2		
4.	LaMichael James	6	23.7		
5.	Amos Lawrence (min. 5 returns)	3	23.6		

KICKOFF RETURN AVERAGE, Game			
	<u>Player</u>	<u>Game</u>	Avg
1.	Vic Washington	vs. Dal. (12/23/72), NFC-D	45.3
2.	Chuck Levy	vs. GB (1/11/98), NFC-CG	42.3
3t.	Amos Lawrence	vs. NYG (1/3/82), NFC-D	29.3
	Vinny Sutherland	vs. TB (1/12/03), NFC-D	29.3
5.	Kyle Williams	vs. NYG (1/22/12), NFC-CG	28.3



49ERS INDIVIDUAL PLAYOFF RECORDS - PUNTING

	MOST PUNTING YARDS, Career			
	<u>Player</u>	<u>Games</u>	<u>Yds</u>	
1.	Andy Lee	8	1,667	
2.	Max Runager	6	1,298	
3.	Barry Helton	8	1,288	
4.	Tommy Thompson	5	1,093	
5.	Steve Spurrier	4	1,041	

	HIGHEST PUNTING AVERAGE, Career			
	<u>Player</u>	<u>Games</u>	Avg	
1.	Andy Lee	8	46.3	
2.	Jim Miller	3	41.5	
3.	Klaus Wilmsmeyer	7	41.2	
4.	Max Runager	6	39.3	
5.	Tommy Thompson (min. 10 punts)	5	37.7	

	HIGHEST PUNTING AVERAGE, Game			
	<u>Player</u>	<u>Game</u>	<u>Avg</u>	
1.	Andy Lee	vs. NO (1/14/12), NFC-D	49.5	
2.	Reggie Roby	at Atl. (1/9/99), NFC-D	47.3	
3.	Mitch Wishnowsky	vs. Min. (1/11/20), NFC-D	46.5	
4.	Jim Miller	vs. Cin. (1/24/82), SB	46.3	
5t.	Andy Lee	vs. NYG (1/22/12), NFC-CG	45.5	
	Klaus Wilmsmeyer (min. 4 punts)	at Dal. (1/23/94), NFC-CG	45.5	

	HIGHEST NET AVERAGE, Game			
	<u>Player</u>	<u>Game</u>	Avg	
1.	Klaus Wilmsmeyer	at Dal. (1/23/94), NFC-CG	44.0	
2.	Andy Lee	vs. NO (1/14/12), NFC-D	43.4	
3.	Mitch Wishnowsky	vs. Min. (1/11/20), NFC-D	41.5	
4.	Tommy Thompson	vs. GB (1/6/96), NFC-D	40.6	
5.	Andy Lee	vs. NYG (1/22/12), NFC-CG	40.0	
	(min. 4 punts)			

	<u>Player</u>	<u>Long</u>
1.	Andy Lee	63
	vs. NO (1/14/12), NFC-D	
2.	Andy Lee	62
	at Atl. (1/20/13), NFC-CG	
3t.	Andy Lee	59
	vs. NYG (1/22/12), NFC–CG	
	Steve Spurrier	59
	at Min. (12/27/70), NFC-D	
	Steve Spurrier	59
	vs. Dal. (1/3/71), NFC–CG	

	Player	In20
1.	Andy Lee (8 games)	12
	Barry Helton (8 games)	
	Klaus Wilmsmeyer (7 games)	
4.	Max Runager (6 games)	
	Mitch Wishnowsky (3 games)	
	Reggie Roby (2 games)	

	<u>Player</u>	<u>Punts</u>
1.	Andy Lee (8 games)	36
2.	Barry Helton (8 games)	35
3.	Max Runager (6 games)	33
4t.	Tommy Thompson (5 games)	29
	Steve Spurrier (4 games)	

	MOST PUNTS, Game	
	<u>Player</u>	<u>Punts</u>
1t.	Andy Lee	10
	vs. NYG (1/22/12), NFC-CG	
	Max Runager	10
	at NYG (1/4/87), NFC-D	
	Steve Spurrier	10
	vs. Was. (12/26/71), NFC-D	
4t.	Andy Lee	8
	vs. NO (1/14/12), NFC-D	
	Steve Spurrier	8
	at Min. (12/27/70), NFC–D	



49ERS TEAM PLAYOFF RECORDS

SCORING

Most Points, Game

- 55 vs. Den. (1/28/90), SB
- 49 vs. SD (1/29/95), SB
- 45 vs. GB (1/12/13), NFC-D

Most Points, Both Teams, Game

- 77 vs. NYG (1/5/03), NFC-WC
- 76 vs. GB (1/12/13), NFC-D
- 75 vs. SD (1/29/95), SB

Fewest Points, Both Teams, Game

- 14 vs. Phi. (12/29/96), NFC-WC, SF 14, Phi. 0
- 17 at Dal. (1/2/72), NFC-CG, Dal. 14, SF 3

Largest Margin of Victory, Game

45 vs. Den. (1/28/90), SB, SF 55, Den. 10

TOUCHDOWNS

Most Touchdowns, Game

- 8 vs. Den. (1/28/90), SB
- 7 vs. SD (1/29/95), SB

Most Touchdowns, Both Teams, Game

- 10 vs. NYG (1/5/03), NFC-WC, 49ers 5, NYG 5
- 10 vs. SD (1/29/95), SB, 49ers 7, SD 3
- 10 vs. GB (1/12/13), NFC-D, 49ers 6, GB 4

Fewest Touchdowns, Both Teams, Game

1 vs. NYG (1/20/91), NFC-CG, Giants 0, 49ers 1

FIELD GOALS

Most Field Goals, Game

4 vs. Cin. (1/24/82), SB

Most Field Goals Attempted, Game

4 (3 times) last vs. LAN (1/14/90), NFC-CG

FIRST DOWNS

Most First Downs, Game

- 31 vs. Mia. (1/20/85), SB
- 31 vs. Min. (1/3/98), NFC-D
- 29 vs. GB (1/12/13), NFC-D
- 29 vs. LA Rams (1/14/90), NFC-CG

Fewest First Downs, Game

- 9 at NYG (1/4/87), NFC-D
- 9 at Dal. (1/2/72), NFC-CG
- 11 vs. Was. (12/26/71), NFC-D

Most First Downs, Rushing, Game

- 16 vs. Mia. (1/20/85), SB
- 15 vs. GB (1/12/13), NFC-D
- 15 vs. Min. (1/3/98), NFC-D

Fewest First Downs, Rushing, Game

1 (3 times) last at TB (1/12/03), NFC-D

Most First Downs, Passing, Game

- 17 vs. SD (1/29/95), SB
- 17 vs. Dal. (1/10/82), NFC-CG

Fewest First Downs, Passing, Game

3 vs. GB (1/19/20), NFC-CG

TOTAL NET YARDS

Most Net Yards Gained, Game

- 579 vs. GB (1/12/13), NFC-D
- 537 vs. Mia. (1/20/85), SB
- 468 vs. Bal. (2/3/13), SB

Fewest Net Yards Gained, Game

- 184 vs. NYG (1/4/87), NFC-D
- 196 at GB (1/4/97), NFC-D
- 228 at TB (1/12/03), NFC-D

Net Yards, Combined

- 931 vs. GB (1/12/13), NFC-D
- 892 vs. NYG (1/5/03), NFC-WC
- 879 vs. NO (1/14/12), NFC-D
- 851 vs. Mia. (1/20/85), SB

RUSHING

Most Attempts, Game

- 47 vs. Min. (1/11/20), NFC-D
- 45 vs. LA Rams (1/14/90), NFC-CG
- 44 vs. Den. (1/28/90), SB

Fewest Attempts, Game

- 11 vs. NYG (1/20/91), NFC-CG
- 13 at TB (1/12/03), NFC-D

Most Rushing Yards, Game

- 323 vs. GB (1/12/13), NFC-D
- 285 vs. GB (1/19/20), NFC-CG
- 211 vs. Mia. (1/20/85), SB

Fewest Rushing Yards, Game

- 29 at NYG (1/4/87), NFC-D
- 33 vs. GB (1/11/98), NFC-CG
- 39 vs. NYG (1/20/91), NFC-CG

Most Rushing Touchdowns, Game

- 6 vs. NYG (1/15/94), NFC-D
- 5 vs. Chi. (1/7/95), NFC-D

PASSING

Most Attempts, Game

- 65 vs. GB (1/6/96), NFC-D
- 48 at NYG (12/28/85), NFC-WC
- 48 at Was. (1/8/84), NFC-CG

Fewest Attempts, Game

- 8 vs. GB (1/19/20), NFC-CG
- 19 vs. Min. (1/11/20), NFC-D
- 19 vs. Was. (12/26/71), NFC-D

Most Completions, Game

- 32 vs. GB (1/6/96), NFC-D
- 28 vs. NYG (1/5/03), NFC–WC

Fewest Completions, Game

- 6 vs. GB (1/19/20), NFC-CG
- 10 vs. Was. (12/26/71), NFC-D
- 11 vs. Min. (1/11/20), NFC-D

Most Yards Gained, Game

- 357 vs. Cin. (1/22/89), SB
- 356 vs. NYG (1/5/03), NFC-WC
- 347 at Was. (1/8/84), NFC-CG

Fewest Yards Gained, Game

- 77 vs. GB (1/19/20), NFC-CG
- 131 vs. Min. (1/11/20), NFC-D
- 133 at GB (1/4/97), NFC-D

Most Touchdowns, Game

- 6 vs. SD (1/29/95), SB
- 5 vs. Den. (1/28/90), SB
- 4 vs. Min. (1/6/90), NFC-D

INTERCEPTIONS

Most Interceptions, Game

- 5 vs. Det. (12/31/83), NFC-D
- 4 vs. Min. (1/6/90), NFC-D

PUNTING

Most Punts, Game

- 10 vs. NYG (1/22/12), NFC-CG
- 10 at NYG (1/4/87), NFC-D
- 10 vs. Was. (12/26/71), NFC–D

Fewest Punts, Game

- 1 vs. Dal. (1/17/93), NFC-CG
- 2 (6 times) last at KC (2/2/20), SB

Highest Punting Average, Game (4+ punts)

- 49.5 vs. NO (1/14/12), NFC-D
- 47.3 at Atl. (1/9/99), NFC-D

Lowest Punting Average, Game (4+ punts)

30.8 vs. Min. (1/6/90), NFC-D

PENALTIES

Most Penalties. Game

- 14 vs. NYG (1/3/82), NFC-D
- 11 vs. NYG (1/4/87), NFC-D

Fewest Penalties, Game

- 0 at Chi. (1/8/89), NFC-CG
- 1 at Dal. (1/2/72), NFC-CG

Most Yards Penalized, Game

- 145 vs. NYG (1/3/82), NFC-D
- 106 vs. Dal. (1/10/82), NFC-CG
- 86 vs. GB (1/12/13), NFC-D

Fewest Yards Penalized, Game

- 0 vs. Chi. (1/8/89), NFC-CG
- 10 (3 times) last vs. GB (1/19/20), NFC-C

FUMBLES

Most Fumbles, Game

6 vs. Det. (12/22/57), NFLP

Most Fumbles Lost, Game

3 (3 times) last vs. Was. (1/9/93), NFC–D

Most Fumbles Committed by Opp., Game

5 vs. GB (1/4/97). NFC–D

Most Fumbles Lost by Opponent, Game

- 3 vs. NO (1/14/12), NFC-D
- 3 vs. Dal. (12/23/72), NFC-D
- 3 vs. Det. (12/22/57), NFLP

TURNOVERS

Most Turnovers, Game

6 vs. Dal. (1/10/82), NFC–CG

KICK RETURNS

Most Kickoff Returns, Game

- 8 vs. Min. (1/9/88), NFC–D
- 7 vs. NYG (1/5/03), NFC–WC

7 at NYG (1/4/87), NFC-D

- Most Kickoff Return Yards, Game
- 162 at TB (1/12/03), NFC-D 146 at Dal. (12/23/72), NFC-D

Most Kickoff Returns Allowed, Game

9 vs. Den. (1/28/90), SB

8 vs. SD (1/29/95), SB

- Most Kickoff Return Yards Allowed, Game
- 242 vs. SD (1/29/95), SB 206 vs. Bal. (2/3/13), SB

Punt Returns, Game

8 vs. NYG (1/22/12), NFC–CG

Punt Return Yards. Game

- 70 vs. NYG (1/22/12), NFC-CG
- 69 vs. Chi. (1/6/85), NFC-CG

69 at Min. (12/27/70), NFC-D

Punt Returns Allowed, Game 7 at NYG (1/4/87), NFC-D

Punt Return Yards Allowed, Game 117 at GB (1/4/97), NFC-D

SACKS Most Sacks Made, Game

- 9 vs. Chi. (1/6/85), NFC–CG
- 6 (5 times) last vs. Min. (1/11/20), NFC–D

Most Sacks Allowed, Game

4 (8 times) last: vs. NO (1/14/12), NFC-D

NFC-WC: NFC Wild Card; NFC-D: NFC Divisional

Playoff; NFC-CG: NFC Championship; NFLP – NFL Playoff Game; SB: Super Bowl

* denotes NFL playoff record



49ERS POSTSEASON GAME SUMMARIES

1957

Lions 31, 49ers 27 Western Conference Championship December 22 at Kezar Stadium (San Francisco, CA)

San Francisco made its first playoff appearance as an NFL team a memorable one, but came up a bit short against the Detroit Lions at venerable Kezar Stadium. QB Y.A. Tittle completed 18–of–31 passes for 248 yards and three touchdowns for the 49ers. Tittle connected with HB R.C. Owens on a 34–yard scoring toss to record the first ever postseason touchdown for San Francisco. He also had touchdown connections with RB Hugh McElhenny and WR Billy Wilson. McElhenny caught six passes for a game—high 96 yards and rushed for 82 yards on 14 carries.

Lions	0	7	14	10	_	31
49ers	14	10	3	0	_	27

49ers— Owens 34 pass from Tittle (Soltau kick)

49ers— McElhenny 47 pass from Tittle (Soltau kick)

Lions— Junker 4 pass from Rote (Martin kick)

49ers— Wilson 12 pass from Tittle (Soltau kick)

49ers— Soltau 25 FG

49ers-Soltau 10 FG

Lions—Tracy 2 run (Martin kick)

Lions-Tracy 58 run (Martin kick)

Lions-Gedman 3 run (Martin kick)

Lions-Martin 14 FG

1970

49ers 17, Vikings 14 NFC Divisional Playoff December 27 at Metropolitan Stadium (Bloomington, MN)

QB John Brodie scored on a one–yard run with just under two minutes remaining to provide the difference as the 49ers claimed a 17–14 decision over Minnesota at a frigid Metropolitan Stadium. San Francisco was trailing 7–0 in the first quarter when Brodie connected with WR Dick Witcher on a 24–yard scoring toss. Brodie completed 16–of–32 passes for 201 yards and one touchdown.

49ers	7	3	0	7	-	17
Vikings	7	0	0	7	_	14

Vikings— Krause 22 fumble recovery (Cox kick)

49ers—Witcher 24 pass from Brodie (Gossett kick)

49ers— Gossett 40 FG

49ers—Brodie 1 run (Gossett kick)

Vikings— Washington 24 pass from Cuozzo (Cox kick)

Cowboys 17, 49ers 10 NFC Championship January 3 at Kezar Stadium (San Francisco, CA)

QB John Brodie passed for 262 yards and one touchdown, but it wasn't enough as the Cowboys advanced to Super Bowl V with a 17–10 win over the 49ers at Kezar Stadium. RB Duane Thomas rushed for 143 yards and scored on a 13–yard run in the third quarter to put Dallas ahead 10–3. Later in the quarter QB Craig Morton connected with RB Walt Garrison on a five–yard toss to put the Cowboys up 17–3. San Francisco would add to its final score on its next possession with a 26–yard Brodie–to–WR Dick Witcher touchdown, capping an eight–play, 73–yard drive.

Cowboys	0	3	14	0	-	17
49ers	3	0	7	0	_	10

49ers-Gossett 16 FG

Cowboys- Clark 21 FG

Cowboys— Thomas 13 run (Clark kick)

Cowboys— Garrison 5 pass from Morton (Clark kick)

49ers— Witcher 26 pass from Brodie (Gossett kick)

1971

49ers 24, Washington 20 NFC Divisional Playoff December 26 at Candlestick Park (San Francisco, CA)

QB John Brodie completed 10-of-19 passes for 176 yards and two touchdowns as San Francisco advanced to the NFC Championship Game with a 24-20 win over Washington at a wet and windy Candlestick Park. Brodie hit WR Gene Washington on a 78-yard play for his first touchdown of the game that helped tie the score at 10-10. On the next 49ers possession Brodie connected with WR Bob Windsor on a two-yard toss into the corner of the end zone that led to a 17-10 lead. The 49ers would insure the victory when DT Bob Hoskins pounced on an errant snap from center and recovered it for a touchdown with just under three minutes remaining in the game. LB Frank Nunley led the defensive effort with 11 tackles and a blocked field goal.

Washington	7	3	3	7	_	20
49ers	0	3	14	7	_	24

Washington— Smith 5 pass from Kilmer (Knight kick) 49ers— Gossett 23 FG

Washington— Knight 40 FG

49ers—Washington 78 pass from Brodie (Gossett kick)

49ers— Windsor 2 pass from Brodie (Gossett kick)

Washington-Knight 36 FG

49ers— Hoskins rec. fumble in end zone (Gossett kick)
Washington— Brown 16 pass from Kilmer (Knight kick)

Cowboys 14, 49ers 3 NFC Championship January 2 at Texas Stadium (Irving, TX)

San Francisco and Dallas combined for just 483 yards of total offense in a low-scoring affair at Texas Stadium. The Cowboys received rushing touchdowns from RB Calvin Hill and RB Duane Thomas as they posted a 14–3 win and earned a bid to Super Bowl VI. San Francisco was paced offensively by RB Vic Washington with 86 yards of total offense. QB John Brodie completed 14–of–30 passes for 184 yards, but was intercepted three times. DE Cedrick Hardman had a big game with 12 tackles, including two sacks. DE Tommy Hart and LB Frank Nunley had 11 tackles each.

49ers 0 0 3 0 - 3 **Cowboys** 0 7 0 7 - 14

Cowboys- Hill 1 run (Clark kick)

49ers-Gossett 28 FG

Cowboys-D. Thomas 2 run (Clark kick)

1972

Cowboys 30, 49ers 28 NFC Divisional Playoff December 23 at Candlestick Park (San Francisco, CA)

QB Roger Staubach came off the bench to rally the Dallas Cowboys with two touchdown passes in the closing minutes of regulation to post a 30–28 come—from—behind win over the 49ers. Staubach connected with WR Billy Parks on a 20–yard touchdown with 1:30 remaining in the game. On the ensuing onside kick the Cowboys recovered and three plays later Staubach connected with WR Ron Sellers for the game winner. The outcome overshadowed several sparkling individual efforts for the 49ers. RB Vic Washington set a club record with his 97–yard touchdown return on the opening kickoff. RB Larry Schreiber also established a then club record by scoring three rushing touchdowns. LB Ed Beard led the Niners defense with 10 tackles while DE Cedrick Hardman added three sacks.

Cowboys 3 10 0 17 - 30 **49ers** 7 14 7 0 - 28

49ers— Washington 97 kickoff return (Gossett kick)

Cowboys-Fritsch 37 FG

49ers— Schreiber 1 run (Gossett kick)

49ers— Schrieber 1 run (Gossett kick)

Cowboys— Fritsch 45 FG

Cowboys— Alworth 28 pass from Morton (Fritsch

49ers— Schreiber 1 run (Gossett kick)

Cowboys-Fritsch 27 FG

Cowboys— Parks 20 pass from Staubach (Fritsch kick)

Cowboys- Sellers 10 pass from Staubach (Fritsch kick)



 $\times \times \times \times \times$

1981

49ers 38, Giants 24 NFC Divisional Playoff January 3 at Candlestick Park (San Francisco, CA)

San Francisco returned to the playoffs for the first time since 1972 and posted its first postseason win since 1971 with a 38–24 triumph over the visiting New York Giants. Aiding the 49ers cause was CB Ronnie Lott, who intercepted two passes, including one he returned 20 yards for a touchdown, and recorded five tackles. Offensively, the Niners were paced by QB Joe Montana, who completed 20–of–31 passes for 304 yards and two touchdowns. Montana hit TE Charle Young on an eight–yard toss in the first quarter and connected with WR Freddie Solomon on a 58–yard strike in the second. Solomon finished the day with six receptions for 107 yards. He was joined by WR Dwight Clark who had five receptions for 104 yards.

Giants 7 3 7 7 – 24 **49ers** 7 17 0 14 – 38

49ers—Young 8 pass from Montana (Wersching kick)

Giants— Gray 72 pass from Brunner (Danelo kick)

49ers— Wersching 22 FG

49ers— Solomon 58 pass from Montana (Wersching kick)

49ers—Patton 25 run (Wersching kick)

Giants-Danelo 48 FG

Giants— Perkins 59 pass from Brunnner (Danelo kick)

49ers—Ring 3 run (Wersching kick)

49ers— Lott 20 interception (Wersching kick)

Giants—Perkins 17 pass from Brunner (Danelo kick)

49ers 28, Cowboys 27 NFC Championship January 10 at Candlestick Park (San Francisco, CA)

In the most memorable playoff game to date, the 49ers and Cowboys staged an epic battle. In what was a fitting end for some and a heartbreaking one for others, it was the 49ers who came out on top 28–27. QB Joe Montana capped a brilliant day with a six–yard touchdown pass to WR Dwight Clark late in the fourth quarter to overcome a six–point deficit. "The Catch," as it would come to be known, capped a 13–play, 89–yard drive that took over four minutes off the clock. Montana finished the day with 286 yards on 22–of–35 passing and three touchdowns. Clark posted eight receptions for 120 yards and two touchdowns.

Cowboys 10 7 0 10 – 27 **49ers** 7 7 7 7 – 28

49ers— Solomon 8 pass from Montana (Wersching kick)

Cowboys— Septien 44 FG

Cowboys— Hill 26 pass from White (Septien kick)

49ers— Clark 20 pass from Montana (Wersching kick)

Cowboys— Dorsett 5 run (Septien kick)

49ers— Davis 2 run (Wersching kick)

Cowboys-Septien 22 FG

Cowboys— Cosbie 21 pass from White (Septien kick) 49ers— Clark 6 pass from Montana (Wersching kick)



49ers 26, Bengals 21 Super Bowl XVI January 24 at Silverdome (Pontiac, MI)

QB Joe Montana accounted for two first half touchdowns and K Ray Wersching added two field goals as San Francisco built a 20-0 lead at the half and held on for a 26-21 victory over the Bengals for its first Super Bowl Championship, Montana scored on a one-vard run in the first guarter and in the second he led the team on a 12-play, 92-yard drive that resulted in an 11-yard scoring toss to FB Earl Cooper. For the game, Montana completed 14-of-22 passes for 157 yards. Wersching also had an impressive outing. The veteran kicker connected on all four field goal attempts in the game. hitting from 22, 26, 40 and 23 yards. The 49ers defense kept the potent Bengals attack in check for much of the game. Cincinnati QB Ken Anderson warmed up in the second half with three touchdowns, two of them on pass plays to TE Dan Ross, but two fourth quarter field goals by Wersching put the game out of reach, LB Jack Reynolds keyed the 49ers defense with seven tackles and one sack. LB Bob Leopold also recorded seven tackles and NT Archie Reese added six stops.

49ers 7 13 0 6 – 26 **Bengals** 0 0 7 14 – 21

49ers- Montana 1 run (Wersching kick)

49ers— Cooper 11 pass from Montana (Wersching kick)

49ers— Wersching 22 FG

49ers— Wersching 26 FG

Bengals—Anderson 5 run (Breech kick)

Bengals— Ross 4 pass from Anderson (Breech kick)

49ers— Wersching 40 FG

49ers— Wersching 23 FG

Bengals— Ross 3 pass from Anderson (Breech kick)

1983

49ers 24, Lions 23 NFC Divisional Playoff December 31 at Candlestick Park (San Francisco, CA)

WR Freddie Solomon caught a 14—yard touchdown pass from QB Joe Montana with two minutes remaining to give San Francisco a 24—23 win over the visiting Detroit Lions and earn a berth in the NFC Championship Game. San Francisco's defense kept the team alive on several occasions, intercepting Detroit QB Gary Danielson five times. LB Riki Ellison had two interceptions while LB Keena Turner, S Dwight Hicks and CB Ronnie Lott had one apiece. RB Wendell Tyler and RB Roger Craig each scored a touchdown for San Francisco. Tyler rushed for 74 yards on 17 carries and also caught two passes for 15 yards. Craig led the Niners in receiving with seven receptions for 61 yards.

Lions 3 6 0 14 - 23 **49ers** 7 7 3 7 - 24

Lions— Murray 37 FG

49ers— Craig 1 run (Wersching kick)

49ers—Tyler 2 run (Wersching kick)

Lions— Murray 21 FG

Lions— Murray 54 FG

49ers— Wersching 19 FG

Lions— Sims 11 run (Murray kick) Lions— Sims 3 run (Murray kick)

49ers— Solomon 14 pass from Montana (Wersching kick)

Washington 24, 49ers 21 NFC Championship January 8 at RFK Stadium (Washington, DC)

Mark Moseley connected on a 25-yard field goal with 40 seconds remaining to hand San Francisco a heartbreaking 24-21 defeat in the NFC Championship Game at RFK Stadium. The defeat was especially hard to swallow after the 49ers fought back from a 21-0 deficit with 21 fourth-quarter points. QB Joe Montana hit WR Mike Wilson on a five-yard scoring strike 30 seconds into the fourth, snapping the shutout, On the next 49ers possession. Montana hit WR Freddie Solomon on a 76-yard bomb to pull within seven at 21-14. Washington went three-and-out on their next possession, which led to another Montana-to-Wilson touchdown and a tie ballgame. Unfortunately for the 49ers. Washington would launch a six-minute drive that led to the Moselev field goal and the end of the season. Montana finished the game with his typically excellent numbers: 27-of-48 for 347 yards and three touchdowns. Solomon caught eight passes for 106 yards and one touchdown. DT Pete Kugler led the defensive charge with 10 tackles. He was joined by S Carlton Williamson with eight tackles and LBs Riki Ellison and Keena Turner had six stops each.

49ers 0 0 0 21 - 21 **Washington** 0 7 14 3 - 24

Washington— Riggins 4 run (Moseley kick) Washington— Riggins 1 run (Moseley kick)

Washington— Brown 70 pass from Theismann (Moseley kick)

49ers— Wilson 5 pass from Montana (Wersching kick)

49ers— Solomon 76 pass from Montana (Wersching kick) 49ers— Wilson 12 pass from Montana (Wersching kick)

Washington-Moseley 25 FG



$\times \times \times \times \times$

1984

49ers 21, Giants 10 NFC Divisional Playoff December 29 at Candlestick Park (San Francisco, CA)

QB Joe Montana rushed for 63 yards, passed for 309 yards and the 49ers earned a date in the NFC Championship Game with a 21-10 win over the New York Giants. San Francisco drew first blood when Montana hooked up with his favorite target, WR Dwight Clark, on a 21-yard scoring toss just three minutes into the first quarter. Clark would finish the day with 112 yards on nine receptions. On the Giants next possession, it was S Ronnie Lott who intercepted a QB Phil Simms pass and returned it 38 yards to the New York 12-yard line. Two plays later, Montana hit TE Russ Francis on a nine-yard strike to extend the lead to 14-0. New York would pull within three following LB Harry Carson's interception and touchdown return off a tipped Montana pass seven minutes into the second guarter. Three minutes later, the 49ers answered when Montana hit WR Freddie Solomon on a 29-yard scoring completion to put San Francisco up 21-10. DE Fred Dean recorded seven tackles and two sacks for the inspired 49ers defense. LB Jack Reynolds added five tackles.

Giants 0 10 0 0 - 10 **49ers** 14 7 0 0 - 21

49ers— Clark 21 pass from Montana (Wersching kick) 49ers— Francis 9 pass from Montana (Wersching kick)

Giants- Haji-Sheikh 46 FG

Giants— Carson 14 interception return (Haji–Sheikh kick) 49ers— Solomon 29 pass from Montana (Wersching kick)

> 49ers 23, Bears 0 NFC Championship January 6 at Candlestick Park (San Francisco, CA)

San Francisco advanced to Super Bowl XIX with a 23–0 win over the visiting Chicago Bears. The story of the day was the 49ers defense that recorded nine sacks and held the Bears to 186 yards of total offense. Leading the charge for the defense were DE Gary Johnson and DT Michael Carter. Neither Johnson nor Carter were starters in the game, yet they led the squad with two sacks and six tackles each. LB Riki Ellison recorded a team—high eight tackles. Offensively, San Francisco was led by QB Joe Montana and RB Wendell Tyler. Montana threw for 233 yards and one touchdown, a 10–yard toss to WR Freddie Solomon in the fourth quarter. Tyler had 68 yards on 10 carries and scored on a nine—yard jaunt early in the third quarter.

Bears 0 0 0 0 - 0 **49ers** 3 3 7 10 - 23

49ers- Wersching 21 FG

49ers— Wersching 22 FG

49ers—Tyler 9 run (Wersching kick)

49ers— Solomon 10 pass from Montana (Wersching kick)

49ers- Wersching 34 FG

49ers 38, Dolphins 16 Super Bowl XIX January 20 at Stanford Stadium (Palo Alto, CA)

QB Joe Montana passed for 331 yards and accounted for four touchdowns to lead San Francisco to a 38-16 win over the Miami Dolphins. For his efforts, Montana was named Super Bowl MVP for the second time in his career. The game was played at nearby Stanford Stadium in Palo Alto in front of 84,059 fans. Montana's first touchdown of the day came on a 33-yard strike to RB Carl Monroe late in the first quarter. He followed that with an eight-yard scoring toss to RB Roger Craig in the second quarter. On the next 49ers possession, Montana added his third score of the day, this time taking it in himself on a six-yard run. His fourth and final score came on a 16-yard pass to Craig midway through the third quarter. Craig also had an impressive day totaling 135 yards of total offense and added two scores. San Francisco rolled up an impressive 537 yards of total offense in the game, including 211 rushing yards. S Carlton Williamson and CB Eric Wright each intercepted a QB Dan Marino pass. LB Keena Turner led the team with six tackles.

 Dolphins
 10
 6
 0
 0
 16

 49ers
 7
 21
 10
 0
 38

Dolphins-von Schamann 37 FG

49ers— Monroe 33 pass from Montana (Wersching kick) Dolphins— Johnson 2 pass from Marino (von Schamann kick)

49ers— Craig 8 pass from Montana (Wersching kick)

49ers— Montana 6 run (Wersching kick)

49ers— Craig 2 run (Wersching kick)

Dolphins-von Schamann 31 FG

Dolphins-von Schamann 30 FG

49ers-Wersching 27 FG

49ers— Craig 16 pass from Montana (Wersching kick)

1985

Giants 17, 49ers 3 NFC Wild Card December 28 at Giants Stadium (Meadowlands, NJ)

San Francisco posted more yards of total offense than the host Giants, yet it wasn't enough as New York rolled up a 17–3 win in the NFC Wild Card Game. QB Joe Montana completed 26–of–47 passes for 296 yards for the 49ers in the losing effort. WR Dwight Clark caught a postseason career—high eight passes for 120 yards. The Giants were led by RB Joe Morris who gained 141 yards on the ground and QB Phil Simms who passed for 181 yards and two touchdowns. Defensively, San Francisco was paced by LB Keena Turner with seven tackles and S Ronnie Lott, who added five stops.

49ers 0 3 0 0 - 3 **Giants** 3 7 7 0 - 17

Giants-Schubert 47 FG

Giants— Bavaro 18 pass from Simms (Schubert kick)

49ers—Wersching 21 FG

Giants— Hasselbeck 3 pass from Simms (Schubert kick)

1986

Giants 49, 49ers 3 NFC Divisional Playoff January 4 at Giants Stadium (Meadowlands, NJ)

QB Phil Simms threw four touchdown passes and RB Joe Morris rushed for 159 yards as the New York Giants defeated San Francisco for the second consecutive season in a playoff game at Giants Stadium. San Francisco was held to 29 yards on the ground and 184 yards of total offense by a Giants defense led by LB Lawrence Taylor and LB Harry Carson. Carson posted nine tackles and Taylor returned an interception 34 yards for a touchdown. Simms threw four touchdown passes and Morris rushed for 159 yards and two scores to lead a potent New York offense.

49ers 3 0 0 0 - 3 **Giants** 7 21 21 0 - 49

Giants— Bavaro 24 pass from Simms (Allegre kick)

49ers- Wersching 26 FG

Giants -- Morris 45 run (Allegre kick)

Giants— Johnson 15 pass from Simms (Allegre kick)

Giants— Taylor 34 interception return (Allegre kick)

Giants— McConkey 28 pass from Simms (Allegre kick)

Giants— Mowat 29 pass from Simms (Allegre kick)

Giants— Morris 2 run (Allegre kick)

1987

Vikings 36, 49ers 24 NFC Divisional Playoff January 9 at Candlestick Park (San Francisco, CA)

Minnesota WR Anthony Carter and K Chuck Nelson each established NFL postseason records as the Vikings posted a 36–24 win over hometown San Francisco at Candlestick Park. Carter caught 10 passes from QB Wade Wilson for an NFL postseason record 227 yards. Carter broke the old record of 198 yards that was set by E Tom Fears of the Los Angeles Rams in 1950 against the Chicago Bears. Nelson set his record by kicking five field goals, breaking the old mark of four that was done eight times. San Francisco was led offensively by QB Steve Young, who spelled QB Joe Montana early in the second half. Young completed 12–of–17 passes for 158 yards and one touchdown. He also ran for a team—high 72 yards on six carries and had a five—yard touchdown run.

Vikings 3 17 10 6 - 36 **49ers** 3 0 14 7 - 24 Vikings— Nelson 21 FG

49ers— Wersching 43 FG

Vikings— Hilton 7 pass from Wilson (Nelson kick)

Vikings— Nelson 23 FG

Vikings— Rutland 45 interception return (Nelson kick) 49ers— Fuller 48 interception return (Wersching kick)

Vikings— Jones 5 pass from Wilson (Nelson kick)

49ers—Young 5 run (Wersching kick)

Vikinas-- Nelson 40 FG

Vikings--- Nelson 46 FG

49ers— Frank 16 pass from Young (Wersching kick)

Vikinas-- Nelson 23 FG

1988

49ers 34, Vikings 9 **NFC Divisional Playoff** January 1 at Candlestick Park (San Francisco, CA)

RB Roger Craig and WR Jerry Rice entered the NFL record books as the 49ers advanced to the NFC Championship Game with a convincing 34-9 win over the visiting Minnesota Vikings at Candlestick. Rice set a record, that he shares with five other players, with three touchdown receptions. He scored on receptions of two, four and 11 yards, all thrown by QB Joe Montana. Rice closed the day with five receptions for 61 yards. Craig entered the record book courtesy of his 80yard touchdown run in the fourth quarter. The run was the longest touchdown run and the longest run from scrimmage in team postseason history. Craig broke the old record established by RB Marcus Allen with his 74yard touchdown run against Washington in 1983. Craig finished the day with 135 yards on 21 carries and two touchdowns. The 49ers defense also posted a strong day, recording six sacks, two interceptions and one fumble recovery. S Ronnie Lott had a big day with four tackles, two interceptions and three passes defensed. DE Larry Roberts recorded two and a half sacks.

Vikings 3 0 0 9 49ers 0 13

Vikings— Nelson 47 FG

49ers—Rice 2 pass from Montana (Cofer kick)

49ers—Rice 4 pass from Montana (Cofer kick)

49ers— Rice 11 pass from Montana (Cofer kick)

Vikings— H. Jones 5 pass from Wilson (Nelson kick)

49ers— Craig 4 run (Cofer kick)

49ers—Craig 80 run (Cofer kick)

49ers 28, Bears 3 **NFC Championship January 8 at Soldier Field** (Chicago, IL)

Game time temperatures were in the teens and the wind chill was 26 below zero, but the San Francisco 49ers were hot, as they rolled to a 28-3 win over the Chicago Bears at Soldier Field, QB Joe Montana hit WR Jerry Rice on a 61-yard scoring toss in the first quarter and a 27-yard scoring toss in the second as the 49ers took a 14-3 lead into the half. In the third quarter, it was again the mastery of Montana, who connected



with TE John Frank on a five-yard touchdown pass to extend the lead to 21-3. FB Tom Rathman capped a solid day with a four-yard burst into the end zone with 8:07 remaining in the fourth guarter. Rathman finished with 36 vards rushing and caught five passes for 51 vards. The San Francisco defensive charge was led by LB Mike Walter, who posted a game-high 11 tackles and forced a fumble. S Jeff Fuller recorded nine tackles and intercepted a pass. Offensively, Rice finished with 11 receptions for 133 yards and two touchdowns while Montana completed 17-of-27 passes for 288 yards.

49ers Bears 3 N

49ers— Rice 61 pass from Montana (Cofer kick)

49ers— Rice 27 pass from Montana (Cofer kick)

Bears-Butler 25 FG

49ers— Frank 5 pass from Montana (Cofer kick)

49ers— Rathman 4 run (Cofer kick)

49ers 20, Bengals 16 **Super Bowl XXIII** January 22 at Joe Robbie Stadium (Miami, FL)

In what proved to be the most exciting Super Bowl game of the decade, it was the play of a collected veteran that delivered San Francisco its third NFL Championship, QB Joe Montana connected on 23-of-36 passes for 357 yards, but no completion would be more important than his last. The game opened at a stand still with neither team having any ability to move the ball offensively. San Francisco opened the scoring on a 41-yard field goal by K Mike Cofer late in the first guarter. The Bengals responded with K Jim Breech's 34-vard field goal and the teams headed to the half locked in a 3-3 tie. The third quarter began with the teams trading field goals before the Bengals broke the touchdown draught. Following a 49ers field goal, Cincinnati KR Stanford Jennings took the Cofer kickoff and returned it 93 yards for a touchdown. It didn't take long for San Francisco to respond. Montana hit WR Jerry Rice for a 31-yard completion and followed that with a swing pass that RB Roger Craig turned into a 40-yard gain. Two plays and 16 seconds later, Montana found Rice in the corner of the end zone for a 10-vard touchdown. An 11-play, 46-yard drive by the Bengals resulted in a 46-yard field goal by Breech, giving Cincinnati a 16-13 lead and leaving the 49ers just 3:20 on the clock. San Francisco received the kickoff and returned it to the 20, but a penalty moved the ball back to the eightvard line. What happened next is legendary. Montana connected on five consecutive passes to move the ball to the Bengals 35. A holding penalty moved the ball back 10 yards, but Montana responded with a 27-yard completion to Rice and another first down. A quick hit to Craig followed by a timeout left the Niners with second and two from the Bengals 10-vard line. Following the timeout. Montana hit WR John Taylor in the middle of the end zone for a touchdown and San Francisco had its third Super Bowl title of the decade.

Bengals 0 16 49ers 3 20 49ers- Cofer 41 FG

Bengals-Breech 34 FG

Bengals-Breech 43 FG

49ers- Cofer 32 FG

Bengals— Jennings 93 kickoff return (Breech kick)

49ers— Rice 14 pass from Montana (Cofer kick)

Bengals—Breech 40 FG

49ers— Taylor 10 pass from Montana (Cofer kick)

1989

49ers 41, Vikings 13 **NFC Divisional Playoff January 6 at Candlestick Park** (San Francisco, CA)

QB Joe Montana threw four touchdown passes and RB Roger Craig rushed for 118 yards as the 49ers advanced to the NFC Championship Game with a convincing 41-13 win over the visiting Minnesota Vikings at Candlestick Park The Vikings opened the scoring on a K Rich Karlis field goal nine minutes into the first quarter, but from that point on it was all San Francisco. The 49ers erupted for 28 consecutive points before halftime to put the game away early. Just 20 seconds after the Vikings initial score, Montana connected with WR Jerry Rice for the first of his four touchdown passes of the afternoon. The play started simply enough before, in true Rice fashion, he turned a seven-yard gain into a 72-yard touchdown. Following an interception by S Chet Brooks, Montana hit TE Brent Jones for an eight-yard touchdown pass and the rout was on. Montana would add touchdown passes to WR John Taylor and another to Rice before handing the game over to reserve QB Steve Young. On the day, Montana completed 17-of-24 passes for 241 yards. The 49ers defense would also contribute a score, courtesy of S Ronnie Lott, who intercepted a QB Tommy Kramer pass and returned it 58 yards for a touchdown.

n 3 **Vikings** 13 49ers

Vikings— Karlis 38 FG

49ers—Rice 72 pass from Montana (Cofer kick)

49ers— Jones 8 pass from Montana (Cofer kick)

49ers—Taylor 8 pass from Montana (kick failed)

49ers—Rice 13 pass from Montana (Cofer kick)

Vikings— Karlis 44 FG

49ers—Lott 58 interception return (Cofer kick)

49ers—Craig 4 run (Cofer kick)

Vikings— Fenney 3 run (Karlis kick)

49ers 30, Rams 3 **NFC Championship** January 14 at Candlestick Park (San Francisco, CA)

The 49ers defense intercepted QB Jim Everett three times and held the Los Angeles Rams to 156 yards of total offense as San Francisco earned its fourth trip to the Super Bowl of the decade with a 30-3 win at Candlestick Park in the NFC Championship Game. San Francisco QB Joe Montana was superb in his direction of the 49ers offense, completing 26-of-30 passes for

 \times \times \times \times

262 yards and two touchdowns. His first touchdown pass of the game came with 11:27 remaining in the second quarter when he hit TE Brent Jones on a 20-yard strike to give the 49ers a 7-3 lead. CB Tim McKver intercepted an Everett pass giving the 49ers possession at the Los Angeles 27-vard line. A fiveplay drive culminated in a one-yard touchdown run by RB Roger Craig. It wouldn't take long for San Francisco to strike again. Gaining possession with 3:10 remaining in the second, Montana calmly directed a 14-play, 97vard drive that ended with an 18-vard scoring toss to WR John Taylor, K Mike Cofer accounted for the final nine points on three field goals in the second half. Offensively, Montana was joined by Craig, who rushed for 94 yards on 24 carries. WR Jerry Rice caught six passes for 55 yards and FB Tom Rathman added 63 vards rushing and 48 vards receiving.

Rams 3 0 0 0 - 3 **49ers** 0 21 3 6 - 30

Rams-Lansford 23 FG

49ers— Jones 20 pass from Montana (Cofer kick)

49ers—Craig 1 run (Cofer kick)

49ers—Taylor 18 pass from Montana (Cofer kick)

49ers— Cofer 28 FG 49ers— Cofer 36 FG 49ers— Cofer 25 FG

> 49ers 55, Broncos 10 Super Bowl XXIV January 28 at Louisiana Superdome (New Orleans, LA)

WR Jerry Rice scored three touchdowns. FB Tom Rathman scored twice and QB Joe Montana earned his third Super Bowl MVP award as the San Francisco 49ers cruised to their fourth NFL Championship of the decade with a resounding 55-10 win over the Denver Broncos. The game was played before a crowd of 72.919 at the Louisiana Superdome in New Orleans. LA. Rice scored on touchdown catches of 20, 38 and 28 yards en route to a seven-reception, 148-yard outing. Rathman scored his two touchdowns on runs of one and three yards. The real story of the game was the play of Montana. He completed a sensational 22-of-29 passes for 297 vards and five touchdowns. He was masterful in his direction of the 49ers offense, leading the team on scoring drives of 66, 69 and 71 yards. The 49ers defense proved to be as devastating as the offense. San Francisco harassed Denver QB John Elway all game, intercepting him twice and sacking him on six occasions. DE Daniel Stubbs led the way with two sacks and was joined by four others who had one sack each. DE Kevin Fagan had six tackles and LB Matt Millen added five.

 49ers
 13
 14
 14
 14
 55

 Broncos
 3
 0
 7
 0
 10

 49ers
 Rice 20 pass from Montana (Cofer kick)

 Broncos
 Treadwell 42 FG

49ers— Jones 7 pass from Montana (kick failed)

49ers— Rathman 1 run (Cofer kick)

49ers—Rice 38 pass from Montana (Cofer kick)

49ers— Rice 28 pass from Montana (Cofer kick) 49ers— Taylor 35 pass from Montana (Cofer kick) Broncos— Elway 3 run (Treadwell kick)

49ers— Rathman 3 run (Cofer kick)

49ers— Craig 1 run (Cofer kick)

1990

49ers 28, Washington 10 NFC Divisional Playoff January 12 at Candlestick Park (San Francisco, CA)

QB Joe Montana completed 22-of-31 passes for 274 yards and two touchdowns as San Francisco advanced to the NFC Championship Game with a 28-10 win over visiting Washington. Washington opened the scoring on a 31-yard touchdown reception from QB Mark Rypien to WR Art Monk. The 49ers answered with a one-vard touchdown run by FB Tom Rathman that capped an eight-play, 74-yard drive to tie the score at 7-7. Washington added a 44-yard field goal by K Chip Lohmiller just before the end of the first quarter to take a 10-7 lead. That would be all of the scoring for Washington as the 49ers would reel off 21 consecutive points over the next three quarters. Montana hit WR Jerry Rice on a 10-yard strike to complete a 10-play drive, giving San Francisco its first lead of the game four minutes into the second quarter. Five minutes later, the 49ers would extend their lead to 21-10 thanks to an eight-yard touchdown pass from Montana to WR Mike Sherrard. It was the 49ers defense that would cap the scoring for the day. Following a scoreless third quarter, DT Michael Carter intercepted a Rypien pass that had been tipped by DE Charles Haley and returned it 61 yards for a touchdown. CB Don Griffin and DE Kevin Fagan had seven tackles each to lead the 49ers defense.

Washington 10 0 0 0 - 10 **49ers** 7 14 0 7 - 28

Washington— Monk 31 pass from Rypien (Lohmiller kick) 49ers— Rathman 1 run (Cofer kick)

Washington-Lohmiller 44 FG

49ers—Rice 10 pass from Montana (Cofer kick)

49ers— Sherrard 8 pass from Montana (Cofer kick)

49ers— Carter 61 interception return (Cofer kick)

Giants 15, 49ers 13 NFC Championship January 20 at Candlestick Park (San Francisco, CA)

Kickers and defense were the story of the day at Candlestick as the Giants used five field goals from K Matt Bahr and the Giants defense held San Francisco to 39 yards on the ground to defeat the 49ers 15–13. In the first two quarters, it was Bahr and 49ers K Mike Cofer who provided all the scoring. Bahr connected on a pair of field goals from 28 and 42 yards out. Cofer added field goals of 47 and 35 yards, and the teams entered the half in a 6-6 tie. San Francisco opened the scoring in the third quarter on a 61-yard touchdown

pass to WR John Taylor from QB Joe Montana to take a 13-6 lead. From that point on, it was all New York and Matt Bahr. Bahr kicked field goals of 46 and 38 yards to pull the Giants within one at 13-12 with 5:47 remaining. San Francisco took over at its own 20vard line, but five plays later DT Erik Howard forced a 49ers fumble and LB Lawrence Taylor recovered at the Giants 43-yard line with 2:36 remaining. A pair of QB Jeff Hostetler completions to TE Mark Bavaro and WR Stephen Baker had the Giants in field goal range at the 49ers 29-vard line with 1:10 remaining in the contest. Three plays later Bahr added his fifth field goal of the day, this one from 42 yards away, as time expired. Montana completed 18-of-26 passes for 190 yards and one touchdown. Taylor caught two passes for 75 yards, including the 61-yard touchdown. WR Jerry Rice added five catches for 54 yards. Defensively. San Francisco was led by LB Bill Romanowski's seven tackles. DT Jim Burt, DT Pierce Holt and DE Charles Haley added one sack each.

Giants 3 3 3 6 - 15 **49ers** 3 3 7 0 - 13

49ers- Cofer 47 FG

Giants— Bahr 28 FG

Giants— Bahr 42 FG

49ers— Cofer 35 FG

49ers— Taylor 61 pass from Montana (Cofer kick)

Giants— Bahr 46 FG Giants— Bahr 38 FG

Giants-Bahr 42 FG

1992

49ers 20, Washington 13 NFC Divisional Playoff January 9 at Candlestick Park (San Francisco, CA)

QB Steve Young threw for 227 yards, including two touchdown passes, and rushed for an additional 73 yards to lead San Francisco to a hard fought 20-13 win over visiting Washington at Candlestick Park. Young tossed a five-yard touchdown pass to WR John Taylor to open the scoring at the 11:48 mark of the first quarter. The teams traded field goals, and then Young hit TE Brent Jones on a 16-yard scoring strike and K Mike Cofer added the extra point to give San Francisco a 17-3 lead at halftime. Washington answered with 10 consecutive points on a K Chip Lohmiller field goal and a QB Mark Rypien one-yard touchdown plunge to cut the 49ers lead to 17-13. The locals responded with a 14-play, 59-yard drive that resulted in a 33-yard Cofer field goal with 2:22 remaining. The San Francisco defense did the rest, sacking Rypien four times on its final drive before forcing Washington to turn the ball over on downs. DT Pierce Holt had four tackles, including three sacks, to pace a determined Niners defense. CB Don Griffin posted a team-high six stops in the victory.

Washington 3 0 3 7 - 13 **49ers** 7 10 0 3 - 20



49ers— Tayor 5 pass from Young (Cofer kick)

Washington-Lohmiller 19 FG

49ers- Cofer 23 FG

49ers— Jones 16 pass from Young (Cofer kick)

Washington-Lohmiller 32 FG

Washington— Rypien 1 run (Lohmiller kick)

49ers- Cofer 33 FG

Cowboys 30, 49ers 20 NFC Championship January 17 at Candlestick Park (San Francisco, CA)

QB Troy Aikman completed 24-of-34 passes for 322 yards and two touchdowns as the Cowboys claimed a 30-20 win over the 49ers. The game was played before 64,920 fans at a rainy Candlestick Park. Dallas opened the scoring with a 20-yard field goal by K Lin Elliott. The 49ers answered with a one-yard run by QB Steve Young to take a 7-3 lead after the first quarter. Cowboy RB Emmitt Smith scored the first of his two touchdowns on a four-yard run at the 5:05 mark of the second quarter to put Dallas up 10-7. San Francisco tied the score three minutes later on a 28-yard field goal by K Mike Cofer. FB Daryl Johnston scored the first points of the second half on a three-yard run at the 10:45 mark of the third quarter to put the Cowboys ahead 17-10. Cofer added a field goal for the 49ers to make the score 17-13 heading into the fourth quarter. It was a battle between Aikman and Young in the fourth. Aikman hit Smith on a 16-yard scoring strike at the 12:25 mark, extending the Dallas lead to 24-13. Young answered back with a nine play, 93-yard drive resulting in a five-yard scoring toss to WR Jerry Rice to trim the Cowboys lead to 24-20. It didn't take long for Dallas to respond. On a first and 10 from their own 21, Aikman hit WR Alvin Harper on a crossing pattern that Harper turned into a 70-yard completion. Three plays later Aikman hit WR Kelvin Martin for a six-yard touchdown to secure the win. Rice had an outstanding day receiving, finishing with eight catches for 123 vards and one touchdown. Young completed 25-of-35 passes for 313 yards and one touchdown. CB Eric Davis had six tackles to lead the 49ers defense. DT Ted Washington and DE Kevin Fagan had two sacks each.

30 Cowboys 20 49ers

Cowboys- Elliott 20 FG

49ers—Young 1 run (Cofer kick)

Cowboys—Smith 4 run (Elliott kick)

49ers- Cofer 28 FG

Cowboys— Johnston 3 run (Elliott kick)

49ers-Cofer 42 FG

Cowboys— Smith 16 pass from Aikman (Elliott kick)

49ers—Rice 5 pass from Young (Cofer kick)

Cowboys— Martin 6 pass from Aikman (kick blocked)

49ers 44. Giants 3 **NFC Divisional Playoff January 15 at Candlestick Park** (San Francisco, CA)

It was a wattered down 49ers attack at Candlestick Park as RB Ricky Watters established an NFL singlegame playoff record with five rushing touchdowns in the 44-3 win over the visting New York Giants. Watters scored on runs of one, one, two, six and two yards as he compiled 118 rushing yards on 24 carries. He also caught a team-high five passes for 46 yards from QB Steve Young, who finished the day completing 17of-22 passes for 226 yards in the victory. The 49ers defense stepped up their play in the win as well. New York was held to 194 total yards, with only 41 yards rushing. DT Dana Stubblefield had two sacks and LB Bill Romanowski added a team-high five tackles. The game was marked by several milestone events: Attendance of 67,143 set a 49ers and Candlestick Park record (since broken), 44 points are most scored by 49ers in an NFC Playoff Game, Watters sets NFL singlegame record for postseason rushing touchdowns (5), postseason touchdowns (5) and points scored (30).

0 3 Giants 3 0 49ers 9 14 14 7 44

49ers- Watters 1 run (kick failed)

49ers- Cofer 29 FG

49ers— Watters 1 run (Cofer kick)

49ers— Watters 2 run (Cofer kick)

Giants— Treadwell 25 FG

49ers— Watters 6 run (Cofer kick)

49ers— Watters 2 run (Cofer kick)

49ers-Logan 2 run (Cofer kick)

Cowboys 38, 49ers 21 **NFC Championship** January 23 at Texas Stadium (Irving, TX)

The Cowboys broke a 7-7 tie by scoring 21 unanswered points in the second guarter and that proved to be the difference in their 38-21 win over the visiting 49ers. The game was played before 64,902 at Texas Stadium. The Cowboys opened the scoring on a five-yard touchdown run by RB Emmit Smith at 8:14 of the first quarter. San Francisco responded with a seven—yard touchdown reception by FB Tom Rathman from QB Steve Young early in the second quarter to tie the score. That would be as close as the 49ers would get, as Dallas answered with a 21-point outburst in the final 10 minutes of the second quarter to take a 28-7 halftime lead. San Francisco scored its second touchdown of the game at the 5:47 mark of the third quarter. RB Ricky Watters capped a six-play, 43-yard drive with a four-yard scamper into the end zone. Dallas sealed the game by scoring 10 consecutive points on a 42-yard touchdown reception by WR Alvin Harper from reserve QB Bernie Kosar and adding a 50-yard field

goal from K Eddie Murray. The 49ers would add another touchdown on a one-yard plunge by Young, capping a 17-play, 94-yard drive. San Francisco was paced offensively by Young, who completed 27-of-45 passes for 287 yards and one touchdown.

n 21 49ers 21 38 Cowbovs 7

Cowboys—Smith 5 run (Murray kick)

49ers— Rathman 7 pass from Young (Cofer kick)

Cowbovs— Johnston 4 run (Murray kick)

Cowboys— Smith 11 pass from Aikman (Murray kick)

Cowboys— Novacek 19 pass from Aikman (Murray kick)

49ers— Watters 4 run (Cofer kick)

Cowboys— Harper 42 pass from Kosar (Murray kick)

Cowbovs- Murray 50 FG

49ers—Young 1 run (Cofer kick)

1994

49ers 44, Bears 15 **NFC Divisional Playoff January 7 at Candlestick Park** (San Francisco, CA)

FB William Floyd rushed for three touchdowns and the 49ers defense held Chicago to just 247 yards in a 44-15 rout of the Bears. Floyd's three scores established him as the first rookie to hit paydirt three times in an NFL playoff game. The Bears actually took an early 3-0 lead on a 39-yard field goal by K Kevin Butler. The Niners bounced back, however, lighting up the scoreboard for 37 unanswered points to put the game away. San Francisco's first points were the result of a 13-play, 68-yard drive that ended with a two-yard run by Floyd. CB Eric Davis then intercepted QB Steve Walsh on the Bears next possession and moments later, QB Steve Young connected with TE Brent Jones for an eight-yard scoring play. The Niners continued to roll in the second quarter, increasing the lead to 30-3 at the half on touchdown runs by Floyd and Young, sandwiched around a K Doug Brien field goal. Floyd's third touchdown of the game midway through the third quarter increased the lead to 37-3 and completed the afternoon's work for many of the San Francisco starters. LB Gary Plummer led a spirited defensive effort, tying the 49ers single-game postseason record with 13 tackles. The 49ers defense also sacked Chicago quarterbacks four times, led by DE Tim Harris' two.

49ers Bears 3 0 15

Bears-Butler 39 FG

49ers—Floyd 2 run (Brien kick)

49ers— Jones 8 pass from Young (kick failed)

49ers—Floyd 4 run (Brien kick)

49ers-Brien 36 FG

49ers—Young 6 run (Brien kick)

49ers—Floyd 1 run (Brien kick)

Bears— Flanigan 2 pass from Kramer (pass failed)

49ers— Walker 1 run (Brien kick)

Bears—Tillman 1 run (pass failed)



49ers 38, Cowboys 28 NFC Championship January 15 at Candlestick Park (San Francisco, CA)

CB Eric Davis returned an interception 44 vards for a touchdown and forced a fumble that San Francisco converted into another touchdown. Those plays set the stage for a defensive effort that produced five takeaways in San Francisco's 38-28 NFC Championship Game win over the Dallas Cowboys. The game was played before a Candlestick Park-record 69,143 (since broken). On the third play of the game, Davis, playing a disguised zone coverage, stepped in front of a QB Troy Aikman pass and sprinted to the end zone. Three plays later, he stripped the ball from WR Michael Irvin and S Tim McDonald recovered. Five plays later, QB Steve Young hit FB Ricky Watters in the flat on a play that produced a 29-yard touchdown and a 14-0 lead. The ensuing kickoff saw 49ers RB Adam Walker iar the ball loose from Dallas returner Kevin Williams and K Doug Brien recovered the fumble. It took seven plays before FB William Floyd plunged in from the one to make it 21-0 with 7:33 remaining in the first quarter. Dallas began its comeback on the next series. Facing third and 23 from the San Francisco 44, Aikman hit Irvin for a touchdown that cut the score to 21-7. Following a Brien field goal of 34 yards, RB Emmitt Smith capped a 63-yard drive with a four-yard run that narrowed the gap to 24-14. The crucial point in the game came seconds before the first half expired. With eight seconds remaining, Young found WR Jerry Rice for a 28-yard score, giving the 49ers a 31-14 lead heading into the locker room. The teams traded touchdowns in the second half with the 49ers holding off a strong Dallas charge in the fourth quarter. Young completed 13-of-29 passes for 155 yards and two touchdowns. He also rushed for 47 yards and another score. Watters led the ground game, compiling 72 vards, while TE Brent Jones and Floyd each had three receptions. Defensively, LB Ken Norton Jr. paced the squad with 10 tackles, while Davis and McDonald added seven. Davis also had two interceptions and a forced fumble. CB Deion Sanders had an interception, along with five passes defensed, while DT Rhett Hall and DE Tim Harris each had two sacks.

49ers 21 10 7 0 – 38 **Cowbovs** 7 7 7 7 – 28

49ers— Davis 44 interception return (Brien kick)

49ers— Watters 29 pass from Young (Brien kick)

49ers— Floyd 1 run (Brien kick)

Cowboys- Irvin 44 pass from Aikman (Boniol kick)

49ers-Brien 34 FG

Cowboys— Smith 4 run (Boniol kick)

49ers- Rice 28 pass from Young (Brien kick)

Cowboys—Smith 1 run (Boniol kick)

49ers— Young 3 run (Brien kick)

Cowboys- Irvin 10 pass from Aikman (Boniol kick)

49ers 49, Chargers 26 Super Bowl XXIX January 29 at Joe Robbie Stadium (Miami, FL)

QB Steve Young set a Super Bowl record with six touchdown passes and WR Jerry Rice hauled in three scoring passes for the second time in his career in the world championship game. The 49ers stars led an offensive explosion that carried the team to a 49-26 win over San Diego. San Francisco wasted little time getting on the scoreboard as it took just three plays following the game's opening kickoff to crack the Chargers end zone. Following a FB William Floyd four-yard run and an 11-yard pass from Young to WR John Taylor, Young connected with Rice streaking down the middle of the field for a 44-yard scoring strike. Following a San Diego punt, San Francisco was back in the end zone again after only three plays as Young, once again, challenged the middle of the Chargers defense, this time with a pass to RB Ricky Watters, which netted a 51-vard score. The Chargers made things close for awhile, however, putting together a 13-play, 78-yard drive that concluded with a RB Natrone Means one-yard touchdown plunge to make it 14-7 after one quarter of play. The 49ers began to break the game open in the second quarter. They followed the San Diego touchdown with a 70-vard drive that culminated with a five-vard scoring pass from Young to Floyd. Two possessions later, following a partially blocked punt by RB Adam Walker, the Niners drove 49 yards for another score on an eight-yard toss from Young to Watters. K John Carney's 31-yard field goal with less than two minutes remaining in the half closed the margin at intermission to 28-10. The Niners put the game away in the third quarter, running the lead to 42-10 on a pair of long drives that ended with Watters' third score of the evening, a nine-yard blast up the middle, and a 15-yard pass from Young to Rice. Rice caught his third touchdown of the night on a seven-yard toss from Young in the fourth guarter, enabling Young to break QB Joe Montana's record of five Super Bowl touchdown passes. Young was named the game's Most Valuable Player, while Rice turned in the second best receiving performance in Super Bowl history with 10 catches for 149 yards, while tving his own record with three scoring receptions.

Chargers 7 3 8 8 - 26 **49ers** 14 14 14 7 - 49

49ers— Rice 44 pass from Young (Brien kick)

49ers— Watters 51 pass from Young (Brien kick)

Chargers— Means 1 run (Carney kick)

49ers— Floyd 5 pass from Young (Brien kick)

49ers— Watters 8 pass from Young (Brien kick)

Chargers -- Carney 31 FG

49ers— Watters 9 run (Brien kick)

49ers— Rice 15 pass from Young (Brien kick)

Chargers— Coleman 98 KO return (Humphries to Seay

nass)

49ers— Rice 7 pass from Young (Brien kick)

Chargers— Martin 30 pass from Humphries

(Humphries to Pupunu pass)

1995

Packers 27, 49ers 17 NFC Divisional Playoff January 6 at 3Com Park (San Francisco, CA)

Aided by a swarming defense that caused four turnovers, the Green Bay Packers defeated the 49ers 27-17 at 3Com Park. A record crowd of 69,311 saw the Packers advance to the NFC Championship Game. while the 49ers one-year reign as world champions ended with an overall record of 11-6. Green Bay took its opening drive and marched to the San Francisco 26 before settling for a field goal attempt. However, K Chris Jacke's 44-yard attempt was blocked by S Tim McDonald and the 49ers took over at their 34. On the first play from scrimmage, QB Steve Young hit FB Adam Walker in the flat, but LB Wayne Simmons jarred the ball loose and CB Craig Newsome returned the fumble 31 yards for the touchdown. Green Bay also scored on its next two possessions, a three-yard pass from QB Brett Favre to TE Keith Jackson and a 13-vard toss from Favre to TE Mark Chmura, San Francisco scored its first points of the game late in the half when K Jeff Wilkins nailed a 21-yard field goal with two minutes remaining. The 49ers took their first possession of the third guarter and marched 80 yards for a touchdown, when Young plunged in from the one, cutting the deficit to 21-10. On the 14-play drive, Young was 9-of-10 and ran the ball twice. Again, the Packers responded to the challenge, using a pair of Jacke field goals (27 yards in the third quarter, 26 yards in the fourth quarter), and boosted Green Bay's lead to 27-10. San Francisco's final score of the season came on a two-yard plunge by RB Derek Loville with 50 seconds remaining in the game. Young completed 32 passes in an NFL postseason record 65 attempts, for 328 yards and two interceptions. He also led the 49ers in rushing, gaining 77 yards in nine attempts, including a 40vard sprint after he was flushed from the pocket, WR Jerry Rice led the receivers with 11 catches for 117 yards, while TE Brent Jones gained 112 yards on eight receptions. Defensively, DT Dana Stubblefield recorded a team-high 10 tackles and a sack for a loss of five yards, while LB Ken Norton Jr. added nine tackles.

Packers	14	7	3	3	_	27
40oro	0	2	7	7		17

Packers— Newsome 31 fumble return (Jacke kick)

Packers— Jackson 3 pass from Favre (Jacke kick)

Packers— Chmura 13 pass from Favre (Jacke kick)

49ers-Wilkins 21 FG

49ers—Young 1 run (Wilkins kick)

Packers— Jacke 27 FG

Packers- Jacke 26 FG

49ers- Loville 2 run (Wilkins kick)



1996

49ers 14, Eagles 0 NFC Wild Card December 29 at 3Com Park (San Francisco, CA)

On a wet and windy Sunday at 3Com Park, San Francisco opened its 1996 postseason by defeating the Philadelphia Eagles 14-0 in the NFC Wild Card Game. Led by their marquee players QB Steve Young and WR Jerry Rice on offense, and a defense that recorded the team's first postseason shutout since the 1984 NFC Championship Game, the 49ers advanced to the NFC Divisional Playoff round. Following a scoreless first quarter. Young led the offense on a 10-play, 74-yard drive that concluded with the Pro Bowl guarterback scoring on a gutty nine-yard run off a quarterback draw. On that play Young broke four tackles while fighting his way to paydirt. Twice in the second quarter the Eagles mounted long drives only to be denied just short of the endzone by Niners interceptions. Philadelphia's first trip ended with CB Marguez Pope intercepting a QB Ty Detmer pass on San Francisco's seven-yard line. Late in the quarter the Eagles marched 59 yards on 10 plays moving to the 49ers five—yard line. Facing third and four, Detmer's attempt to WR Chris T. Jones was picked off by DE Roy Barker, who had dropped off into zone-blitz coverage. The only scoring in the second half occurred on the Niners second possession of the third quarter. On that drive, Rice made a spectacular one-handed catch that resulted in a 36-yard gain. He scored on a three-yard pass from Young on the next play from scrimmage. Young finished as the game's leading rusher with 65 yards, while also completing 14-of-21 tosses for 161 yards. Rice had four catches for 50 yards and his 19th career postseason touchdown (17th receiving). RB Terry Kirby added 43 yards rushing. The Niners defense, which held Eagles RB Ricky Watters to 57 rushing vards, was led by LB Ken Norton Jr.'s team postseason-record 12 solo tackles. DT Bryant Young registered two sacks and LB Lee Woodall added a sack among his six total stops.

49ers 0 7 7 0 - 14 **Eagles** 0 0 0 0 - 0

49ers—Young 9 run (Wilkins kick)

49ers—Rice 3 pass from Young (Wilkins kick)

Packers 35, 49ers 14 NFC Divisional Playoff January 4 at Lambeau Field (Green Bay, WI)

Missed opportunities, including a total of five turnovers. spelled defeat for the San Francisco 49ers in their NFC Divisional Playoff Game with the Green Bay Packers. Played before a record Lambeau Field crowd of 60.787, the 49ers fell 35-14 in a game that featured 34-degree weather (with a wind chill of nine-degrees) and driving rain. It didn't take long for the Packers to take a lead. After forcing San Francisco to punt on its first series, WR Desmond Howard took P Tommy Thompson's punt, split the coverage down the middle of the field and raced for a 71-vard touchdown. Then, with seven minutes remaining in the opening stanza, Howard struck again. He returned a punt 46 yards to the San Francisco seven, and two plays later, QB Brett Favre threw a four-yard scoring pass to WR Andre Rison to make it 14-0. San Francisco then mounted a comeback in the second guarter. Trailing 21-0, the tide began to turn when 49ers special teams standout Curtis Buckley recovered a muffed punt at the Green Bay 26. Moments later, QB Elvis Grbac, replacing the injured QB Steve Young (ribs), hit RB Terry Kirby with an eight-yard pass, cutting the deficit to 21-7 at the half. On the opening kickoff of the third quarter, San Francisco CB Steve Israel recovered a loose ball on the Packers four, setting the stage for Grbac's scamper into the end zone. The 49ers fate was sealed, however, on the ensuing Packers drive. Marching 72 yards in 12 plays (10 of which were runs), Green Bay scored when FB Edgar Bennett fumbled before crossing the goal line: but before the 49ers defenders could react. WR Antonio Freeman fell on the loose ball, giving the hosts a 28-14 advantage. Bennett scored on an 11-yard run, and two more fumbles in the fourth quarter snuffed out any hope the 49ers had in getting back into the game. Young played the first nine plays at quarterback before giving way to Grbac late in the first guarter. Grbac completed 19-of-36 passes for 125 yards with one touchdown and three interceptions and led the team in rushing with 32 yards. Backfield mates Kirby and RB William Floyd had six receptions each, while WR Jerry Rice had a team-high 36 vards receiving, Defensively, LB Ken Norton Jr. posted eight tackles and LB Gary Plummer added seven. All-Pro DT Bryant Young left the game late in the first quarter because of a neck injury. He was taken to the hospital for tests, which were negative.

49ers 0 7 7 0 - 14 **Packers** 14 7 7 7 - 35

Packers— Howard 71 punt return (Jacke kick)

Packers— Rison 4 pass from Favre (Jacke kick)

Packers— Bennet 2 run (Jacke kick)

49ers— Kirby 8 pass from Grbac (Wilkins kick)

49ers— Grbac 4 run (Wilkins kick)

Packers— Freeman fumble recovery (Jacke kick)

Packers— Bennett 11 run (Jacke kick)

1997

49ers 38, Vikings 22 NFC Divisional Playoff January 3 at 3Com Park (San Francisco, CA)

RB Terry Kirby rushed for a career-high 120 yards and scored two touchdowns, leading the San Francisco 49ers to a 38-22 victory over the Minnesota Vikings in the NFC Divisional Playoffs at 3Com Park. In addition to Kirby's heroics, QB Steve Young completed 21-of-30 passes for 224 yards and a touchdown, WR J.J. Stokes had 101 yards receiving and LB Ken Norton Jr. returned an interception 23 yards for a touchdown. San Francisco's first score came compliments of a Minnesota special teams miscue. P Mitch Berger's punt sailed off the side of his foot and into the crowd after going only 12 yards. The 49ers took over on the Vikings 26, and four plays later, FB William Floyd scored from the one and the 49ers led 7-0. Less than a minute later, the visitors tied the game on a 66-vard scoring pass from QB Randall Cunningham to WR Cris Carter. In the second quarter, the 49ers again took advantage of a poor kick by Berger — this time a punt of 29 yards — to take a 14-7 lead. Moving 61 yards in only four plays, and aided by three Minnesota penalties, Kirby scored the first of his two touchdowns on a one-vard plunge. The game-breaker occurred two plays later when the San Francisco defense flushed Cunningham out of the pocket and forced him to throw a pass over an onrushing DE Roy Barker and into the hands of Norton, who ran untouched into the end zone. In the third quarter, K Gary Anderson connected on a 34-vard field goal to build the lead to 24-7, but Cunningham and Carter hooked up again for a score, closing the gap to 24-14. On the ensuing series, the 49ers marched 75 yards in seven plays, highlighted by two Kirby runs of 22 and 14 yards. Young then hit WR Terrell Owens with one of the prettiest touchdowns of the year, as the second-year receiver shook off a defender then dove into the end zone for the score. Kirby finished the scoring in the fourth quarter with another one-yard run. CB Tyronne Drakeford had six tackles and a pair of passes defensed to pace the defense. Barker also recorded San Francisco's only sack of the game.

Vikings	7	0	7	8	_	22
49ers	7	14	10	7	_	38

49ers— Floyd 1 run (Anderson kick)

Vikings— Carter 66 pass from Cunningham (Murray kick)

49ers— Kirby 1 run (Anderson kick)

49ers— Norton 23 interception (Anderson kick)

49ers— Anderson 34 FG

Vikings— Carter 3 pass from Cunningham (Murray

49ers -- Owens 15 pass from Young (Anderson kick)

49ers— Kirby 1 run (Anderson kick)

Vikings— Hatchette 13 pass from Cunningham

(Cunningham to Walsh pass)



Packers 23, 49ers 10 NFC Championship January 11 at 3Com Park (San Francisco, CA)

RB Dorsey Levens rushed for 114 yards and WR Antonio Freeman caught four passes for 104 yards and a touchdown to lead visiting Green Bay to a 23-10 win in the NFC Championship Game. The game was played before 68.987 under windy and rainy conditions at 3Com Park. The Packers opened the scoring late in the first quarter. After San Francisco punted on its first series, QB Brett Favre led Green Bay on a 10play, 76-yard drive that resulted in a K Ryan Longwell 19-yard field goal. Favre completed three-of-four passes for 37 yards in the series. Green Bay continued its scoring in the second guarter. S Eugene Robinson intercepted a QB Steve Young pass and returned it 58 yards to the San Francisco 28. Two plays later, Favre threw a 27-yard scoring pass to Freeman to make the score 10-0. San Francisco then broke the drought with a scoring drive beginning with 4:23 remaining in the second quarter. Following a missed field goal by Longwell, the 49ers took possession at their own 38. A pair of Young completions for 32 yards had the Niners in Packers territory, but two holding penalties brought the ball back to the original line of scrimmage. On a key third down with 26 yards to go. Young completed a 48-yard pass to WR Terrell Owens to the Packers 10-yard line. The drive resulted in a 28-yard field goal by K Gary Anderson. Green Bay answered on its next possession. Freeman returned the kickoff 18 yards to the Packers 27. Two plays later, Favre hit Freeman for a 40-vard completion to the San Francisco 25, Longwell connected on a 43-yard field goal to make the halftime score 13-3. After a scoreless third quarter, Green Bay extended its lead to 16-3 on a 25-yard field goal by Longwell. The Packers added seven more after a fiveyard touchdown run by Levens to make the score 23-3. San Francisco closed out the game by scoring on the ensuing kickoff. Chuck Levy returned Longwell's kick 95 yards for a touchdown. Levy's return was the second longest postseason return for San Francisco, trailing the 97-yard touchdown return by Vic Washington vs. Dallas in 1972. Young completed 23-of-38 passes for 250 yards and one interception, RB Terry Kirby ran for a team-high 21 yards on six carries. WR J.J. Stokes caught six passes for 87 yards, including a long of 43. Defensively, San Francisco was led by S Merton Hanks with eight tackles. LB Ken Norton Jr., LB Lee Woodall, LB Gary Plummer and S Tim McDonald had seven tackles each.

Packers 3 10 0 10 - 23 **49ers** 0 3 0 7 - 10

Packers-Longwell 19 FG

Packers— Freeman 27 pass from Favre (Longwell kick)

49ers— Anderson 28 FG Packers— Longwell 43 FG

Paskers Language OF FO

Packers— Longwell 25 FG

Packers— Levens 5 run (Longwell kick)

49ers— Levy 95 kickoff return (Anderson kick)

1998

49ers 30, Packers 27 NFC Wild Card January 3 at 3Com Park (San Francisco, CA)

QB Steve Young threw three touchdown passes, including a 25-yard strike to WR Terrell Owens with three seconds remaining, as San Francisco edged Green Bay, 30-27. On a crystal clear day in the Bay Area, it was the Packers who opened the scoring on a 23-yard field goal from K Ryan Longwell midway through the first quarter. San Francisco answered with help from a big play on defense. S Merton Hanks forced a fumble by RB Dorsey Levens and the ball was recovered by DE Chris Doleman at the Green Bay 19-yard line. Three plays later Young connected with TE Greg Clark from one vard out for the touchdown and a 7-3 lead. Just four seconds into the second quarter, the Packers regained the lead on a two-yard scoring toss from QB Brett Favre to WR Antonio Freeman. San Francisco tied the score on the first of three K Wade Richey field goals, this one from 34 yards out with 6:53 remaining in the half. The Packers surged back ahead with 36 seconds remaining when Levens bowled into the end zone from two vards out to take a 17-10 halftime lead. The third quarter opened with Favre being pressured into an errant pass that was intercepted by LB Lee Woodall. Five plays later, the score was tied for a third time when Young hit Clark from eight vards out for the score. The 49ers reclaimed the lead midway through the quarter on a team postseason record and career-long 48yard field goal from Richey. In a game that saw five lead changes and three ties, the fourth quarter became particularly dramatic. Longwell answered Richey's 48yard kick with a 37-yard effort of his own to tie the game at 20-20 at the beginning of the fourth. On the ensuing possession, San Francisco marched 51 yards in 10 plays and capped the drive with a 40-yard field goal by Richey to reclaim the lead at 23-20. With 4:19 remaining in the game, Green Bay took over at its own 11-yard line. From there, Favre would lead his team on a nine-play, 89-yard scoring drive. The drive was capped when Favre hit Freeman from 15 yards out for the touchdown and a 27-23 lead with 1:56 remaining in the game. The Packers touchdown set up one of the most memorable sequences in 49ers history. San Francisco took possession at its own 24-yard line with 1:50 remaining and three timeouts to its credit. On the final play, Young dropped back, stumbled and threw a 25-yard touchdown strike to Owens who was sandwiched in the end zone by S Pat Terrell and S Darren Sharper.

 Packers
 3
 14
 0
 10
 27

 49ers
 7
 3
 10
 10
 30

Packers-Longwell 23 FG

49ers—Clark 1 pass from Young (Richey kick)

Packers— Freeman 2 pass from Favre (Longwell kick)

49ers-Richev 34 FG

Packers— Levens 2 run (Longwell kick)

49ers— Clark 8 pass from Young (Richey kick)

49ers— Richey 48 FG

Packers-Longwell 37 FG

49ers— Richev 40 FG

Packers— Freeman 15 pass from Favre (Longwell kick)

49ers— Owens 25 pass from Young (Richev kick)

Falcons 20, 49ers 18 NFC Divisional Playoff January 9 at Georgia Dome (Atlanta, GA)

With San Francisco's NFL-leading run game a mere shell of itself, the Atlanta Falcons forced three turnovers and held off the 49ers, 20-18, in the NFC Divisional Playoff at the Georgia Dome. San Francisco's hope of controlling the game on the ground came to a screeching halt on the first play of the game when RB Garrison Hearst fractured the tibia in his left leg on an inside run that had gained seven yards. With Hearst out and RB Terry Kirby hobbled with a bruised leg, the 49ers managed just 46 yards on the ground. Atlanta's rushing attack flourished in the first half thanks to the power running of RB Jamal Anderson, who scored on a two-yard run in the first quarter to give the Falcons a 7-0 lead. Atlanta increased its lead to 14-0 when Anderson finished off a 34-yard run with a spread eagle dive into the end zone with 3:12 left in the second quarter. The touchdown run capped a seven-play, 82yard drive. San Francisco snatched the momentum from the Falcons by putting together a pair of scoring drives just before the half. The 49ers answered Atlanta's second touchdown march with a nine-play, 80-yard drive that concluded with the familiar end zone combination of QB Steve Young to WR Jerry Rice from 17 yards out. It was Rice's 20th career postseason touchdown. With just under one minute to play in the first half, DE Charles Haley chased QB Chris Chandler and deflected his pass into the waiting arms of DT Junior Bryant, who returned it four yards to the Atlanta 36-yard line. K Wade Richey made it a 14-10 game at the half with a 36-yard field goal as time expired. The 49ers carried that momentum into the third quarter, nearly tripling Atlanta's offensive output in the second half (187 yards to 68). But turnovers did not allow them to complete the comeback. The Falcons thwarted two drives with a pair of interceptions, including one by S Eugene Robinson that was returned 77 yards to set up a K Morten Andersen 29-yard field goal. Leading 17-10, Andersen added another 32-yard field goal to give the Falcons a 10-point edge with 10:33 remaining. San Francisco responded to Atlanta's three pointer with a 13-play, 87-yard drive that Young finished himself with an eight-yard touchdown run. A two-point pass from QB Ty Detmer to TE Greg Clark made it 20-18 with 2:57 left. After Atlanta used up 2:19 of the clock, the 49ers got the ball back at their own four-yard line but were only able to move to the 26 before Young's hail mary attempt was intercepted as time expired. After rushing for 83 yards on 13 carries in the first half, Anderson was limited to 30 yards on 16 carries in the second half by San Francisco's defense. LB Winfred Tubbs made a game-high 10 tackles, while DE Chris Doleman made six stops and one sack.

49ers 0 10 0 8 - 18 **Falcons** 7 7 3 3 - 20

Falcons— Anderson 2 run (Andersen kick)

Falcons—Anderson 34 run (Andersen kick)

49ers—Rice 17 pass from Young (Richey kick)

49ers— Richey 36 FG

Falcons—Andersen 29 FG

Falcons— Andersen 32 FG

49ers-Young 8 run (Detmer to Clark pass)



2001

Packers 25, 49ers 15 NFC Wild Card January 13 at Lambeau Field (Green Bay, WI)

In their first postseason appearance since 1998, the 49ers dropped a hard-fought 25-15 decision to the Green Bay Packers in the NFC Wild Card Game at Lambeau Field. With a game-time temperature of 28 degrees, the 49ers won the opening coin toss and elected to receive. The two teams traded punts until Green Bay marched 40 yards in seven plays to score the first points of the game when QB Brett Favre hooked up with WR Antonio Freeman on a five-yard touchdown pass. DT Dana Stubblefield blocked the extra point to keep the score 6-0. After another 49ers punt, the Packers began their third possession of the game from their own 19-yard line. On the second play from scrimmage, Favre was intercepted by CB Ahmed Plummer, who returned it to the Green Bay 22. San Francisco K Jose Cortez had his 34-yard field goal attempt blocked and the score remained 6-0. After the Packers were forced to punt, San Francisco took possession at its own 14 with 7:06 remaining in the half. QB Jeff Garcia went 6-of-9 for 61 yards and RB Garrison Hearst had a two-yard touchdown plunge with 15 seconds remaining in the half, to cap off a 15-play, 86-yard drive. After a Cortez extra point, the 49ers went in with a 7-6 halftime lead. On their first possession of the second half, the Packers moved the ball down to the San Francisco eight-vard line where K Rvan Longwell nailed a 26-vard field goal for the 9-7 lead. After the 49ers couldn't get anything going on offense, they punted back to Green Bay. It took only four plays for the Packers to take advantage with a 19-yard touchdown pass from Favre to TE Bubba Franks. The two-point conversion failed and the score remained 15-7. Two series later, the 49ers marched 61 yards in six plays, culminating with Garcia hitting WR Tai Streets on a 14-yard touchdown strike and again on the two-point conversion to tie the score at 15. The Packers answered on their next possession with a 10-play, 45-yard drive as Longwell connected on a 45-yard field goal to push the score to 18-15. With 5:03 remaining in the game, the 49ers had moved the ball down to the Green Bay 41, when Garcia's pass intended for WR Terrell Owens was tipped by CB Mike McKenzie into the hands of CB Tyrone Williams at the Green Bay seven-yard line. Favre led the Packers on an eight-play, 93-yard drive ending with an RB Ahman Green nine-yard touchdown run and the 25-15 lead. RB Paul Smith took the ensuing kickoff on the 13-yard line and ran it back 16 yards before being hit by WR Cory Bradford and fumbling. The Packers recovered the fumble and ran out the clock for the 25-15 victory.

49ers 0 7 0 8 - 15 **Packers** 6 0 9 10 - 25

Packers— Freeman 5 pass from Favre (kick blocked)

49ers- Hearst 2 run (Cortez kick)

Packers-Longwell 26 FG

Packers— Franks 19 pass from Favre (pass failed)

49ers— Streets 14 pass from Garcia (Garcia to Streets pass)

Packers— Longwell 45 FG

Packers— Green 9 run (Longwell kick)

2002

49ers 39, Giants 38 NFC Wild Card January 5 at 3Com Park (San Francisco, CA)

Buried in a 24-point playoff hole, the 49ers exploded to record the second largest comeback in postseason history with a dramatic 39-38 victory over the New York Giants in the NFC Wild Card Game. The 49ers trailed 38-14 with four minutes left in the third quarter. but scored 25 straight points on two touchdown passes and a scoring run by QB Jeff Garcia, as well as two, two-point conversion catches by WR Terrell Owens. The game ended just as exciting. After Garcia drove his team 68 yards in just over two minutes for the winning score. QB Kerry Collins got New York to the San Francisco 28 with six seconds left. LS Trey Junkin, signed earlier in the week, made a low snap that P Matt Allen couldn't handle. Allen then threw a desperate pass that fell incomplete. The 49ers rally was the biggest in NFC playoff history. Garcia finished the day 27-of-44 for 331 yards and three touchdowns. He rushed for 60 yards, including a 14-yard score on the first play of the fourth guarter. Two of Garcia's touchdown throws went to Owens, who had nine catches for 177 yards. Collins was 29-of-43 for 342 vards and four touchdowns. and expertly guided New York to a lead that seemed insurmountable. WR Amani Toomer caught eight passes for 136 yards and three touchdowns and RB Tiki Barber added 115 yards rushing and 62 yards receiving. San Francisco rallied with purpose and poise. Owens caught a 26-vard touchdown pass late in the third quarter to start the rally and made big catches on every driveright up to the final minutes, when Garcia found WR Tai Streets for the winning score. After Owens caught a 26-yard touchdown pass and a two-point conversion with 2:03 left in the third, Garcia rushed for a 14-yard score and threw another conversion pass to Owens five seconds into the fourth quarter. K Jeff Chandler added a 25-vard field goal with 7:49 left, Collins responded and drove New York 38 yards, but Bryant - kicking out of a poor hold thanks to a poor snap by Junkin—missed a 42-yard field goal with 3:01 left. Garcia took over, converting two straight third downs for the NFL leaders in that category. TE Eric Johnson caught a 25-yard pass to the New York 25 and Garcia scrambled 12 yards to set up his winning pass to Streets.

Giants 7 21 10 0 - 38 **49ers** 7 7 8 17 - 39

49ers— Owens 76 pass from Garcia (Chandler kick)

Giants—Toomer 12 pass from Collins (Bryant kick)

Giants— Shockey 2 pass from Collins (Bryant kick)

49ers— Barlow 1 run (Chandler kick)

Giants— Toomer 8 pass from Collins (Bryant kick)

Giants— Toomer 24 pass from Collins (Bryant kick)

Giants— Barber 6 run (Bryant kick)

Giants— Bryant 21 FG

49ers— Owens 26 pass from Garcia (Garcia to Owens pass)

49ers— Garcia 14 run (Garcia to Owens pass)

49ers— Chandler 25 FG

49ers— Streets 13 pass from Garcia (pass failed)

Buccaneers 31, 49ers 6 NFC Divisional Playoff January 12 at Raymond James Stadium (Tampa, FL)

San Francisco's Super Bowl hopes ended with a 31-6 loss against the Tampa Bay Buccaneers in the NFC Divisional Playoff Game on the road at Raymond James Stadium. The 49ers trailed 28-6 heading into halftime and although the defense held Tampa Bay to only three points in the second half. San Francisco was held scoreless en route to the Buccaneers victory. Tampa Bay started the scoring with a two-yard touchdown run by FB Mike Alstott on a 12-play, 74-yard drive. San Francisco answered with a 12-play, 63-yard drive capped by a 24-vard field goal by K Jeff Chandler. The highlight of the drive was a 30-yard pitch and catch by WR Tai Streets from QB Jeff Garcia. Tampa Bay exploded for 21 points in the second quarter, highlighted by two touchdown passes by QB Brad Johnson. Johnson connected on a 20-yard pass to WR Joe Jurevicius and a 12-vard pass to TE Rickey Dudley. In between the two scores, Chandler kicked his second field goal of the game for San Francisco, this time from 40 yards out. Alstott added another two-yard touchdown run to end the first half and K Martin Gramatica added a 19yard field goal to close the scoring for both teams. LB Derek Smith led San Francisco with a game-high 14 tackles, LB Julian Peterson and LB Jeff Ulbrich added 11 tackles apiece. CB Rashad Holman led a banged up secondary with one interception. The unit was minus starting CB Jason Webster, who was inactive with an ankle injury. CB Ahmed Plummer left the game when he separated his right shoulder and did not return, FS Zack Bronson left the game in the third guarter when he aggravated his broken foot and SS Tony Parrish played the contest with a dislocated elbow. LB Shelton Quarles led Tampa Bay with nine tackles and Defensive Player of-the-Year Derrick Brooks added seven tackles and one interception.

49ers 3 3 0 0 - 6 **Buccaneers** 7 21 3 0 - 31

Bucs— Alstott 2 run (Gramatica kick)

49ers- Chandler 24 FG

Bucs— Jurevicius 20 pass from Johnson (Gramatica

49ers— Chandler 40 FG

Bucs— Dudley 12 pass from Johnson (Gramatica

Bucs— Alstott 2 run (Gramatica kick)

Bucs-Gramatica 19 FG



2011

49ers 36, Saints 32 NFC Divisional Playoff January 14 at Candlestick Park (San Francisco, CA)

A 14-yd. TD pass from Alex Smith to TE Vernon Davis with 0:09 left in the game capped off one of the most memorable games in postseason history, as the 49ers defeated the New Orleans Saints, 36-32, Powered by Smith, who threw for 299 yds., three TDs and added another one on the ground, the 49ers triumphed in its first playoff game in nine years, moving within one win of the Super Bowl. The Niners scored on their second drive of the game, on a 49-yd. TD pass from Smith to Davis. On the Saints next drive, QB Drew Brees committed his first postseason INT in five years, thanks to S Dashon Goldson, giving San Francisco the football deep in New Orleans' territory. Scoring on a TD pass to WR Michael Crabtree, Smith took advantage of the costly turnover, making the score 14-0. On the ensuing kickoff return, S Madieu Williams stripped the ball away from Saints WR Courtney Roby and the loose ball was recovered by LB Blake Costanzo. The takeaway led to a 25-yd. FG by K David Akers. The Saints answered, scoring two TDs before half time, on a 14-yd. pass to TE Jimmy Graham and a 25-yd. pass to WR Marques Colston, making the score 17-14 at the half. San Francisco scored the only points of the 3rd gtr. on a 41-yd. FG by David Akers. The 4th gtr. started out with each team trading FGs. Then would come the four lead changes in the last five minutes of the game. New Orleans struck first on a 44-yd. TD pass to RB Darren Sproles, with 4:02 left on the clock. With the 49ers trailing 24-23, down for the first time in the entire game, Smith scored on a 28-yd. rushing TD. A missed two-point conversion put the 49ers up 29-24 with just 2:11 remaining. Brees took the lead back on a 66-yd. score to TE Jimmy Graham with 1:37 left. RB Darren Sproles then made a catch out of the backfield for the two-point conversion to give the Saints a 32-29 advantage, Facing elimination, Smith connected with Davis twice on their final drive, with the last throw jetting through double coverage for a game-winning 14-yd. TD.

Saints 0 14 0 18 - 32 **49ers** 14 3 3 16 - 36

49ers— V. Davis 49 pass from A. Smith (Akers kick)

49ers— Crabtree 4 pass from A. Smith (Akers kick)

49ers-Akers 25 FG

Saints- J. Graham 14 pass from Brees (Kasay kick)

Saints— Colston 25 pass from Brees (Kasay kick)

49ers-Akers 41 FG

Saints— Colston 25 pass from Brees (Kasay kick)

49ers— Akers 37 FG

Saints— Sproles 44 pass from Brees (Kasay kick)

49ers—A. Smith 28 run (run failed)

Saints— J. Graham 66 pass from Brees (Kasay kick)

49ers— V. Davis 14 pass from A. Smith (Akers kick)

Giants 20, 49ers 17 (OT) NFC Championship January 22 at Candlestick Park (San Francisco, CA)

When asked what his message was to his players after falling short to the New York Giants in the NFC Championship game, Harbaugh stated, "As Sir Andrew Barton said, 'Fight on my men, we're hurt but not slain. We'll lay down and bleed a while. Then we'll rise and fight again." Harbaugh, of course was referring to his team's blue-collar mentality after the Giants escaped rain-soaked Candlestick Park with a 20-17 overtime victory. Harbaugh got the Niners to the brink of the Super Bowl in his rookie year, taking over a 6-10 team and going 13-3 to win the NFC West. The extra minutes at Candlestick Park went in favor of the opponent in a year where most didn't expect a storybook season. The 49ers defense played stoically, recording six sacks on Giants QB Eli Manning, which ranked t-2nd for the most sacks in a postseason game in franchise history (6 – four times, last vs. Den. - 1/29/90). TE Vernon Davis gave the 49ers a 7-0 lead with 7:11 remaining in the 1st gtr. after running a pattern down the right sideline and outracing the secondary for a 73-yd. TD recept. from QB Alex Smith. On their ensuing drive, the Giants drove from their own 31 to the San Francisco 34-yd. line. On 3rd-and-1, Manning and the Giants failed to get a first down despite two opportunities. The Giants eventually evened the score on a 10-play, 69-yd. drive when TE Bear Pascoe caught Manning's short pass at the 6-yd. line and stepped into the end zone for the TD. The Giants added a FG with two seconds remaining in the 2nd qtr. to give them a 10-7 edge going into the locker room. Davis' second TD of the game, gave the lead back to the Niners at 14-10 with 5:18 remaining in the 3rd qtr. San Francisco's 3-play, 54-yd. TD drive was set up by a short pass to RB Frank Gore, who turned it into a 24-yd. gain. On the next play, Davis went in motion from right to left and caught a lofted pass to the end zone by Smith. The Giants took the lead back after the ball inadvertently glanced off WR Kyle Williams on a punt, giving the ball back to the Giants on their 29 yard line. Manning connected a 17-yard pass to WR Mario Manningham to give the Giants a 17-14 lead with 8:41 remaining. Williams' 40-yd. return on the ensuing kickoff enabled the 49ers to start their next possession at their own 45. On consecutive plays, Smith scrambled for 17 yds. and RB Kendall Hunter ran for 18 more, resulting in a K David Akers game-tying FG with 5:39 to go, 17-17. After both teams went 3-and-out on their first overtime possession, a Giants takeaway on a Williams fumble, forced by LB Jacquian Williams on a punt return, gave the Giants possession at their own 36 with 9:32 remaining. After converting one first down, K Lawrence Tynes sent the season-ending 31-yd. FG through the uprights.

Giants	0	10	0	7	3	_	20
49ers	7	0	7	3	0	_	17

49ers—V. Davis 73 pass from A. Smith (Akers kick)

Giants—Pascoe 6 pass from E. Manning (Tynes kick)

Giants— Tynes 31 FG

49ers—V. Davis 28 pass from A. Smith (Akers kick)

Giants— Manningham 17 pass from E. Manning (Tynes kick)

49ers— Akers 25 FG

Giants-Tynes 31 FG

2012

49ers 45, Packers 31 NFC Divisional Playoff January 12 at Candlestick Park (San Francisco, CA)

With the win against the Green Bay Packers, the San Francisco 49ers advanced to the NFC Championship Game for the second year in a row, marking the first time San Francisco has reached the NFC Championship Game in consecutive seasons since 1992-94. The Packers got off to a quick start after QB Colin Kaepernick threw an INT on just the fourth play of the game that was returned for a TD by Packers CB Sam Shields. Kaepernick responded immediately like he had all season and turned in one of the best performances by a 49ers QB in franchise history. Kaepernick led the offense on an 8-play, 80-yd. drive that he capped off with a 20-yd. TD run to tie the score at 7 apiece early in the 1st qtr. The team converted on two 3rd and longs on the drive, setting the tone for the day by finishing 8 of 13 on 3rd down (62%). With 11:52 remaining in the 2nd qtr., Green Bay WR Jeremy Ross muffed a punt that was recovered by S C.J. Spillman at the Packers 9-yd. line. The takeaway led to a 12-yd. TD pass from Kaepernick to WR Michael Crabtree just three plays later. On the ensuing Green Bay possession, CB Tarell Brown picked off QB Aaron Rodgers pass and returned his 2nd career postseason INT. The Kaepernick to Crabtree connection continued to be successful as they connected for a 20-yd. TD strike, making the score 21-14. Crabtree led the team with 9 recepts. for 119 yds. and 2 TDs on the day. On the third play of San Francisco's second possession of the 3rd qtr., Kaepernick kept the ball on a zone read around the right side and dashed 56-yds. to the end zone for his 2nd rushing TD of the game. The 56-yd. TD run marked the longest run by a QB in franchise postseason history and the 3rd longest overall. Kaepernick also set the NFL single-game record for a QB with 181 rushing yds. on 16 carries. RB Frank Gore finished off the following drive on the first play of the 4th gtr., punching it in from 2 yds. out, stretching the 49ers lead to 38-24. Gore notched his first career 100yd. game in the postseason, rushing for 119 yds. on 23 carries. The 49ers became the first team in NFL history to ever have two, 100-yd. rushers [QB Colin Kaepernick (181 yds. rushing), RB Frank Gore (119 yds. rushing)] and one, 100-yd. receiver [WR Michael Crabtree (119 yds. receiving)] in a playoff game. RB Anthony Dixon found the end zone on a 2-yd. TD run to finish off the 11-play, 93-yd. drive to make the score 45-24. San Francisco rushed for 323 yds. on the night, setting the franchise single-game postseason rushing record.

Packers 14 7 3 7 - 31 **49ers** 7 17 7 14 - 45

Packers— Shields 52 INT return (Crosby kick)

49ers— Kaepernick 20 run (Akers kick) Packers— Harris 18 run (Crosby kick)

49ers— Crabtree 12 pass from Kaepernick (Akers kick)

49ers—Crabtree 20 pass from Kaepernick (Akers kick)

Packers - Jones 20 pass from Rodgers (Crosby kick)

49ers— Akers 36 FG

Packers - Crosby 31 FG

49ers— Kaepernick 56 run (Akers kick)

49ers— Gore 2 run (Akers kick)

49ers— Dixon 2 run (Akers kick)

Packers - Jennings 3 pass from Rodgers (Crosby kick)



49ers 28, Falcons 24 NFC Championship January 20 at Georgia Dome (Atlanta, GA)

The 49ers started slow, spotting Atlanta a 17-0 lead after the Falcons scored on their first three possessions. On San Francisco's third possession the 49ers offense began to click. TE Vernon Davis hauled in a pinpoint pass from QB Colin Kaepernick for 27 yds. down to the Atlanta 15-yd. line. Davis had 3, 25+ yd. recepts. in the game, giving him 9 in 4 postseason games, which ranks 2nd in 49ers postseason history, trailing only WR Jerry Rice (14, 25+ yd. recepts. in 23 games). Two plays following Davis' catch, the 49ers got on the scoreboard with a 15-yd. TD run by RB LaMichael James. It was James' first-career TD. The 49ers next possession began on their own 18-yd. line with 6:24 remaining in the 2nd qtr. Vernon Davis stepped up once again, accounting for 48-yds. on 3 recepts., including a 4-yd. TD catch to finish the drive and pull the 49ers within 3, as the score read 14-17 at the 2-minute warning. Davis' 5 career postseason TDs rank t-4th in franchise history. With the Falcons scoring right before the half, it was important the 49ers came out of halftime with an answer, and answer they did. Kaepernick marched the 49ers offense right down the field, driving 82 yds. on 7 plays capped off on a 5-yd. TD run by RB Frank Gore to make the score 21-24 with 10:51 remaining in the 3rd gtr. The San Francisco defense also had answers, forcing turnovers on the Falcons first two possessions of the 2nd half, CB Chris Culliver picked-off QB Matt Ryan and LB Aldon Smith recovered a muffed snap to stymie the Falcons offense during the 3rd qtr. With 11:59 left in the 4th qtr. WR Ted Ginn returned a Matt Bosher punt 20 yds. to the Atlanta 38-yd. line, giving the 49ers offense good starting field position. San Francisco's physical offensive line began to take over and wear down the Atlanta defense, opening big holes for Gore, James and RB Anthony Dixon as they gained all but 8 yds. on the go-ahead drive. Gore registered his 2nd TD run of the game on a 9-yd. burst to the end zone to give San Francisco the lead 28-24 with 8:27 remaining in the game. The Falcons took over after the Gore TD and sustained a 14-play drive down to the 49ers 10-yd. line. On the 14th play of the drive, the Falcons faced a 4th and 4 with 1:13 remaining, WR Roddy White was unable to hang onto the ball due to LB NaVorro Bowman's blanketing defense. The Falcons got the ball back following an Andy Lee punt and had one last shot with :06 ticks left on the clock, but CB Perrish Cox tackled WR Julio Jones at San Francisco's 35-yd. line before he could attempt a lateral as the clock struck :00. The 17-point comeback led by Kaepernick was the 2nd largest deficit overcome to win a conference championship (2006 - Indianapolis trailed New England by 18 points).

49ers 0 14 7 7 - 28 **Falcons** 10 14 0 0 - 24

Falcons— Jones 46 pass from Ryan (Bryant kick)

Falcons - Bryant 35 FG

Falcons— Jones 20 pass from Ryan (Bryant kick)

49ers— James 15 run (Akers kick)

49ers— Davis 4 pass from Kaepernick (Akers kick)

Falcons— Gonzalez 10 pass from Ryan (Bryant kick)

49ers— Gore 5 run (Akers kick)

49ers—Gore 9 run (Akers kick)

Ravens 34, 49ers 31 Super Bowl XLVII February 3 at Superdome (New Orleans, LA)

The San Francisco 49ers and the Baltimore Ravens squared off in one of the most extraordinary Super Bowls where two brothers squared off as head coaches. The 49ers found themselves facing an early deficit, which would eventually be too much to overcome. Early in the 1st gtr., San Francisco answered a Ravens TD drive with a scoring drive of their own as QB Colin Kaepernick engineered a 12-play 62-yd. drive that was finished off by K David Akers' 36-yd. FG, making the score 7-3. After 2 more TD passes by QB Joe Flacco, the 49ers found themselves in a 21-3 hole with 1:45 left in the 2nd qtr. Kaepernick showed poise and led the 2-minute drill efficiently by completing 4 of 5 pass atts. for 56 yds. to move the 49ers into FG position. Akers added 3 more points with a 27-yd. FG as time expired in the half with San Francisco trailing Baltimore 21-6. Following a Ravens kickoff return for a TD to open the 2nd half, the Superdome went dark with 13:28 remaining in the 3rd qtr. A power failure at 7:38 p.m. CT caused a 30-minute delay and was not resolved until 8:08 p.m. On the Niners' next possession, Kaepernick tossed a 31-yd. TD pass to WR Michael Crabtree, making the score 28-13. San Francisco forced Baltimore into a 3-and-out with a sack by LB Ahmad Brooks on 3rd-and-10. P Sam Koch's 43-yd. punt was returned 32 yds. by WR Ted Ginn Jr., setting up the 49ers offense to takeover at the Ravens 20-yd. line. Two plays later, RB Frank Gore capitalized on the short field with a 6-yd. TD run. On the second play of Baltimore's ensuing possession, CB Tarell Brown forced and recovered a fumble that he jarred loose from RB Ray Rice on the Ravens' 24-yd. line. The takeaway led to a 34-yd. FG by Akers, his 3rd of the game. With their next possession, WR Randy Moss hauled in a 32yd. recept., followed by a 21-yd. run by Gore, which led to a 15-yd. TD run by Kaepernick. An incomplete pass on the 2-point try made the score 31-29 with the Ravens still hanging on as San Francisco continued its fierce comeback. Kaepernick's 15-yd. TD run marked the longest TD run by a QB in Super Bowl history. With 4:23 remaining in the game, Baltimore's K Justin Tucker tacked on a 38-yd. FG to extend their lead to 34-29. A 24-yd. completion to Crabtree and a 33-yd. rush by Gore put the 49ers offense in position for the go-ahead TD with 2:39 remaining, on the Ravens' 7-yd. line. The 49ers were unable to get into the end zone and turned the ball over on downs. After taking a safety to run the game clock down to :04, the Ravens were forced to punt to the 49ers. Ginn returned the kickoff 31-yds.to the 50-yd. line as time expired for the last play of the game.

Ravens	7	14	7	6	_	34	
49ers	3	3	17	8	_	31	

Ravens—Boldin 13 pass from Flacco (Tucker kick)

49ers— Akers 36 FG

Ravens— Pitta 1 pass from Flacco (Tucker kick)

Ravens— J. Jones 56 pass from Flacco (Tucker kick)

49ers-Akers 27 FG

Ravens— J. Jones 108 kickoff return (Tucker kick)

49ers— Crabtree 31 pass from Kaepernick (Akers kick)

49ers— Gore 6 run (Akers kick)

49ers— Akers 34 FG

Ravens— Tucker 19 FG

49ers— Kaepernick 15 run (pass failed)

Ravens-Tucker 38 FG

49ers- Koch OB in end zone, forced by Culliver, Safety

2013

49ers 23, Packers 20 NFC Wild Card January 5 at Lambeau Field (Green Bay, WI)

The 49ers defeated the Green Bay Packers, 23-20, in the NFC Wild Card round of the NFL playoffs. The game went down as one of the coldest games in NFL history, with a kickoff temperature of 5 degrees and a wind chill of -10. The 49ers won the coin toss and deferred to the second half. The 49ers defense forced a threeand-out by the Packers on their opening series of the game. QB Colin Kaepernick and the 49ers offense drove 69 yds. in 13 plays as K Phil Dawson made a 22-yd. FG to give San Francisco an early 3-0 lead. The Niners then forced another three-and-out by Green Bay. On the ensuing possession, Dawson made a 25-yd. FG to cap off an 11-play, 42-yd. drive, making the score 6-0 with 2:20 remaining in the 1st qtr. Two possessions later, the Packers took a 7-6 lead when QB Aaron Rodgers completed a 5-yd. TD pass to WR Jordy Nelson to cap off a 14-play, 70-yd. drive. San Francisco responded with a 5-play, 68-yd. drive, including a 42-yd. run by Kaepernick, setting up a 10-yd TD run by RB Frank Gore two plays later to regain the lead 13-7. On the ensuing possession, the Packers got a 34-yd. FG by K Mason Crosby as time expired, making the scoring 13-10 at halftime. The second half began with the teams exchanging multiple punts as neither team was able to put points on the board in the third quarter. FB John Kuhn ended the scoring draught for Green Bay, putting the Packers on top 17-13 early in the 4th quarter. The 49ers responded immediately with a 4-play, 63-yd. drive as Kaepernick connected with TE Vernon Davis for a 28-vd. TD pass to regain the lead 20-17 with 10:37 remaining. The Packers countered with an 11-play, 61yd. drive as K Mason Crosby tied the score at 20-20 with a 24-yd. FG. With 5:06 remaining, the 49ers were able to hold onto the ball for the rest of the game, picking up five first downs en route to the GB 15-yd. line where K Phil Dawson connected on a game-winning 33-yd. FG as time expired.

49ers 6 7 0 10 - 23 **Packers** 0 10 0 10 - 20

49ers- Dawson 22 FG

49ers- Dawson 25 FG

Packers—Nelson 5 pass from Rodgers (Crosby kick)

49ers— Gore 10 run (Dawson kick)

Packers— Crosby 34 FG

Packers— Kuhn 1 run (Crosby kick)

49ers— Davis 28 pass from Kaepernick (Dawson kick)

Packers— Crosby 24 FG

49ers- Dawson 33 FG





49ers 23, Panthers 10 NFC Divisional Playoff January 12 at Bank of America Stadium (Charlotte, NC)

The 49ers defeated the Carolina Panthers, 23-10, at Bank of America Stadium and advanced to the NFC Championship Game for the third consecutive year. The 49ers received the opening kickoff and drove 49 yds. in 13 plays as K Phil Dawson connected on a 49-yd. FG to give San Francisco an early 3-0 lead. On the fifth play of the ensuing drive, Panthers QB Cam Newton's pass was deflected into the air and intercepted by LB Patrick Willis. San Francisco turned the takeaway into points when Dawson made a 33-yd. FG with 4:38 remaining in the 1st qtr. The Panthers put together an 8-play, 65yd. drive before the 49ers made a spectacular goal-line stand and forced a turnover on downs at the SF 1-yd. line. On the first play following a San Francisco punt, Cam Newton found WR Steve Smith in the end zone for a 31vd. TD pass to give Carolina a 7–6 lead. On the Panthers next possession, they drove 73 vds, in 13 plays and K Graham Gano made a 24-yd. FG to extend their lead to 10-6. San Francisco then engineered a 12-play, 80-yd. drive and TE Vernon Davis caught a 1-yd. TD pass from QB Colin Kaepernick with just 5 seconds remaining in the first half. The teams went into the locker rooms at halftime with the 49ers leading 13-10. The 49ers forced a three-and-out on the opening possession of the first half. On the ensuing possession, Kaepernick completed 2 of 2 pass atts, to WR Anguan Boldin for 61 vds, and scored on a 4-yd. TD run to extend the Niners lead to 20-10. The 49ers extended the lead to 23-10 on their next possession when Dawson made a 34-yd. FG to cap off a 13-play, 73-yd. drive. With 4:34 remaining in the game, 49ers S Donte Whitner intercepted a pass by Cam Newton at the SF 9-yd. line and San Francisco proceeded to run down the clock before turning the ball over on downs with just 12 seconds remaining. Carolina then came up empty handed in their last-ditch effort to add points to the scoreboard.

49ers 6 7 7 3 - 23 **Panthers** 0 10 0 0 - 10

49ers— Dawson 49 FG 49ers— Dawson 33 FG

Panthers—Smith 31 pass from Newton (Gano kick)

Panthers-Gano 24 FG

49ers— Davis 1 pass from Kaepernick (Dawson kick)

49ers- Kaepernick 4 run (Dawson kick)

49ers- Dawson 34 FG

Seahawks 23, 49ers 17 NFC Championship January 19 at CenturyLink Field (Seattle, WA)

The 49ers dropped a hard-fought battle with the Seahawks in the NFC Championship Game, 23-17. On the first play of the game, 49ers LB Aldon Smith sacked Seahawks QB Russell Wilson, forcing and recovering a fumble. The takeaway led to a 25-yd. FG by K Phil Dawson to give San Francisco an early 3-0 lead. After a punt by each team, the 49ers engineered an 8-play, 86vd. drive, including a 58-vd, run by QB Colin Kaepernick. which was capped off with a 1-yd. TD run by RB Anthony Dixon. Kaepernick's 58-yd. rush is the longest run by a quarterback in NFL postseason history. On the ensuing possession, the Seahawks drove 62 yds. in 9 plays and K Steven Hauschka connected on a 32-yd. FG with 5:47 remaining in the first half to make the score 10-3. With neither side able to score on their final possession of the 2nd gtr., the teams entered the locker rooms at halftime with a score of 10-3. The 49ers punted on the opening series of the second half. Seattle then drove 60 yds. in 4 plays, including a 40-yd. TD run by RB Marshawn Lynch, to tie the game at 10-10. San Francisco responded with a 6-play, 83-yd. drive that was capped off with a 26-yd. TD pass from Kaepernick to WR Anguan Boldin, giving the Niners a 17-10 lead. Seahawks WR Doug Baldwin took the ensuing kickoff 69 yds., which set up a 40-vd. FG six plays later to make the score 17-13 with 3:55 remaining in the 3rd gtr. Following a punt by the 49ers, Seattle put together an 8-play, 62-yd. drive that resulted in points when QB Russell Wilson found WR Jermaine Kearse in the end zone for a 35-yd. TD pass to give Seattle a 20-17 lead. Following a turnover on each of the next three series, Seahawks K Steven Hauschka made the score 23-17 with 3:37 remaining in the game by connecting on a 47-yd. FG. San Francisco proceeded to drive down the field before Kaepernick's pass intended for WR Michael Crabtree in the corner of the end zone was deflected and intercepted.

49ers 3 7 7 0 - 17 **Seahawks** 0 3 10 10 - 23

49ers- Dawson 25 FG

49ers- Dixon 1 run (Dawson kick)

Seahawks--- Hauschka 32 FG

Seahawks-Lynch 40 run (Hauschka kick)

49ers—Boldin 26 pass from Kaepernick (Dawson kick)

Seahawks--- Hauschka 40 FG

Seahawks- Kearse 35 pass from Wilson (Hauschka

kick)

Seahawks- Hauschka 47 FG

2019

49ers 27, Vikings 10 NFC Divisional Playoff January 11 at Levi's Stadium (Santa Clara, CA)

In the first 49ers postseason game at Levi's Stadium, San Francisco defeated the Minnesota Vikings, 27-10, in the NFC Divisional Round. After forcing a 3-andout on the Vikings opening drive, QB Jimmy Garoppolo engineered an 8 play, 61-yd. drive that was capped off on a 3-yd. TD pass to WR Kendrick Bourne, giving the 49ers a 7-0 lead. Minnesota answered on the following drive, as Vikings QB Kirk Cousins connected with WR Stefon Diggs for a 41-yd. TD recept, to even the game at 7–7. After the teams traded possessions, the 49ers offense put together a 10-play, 53-yd. drive that was punctuated with a 1-yd. TD run by RB Tevin Coleman to put San Francisco on top, 14-7. Following a turnover by San Francisco, Vikings K Dan Bailey connected on a 39-yd. FG to cut the 49ers lead to 14-10 at halftime. On the opening drive of the second half, K Robbie Gould connected on a 35-yd. FG to extend the lead to 17-10. On the ensuing possession, CB Richard Sherman picked off Cousins, giving the 49ers offense the ball at the Vikings 44-yd. line. The offense responded with 8 consecutive running plays, including a 2-yd. TD run by Coleman, his 2nd TD of the game. Following a punt by P Mitch Wishnowsky, RB Raheem Mostert recovered a muffed return by CB Marcus Sherels on special teams, giving the 49ers the ball back on the Vikings 10-yd. line. The turnover led to a 21-yd FG by Gould and a 27-10 lead. The 49ers defense registered 6.0 sacks of Cousins and held the Vikings to 147 net yds. (21 rushing and 126 passing). The 147 net yds. allowed were the fewest in a postseason game in franchise history. With the win, San Francisco advances to the NFC Championship Game for the 14th time since 1980 and the first time since 2013.

Vikings 7 3 0 0 - 10 **49ers** 7 7 10 3 - 27

49ers—Bourne 3 pass from Garoppolo (Gould kick)

Vikings— Diggs 41 pass from Cousins (Bailey kick)

49ers— Coleman 1 run (Gould kick)

Vikings— Bailey 39 FG

49ers— Gould 35 FG

49ers— Coleman 2 run (Gould kick)

49ers— Gould 21 FG





49ers 37, Packers 20 NFC Championship January 19 at Levi's Stadium (Santa Clara, CA)

The 49ers defeated the Green Bay Packers, 37-20, in the NFC Championship Game to advance to Super Bowl LIV. This marks San Francisco's seventh trip to the Super Bowl in franchise history and the first since 2012. RB Raheem Mostert led the way for the 49ers as he rushed for 220 yds. and 4 TDs on 29 carries. His 220 rushing yds. were most rushing yds. in a single game in franchise history, regular season or postseason. The 49ers opened the scoring as RB Raheem Mostert scored on a 36-yd. TD to give San Francisco a 7-0 lead early in the 1st Qtr. On the Packers following possession, DL Nick Bosa brought down Packers QB Aaron Rodgers for a 9-yd. loss on third down, forcing Green Bay to punt. The 49ers extended their lead, as K Robbie Gould connected on a 54-yd. FG, the longest postseason FG of his career and in franchise history. The 49ers defense forced the Packers to go 3-and-out, as CB K'Waun Williams tallied a strip-sack of Rodgers on third down. On the ensuing possession, Mostert registered his 2nd TD of the game, this time on a 9-yd. TD run, extending the lead to 17-0. The Packers were moved the ball to the 49ers 25yd. line before Rodgers fumbled the snap, which was recovered by DL DeForest Buckner. The turnover led to a 27-yd. FG by Gould to make the score 20-0. With under 2:00 to play in the 1st half. CB Emmanuel Moseley intercepted Rodgers, marking his first postseason INT. The takeaway led to an 18-yd. TD run by Mostert, his 3rd TD of the game, giving the 49ers a 27-0 lead at halftime. The Packers got on the board in the 3rd Qtr., as Rodgers connected with RB Aaron Jones for a 9-yd. TD recept. to cut the lead to 27-7. The 49ers answered immediately, as Mostert recorded his 4th rushing TD of the game, this time on a 22-yd. TD run, to make the score 34-7. The Packers responded again, as Jones scored on a 1-yd. TD run, cutting the score to 34-13. Following a 49ers punt, Green Bay found the end zone again, as Rodgers connected with TE Jace Sternberger for an 8-yd. TD recept., trimming the 49ers lead to 34-20. QB Jimmy Garoppolo and the 49ers offense put together a 10-play, 49-yd. drive that was capped off by Gould knocking in a 49-yd. FG to extend the lead to 37-20. On the Packers final drive of the game, DL Arik Armstead registered a strip-sack of Rodgers and, two plays later, Rodgers picked off by CB Richard Sherman, his 2nd INT of the postseason, to seal the win.

Packers 0 0 7 13 - 20 **49ers** 7 20 7 3 - 37

49ers -- Mostert 36 run (Gould kick)

49ers- Gould 54 FG

49ers- Mostert 9 run (Gould kick)

49ers-Gould 27 FG

49ers- Mostert 18 run (Gould kick)

Packers— Jones 9 pass from Rodgers (Crosby kick)

49ers— Mostert 22 run (Gould kick)

Packers— Jones 1 run (pass failed)

Packers— Sternberger 8 pass from Rodgers (Crosby kick)

49ers— Gould 42 FG

Chiefs 31, 49ers 20 Super Bowl LIV February 2 at Hard Rock Stadium (Miami Gardens, FL)

In Super Bowl LIV, San Francisco fell to the Kansas City Chiefs, 20-31. After forcing a 3-and-out on the first drive of the game, QB Jimmy Garoppolo engineered a 10-play, 62 yd. drive that was capped off by a 38-yd. FG by K Robbie Gould to give the 49ers and early 3-0 lead. On the following drive, DL DeForest Buckner and NT Earl Mitchell combined to sack Chiefs QB Patrick Mahomes and DB Jimmie Ward forced a Mahomes fumble, but Kansas City was still able to get on the scoreboard as Mahomes scored on a 1-yd. TD run to make the score 3-7. Following a 49ers turnover early in the 2nd Qtr., the Chiefs extended the lead as K Harrison Butker knocked in a 31-yd. FG, making the score 3-10. The 49ers responded, as Garoppolo led the team on a 7-play, 80yd. drive, that was punctuated on a 15-yd. TD recept. by FB Kyle Juszczyk to tie the score, 10-10 at halftime. San Francisco began the 2nd half with a 9-play, 60 yd. drive that was capped off by a 42-yd. FG by Gould, as the 49ers took a 13-10. On the Chiefs next possession, DL Nick Bosa registered a strip-sack of Mahomes, but the Chiefs were able to recover. On the next play, Mahomes was intercepted by LB Fred Warner, marking his first career postseason INT. Warner's INT led to a 6-play, 55yd. TD drive, as RB Raheem Mostert scored on a 1-yd. TD run, making the score 20-10. To open the 4th Qtr.. Mahomes was sacked by Buckner, who registered 1.5 sacks on the night and DB Tarvarius Moore intercepted a Mahomes deep in 49ers territory. After the 49ers were forced to punt, Mahomes connected with WR Tyreek Hill on 44-yd. pass that helped set up a 1-yd. TD pass from Mahomes found TE Travis Kelce to cut the 49ers lead to 20-17. The Chiefs took over the lead on their next possession as Mahomes found RB Damien Williams for a 5-yd. TD recept. to make the score 20-24. Kansas City sealed the victory as Williams scored on a 38-yd. TD run, making the score 20-31.

49ers 3 7 10 0 - 20 **Chiefs** 7 3 0 21 - 31

49ers-Gould 38 FG

Chiefs- Mahomes 1 run (Butker kick)

Chiefs— Butker 31 FG

49ers— Juszczyk 15 pass from Garoppolo (Gould kick)

49ers-Gould 42 FG

49ers— Mostert 1 run (Gould kick)

Chiefs— Kelce 1 pass from Mahomes (Butker kick)

Chiefs— Williams 5 pass from Mahomes (Butker kick)

Chiefs— Williams 38 run (Butker kick)



49ERS NFL COMPOSITE RECORDS

(1950-PRESENT)

	CURRENT I	NFC TEAMS			CURRENT A	AFC TEAMS	
OPPONENT	REG. SEASON	PLAYOFFS	TOTAL	OPPONENT	REG. SEASON	PLAYOFFS	TOTAL
Arizona	32-27	-	32-27	Baltimore	2–4	0-1	2-5
Atlanta	46-31-1	1–1	47-32-1	Buffalo	6–7	_	6–7
Carolina	8-13	1-0	9-13	Cincinnati	10-4	2-0	12-4
Chicago	31-32-1	3-0	34-32-1	Cleveland	8-12	_	8-12
Dallas	15-14-1	2–5	17-19-1	Denver	7–7	1-0	8–7
Detroit	37-27-1	1–1	38-28-1	Houston	3–1	_	3–1
Green Bay	28-33-1	4–4	32-37-1	Indianapolis	18-26	_	18-26
L.A. Rams	72-67-3	1-0	73-67-3	Jacksonville	3–2	_	3–2
Minnesota	19-22-1	5–1	24-23-1	Kansas City	7–6	0-1	7–7
New Orleans	48-27-2	1-0	49-27-2	Las Vegas	7–7	_	7–7
N.Y. Giants	17–17	4–4	21-21	L.A. Chargers	6–8	1-0	7–8
Philadelphia	18-14-1	1-0	19-14-1	Miami	5–8	1-0	6–8
Seattle	17–27	0-1	17–28	New England	9–5	_	9–5
Tampa Bay	18–6	0-1	18–7	N.Y. Jets	11–3	_	11–3
Washington	18-11-1	3–1	21-12-1	Pittsburgh	12-10	_	12-10
-				Tennessee	9–5	_	9–5

49ERS CHAMPIONSHIPS

(1950-PRESENT)

YEAR	RECORD	FINISH
1970	11-4-1	NFC West Champions
1971	10–6	NFC West Champions
1972	8-6-1	NFC West Champions
1981	16-3	Super Bowl XVI Champions
1983	11–7	NFC West Champions
1984	18–1	Super Bowl XIX Champions
1986	10-6-1	NFC West Champions
1987	13-3	NFC West Champions
1988	13–6	Super Bowl XXIII Champions
1989	17–2	Super Bowl XXIV Champions
1990	15-3	NFC West Champions
1992	15-3	NFC West Champions
1993	11–7	NFC West Champions
1994	16-3	Super Bowl XXIX Champions
1995	11–6	NFC West Champions
1997	14-4	NFC West Champions
2002	11–7	NFC West Champions
2011	14-4	NFC West Champions
2012	13-5-1	NFC Champions
2019	15–4	NFC Champions

49ERS YEARLY RESULTS

ALL-AMERICA FOOTBALL CONFERENCE [1946-49]

		1946 (9-5)	
		Lawrence T. Shaw, Coach	
L	7	New York Yanks, S-8	21
W	21	Miami Seahawks, S-15	14
W	32	Brooklyn Dodgers, S-22	13
L	7	at Chicago Rockets, S-29	21
W	34	at Miami Seahawks, 0-7	7
W	23	at Los Angeles Dons, 0-12	14
L	14	at Buffalo Bisons, 0-18	17
W	34	at Cleveland Browns, 0-27	20
W	27	Buffalo Bisons, N-2	14
L	7	Cleveland Browns, N-10	14
L	9	at New York Yanks, N-17	10
W	30	at Brooklyn Dodgers, N-24	14
W	14	Chicago Rockets, N-30	0
W	48	Los Angeles Dons, D-8	7
	307		189

	1947 (8-4-2)									
		Lawrence T. Shaw, Coach								
W	23	Brooklyn Dodgers, A-31	7							
W	17	Los Angeles Dons, S-7	14							
W	14	Baltimore Colts, S-14	7							
L	16	New York Yanks, S-21	21							
W	41	at Buffalo Bills, S-28	24							
Τ	28	at Baltimore Colts, 0-5	28							
W	42	Chicago Rockets, 0-12	28							
L	7	Cleveland Browns, 0-26	14							
W	26	at Los Angeles Dons, N-2	16							
L	16	at New York Yanks, N-9	24							
L	14	at Cleveland Browns, N-16	37							
W	41	at Chicago Rockets, N-21	16							
W	21	at Brooklyn Dodgers, N-27	7							
<u>T</u>	21	Buffalo Bills, D-7	21							
	327		264							

		1948 (12-2)	
		Lawrence T. Shaw, Coach	
W	35	Buffalo Bills, A-29	14
W	36	Brooklyn Dodgers, S-5	20
W	41	New York Yanks, S-12	0
W	36	Los Angeles Dons, S-19	14
W	38	at Buffalo Bills, S-26	28
W	31	at Chicago Rockets, 0-1	14
W	56	at Baltimore Colts, 0-10	14
W	21	at New York Yanks, 0-17	7
W	21	Baltimore Colts, 0–24	10
W	44	Chicago Rockets, N-7	21
L	7	at Cleveland Browns, N-14	14
W	63	at Brooklyn Dodgers, N-21	40
L	28	Cleveland Browns, N-28	31
W	38	at Los Angeles Dons, D-5	21
	495		248

		1949 (9-3/10-4)	
		Lawrence T. Shaw, Coach	
W	31	Baltimore Colts, A-28	17
W	42	Chicago Hornets, S-4	7
W	42	Los Angeles Dons, S-18	14
L	17	at Buffalo Bills, S-25	28
W	42	at Chicago Hornets, S-30	24
W	56	Cleveland Browns, 0-9	28
W	51	Buffalo Bills, 0-16	7
L	3	at New York Yanks, 0-23	24
L	28	at Cleveland Browns, 0-30	30
W	28	at Baltimore Colts, N-6	10
W	41	at Los Angeles Dons, 11-13	24
W	35	New York Yanks, N-27	14
	416		227
		AAFC PLAYOFF - DEC. 4	
		(at San Francisco – Kezar)	

AAFC CHAMPIONSHIP GAME - DEC. 11

(at Cleveland)
L 7 at Cleveland Browns 21

New York Yanks

W 17



49ERS YEARLY RESULTS AND STATISTICS NATIONAL FOOTBALL LEAGUE (1950-PRESENT)

		1950 (3-9)	
		Lawrence T. Shaw, Coach	
L	17	New York Yanks (29,600), S-17	21
L	20	Chicago Bears (35,558), S-24	32
L	14	Los Angeles Rams (27,262), 0-1	35
L	7	at Detroit (17,337), 0-8	24
L	24	at New York Yanks (5,740), 0-12	29
W	28	Detroit (27,350), 0-22	27
W	17	Baltimore (14,800), 0-29	14
L	21	at Los Angeles Rams (15,952), N-5	28
L	14	at Cleveland (28,786), N-12	34
L	0	at Chicago Bears (35,105), N-19	17
L	21	at Green Bay (13,186), N-26	25
W	30	Green Bay (19,204), D-10	14
	213		300

TEAM STATISTICS								49ers			0	
TOTAL FIRST DOW							•	201			0pp 204	
By Rushing								107			111	
By Passing	,							83			81	
By Penaltie								11			12	
TOTAL YARDS GAIN								3,830		3	951	
By Rushing								1,955			662	
By Passing	,							1,875			289	
TOTAL PLAYS FROM	I SCRI	MM	AGE					906			903	
Rushes								460			443	
Average Ga	ain Per	Rus	sh					4.25		;	3.75	
FORWARD PASSES			ED					326			347	
Number Co								164			164	
Per Cent Co								50.3			47.3	
Yards Lost								325			248	
Passes Had								25			22	
Yards Gain								5.8			6.6	
Yards Gain	ea Per	Cor	npie	lion				11.4			14.0	
PUNTS Tatal Yanda	4 [· · · · · ·	_					63		0	62	
Total Yarda	•	'uiii	S					2,440 38.7			443 39.4	
Average Le Net avg. pe								32.0			39.4 32.2	
KICKOFF RETURNS								45			61	
Total Yards		har						800		1	014	
Average Le			turn					20.0		24.7		
PENALTIES	nigui c	,, ,,,	, tuiii					93		71		
Yards Pena	lized										599	
Net Loss/G	ain					-252 2					252	
FUMBLES						35					39	
Own Fumb	les Re	COV	ered			14					18	
Opponents	' Fumb	oles	Rec	overe	d	21 21					21	
FIELD GOALS								4			7	
Field Goals		pte	t					8			14	
TOTAL POINTS SCO								213			300	
Touchdowr								29			40	
Touchdowr		-				14					17	
Touchdowr								14			16	
Touchdowr		ns						1			7	
Extra Point Safeties	S							27 0			35 2	
SCORING	TDs	Dii	Da	Int	E.	ко	Dii	PAT	FG	s	Pts	
Soltau, Gordy	1 1	nu 0	га 1	0	0	0	0	26/28	4/7	0	44	
Perry, Joe	6	5	i	0	0	0	0	0/0	0/0	0	36	
Cason, Jim	4	1	3	0	0	0	0	0/0	0/0	0	24	
Albert, Frank	3	3	0	0	0	0	0	0/0	0/0	0	18	
Beals, Alyn	3	0	3	0	0	0	0	0/0	0/0	0	18	
Strzykalski, John	3	2	1	0	0	0	0	0/0	0/0	0	18	
Sitko, Emil	3	1	2	0	0	0	0	0/0	0/0	0	18	
Gehrke, Fred	2	1	1	0	0	0	0	0/0	0/0	0	12	
Banducci, Bruno	1	0	1	0	0	0	0	0/0	0/0	0	6	
Livingston, Howie	1	0	0	1	0	0	0	0/0	0/0	0	6	
Salata, Paul	1	0	1	0	0	0	0	0/0	0/0	0	6	
Standlee, Norm	1	1	0	0	0	0	0	0/0	0/0	0	6	
Nix, Jack	0	0	0	0	0	0	0	1/1	0/0	0	1	
49ERS	29 40	14	14 16	1	0	0	0	27/29	4/7	_	213 300	
OPPONENTS Rookie Names in Itali		17	10	3	3	1	U	35/39	7/14	2	300	
HOUNIO MAHIGO III ILAI	00											

DUCUINO		Valo			TD
RUSHING	Att	Yds	Avg	LG	TD
Perry, Joe	124	647	5.2	78t	5
Strzykalski, John	136	612	4.5	38	2
Albert, Frank	53	272	5.1	42	3
Cason, Jim	38	129	3.4	24t	1
Sitko, Emil	23	105	4.6	15	1
Cathcart, Sam	33	76	2.3	17	0
Gehrke, Fred	22	69	3.1	12	1
Standlee, Norm	12	23	1.9	8	1
Wagner, Lowell	2	5	2.5	3	0
Cathcart, Royal	3	5	1.7	3	0
Powers, Jim	3	4	1.3	3	0
Lillywhite, Verl	7	4	0.6	5	0
Garlin, Don	3	3	1.0	2	0
Shoener, Hal	1	1	1.0	1	0
49ERS	460	1,955	4.3	78t	14
OPPONENTS	443	1,662	3.8	57t	17
RECEIVING	No	Yds	Avg	LG	TD
Loyd, Alex	32	402	12.6	38	0
Cason, Jim	30	374	12.5	43	3
Strzykalski, John	24	187	7.8	28	1
Beals, Alyn	22	315	14.3	38	3
Soltau, Gordy	14	170	12.1	28	1
Perry, Joe	13	69	5.3	16	i
Nix, Jack	9	114	12.7	50	Ó
Cathcart, Sam	7	99	14.1	24	0
Salata, Paul	5	46	9.2	17	1
	3	43	14.3	28t	2
Sitko, Emil	3				1
Gehrke, Fred		29	9.7	13	
Bruce, Gail	1	10	10.0	10	0
Lillywhite, Verl	. 1	6	6.0	6	0
Banducci, Bruno	Lat			11t	1
49ERS	164	1,875	11.4	50	14
OPPONENTS	164	2,289	14.0	72t	16
INTERCEPTIONS	No	Yds	Avg	LG	TD
Powers, Jim	5	42	8.4	26	0
Livingston, Howie	4	99	24.8	35t	1
Wagner, Lowell	4	12	3.0	8	0
Cathcart, Sam	3	58	19.3	19	0
Grgich, Visco	1	37	37.0	37	0
Cason, Jim	1	22	22.0	22	0
Shoener, Hal	1	14	14.0	14	0
Lillywhite, Verl	1	11	11.0	11	0
Wismann, Pete	1	5	5.0	5	0
Bruce, Gail	1	4	4.0	4	0
49ERS	22	304	13.8	37	ĭ
OPPONENTS	25	429	17.2	50	3
KICKOFF RETURNS	No	Yds	Avg	LG	TD
Cathcart, Sam	13	311	23.9	62	0
Perry, Joe	12	223	18.6	27	0
Shoener, Hal				17	0
	4	53 57	13.3		
Gehrke, Fred	2	57	28.5	32	0
Cason, Jim	2	48	24.0	25	0
Lillywhite, Verl	2	36	18.0	21	0
Garlin, Don	1	24	24.0	24	0
Sandifer, Dan	1	19	19.0	19	0
Standlee, Norm	1	17	17.0	17	0
Matthews, Clay	1	10	10.0	10	0
Evans, Ray	1	2	2.0	2	0
49ERS	40	800	20.0	62	0
OPPONENTS	41	1,014	24.7	37	1
PUNT RETURNS	No	Yds	Avg	LG	TD
Cason, Jim	11	173	15.7	33	0
Cathcart, Sam	16	185	11.6	29	0
Gehrke, Fred	5	44	8.8	19	0
Wagner, Lowell	1	4	4.0	4	0
49ERS	33	406	12.3	33	0
OPPONENTS	37	413	11.2	27	Ō
PUNTING	No	Yds	Avg	LG	Blk
Lillywhite, Verl	26	1,016	39.1	57	0
Albert, Frank	37	1,424	38.5	64	1
49ERS	63	2,440	38.7	64	1
OPPONENTS	62	2,443	39.4	57	Ö
PASSING Att	Comp	Pct Yds	LG TD	Int	QB
Albert, Frank 306	155	50.7 1,767	43 14	23	52.3
Powers, Jim 20	9	45.0 108	50 0	2	22.5
49ERS 326	164	50.3 1,875	50 14	25	50.3
OPPONENTS 347	164	47.3 2,289	72t 16	22	57.9
	104	77.0 2,203	, 21 10		01.0



1951 (7-4-1)									
		Lawrence T. Shaw, Coach							
W	24	Cleveland (48,263), S-30	10						
L	14	at Philadelphia (23,827), 0-6	21						
W	28	at Pittsburgh (27,124), 0-14	24						
L	7	at Chicago Bears (42,296), 0-21	13						
W	44	Los Angeles Rams (49,538), 0-28	17						
L	16	at Los Angeles Rams (54,346), N-4	23						
W	19	New York Yanks (25,538), N-11	14						
L	21	Chicago Cards (19,658), N-18	27						
T	10	at New York Yanks (10,184), N-25	10						
W	20	at Detroit (46,467), D-2	10						
W	31	Green Bay (15,121), D-9	19						
W	21	Detroit (27,276), D-16	17						
	255		205						

TEAM STATISTICS								49ers			Орр
TOTAL FIRST DOW								237			188
By Rushin	,							134			91
By Passing								92			84
By Penaltie								11		_	13
TOTAL YARDS GAIN								4,321			,862
By Rushing	-							2,366			,549
By Passing	,							1,955		2	,313
TOTAL PLAYS FROI	VI SCR	IIVIIV	AGE					915			900
Rushes	ain Da	. D	. -					523			417
Average G								4.5			3.7
FORWARD PASSES			ΕD					281			353
Number Cont Cont Cont								154 54.8			158 44.8
Per Cent C											
Yards Lost								308			212
Passes Ha								9 7.0			33 6.5
Yards Gain Yards Gain				tion				7.0 12.7			0.5
	eu rei	COI	lipie	LIUII				54			70
PUNTS Total Varda	an of	Dunt						54 2,354		2	
Total Yarda Average Le		Pulli	S					2,354 43.6			,826 40.4
Net avg. p	•	ŧ						39.4			33.4
Net avg. pi KICKOFF RETURNS		ι						53			49
Total Yards		nod						820			957
Average Le			turn					21.6			21.8
PENALTIES	ziigui (טו וונ	tuiii					75			68
Yards Pena	horila							694			526
Net Loss/G								-168			168
FUMBLES	iaiii					26 22					
Own Fumb	iles Re	rove	ered					6			13
Opponents				overe	М			9			20
FIELD GOALS	i uiii	DIGO	1100	DVCIC	u			6			13
Field Goals	Atten	nte	h					18			24
TOTAL POINTS SCO		ipto						255			205
Touchdow		red						34			24
Touchdow			ı					19			9
Touchdow								14			15
Touchdow		-						1			0
Extra Point								31			22
Safeties	.0							1			0
SCORING	TDs	Rıı	Pa	Int	Fir	KO	PII	PAT	FG	s	Pts
Soltau, Gordy	7	0	7	0	0	0	0	30/32	6/18		90
Arenas, Joe	4	-	1	0	0	0	0	0/0	0/0	0	24
Perry, Joe	4		1	0	0	0	0	0/0	0/0	0	24
Albert, Frank	3	-	0	0	0	0	0	0/0	0/0	0	18
Strzykalski, John	3	3	0	0	0	0	0	0/0	0/0	0	18
Wilson, Billy	3	0	3	0	0	0	0	0/0	0/0	0	18
Lillywhite, Verl	2			0	0	0	0	0/0	0/0		12
Monachino, Jim	2	2	0	0	0	0	0	0/0	0/0	0	12
Schabarum, Pete	2	2	0	0	0	0	0	0/0	0/0	0	12
Cason, Jim	1	0	0	1	0	0	0	0/0	0/0	0	6
Jessup, Bill	1	0	1	0	0	0	0	0/0	0/0	0	6
Nomellini, Leo	1	0	0	0	0	0	1	0/0	0/0	0	6
,	1	1	0	0	0	0	0	0/0	0/0	0	6
Tittle, Y.A.		0	0	0	0	0	0	0/0	0/0	1	2
,	U	-					0	1/1	0/0	0	1
Tanner, Hampton	0	U	0	()	()	()					
Tanner, Hampton Bruce, Gail	0	0 18	0 14	0 1	0	0					
Tittle, Y.A. Tanner, Hampton Bruce, Gail 49ERS OPPONENTS		0 18 9	0 14 15	0 1 0	0 0 0	0 0	1 0	31/33 22/24	6/18	1	255 205

RUSHING Perry, Joe Lillywhite, Verl Schabarum, Pete Strzykalski, John Arenas, Joe Strickland, Bishop Albert, Frank Monachino, Jim Standlee, Norm White, Bob Tittle, Y.A. Cason, Jim Soltau, Gordy 49ERS OPPONENTS	Att 136 67 76 81 34 35 21 16 8 13 1 1 523 417	Yds 677 397 311 296 183 165 146 74 65 33 18 5 -4 2,366 1,549	Avg 5.0 5.9 4.1 3.7 5.4 4.9 4.2 3.5 4.1 4.1 1.4 5.0 -4.0 4.5 3.7	LG 58t 60t 67 13 15 15 34 7 13 9 5 5 -4 67 61	TD 3 1 2 3 3 0 3 2 0 1 0 0 18 9
RECEIVING Soltau, Gordy Wilson, Billy Perry, Joe Beals, Alyn Strzykalski, John Lillywhite, Verl Schabarum, Pete Jessup, Bill White, Bob Arenas, Joe Berry, Rex Cason, Jim Monachino, Jim Johnson, Bill 49ERS OPPONENTS	No 59 18 18 12 12 11 10 7 3 1 1 1 1 0 154 158	Yds 826 268 167 126 105 125 162 99 36 12 12 8 6 3 1,955 2,313	Avg 14.0 14.9 9.3 10.5 8.8 11.4 16.2 14.1 12.0 12.0 8.0 6.0 0.0 12.7 14.6	LG 48t 38 35 22 13 29 47 31 22 12t 12 8 6 3 48t 81t	7 3 1 0 0 1 0 1 0 1 0 0 1 0 0 1 0 0 1 0 0 1 0 0 1 0 0 0 0 0 0 0 0 0 0 0 0 0 0 0 0 0 0 0 0
INTERCEPTIONS Wagner, Lowell Cason, Jim Berry, Rex Powers, Jim Lillywhite, Verl Wismann, Pete Carapella, AI White, Bob Brown, Hardy 49ERS OPPONENTS	No 9 8 4 4 3 2 1 1 1 3 3 19	Yds 115 147 77 73 47 12 11 11 5 498 223	Avg 12.8 18.4 19.3 15.7 6.0 11.0 5.0 15.1	LG 40 65t 38 28 24 10 11 11 5 65t 62	TD 0 1 0 0 0 0 0 0 0 0 0 0 0 0 0 0 0 0 0
KICKOFF RETURNS Arenas, Joe Cason, Jim Nomellini, Leo Perry, Joe Strickland, Bishop Collins, Ray Banducci, Bruno Wilson, Billy 49ERS OPPONENTS	No 21 10 2 1 1 1 1 1 38 44	Yds 542 196 27 32 14 6 3 0 820 957	Avg 25.8 19.6 13.5 32.0 14.0 6.0 3.0 0.0 21.6 21.8	49 41 16 32 14 6 3 0 49	TD 0 0 0 0 0 0 0 0 0 0 0 0 0 0 0 0 0 0 0
PUNT RETURNS Arenas, Joe Cason, Jim Nomellini, Leo 49ERS OPPONENTS PUNTING Albert, Frank	No 21 13 1 35 21 No 34	Yds 272 115 20 407 140 Yds 1,506	Avg 13.0 8.9 20.0 11.6 6.7 Avg 44.3	LG 51 20 20t 51 58 LG 66	TD 0 0 1 1 0 Blk 0
Lillywhite, Verl 49ERS OPPONENTS PASSING Att Tittle, Y.A. 114 Albert, Frank Perry, Joe 1 49ERS 281 OPPONENTS 353	20 54 70 Comp 63 5 90 5 1 10 154 5	848 2,354 2,826 Pct Yds 5.3 808 4.2 1,116 0.0 31 4.8 1,955 4.8 2,313	42.4 43.6 40.4 LG TD 48t 8 47 5 31t 1 48t 14 81t 15	75 75 67 Int 9 10 0 19 33	0 0 1 QB 68.2 60.2 158.3 65.2 41.9



		<i>1952 (7-5)</i>	
		Lawrence T. Shaw, Coach	
W	17	Detroit (52,750), S-28	3
W	37	at Dallas Texans (12,566), 0-5	14
W	28	at Detroit (42,842), 0-12	0
W	40	at Chicago Bears (46,338), 0-19	16
W	48	Dallas Texans (26,887), 0-26	21
L	17	Chicago Bears (58,255), N-2	20
L	14	at New York Giants (54,230), N-9	23
W	23	at Washington (30,863), N-16	17
L	9	at Los Angeles Rams (64,450), N-23	35
L	21	Los Angeles Rams (49,420), N-30	34
L	7	Pittsburgh (13,886), D-7	24
W	24	Green Bay (17,579), D-14	14
	285		221

By Rushing 97 8 By Passing 104 104 By Penalties 12 12 TOTAL YARDS GAINED 4,276 3,48 By Rushing 1,905 1,50 By Passing 2,371 1,97 TOTAL PLAYS FROM SCRIMMAGE 884 88 Rushes 421 44 Average Gain Per Rush 5.0 3 FORWARD PASSES ATTEMPTED 342 3 Number Completed 174 19 Per Cent Completed 51.8 44 Yards Lost Passing 396 29 Passes Had Intercepted 23 23 Yards Lost Passing 396 29 Yards Gained Per Pass 5.8 44 Yards Gained Per Completion 13.6 12 PUNTS 68 12 Total Yardage of Punts 2,899 3,2 Average Length 42.6 41 Net Lavs, Per punt 36.8 34 KICKOFF RETURNS	TEAM STATISTI	CS		4	49ers		Орр
By Passing 104 By Penalties 12 TOTAL YARDS GAINED 4,276 3,48 By Rushing 1,905 1,51 By Passing 2,371 1,93 TOTAL PLAYS FROM SCRIMMAGE 884 88 Rushes 421 44 Average Gain Per Rush 5.0 3 FORWARD PASSES ATTEMPTED 342 3x Number Completed 174 11 Per Cent Completed 51.8 44 Yards Lost Passing 396 23 Passes Had Intercepted 23 23 Yards Gained Per Pass 5.8 4 Yards Gained Per Completion 13.6 12 PUNTS 68 12 Total Yardage of Punts 2,899 3,2 Average Length 42.6 41 Net avg. per punt 36.8 34 KICKOFF RETURNS 58 1 Total Yards Returned 798 1,2 Average Length of Return 22.2	TOTAL FIRST DO)WNS			213		167
By Penalties 12 TOTAL YARDS GAINED 4,276 3,48 By Rushing 1,905 1,50 By Passing 2,371 1,90 TOTAL PLAYS FROM SCRIMMAGE 884 88 Rushes 421 44 Average Gain Per Rush 5.0 3 FORWARD PASSES ATTEMPTED 342 34 Number Completed 174 11 Per Cent Completed 51.8 44 Yards Lost Passing 396 29 Passes Had Intercepted 23 23 Yards Gained Per Pass 5.8 4 Yards Gained Per Completion 13.6 12 PUNTS 68 12 Total Yardage of Punts 2,899 3,2 Average Length 42.6 41 Net avg. per punt 36.8 34 KICKOFF RETURNS 58 9 Total Yards Returned 798 1,2 Average Length of Return 22.2 23 PENALTIES <t< td=""><td>By Rush</td><td>ing</td><td></td><td></td><td>97</td><td></td><td>81</td></t<>	By Rush	ing			97		81
TOTAL YARDS GAINED 4,276 3,48 By Rushing 1,905 1,50 By Passing 2,371 1,90 TOTAL PLAYS FROM SCRIMMAGE 884 88 Rushes 421 44 Average Gain Per Rush 5.0 3 FORWARD PASSES ATTEMPTED 342 3 Number Completed 174 19 Per Cent Completed 51.8 44 Yards Lost Passing 396 29 Passes Had Intercepted 23 44 Yards Lost Passing 396 29 Passes Had Intercepted 23 44 Yards Cained Per Pass 5.8 4 Yards Gained Per Completion 13.6 12 PUNTS 68 5 Total Yardage of Punts 2,899 3,2 Average Length 42.6 41 Net avg. per punt 36.8 34 KICKOFF RETURNS 58 5 Total Yards Returned 798 1,2 Aver	By Pass	ing			104		76
By Rushing 1,905 1,505 By Passing 2,371 1,935 TOTAL PLAYS FROM SCRIMMAGE 884 86 Rushes 421 44 Average Gain Per Rush 5.0 3 FORWARD PASSES ATTEMPTED 342 3 Number Completed 174 11 Per Cent Completed 51.8 44 Yards Lost Passing 396 29 Passes Had Intercepted 23 3 Yards Gained Per Pass 5.8 4 Yards Gained Per Completion 13.6 12 PUNTS 68 5 Total Yardage of Punts 2,899 3,2 Average Length 42.6 41 Net avg. per punt 36.8 34 KICKOFF RETURNS 58 3 Total Yards Returned 798 1,2 Average Length of Return 22.2 23 PENALTIES 79 6 Net Loss/Gain -98 5 FUMBLES	By Pena	lties			12		10
By Passing 2,371 1,93 TOTAL PLAYS FROM SCRIMMAGE 884 88 Rushes 421 44 Average Gain Per Rush 5.0 3 FORWARD PASSES ATTEMPTED 342 3 Number Completed 174 1! Per Cent Completed 51.8 44 Yards Lost Passing 396 29 Passes Had Intercepted 23 396 Yards Cained Per Pass 5.8 4 Yards Gained Per Completion 13.6 12 PUNTS 68 5 Total Yardage of Punts 2,899 3,2 Average Length 42.6 41 Net avg. per punt 36.8 34 KICKOFF RETURNS 58 12 Total Yards Returned 798 1,2 Average Length of Return 22.2 23 PENALTIES 79 6 Net Loss/Gain -98 5 FUMBLES 26 5 Own Fumbles Recovered	TOTAL YARDS G	AINED			4,276		3,495
TOTAL PLAYS FROM SCRIMMAGE 884 88 Rushes 421 44 Average Gain Per Rush 5.0 3 FORWARD PASSES ATTEMPTED 342 3 Number Completed 174 1! Per Cent Completed 51.8 44 Yards Lost Passing 396 2! Passes Had Intercepted 23 Yards Gained Per Pass 5.8 4 Yards Gained Per Pass 5.8 4 4 Yards Gained Per Completion 13.6 12 PUNTS 68 5 68 Total Yardage of Punts 2,899 3,2° Average Length 42.6 41 42.6 41 Net avg. per punt 36.8 34 34 KICKOFF RETURNS 58 3 3 Total Yards Returned 798 1,2° Average Length of Return 22.2 22 PENALTIES 79 6 Net Loss/Gain -98 5 FUMBLES <td< td=""><td>By Rush</td><td>ing</td><td></td><td></td><td>1,905</td><td></td><td>1,566</td></td<>	By Rush	ing			1,905		1,566
Rushes 421 44 Average Gain Per Rush 5.0 3 FORWARD PASSES ATTEMPTED 342 342 Number Completed 174 11 Per Cent Completed 51.8 44 Yards Lost Passing 396 29 Passes Had Intercepted 23 396 29 Yards Gained Per Pass 5.8 4 Yards Gained Per Completion 13.6 12 PUNTS 68 12 Total Yardage of Punts 2,899 3,22 Average Length 42.6 41 Net avg. per punt 36.8 34 KICKOFF RETURNS 58 3 Total Yards Returned 798 1,24 Average Length of Return 22.2 23 PENALTIES 79 9 Yards Penalized 628 55 Net Loss/Gain -98 5 FUMBLES 26 3 Own Fumbles Recovered 13 13 Opponents	By Pass	ing		:	2,371		1,929
Average Gain Per Rush FORWARD PASSES ATTEMPTED Number Completed Number Completed Per Cent Completed For Cent Cent Cent Cent Cent Cent Cent Cent	TOTAL PLAYS FF	ROM SCRIMMAGE			884		887
FORWARD PASSES ATTEMPTED 342 342 Number Completed 174 115 Per Cent Completed 51.8 44 Yards Lost Passing 396 29 Passes Had Intercepted 23 34 Yards Gained Per Pass 5.8 44 Yards Gained Per Completion 13.6 12 PUNTS 68 12 Total Yardage of Punts 2,899 3,2° Average Length 42.6 41 Net avg. per punt 36.8 34 KICKOFF RETURNS 58 3 Total Yards Returned 798 1,2° Average Length of Return 22.2 23 PENALTIES 79 6 Net Loss/Gain -98 5 FUMBLES 26 3 Own Fumbles Recovered 13 3 Opponents' Fumbles Recovered 18 18 FIELD GOALS 6 2 Field Goals Attempted 12 2 TOuchdowns Rushi	Rushes				421		412
FORWARD PASSES ATTEMPTED 342 342 Number Completed 174 115 Per Cent Completed 51.8 44 Yards Lost Passing 396 29 Passes Had Intercepted 23 34 Yards Gained Per Pass 5.8 44 Yards Gained Per Completion 13.6 12 PUNTS 68 12 Total Yardage of Punts 2,899 3,2° Average Length 42.6 41 Net avg. per punt 36.8 34 KICKOFF RETURNS 58 3 Total Yards Returned 798 1,2° Average Length of Return 22.2 23 PENALTIES 79 6 Net Loss/Gain -98 5 FUMBLES 26 3 Own Fumbles Recovered 13 3 Opponents' Fumbles Recovered 18 18 FIELD GOALS 6 2 Field Goals Attempted 12 2 TOuchdowns Rushi	Average	Gain Per Rush			5.0		3.8
Per Cent Completed 51.8 44 Yards Lost Passing 396 29 Passes Had Intercepted 23 23 Yards Gained Per Pass 5.8 4 Yards Gained Per Completion 13.6 12 PUNTS 68 12 Total Yardage of Punts 2,899 3,2 Average Length 42.6 41 Net avg. per punt 36.8 34 KICKOFF RETURNS 58 3 Total Yards Returned 798 1,2 Average Length of Return 22.2 23 PENALTIES 79 6 Net Loss/Gain -98 5 FUMBLES 26 5 Own Fumbles Recovered 13 6 Opponents' Fumbles Recovered 18 18 FIELD GOALS 6 6 Field Goals Attempted 12 2 TOTAL POINTS SCORED 285 2 Touchdowns Rushing 16 7 Touchdowns Returns					342		342
Per Cent Completed 51.8 44 Yards Lost Passing 396 29 Passes Had Intercepted 23 23 Yards Gained Per Pass 5.8 4 Yards Gained Per Completion 13.6 12 PUNTS 68 12 Total Yards Qe of Punts 2,899 3,2 Average Length 42.6 41 Net avg. per punt 36.8 34 KICKOFF RETURNS 58 9 Total Yards Returned 798 1,2 Average Length of Return 22.2 23 PENALTIES 79 0 Vards Penalized 628 55 Net Loss/Gain -98 9 FUMBLES 26 6 Own Fumbles Recovered 13 6 Opponents' Fumbles Recovered 18 7 FIELD GOALS 6 6 Field Goals Attempted 12 2 TOTAL POINTS SCORED 285 2 Touchdowns Rushing	Number	Completed			174		151
Passes Had Intercepted 23 Yards Gained Per Pass 5.8 Yards Gained Per Completion 13.6 PUNTS 68 Total Yardage of Punts 2,899 Average Length 42.6 41 Net avg. per punt 36.8 34 KICKOFF RETURNS 58 5 Total Yards Returned 798 1,2 Average Length of Return 22.2 23 PENALTIES 79 6 Net Loss/Gain -98 5 FUMBLES 26 5 Own Fumbles Recovered 13 6 Opponents' Fumbles Recovered 18 5 FIELD GOALS 6 6 Field Goals Attempted 12 5 TOTAL POINTS SCORED 285 25 Touchdowns Rushing 16 6 Touchdown Returns 3 2 Extra Points 35 6 Field Goals 6 6 Field Goals 6 6					51.8		44.2
Passes Had Intercepted 23 Yards Gained Per Pass 5.8 4 Yards Gained Per Completion 13.6 12 PUNTS 68 1 Total Yardage of Punts 2,899 3,2 Average Length 42.6 41 Net avg. per punt 36.8 34 KICKOFF RETURNS 58 5 Total Yards Returned 798 1,2 Average Length of Return 22.2 23 PENALTIES 79 6 Yards Penalized 628 53 Net Loss/Gain -98 5 FUMBLES 26 5 Own Fumbles Recovered 13 6 FIELD GOALS 6 6 Field Goals Attempted 12 5 TOTAL POINTS SCORED 285 23 Touchdowns Rushing 16 6 Touchdown Passing 19 7 Touchdown Returns 3 2 Extra Points 35 6	Yards Lo	st Passing			396		291
Yards Gained Per Completion 13.6 12 PUNTS 68 3 Total Yardage of Punts 2,899 3,2° Average Length 42.6 41 Net avg. per punt 36.8 34 KICKOFF RETURNS 58 3 Total Yards Returned 798 1,2° Average Length of Return 22.2 22 PENALTIES 79 6 Yards Penalized 628 55 Net Loss/Gain -98 5 FUMBLES 26 3 Own Fumbles Recovered 13 3 Opponents' Fumbles Recovered 18 5 FIELD GOALS 6 6 Field Goals Attempted 12 2 TOTAL POINTS SCORED 285 22 Touchdowns Rushing 16 16 Touchdown Returns 3 2 Extra Points 35 6 Field Goals 6 6 Safeties 2 2					23		17
PUNTS 68 Total Yardage of Punts 2,899 3,2° Average Length 42.6 41 Net avg. per punt 36.8 34 KICKOFF RETURNS 58 34 Total Yards Returned 798 1,2° Average Length of Return 22.2 23 PENALTIES 79 628 Yards Penalized 628 55 Net Loss/Gain -98 5 FUMBLES 26 32 Own Fumbles Recovered 13 3 Opponents' Fumbles Recovered 18 6 FIELD GOALS 6 6 Field Goals Attempted 12 2 TOTAL POINTS SCORED 285 2 Touchdowns Rushing 16 16 Touchdowns Rushing 16 17 Touchdown Returns 3 2 Extra Points 35 2 Field Goals 6 6 Safeties 2 2	Yards Ga	ained Per Pass			5.8		4.8
Total Yardage of Punts 2,899 3,2° Average Length 42.6 41 Net avg. per punt 36.8 34 KICKOFF RETURNS 58 9 Total Yards Returned 798 1,20 Average Length of Return 22.2 23 PENALTIES 79 628 55 Net Loss/Gain -98 5 Net Loss/Gain -98 5 FUMBLES 26 3 Own Fumbles Recovered 13 3 Opponents' Fumbles Recovered 18 6 FIELD GOALS 6 5 Field Goals Attempted 12 2 TOTAL POINTS SCORED 285 22 Touchdowns Rushing 16 5 Touchdowns Rushing 16 6 Touchdown Returns 3 2 Extra Points 35 2 Field Goals 6 6 Safeties 2 2	Yards Ga	ained Per Complet	ion		13.6		12.8
Average Length 42.6 41 Net avg. per punt 36.8 34 KICKOFF RETURNS 58 9 Total Yards Returned 798 1,2 Average Length of Return 22.2 23 PENALTIES 79 628 Net Loss/Gain -98 5 Net Loss/Gain -98 5 FUMBLES 26 6 Own Fumbles Recovered 13 6 Opponents' Fumbles Recovered 18 6 Field Goals Attempted 12 2 TOTAL POINTS SCORED 285 2 Touchdowns Rushing 16 6 Touchdowns Rushing 16 6 Touchdown Returns 3 2 Extra Points 35 2 Field Goals 6 6 Safeties 2	PUNTS	•			68		78
Net avg. per punt 36.8 34 KICKOFF RETURNS 58 34 Total Yards Returned 798 1,24 Average Length of Return 22.2 23 PENALTIES 79 6 Yards Penalized 628 53 Net Loss/Gain -98 55 FUMBLES 26 36 Own Fumbles Recovered 13 36 Opponents' Fumbles Recovered 18 6 Field Goals Attempted 12 25 TOTAL POINTS SCORED 285 22 Touchdowns Rushing 16 38 Touchdowns Rushing 16 17 Touchdown Returns 3 2 Extra Points 35 25 Field Goals 6 6 Safeties 2	Total Yaı	rdage of Punts		:	2,899		3,218
KICKOFF RETURNS 58 Total Yards Returned 798 1,24 Average Length of Return 22.2 23 PENALTIES 79 6 Yards Penalized 628 53 Net Loss/Gain -98 5 FUMBLES 26 3 Own Fumbles Recovered 13 6 Opponents' Fumbles Recovered 18 6 Field GoALS 6 6 Field Goals Attempted 12 2 TOTAL POINTS SCORED 285 22 Touchdowns Scored 38 3 Touchdowns Rushing 16 6 Touchdown Passing 19 7 Touchdown Returns 3 3 Extra Points 35 4 Field Goals 6 6 Safeties 2 2	Average	Length			42.6		41.3
Total Yards Returned 798 1,24 Average Length of Return 22.2 23 PENALTIES 79 0 Yards Penalized 628 53 Net Loss/Gain -98 6 FUMBLES 26 3 Own Fumbles Recovered 13 6 Opponents' Fumbles Recovered 18 6 Field Goals 6 6 Field Goals Attempted 12 2 TOTAL POINTS SCORED 285 22 Touchdowns Scored 38 3 Touchdowns Rushing 16 6 Touchdown Passing 19 7 Touchdown Returns 3 3 Extra Points 35 6 Field Goals 6 6 Safeties 2 2	Net avg.	. per punt			36.8		34.6
Average Length of Return 22.2 23 PENALTIES 79 6 Yards Penalized 628 55 Net Loss/Gain -98 9 FUMBLES 26 3 Own Fumbles Recovered 13 Opponents' Fumbles Recovered 18 FIELD GOALS 6 Field Goals Attempted 12 TOTAL POINTS SCORED 285 22 Touchdowns Scored 38 Touchdowns Rushing 16 Touchdowns Passing 19 Touchdown Returns 3 Extra Points 35 Field Goals 6 Safeties 2	KICKOFF RETUR	NS .			58		50
PENALTIES 79 6 Yards Penalized 628 53 Net Loss/Gain -98 55 FUMBLES 26 32 Own Fumbles Recovered 13 43 Opponents' Fumbles Recovered 18 6 FIELD GOALS 6 6 Field Goals Attempted 12 25 TOTAL POINTS SCORED 285 25 Touchdowns Scored 38 35 Touchdowns Rushing 16 6 Touchdown Passing 19 7 Touchdown Returns 3 2 Extra Points 35 2 Field Goals 6 6 Safeties 2 2	Total Yaı	rds Returned			798		1,242
Yards Penalized 628 55 Net Loss/Gain -98 98 FUMBLES 26 3 Own Fumbles Recovered 13 3 Opponents' Fumbles Recovered 18 18 FIELD GOALS 6 6 Field Goals Attempted 12 22 TOTAL POINTS SCORED 285 22 Touchdowns Scored 38 3 Touchdowns Rushing 16 16 Touchdown Passing 19 19 Touchdown Returns 3 3 Extra Points 35 2 Field Goals 6 6 Safeties 2	Average	Length of Return			22.2		23.9
Net Loss/Gain -98 FUMBLES 26 Own Fumbles Recovered 13 Opponents' Fumbles Recovered 18 FIELD GOALS 6 Field Goals Attempted 12 TOTAL POINTS SCORED 285 Touchdowns Scored 38 Touchdowns Rushing 16 Touchdowns Passing 19 Touchdown Returns 3 Extra Points 35 Field Goals 6 Safeties 2	PENALTIES	_			79		65
FUMBLES 26 Own Fumbles Recovered 13 Opponents' Fumbles Recovered 18 FIELD GOALS 6 Field Goals Attempted 12 TOTAL POINTS SCORED 285 23 Touchdowns Scored 38 3 Touchdowns Rushing 16 16 Touchdowns Passing 19 19 Touchdown Returns 3 2 Extra Points 35 3 Field Goals 6 6 Safeties 2 2	Yards Pe	enalized			628		530
Own Fumbles Recovered 13 Opponents' Fumbles Recovered 18 FIELD GOALS 6 Field Goals Attempted 12 TOTAL POINTS SCORED 285 Touchdowns Scored 38 Touchdowns Rushing 16 Touchdowns Passing 19 Touchdown Returns 3 Extra Points 35 Field Goals 6 Safeties 2	Net Loss	s/Gain			-98		98
Opponents' Fumbles Recovered 18 FIELD GOALS 6 Field Goals Attempted 12 TOTAL POINTS SCORED 285 Touchdowns Scored 38 Touchdowns Rushing 16 Touchdowns Passing 19 Touchdown Returns 3 Extra Points 35 Field Goals 6 Safeties 2	FUMBLES				26		31
FIELD GOALS Field Goals Attempted Field Goals Field Fiel	Own Fu	mbles Recovered			13		13
Field Goals Attempted 12 TOTAL POINTS SCORED 285 22 Touchdowns Scored 38 Touchdowns Rushing 16 Touchdowns Passing 19 Touchdown Returns 3 Extra Points 35 Field Goals 6 Safeties 2	Opponer	nts' Fumbles Reco	overed		18		13
TOTAL POINTS SCORED 285 22 Touchdowns Scored 38 3 Touchdowns Rushing 16 6 Touchdowns Passing 19 6 Touchdown Returns 3 6 Extra Points 35 6 Field Goals 6 6 Safeties 2 6	FIELD GOALS				6		10
Touchdowns Scored 38 Touchdowns Rushing 16 Touchdowns Passing 19 Touchdown Returns 3 Extra Points 35 Field Goals 6 Safeties 2	Field Go	als Attempted			12		21
Touchdowns Rushing 16 Touchdowns Passing 19 Touchdown Returns 3 Extra Points 35 Field Goals 6 Safeties 2	TOTAL POINTS S	SCORED			285		221
Touchdowns Passing 19 Touchdown Returns 3 Extra Points 35 Field Goals 6 Safeties 2	Touchdo	owns Scored			38		27
Touchdown Returns 3 Extra Points 35 Field Goals 6 Safeties 2	Touchdo	wns Rushing			16		10
Extra Points 35 Field Goals 6 Safeties 2	Touchdo	owns Passing			19		15
Field Goals 6 Safeties 2	Touchdo	own Returns			3		2
Safeties 2	Extra Po	ints			35		27
_	Field Go	als			6		10
SCORING TDs Ru Pa Int Fu KO Pu PAT FG S P	Safeties				2		1
	SCORING	TDs Ru Pa	Int Fu	KO Pu	PAT	FG	S Pts

SCORING	TDs	Ru	Pa	Int	Fu	KO	Pu	PAT	FG	s	Pts
Soltau, Gordy	7	0	7	0	0	0	0	34/36	6/12	0	94
McElhenny, Hugh	10	6	3	0	0	0	1	0/0	0/0	0	60
Perry, Joe	8	8	0	0	0	0	0	0/0	0/0	0	48
White, Bob	3	1	2	0	0	0	0	0/0	0/0	0	18
Wilson, Billy	3	0	3	0	0	0	0	0/0	0/0	0	18
O'Donahue, Pat	1	0	0	0	0	0	1	1/1	0/0	0	7
Albert, Frank	1	1	0	0	0	0	0	0/0	0/0	0	6
Aldridge, Ben	1	0	1	0	0	0	0	0/0	0/0	0	6
Arenas, Joe	1	0	1	0	0	0	0	0/0	0/0	0	6
Boone, J.R.	1	0	1	0	0	0	0	0/0	0/0	0	6
Burke, Don	1	0	0	1	0	0	0	0/0	0/0	0	6
Jessup, Bill	1	0	1	0	0	0	0	0/0	0/0	0	6
Momsen, Bob	0	0	0	0	0	0	0	0/0	0/0	1	2
Powell, Charlie	0	0	0	0	0	0	0	0/0	0/0	1	2
49ERS	38	16	19	1	0	0	2	35/37	6/12	2	285
OPPONENTS	27	10	15	0	1	0	1	27/27	10/21	1	221
Rookie Names in Itali	cs										

RUSHING Perry, Joe McElhenny, Hugh Arenas, Joe Albert, Frank Boone, J.R. Strzykalski, John Aldridge, Ben White, Bob Cathcart, Sam Standlee, Norm Berry, Rex Nomellini, Leo Meyers, Bob Tittle, Y.A. 49ERS OPPONENTS	Att 158 98 44 22 24 16 13 24 6 2 1 1 1 1 1 1 1	Yds 725 684 183 87 72 53 36 33 21 8 7 5 2 –11 1,905	Avg 4.6 7.0 4.2 4.0 3.0 3.3 2.8 1.4 3.5 4.0 7.0 5.0 2.0 -1.0 4.5 3.8	LG 78t 89t 14 29 12 11 11 17 7 9 7 5 2 4 89t 51	**TD** 8 6 0 0 1 0 0 0 0 0 0 0 0 0 16 10 0 0 0 0
RECEIVING Soltau, Gordy McElhenny, Hugh Boone, J.R. Wilson, Billy Perry, Joe White, Bob Jessup, Bill Arenas, Joe Aldridge, Ben Cathcart, Sam Henke, Ed Wagner, Lowell Strzykalski, John Banducci, Bruno 49ERS OPPONENTS	No 55 26 25 23 15 12 6 5 4 2 1 1 1 1 177 151	Yds 774 367 461 304 81 173 108 47 22 15 13 6 4 -4 2,371	Avg 14.1 14.1 18.4 13.2 5.4 14.4 18.0 9.4 5.5 7.5 13.0 6.0 4.0 -4.0 13.4 12.8	LG 49t 77 53 40 17 60 58 14 16 13 6 4 -4 77	7D 7 3 1 3 0 2 1 1 1 0 0 0 0 0 19 15
INTERCEPTIONS Wagner, Lowell Cathcart, Sam Powers, Jim Berry, Rex Cason, Jim Burke, Don Brown, Hardy 49ERS OPPONENTS KICKOFF RETURN Arenas, Joe McElhenny, Hugh	No 6 3 2 2 2 2 1 1 1 17 23	1,929 Yds 69 64 37 27 4 35 16 252 299 Yds 291 396	12.6 Avg 11.5 21.3 18.5 13.5 2.0 35.0 16.0 14.8 13.0 Avg 26.5 22.0	LG 30 30 23 23 4 35t 16 35t 38 LG 47	TD 0 0 0 0 0 1 0 TD 0 0 0 0 0 0 0 0 0 0 0 0 0 0 0 0 0
Brown, Hardy O'Donahue, Pat Burke, Don Cathcart, Sam Nomellini, Leo 49ERS OPPONENTS PUNT RETURNS	2 2 1 1 1 36 52 No	31 17 25 20 18 798 1,242 Yds	15.5 8.5 25.0 20.0 18.0 22.2 23.9 Avg	23 10 25 20 18 47 52 LG	0 0 0 0 0 0 0
McElhenny, Hugh Boone, J.R. Arenas, Joe Cathcart, Sam O'Donahue, Pat 49ERS OPPONENTS PUNTING Albert, Frank	20 11 7 1 40 29 No 68	284 66 40 23 23 436 359 Yds 2,899	14.2 6.0 5.7 23.0 23.0 10.9 12.4 Avg 42.6	94t 17 13 23 23t 94t 82t LG 70	1 0 0 1 2 1 Blk
Albert, Frank 12 Tittle, Y.A. 20 Arenas, Joe Cathcart, Sam Powers, Jim Perry, Joe	68 78 Att Comp 29 71 08 106 1 0 1 0 1 0 2 0 12 177 12 151	2,899 3,218 Pct Yds 55.0 964 51.0 1,407 0.0 0 0.0 0 0.0 0 51.8 2,371 44.2 1,929	77 11 0 0 0 0 0 0 0 0 77 19	70 66 Int 10 12 0 1 0 0 23 17	0 0 0 67.5 66.3 39.6 0.0 39.6 39.6 64.6 56.3





TEAM STATISTICS	49ers	Орр
TOTAL FIRST DOWNS	243	206
By Rushing	128	99
By Passing	99	95
By Penalties	16	12
TOTAL YARDS GAINED	4,398	3,425
By Rushing	2,230	1,548
By Passing	2,168	1,877
TOTAL PLAYS FROM SCRIMMAGE	825	830
Rushes	443	398
Average Gain Per Rush	5.0	3.9
FORWARD PASSES ATTEMPTED	322	356
Number Completed	174	173
Per Cent Completed	54.0	48.6
Yards Lost Passing	239	223
Passes Had Intercepted	19	23
Yards Gained Per Pass	6.7	5.3
Yards Gained Per Completion	12.5	10.8
PUNTS	42	60
Total Yardage of Punts	1,706	2,457
Average Length	40.6	41.0
Net avg. per punt	37.5	35.8
KICKOFF RETURNS	49	69
Number Returned	43	59
Total Yards Returned	1,105	1,264
Average Length of Return	25.7	21.4
PENALTIES	90	71
Yards Penalized	772	615
Net Loss/Gain	-157	157
FUMBLES	28	33
Own Fumbles Recovered	9	16
Opponents' Fumbles Recovered	17	19
FIELD GOALS	10	9
Field Goals Attempted	13	16
TOTAL POINTS SCORED	372	237
Touchdowns Scored	49	30
Touchdowns Rushing	26	12
Touchdowns Passing	22	17
Touchdown Returns	1	1
Extra Points	48	30
Field Goals	10	9
Safeties	0	0

SCORING	TDs	D.,	Do	Int	Fu	KO	D.,	PAT	FG	s	Pts
SCURING	IDS	nu	ra	IIIL	гu	ΝU	ru			3	PIS
Soltau, Gordy	6	0	6	0	0	0	0	48/49	10/15	0	114
Perry, Joe	13	10	3	0	0	0	0	0/0	0/3	0	78
Wilson, Billy	10	0	10	0	0	0	0	0/0	0/0	0	60
Arenas, Joe	7	6	1	0	0	0	0	0/0	0/0	0	42
Tittle, Y.A.	6	6	0	0	0	0	0	0/0	0/0	0	36
McElhenny, Hugh	5	3	2	0	0	0	0	0/0	0/0	0	30
Berry, Rex	1	0	0	1	0	0	0	0/0	0/0	0	6
Mixon, Billy	1	1	0	0	0	0	0	0/0	0/0	0	6
49ERS	49	26	22	1	0	0	0	48/49	10/18	0	372
OPPONENTS	30	12	17	0	1	0	0	30/30	9/16	0	237
Rookie Names in Italia	cs										

RUSHING	Att	Yds	Avg	LG	TD
Perry, Joe McElhenny, Hugh	192 112	1,018 503	5.3 4.5	51t 33	10 3
Arenas, Joe	72 25	380	5.3	60t	6
<i>Mixon, Billy</i> Schabarum, Pete	25 18	176 104	7.0 5.8	33 23	1 0
Tittle, Y.A. Monachino, Jim	14 4	41 10	2.9 2.5	14 5	6 0
Wagner, Lowell	1	4	4.0	4	0
Ledyard, Hal Bahnsen. Ken	1 1	3 1	3.0 1.0	3 1	0 0
Powers, Jim	3	-10	-3.3	0	0
49ERS Opponents	443 398	2,230 1,548	5.0 3.9	60t 48	26 12
RECEIVING	No	Yds	Avg	LG	TD
Wilson, Billy	51	840	16.5	61t	10
Soltau, Gordy McElhenny, Hugh	43 30	620 474	14.4 15.8	54t 71	6 2
Perry, Joe	19	191	10.1	60t	3
Arenas, Joe Schabarum, Pete	10 10	113 96	11.3 9.6	38 31	1 0
Babcock, Harry	7	59	8.4	13	0
Monachino, Jim <i>Mixon, Billy</i>	2 1	9 7	4.5 7.0	9 7	0 0
Hogland, Doug	1	-2	-2.0	-2	0
49ERS Opponents	174 173	2,407 2,100	13.8 12.1	71 66t	22 17
INTERCEPTIONS	No	Yds	Avg	LG	TD
Berry, Rex	7	142	20.3	29	1
Wagner, Lowell Bruney, Fred	6 5	135 59	22.5 11.8	32 23	0 0
Arenas, Joe	2	29	14.5	17	0
<i>Morton, John</i> Brown, Hardy	2 1	16 7	8.0 7.0	9 7	0 0
49ERS	23	388	16.9	32	1
OPPONENTS	19	204	10.7	30	0
KICKOFF RETURNS Arenas, Joe	No 16	Yds 551	Avg 34.4	LG 82	TD 0
McElhenny, Hugh	15	368	24.5	55	0
Schabarum, Pete Bruney, Fred	2 2	50 46	25.0 23.0	27 25	0 0
Perry, Joe	2	21	10.5	11	0
Babcock, Harry	2 1	3 37	1.5 37.0	3 37	0 0
Berry, Rex <i>Bahnsen, Ken</i>	1	21	21.0	21	0
Nomellini, Leo	1	5	5.0	5	0
Brown, Hardy 49ERS	1 43	3 1,105	3.0 25.7	3 82	0 0
OPPONENTS	59	1,264	21.4	78	0
PUNT RETURNS	No 15	Yds 104	Avg 6.9	LG 25	TD 0
McElhenny, Hugh Arenas, Joe	8	93	11.6	50	0
Berry, Rex	7 2	42	6.0	17	0
Schabarum, Pete Bruney, Fred	1	0 11	0.0 11.0	0 11	0 0
49ERS	33	250	7.6	50	0
OPPONENTS	27	109	4.0	13	0
PUNTING Powers, Jim	No 42	Yds 1,706	Avg 40.6	LG 55	Blk 1
49ERS	42	1,706	40.6	55	1
OPPONENTS	60	2,457	41.0	61	0
PASSING Att Tittle, Y.A. 259		ct Yds 7.5 2,121	LG TD 71t 20	Int 16	QB 84.2
Powers, Jim 49	22 44	.9 259	28 1	2	51.3
McElhenny, Hugh 3 Perry, Joe 1	2 66 1 100	5.7 13 5.0 14	11t 1 14 0	0 0	115.3 118.8
Arenas, Joe 1	0 0	0.0	0 0	0	39.6
<i>Ledyard, Hal</i> 9 49ERS 322		0.0 0 0.0 2,407	0 0 71t 22	0 18	39.6 77.8
OPPONENTS 356		3.6 1,877	66t 17	23	53.6

TD

8

9 6

1



RUSHING

Perry, Joe

Johnson, John Henry McElhenny, Hugh

Schabarum, Pete

Att

173

129

64

21

Yds

1,049

681

515

79

Avg

6.1

5.3

8.1

3.8

LG

58

38t

60t

16

		1954 (7-4-1)	
		Lawrence T. Shaw, Coach	
W	41	Washington (32,085), S-26	7
T	24	at Los Angeles Rams (79,208), 0-3	24
W	23	at G.B. in Milwaukee (15,571), 0-10	17
W	27	at Chicago Bears (42,935), 0-17	24
W	37	Detroit (58,891), 0-24	31
L	27	Chicago Bears (49,833), 0-31	31
L	34	Los Angeles Rams (58,758), N-7	42
L	7	at Detroit (58,431), N-14	48
W	31	at Pittsburgh (37,001), N-20	3
L	13	at Baltimore (23,875), N-28	17
W	35	Green Bay (32,012), D-5	0
W	10	Baltimore (25,456), D-11	7
	313		251

TEAM STATISTICS	49ers	Орр
TOTAL FIRST DOWNS	252	207
By Rushing	125	74
By Passing	109	122
By Penalties	18	11
TOTAL YARDS GAINED	4,704	4,020
By Rushing	2,498	1,371
By Passing	2,206	2,649
TOTAL PLAYS FROM SCRIMMAGE	863	800
Rushes	442	348
Average Gain Per Rush	5.7	3.9
FORWARD PASSES ATTEMPTED	340	374
Number Completed	187	193
Per Cent Completed	55.0	51.6
Yards Lost Passing	238	366
Passes Had Intercepted	12	19
Yards Gained Per Pass	6.5	7.1
Yards Gained Per Completion	11.8	13.7
PUNTS	60	59
Total Yardage of Punts	2,221	2,420
Average Length	37.0	41.0
Net avg. per punt	32.2	34.8
KICKOFF RETURNS	51	64
Number Returned	39	57
Total Yards Returned	930	1,145
Average Length of Return	23.8	20.1
PENALTIES	73	51
Yards Penalized	614	426
Net Loss/Gain	-188	188
FUMBLES	30	29
Own Fumbles Recovered	17	14
Opponents' Fumbles Recovered	18	13
FIELD GOALS	12	9
Field Goals Attempted	21	19
TOTAL POINTS SCORED	313	251
Touchdowns Scored	40	32
Touchdowns Rushing	28	8
Touchdowns Passing	10	24
Touchdown Returns	2	0
Extra Points	37	32
Field Goals	12	9
Safeties	0	0

SCORING	ΓDs	Ru	Pa	Int	Fu	KO	Pu	PAT	FG	S	Pts
Soltau, Gordy	2	0	2	0	0	0	0	31/33	11/18	0	76
Perry, Joe	8	8	0	0	0	0	0	6/7	1/3	0	57
Johnson, John Henry	/ 9	9	0	0	0	0	0	0/0	0/0	0	54
McElhenny, Hugh	6	6	0	0	0	0	0	0/0	0/0	0	36
Wilson, Billy	5	0	5	0	0	0	0	0/0	0/0	0	30
Tittle, Y.A.	4	4	0	0	0	0	0	0/0	0/0	0	24
Jessup, Bill	3	0	3	0	0	0	0	0/0	0/0	0	18
Berry, Rex	1	0	0	1	0	0	0	0/0	0/0	0	6
Brown, Hardy	1	0	0	1	0	0	0	0/0	0/0	0	6
Schabarum, Pete	1	1	0	0	0	0	0	0/0	0/0	0	6
49ERS	40	28	10	2	0	0	0	37/40	12/21	0	313
OPPONENTS	32	8	24	0	0	0	0	32/32	9/19	0	251
Rookie Names in Italics	:										

Schabarum, Pete	21	79	3.8	16	1
Arenas, Joe	11	77	7.0	26	0
Tittle, Y.A.	28	68	2.4	10	4
Mixon, Billy	7	19	2.7	7	0
Cassara, Frank	3 1	17	5.7	10	0
Galiffa, Arnie	1	2 1	2.0 1.0	2	0 0
Tidwell, Billy	2	1	0.5	3	0
Cason, Jim Jessup, Bill	1	-5	-5.0	-5	0
Brown, Pete	1	-5 -6	-6.0	-5 -6	0
49ERS	442	2,498	-0.0 5.7	60t	28
OPPONENTS	348	1,371	3.9	43t	8
RECEIVING	No	Yds	Avg	LG	TD
Wilson, Billy	60	830	13.8	43	5
Jessup, Bill	30	565	18.8	68t	3
Johnson, John Henry	28	183	6.5	34	0
Perry, Joe	26	203	7.8	70	0
Soltau, Gordy	22	316	14.4	42	2
McElhenny, Hugh	8	162	20.3	53	0
Babcock, Harry	6	91	15.2	33	0
Schabarum, Pete	4	70	17.5	42	0
Arenas, Joe	2	12	6.0	12	0
Cassara, Frank	1	12	12.0	12	0
49ERS	187	2,444	13.1	70	10
OPPONENTS	193	3,015	15.6	78t	24
INTERCEPTIONS	No	Yds	Avg	LG	TD
Berry, Rex	3	69	23.0	34t	1
Brown, Hardy	3	42	14.0	41t	1
Williams, John	3	28	9.3	15	0 0
Arenas, Joe	2	26 40	8.7 20.0	26 27	0
Carapella, Al Mixon, Billy	2	6	3.0	3	0
Brown, Pete	1	47	47.0	47	0
Toneff, Bob	i	15	15.0	15	0
Schabarum, Pete	1	9	9.0	9	0
49ERS	19	282	14.8	47	2
OPPONENTS	12	167	13.9	33	0
KICKOFF RETURNS	No	Yds	Avg	LG	TD
Arenas, Joe	16	362	22.6	41	0
Tidwell, Billy	10	287	28.7	65	0
McElhenny, Hugh	8	210	26.3	51	0
Johnson, John Henry	2	25	12.5	19	0
Schabarum, Pete	1	34	34.0	34	0
Toneff, Bob	1	10	10.0	10	0
Hogland, Doug	1	2	2.0	2	0
49ERS	39	930	23.9	65	0
OPPONENTS PUNT RETURNS	57 No	1,145	20.1	43 LG	O TD
Arenas, Joe	23	Yds 117	Avg 5.1	23	0
McElhenny, Hugh	8	78	9.8	32	0
Tidwell, Billy	3	0	0.0	17	0
Schabarum, Pete	2	10	5.0	10	0
49ERS	36	205	5.7	32	Ö
OPPONENTS	40	269	6.7	47	0
PUNTING	No	Yds	Avg	LG	Blk
Brown, Pete	49	1,837	37.5	51	0
Brown, Hardy	10	384	38.4	58	0
Berry, Rex	1	0	0.0	0	0
49ERS	60	2,221	37.0	58	0
OPPONENTS	59	2,420	41.0	60	0
	Comp	Pct Yds	LG TD	Int	QB
Tittle, Y.A. 295	170	57.6 2,205	70 9	9	78.7
Cason, Jim 13	7	53.9 40	25 0	1	27.7
Duncan, Maury 14 Galiffa, Arnie 12	4	28.6 82	29 0	2	11.9 45.8
Galiffa, Arnie 12 Johnson, John Henry 2	3 1	25.0 54 50.0 10	25 0 10t 1	0 0	45.8 104.2
Brown, Pete 1	1	100.0 19	19 0	0	118.8
Perry, Joe 1	1	100.0 34	34 0	0	118.8
Schabarum, Pete 1	0	0.0 0	0 0	0	39.6
Tidwell, Billy 1	0	0.0 0	0 0	0	39.6
49ERS 340	187	55.0 2,444	70 10	12	73.0
OPPONENTS 374	193	51.6 2,649	78t 24	19	74.8



		1955 (4-8)	
		Norman P. Strader, Coach	
L	14	Los Angeles Rams (58,772), S-25	23
L	3	Cleveland (43,595), 0-2	38
W	20	at Chicago Bears (41,651), 0-9	19
W	27	at Detroit (50,179), 0-16	24
L	23	Chicago Bears (56,350), 0-23	34
W	38	Detroit (44,831), 0-30	21
L	14	at Los Angeles Rams (71,832), N-6	27
L	0	at Washington (25,112), N-13	7
L	21	at G.B. in Milwaukee(19,099), N-20	27
L	14	at Baltimore (33,485), N-27	26
L	7	Green Bay (32,897), D-4	28
W	35	Baltimore (33,471), D-11	24
	216		308

TEAM STATISTICS						49ers			Орр
TOTAL FIRST DOWNS						204			250
By Rushing						102			132
By Passing						80			103
By Penalties						13			15
TOTAL YARDS GAINED						3,651		4	,008
By Rushing						1,713		2	,135
By Passing						1,938		1	,873
TOTAL PLAYS FROM SCRIM	MAG	Ε				786			930
Rushes						408			538
Average Gain Per R	ush					4.2			4.0
FORWARD PASSES ATTEMP	TED					303			311
Number Completed	l					151			147
Per Cent Completed	d					49.8			47.3
Yards Lost Passing						287			172
Passes Had Interce	pted					28			21
Yards Gained Per Pa	ass					6.4			6.0
Yards Gained Per C	omp	letion				12.8			12.7
PUNTS	·					63			59
Total Yardage of Pu	nts					2,558		2	,559
Average Length						40.6			43.4
Net avg. per punt						34.4			38.8
KICKOFF RETURNS						51			59
Number Returned						51			37
Total Yards Returne	d					1,097			867
Average Length of	Retu	rn				25.5			23.4
PENALTIES						64			58
Yards Penalized						541			528
FUMBLES						25			19
Own Fumbles Reco	vere	d				7			6
Opponents' Fumble	s Re	covere	ed			13			18
FIELD GOALS						3			12
Field Goals Attempt	ed					12			24
TOTAL POINTS SCORED						216			298
Touchdowns Score	d					30			37
Touchdowns Rushi	ng					12			24
Touchdowns Passir	ng					17			10
Touchdowns Return	าร					1			3
Extra Points						27			36
Field Goals						3			12
Safeties						0			2
SCORING TDs R	II P:	a Int	Fit	ко	Pii	PAT	FG	s	Pts
		1 0	0	0	0	27/30	3/12	0	42
, ,	-	7 0	0	0	0	0/0	0/0	0	42
·····, -···,		2 0	0	0	0	0/0	0/0	0	36
3, 0	-	0	0	0	0	0/0	0/0	0	30
0 ,		4 0	0	0	0	0/0	0/0	0	24
	-	1 0	0	0	0	0/0	0/0	0	18
37	_	2 0	0	0	0	0/0	0/0	0	12
) 1	0	0	0	0/0	0/0	0	6
,,		0	0	0	0	0/0	0/0	0	6
49ERS 30 1			0	0		27/30			216
OPPONENTS 37 2		-	0	0	1		12/24		

RUSHING Perry, Joe McElhenny, Hugh Moegle, Dicky Arenas, Joe Tittle, Y.A. Johnson, John Henry Laughlin, Bud Hardy, Carroll Harkey, Lem Duncan, Maury 49ERS OPPONENTS RECEIVING Wilson, Billy Souther, Coarthy	Att 1566 90 41 377 23 19 20 15 6 1 408 538 No	Yds 701 327 235 150 114 69 58 37 27 -5 1,713 2,135 Yds 831	Avg 4.5 3.6 5.7 4.1 5.0 3.6 2.9 2.5 4.5 -5.0 4.2 4.0 Avg 15.7	LG 42 44 39 30 35 12 14 15 -5 44 49 LG 72t	TD 2 4 5 0 0 1 0 0 1 2 24 TD 7
Soltau, Gordy Perry, Joe Arenas, Joe Hardy, Carroll McElhenny, Hugh Laughlin, Bud Moegle, Dicky Babcock, Harry Johnson, John Henry 49ERS OPPONENTS INTERCEPTIONS Moegle, Dicky	26 19 13 12 11 8 4 3 2 151 147 No 6	358 55 255 338 203 54 94 31 6 2,225 2,045 Yds 50	13.8 2.9 19.6 28.2 18.5 6.8 23.5 10.3 3.0 14.7 13.9 Avg 8.3	36 19 53t 78t 55t 27 53 16 11 78t 60t LG	1 1 2 4 2 0 0 0 0 0 17 10 TD
Moeyle, Dicky Berry, Rex Brown, Hardy Madreos, George Luna, Bob Johnson, John Henry Matthews, Clay Carr, Paul Stolhandski, Tom Arenas, Joe Campbell, Marion Powell, Charlie 49ERS OPPONENTS	3 2 2 2 1 1 1 1 1 (lat) 0 21 28	50 69 28 23 0 29 19 11 6 0 0 7 242 299	8.3 23.0 14.0 11.5 0.0 29.0 19.0 11.0 6.0 0.0 0.0	44t 18 19 0 29 13 11 6 0 7 44t 55t	0 1 0 0 0 0 0 0 0 0 0 0 0 0
KICKOFF RETURNS Arenas, Joe Moegle, Dicky McElhenny, Hugh Hardy, Carroll Laughlin, Bud Toneff, Bob Hazeltine, Matt Powell, Charlie Palatella, Lou 49ERS OPPONENTS	No 24 10 9 3 1 1 1 1 5 1 5 3 7	Yds 594 249 189 65 25 13 9 2 1 1,147 865	Avg 24.8 24.9 21.0 21.7 25.0 13.0 9.0 2.0 1.0 22.5 23.4	LG 42 61 31 30 25 13 9 2 1 61 56	TD 0 0 0 0 0 0 0 0 0 0 0 0 0 0 0 0 0 0 0
PUNT RETURNS Arenas, Joe Moegle, Dicky McElhenny, Hugh Berry, Rex Johnson, John Henry Carapella, Al 49ERS OPPONENTS PUNTING	No 21 8 7 1 1 1 39 40	Yds 55 36 10 11 6 0 118 369 Yds	Avg 2.6 4.5 1.4 11.0 6.0 0.0 3.0 9.2 Avg	LG 7 21 10 11 6 0 21 37 LG	TD 0 0 0 0 0 0 0 0 1 Blk
Luna, Bobby 49ERS OPPONENTS	63 63 59	2,558 2,558 2,559	40.6 40.6 43.4	63 63 73	3 3 0
PASSING Att Tittle, Y.A. 287 Duncay, Maury 12 Arenas, Joe 1 Moegle, Dicky 1 Perry, Joe 2 49ERS 303 OPPONENTS 311	Comp 147 4 0 0 0 151 147	Pct Yds 51.2 2,185 33.3 40 0.0 0 0.0 0 0.0 0 49.8 2,225 47.3 2,045	78t 17 27 0 0 0 0 0 0 0 78t 17 60t 10	Int 28 0 0 0 0 28 21	QB 56.6 43.8 39.6 39.6 39.6 54.4 51.5





		1956 (5-6-1)	
		Frank C. Albert, Coach	
L	21	New York Giants (41,751), S-30	38
W	33	Los Angeles Rams (56,489), 0-7	30
L	7	at Chicago Bears (47,526), 0-14	31
L	17	at Detroit (55,662), 0-21	20
L	21	Chicago Bears (52,612), 0-28	38
L	13	Detroit (46,708), N-4	17
L	6	at Los Angeles Rams (69,828), N-11	30
W	17	at Green Bay (17,986), N-18	16
T	10	at Philadelphia (19,326), N-25	10
W	20	at Baltimore (37,227), D-2	17
W	38	Green Bay (32,433), D-8	20
W	30	Baltimore (43,791), D-16	17
	233		284

TEAM STATISTICS	49ers	Орр
TOTAL FIRST DOWNS	221	236
By Rushing	101	124
By Passing	107	103
By Penalties	13	9
TOTAL YARDS GAINED	3,813	4,162
By Rushing	1,836	2,192
By Passing	1,977	1,970
TOTAL PLAYS FROM SCRIMMAGE	795	827
Rushes	419	481
Average Gain Per Rush	4.4	4.6
FORWARD PASSES ATTEMPTED	297	279
Number Completed	162	147
Per Cent Completed	54.6	52.7
Yards Lost Passing	285	145
Passes Had Intercepted	19	17
Yards Gained Per Pass	6.7	7.1
Yards Gained Per Completion	12.2	13.4
PUNTS	59	42
Total Yardage of Punts	2,268	1,709
Average Length	38.4	40.7
Net avg. per punt	36.0	36.4
KICKOFF RETURNS	62	51
Number Returned	51	42
Total Yards Returned	1,257	988
Average Length of Return	24.7	23.5
PENALTIES	57	37
Yards Penalized	562	321
FUMBLES	17	27
Own Fumbles Recovered	5	10
Opponents' Fumbles Recovered	17	12
FIELD GOALS	13	14
Field Goals Attempted	20	25
TOTAL POINTS SCORED	233	284
Touchdowns Scored	28	35
Touchdowns Rushing	17	23
Touchdowns Passing	8	12
Touchdowns Returns	3	0
Extra Points	26	32
Field Goals	13	14
Safeties	0	0

SCORING 1	Ds	Ru	Pa	Int	Fu	K0	Pu	PAT	FG	S	Pts
Soltau, Gordy	1	0	1	0	0	0	0	26/28	13/20	0	71
McElhenny, Hugh	8	8	0	0	0	0	0	0/0	0/0	0	48
Wilson, Billy	5	0	5	0	0	0	0	0/0	0/0	0	30
Tittle, Y.A.	4	4	0	0	0	0	0	0/0	0/0	0	24
Arenas, Joe	3	0	1	0	0	1	1	0/0	0/0	0	18
Perry, Joe	3	3	0	0	0	0	0	0/0	0/0	0	18
Johnson, John Henry	2	2	0	0	0	0	0	0/0	0/0	0	12
Conner, Clyde	1	0	1	0	0	0	0	0/0	0/0	0	6
Moegle, Dicky	1	0	0	1	0	0	0	0/0	0/0	0	6
49ERS	28	17	8	1	0	1	1	26/28	13/20	0	233
OPPONENTS	35	23	12	0	0	0	0	32/34	14/25	0	284

RUSHING	Att	Yds	Avg	LG	TD
McElhenny, Hugh	185	916	5.0	86t	8
Perry, Joe	115	520	4.5	39	3
Johnson, John Henry	80	301	3.8	54	2
Tittle, Y.A.	24	67	2.8	13	4
Moegle, Dicky	7	18	2.6	12	0
Morrall, Earl	6	10	1.7	8	0
McCormick, Tom	2	4	2.0	2	0
49ERS	419	1,836	4.4	86t	17
OPPONENTS	481	2,192	4.6	59t	18
DECEMBE	No	Vda	A		TD
RECEIVING		Yds	Avg	LG	TD
Wilson, Billy	60	889	14.8	77t	5
Conner, Clyde	22	362	16.5	49	1
Soltau, Gordy	18	299	16.6	33	1
Perry, Joe	18	104	5.8	20	0
McElhenny, Hugh	16	193	12.1	22	0
Arenas, Joe	14	226	16.1	50	1
Johnson, John Henry	8	90	11.3	28	0
Moegle, Dicky	3	79	26.3	37	0
Jessup, Bill	2	7	3.5	10	0
Smith, Charlie	1	13	13.0	13	0
49ERS	162	2,262	14.0	77t	8
OPPONENTS	147	2,115	14.4	69t	12
INTERCEPTIONS	No	Yds	Avg	LG	TD
Moegle, Dicky	6	75	12.5	31t	1
Berry, Rex	3	20	6.7	20	0
Carr, Paul	2	18	9.0	11	0
Maderos, George	2	2	1.0	2	0
Hazeltine, Matt	1	7	7.0	7	0
Sharkey, Ed	1	4	4.0	4	0
Holladay, Bob	1	0	0.0	0	0
Smith, Ernie	1	0	0.0	0	0
49ERS	17	126	7.4	31t	1
OPPONENTS	19	330	17.4	35	0
OI I OILLIIIO		330	17.4	33	
					_
KICKOFF RETURNS	No	Yds	Avg	LG	TD
					_
KICKOFF RETURNS	No	Yds	Avg	LG	TD
KICKOFF RETURNS Arenas, Joe	No 27	Yds 801	Avg 29.7	LG 96	TD
KICKOFF RETURNS Arenas, Joe McElhenny, Hugh	No 27 13	Yds 801 300	Avg 29.7 23.1	LG 96 36	TD 1 0
KICKOFF RETURNS Arenas, Joe McElhenny, Hugh Moegle, Dicky	No 27 13 2	Yds 801 300 39	Avg 29.7 23.1 19.5	LG 96 36 22	TD 1 0 0
KICKOFF RETURNS Arenas, Joe McElhenny, Hugh Moegle, Dicky Maderos, George	No 27 13 2 2	Yds 801 300 39 21	Avg 29.7 23.1 19.5 10.5	LG 96 36 22 12	TD 1 0 0
KICKOFF RETURNS Arenas, Joe McElhenny, Hugh Moegle, Dicky Maderos, George Johnson, John Henry	No 27 13 2 2	Yds 801 300 39 21 23	Avg 29.7 23.1 19.5 10.5 23.0	LG 96 36 22 12 23	TD 1 0 0 0
KICKOFF RETURNS Arenas, Joe McElhenny, Hugh Moegle, Dicky Maderos, George Johnson, John Henry Goad, Paul McCormick, Tom	No 27 13 2 2 1 1	Yds 801 300 39 21 23 18	Avg 29.7 23.1 19.5 10.5 23.0 18.0	LG 96 36 22 12 23 18	TD 1 0 0 0 0
KICKOFF RETURNS Arenas, Joe McElhenny, Hugh Moegle, Dicky Maderos, George Johnson, John Henry Goad, Paul McCormick, Tom Smith, Charlie	No 27 13 2 2 1 1	Yds 801 300 39 21 23 18	Avg 29.7 23.1 19.5 10.5 23.0 18.0 18.0	LG 96 36 22 12 23 18	TD 1 0 0 0 0 0 0 0 0
KICKOFF RETURNS Arenas, Joe McElhenny, Hugh Moegle, Dicky Maderos, George Johnson, John Henry Goad, Paul McCormick, Tom Smith, Charlie Carr, Paul	No 27 13 2 2 1 1 1 1	Yds 801 300 39 21 23 18 18 14	Avg 29.7 23.1 19.5 10.5 23.0 18.0 14.0 11.0	LG 96 36 22 12 23 18 18 14	TD 1 0 0 0 0 0 0 0 0 0 0 0
KICKOFF RETURNS Arenas, Joe McElhenny, Hugh Moegle, Dicky Maderos, George Johnson, John Henry Goad, Paul McCormick, Tom Smith, Charlie Carr, Paul Gonzaga, John	No 27 13 2 2 1 1 1 1 1 1 1 1	Yds 801 300 39 21 23 18 18 14 11	Avg 29.7 23.1 19.5 10.5 23.0 18.0 14.0 11.0 6.0	LG 96 36 22 12 23 18 18 14 11 6	TD 1 0 0 0 0 0 0 0 0 0 0 0 0 0 0 0 0 0 0
KICKOFF RETURNS Arenas, Joe McElhenny, Hugh Moegle, Dicky Maderos, George Johnson, John Henry Goad, Paul McCormick, Tom Smith, Charlie Carr, Paul Gonzaga, John Herchman, Bill	No 27 13 2 2 1 1 1 1 1 1	Yds 801 300 39 21 23 18 18 14 11 6	Avg 29.7 23.1 19.5 10.5 23.0 18.0 14.0 11.0 6.0 6.0	LG 96 36 22 12 23 18 18 14 11 6	TD 1 0 0 0 0 0 0 0 0 0 0 0 0 0 0 0 0 0 0
KICKOFF RETURNS Arenas, Joe McElhenny, Hugh Moegle, Dicky Maderos, George Johnson, John Henry Goad, Paul McCormick, Tom Smith, Charlie Carr, Paul Gonzaga, John Herchman, Bill 49ERS	No 27 13 2 2 1 1 1 1 1 1 1 1 1	Yds 801 300 39 21 23 18 18 14 11 6	Avg 29.7 23.1 19.5 10.5 23.0 18.0 14.0 11.0 6.0 6.0 24.7	LG 96 36 22 12 23 18 18 14 11 6 6	TD 1 0 0 0 0 0 0 0 0 0 0 1
KICKOFF RETURNS Arenas, Joe McElhenny, Hugh Moegle, Dicky Maderos, George Johnson, John Henry Goad, Paul McCormick, Tom Smith, Charlie Carr, Paul Gonzaga, John Herchman, Bill	No 27 13 2 2 1 1 1 1 1 1	Yds 801 300 39 21 23 18 18 14 11 6	Avg 29.7 23.1 19.5 10.5 23.0 18.0 14.0 11.0 6.0 6.0	LG 96 36 22 12 23 18 18 14 11 6	TD 1 0 0 0 0 0 0 0 0 0 0 0 0 0 0 0 0 0 0
KICKOFF RETURNS Arenas, Joe McElhenny, Hugh Moegle, Dicky Maderos, George Johnson, John Henry Goad, Paul McCormick, Tom Smith, Charlie Carr, Paul Gonzaga, John Herchman, Bill 49ERS	No 27 13 2 2 1 1 1 1 1 1 1 1 1	Yds 801 300 39 21 23 18 18 14 11 6	Avg 29.7 23.1 19.5 10.5 23.0 18.0 14.0 11.0 6.0 6.0 24.7	LG 96 36 22 12 23 18 18 14 11 6 6	TD 1 0 0 0 0 0 0 0 0 0 0 1
KICKOFF RETURNS Arenas, Joe McElhenny, Hugh Moegle, Dicky Maderos, George Johnson, John Henry Goad, Paul McCormick, Tom Smith, Charlie Carr, Paul Gonzaga, John Herchman, Bill 49ERS OPPONENTS PUNT RETURNS	No 27 13 2 2 1 1 1 1 1 1 1 1 1 1 4 2	Yds 801 300 39 21 23 18 18 14 11 6 6 1,257 988	Avg 29.7 23.1 19.5 10.5 23.0 18.0 14.0 11.0 6.0 6.0 24.7 23.5	LG 96 36 22 12 23 18 18 14 11 6 6 96t 45	TD 1 0 0 0 0 0 0 0 0 0 0 0 0 0 0 0 0 0 0
KICKOFF RETURNS Arenas, Joe McElhenny, Hugh Moegle, Dicky Maderos, George Johnson, John Henry Goad, Paul McCormick, Tom Smith, Charlie Carr, Paul Gonzaga, John Herchman, Bill 49ERS OPPONENTS PUNT RETURNS Arenas, Joe	No 27 13 2 2 1 1 1 1 1 1 1 51 42	Yds 801 300 39 21 23 18 18 14 11 6 6 1,257 988 Yds 117	Avg 29.7 23.1 19.5 10.5 23.0 18.0 14.0 11.0 6.0 6.0 24.7 23.5 Avg 6.2	LG 96 36 22 12 23 18 14 11 6 6 96t 45 LG 67	TD 1 0 0 0 0 0 0 0 0 0 1 0 TD
KICKOFF RETURNS Arenas, Joe McElhenny, Hugh Moegle, Dicky Maderos, George Johnson, John Henry Goad, Paul McCormick, Tom Smith, Charlie Carr, Paul Gonzaga, John Herchman, Bill 49ERS OPPONENTS PUNT RETURNS Arenas, Joe McElhenny, Hugh	No 27 13 2 2 1 1 1 1 1 1 1 51 42 No 19 15	Yds 801 300 39 21 23 18 18 14 11 6 6 1,257 988 Yds 117 38	Avg 29.7 23.1 19.5 10.5 23.0 18.0 14.0 11.0 6.0 24.7 23.5 Avg 6.2 2.5	LG 96 36 22 12 23 18 14 11 6 6 96t 45 LG 67 12	TD 1 0 0 0 0 0 0 0 0 0 0 0 0 0 0 0 0 0 0
KICKOFF RETURNS Arenas, Joe McElhenny, Hugh Moegle, Dicky Maderos, George Johnson, John Henry Goad, Paul McCormick, Tom Smith, Charlie Carr, Paul Gonzaga, John Herchman, Bill 49ERS OPPONENTS PUNT RETURNS Arenas, Joe McElhenny, Hugh Moegle, Dicky	No 27 13 2 2 1 1 1 1 1 1 51 42 No 19 15 1	Yds 801 300 39 21 23 18 18 14 11 6 6 1,257 988 Yds 117 38 5	Avg 29.7 23.1 19.5 10.5 23.0 18.0 14.0 11.0 6.0 24.7 23.5 Avg 6.2 2.5 5.0	LG 96 36 22 12 23 18 14 11 6 6 96t 45 LG 67 12 5	TD 1 1 0 0 0 0 0 0 0 0 0 0 0 0 0 0 0 0 0
KICKOFF RETURNS Arenas, Joe McElhenny, Hugh Moegle, Dicky Maderos, George Johnson, John Henry Goad, Paul McCormick, Tom Smith, Charlie Carr, Paul Gonzaga, John Herchman, Bill 49ERS OPPONENTS PUNT RETURNS Arenas, Joe McElhenny, Hugh	No 27 13 2 2 1 1 1 1 1 1 1 51 42 No 19 15	Yds 801 300 39 21 23 18 18 14 11 6 6 1,257 988 Yds 117 38	Avg 29.7 23.1 19.5 10.5 23.0 18.0 14.0 11.0 6.0 24.7 23.5 Avg 6.2 2.5	LG 96 36 22 12 23 18 14 11 6 6 96t 45 LG 67 12	TD 1 0 0 0 0 0 0 0 0 0 0 0 0 0 0 0 0 0 0
KICKOFF RETURNS Arenas, Joe McElhenny, Hugh Moegle, Dicky Maderos, George Johnson, John Henry Goad, Paul McCormick, Tom Smith, Charlie Carr, Paul Gonzaga, John Herchman, Bill 49ERS OPPONENTS PUNT RETURNS Arenas, Joe McElhenny, Hugh Moegle, Dicky 49ERS	No 27 13 2 2 1 1 1 1 51 42 No 19 15 1 35	Yds 801 300 39 21 23 18 18 14 11 6 6 6 1,257 988 Yds 117 38 5 160	Avg 29.7 23.1 19.5 10.5 23.0 18.0 14.0 11.0 6.0 6.0 24.7 23.5 Avg 6.2 2.5 5.0 4.6	LG 96 36 22 12 23 18 14 11 6 6 96t 45 LG 67 12 5	TD 1 1 0 0 0 0 0 0 0 0 0 0 0 0 0 0 0 0 0
KICKOFF RETURNS Arenas, Joe McElhenny, Hugh Moegle, Dicky Maderos, George Johnson, John Henry Goad, Paul McCormick, Tom Smith, Charlie Carr, Paul Gonzaga, John Herchman, Bill 49ERS OPPONENTS PUNT RETURNS Arenas, Joe McElhenny, Hugh Moegle, Dicky 49ERS OPPONENTS PUNTING	No 27 13 2 2 1 1 1 1 1 51 42 No 19 15 1 35 35	Yds 801 300 39 21 23 18 18 14 11 6 6 1,257 988 Yds 117 38 5 160 123 Yds	Avg 29.7 23.1 19.5 10.5 23.0 18.0 14.0 11.0 6.0 6.0 24.7 23.5 Avg 6.2 2.5 5.0 4.6 3.5	LG 96 36 22 12 23 18 18 14 11 6 6 6 96t 45 LG 67 16 LG	TD 1 1 0 0 0 0 0 0 0 0 0 0 0 0 0 0 0 0 0
KICKOFF RETURNS Arenas, Joe McElhenny, Hugh Moegle, Dicky Maderos, George Johnson, John Henry Goad, Paul McCormick, Tom Smith, Charlie Carr, Paul Gonzaga, John Herchman, Bill 49ERS OPPONENTS PUNT RETURNS Arenas, Joe McElhenny, Hugh Moegle, Dicky 49ERS OPPONENTS PUNTING Morrall, Earl	No 27 13 2 2 1 1 1 1 1 5 1 42 No 19 15 1 3 5 3 5 No 4 5	Yds 801 300 39 21 23 18 18 14 11 6 6 1,257 988 Yds 117 38 5 160 123 Yds 1,705	Avg 29.7 23.1 19.5 10.5 23.0 18.0 14.0 11.0 6.0 24.7 23.5 Avg 6.2 2.5 5.0 4.6 3.5	LG 96 36 22 12 23 18 18 14 11 6 6 6 67 12 5 67 16 LG 57	TD 1 0 0 0 0 0 0 0 0 0 0 0 0 0 0 0 0 0 0
KICKOFF RETURNS Arenas, Joe McElhenny, Hugh Moegle, Dicky Maderos, George Johnson, John Henry Goad, Paul McCormick, Tom Smith, Charlie Carr, Paul Gonzaga, John Herchman, Bill 49ERS OPPONENTS PUNT RETURNS Arenas, Joe McElhenny, Hugh Moegle, Dicky 49ERS OPPONENTS PUNTING	No 27 13 2 2 1 1 1 1 1 51 42 No 19 15 1 35 35	Yds 801 300 39 21 23 18 18 14 11 6 6 1,257 988 Yds 117 38 5 160 123 Yds	Avg 29.7 23.1 19.5 10.5 23.0 18.0 14.0 11.0 6.0 6.0 24.7 23.5 Avg 6.2 2.5 5.0 4.6 3.5	LG 96 36 22 12 23 18 18 14 11 6 6 6 96t 45 LG 67 16 LG	TD 1 0 0 0 0 0 0 0 0 0 0 0 0 0 0 0 0 0 0
KICKOFF RETURNS Arenas, Joe McElhenny, Hugh Moegle, Dicky Maderos, George Johnson, John Henry Goad, Paul McCormick, Tom Smith, Charlie Carr, Paul Gonzaga, John Herchman, Bill 49ERS OPPONENTS PUNT RETURNS Arenas, Joe McElhenny, Hugh Moegle, Dicky 49ERS OPPONENTS PUNTING Morrall, Earl	No 27 13 2 2 1 1 1 1 1 5 1 42 No 19 15 1 3 5 3 5 No 4 5	Yds 801 300 39 21 23 18 18 14 11 6 6 1,257 988 Yds 117 38 5 160 123 Yds 1,705	Avg 29.7 23.1 19.5 10.5 23.0 18.0 14.0 11.0 6.0 24.7 23.5 Avg 6.2 2.5 5.0 4.6 3.5	LG 96 36 22 12 23 18 18 14 11 6 6 6 67 12 5 67 16 LG 57	TD 1 1 0 0 0 0 0 0 0 0 0 0 0 0 0 0 0 0 0
KICKOFF RETURNS Arenas, Joe McElhenny, Hugh Moegle, Dicky Maderos, George Johnson, John Henry Goad, Paul McCormick, Tom Smith, Charlie Carr, Paul Gonzaga, John Herchman, Bill 49ERS OPPONENTS PUNT RETURNS Arenas, Joe McElhenny, Hugh Moegle, Dicky 49ERS OPPONENTS PUNTING Morrall, Earl Jessup, Bill	No 27 13 2 2 1 1 1 1 1 51 42 No 19 15 1 35 35 No 45 14	Yds 801 300 39 21 23 18 18 14 11 6 6 1,257 988 Yds 117 38 5 160 123 Yds 1,705 563	Avg 29.7 23.1 19.5 10.5 23.0 18.0 14.0 11.0 6.0 24.7 23.5 Avg 6.2 2.5 5.0 4.6 3.5	LG 96 36 22 12 23 18 18 14 11 6 6 6 7 12 5 67 16 LG 57 63	TD 1 1 0 0 0 0 0 0 0 0 0 0 0 0 0 0 0 0 0
KICKOFF RETURNS Arenas, Joe McElhenny, Hugh Moegle, Dicky Maderos, George Johnson, John Henry Goad, Paul McCormick, Tom Smith, Charlie Carr, Paul Gonzaga, John Herchman, Bill 49ERS OPPONENTS PUNT RETURNS Arenas, Joe McElhenny, Hugh Moegle, Dicky 49ERS OPPONENTS PUNTING Morrall, Earl Jessup, Bill 49ERS OPPONENTS	No 27 13 2 2 1 1 1 1 1 1 51 42 No 19 15 1 1 35 35 35 No 45 14 42	Yds 801 300 39 21 23 18 18 14 11 6 6 1,257 988 Yds 117 38 5 160 123 Yds 1,705 563 2,268 1,709	Avg 29.7 23.1 19.5 10.5 23.0 18.0 14.0 11.0 6.0 24.7 23.5 Avg 6.2 2.5 5.0 4.6 3.5 Avg 37.9 40.2 38.4 40.7	LG 96 36 22 12 23 18 14 11 6 6 96t 45 LG 67 12 5 67 16 LG 57 63 63 56	TD 1 1 0 0 0 0 0 0 0 0 0 0 0 0 0 0 0 0 0
KICKOFF RETURNS Arenas, Joe McElhenny, Hugh Moegle, Dicky Maderos, George Johnson, John Henry Goad, Paul McCormick, Tom Smith, Charlie Carr, Paul Gonzaga, John Herchman, Bill 49ERS OPPONENTS PUNT RETURNS Arenas, Joe McElhenny, Hugh Moegle, Dicky 49ERS OPPONENTS PUNTING Morrall, Earl Jessup, Bill 49ERS OPPONENTS PASSING Att	No 27 13 2 2 1 1 1 1 1 1 1 1 1 1 51 42 No 19 15 1 35 35 No 45 14 59 42 Comp	Yds 801 300 39 21 23 18 14 11 6 6 1,257 988 Yds 117 38 5 160 123 Yds 1,705 563 2,268 1,709 Pct Yds	Avg 29.7 23.1 19.5 10.5 23.0 18.0 14.0 11.0 6.0 6.0 24.7 23.5 Avg 6.2 2.5 5.0 4.6 3.5 Avg 37.9 40.2 38.4 40.7 LG TD	LG 96 36 22 12 23 18 14 11 6 6 96t 45 LG 67 12 5 67 16 LG 57 63 63 56	TD 1 1 0 0 0 0 0 0 0 0 0 0 0 0 0 0 0 0 0
KICKOFF RETURNS Arenas, Joe McElhenny, Hugh Moegle, Dicky Maderos, George Johnson, John Henry Goad, Paul McCormick, Tom Smith, Charlie Carr, Paul Gonzaga, John Herchman, Bill 49ERS OPPONENTS PUNT RETURNS Arenas, Joe McElhenny, Hugh Moegle, Dicky 49ERS OPPONENTS PUNTING Morrall, Earl Jessup, Bill 49ERS OPPONENTS PASSING Tittle, Y.A. 218	No 27 13 2 2 1 1 1 1 1 1 1 1 1 1 1 1 1 1 1 1	Yds 801 300 39 21 23 18 18 14 11 6 6 6 1,257 988 Yds 117 38 5 160 123 Yds 1,705 563 2,268 1,709 Pct Yds 56.9 1,641	Avg 29.7 23.1 19.5 10.5 23.0 18.0 18.0 14.0 11.0 6.0 6.0 24.7 23.5 Avg 6.2 2.5 5.0 4.6 3.5 Avg 37.9 40.2 38.4 40.7 LG TD 77t 7	LG 96 36 22 12 23 18 14 11 6 6 96t 45 LG 67 12 5 67 16 LG 57 63 63 56 LG 12 12 12 12 12 12 12 12 12 12 12 12 12	TD 1 0 0 0 0 0 0 0 0 0 0 0 0 0 0 0 0 0 0
KICKOFF RETURNS Arenas, Joe McElhenny, Hugh Moegle, Dicky Maderos, George Johnson, John Henry Goad, Paul McCormick, Tom Smith, Charlie Carr, Paul Gonzaga, John Herchman, Bill 49ERS OPPONENTS PUNT RETURNS Arenas, Joe McElhenny, Hugh Moegle, Dicky 49ERS OPPONENTS PUNTING Morrall, Earl Jessup, Bill 49ERS OPPONENTS PASSING Tittle, Y.A. 218 Morrall, Earl 78	No 27 13 2 2 1 1 1 1 1 1 1 1 1 1 1 1 1 1 1 1	Yds 801 300 39 21 23 18 18 14 11 6 6 6 1,257 988 Yds 117 38 5 160 123 Yds 1,705 563 2,268 1,709 Pct Yds 56.9 1,641 48.7 621	Avg 29.7 23.1 19.5 10.5 23.0 18.0 18.0 14.0 11.0 6.0 6.0 24.7 23.5 Avg 6.2 2.5 5.0 4.6 3.5 Avg 37.9 40.2 38.4 40.7 LG TD 77t 7 37 1	LG 96 36 22 12 23 18 18 14 11 6 6 6 67 12 5 67 16 LG 57 63 63 56 Int 12 6	TD 1 0 0 0 0 0 0 0 0 0 0 0 0 0 0 0 0 0 0
KICKOFF RETURNS Arenas, Joe McElhenny, Hugh Moegle, Dicky Maderos, George Johnson, John Henry Goad, Paul McCormick, Tom Smith, Charlie Carr, Paul Gonzaga, John Herchman, Bill 49ERS OPPONENTS PUNT RETURNS Arenas, Joe McElhenny, Hugh Moegle, Dicky 49ERS OPPONENTS PUNTING Morrall, Earl Jessup, Bill 49ERS OPPONENTS PASSING Tittle, Y.A. 218 Morrall, Earl Morall, Earl T8 McElhenny, Hugh 1	No 27 13 2 2 1 1 1 1 1 1 1 1 1 1 1 1 1 1 1 1	Yds 801 300 39 21 23 18 18 14 11 6 6 1,257 988 Yds 117 38 5 160 123 Yds 1,705 563 2,268 1,709 Pct Yds 56.9 1,641 48.7 621 0.0 0	Avg 29.7 23.1 19.5 10.5 23.0 18.0 18.0 14.0 11.0 6.0 6.0 24.7 23.5 Avg 6.2 2.5 5.0 4.6 3.5 Avg 37.9 40.2 38.4 40.7 LG TD 77t 7 37 1 0 0	LG 96 36 22 12 23 18 18 14 11 6 6 6 7 12 5 67 16 LG 57 63 63 56 Int 12 6 1	TD 1 1 0 0 0 0 0 0 0 0 0 0 0 0 0 0 0 0 0
KICKOFF RETURNS Arenas, Joe McElhenny, Hugh Moegle, Dicky Maderos, George Johnson, John Henry Goad, Paul McCormick, Tom Smith, Charlie Carr, Paul Gonzaga, John Herchman, Bill 49ERS OPPONENTS PUNT RETURNS Arenas, Joe McElhenny, Hugh Moegle, Dicky 49ERS OPPONENTS PUNTING Morrall, Earl Jessup, Bill 49ERS OPPONENTS PASSING Tittle, Y.A. 218 Morrall, Earl McElhenny, Hugh 1 49ERS 1 49ERS 297	No 27 13 2 2 1 1 1 1 1 1 1 1 1 1 1 1 1 1 1 1	Yds 801 300 39 21 23 18 18 14 11 6 6 1,257 988 Yds 117 38 5 160 123 Yds 1,705 563 2,268 1,709 Pct Yds 56.9 1,641 48.7 621 0.0 0 54.6 2,262	Avg 29.7 23.1 19.5 10.5 23.0 18.0 18.0 14.0 11.0 6.0 6.0 24.7 23.5 Avg 6.2 2.5 5.0 4.6 3.5 Avg 37.9 40.2 38.4 40.7 LG TD 77t 7 37 1 0 0 77t 8	LG 96 36 22 12 23 18 18 14 11 6 6 67 12 5 67 16 LG 57 63 63 56 lnt 12 6 1 19	TD 1 1 0 0 0 0 0 0 0 0 0 0 0 0 0 0 0 0 0
KICKOFF RETURNS Arenas, Joe McElhenny, Hugh Moegle, Dicky Maderos, George Johnson, John Henry Goad, Paul McCormick, Tom Smith, Charlie Carr, Paul Gonzaga, John Herchman, Bill 49ERS OPPONENTS PUNT RETURNS Arenas, Joe McElhenny, Hugh Moegle, Dicky 49ERS OPPONENTS PUNTING Morrall, Earl Jessup, Bill 49ERS OPPONENTS PASSING Tittle, Y.A. 218 Morrall, Earl Morall, Earl T8 McElhenny, Hugh 1	No 27 13 2 2 1 1 1 1 1 1 1 1 1 1 1 1 1 1 1 1	Yds 801 300 39 21 23 18 18 14 11 6 6 1,257 988 Yds 117 38 5 160 123 Yds 1,705 563 2,268 1,709 Pct Yds 56.9 1,641 48.7 621 0.0 0	Avg 29.7 23.1 19.5 10.5 23.0 18.0 18.0 14.0 11.0 6.0 6.0 24.7 23.5 Avg 6.2 2.5 5.0 4.6 3.5 Avg 37.9 40.2 38.4 40.7 LG TD 77t 7 37 1 0 0	LG 96 36 22 12 23 18 18 14 11 6 6 6 7 12 5 67 16 LG 57 63 63 56 Int 12 6 1	TD 1 1 0 0 0 0 0 0 0 0 0 0 0 0 0 0 0 0 0





		40== (0,4(0,=)	
		1957 (8-4/8-5)	
		Frank C. Albert, Coach	
L	10	Chicago Cards (35,743), S-29	20
W	23	Los Angeles Rams (59,637), 0-6	20
W	21	at Chicago Bears (45,310), 0-13	17
W	24	at G.B. in Milwaukee (18,919), 0-20	14
W	21	Chicago Bears (56,693), 0-27	17
W	35	Detroit (59,702), N-3	31
L	24	at Los Angeles Rams (102,368), N-10	37
L	10	at Detroit (56,915), N-17	31
L	21	at Baltimore (50,073), N-24	27
W	27	at New York Giants (54,121), D-1	17
W	17	Baltimore (59,950), D-8	13
W	27	Green Bay (59,100), D-15	20
	287		295
		NFC PLAYOFF - DEC. 22	
		(at San Francisco – Kezar Stadium)	
L	27	Detroit (60,118)	31

TEAM STATISTICS TOTAL FIRST DOWNS		49ers 223			Opp
		223 92			239
By Rushing By Passing		115			107 117
By Penalties		115			117
TOTAL YARDS GAINED		3,658		1	13 248,
By Rushing		1,622			,240 ,847
By Passing		2,036			,647
TOTAL PLAYS FROM SCRIMMAGE		754		2	,401 837
Rushes		377			434
Average Gain Per Rush		4.6			4.3
FORWARD PASSES ATTEMPTED		305			332
Number Completed		303 191			182
Per Cent Completed		62.6			54.8
Yards Lost Passing		371			181
Passes Had Intercepted		18			18
Yards Gained Per Pass		6.7			7.2
Yards Gained Per Completion		10.7			ء. <i>د</i> 13.2
PUNTS		57			47
Total Yardage of Punts		2,550		1	,894
Average Length		44.7			40.3
Net avg. per punt		39.7			36.9
KICKOFF RETURNS		56			56
Number Returned		42			45
Total Yards Returned		1,096			928
Average Length of Return		26.1			20.6
PENALTIES		66			55
Yards Penalized		629			502
FUMBLES		22			25
Own Fumbles Recovered		8			9
Opponents' Fumbles Recovered		16			14
FIELD GOALS		9			13
Field Goals Attempted		15			24
TOTAL POINTS SCORED .		260			264
Touchdowns Scored		33			32
Touchdowns Rushing		15			18
Touchdowns Passing		17			13
Touchdowns Returns		1			1
Extra Points		33			31
Field Goals		9			13
Safeties		1			1
SCORING TDs Ru Pa Int Fu			FG	S	Pts
Soltau, Gordy 0 0 0 0	0 0	33/33	9/15	0	60

SCORING	TDs	Ru	Pa	Int	Fu	K0	Pu	PAT	FG	S	Pts
Soltau, Gordy	0	0	0	0	0	0	0	33/33	9/15	0	60
Tittle, Y.A.	6	6	0	0	0	0	0	0/0	0/0	0	36
Wilson, Billy	6	0	6	0	0	0	0	0/0	0/0	0	36
Owens, R.C.	5	0	5	0	0	0	0	0/0	0/0	0	30
Conner, Clyde	4	0	4	0	0	0	0	0/0	0/0	0	24
Babb, Gene	3	3	0	0	0	0	0	0/0	0/0	0	18
McElhenny, Hugh	3	1	2	0	0	0	0	0/0	0/0	0	18
Perry, Joe	3	3	0	0	0	0	0	0/0	0/0	0	18
Arenas, Joe	1	1	0	0	0	0	0	0/0	0/0	0	6
Herchman, Bill	1	0	0	1	0	0	0	0/0	0/0	0	6
Moegle, Dicky	1	1	0	0	0	0	0	0/0	0/0	0	6
Nomellini, Leo	0	0	0	0	0	0	0	0/0	0/0	1	2
49ERS	33	15	17	1	0	0	0	33/33	9/15	1	260
OPPONENTS	32	18	13	1	0	0	0	31/32	13/24	1	264
Rookie Names in Italia	25										

RUSHING McElhenny, Hugh Perry, Joe Babb, Gene Tittle, Y.A. Barnes, Larry Moegle, Dicky Arenas, Joe Brodie, John 49ERS OPPONENTS	Att 102 97 102 40 20 9 5 2 377 434	Yds 478 454 330 220 78 48 14 0 1,622 1,847	Avg 4.7 4.7 3.2 5.5 3.9 5.3 2.8 0.0 4.6 4.3	LG 61 34 19 45 16 18t 7t 0 61 49	TD 1 3 3 6 0 1 1 0 15 23
RECEIVING Wilson, Billy McElhenny, Hugh Conner, Clyde Owens, R.C. Babb, Gene Perry, Joe Soltau, Gordy Jessup, Bill Powell, Charlie Arenas, Joe Barnes, Larry 49ERS OPPONENTS	No 52 37 30 27 20 15 5 2 1 1 1 1 191	Yds 757 458 412 395 141 130 47 29 27 10 1 2,407 2,582	Avg 14.6 12.4 13.7 14.6 7.1 8.7 9.4 14.5 27.0 10.0 1.0 12.6 14.2	LG 40 43 41 46t 17 17 18 22 27 10 1 46t 82t	5 0 0 0 0 0 17 13
INTERCEPTIONS Moegle, Dicky Stits, Bill Hazeltine, Matt Walker, Val Joe Smith, J.D. Herchman, Bill Rubke, Karl 49ERS OPPONENTS	No 8 2 2 2 2 2 1 1 1 18 18	Yds 107 28 22 20 17 54 16 264 336	Avg 13.4 14.0 11.0 10.0 8.5 54.0 16.0 14.7 18.7	LG 40 20 14 12 12 54t 16 54t 75t	TD 0 0 0 0 0 1 0 1
KICKOFF RETURNS Arenas, Joe Smith, J.D. Hazeltine, Matt Carr, Paul Jessup, Bill Babb, Gene Palatella, Lou 49ERS OPPONENTS	No 24 14 1 1 1 (lat) 0 42 45	Yds 657 368 23 10 8 0 30 1,096 928	Avg 27.4 26.3 23.0 10.0 8.0 0.0 0.0 26.1 20.6	LG 64 38 23 10 8 0 0 64 33	TD 0 0 0 0 0 0 0 0 0 0 0 0 0 0 0 0 0 0 0
PUNT RETURNS Arenas, Joe McElhenny, Hugh Hazeltine, Matt Moegle, Dicky 49ERS OPPONENTS	No 25 10 1 1 37 35	Yds 80 41 1 0 122 205	3.2 4.1 1.0 0.0 3.3 5.9	LG 26 13 1 0 26 28	TD 0 0 0 0 0 0 0
PUNTING Jessup, Bill Barnes, Larry 49ERS OPPONENTS	No 38 19 57 47	Yds 1,656 894 2,550 1,894	Avg 43.6 47.1 44.7 40.3	LG 62 86 86 62	Blk 0 0 0 0
PASSING Att Tittle, Y.A. 279 Brodie, John 21 Arenas, Joe 3 Barnes, Larry 1 Perry, Joe 1 49ERS 305 OPPONENTS 332	176 63 11 52 3 100 1 100	.4 160 .0 92 .0 -2 .0 0	LG TD 46t 13 28 2 33t 2 -2 0 0 0 46t 17 82t 13	Int 15 3 0 0 0 18 18	98 80.0 69.6 158.3 79.1 39.6 81.1 70.6





1958 (6-6)						
		Frank C. Albert, Coach				
W	23	Pittsburgh (51,856), S-28	20			
L	3	Los Angeles Rams (59,826), 0-5	33			
L	6	at Chicago Bears (45,310), 0-12	28			
W	30	at Philadelphia (33,110), 0-19	24			
L	14	Chicago Bears (59,441), 0-26	27			
W	24	Detroit (59,350), N-2	21			
L	7	at Los Angeles Rams (95,082), N-9	56			
L	21	at Detroit (54,523), N-16	35			
W	33	at G.B. in Milwaukee (43,819), N-23	12			
L	27	at Baltimore (57,557), N-30	35			
W	48	Green Bay (50,793), D-7	21			
W	21	Baltimore (58,334), D-14	12			
	257		324			

TEAM STATISTICS	49ers	Орр
TOTAL FIRST DOWNS	237	227
By Rushing	93	106
By Passing	126	106
By Penalties	18	15
TOTAL YARDS GAINED	4,111	4,010
By Rushing	1,628	2,038
By Passing	2,483	1,972
TOTAL PLAYS FROM SCRIMMAGE	811	787
Rushes	359	380
Average Gain Per Rush	4.5	5.4
FORWARD PASSES ATTEMPTED	383	341
Number Completed	223	163
Per Cent Completed	58.2	47.8
Yards Lost Passing	208	246
Passes Had Intercepted	29	16
Yards Gained Per Pass	6.5	5.8
Yards Gained Per Completion	11.1	12.1
PUNTS	48	49
Total Yardage of Punts	1,839	1,995
Average Length	38.3	40.7
Net avg. per punt	35.6	37.3
KICKOFF RETURNS	50	50
Number Returned	39	42
Total Yards Returned	790	739
Average Length of Return	20.3	17.6
PENALTIES	58	52
Yards Penalized	619	510
FUMBLES	31	32
Own Fumbles Recovered	20	17
Opponents' Fumbles Recovered	15	11
FIELD GOALS	8	10
Field Goals Attempted	21	17
TOTAL POINTS SCORED	257	324
Touchdowns Scored	34	42
Touchdowns Rushing	18	15
Touchdowns Passing	15	25
Touchdowns Returns	1	2
Extra Points	29	40
Field Goals	8	10
Safeties	0	1

SCORING	TDs	Ru	Pa	Int	Fu	ко	Pu	PAT	FG	s	Pts
Soltau, Gordy	0	0	0	0	0	0	0	29/33	8/21	0	53
McElhenny, Hugh	8	6	2	0	0	0	0	0/0	0/0	0	48
Conner, Clyde	5	0	5	0	0	0	0	0/0	0/0	0	30
Perry, Joe	5	4	1	0	0	0	0	0/0	0/0	0	30
Wilson, Billy	5	0	5	0	0	0	0	0/0	0/0	0	30
Smith, J.D.	3	3	0	0	0	0	0	0/0	0/0	0	18
Pace, Jim	2	2	0	0	0	0	0	0/0	0/0	0	12
Tittle, Y.A.	2	2	0	0	0	0	0	0/0	0/0	0	12
Brodie, John	1	1	0	0	0	0	0	0/0	0/0	0	6
Hazeltine, Matt	1	0	0	1	0	0	0	0/0	0/0	0	6
Jessup, Bill	1	0	1	0	0	0	0	0/0	0/0	0	6
Owens, R.C.	1	0	1	0	0	0	0	0/0	0/0	0	6
49ERS	34	18	15	1	0	0	0	29/33	8/21	0	257
OPPONENTS	42	15	25	2	0	0	0	40/41	10/17	1	324

III DAI							
RUSHING		Att	Yds	Avg		LG	TD
Perry, Joe		125	758	6.1		73t	4
McElhenny, Hugh		113	451	4.0		34	6
Smith, J.D.		26	209	8.0		80t	3
Pace, Jim		52	161	3.1		34	2
Tittle, Y.A. <i>Woodson, Abe</i>		22 2	35 12	1.6 6.0		12 9	2
Babb, Gene		7	9	1.3		4	0
Atkins, Bill		1	5	5.0		5	0
Brodie, John		11	-12	-1.1		6	1
49ERS		359	1,628	4.5		80t	18
OPPONENTS		380	2,038	5.4		73t	16
RECEIVING		No	Yds	Avg		LG	TD
Conner, Clyde		49	512	10.4		26	5
Wilson, Billy		43	592	13.8		44t	5
Owens, R.C.		40	620	15.5		48	1
McElhenny, Hugh		31	366	11.8		59t	2
Perry, Joe <i>Pace, Jim</i>		23 10	218 59	9.5 5.9		64t 24	1
Dugan, Fred		9	122	13.6		23	0
Soltau, Gordy		7	77	11.0		22	0
Smith, J.D.		6	59	9.8		23	0
Jessup, Bill		5	66	13.2		26t	1
49ERS		223	2,691	12.1		64t	15
OPPONENTS		163	2,218	13.6		81t	25
INTERCEPTIONS		No	Yds	Avg		LG	TD
Ridlon, Jim		4	10	2.5		3	0
Hazeltine, Matt		3	30	10.0		17	1
Stits, Bill		3	3	1.0		2	0
Mertens, Jerry Woodson, Abe		2 1	16 44	8.0 44.0		11 44	0
Atkins, Bill		1	6	6.0		6	0
Toneff, Bob		1	5	5.0		5	0
Matuszak, Marv		1	0	0.0		0	0
49ERS		16	114	7.1		44	1
OPPONENTS		29	448	15.5		70t	2
KICKOFF RETURNS	;	No	Yds	Avg		LG	TD
Smith, J.D.		15	356	23.7		39	0
Woodson, Abe		11	239	21.7		34	0
Pace, Jim		8	134	16.8		36	0
McElhenny, Hugh		2 2	31	15.5		18	0
Babb, Gene Connolly, Ted		1	30 0	15.0 0.0		19 0	0
49ERS		39	790	20.3		39	0
OPPONENTS		42	739	17.6		30	Õ
DUNT DETUDNO			W.L.				
PUNT RETURNS McElbonny Hugh		No 24	Yds 93	Avg 3.9		LG 49	TD 0
McElhenny, Hugh <i>Woodson, Abe</i>		7	53	7.6		38	0
Jessup, Bill		2	0	0.0		0	0
Pace, Jim		2	0	0.0		0	0
49ERS		35	146	4.2		49	0
OPPONENTS		36	132	3.7		22	0
PUNTING		No	Yds	Avg		LG	Blk
Atkins, Bill		25	983	39.3		51	0
Jessup, Bill		23	856	37.2		59	0
49ERS		48	1,839	38.3		59	0
OPPONENTS		49	1,995	40.7		59	0
PASSING	Att	Comp	Pct Yds	LG	TD	Int	QB
Brodie, John	172	103	59.9 1,224	61t	6	13	61.8
Tittle, Y.A.	208	120	57.7 1,467	64t	9	15	63.9
McElhenny, Hugh	2	0	0.0	0	0	0	39.6
Jessup, Bill 49ERS	1 383	0 223	0 58.2 2,691	0 64t	0 15	1 29	0.0 61.4
OPPONENTS	341	163	47.8 2,218	81t	25	16	73.9
		. 30	,0			. •	10





		1959 (7-5)	
		Howard W. Hickey, Coach	
W	24	Philadelphia (41,697), S–27	14
W	34	Los Angeles Rams (56,028), 0-4	0
L	20	at Green Bay (32,150), 0-11	21
W	34	at Detroit (52,585), 0-18	13
W	20	Chicago Bears (59,045), 0-25	17
W	33	Detroit (59,064), N-1	7
W	24	at Los Angeles Rams (94,276), N-8	16
L	3	at Chicago Bears (42,157), N-15	14
L	14	at Baltimore (56,007), N-22	45
W	21	at Cleveland (53,763), N-29	20
L	14	Baltimore (59,075), D-5	34
L	14	Green Bay (55,997),D-13	36
	255		237

TEAM STATISTICS	49ers	Орр
TOTAL FIRST DOWNS	182	238
By Rushing	93	123
By Passing	76	102
By Penalties	13	13
TOTAL YARDS GAINED	3,388	4,018
By Rushing	1,839	1,974
By Passing	1,549	2,044
TOTAL PLAYS FROM SCRIMMAGE	756	844
Rushes	407	433
Average Gain Per Rush	4.5	4.6
FORWARD PASSES ATTEMPTED	264	341
Number Completed	132	176
Per Cent Completed	50.0	51.6
Yards Lost Passing	136	228
Passes Had Intercepted	22	14
Yards Gained Per Pass	5.9	6.0
Yards Gained Per Completion	11.7	11.6
PUNTS	59	57
Total Yardage of Punts	2,694	2,370
Average Length	45.7	41.6
Net avg. per punt	40.8	34.8
KICKOFF RETURNS	49	50
Number Returned	41	40
Total Yards Returned	980	924
Average Length of Return	23.9	23.1
PENALTIES	57	45
Yards Penalized	489	417
FUMBLES	24	34
Own Fumbles Recovered	14	12
Opponents' Fumbles Recovered	22	10
FIELD GOALS	12	5
Field Goals Attempted	26	13
TOTAL POINTS SCORED	255	237
Touchdowns Scored	31	32
Touchdowns Rushing	16	16
Touchdowns Passing	12	15
Touchdowns Returns	3	1
Extra Points	31	28
Field Goals	12	5
Safeties	1	1

SCORING	TDs	Ru	Pa	Int	Fu	K0	Pu	PAT	FG	S	Pts
Davis, Tommy	0	0	0	0	0	0	0	31/31	12/26	0	67
Smith, J.D.	11	10	1	0	0	0	0	0/0	0/0	0	66
McElhenny, Hugh	4	1	3	0	0	0	0	0/0	0/0	0	24
Wilson, Billy	4	0	4	0	0	0	0	0/0	0/0	0	24
Owens, R.C.	3	0	3	0	0	0	0	0/0	0/0	0	18
Perry, Joe	3	3	0	0	0	0	0	0/0	0/0	0	18
Conner, Clyde	1	0	1	0	0	0	0	0/0	0/0	0	6
Hazeltine, Matt	1	0	0	0	1	0	0	0/0	0/0	0	6
Lyles, Lenny	1	1	0	0	0	0	0	0/0	0/0	0	6
Mertens, Jerry	1	0	0	1	0	0	0	0/0	0/0	0	6
Roberts, C.R.	1	1	0	0	0	0	0	0/0	0/0	0	6
Woodson, Abe	1	0	0	0	0	1	0	0/0	0/0	0	6
Krueger, Charlie	0	0	0	0	0	0	0	0/0	0/0	1	2
49ERS	31	16	12	1	1	1	0	31/31	12/26	1	255
OPPONENTS	32	16	15	1	0	0	0	28/31	5/13	1	237

RUSHING Smith, J.D. Perry, Joe McElhenny, Hug Roberts, C.R. Lyles, Lenny Tittle, Y.A. Moegle, Dicky Brodie, John Owens, R.C. 49ERS OPPONENTS	jh	Att 207 139 18 10 13 11 3 5 1 407 433	1	Yds 1,036 602 67 67 28 24 9 6 0	4. 3. 6. 2. 2. 3. 1. 0.	0 3 7 7 2 2 0 2	LG 73t 40 19 46t 13t 22 4 6 0 73t	TD 10 3 1 1 1 0 0 0 16 17
RECEIVING Wilson, Billy McElhenny, Hug Owens, R.C. Conner, Clyde Smith, J.D. Perry, Joe Dugan, Fred Lyles, Lenny Moegle, Dicky Tittle, Y.A. 49ERS OPPONENTS	j h	No 44 22 17 13 13 12 6 3 1 1 1 132		Yds 540 329 347 162 133 53 72 33 12 4 1,685	Av 12. 15. 20. 12. 10. 4. 12. 11. 12. 4. 12.	3 0 .4 5 2 .4 0 0 0	LG 57t 72 75t 37t 21t 15 13 18 12 4 75t 67	TD 4 3 3 1 1 0 0 0 0 12 15
INTERCEPTION Baker, Dave Woodson, Abe Mertens, Jerry Tubbs, Jerry Dove, Eddie 49ERS OPPONENTS	S	No 5 4 2 2 1 14 22		Yds 75 20 56 32 6 189 272	Av 15. 5. 28. 16. 6. 13.	.0 .0 .0 .0 .0	29 14 30t 21 6 30t 57t	TD 0 0 1 0 0 1 1
KICKOFF RETU Woodson, De Lyles, Lenny Hazeltine, Matt Herchman, Bill 49ERS OPPONENTS	RNS	No 13 25 2 1 41 40		Yds 382 565 26 7 980 924	29. 22. 13. 7. 23.	.4 .6 .0 .0	LG 105t 46 26 7 105t 80	TD 1 0 0 1 1 0 1 0 0 0 0
PUNT RETURNS Woodson, Abe Dove, Eddie 49ERS OPPONENTS	8	No 15 22 37 35		Yds 143 126 269 186		.5 .7 . 3	65 62 65 21	TD 0 0 0 0
PUNTING Davis, Tommy 49ERS OPPONENTS		No 59 59 57	2	Yds 2,694 2,694 2,370	45. 45. 41.	.7 . 7	LG 71 71 59	Blk 0 0 0
PASSING Tittle, Y.A. Brodie, John Moegle, Dicky 49ERS OPPONENTS	Att 199 64 1 264 341	Comp 102 30 0 132 176	Pct 51.3 46.9 0.0 50.0 51.6	Yds 1,331 354 0 1,685 2,261	LG 75t 34 0 75t 67	TD 10 2 0 12 15	Int 15 7 0 22 14	QB 58.0 35.0 39.6 50.8 70.2





		<i>1960 (7-5)</i>	
		Howard W. Hickey, Coach	
L	19	New York Giants (44,598), S-25	21
W	13	Los Angeles Rams (53,633), 0-2	9
W	14	at Detroit (49,825), 0-9	10
L	10	at Chicago Bears (48,226), 0-16	27
L	14	at G.B. in Milwaukee (39,914), 0-23	41
W	25	Chicago Bears (55,071), 0-30	7
L	0	Detroit (48,447), N-6	24
W	26	at Dallas (10,000), N-20	14
W	30	at Baltimore (57,808), N-27	22
W	23	at Los Angeles Rams (77,254), D-4	7
L	0	Green Bay (53,612), D-10	13
W	34	Baltimore (57,269), D-18	10
	208		205

TEAM STATISTICS	49ers	Орр
TOTAL FIRST DOWNS	201	180
By Rushing	90	82
By Passing	96	89
By Penalties	15	9
TOTAL YARDS GAINED	3,260	3,405
By Rushing	1,681	1,587
By Passing	1,579	1,818
TOTAL PLAYS FROM SCRIMMAGE	849	738
Rushes	413	363
Average Gain Per Rush	4.1	4.4
FORWARD PASSES ATTEMPTED	336	293
Number Completed	174	140
Per Cent Completed	51.8	47.8
Yards Lost Passing	287	183
Passes Had Intercepted	12	20
Yards Gained Per Pass	4.7	6.2
Yards Gained Per Completion	9.1	13.0
PUNTS	65	62
Total Yardage of Punts	2,880	2,556
Average Length	44.3	41.3
Net avg. per punt	40.9	36.8
KICKOFF RETURNS	43	57
Number Returned	43	38
Total Yards Returned	1,167	769
Average Length of Return	27.1	20.2
PENALTIES	63	64
Yards Penalized	604	580
FUMBLES	14	15
Own Fumbles Recovered	10	7
Opponents' Fumbles Recovered	8	4
FIELD GOALS	12	10
Field Goals Attempted	26	20
TOTAL POINTS SCORED	208	205
Touchdowns Scored	21	25
Touchdowns Rushing	9	13
Touchdowns Passing	11	11
Touchdowns Returns	1	1
Extra Points	21	23
Field Goals	8	10
Safeties	2	1

SCORING	TDs	Ru	Pa	Int	Fu	ко	Pu	PAT	FG	S	Pts
Davis, Tommy	0	0	0	0	0	0	0	21/21	19/32	0	78
Owens, R.C.	6	0	6	0	0	0	0	0/0	0/0	0	36
Smith, J.D.	6	5	1	0	0	0	0	0/0	0/0	0	36
Conner, Clyde	2	0	2	0	0	0	0	0/0	0/0	0	12
Roberts, C.R.	2	2	0	0	0	0	0	0/0	0/0	0	12
Brodie, John	1	1	0	0	0	0	0	0/0	0/0	0	6
Lyles, Lenny	1	0	0	0	0	1	0	0/0	0/0	0	6
McElhenny, Hugh	1	0	1	0	0	0	0	0/0	0/0	0	6
Perry, Joe	1	1	0	0	0	0	0	0/0	0/0	0	6
Wilson, Billy	1	0	1	0	0	0	0	0/0	0/0	0	6
Krueger, Charlie	0	0	0	0	0	0	0	0/0	0/0	1	2
Nomellini, Leo	0	0	0	0	0	0	0	0/0	0/0	1	2
Wittenborn, John	0	0	0	0	0	0	0	0/0	0/3	0	0
49ERS	21	9	11	0	0	1	0	21/21	19/35	2	208
OPPONENTS	25	13	11	0	1	0	0	23/25	10/20	1	205
Pookio Namoo in Itali	00										

Rookie	Names	in	Italics

RUSHING	Att	Yds	Avg	LG	TD
Smith, J.D.	174	780	4.5	41	5
McElhenny, Hugh	95	347	3.7	38	0
3, 0	73				-
Roberts, C.R.		213	2.9	30	2
Brodie, John	18	171	9.5	30	1
Perry, Joe	36	95	2.6	21	1
Tittle, Y.A.	10	61	6.1	28	0
Waters, Bobby	1	8	8.0	8	0
Woodson, Abe	4	4	1.0	4	0
Norton, Ray	2	2	1.0	9	0
49ERS	413	1.681	4.1	41	9
OPPONENTS	363	,	4.1	62	14
OFFUNENTS	303	1,587	4.4	02	14
DEOCHUMO	Na	Vda	A		TD
RECEIVING	No	Yds	Avg	LG	TD
Conner, Clyde	38	531	14.0	65t	2
Owens, R.C.	37	532	14.4	42	6
Smith, J.D.	36	181	5.0	21	1
Stickles, Monty	22	252	11.5	28	0
McElhenny, Hugh	14	114	8.1	45	1
	12	159	13.3	25	0
Mackey, Dee					_
Roberts, C.R.	9	49	5.4	27	0
Wilson, Billy	3	51	17.0	19t	1
Perry, Joe	3	-3	-1.0	3	0
49ERS	174	1,866	10.7	65t	11
OPPONENTS	140	2,001	14.3	91t	11
		_,			
INTERCEPTIONS	No	Yds	Avg	LG	TD
Baker, Dave	10	96	9.6	28	0
,					
Dove, Eddie	3	29	9.7	29	0
Kelley, Gordon	2	10	5.0	10	0
Mertens, Jerry	2	0	0.0	0	0
Woodson, Abe	2	0	0.0	0	0
Harrison, Bob	1	6	6.0	6	0
49ERS	20	141	7.1	29	Ö
OPPONENTS	12	159	13.3	26	0
UPPUNENTS	12	109	13.3	20	U
MONORE DETUDNO	Na	Vda	A		TD
KICKOFF RETURNS	No	Yds	Avg	LG	TD
Lyles, Lenny	17	526	30.9	97t	1
Woodson, Abe	17	498	29.3	64	0
Colchico, Dan	5	68	13.6	18	0
Roberts, C.R.	3	60	20.0	25	0
Clark, Monte	1	15	15.0	15	0
49ERS	43	1,167	27.1	97t	1
		,			-
OPPONENTS	38	769	20.2	45	0
DUNT DETUNA		v ·	Α.		
PUNT RETURNS	No	Yds	Avg	LG	TD
Woodson, Abe	13	174	13.4	48	0
Dove, Eddie	11	43	3.9	7	0
49ERS	24	217	9.0	48	0
OPPONENTS	28	182	6.5	31	0
			0.0	٠.	•
PUNTING	No	Yds	Avg	LG	Blk
Davis, Tommy	62	2,737	44.1	74	0
	3	143	47.7	55	0
Baker, Dave		2,880	44.3	74	0
49ERS	65	,			•
,	65 62	2,561	41.3	65	0
49ERS OPPONENTS	62	2,561	41.3		
49ERS OPPONENTS PASSING Att	62 Comp F	2,561 Pct Yds	41.3 LG TD	Int	QB
49ERS OPPONENTS PASSING Att Brodie, John 207	62 Comp F	2,561	41.3		
49ERS OPPONENTS PASSING Att Brodie, John 207	Comp i 103 49	2,561 Pct Yds	41.3 LG TD	Int	QB
49ERS OPPONENTS PASSING Att Brodie, John 207 Tittle, Y.A. 127	Comp 103 49 69 54	2,561 Pct Yds 9.8 1,111 4.3 694	41.3 LG TD 65t 6 45 4	Int 9 3	QB 57.5 70.8
PASSING Att Brodie, John 127 Waters, Bobby 2	Comp 103 49 69 54 2 100	2,561 Pct Yds 9.8 1,111 4.3 694 9.0 61	41.3 LG TD 65t 6 45 4 41t 1	Int 9 3 0	QB 57.5 70.8 158.3
49ERS OPPONENTS PASSING Att Brodie, John 207 Tittle, Y.A. 127	Comp 103 49 69 54 2 100 174 5	2,561 Pct Yds 9.8 1,111 4.3 694	41.3 LG TD 65t 6 45 4	Int 9 3	QB 57.5 70.8





		1961 (7-6-1)	
		Howard W. Hickey, Coach	
W	35	Washington (43,412), S-17	3
L	10	at Green Bay (38,624), S-24	30
W	49	at Detroit (53,155), 0-1	0
W	35	Los Angeles Rams (59,004), 0-8	0
W	38	at Minnesota (34,415), 0-15	24
L	0	at Chicago Bears (49,070), 0-22	31
L	10	at Pittsburgh (19,686), 0-29	20
T	20	Detroit (56,878), N-5	20
L	7	at Los Angeles Rams (63,766), N-12	17
W	41	Chicago Bears (52,972), N-19	31
W	38	Minnesota (48,905), N-26	28
L	17	at Baltimore (57,641), D-3	20
W	22	Green Bay (55,722), D-10	21
L	24	Baltimore (45,517), D-16	27
	346		272

TEAM STATISTICS								49ers			Opp
TOTAL FIRST DOW								258			234
By Rushin By Passin								116 132			90 132
By Penalti								10			12
TOTAL YARDS GAI								4,904		4	,181
By Rushin								2,100			,701
By Passin								2,804			,480
TOTAL PLAYS FRO		IMM	AGE					875			890
Rushes								448			419
Average G	ain Per	Rus	sh					4.7			4.1
FORWARD PASSES			ED					346			380
Number C								187			196
Per Cent (54.0			51.6
Yards Los								253			394
Passes Ha								19			19
Yards Gair								8.1			6.5
Yards Gair	ned Per	Cor	nple	tion				15.0			12.7
PUNTS Total Yard	ogo of I	Junt	•					59		0	62
Total Yard Average L	-	'uiii	S					2,633 44.6			,725 44.0
Net avg. p	-							40.1			44.0 40.2
KICKOFF RETURNS								49			58
Total Yard		ned						1,287		1	,368
Average L			eturn					26.6			23.6
PENALTIES	9							65			56
Yards Pen	alized							635			456
FUMBLES								25			21
Own Fum	bles Re	COV	ered					8			9
Opponent	s' Fuml	oles	Reco	overe	d			12			17
FIELD GOALS								12			16
Field Goal		ipte	d					22			29
TOTAL POINTS SC								346			272
Touchdow								44			32
Touchdow								27 15			13 18
Touchdow Touchdow								2			10
Extra Poin		arrio						44			32
Field Goal								12			16
Safeties	•							1			0
SCORING	TDs	Ru	Pa	Int	Fu	K0	Pu	PAT	FG	S	Pts
Davis, Tommy	0	0	0	0	0	0	0	44/44	12/22	0	80
Kilmer, Billy	10	10	0	0	0	0	0	0/0	0/0	0	60
Smith, J.D.	9	8	1	0	0	0	0	0/0	0/0	0	54
Owens, R.C.	6	1	5	0	0	0	0	0/0	0/0	0	36
Stickles, Monty	5	0	5	0	0	0	0	0/0	0/0	0	30
Waters, Bobby	3	3	0	0	0	0	0	0/0	0/0	0	18
Brodie, John	2	2	0	0	0	0	0	0/0	0/0	0	12
Thomas, Aaron	2	0	2	0	0	0	0	0/0	0/0	0	12
Woodson, Abe	2	0	0	0	0	1	1	0/0	0/0	0	12
Casey, Bernie	1 1	0	1	0	0	0	0	0/0	0/0	0	6
Conner, Clyde Cooper, Bill	1	1	0	0	0	0	0	0/0 0/0	0/0 0/0	0	6 6
Lockett, J.W.	1	1	0	0	0	0	0	0/0	0/0	0	6
Roberts, C.R.	1	1	0	0	0	0	0	0/0	0/0	0	6
Krueger, Charlie	0	0	0	0	0	0	0	0/0	0/0	1	2
49ERS		27	15	Ö	0	1	1		12/22		346
OPPONENTS		13		0	0	0	i		16/29		272
Rookie Names in Ita											

RUSHING Smith, J.D. Kilmer, Billy Roberts, C.R. Waters, Bobby Brodie, John McIlhenny, Don Woodson, Abe Lockett, J.W. Cooper, Bill Messer, Dale Norton, Ray Thomas, Aaron Owens, R.C. 49ERS OPPONENTS	Att 167 96 63 47 28 8 14 11 8 3 2 1 (lat) 0	Yds 823 509 338 233 90 30 23 18 17 13 -2 -15 23 2,100 1,701	Avg 4.9 5.3 5.4 5.0 3.2 3.8 1.6 1.6 2.1 4.3 -1.0 -15.0	33 31 54 35 29 15 14 9 6 6 2 -15 23 54	8 10 1 3 2 0 0 1 1 0 0 0 1 27 13
RECEIVING Owens, R.C. Stickles, Monty Smith, J.D. Thomas, Aaron Conner, Clyde Casey, Bernie Roberts, C.R. Woodson, Abe Lockett, J.W. Messer, Dale 49ERS OPPONENTS	No 55 43 28 15 11 10 10 8 4 3 187	Yds 1,032 794 343 301 177 185 83 74 35 33 3,057 2,874	Avg 18.8 18.5 12.3 20.1 16.1 18.5 8.3 9.3 8.8 11.0 16.4 14.7	54 54 57 70t 45 51 19 28	5 5 1 2 1 1 0 0 0 0 15
INTERCEPTIONS Baker, Dave Johnson, Jimmy Dove, Eddie Harrison, Bob Hazeltine, Matt Woodson, Abe Kelley, Gordon 49ERS OPPONENTS	No 6 5 3 2 1 1 1 1 19	Yds 123 116 41 14 26 2 0 322 249	Avg 20.5 23.2 13.7 7.0 26.0 2.0 0.0 17.0 13.1	LG 40 63 28 9 26 2 0 63 36	0 0 0 0 0 0 0 0
Wickoff Returns Woodson, Abe Smith, J.D. McIlhenny, Don Cooper, Bill Messer, Dale Norton, Ray Kammerer, Carlton Lockett, J. W. 49ERS OPPONENTS	No 27 7 6 3 3 1 1 1 49 58	Yds 782 158 189 44 36 60 18 15 1,302	Avg 29.0 22.6 31.5 14.7 12.0 60.0 18.0 15.0 26.6 23.6	LG 98t 33 49 20 14 60 18 15 98t 78	1 0 0 0 0 0 0 0 0 1 0
PUNT RETURNS Woodson, Abe Dove, Eddie Messer, Dale 49ERS OPPONENTS	No 16 6 2 24 32	3 8 4 15	Yds Avg 172 10.8 49 8.2 11 5.5 232 9.7 269 8.4	LG 80t 20 6 80t 39t	1 0 0 1 1
PUNTING Davis, Tommy Kilmer, Billy 49ERS OPPONENTS	No 50 9 59 62	Yds 2,269 364 2,633 2,725	Avg 45.4 40.4 44.6 44.0	LG B 67 64 67 64	0 0 0 0
PASSING Att Brodie, John 283 Kilmer, Billy 34 Waters, Bobby 28 Smith, J.D. 1 49ERS 346 OPPONENTS 380	Comp 155 19 13 0 187 196		38 70t 14 36 28 0 33 26 1 0 0 0	12 84 4 44 2 50 1 0 19 7 5	QB 4.7 4.1 0.2 0.0 5.5 1.5

L L

W

W

W

L

L

L

L

W

W

W

L

35

21

10

282



12

31

13 **331**



at Minnesota (33,076), D-2

Green Bay (53,769), D-9

Cleveland (35,274), D-15

TEAM STATISTICS	49ers	Орр
TOTAL FIRST DOWNS	239	240
By Rushing	112	107
By Passing	112	113
By Penalties	15	20
TOTAL YARDS GAINED	3,941	4,549
By Rushing	1,873	2,241
By Passing	2,068	2,308
TOTAL PLAYS FROM SCRIMMAGE	854	841
Rushes	460	464
Average Gain Per Rush	4.1	4.8
FORWARD PASSES ATTEMPTED	323	296
Number Completed	185	164
Per Cent Completed	57.3	55.4
Yards Lost Passing	423	186
Passes Had Intercepted	19	12
Yards Gained Per Pass	7.7	8.4
Yards Gained Per Completion	13.5	15.2
PUNTS	48	61
Total Yardage of Punts	2,188	2,721
Average Length	45.6	44.6
KICKOFF RETURNS	62	51
Total Yards Returned	1,739	1,140
Average Length of Return	28.0	22.4
PENALTIES	63	57
Yards Penalized	636	626
FUMBLES	24	22
Own Fumbles Recovered	10	14
Opponents' Fumbles Recovered	8	14
FIELD GOALS	10	12
Field Goals Attempted	23	20
TOTAL POINTS SCORED	282	331
Touchdowns Scored	36	42
Touchdowns Rushing	15	22
Touchdowns Passing	19	17
Touchdowns Returns	2	3
Extra Points	36	39
Field Goals	10	20
Safeties	0	2

SCORING	TDs	Ru	Pa	Int	Fu	K0	Pu	PAT	FG	S	Pts
Davis, Tommy	0	0	0	0	0	0	0	36/36	10/23	0	66
Smith, J.D.	7	6	1	0	0	0	0	0/0	0/0	0	42
Casey, Bernie	6	0	6	0	0	0	0	0/0	0/0	0	36
Kilmer, Billy	6	5	1	0	0	0	0	0/0	0/0	0	36
Brodie, John	4	4	0	0	0	0	0	0/0	0/0	0	24
Conner, Clyde	4	0	4	0	0	0	0	0/0	0/0	0	24
Johnson, Jimmy	4	0	4	0	0	0	0	0/0	0/0	0	24
Stickles, Monty	3	0	3	0	0	0	0	0/0	0/0	0	18
Woodson, Abe	2	0	0	0	1	0	1	0/0	0/0	0	12
49ERS	36	15	19	0	1	0	1	36/36	10/23	0	282
OPPONENTS	42	22	17	3	0	0	0	39/42	12/20	2	331

RUSHING Smith, J.D. Kilmer, Billy Brodie, John Gaiters, Bob Waters, Bobby Vollenweider, Jim Roberts, C.R. Cooper, Bill Thomas, Aaron Winston, Lloyd 49ERS OPPONENTS	Att 258 93 37 36 12 11 9 2 1 1 460 464	Yds 907 478 258 158 42 37 19 -2 -9 -15 1,873 2,241	Avg 3.5 5.1 7.0 4.4 3.5 3.4 2.1 -1.0 -9.0 -15.0 4.1 4.8	Lg 28 35 21 53 14 10 12 2 -9 -15 53 77t	TD 6 5 4 0 0 0 0 0 15 21
RECEIVING Casey, Bernie Johnson, Jimmy Conner, Clyde Stickles, Monty Smith, J.D. Kilmer, Billy Vollenweider, Jim Messer, Dale McFarland, Kay Gaiters, Bob Roberts, C.R. Winston, Lloyd 49ERS OPPONENTS	No 53 34 24 22 21 16 4 3 3 2 2 1 185 164	Yds 819 627 240 366 197 152 21 30 24 13 0 2 2,491 2,494	Avg 15.5 18.4 10.0 16.6 9.4 9.5 5.3 10.0 8.0 6.5 0.0 2.0 13.5 15.2	LG 48t 80t 18 48 47 70 10 15 16 13 1 2 80t 73t	TD 6 4 4 3 1 1 0 0 0 0 0 0 0 19 17
INTERCEPTIONS Woodson, Abe Hazeltine, Matt Pine, Ed Mertens, Jerry Messer, Dale Kammerer, Carlton Ridlon, Jim Dove, Eddie 49ERS OPPONENTS	No 2 2 2 2 1 1 1 1 1 12 19	Yds 31 24 16 0 35 13 8 0 127 334	Avg 15.5 12.0 8.0 0.0 35.0 13.0 8.0 0.0 10.6 17.6	LG 31 12 13 0 35 13 8 0 35 55t	TD 0 0 0 0 0 0 0 0 0 0 3
KICKOFF RETURNS Woodson, Abe Gaiters, Bob Vollenweider, Jim Messer, Dale Winston, Lloyd Cooper, Bill 49ERS OPPONENTS	No 37 11 6 4 3 1 62 51	Yds 1,157 273 113 112 67 17 1,739 1,140	Avg 31.3 24.8 18.8 28.0 22.3 17.0 28.1 22.4	LG 79 47 45 43 29 17 79	TD 0 0 0 0 0 0 0 0 0 0 0
PUNT RETURNS Woodson, Abe Dove, Eddie Messer, Dale 49ERS OPPONENTS	No 19 5 3 27 32	FC 3 2 8 13 5	Yds Avg 179 9.4 21 4.2 7 2.3 207 7.7 285 8.9	85t 10 7 85t	1 0 0 1 0
PUNTING Davis, Tommy 49ERS OPPONENTS	No 48 48 61	Yds 2,188 2,188 2,720	Avg 45.6 45.6 44.6	LG 82 82 75	Bik 0 0 0
PASSING Att Brodie, John 304 Kilmer, Billy 13 Waters, Bobby 6 49ERS 323 OPPONENTS 296	Comp 175 8 2 185 164	Pct Yd 57.6 2,27 61.5 19 33.3 2 57.3 2,49 55.4 2,49	2 80t 18 1 73 1 8 15 0 11 80t 19	Int 16 3 0 19 12	QB 79.0 91.5 49.3 77.0 85.6



		1963 (2-12) Coach*	
	00		0.4
L	20	Minnesota (30,781), S-15	24
L	14	Baltimore (31,006), S-22	20
L	14	at Minnesota (28,567), S-29	45
L	3	at Detroit (44,088), 0-6	26
L	3	at Baltimore (56,962), 0-13	20
W	20	Chicago (35,837), 0-20	14
L	21	at Los Angeles Rams (45,532), 0-27	28
L	7	Detroit (33,511), N-3	45
W	31	Dallas (29,563), N-10	24
L	14	at New York Giants (62,982), N-17	48
L	10	at G.B. in Milwaukee (45,905), N-24	28
L	17	Los Angeles Rams (33,321), D-1	21
L	7	at Chicago (46,994), D-8	27
L	17	Green Bay (31,031), D-14	21
	198		391
*Coa	ch Red	Hickey resigned after third game and	Jack

TEAM STATISTICS	49ers	Орр
TOTAL FIRST DOWNS	183	304
By Rushing	87	121
By Passing	87	168
By Penalties	9	15
TOTAL YARDS GAINED	3,281	5,447
By Rushing	1,454	2,076
By Passing	1,827	3,371
TOTAL PLAYS FROM SCRIMMAGE	790	963
Rushes	406	488
Average Gain Per Rush	3.6	4.3
FORWARD PASSES ATTEMPTED	349	450
Number Completed	156	244
Per Cent Completed	44.7	54.2
Sacks/Yards Lost	35/263	25/210
Passes Had Intercepted	22	14
Yards Gained Per Pass	6.0	8.0
Yards Gained Per Completion	13.4	14.7
PUNTS	73	55
Total Yardage of Punts	3,311	2,371
Average Length	45.4	43.1
KICKOFF RETURNS	62	37
Total Yards Returned	1,659	816
Average Length of Return	26.8	22.1
PENALTIES	51	73
Yards Penalized	439	667
FUMBLES	25	27
Own Fumbles Recovered	17	14
Opponents' Fumbles Recovered	13	8
FIELD GOALS	10	12
Field Goals Attempted	31	20
TOTAL POINTS SCORED	198	391
Touchdowns Scored	24	51
Touchdowns Rushing	8	20
Touchdowns Passing	13	27
Touchdowns Returns	3	4
Extra Points	24	50
Field Goals	10	20
Safeties	0	1

SCORING	TDs	Ru	Pa	Int	Fu	KO	Pu	PAT	FG	S	Pts
Davis, Tommy	0	0	0	0	0	0	0	24/24	10/31	0	54
Casey, Bernie	7	0	7	0	0	0	0	0/0	0/0	0	42
Smith, J.D.	6	5	1	0	0	0	0	0/0	0/0	0	36
Woodson, Abe	3	0	0	0	0	3	0	0/0	0/0	0	18
Knafelc, Gary	2	0	2	0	0	0	0	0/0	0/0	0	12
Lisbon, Don	2	0	2	0	0	0	0	0/0	0/0	0	12
Vollenweider, Jim	2	2	0	0	0	0	0	0/0	0/0	0	12
McFarland, Kay	1	0	1	0	0	0	0	0/0	0/0	0	6
Winston, Lloyd	1	1	0	0	0	0	0	0/0	0/0	0	6
49ERS	24	8	13	0	0	3	0	24/24	10/31	0	198
OPPONENTS	51	20	27	1	1	0	2	50/51	11/27	1	391

RUSHING Smith, J.D.						
Smith, J.D.		Att	Yds	Avg	Lg	TD
		162	560	3.5	52t	5
Lisbon, Don		109	399	3.7	25	0
Winston, Lloyd		27	127	4.7	38	1
Vollenweider, Jim		47	124	2.6	12	2
Perry, Joe		24	98	4.1	16	0
Brodie, John		7	63	9.0	24	0
McHan, Lamar		17	59	3.5	15	0
Lind, Mike		8	26	3.3	7	0
Waters, Bobby		5	-2	-0.4	8	0
49ERS		406	1,454	3.6	52t	8
OPPONENTS		488	2,076	4.3	51t	20
RECEIVING		No	Yds	Avg	LG	TD
Casey, Bernie		47	762	16.2	68t	7
Lisbon, Don		21	259	12.3	51	2
Knafelc, Gary		18	221	12.3	45t	2
Smith, J.D.		17	196	11.5	40	1
Conner, Clyde		16	247	15.4	42	0
Stickles, Monty		11	152 126	13.8 11.5	31 33	0 1
McFarland, Kay Johnson, Jimmy		11 6	63	10.5	33 15	0
Perry, Joe		4	12	3.0	8	0
Lind, Mike		2	13	6.5	8	0
Winston, Lloyd		2	13	6.5	10	0
Vollenweider, Jim		1	26	26.0	26	0
49ERS		156	2,090	13.4	68t	13
OPPONENTS		244	3,581	14.7	70t	27
01101121110			0,001		701	
INTERCEPTIONS		No	Yds	Avg	LG	TD
Alexander, Kermit		5	72	14.4	38	0
Woodson, Abe		3	61	20.3	61	0
Johnson, Jimmy		2	36	18.0	36	0
Dowdle, Mike		2	6	3.0	6	0
Kimbrough, Elbert		1	45	45.0	45	0
Pine, Ed		1	1	1.0	1	0
49ERS		14	221	15.8	61	0
OPPONENTS		22	283	12.9	52	1
KICKOFF RETURNS	S	No	Yds	Avg	LG	TD
Woodson, Abe		29	935	32.2	103t	3
Alexander, Kermit		24	638	26.6	46	0
Vollenweider, Jim		4	75	18.8		
			0	4.0	23	0
Cooper, Bill		2	8	4.0	8	0
St.Clair, Bob		2	3	1.5	8	0
St.Clair, Bob Stickles, Monty		2 1	3	1.5 0.0	8 3 0	0 0 0
St.Clair, Bob Stickles, Monty 49ERS		2 1 62	3 0 1,659	1.5 0.0 26.8	8 3 0 103t	0 0 0 3
St.Clair, Bob Stickles, Monty		2 1	3	1.5 0.0	8 3 0	0 0 0
St.Clair, Bob Stickles, Monty 49ERS OPPONENTS		2 1 62 37	3 0 1,659 816	1.5 0.0 26.8 22.1	8 3 0 103t 45	0 0 0 3 0
St.Clair, Bob Stickles, Monty 49ERS OPPONENTS PUNT RETURNS		2 1 62 37 No	3 0 1,659 816	1.5 0.0 26.8 22.1 Yds Av	8 3 0 103t 45 rg LG	0 0 0 3 0
St. Clair, Bob Stickles, Monty 49ERS OPPONENTS PUNT RETURNS Woodson, Abe		2 1 62 37 No 13	3 0 1,659 816 FC 7	1.5 0.0 26.8 22.1 Yds Av 95 7	8 3 0 103t 45 g LG 3 51	0 0 0 3 0
St. Clair, Bob Stickles, Monty 49ERS OPPONENTS PUNT RETURNS Woodson, Abe Messer, Dale		2 1 62 37 No 13 5	3 0 1,659 816 FC 7	1.5 0.0 26.8 22.1 Yds Av 95 7 4 0	8 3 0 103t 45 vg LG 3 51 8 3	0 0 0 3 0
St. Clair, Bob Stickles, Monty 49ERS OPPONENTS PUNT RETURNS Woodson, Abe Messer, Dale 49ERS		2 1 62 37 No 13 5 18	3 0 1,659 816 FC 7 12 19	1.5 0.0 26.8 22.1 Yds Av 95 7 4 0 99 5	8 3 0 103t 45 rg LG 3 51 8 3 55 51	0 0 0 3 0 TD 0 0
St. Clair, Bob Stickles, Monty 49ERS OPPONENTS PUNT RETURNS Woodson, Abe Messer, Dale		2 1 62 37 No 13 5	3 0 1,659 816 FC 7	1.5 0.0 26.8 22.1 Yds Av 95 7 4 0	8 3 0 103t 45 rg LG 3 51 8 3 55 51	0 0 0 3 0
St. Clair, Bob Stickles, Monty 49ERS OPPONENTS PUNT RETURNS Woodson, Abe Messer, Dale 49ERS		2 1 62 37 No 13 5 18	3 0 1,659 816 FC 7 12 19	1.5 0.0 26.8 22.1 Yds Av 95 7 4 0 99 5 587 11	8 3 0 103t 45 rg LG 3 51 8 3 55 51	0 0 0 3 0 TD 0 0
St. Clair, Bob Stickles, Monty 49ERS OPPONENTS PUNT RETURNS Woodson, Abe Messer, Dale 49ERS OPPONENTS		2 1 62 37 No 13 5 18	3 0 1,659 816 FC 7 12 19 5	1.5 0.0 26.8 22.1 Yds Av 95 7 4 0 99 5	8 3 0 103t 45 g LG 3 51 .8 3 .5 51 .7 90t	0 0 3 0 TD 0 0 0
St. Clair, Bob Stickles, Monty 49ERS OPPONENTS PUNT RETURNS Woodson, Abe Messer, Dale 49ERS OPPONENTS PUNTING		2 1 62 37 No 13 5 18 50	3 0 1,659 816 FC 7 12 19 5	1.5 0.0 26.8 22.1 Yds Av 95 7 4 0 99 5 587 11	8 3 0 103t 45 Eg LG 3 51 8 3 51 .7 90t LG	0 0 0 3 0 TD 0 0 0 2
St. Clair, Bob Stickles, Monty 49ERS OPPONENTS PUNT RETURNS Woodson, Abe Messer, Dale 49ERS OPPONENTS PUNTING Davis, Tommy		2 1 62 37 No 13 5 18 50 No 73	3 0 1,659 816 FC 7 12 19 5 Yds 3,311	1.5 0.0 26.8 22.1 Yds Av 95 7 4 0 99 5 587 11 Avg 45.4	8 3 0 103t 45 45 LG 3 51 .7 90t LG 64	0 0 0 3 0 TD 0 0 0 2 Blk 2
St. Clair, Bob Stickles, Monty 49ERS OPPONENTS PUNT RETURNS Woodson, Abe Messer, Dale 49ERS OPPONENTS PUNTING Davis, Tommy 49ERS		2 1 62 37 No 13 5 18 50 No 73 73	3 0 1,659 816 FC 7 12 19 5 Yds 3,311 3,311	1.5 0.0 26.8 22.1 Yds Av 95 7 4 0 99 5 587 11 Avg 45.4 45.4	8 3 0 103t 45 45 51 3 51 7 90t LG 64 64 64	0 0 0 3 0 TD 0 0 0 2 Blk 2 2
St. Clair, Bob Stickles, Monty 49ERS OPPONENTS PUNT RETURNS Woodson, Abe Messer, Dale 49ERS OPPONENTS PUNTING Davis, Tommy 49ERS OPPONENTS PASSING		2 1 62 37 No 13 5 18 50 No 73 73 55	3 0 1,659 816 FC 7 12 19 5 Yds 3,311 2,373	1.5 0.0 26.8 22.1 Yds Av 95 7 4 0 99 5 587 11 Avg 45.4 45.4 43.2	8 3 0 103t 45 45 51 .8 3 .5 51 .7 90t LG 64 64 68 D Int	0 0 0 3 0 TD 0 0 0 2 Blk 2 2 0
St. Clair, Bob Stickles, Monty 49ERS OPPONENTS PUNT RETURNS Woodson, Abe Messer, Dale 49ERS OPPONENTS PUNTING Davis, Tommy 49ERS OPPONENTS PASSING McHan, Lamar	195	2 1 62 37 No 13 5 18 50 No 73 73 55	3 0 1,659 816 FC 7 12 19 5 Yds 3,311 2,373 Pct Y,	1.5 0.0 26.8 22.1 Yds Av 95 7 4 0 99 5 587 11 Avg 45.4 45.4 43.2 ds LG T	8 3 0 103t 45 45 51 .8 3 .5 51 .7 90t LG 64 64 68 D Int 8 11	0 0 0 3 0 TD 0 0 0 2 Blk 2 2 0 0
St. Clair, Bob Stickles, Monty 49ERS OPPONENTS PUNT RETURNS Woodson, Abe Messer, Dale 49ERS OPPONENTS PUNTING Davis, Tommy 49ERS OPPONENTS PASSING McHan, Lamar Waters, Bobby	195 88	2 1 62 37 No 13 5 18 50 No 73 73 55	3 0 1,659 816 FC 7 12 19 5 Yds 3,311 3,311 2,373 Pct Y,42.6 1,24.7	1.5 0.0 26.8 22.1 Yds Av 95 7 4 0 99 5 587 11 Avg 45.4 45.4 43.2 ds LG T 43 68t 35 42	8 3 0 103t 45 45	0 0 0 3 0 TD 0 0 0 2 Blk 2 2 0 0
St. Clair, Bob Stickles, Monty 49ERS OPPONENTS PUNT RETURNS Woodson, Abe Messer, Dale 49ERS OPPONENTS PUNTING Davis, Tommy 49ERS OPPONENTS PASSING McHan, Lamar Waters, Bobby Brodie, John	195 88 61	2 1 62 37 No 13 5 18 50 No 73 73 55	3 0 1,659 816 FC 7 12 19 5 Yds 3,311 3,311 2,373 Pct Y 42.6 1,24 47.7 44 49.2 36	1.5 0.0 26.8 22.1 Yds Av 95 7 4 0 99 5 587 11 Avg 45.4 45.4 43.2 ds LG T 43 68t 35 42 67 44t	8 3 0 103t 45 45 45 51 8 3 51 90t LG 64 64 68 D Int 8 11 1 6 3 4	0 0 0 3 0 TD 0 0 0 2 Bik 2 2 0 0 0 0 8 54.3 37.8 57.2
St. Clair, Bob Stickles, Monty 49ERS OPPONENTS PUNT RETURNS Woodson, Abe Messer, Dale 49ERS OPPONENTS PUNTING Davis, Tommy 49ERS OPPONENTS PASSING McHan, Lamar Waters, Bobby Brodie, John Lisbon, Don	195 88 61 2	2 1 62 37 No 13 5 18 50 No 73 73 55 omp 83 42 30 1	3 0 1,659 816 FC 7 12 19 5 Yds 3,311 3,311 2,373 Pct Y 42.6 1,2: 47.7 44 49.2 36	1.5 0.0 26.8 22.1 Yds Av 95 7 4 0 99 5 587 11 Avg 45.4 45.4 43.2 ds LG T 43 68t 35 42 67 44t 45 45t	8 3 0 103t 45 45	0 0 0 3 0 TD 0 0 0 2 Blk 2 2 0 0 0 8 54.3 37.8 57.2 135.4
St. Clair, Bob Stickles, Monty 49ERS OPPONENTS PUNT RETURNS Woodson, Abe Messer, Dale 49ERS OPPONENTS PUNTING Davis, Tommy 49ERS OPPONENTS PASSING McHan, Lamar Waters, Bobby Brodie, John Lisbon, Don Davis, Tommy	195 88 61 2 1	2 1 62 37 No 13 5 18 50 No 73 73 55 omp 83 42 30 1 0	3 0 1,659 816 FC 7 12 19 5 Yds 3,311 3,311 2,373 Pct Y 42.6 1,24 47.7 44 49.2 36 50.0 0.0	1.5 0.0 26.8 22.1 Yds Av 95 7 4 0 99 5 587 11 Avg 45.4 45.4 43.2 ds LG T 43 68t 35 42 67 44t 45 45t 0 0	8 3 0 103t 45 45	0 0 0 3 0 TD 0 0 0 2 Blk 2 2 0 0 Blk 2 135.4 337.8 57.2 135.4
St. Clair, Bob Stickles, Monty 49ERS OPPONENTS PUNT RETURNS Woodson, Abe Messer, Dale 49ERS OPPONENTS PUNTING Davis, Tommy 49ERS OPPONENTS PASSING McHan, Lamar Waters, Bobby Brodie, John Lisbon, Don Davis, Tommy Perry, Joe	195 88 61 2 1	2 1 62 37 No 13 5 18 50 No 73 73 55 omp 83 42 30 1 0 0	3 0 1,659 816 FC 7 12 19 5 5 Yds 3,311 2,373 Pct Y,42.6 42.6 1,2.47.7 49.2 350.0 0.0	1.5 0.0 26.8 22.1 Yds Av 95 7 4 0 99 5 587 11 Avg 45.4 45.4 43.2 ds LG T 43 68t 335 42 67 44t 45 45t 0 0 0 0	8 3 0 103t 45 45	0 0 0 3 0 TD 0 0 0 2 Blk 2 2 0 0 WB 54.3 37.8 57.2 135.4 39.6 39.6
St. Clair, Bob Stickles, Monty 49ERS OPPONENTS PUNT RETURNS Woodson, Abe Messer, Dale 49ERS OPPONENTS PUNTING Davis, Tommy 49ERS OPPONENTS PASSING McHan, Lamar Waters, Bobby Brodie, John Lisbon, Don Davis, Tommy Perry, Joe Vollenweider, Jim	195 88 61 2 1 1	2 1 62 37 No 13 5 18 50 No 73 73 55 omp 83 42 30 1 0 0 0	3 0 1,659 816 FC 7 12 19 5 Yds 3,311 2,373 Pct Y,42.6 42.6 1,2447.7 4349.2 3050.0 0.0 0.0 0.0	1.5 0.0 26.8 22.1 Yds A1 95 7 4 0 99 5 587 11 Avg 45.4 45.4 43.2 ds LG T 45.4 43.5 45.4 45.4 45.4 45.4 45.4 45.4	8 3 0 103t 45 45 51 .8 3 .5 51 .7 90t LG 64 64 68 11 1 6 3 4 1 0 0 0 0 0 0 0 0 0 0 0 0 0 0 0 0 0 0	0 0 0 3 0 TD 0 0 0 2 Blk 2 2 0 0 08 54.3 37.8 57.2 135.4 39.6 0.0
St.Clair, Bob Stickles, Monty 49ERS OPPONENTS PUNT RETURNS Woodson, Abe Messer, Dale 49ERS OPPONENTS PUNTING Davis, Tommy 49ERS OPPONENTS PASSING McHan, Lamar Waters, Bobby Brodie, John Lisbon, Don Davis, Tommy Perry, Joe Vollenweider, Jim 49ERS	195 88 61 2 1 1 1	2 1 62 37 No 13 5 18 50 No 73 73 55 00mp 83 42 30 1 0 0 0 156	3 0 1,659 816 FC 7 12 19 5 Yds 3,311 2,373 Pct Y 42.6 1,24 47.7 4:4 49.2 3:6 50.0 0.0 0.0 0.0 44.7 2,09	1.5 0.0 26.8 22.1 Yds Av 95 7 4 0 99 5 587 11 Avg 45.4 45.4 43.2 ds LG T 43 68t 35 42 67 44t 45 45t 0 0 0 0 0 0 99 68t 1	8 3 0 103t 45 45 51 8 3 55 51 7 90t LG 64 68 BD Int 8 11 1 6 6 3 4 1 0 0 0 0 0 0 0 1 3 22	0 0 0 3 0 TD 0 0 0 2 Blk 2 2 0 0 WB 54.3 37.8 57.2 135.4 39.6 0.0 50.0 50.0 50.0 50.0 50.0 50.0 50.
St.Clair, Bob Stickles, Monty 49ERS OPPONENTS PUNT RETURNS Woodson, Abe Messer, Dale 49ERS OPPONENTS PUNTING Davis, Tommy 49ERS OPPONENTS PASSING McHan, Lamar Waters, Bobby Brodie, John Lisbon, Don Davis, Tommy Perry, Joe Vollenweider, Jim 49ERS	195 88 61 2 1 1	2 1 62 37 No 13 5 18 50 No 73 73 55 omp 83 42 30 1 0 0 0	3 0 1,659 816 FC 7 12 19 5 Yds 3,311 2,373 Pct Y,42.6 42.6 1,2447.7 4349.2 3050.0 0.0 0.0 0.0	1.5 0.0 26.8 22.1 Yds Av 95 7 4 0 99 5 587 11 Avg 45.4 45.4 43.2 ds LG T 43 68t 35 42 67 44t 45 45t 0 0 0 0 0 0 99 68t 1	8 3 0 103t 45 45 51 .8 3 .5 51 .7 90t LG 64 64 68 11 1 6 3 4 1 0 0 0 0 0 0 0 0 0 0 0 0 0 0 0 0 0 0	0 0 0 3 0 TD 0 0 0 2 Blk 2 2 0 0 08 54.3 37.8 57.2 135.4 39.6 0.0
St.Clair, Bob Stickles, Monty 49ERS OPPONENTS PUNT RETURNS Woodson, Abe Messer, Dale 49ERS OPPONENTS PUNTING Davis, Tommy 49ERS OPPONENTS PASSING McHan, Lamar Waters, Bobby Brodie, John Lisbon, Don Davis, Tommy Perry, Joe Vollenweider, Jim 49ERS	195 88 61 2 1 1 1	2 1 62 37 No 13 5 18 50 No 73 73 55 00mp 83 42 30 1 0 0 0 156	3 0 1,659 816 FC 7 12 19 5 Yds 3,311 2,373 Pct Y 42.6 1,24 47.7 4:4 49.2 3:6 50.0 0.0 0.0 0.0 44.7 2,09	1.5 0.0 26.8 22.1 Yds Av 95 7 4 0 99 5 587 11 Avg 45.4 45.4 43.2 ds LG T 43 68t 35 42 67 44t 45 45t 0 0 0 0 0 0 99 68t 1	8 3 0 103t 45 45 51 8 3 55 51 7 90t LG 64 68 BD Int 8 11 1 6 6 3 4 1 0 0 0 0 0 0 0 1 3 22	0 0 0 3 0 TD 0 0 0 2 Blk 2 2 0 0 WB 54.3 37.8 57.2 135.4 39.6 0.0 50.0 50.0 50.0 50.0 50.0 50.0 50.





		1964 (4-10)	
		Jack Christiansen, Coach	
L	17	Detroit (33,204), S-13	26
W	28	at Philadelphia (57,352), S-20	24
L	13	St. Louis (30,969), S-27	23
W	31	Chicago (33,132), 0-4	21
L	14	at G.B. in Milwaukee (47,380), 0-11	24
L	14	at Los Angeles Rams (54,355), 0-18	42
L	22	Minnesota (31,845), 0-25	27
L	7	at Baltimore (60,213), N-1	37
L	7	at Minnesota (40,408), N-8	24
W	24	Green Bay (38,483), N-15	14
L	21	at Chicago (46,772), N-22	23
L	3	Baltimore (33,642), N-29	14
W	28	Los Angeles Rams (31,791), D-6	7
L	7	at Detroit (41,854), D-13	24
	236		330

TEAM STATISTICS	49ers	Орр
TOTAL FIRST DOWNS	233	255
By Rushing	76	90
By Passing	136	138
By Penalties	21	27
TOTAL YARDS GAINED	4,073	4,404
By Rushing	1,332	1,560
By Passing	2,741	2,844
TOTAL PLAYS FROM SCRIMMAGE	871	920
Rushes	383	443
Average Gain Per Rush	3.5	3.5
FORWARD PASSES ATTEMPTED	461	434
Number Completed	225	232
Per Cent Completed	48.8	53.5
Sacks/Yards Lost	27/249	43/297
Passes Had Intercepted	22	15
Yards Gained Per Pass	6.5	7.2
Yards Gained Per Completion	13.3	13.5
PUNTS	79	76
Total Yardage of Punts	3,603	3,481
Average Length	45.6	45.8
KICKOFF RETURNS	57	37
Total Yards Returned	1,393	883
Average Length of Return	24.4	23.9
PENALTIES	79	76
Yards Penalized	741	783
FUMBLES	42	33
Own Fumbles Recovered	18	19
Opponents' Fumbles Recovered	14	24
FIELD GOALS	8	17
Field Goals Attempted	25	34
TOTAL POINTS SCORED	236	330
Touchdowns Scored	30	40
Touchdowns Rushing	11	11
Touchdowns Passing	18	23
Touchdowns Returns	1	6
Extra Points	30	39
Field Goals	8	20
Safeties	1	0
34104100	•	U

SCORING	TDs	Ru	Pa	Int	Fu	KO	Pu	PAT	FG	S	Pts
Davis, Tommy	0	0	0	0	0	0	0	30/30	8/25	0	54
Parks, Dave	8	0	8	0	0	0	0	0/0	0/0	0	48
Lind, Mike	7	7	0	0	0	0	0	0/0	0/0	0	42
Casey, Bernie	4	0	4	0	0	0	0	0/0	0/0	0	24
Stickles, Monty	3	0	3	0	0	0	0	0/0	0/0	0	18
Brodie, John	2	2	0	0	0	0	0	0/0	0/0	0	12
Kopay, Dave	2	0	2	0	0	0	0	0/0	0/0	0	6
Alexander, Kermit	1	0	0	0	0	0	1	0/0	0/0	0	6
Lewis, Gary	1	1	0	0	0	0	0	0/0	0/0	0	6
Johnson, Rudy	1	1	0	0	0	0	0	0/0	0/0	0	6
Lisbon, Don	1	0	1	0	0	0	0	0/0	0/0	0	6
Team	0	0	0	0	0	0	0	0/0	0/0	0	2
49ERS	30	11	18	0	0	0	1	30/30	8/25	0	236
OPPONENTS	40	11	23	2	2	0	2	39/40	17/34	0	330
Rookie Names in Italia	cs										

RUSHING Kopay, Dave Lind, Mike Mira, George Lisbon, Don Brodie, John Lewis, Gary Kilmer, Billy Smith, J.D. Johnson, Rudy 49ERS OPPONENTS	Att 75 100 18 55 27 43 36 13 16 383 442	Yds 271 256 177 162 135 115 113 55 48 1,332 1,560	Avg 3.6 2.6 9.8 3.0 5.0 2.7 3.1 4.2 3.0 3.5 3.5	LG 18 21 37 14 38 17 14 16 24 38 32	TD 0 7 0 0 2 1 0 0 1 11 11
RECEIVING Casey, Bernie Stickles, Monty Parks, Dave Lind, Mike Kopay, Dave Lisbon, Don Kilmer, Billy Lewis, Gary McFarland, Kay Johnson, Rudy Messer, Dale Poole, Bob 49ERS OPPONENTS	No 58 40 36 25 20 13 11 7 5 5 4 1 225 232	Yds 808 685 703 178 135 104 136 73 67 21 72 8 2,990 3,135	Avg 13.9 17.1 19.5 7.1 6.8 8.0 12.4 10.4 13.4 4.2 18.0 8.0 13.3 13.5	LG 63t 53t 83t 26 30 39t 35 47 33 12 28 8 83t 82t	TD 4 3 8 0 2 1 0 0 0 0 0 0 18 23
INTERCEPTIONS Alexander, Kermit Johnson, Jimmy Kimbrough, Elbert Woodson, Abe Dowdle, Mike Wilcox, Dave Hazeltine, Matt 49ERS OPPONENTS	No 5 3 2 2 1 1 1 1 1 5 22	Yds 65 65 3 1 14 6 1 155 530	Avg 13.0 21.7 1.5 0.5 14.0 6.0 1.0 10.3 24.1	24 43 3 1 14 6 1 43 97t	TD 0 0 0 0 0 0 0 0 0 0 2
KICKOFF RETURNS Woodson, Abe Alexander, Kermit Kopay, Dave Lewis, Gary Pine, Ed Thomas, John 49ERS OPPONENTS	No 32 20 2 1 1 1 57 37	Yds 880 483 30 0 0 0 1,393 883	Avg 27.5 24.2 15.0 0.0 0.0 24.4 23.9	LG 70 44 16 0 0 70 41	TD 0 0 0 0 0 0 0 0 0 0 0 0 0 0 0 0 0 0 0
PUNT RETURNS Alexander, Kermit Woodson, Abe 49ERS OPPONENTS	No 21 22 43 50	FC 5 8 13 5	Yds Avg 189 9.0 133 6.1 322 7.5 540 10.8	LG 70t 26 70t 68t	TD 1 0 1 2
PUNTING Davis, Tommy 49ERS OPPONENTS	No 79 79 75	Yds 3,599 3,599 3,426	Avg 45.6 45.6 45.7	LG 68 68 74	Bik 0 0 0 0
PASSING Att Brodie, John 392 Mira, George 53 Kilmer, Billy 14 Lind, Mike 1 Kopay, Dave 1 49ERS 461 OPPONENTS 434	Comp 193 49.2 23 43.4 8 57.1 1 100.0 0 0.0 225 48.8 232 53.8	2 2,498 4 331 92 0 69 0 0 3 2,990	83t 14 79t 2 24 1 69t 1 0 0 83t 18	Int 16 5 1 0 0 22 16	QB 64.6 37.5 71.1 158.3 39.6 62.9 79.0





		1965 (7-6-1)	
		Jack Christiansen, Coach	
W	52	Chicago (31,211), S-19	24
W	27	Pittsburgh (28,161), S-26	17
L	24	at Baltimore (57,342), 0-3	27
L	10	at Green Bay (50,858), 0-10	27
W	45	at Los Angeles Rams (34,703), 0-17	21
L	41	Minnesota (40,673), 0-24	42
L	28	Baltimore (43,575), 0-31	34
L	31	at Dallas (30,531), N-7	39
W	27	at Detroit (52,570), N-14	21
W	30	Los Angeles Rams (39,253), N-21	27
W	45	at Minnesota (36,748), N-28	24
W	17	Detroit (38,483), D-5	14
L	20	at Chicago (43,400), D-12	61
Т	24	Green Bay (45,710), D-19	24
	421		402

TEAM STATISTICS	49ers		Орр
TOTAL FIRST DOWNS	292		259
By Rushing	97		94
By Passing	172		139
By Penalties	23		26
TOTAL YARDS GAINED	5,270		4,640
By Rushing	1,783		1,535
By Passing	3,487		3,105
TOTAL PLAYS FROM SCRIMMAGE	901		878
Rushes	428		405
Average Gain Per Rush	4.2		3.8
FORWARD PASSES ATTEMPTED	454		448
Number Completed	272		225
Per Cent Completed	59.9		50.2
Sacks/Yards Lost	19/146		25/197
Passes Had Intercepted	21		13
Yards Gained Per Pass	8.0		7.4
Yards Gained Per Completion	13.4		14.7
PUNTS	54		62
Total Yardage of Punts	2,474		2,598
Average Length	45.8		41.9
KICKOFF RETURNS	59		59
Total Yards Returned	1,276		1,566
Average Length of Return	21.6		26.1
PENALTIES	79		71
Yards Penalized	785		727
FUMBLES	33		34
Own Fumbles Recovered	14		17
Opponents' Fumbles Recovered	17		19
FIELD GOALS	17		14
Field Goals Attempted	27		27
TOTAL POINTS SCORED	421		402
Touchdowns Scored	53		52
Touchdowns Rushing	13		20
Touchdowns Passing	35		24
Touchdowns Returns	5		8
Extra Points	52		48
Field Goals	17		14
Safeties	0		0
SCORING TDs Ru Pa Int Fu	KO Pu PAT	FG	S Pts

SCORING	TDs	Ru	Pa	Int	Fu	KO	Pu	PAT	FG	S	Pts
Davis, Tommy	0	0	0	0	0	0	0	52/53	17/27	0	103
Parks, Dave	12	0	12	0	0	0	0	0/0	0/0	0	72
Crow, John David	9	2	7	0	0	0	0	0/0	0/0	0	54
Willard, Ken	9	5	4	0	0	0	0	0/0	0/0	0	54
Casey, Bernie	8	0	8	0	0	0	0	0/0	0/0	0	48
Kopay, Dave	4	2	1	0	1	0	0	0/0	0/0	0	24
Lewis, Gary	3	3	0	0	0	0	0	0/0	0/0	0	18
Brodie, John	1	1	0	0	0	0	0	0/0	0/0	0	6
Burke, Vern	1	0	1	0	0	0	0	0/0	0/0	0	6
Chapple, Jack	1	0	0	0	1	0	0	0/0	0/0	0	6
Krueger, Charlie	1	0	0	0	1	0	0	0/0	0/0	0	6
McFarland, Kay	1	0	1	0	0	0	0	0/0	0/0	0	6
Miller, Clark	1	0	0	0	1	0	0	0/0	0/0	0	6
Stickles, Monty	1	0	1	0	0	0	0	0/0	0/0	0	6
Wilcox, Dave	1	0	0	0	1	0	0	0/0	0/0	0	6
49ERS	53	13	35	0	5	0	0	52/53	17/27	0	421
OPPONENTS	52	20	24	3	3	1	1	48/52	14/27	0	402
Dookio Namoo in Italiaa											

Rookie	Names	in	Italics

nt dai					
RUSHING Willard, Ken Crow, John David Lewis, Gary Kopay, Dave Mira, George Brodie, John Davis, Tommy Johnson, Rudy 49ERS OPPONENTS	Att 189 132 52 28 5 15 1 6 428 405	Yds 778 514 256 81 64 60 21 9 1,783	Avg 4.1 3.9 4.9 2.9 12.8 4.0 21.0 1.5 4.2 3.8	25 13 21 4 60t 50t	TD 5 2 3 2 0 1 0 0 13 20
RECEIVING Parks, Dave Casey, Bernie Stickles, Monty Willard, Ken Crow, John David Kopay, Dave Lewis, Gary McFarland, Kay Johnson, Rudy Messer, Dale Burke, Vern Poole, Bob 49ERS OPPONENTS	No 80 59 35 32 28 11 10 8 3 2 2 2 2 272 225	Yds 1,344 765 343 253 493 147 25 106 49 41 38 29 3,633 3,290	Avg 16.8 13.0 9.8 7.9 17.6 13.4 2.5 13.3 16.3 20.5 19.0 14.5 13.4 14.6	LG 53t 59t 22 29t 54 44 12 35t 28 37 27t 15 59t 80t	TD 12 8 1 4 7 1 0 1 0 0 1 0 35 24
INTERCEPTIONS Johnson, Jimmy Alexander, Kermit Kimbrough, Elbert Wilcox, Dave Hazeltine, Matt 49ERS OPPONENTS	No 6 3 2 1 1 1 13 21	Yds 47 23 5 16 6 97 232	7.8 7.7 2.5 16.0 6.0 7.5	LG 26 15 5 16 6 26 33	TD 0 0 0 0 0 0 0 3
KICKOFF RETURNS Alexander, Kermit Lewis, Gary Johnson, Rudy Swinford, Wayne Messer, Dale Kopay, Dave Cerne, Joe Rubke, Karl 49ERS OPPONENTS	No 32 15 4 4 1 1 59 59	Yds 741 355 71 61 27 21 0 1,276	Avg 23.2 23.7 17.8 15.3 27.0 21.0 0.0 0.0 21.6 26.5	LG 46 39 27 22 27 21 0 0 46 99t	TD 0 0 0 0 0 0 0 0 0 1
PUNT RETURNS Alexander, Kermit Swinford, Wayne Lewis, Gary 49ERS OPPONENTS	No 35 2 1 38 33	7 11 0 18	18 9 3 3	.5 40 .0 18 .0 3 . 5 40	TD 0 0 0 0 0
PUNTING Davis, Tommy 49ERS OPPONENTS	No 54 54 62	Yds 2,471 2,471 2,599	Avg 45.8 45.8 41.9	LG 65 65 90	Blk 0 0 0
Brodie, John 39 Mira, George 56 Crow, John David	3 28 4 2 1 0 4 272	61.9 3,1 48.3 4	12 59t 3 60 46 61 45t 0 0 33 59t 3	D Int 30 16 4 3 1 1 0 1 35 21 24 13	95.3 76.8 95.8 0.0 91.8 80.5



		1966 (6-6-2)	
		Jack Christiansen, Coach	
T	20	Minnesota (29,312), S-11	20
L	14	at Baltimore (56,715), S-25	36
L	3	at Los Angeles Rams (45,642), S-30	34
W	21	Green Bay (39,290), 0-9	20
W	44	at Atlanta (54,788), 0-16	7
W	27	Detroit (36,745), 0-23	24
L	3	at Minnesota (45,007), 0-30	28
W	21	Los Angeles Rams (35,372), N-6	13
T	30	at Chicago (47,079), N-13	30
L	34	Philadelphia (31,993), N-20	35
W	41	at Detroit (53,189), N-24	14
L	7	at G.B. in Milwaukee (48,725), D-4	20
W	41	Chicago (37,170), D-11	14
L	14	Baltimore (40,005), D-18	30
	320		325

TEAM STATIST	ICS	49ers	Орр
TOTAL FIRST D	OWNS	282	238
By Rus	hing	101	88
By Pass	sing	153	126
By Pen	alties	28	24
TOTAL YARDS (GAINED	4,391	4,179
By Rus	hing	1,377	1,629
By Pas	sing	3,014	2,550
TOTAL PLAYS F	ROM SCRIMMAGE	952	868
Rushes	}	422	414
Averag	e Gain Per Rush	4.2	3.9
FORWARD PAS	SES ATTEMPTED	500	414
Numbe	r Completed	261	206
	nt Completed	52.2	49.8
	Yards Lost	38/352	40/345
	Had Intercepted	26	18
	Gained Per Pass	6.5	7.0
	Sained Per Completion	12.4	14.1
PUNTS	amiou i oi oompionon	70	76
Total Ya	ordage of Punts	2,854	3.130
	e Length	40.6	41.2
KICKOFF RETUR		56	59
	ards Returned	1,326	1,343
	e Length of Return	23.7	22.8
PENALTIES	o Longer of Hotelin	86	91
	enalized	819	938
FUMBLES	orianzoa -	26	24
	ımbles Recovered	14	13
	ents' Fumbles Recovered	11	12
FIELD GOALS		16	16
	oals Attempted	31	31
TOTAL POINTS		320	325
	owns Scored	39	40
	owns Rushing	12	15
	owns Passing	21	22
	owns Returns	6	3
Extra P		38	37
Field G		16	16
Safetie		0	0
Jaitut	J	U	U
SCORING	TDs Ru Pa Int F	II KO PII PAT	FG S Pts

SCORING	TDs	Ru	Pa	Int	Fu	KO	Pu	PAT	FG	S	Pts
Davis, Tommy	0	0	0	0	0	0	0	38/39	16/31	0	86
Willard, Ken	7	5	2	0	0	0	0	0/0	0/0	0	42
Parks, Dave	5	0	5	0	0	0	0	0/0	0/0	0	30
Crow, John David	4	1	3	0	0	0	0	0/0	0/0	0	24
Brodie, John	3	3	0	0	0	0	0	0/0	0/0	0	18
Kramer, Kent	3	0	3	0	0	0	0	0/0	0/0	0	18
Lewis, Gary	3	2	1	0	0	0	0	0/0	0/0	0	18
Alexander, Kermit	2	0	0	0	1	0	1	0/0	0/0	0	12
Kopay, Dave	2	1	1	0	0	0	0	0/0	0/0	0	12
Stickles, Monty	2	0	2	0	0	0	0	0/0	0/0	0	12
Casey, Bernie	1	0	1	0	0	0	0	0/0	0/0	0	6
Dowdle, Mike	1	0	0	1	0	0	0	0/0	0/0	0	6
Hazeltine, Matt	1	0	0	0	1	0	0	0/0	0/0	0	6
Jackson, Jim	1	0	1	0	0	0	0	0/0	0/0	0	6
Johnson, Jimmy	1	0	0	1	0	0	0	0/0	0/0	0	6
McFarland, Kay (continued) Rookie Names in Italia	1 :s	0	1	0	0	0	0	0/0	0/0	0	6

(continued) SCORING Randolph, Alvin Witcher, Dick 49ERS OPPONENTS	TDs 1 1 39 40	Ru Pa 0 0 0 1 12 21 15 22	Int Fu 1 0 0 0 3 2 1 0	KO F 0 0 0 1	0 0/0 0 0/0 1 38/39	FG S 0/0 0 0/0 0 16/31 0	6 6 320
RUSHING Willard, Ken Crow, John David Kopay, Dave Lewis, Gary Mira, George Davis, Tommy Casey, Bernie Kilmer, Billy Brodie, John Jackson, Jim Parks, Dave		Att 191 121 47 36 10 3 1 3 5 4	Yds 763 477 202 130 103 43 23 23	3 7 1 1 1 1 3 3 3 3 3 7	Avg 4.0 3.9 4.3 3.6 10.3 14.3 23.0 7.7 3.6 1.8 -1.0	Lg 49 31 32 15 38 22 23 13 7 4	5 1 1 2 0 0 0 0 3 0
49ERS OPPONENTS		422 413	1,790 1,629)	4.2 3.9	49 45	12 15
RECEIVING Parks, Dave Casey, Bernie Willard, Ken Crow, John David Stickles, Monty McFarland, Kay Witcher, Dick Kopay, Dave Lewis, Gary Kramer, Kent Jackson, Jim 49ERS OPPONENTS		No 66 50 42 30 27 13 10 10 7 5 1 261 206	Yds 974 669 355 341 318 218 66 44 81 63 3,239 2,898	1 9 1 5 5 7 7	Avg 14.8 13.4 8.4 11.7 16.9 11.5 6.7 6.3 16.2 63.0 12.4 14.1	LG 65t 32 62 54 38 43 24 29t 18t 24 63t 65t 83t	TD 5 1 2 3 2 1 1 1 3 1 21 18
INTERCEPTIONS Alexander, Kermit Johnson, Jimmy Randolph, Alvin Kimbrough, Elbert Donnelly, George Dowdle, Mike Hazeltine, Matt 49ERS OPPONENTS		No 4 4 3 3 2 1 1 1 18 26	Yds 73 57 138 60 16 27 8 379	3 7 3 3 1	Avg 18.3 14.3 46.0 20.0 8.0 27.0 8.0 21.1 12.9	LG 55 35t 94t 44 16 27t 8 94t 50	TD 0 1 1 0 0 1 0 3 1
KICKOFF RETURNS Alexander, Kermit Jackson, Jim Swinford, Wayne Lewis, Gary Kopay, Dave Phillips, Mel Hindman, Stan 49ERS OPPONENTS	8	No 37 8 4 3 2 1 1 56 59	Yds 984 162 73 65 20 20 2 1,326 1,343	1 2 3 3 5 0 0 0	Avg 26.6 20.3 18.3 21.7 10.0 20.0 2.0 23.7 22.8	LG 56 28 21 32 11 20 2 56 81	TD 0 0 0 0 0 0 0 0 0 1
PUNT RETURNS Alexander, Kermit Swinford, Wayne Kopay, Dave Jackson, Jim Donnelly, George 49ERS OPPONENTS		No 30 8 4 2 1 45 33	FC 3 6 7 0 0 16 13		8 6.6 2 1.5 8 7.0 0 0.0 0 0.0 8 5.3	44t 7 10 0 0 0 0 44t	TD 1 0 0 0 0 1 1
PUNTING Davis, Tommy Kilmer, Billy 49ERS OPPONENTS		No 63 7 70 76	Yd: 2,609 249 2,85 4 3,13 0) 5 !	Avg 41.4 35.0 40.8 41.2	LG 60 45 60 66	Bik 0 0 0 0
PASSING Brodie, John Mira, George Kilmer, Billy Crow, John David 49ERS OPPONENTS	Att 427 53 16 4 500 414	232 22 5 2 261 206	41.5 31.3 50.0 52.2 3	Yds 2,810 284 84 61 3,239 2,895	26	6 22 5 2 0 1 0 1 1 26	QB 65.8 74.7 24.0 56.3 64.9 69.0



		1967 (7-7)	
		Jack Christiansen, Coach	
W	27	at Minnesota (39,638), S-17	21
W	38	Atlanta (30,207), S-24	7
L	7	at Baltimore (60,238), 0-1	41
W	27	at Los Angeles Rams (60,424), 0-8	24
W	28	at Philadelphia (60,825), 0–15	27
W	27	New Orleans (34,285), 0-22	13
L	3	Detroit (37,990), 0-29	45
L	7	Los Angeles Rams (53,194), N-5	17
L	28	at Washington (50,326), N-12	31
L	0	at Green Bay (50,861), N-19	13
L	9	Baltimore (44,815), N-26	26
L	14	Chicago (25,613), D-3	28
W	34	at Atlanta (51,798), D-10	28
W	24	Dallas (27,182), D-16	16
	273		337

TEAM STATISTICS	49ers	Орр
TOTAL FIRST DOWNS	242	237
By Rushing	101	92
By Passing	121	128
By Penalties	20	17
TOTAL YARDS GAINED	4,418	4,044
By Rushing	1,764	1,698
By Passing	2,654	2,346
TOTAL PLAYS FROM SCRIMMAGE	929	858
Rushes	434	407
Average Gain Per Rush	4.1	4.1
FORWARD PASSES ATTEMPTED	469	403
Number Completed	228	212
Per Cent Completed	48.6	52.6
Sacks/Yards Lost	26/208	48/409
Passes Had Intercepted	26	16
Yards Gained Per Pass	6.1	5.8
Yards Gained Per Completion	12.6	13.0
PUNTS	73	70
Total Yardage of Punts	2,745	3,063
Average Length	37.6	43.8
KICKOFF RETURNS	56	54
Total Yards Returned	1,326	1,311
Average Length of Return	23.7	24.3
PENALTIES	89	64
Yards Penalized	931	596
FUMBLES	20	24
Own Fumbles Recovered	10	11
Opponents' Fumbles Recovered	13	10
FIELD GOALS	14	17
Field Goals Attempted	33	35
TOTAL POINTS SCORED	273	337
Touchdowns Scored	33	41
Touchdowns Rushing	16	17
Touchdowns Passing	16	19
Touchdowns Returns	1	5
Extra Points	33	40
Field Goals	14	17
Safeties	0	0

SCORING	TDs	Ru	Pa	Int	Fu	K0	Pu	PAT	FG	S	Pts
Davis, Tommy	0	0	0	0	0	0	0	33/33	14/33	0	75
Lewis, Gary	7	6	1	0	0	0	0	0/0	0/0	0	42
Willard, Ken	6	5	1	0	0	0	0	0/0	0/0	0	36
Crow, John David	5	2	3	0	0	0	0	0/0	0/0	0	30
Randle, Sonny	4	0	4	0	0	0	0	0/0	0/0	0	24
Windsor, Bob	3	0	2	0	1	0	0	0/0	0/0	0	18
Witcher, Dick	3	0	3	0	0	0	0	0/0	0/0	0	18
Cunningham, Doug	2	2	0	0	0	0	0	0/0	0/0	0	12
Parks, Dave	2	0	2	0	0	0	0	0/0	0/0	0	12
Brodie, John	1	1	0	0	0	0	0	0/0	0/0	0	6
49ERS	33	16	16	0	1	0	0	33/33	14/33	0	273
OPPONENTS	41	17	19	3	0	1	1	40/41	17/35	0	337
Rookie Names in Italia	cs										

RUSHING Willard, Ken Crow, John David Lewis, Gary Cunningham, Doug Brodie, John Mira, George Kopay, Dave Spurrier, Steve Windsor, Bob Tucker, Bill 49ERS OPPONENTS		Att 169 113 67 43 20 7 6 5 1 3 434 407	Yds 510 479 342 212 147 23 21 18 7 5 1,764	4.2 5.1 4.9 7.4 3.3 3.5 3.6 7.0 1.7 4.1		Lg 20 39 52 64t 15 9 10 9 7 3 64t 73	TD 5 2 6 2 1 0 0 0 0 0 16 17
RECEIVING Witcher, Dick Randle, Sonny Crow, John David Parks, Dave Willard, Ken Windsor, Bob Lewis, Gary Cunningham, Doug Stickles, Monty Tucker, Bill Myers, Chip Kopay, Dave Olerich, Dave 49ERS OPPONENTS		No 46 33 31 26 23 21 21 13 7 2 2 2 1 228 212	Yds 705 502 373 313 242 254 218 121 86 22 13 11 2 2,862 2,755	15.3 15.2 12.0 12.0 10.5 12.1 10.4 9.3 12.3		LG 63t 58 59t 43 25 55t 32t 29 19 12 8 11 2 63t 82t	TD 3 4 3 2 1 2 1 0 0 0 0 16 19
INTERCEPTIONS Alexander, Kermit Gonsoulin, Austin Johnson, Jimmy Wilcox, Dave Jackson, Jim Nunley, Frank Miller, Clark Phillips, Mel 49ERS OPPONENTS		No 5 3 2 2 1 1 1 1 16 26	Yds 72 9 68 17 22 7 3 0 198 292	3.0 34.0 8.5 22.0 7.0 3.0 0.0		LG 48 5 38 17 22 7 3 0 48 37	TD 0 0 0 0 0 0 0 0 0 0 0 3
KICKOFF RETURNS Cunningham, Doug Tucker, Bill Lewis, Gary Swinford, Wayne Nunley, Frank Kopay, Dave Windsor, Bob Alexander, Kermit 49ERS OPPONENTS		No 31 9 9 2 2 1 1 1 56 54	Yds 826 199 190 51 0 21 21 18 1,326	26.7 22.1 21.1 25.5 0.0 21.0 21.0		26 33 32 0 21 21 18 94 97t	TD 0 0 0 0 0 0 0 0 0 0 0 1
PUNT RETURNS Cunningham, Doug Alexander, Kermit Tucker, Bill Gonsoulin, Austin Lewis, Gary 49ERS OPPONENTS PUNTING Spurrier, Steve		No 27 6 1 1 0 35 29 No 73	FC 7 1 0 0 1 9 18 Yds 2,745	_		LG 57 31 1 0 0 57 58t LG 61	TD 0 0 0 0 0 0 1 Blk 1
A9ERS OPPONENTS PASSING Brodie, John Mira, George Spurrier, Steve Crow, John David 49ERS	Att 349 65 50 5 469 403	73 70 Comp 168 35 23 2 228 212	2,745 3,063 Pct 48.1 2 53.8 46.0 40.0 48.6 2	37.6	TD 11 5 0 0 16 16	61 60 Int 16 3 7 0 26 16	0 QB 57.6 91.3 18.4 73.8 56.3 73.6





	303		310
W	14	at Atlanta (44,977), D-15	12
L	20	Minnesota (29,049), D-8	30
W	27	Green Bay (47,218), D-1	20
W	45	at Pittsburgh (21,408), N-24	28
Т	20	Los Angeles Rams (41,815), N-17	20
L	19	at Chicago (46,978), N-10	27
L	21	Cleveland (31,359), N-3	33
W	14	at Detroit (53,555), 0-27	7
W	26	at New York Giants (62,958), 0-20	10
L	14	Baltimore (32,822), 0-13	42
L	10	at Los Angeles Rams (69,520), 0-6	24
W	28	Atlanta (27,477), S-29	13
W	35	St. Louis (27,557), S-22	17
L	10	at Baltimore (56,864)/S-15	27
		Dick Nolan, Coach	
		1968 (7-6-1)	

TEAM STATISTICS	49ers	Орр
TOTAL FIRST DOWNS	260	250
By Rushing	98	111
By Passing	141	124
By Penalties	21	15
TOTAL YARDS GAINED	4,709	4,020
By Rushing	1,784	1,706
By Passing	2,925	2,244
TOTAL PLAYS FROM SCRIMMAGE	887	896
Rushes	443	445
Average Gain Per Rush	4.0	4.0
FORWARD PASSES ATTEMPTED	417	416
Number Completed	239	291
Per Cent Completed	57.3	48.4
Sacks/Yards Lost	27/182	35/304
Passes Had Intercepted	23	20
Yards Gained Per Pass	6.5	4.9
Yards Gained Per Completion	13.0	12.7
PUNTS	68	68
Total Yardage of Punts	2,651	2,856
Average Length	39.0	42.0
KICKOFF RETURNS	60	54
Total Yards Returned	1,064	1,163
Average Length of Return	17.7	20.8
PENALTIES	90	71
Yards Penalized	794	656
FUMBLES	26	22
Own Fumbles Recovered	12	11
Opponents' Fumbles Recovered	11	14
FIELD GOALS	11	22
Field Goals Attempted	24	32
TOTAL POINTS SCORED	303	310
Touchdowns Scored	39	35
Touchdowns Rushing	11	12
Touchdowns Passing	24	19
Touchdowns Returns	4	4
Extra Points	36	34
Field Goals	11	22
Safeties	0	0
SCORING TDs Ru Pa Int Fu	KO Pu PAT	FG S Pts

SCORING	TDs	Ru	Pa	Int	Fu	KO	Pu	PAT	FG	S	Pts
Davis, Tommy	0	0	0	0	0	0	0	26/26	9/16	0	53
McNeil, Clifton	7	0	7	0	0	0	0	0/0	0/0	0	42
Tucker, Bill	7	3	4	0	0	0	0	0/0	0/0	0	42
Willard, Ken	7	7	0	0	0	0	0	0/0	0/0	0	42
Crow, John David	5	0	5	0	0	0	0	0/0	0/0	0	30
Lewis, Gary	4	1	3	0	0	0	0	0/0	0/0	0	24
Patera, Dennis	0	0	0	0	0	0	0	8/11	2/8	0	14
Windsor, Bob	2	0	2	0	0	0	0	0/0	0/0	0	12
Witcher, Dick	2	0	1	0	1	0	0	0/0	0/0	0	12
Alexander, Kermit	1	0	0	1	0	0	0	0/0	0/0	0	6
Belk, Bill	1	0	0	1	0	0	0	0/0	0/0	0	6
Hindman, Stan	1	0	0	1	0	0	0	0/0	0/0	0	6
McFarland, Kay	1	0	1	0	0	0	0	0/0	0/0	0	6
Randle, Sonny	1	0	1	0	0	0	0	0/0	0/0	0	6
49ERS	39	11	24	3	1	0	0	36/39	11/24	0	303
OPPONENTS*	35	12	19	1	1	1	0	34/35	22/32	0	310

*had one return of a blocked FGA

Rookie Names in Italics

HE BAY				^ ^
RUSHING Willard, Ken Lewis, Gary Tucker, Bill Brodie, John Daniels, Clem Cunningham, Doug Mira, George Crow, John David Lee, Dwight McNeil, Clifton Spurrier, Steve 49ERS OPPONENTS	Att 227 141 30 18 12 6 1 4 2 1 1 443 447	Yds 967 573 135 71 37 7 5 4 1 -1 -15 1,784	Avg 4.3 4.1 4.5 3.9 3.1 1.2 5.0 1.0 0.5 -1.0 -15.0 4.0	LG TD 69t 7 22 1 18 3 15 0 11 0 5 0 5 0 3 0 1 0 -1 0 -15 0 69t 11 32 15
RECEIVING McNeil, Clifton Witcher, Dick Willard, Ken Crow, John David Lewis, Gary Tucker, Bill Windsor, Bob McFarland, Kay Randle, Sonny Cunningham, Doug Daniels, Clem 49ERS OPPONENTS	No 71 39 36 31 27 15 8 5 3 2 2 2 239 201	Yds 994 531 232 531 244 197 146 140 44 25 23 3,107 2,547	Avg 14.0 13.6 6.4 17.1 9.0 13.1 18.3 28.0 14.7 12.5 11.5 13.0 12.7	LG TD 65t 7 59t 1 20 0 54t 5 33 3 59t 4 62 2 65 1 29t 1 16 0 16 0 65t 24 60 19
INTERCEPTIONS Alexander, Kermit Randolph, Alvin Beard, Ed Fuller, Johnny Hindman, Stan Johnson, Jimmy Belk, Bill 49ERS OPPONENTS	No 9 4 2 2 1 1 1 20 23	Yds 155 60 93 3 25 25 6 367 390	Avg 17.2 15.0 46.5 1.5 25.0 25.0 6.0 18.4 17.0	LG TD 66t 1 40 0 69 0 3 0 25t 1 25 0 6t 1 69 3 90 1
KICKOFF RETURNS Alexander, Kermit Cunningham, Doug Daniels, Clem Tucker, Bill Lee, Dwight Hays, Harold Nunley, Frank Fuller, Johnny Banaszek, Cas Olerich, Dave Hart, Tommy Peoples, Woody 49ERS OPPONENTS	No 20 14 10 5 2 2 2 1 1 1 1 60 56	Yds 300 286 266 103 43 21 0 23 15 4 3 0 1,064 1,163	Avg 15.0 20.4 26.6 20.6 21.5 10.5 0.0 23.0 15.0 4.0 3.0 0.0	LG TD 35 0 38 0 29 0 30 0 22 0 13 0 0 0 23 0 15 0 4 0 3 0 0 0 38 0 96t 1
PUNT RETURNS Alexander, Kermit Fuller, Johnny 49ERS OPPONENTS	No 24 12 36 31	FC 13 8 21 23	33 2 120 3	rg LG TD 6 26 0 .8 9 0 .3 26 0 .7 27 0
PUNTING Spurrier, Steve 49ERS OPPONENTS	No 68 68 68	Yds 2,651 2,651 2,856	Avg 39.0 39.0 42.0	LG Blk 54 0 54 0 55 0
PASSING Att Brodie, John 404 Mira, George 11 McNeil, Clifton 2 49ERS 417 OPPONENTS 415	234 5 4 3 1 5 239 5	Pct Yds 7.9 3,020 6.4 44 0.0 43 7.3 3,107 8.4 2,547	65t 22 43t 1 43t 1 65t 24	21 78.0 1 36.2 1 95.8 23 77.1

 $- \times \times \times \times$



		1969 (4-8-2)	
		Dick Nolan, Coach	
L	12	at Atlanta (45,940), S-21	24
L	7	at G.B. in Milwaukee (48,184), S-28	14
T	17	Washington (35,184), 0-5	17
L	21	Los Angeles Rams (45,995), 0-12	27
L	7	Atlanta (28,684), 0-19	21
W	24	at Baltimore (60,238), 0-26	21
L	14	Detroit (35,100), N-2	26
L	30	at Los Angeles Rams (73,975), N-9	41
W	20	Baltimore (38,472), N-16	17
L	38	at New Orleans (71,448), N-23	43
T	24	at Dallas (62,348), N-27	24
W	42	Chicago (32,826), D-6	21
L	7	at Minnesota (43,028), D-14	10
W	14	Philadelphia (25,391), D–21	13
	277		319

TEAM STATISTICS	49ers	Орр
TOTAL FIRST DOWNS	235	242
By Rushing	84	91
By Passing	153	128
By Penalties	16	23
TOTAL YARDS GAINED	4,694	4,175
By Rushing	1,536	1,704
By Passing	3,158	2,471
TOTAL PLAYS FROM SCRIMMAGE	914	854
Rushes	391	422
Average Gain Per Rush	3.9	4.0
FORWARD PASSES ATTEMPTED	496	402
Number Completed	278	205
Per Cent Completed	56.0	51.0
Sacks/Yards Lost	27/221	30/255
Passes Had Intercepted	26	20
Yards Gained Per Pass	6.4	5.5
Yards Gained Per Completion	11.4	12.1
PUNTS	71	65
Total Yardage of Punts	2,874	2,629
Average Length	40.5	40.4
KICKOFF RETURNS	47	43
Total Yards Returned	901	1,186
Average Length of Return	19.3	27.6
PENALTIES	85	70
Yards Penalized	845	671
FUMBLES	25	26
Own Fumbles Recovered	13	14
Opponents' Fumbles Recovered	12	12
FIELD GOALS	6	15
Field Goals Attempted	21	36
TOTAL POINTS SCORED	277	319
Touchdowns Scored	37	39
Touchdowns Rushing	13	14
Touchdowns Passing	22	22
Touchdowns Returns	2	3
Extra Points	35	38
Field Goals	6	15
Safeties	0	0
CCODING The Du De Int Eu	VO D. DAT	EC C Dto

SCORING	TDs	Ru	Pa	Int	Fu	KO	Pu	PAT	FG	s	Pts
Willard, Ken	10	7	3	0	0	0	0	0/0	0/0	0	60
Thomas, Jimmy	6	1	5	0	0	0	0	0/0	0/0	0	36
Gavric, Momcilo	0	0	0	0	0	0	0	22/24	3/11	0	31
Tucker, Bill	4	2	2	0	0	0	0	0/0	0/0	0	24
Davis, Tommy	0	0	0	0	0	0	0	13/13	3/10	0	22
Cunningham, Doug	3	3	0	0	0	0	0	0/0	0/0	0	18
McNeil, Clifton	3	0	3	0	0	0	0	0/0	0/0	0	18
Washington, Gene	3	0	3	0	0	0	0	0/0	0/0	0	18
Witcher, Dick	3	0	3	0	0	0	0	0/0	0/0	0	18
Windsor, Bob	2	0	2	0	0	0	0	0/0	0/0	0	12
Kwalick, Ted	1	0	1	0	0	0	0	0/0	0/0	0	6
Lakes, Roland	1	0	0	0	1	0	0	0/0	0/0	0	6
Woitt, Johnny	1	0	0	1	0	0	0	0/0	0/0	0	6
Team	0	0	0	0	0	0	0	0/0	0/0	1	2
49ERS	37	13	22	1	1	0	0	35/37	6/21	1	277
OPPONENTS	39	14	22	1	1	1	0	38/39	15/36	1	319
Rookie Names in Italia	cs										

RUSHING Willard, Ken Cunningham, Doug Thomas, Jimmy Tucker, Bill Brodie, John Spurrier, Steve Windsor, Bob Davis, Tommy Lewis, Gary Moore, Gene Washington, Gene 49ERS OPPONENTS	Att 171 147 23 20 11 5 5 2 4 2 1 391 422	Yds 557 541 190 72 62 49 39 21 5 4 -4 1,536 1,704	Avg 3.3 3.7 8.3 3.6 5.6 9.8 7.8 10.5 1.3 2.0 -4.0 3.9 4.0	LG TD 18 7 33 3 75t 1 24t 2 15 0 29 0 13 0 16 0 4 0 2 0 -4 0 75t 13 41 14
RECEIVING Washington, Gene Cunningham, Doug Windsor, Bob Willard, Ken Witcher, Dick Thomas, Jimmy McNeil, Clifton Tucker, Bill Johnson, Leo Kwalick, Ted Moore, Gene Edwards, Earl 49ERS OPPONENTS	No 51 51 49 36 33 18 17 14 4 2 2 1 278 205	Yds 711 484 597 326 435 364 255 104 42 32 28 1 3,379 2,726	Avg 13.9 9.5 12.2 9.1 13.2 20.2 15.0 7.4 10.5 16.0 14.0 1.0 12.2	LG TD 52 3 58 0 32 2 2 36 3 49 3 75t 5 80t 3 18t 2 14 0 31 1 24 0 0 1 0 80t 22 93 22
INTERCEPTIONS Alexander, Kermit Johnson, Jimmy Wilcox, Dave Taylor, Roosevelt Randolph, Alvin Woitt, Johnny Fuller, Johnny Nunley, Frank Krueger, Charlie 49ERS OPPONENTS	No 5 5 2 2 2 1 1 1 1 20 26	Yds 39 18 17 15 10 57 31 7 0 194 304	7.8 7.8 3.6 8.5 7.5 5.0 57.0 31.0 7.0 0.0 9.7	LG TD 22 0 18 0 17 0 15 0 5 0 57t 1 31 0 7 0 0 0 57t 1 38 1
KICKOFF RETURNS Smith, Noland Cunningham, Doug Fuller, Johnny Lewis, Gary Alexander, Kermit Edwards, Earl Taylor, Roosevelt Wilcox, Dave Kwalick, Ted Sniadecki, Jim Tucker, Bill 49ERS OPPONENTS	No 14 9 8 5 3 1 1 1 4 7 43	Yds 315 207 155 155 47 3 16 10 0 0 908 1,186	Avg 22.5 23.0 19.4 31.0 15.7 1.0 16.0 10.0 0.0 0.0 0.0 19.3 27.6	LG TD 60 0 30 0 28 0 34 0 24 0 3 0 16 0 10 0 0 0 0 0 60 0 87t 1
PUNT RETURNS Smith, Noland Fuller, Johnny Alexander, Kermit Cunningham, Doug 49ERS OPPONENTS	No 10 5 4 3 22 39	FC 4 4 3 11 22 14	Yds Avg 46 4.6 12 2.4 -18 -4.5 23 7.7 63 2.9 293 7.5	LG TD 18 0 7 0 0 0 14 0 18 0 50 0
PUNTING Kilgore, Jon Davis, Tommy Spurrier, Steve 49ERS OPPONENTS	No 36 23 12 71 65	Yds 1,451 955 468 2,874 2,629	Avg 40.3 41.5 39.0 40.5	LG Blk 72 0 55 0 57 0 72 0 60 0
PASSING Att Brodie, John 347 Spurrier, Steve 146 Cunningham, Doug 3 49ERS 496 OPPONENTS 402	194 81 3 278 205	55.9 2,4 55.5 9 100.0 56.1 3,3	/ds LG TD 405 80t 16 926 75t 5 48 31 1 379 80t 22 726 93 22	Int QB 15 74.9 11 54.8 0 158.3 26 70.1 20 70.3



_				
			1970 (10-3-1/11-4-1)	
			NFC West Champions	
			Dick Nolan, Coach	
	W	26	Washington (34,984), S-20	17
	W	34	Cleveland (37,502), S-27	31
	L	20	at Atlanta (58,850), 0-4	21
	W	20	at Los Angeles Rams (77,272), 0-11	6
	Τ	20	New Orleans (39,446), 0-18	20
	W	19	Denver (39,515), 0-25	14
	W	26	Green Bay (59,335), N-1	10
	W	37	at Chicago (45,607), N-8	16
	W	30	at Houston (43,040), N-15	20
	L	7	at Detroit (56,232), N-22	28
	L	13	Los Angeles Rams (59,602), N-29	30
	W	24	Atlanta (41,387), D-6	20
	W	38	at New Orleans (61,940), D-13	27
	W	38	at Oakland Raiders (54,535), D-20	7
		352		267
			NFC PLAYOFF - DEC. 27	
		(at	t Bloomington, MN – Metropolitan Stadium)	
	W	17	Minnesota (45,103)	14
			NFC CHAMPIONSHIP - JAN. 3	
			(at San Francisco – Kezar Stadium)	
	L	10	Dallas (59,364)	17
			, ,	

TEAM STATISTICS	49ers	Орр			
TOTAL FIRST DOWNS	237	213			
By Rushing	86	81			
By Passing	125	110			
By Penalties	26	22			
TOTAL NET YARDS	4,503	3,972			
Net Yards Rushing	1,580	1,799			
Net Yards Passing	2,923	2,173			
TOTAL PLAYS FROM SCRIMMAGE	862	839			
Rushes	471	425			
Average Gain Per Rush	3.4	4.2			
FORWARD PASSES ATTEMPTED	383	384			
Number Completed	226	185			
Per Cent Completed	59.0	48.2			
Quarterback Sacks	8	30			
Yards Lost	67	261			
Passes Had Intercepted	10	22			
Yards Gained Per Pass	7.5	5.3			
Yards Gained Per Completion PUNTS	13.2	13.2			
	75	82			
Total Yardage of Punts	2,877	3,309 40.4			
Average Length KICKOFF RETURNS	38.4 49	40.4 58			
Total Yards Returned	967 1,362				
Average Length of Return					
PENALTIES	19.7 23.5 88 87				
Yards Penalized	997	965			
FUMBLES	997 965				
Own Fumbles Recovered	9	15			
Opponents' Fumbles Recovered	20	15			
FIELD GOALS	21	15			
Field Goals Attempted	31	24			
TOTAL POINTS SCORED	352	267			
Touchdowns Scored	41	32			
Touchdowns Rushing	13	12			
Touchdowns Passing	25	19			
Touchdowns Returns	3	1			
Extra Points	39	30			
Field Goals	21	15			
Safeties	1	0			
	•	_			
	KO Pu PAT FG	S Pts			
Gossett, Bruce 0 0 0 0 0	0 0 39/41 21/3				
Washington, Gene 12 0 12 0 0	0 0 0/0 0/0				
Willard, Ken 10 7 3 0 0 Cunningham, Doug 3 3 0 0 0	0 0 0/0 0/0	0 60 0 18			
	0 0 0/0 0/0 0/0 0 0/0				
, ,					
	0 0 0/0 0/0 0 0 0/0 0/0	0 12 0 12			
Tucker, Bill 2 1 1 0 0	0 0 0/0 0/0	0 12			

/ P B										
(continued)		_	_		_		_			
SCORING		Ru		Int		K0		PAT	FG	S Pts
Windsor, Bob	2	0	2	0	0	0	0	0/0	0/0	0 12
Witcher, Dick	2	0	2	0	0	0	0	0/0	0/0	0 12
Johnson, Jimmy	1	0	0	1	0	0	0	0/0	0/0	1 8
lsenbarger, John	1	0	1	0	0	0	0	0/0	0/0	0 6
Kwalick, Ted	1	0	1	0	0	0	0	0/0	0/0	0 6
Phillips, Mel	1	0	0	1	0	0	0	0/0	0/0	0 6
Taylor, Bruce*	1	0	0	0	0	0	0	0/0	0/0	0 6
Randolph, Alvin	0	0	0	0	0	0	0	0/0	0/0	1 2
49ERS	41	13	25	2	0	0	0	39/41	21/31	2 352
OPPONENTS	32	12	19	0	1	0	0	30/32	15/24	0 267
* had one ret, of blk	d FG	Α								
RUSHING		At	tt		Yds		Α	vq	LG	TD
Willard, Ken		23			789			3.3	20	
Cunningham, Doug		12			443			3.5	25	
Tucker, Bill		4			137			3.3	11	1
Thomas, Jimmy		3			89			2.9	14	
Kwalick, Ted			3		65			2.9 1.7	45	
		1			43			2.4	27	
Isenbarger, John			o 9		29			2.4 3.2	12t	
Brodie, John										
Strong, Jim			2		3			1.5	3	
Spurrier, Steve			2	_	-18			9.0	- 5	
49ERS		47			,580			3.4	45	
OPPONENTS		42		- 1	,799			4.2	80t	
RECEIVING		N			Yds			vg	LG	
Washington, Gene		5		1	,100			0.8	79t	
Cunningham, Doug		3			209			6.6	29	
Windsor, Bob		3			363			1.7	35	
Willard, Ken		3	1		259		8	3.4	32	3
Witcher, Dick		2	2		288		13	3.1	28	2
Tucker, Bill		1	7		108		(6.4	28t	1
Thomas, Jimmy		1:	2		221		18	3.4	61t	3
Kwalick, Ted		1	0		148		14	4.8	26t	1
lsenbarger, John			8		158		19	9.8	61t	1
Riley, Preston			7		136			9.4	68	
49ERS		22		2	,990			3.2	79t	
OPPONENTS		18			,434			3.2	69	
INTERCEPTIONS		N		_	Yds			vq	LG	
Taylor, Bruce			3		70			3.3	70	
Phillips, Mel			3		49			5.3 6.3	35t	
Nunley, Frank			3		42			4.0	24	
•					27			+.0 9.0	19	
Taylor, Roosevelt			3					9.0 6.0		
Vanderbundt, Skip			3		18				18	
Wilcox, Dave			2		46			3.0	35	
Johnson, Jimmy			2		36			3.0	36t	
Fuller, Johnny			1		20			0.0	20	
Hart, Tommy			1		0			0.0	0	
Randolph, Alvin			1		0			0.0	0	_
49ERS		2			308			4.0	70	
OPPONENTS		1			95		9	9.5	29	
KICKOFF RETURNS	•	N	0		Yds		Α	vg	LG	TD
Tucker, Bill		2	5		577		2	3.1	43	0
Taylor, Bruce		1:	2		190		1	5.8	25	0
Thomas, Jimmy			6		177		29	9.5	55	0
Beard, Ed			2		8		4	4.0	8	0
Fuller, Johnny			1		8		8	3.0	8	0
Belk, Bill			1		7		7	7.0	7	0
Riley, Preston			1		0		(0.0	0	0
Windsor, Bob			1		0		(0.0	0	0
49ERS		4			967			9.7	43	
OPPONENTS		5		1	,362			3.5	62	
PUNT RETURNS			lo		C		ds _	Avg		.G TD
Taylor, Bruce			13		0		16	12.0		6 0
Fuller, Johnny			4		2		29	7.3		2 0
Riley, Preston			1		0	4	5	5.0		5 0
49ERS			18	4	2	51	5 0	11.5		76 O
OPPONENTS			1 0 38		21		30 30	4.7		6 0
PUNTING		N		-	ı Yds				LG	
				0				N g R 1		
Spurrier, Steve		7			,877			3.4	58	
49ERS		7			,877			B.4	58	
OPPONENTS	A 44 4	8			,309			0.4 C TD	57	
		Comp		Pct		/ds		G TD		QB
Brodie, John 3		223	5	59.0	2.9	941	79	9t 24	10	93.8
,	78				-,			•	-	4
Spurrier, Steve	4	3	3	75.0	_,	49		6 1		155.2
Spurrier, Steve Isenbarger, John	4 1	3	3	75.0 0.0		49 0		0 0	0	39.6
Spurrier, Steve Isenbarger, John 49ERS 3	4	3	3)	75.0	2,9	49	79	0 0	0 10	



		NFC West Champions	
		Dick Nolan, Coach	
L	17	at Atlanta (56,990), S-19	20
W	38	at New Orleans (81,595), S-26	20
W	31	at Philadelphia (65,358), 0–3	3
L	13	Los Angeles Rams (44,000), 0-10 +	20
W	13	Chicago (44,133), 0-17	(
W	26	at St. Louis (50,419), 0-24	14
W	27	New England (45,092), 0-31	10
W	13	at Minnesota (49,784), N-7	ç
L	20	New Orleans (45,138), N-14	26
L	6	at Los Angeles Rams (80,050), N-21	17
W	24	at New York Jets (62,936), N-28	21
L	17	Kansas City (45,306), MON/D-6	26
W	24	Atlanta (44,584), D-12	3
W	31	Detroit (45,580), D-19	27
	300		216
		NFC PLAYOFF - DEC. 26	
		(at San Francisco – Candlestick Park)	
W	24	Washington (45,327)	20
		NFC CHAMPIONSHIP - JAN. 2	
		(at Irving – Texas Stadium)	
1	3	Dallas (63,409)	14
- 1	_	ers' regular season game at Candlestick Park.	

TEAM STATISTICS	49ers	Орр
TOTAL FIRST DOWNS	257	199
By Rushing	113	80
By Passing	122	96
By Penalties	22	23
TOTAL NET YARDS	4,706	3,679
Net Yards Rushing	2,129	1,668
Net Yards Passing	2,577	2,011
TOTAL PLAYS FROM SCRIMMAGE	900	787
Rushes	498	408
Average Gain Per Rush	4.3	4.1
FORWARD PASSES ATTEMPTED	391	341
Number Completed	209	152
Per Cent Completed Quarterback Sacks	53.5 11	44.6 38
	3.3	
Yards Lost	111 11	298 14
Passes Had Intercepted Yards Gained Per Pass	6.4	5.3
Yards Gained Per Completion	12.9	15.2
PUNTS	51	73
Total Yardage of Punts	1,974	2,898
Average Length	38.7	39.7
KICKOFF RETURNS	85	61
Total Yards Returned	1,653	1,467
Average Length of Return	19.5	24.1
PENALTIES	88	75
Yards Penalized	961	610
FUMBLES	33	31
Own Fumbles Recovered	15	15
Opponents' Fumbles Recovered	15	18
FIELD GOALS	23	19
Field Goals Attempted	36	33
TOTAL POINTS SCORED	300	216
Touchdowns Scored	33	23
Touchdowns Rushing	12	4
Touchdowns Passing	18	17
Touchdowns Returns	3	2
Extra Points	33	21
Field Goals	23	19
Safeties	0	0
SCORING TDs Ru Pa Int Fu K	(O Pu PAT FG	S Pts
Gossett, Bruce 0 0 0 0 0	0 0 32/32 23/36	101
Washington, Vic 7 3 4 0 0	0 0 0/0 0/0	42
Kwalick, Ted 5 0 5 0 0	0 0 0/0 0/0	30
Willard, Ken 5 4 1 0 0	0 0 0/0 0/0	30
Washington, Gene 4 0 4 0 0	0 0 0/0 0/0	24
Brodie, John 3 3 0 0 0	0 0 0/0 0/0	18

(continued) SCORING Witcher, Dick Schreiber, Larry Blue, Forrest Cunningham, Doug Hart, Tommy Taylor, Bruce* Thomas, Jimmy 49ERS OPPONENTS * had one ret. of blk	TDs 3 1 1 1 1 1 33 23 cd FG/	0 0 1 0 0 1 12 4	Pa 3 1 0 0 0 0 0 18 17	Int 0 0 0 0 0 0 0 0	Fu 0 0 1 0 1 0 0 2 1	KO 0 0 0 0 0 0 0 0 0 0 0 0 0	0 0 0 0 0 0	PAT 0/0 1/1 0/0 0/0 0/0 0/0 0/0 33/33 21/23		
RUSHING Willard, Ken Washington, Vic Schreiber, Larry Cunningham, Doug Kwalick, Ted Brodie, John Thomas, Jimmy Isenbarger, John Windsor, Bob Spurrier, Steve McCann, Jim 49ERS OPPONENTS		2 1 49 40	6 11 14 15 16 16 17 17 18 18		Yds 855 811 180 98 62 45 36 34 21 2 -15 2,129		10 (2 2 - 7 4 4	4.0 4.3 5.3 3.9 0.3 3.2 2.0 6.8 1.0 2.0 7.5 4.3	LG 49 42 23 14 28 12 25t 22 21 2 -6 49 64t	TD 4 3 0 1 0 0 0 0 0 12 4
RECEIVING Kwalick, Ted Washington, Gene Washington, Vic Willard, Ken Cunningham, Doug Witcher, Dick Schreiber, Larry Riley, Preston Thomas, Jimmy Windsor, Bob 49ERS OPPONENTS		5 4 3 2 1	-		Yds 664 884 317 202 188 250 79 39 33 32 2,688		12 19 8 13 26 13 16 16	Vg 2.8 9.2 3.8 7.5 9.9 9.9 6.3 3.0 1.0 6.0 2.9	LG 42t 71t 40 33 28 50t 46 24 14 30 71t 61t	TD 5 4 4 1 0 3 1 0 0 0 18 17
INTERCEPTIONS Taylor, Bruce Johnson, Jimmy Taylor, Roosevelt Fuller, Johnny Simpson, Mike Vanderbundt, Skip Nunley, Frank 49ERS OPPONENTS		1	3 3 3 2 1 1 4		Yds 68 16 13 57 15 10 7 186 385		22 28 15 10 13	2.7 5.3 4.3 8.5 5.0 0.0 7.0 3.3 6.0	LG 49 10 13 57 15 10 7 57 39	TD 0 0 0 0 0 0 0 0 0 0 0 1
KICKOFF RETURNS Washington, Vic Cunningham, Doug Windsor, Bob Kwalick, Ted Beard, Ed 49ERS OPPONENTS	•	3	0 3 6 4 2 1 5		Yds 858 121 66 9 21 ,653 ,467		20 10 2 2 19	6.0 0.2 6.5 4.5 1.0 9.5	27 25 5 21 74 65	TD 0 0 0 0 0 1 0
PUNT RETURNS Taylor, Bruce Fuller, Johnny Riley, Preston Vanderbundt, Skip 49ERS OPPONENTS		:	No 34 3 1 1 39		10 2 0 0 12	20	ds 35 31 2 0 68	Avg 6.9 10.3 2.0 0.0 6.9 2.3	3 1 3	8 0 3 0 2 0 0 0 8 0
PUNTING McCann, Jim Spurrier, Steve 49ERS OPPONENTS		4 5	9 2 1 3	1	,897 ,77 , 974 , 898		38 38	8.7 8.5 8.7 9.7	LG 54 40 54 60	Blk 1 0 1 0
PASSING A1 Brodie, John Spurrier, Steve 49ERS 39 OPPONENTS 34	7 4 1	208 1 209 152	5 2 5	Pct 3.7 5.0 3.5 4.6	2,64 2,68 2,68 2,30	2 6 8	71t 46 71t 61t	0 18	1nt 24 0 24 14	QB 65.0 75.0 65.0 67.0



		1972 (8-5-1/8-6-1)	
		NFC West Champions	
		Dick Nolan, Coach	
W	34	San Diego (56,906), S-17	3
L	20	at Buffalo (45,825), S-24	27
W	37	at New Orleans (69,840), 0-1	2
L	7	at Los Angeles Rams (77,382), 0-8	31
L	17	New York Giants (53,284), 0-15	23
T	20	New Orleans (53,571), 0-22	20
W	49	at Atlanta (58,850), 0-29	14
L	24	at G.B. in Milwaukee (47,897), N-5	34
W	24	Baltimore (57,225), N-12	21
W	34	at Chicago (65,201), N-19	21
W	31	-at Dallas (65,214)- THU	
		(Thanksgiving Day), N-23	10
L	16	Los Angeles Rams (60,175), MON/D-4	26
W	20	Atlanta (57,523), D-10	0
W	20	Minnesota (58,502), D-16	17
	353		249
		NFC PLAYOFF - DEC. 23	
		(at San Francisco – Candlestick Park)	
L	28	Dallas (59,746)	30

TEAM STATISTICS								49ers			Орр	
TOTAL FIRST DOWN								234			221	
By Rushing								87			96	
By Passing			129		105							
By Penaltie			18			20						
TOTAL NET YARDS						4,351					,026	
Net Yards R								1,616			,847	
Net Yards P			405					2,735		2	,179	
TOTAL PLAYS FROM	/I SCRI	IVIIVI	AGE					847			858	
Rushes		_						445			446	
Average Ga								3.6			4.1	
FORWARD PASSES			ΕD					380			366	
Number Co								217			169	
Per Cent Co								57.1			46.2	
Quarterbac	k Sack	(S						22			46	
Yards Lost	Llakaaa	4	1					153			403	
Passes Had								24			19	
Avg. Net Pa	ıssıng	per	Gam	ıe				195.4		1	55.6	
PUNTS		· · · · · ·	_					64		0	72	
Total Yarda	-	unt	S					2,542			123	
Average Le	ngın							39.7			43.4	
KICKOFF RETURNS	Datum							44		66		
Total Yards							1,041 23.7				1,530 23.2	
Average Le PENALTIES	ngui o	I HE	turn				23.7 73					
Yards Pena	lizod									81 C77		
FUMBLES	lizeu					664 30				677		
Own Fumbl	loc Do	2011	orod							40		
Opponents'				ovoro	d	17				23		
FIELD GOALS	runn	1100	necu	JVCIC	u	17 18				13 17		
Field Goals	Λttom	ntor	4			18 29					29	
TOTAL POINTS SCO		pici	J					353			249	
Touchdown		ha ^r						43			28	
Touchdown								11			12	
Touchdown		_						27			14	
Touchdown		_						5			2	
Extra Points		11113						41			28	
Field Goals								18			17	
Safeties								0			1	
SCORING	TDs	Ru	Pa	Int	Fu	KO	Pu	PAT	FG	S	Pts	
Gossett, Bruce	0	0	0	0	0	0	0	41/42	18/29	0	95	
Washington, Gene	12	0	12	0	0	0	0	0/0	0/0	0	72	
Kwalick, Ted	9	0	9	0	0	0	0	0/0	0/0	0	54	
Washington, Vic	5	3	1	0	0	1	0	0/0	0/0	0	30	
Willard, Ken	5	4	1	0	0	0	0	0/0	0/0	0	30	
Schreiber, Larry	3	2	1	0	0	0	0	0/0	0/0	0	18	
Vanderbundt, Skip	3	0	0	2	1	0	0	0/0	0/0	0	18	
Brodie, John	1	1	0	0	0	0	0	0/0	0/0	0	6	
Isenharger John	- 1	Λ	1	Λ	Λ	Λ	Λ	n/n	n/n	Λ	6	

Brodie, John Isenbarger, John

Riley, Preston Rookie Names in Italics

(continued) SCORING Simpson, Mike Thomas, Jimmy Witcher, Dick 49ERS OPPONENTS	1 1 1 43	Ru Pa 0 (1 (0 1 11 27 12 14	0 1 0 0 0 3	Fu 0 0 0 1 1 1	KO 0 0 0 1 0	0 0 0 0		FG S 0/0 0 0/0 0 0/0 0 18/29 0 17/29 1	6 6 6 353
RUSHING		Att		Yds			vg	LG	TD
Washington, Vic Schreiber, Larry		141 118		468 420			3.3 3.6	33 20	3 2
Willard, Ken		100		345			3.5	23	4
Thomas, Jimmy		52		250			.8	22	1
Spurrier, Steve Cunningham, Doug		11 8		51 32			.6 .0	15 12	0
Reed, Joe		4		22		5	5.5	22	0
Kwalick, Ted		5 3		11 9			1.2 3.0	10 7	0 0
lsenbarger, John Brodie, John		3		8			2.7	4	1
49ERS Opponents		445 446		,616 ,847			3.6 3.1	33 68	11 12
				•					
RECEIVING Washington, Gene		No 46		Yds 918		Av 20	vg 1.0	LG 62t	TD 12
Washington, Vic		43		393			1.1	33	1
Kwalick, Ted		40		751		18		81t	9
Schreiber, Larry Willard, Ken		31 24		283 131).1 5.5	64t 15	1
Thomas, Jimmy		15		148			1.9	29	0
Riley, Preston		11		156		14		28t	1
lsenbarger, John Witcher, Dick		3		66 22		22 7	'.0 '.3	33 17	1
Beasley, Terry		1		20		20	0.0	20	0
49ERS Opponents		217 169		,888 ,582		13 15		81t 85t	27 14
								10	TD
INTERCEPTIONS Johnson, Jimmy		No 4		Yds 18			vg ↓.5	LG 15	TD 0
Wilcox, Dave		3		12			.0	9	0
Vanderbundt, Skip Simpson, Mike		2		58 32		29 16		37t 32t	2 1
Taylor, Bruce		2		4			2.0	2	0
Nunley, Frank		1		12		12		12	0
Beard, Ed Fuller, Johnny		1 1		10 0		10).0).0	10 0	0
Hall, Windlan		1		0			1.0	0	0
Hart, Tommy		1		0			0.0	0	0
Phillips, Mel 49ERS		1 19		0 146		-).0 ' .7	0 37t	0 3
OPPONENTS		24		240		10	0.0	35t	1
KICKOFF RETURNS		No		Yds			vg	LG	TD
Washington, Vic		27 10		771 192		28 19		98t 30	1 0
<i>McGill, Ralph</i> Schreiber, Larry		2		41		20		25	0
Hoskins, Bob		2		17			3.5	17	0
Beard, Ed Nunley, Frank		2 1		-1 21		-0 21		1 21	0
49ERS		44	1	,041		23		98t	1
OPPONENTS		66	1	,530		23	3.2	75	0
PUNT RETURNS		No		-C	Yo	ds	Avg	LG	TD
McGill, Ralph		22		0		19	10.0		0
Taylor, Bruce Fuller, Johnny		21 1		8 1	14	15 9	6.9 9.0		0
49ERS		44		9		73	8.5	41	Ö
OPPONENTS		20	2	29	7	70	3.5	34	0
PUNTING		No		Yds			vg	LG	Blk
McCann, Jim 49ERS		64 64		,542 , 542		39 39		63 63	1 1
OPPONENTS		72		,542 ,123		43		65	0
PASSING	Att	Comp	Po	t	Yds	L	G TD	Int	QB
Spurrier, Steve 2	269	147	54.	7 1,	983	81	t 18	16	75.9
,	10 1	70 0	63. 0.		905 0		3 9 0 0		86.4 39.6
lsenbarger, John 49ERS 3	80	217	57.		0 888				78.7
OPPONENTS 3	866	169	46.	2 2,	582	85	it 14	19	61.1

1 0 1 0 0 0 0 0/0 0/0 0 6 1 0 1 0 0 0 0/0 0/0 0 6



		1973 (5-9)	
		Dick Nolan, Coach	
L	13	at Miami (68,275), S-16	21
W	36	at Denver (50,966), S-23	34
L	20	Los Angeles Rams (57,487), S-30	40
W	13	at Atlanta (58,850), 0-7	9
L	13	Minnesota (56,438), 0-14	17
W	40	New Orleans (52,881), 0-21	0
L	3	Atlanta (56,825), 0-28	17
L	20	at Detroit (49,531), N-4	30
L	9	at Washington (54,381), N-11	33
L	13	at Los Angeles Rams (78,358), N-18	31
W	20	Green Bay (49,244), MON/N-26	6
W	38	Philadelphia (51,155), D-2	28
L	10	at New Orleans (62,490), D-9	16
L	14	Pittsburgh (52,752), D-15	37
	262	·	319

TEAM STATISTICS	49ers	Орр
TOTAL FIRST DOWNS	251	242
By Rushing	97	112
By Passing	127	115
By Penalties	27	15
TOTAL NET YARDS	4,224	4,329
Net Yards Rushing	1,743	1,963
Net Yards Passing	2,481	2,366
TOTAL PLAYS FROM SCRIMMAGE	915	928
Rushes	422	513
Average Gain Per Rush	4.1	3.8
FORWARD PASSES ATTEMPTED	466	383
Number Completed	233	194
Per Cent Completed	50.0	50.7
Quarterback Sacks	27	32
Yards Lost	164	225
Passes Had Intercepted	25	17
Avg. Net Passing per Game	177.2	169.0
PUNTS	79	72
Total Yardage of Punts	3,455	2,977
Average Length	43.7	41.4
KICKOFF RETURNS	63	52
Total Yards Returned	1,301	1,151
Average Length of Return	20.7	22.1
PENALTIES	93	77
Yards Penalized	903	754
FUMBLES	32	23
Own Fumbles Recovered	18	8
Opponents' Fumbles Recovered	15	14
FIELD GOALS	26	31
Field Goals Attempted	33	45
TOTAL POINTS SCORED	262	319
Touchdowns Scored	26	32
Touchdowns Rushing	15	11
Touchdowns Passing	9	19
Touchdowns Returns	2	2
Extra Points	26	32
Field Goals	26	31
Safeties	1	1
SCORING TDs Ru Pa Int Fu	ı KO Pu PAT	FG S Pts
Coccett Bruce 0 0 0 0	n n 26/26	26/33 0 10/

SCORING	TDs	Ru	Pa	Int	Fu	K0	Pu	PAT	FG	S	Pts
Gossett, Bruce	0	0	0	0	0	0	0	26/26	26/33	0	104
Washington, Vic	8	8	0	0	0	0	0	0/0	0/0	0	48
Kwalick, Ted	5	0	5	0	0	0	0	0/0	0/0	0	30
Hall, Windlan	2	0	0	0	1	0	1*	0/0	0/0	0	12
Spurrier, Steve	2	2	0	0	0	0	0	0/0	0/0	0	12
Washington, Gene	2	0	2	0	0	0	0	0/0	0/0	0	12
Willard, Ken	2	1	1	0	0	0	0	0/0	0/0	0	12
Abramowicz, Dan	1	0	1	0	0	0	0	0/0	0/0	0	6
Atkins, David	1	1	0	0	0	0	0	0/0	0/0	0	6
Brodie, John	1	1	0	0	0	0	0	0/0	0/0	0	6
Cunningham, Doug	1	1	0	0	0	0	0	0/0	0/0	0	6
Thomas, Jimmy	1	1	0	0	0	0	0	0/0	0/0	0	6
Hardman, Cedrick	0	0	0	0	0	0	0	0/0	0/0	1	2
49ERS	26	15	9	0	1	0	0	26/26	26/33	1	262
OPPONENTS	32	11	19	1	0	1	0	32/32	31/45	1	319
*recovered blocked	punt										

RUSHING	Att	Yds	Avg	LG	TD
Washington, Vic	151	534	3.5	25	8
Willard, Ken	83	366	4.4	33	1
Thomas, Jimmy	56	259	4.6	16	1
Cunningham, Doug Schreiber, Larry	44 42	165	3.8 3.9	12 13	1
Reed, Joe	42 15	163 85	3.9 7.0	20	0
Wittum, Tom	1	63	63.0	63	0
Kwalick, Ted	5	37	7.4	20	0
Spurrier, Steve	9	32	3.6	12	2
Atkins, Dave	4	19	4.8	8	1
Brodie, John	5 6	16 10	3.2 1.7	14 5	1
Jackson, Randy Isenbarger, John	1	-6	-6.0	-6	0
49ERS	422	1,743	4.1	63	15
OPPONENTS	513	1,963	3.8	37	11
RECEIVING	No	Vdo	Ava	1.0	TD
Kwalick, Ted	NO 47	Yds 729	Avg 15.5	LG 48	5
Washington, Gene	37	606	16.4	58	2
Abramowicz, Dan	35	442	12.6	54	1
Washington, Vic	33	238	7.2	20	0
Willard, Ken	22	160	7.3	26	1
Thomas, Jimmy	19	157	8.3	66	0
Cunningham, Doug	15	118	7.9	23	0
Schreiber, Larry	12	98	8.2	31	0
Isenbarger, John	10	67	6.7	18	0
Jackson, Randy	1	20	20.0	20	0
Witcher, Dick	1 1	13 -3	13.0 -3.0	13 –3	0
Atkins, Dave 49ERS	233	2,645	−3.0 11.4	-3 66	9
OPPONENTS	194	2,591	13.4	57t	19
INTERGERTIONS					
INTERCEPTIONS Toylor Prugo	No 6	Yds 30	Avg 5.0	LG 22	TD 0
Taylor, Bruce Johnson, Jimmy	4	46	5.0 11.5	30	0
Wilcox, Dave	2	14	7.0	10	0
Nunley, Frank	1	13	13.0	13	0
Phillips, Mel	1	13	13.0	13	0
Sniadecki, Jim	1	11	11.0	11	0
Vanderbundt, Skip				_	_
ranaonaanaa, onap	1	7	7.0	7	0
Hall, Windlan	1	0	0.0	0	0
Hall, Windlan 49ERS	1 17	0 134	0.0 7.9	0 30	0 0
Hall, Windlan	1	0	0.0	0	0
Hall, Windlan 49ERS	1 17	0 134	0.0 7.9	0 30	0 0
Hall, Windlan 49ERS OPPONENTS	1 17 25	0 134 379	0.0 7.9 15.2	0 30 71t	0 0 1
Hall, Windlan 49ERS OPPONENTS KICKOFF RETURNS	1 17 25 No	0 134 379 Yds	0.0 7.9 15.2 Avg	0 30 71t LG	0 0 1
Hall, Windlan 49ERS OPPONENTS KICKOFF RETURNS Washington, Vic McGill, Ralph Cunningham, Doug	1 17 25 No 24 17 8	0 134 379 Yds 549 374 173	0.0 7.9 15.2 Avg 22.9 22.0 21.6	0 30 71t LG 38 43 35	0 0 1 TD 0 0
Hall, Windlan 49ERS OPPONENTS KICKOFF RETURNS Washington, Vic McGill, Ralph Cunningham, Doug Thomas, Jimmy	1 17 25 No 24 17 8 5	0 134 379 Yds 549 374 173 81	0.0 7.9 15.2 Avg 22.9 22.0 21.6 16.2	0 30 71t LG 38 43 35 23	0 0 1 TD 0 0 0
Hall, Windlan 49ERS OPPONENTS KICKOFF RETURNS Washington, Vic McGill, Ralph Cunningham, Doug Thomas, Jimmy Atkins, Dave	1 17 25 No 24 17 8 5 3	0 134 379 Yds 549 374 173 81 93	0.0 7.9 15.2 Avg 22.9 22.0 21.6 16.2 31.0	0 30 71t LG 38 43 35 23 54	0 0 1 TD 0 0 0 0
Hall, Windlan 49ERS OPPONENTS KICKOFF RETURNS Washington, Vic McGill, Ralph Cunningham, Doug Thomas, Jimmy Atkins, Dave Olerich, Dave	1 17 25 No 24 17 8 5 3 2	0 134 379 Yds 549 374 173 81 93 17	0.0 7.9 15.2 Avg 22.9 22.0 21.6 16.2 31.0 8.5	0 30 71t LG 38 43 35 23 54 12	0 0 1 TD 0 0 0 0
Hall, Windlan 49ERS OPPONENTS KICKOFF RETURNS Washington, Vic McGill, Ralph Cunningham, Doug Thomas, Jimmy Atkins, Dave Olerich, Dave Hall, Windlan	1 17 25 No 24 17 8 5 3 2	0 134 379 Yds 549 374 173 81 93 17	0.0 7.9 15.2 Avg 22.9 22.0 21.6 16.2 31.0 8.5 14.0	0 30 71t LG 38 43 35 23 54 12 14	0 0 1 TD 0 0 0 0 0
Hall, Windlan 49ERS OPPONENTS KICKOFF RETURNS Washington, Vic McGill, Ralph Cunningham, Doug Thomas, Jimmy Atkins, Dave Olerich, Dave Hall, Windlan Simpson, Mike	1 17 25 No 24 17 8 5 3 2 1	0 134 379 Yds 549 374 173 81 93 17	0.0 7.9 15.2 Avg 22.9 22.0 21.6 16.2 31.0 8.5 14.0 0.0	0 30 71t LG 38 43 35 23 54 12 14 0	0 0 1 TD 0 0 0 0 0 0
Hall, Windlan 49ERS OPPONENTS KICKOFF RETURNS Washington, Vic McGill, Ralph Cunningham, Doug Thomas, Jimmy Atkins, Dave Olerich, Dave Hall, Windlan Simpson, Mike Sniadecki, Jim	1 17 25 No 24 17 8 5 3 2 1 1	0 134 379 Yds 549 374 173 81 93 17 14 0	0.0 7.9 15.2 Avg 22.9 22.0 21.6 16.2 31.0 8.5 14.0 0.0 0.0	0 30 71t LG 38 43 35 23 54 12 14 0	0 0 1 TD 0 0 0 0 0 0 0
Hall, Windlan 49ERS OPPONENTS KICKOFF RETURNS Washington, Vic McGill, Ralph Cunningham, Doug Thomas, Jimmy Atkins, Dave Olerich, Dave Hall, Windlan Simpson, Mike	1 17 25 No 24 17 8 5 3 2 1	0 134 379 Yds 549 374 173 81 93 17	0.0 7.9 15.2 Avg 22.9 22.0 21.6 16.2 31.0 8.5 14.0 0.0	0 30 71t LG 38 43 35 23 54 12 14 0	0 0 1 TD 0 0 0 0 0 0
Hall, Windlan 49ERS OPPONENTS KICKOFF RETURNS Washington, Vic McGill, Ralph Cunningham, Doug Thomas, Jimmy Atkins, Dave Olerich, Dave Hall, Windlan Simpson, Mike Sniadecki, Jim Willard, Ken	1 17 25 No 24 17 8 5 3 2 1 1 1	0 134 379 Yds 549 374 173 81 93 17 14 0 0	0.0 7.9 15.2 Avg 22.9 22.0 21.6 16.2 31.0 8.5 14.0 0.0 0.0	0 30 71t LG 38 43 35 23 54 12 14 0 0	0 0 1 TD 0 0 0 0 0 0 0 0
Hall, Windlan 49ERS OPPONENTS KICKOFF RETURNS Washington, Vic McGill, Ralph Cunningham, Doug Thomas, Jimmy Atkins, Dave Olerich, Dave Hall, Windlan Simpson, Mike Sniadecki, Jim Willard, Ken 49ERS OPPONENTS	1 17 25 No 24 17 8 5 3 2 1 1 1 1 63 52	0 134 379 Yds 549 374 173 81 93 17 14 0 0 0 1,301	0.0 7.9 15.2 Avg 22.9 22.0 21.6 16.2 31.0 8.5 14.0 0.0 0.0 20.7 22.1	0 30 71t LG 38 43 35 23 54 12 14 0 0 0 54 93t	0 0 1 TD 0 0 0 0 0 0 0 0 0 0 0
Hall, Windlan 49ERS OPPONENTS KICKOFF RETURNS Washington, Vic McGill, Ralph Cunningham, Doug Thomas, Jimmy Atkins, Dave Olerich, Dave Hall, Windlan Simpson, Mike Sniadecki, Jim Willard, Ken 49ERS OPPONENTS PUNT RETURNS	1 17 25 No 24 17 8 5 3 2 1 1 1 1 63 52 No	0 134 379 Yds 549 374 173 81 93 17 14 0 0 0 1,301 1,151	0.0 7.9 15.2 Avg 22.9 22.0 21.6 16.2 31.0 8.5 14.0 0.0 0.0 20.7 22.1 Yds Avg	0 30 71t LG 38 43 35 23 54 12 14 0 0 54 93t	0 0 1 1 1 0 0 0 0 0 0 0 0 0 0 0 0 0 0 0
Hall, Windlan 49ERS OPPONENTS KICKOFF RETURNS Washington, Vic McGill, Ralph Cunningham, Doug Thomas, Jimmy Atkins, Dave Olerich, Dave Hall, Windlan Simpson, Mike Sniadecki, Jim Willard, Ken 49ERS OPPONENTS PUNT RETURNS Taylor, Bruce	1 17 25 No 24 17 8 5 3 2 1 1 1 1 63 52 No 15	0 134 379 Yds 549 374 173 81 93 17 14 0 0 0 1,301 1,151 FC 6	0.0 7.9 15.2 Avg 22.9 22.0 21.6 16.2 31.0 8.5 14.0 0.0 0.0 20.7 22.1 Yds 207 Avg 207 13.8	0 30 71t LG 38 43 35 23 54 12 14 0 0 54 93t LG 61	0 0 1 TD 0 0 0 0 0 0 0 0 0 0 0 0 0 0 0 0 0 0
Hall, Windlan 49ERS OPPONENTS KICKOFF RETURNS Washington, Vic McGill, Ralph Cunningham, Doug Thomas, Jimmy Atkins, Dave Olerich, Dave Hall, Windlan Simpson, Mike Sniadecki, Jim Willard, Ken 49ERS OPPONENTS PUNT RETURNS Taylor, Bruce McGill, Ralph	1 17 25 No 24 17 8 5 3 2 1 1 1 1 63 52 No 15 22	0 134 379 Yds 549 374 173 81 93 17 14 0 0 0 1,301 1,151	0.0 7.9 15.2 Avg 22.9 22.0 21.6 16.2 31.0 8.5 14.0 0.0 0.0 20.7 22.1 Yds 207 13.8 186 8.5	0 30 71t LG 38 43 35 23 54 12 14 0 0 54 93t LG 61 54	0 0 1 TD 0 0 0 0 0 0 0 0 0 0 0 0 0 0 0 0 0 0
Hall, Windlan 49ERS OPPONENTS KICKOFF RETURNS Washington, Vic McGill, Ralph Cunningham, Doug Thomas, Jimmy Atkins, Dave Olerich, Dave Hall, Windlan Simpson, Mike Sniadecki, Jim Willard, Ken 49ERS OPPONENTS PUNT RETURNS Taylor, Bruce	1 17 25 No 24 17 8 5 3 2 1 1 1 1 63 52 No 15	0 134 379 Yds 549 374 173 81 93 17 14 0 0 0 1,301 1,151 FC 6	0.0 7.9 15.2 Avg 22.9 22.0 21.6 16.2 31.0 8.5 14.0 0.0 0.0 20.7 22.1 Yds 207 Avg 207 13.8	0 30 71t LG 38 43 35 23 54 12 14 0 0 54 93t LG 61	0 0 1 TD 0 0 0 0 0 0 0 0 0 0 0 0 0 0 0 0 0 0
Hall, Windlan 49ERS OPPONENTS KICKOFF RETURNS Washington, Vic McGill, Ralph Cunningham, Doug Thomas, Jimmy Atkins, Dave Olerich, Dave Hall, Windlan Simpson, Mike Sniadecki, Jim Willard, Ken 49ERS OPPONENTS PUNT RETURNS Taylor, Bruce McGill, Ralph Simpson, Mike	1 17 25 No 24 17 8 5 3 2 1 1 1 1 63 52 No 15 22 0	0 134 379 Yds 549 374 173 81 93 17 14 0 0 1,301 1,151 FC 6 1	0.0 7.9 15.2 Avg 22.9 22.0 21.6 16.2 31.0 8.5 14.0 0.0 0.0 20.7 22.1 Yds 207 13.8 186 8.5 0 0.0	0 30 71t LG 38 43 35 23 54 12 14 0 0 0 54 93t LG 61 54 0	0 0 1 1 TD 0 0 0 0 0 0 0 0 0 0 0 0 0 0 0 0 0 0
Hall, Windlan 49ERS OPPONENTS KICKOFF RETURNS Washington, Vic McGill, Ralph Cunningham, Doug Thomas, Jimmy Atkins, Dave Olerich, Dave Hall, Windlan Simpson, Mike Sniadecki, Jim Willard, Ken 49ERS OPPONENTS PUNT RETURNS Taylor, Bruce McGill, Ralph Simpson, Mike 49ERS OPPONENTS	1 17 25 No 24 17 8 5 3 2 1 1 1 1 63 52 No 15 22 0 37 46	0 134 379 Yds 549 374 173 81 93 17 14 0 0 0 1,301 1,151 FC 6 1 4 11	0.0 7.9 15.2 Avg 22.9 22.0 21.6 16.2 31.0 8.5 14.0 0.0 0.0 20.7 22.1 Yds 207 13.8 186 8.5 0 0.0 393 10.6 367 8.0	0 30 71t LG 38 43 35 23 54 12 14 0 0 54 93t LG 61 43	0 0 1 1 1D 0 0 0 0 0 0 0 0 0 0 0 0 0 0 0
Hall, Windlan 49ERS OPPONENTS KICKOFF RETURNS Washington, Vic McGill, Ralph Cunningham, Doug Thomas, Jimmy Atkins, Dave Olerich, Dave Hall, Windlan Simpson, Mike Sniadecki, Jim Willard, Ken 49ERS OPPONENTS PUNT RETURNS Taylor, Bruce McGill, Ralph Simpson, Mike 49ERS OPPONENTS PUNTING	1 17 25 No 24 17 8 5 3 2 1 1 1 63 52 No 15 22 0 37 46	0 134 379 Yds 549 374 173 81 93 17 14 0 0 0 1,301 1,151 FC 6 1 4 11 7	0.0 7.9 15.2 Avg 22.9 22.0 21.6 16.2 31.0 8.5 14.0 0.0 0.0 20.7 22.1 Yds 207 13.8 186 8.5 0 0.0 393 10.6 367 Avg	0 30 71t LG 38 43 35 23 54 12 14 0 0 54 93t LG 61 43 LG	0 0 1 TD 0 0 0 0 0 1 TD 0 0 0 0 0 0 0 0 0 0 0 0 0 0 0 0 0 0
Hall, Windlan 49ERS OPPONENTS KICKOFF RETURNS Washington, Vic McGill, Ralph Cunningham, Doug Thomas, Jimmy Atkins, Dave Olerich, Dave Hall, Windlan Simpson, Mike Sniadecki, Jim Willard, Ken 49ERS OPPONENTS PUNT RETURNS Taylor, Bruce McGill, Ralph Simpson, Mike 49ERS OPPONENTS	1 17 25 No 24 17 8 5 3 2 1 1 1 1 63 52 No 15 22 0 37 46	0 134 379 Yds 549 374 173 81 93 17 14 0 0 0 1,301 1,151 FC 6 1 4 11	0.0 7.9 15.2 Avg 22.9 22.0 21.6 16.2 31.0 8.5 14.0 0.0 0.0 20.7 22.1 Yds 207 13.8 186 8.5 0 0.0 393 10.6 367 8.0	0 30 71t LG 38 43 35 23 54 12 14 0 0 54 93t LG 61 43	0 0 1 1 1D 0 0 0 0 0 0 0 0 0 0 0 0 0 0 0
Hall, Windlan 49ERS OPPONENTS KICKOFF RETURNS Washington, Vic McGill, Ralph Cunningham, Doug Thomas, Jimmy Atkins, Dave Olerich, Dave Hall, Windlan Simpson, Mike Sniadecki, Jim Willard, Ken 49ERS OPPONENTS PUNT RETURNS Taylor, Bruce McGill, Ralph Simpson, Mike 49ERS OPPONENTS PUNTING Wittum, Tom	1 17 25 No 24 17 8 5 3 2 1 1 1 1 63 52 No 15 22 0 37 46 No 79	0 134 379 Yds 549 374 173 81 93 17 14 0 0 0 1,301 1,151 FC 6 1 4 11 7	0.0 7.9 15.2 Avg 22.9 22.0 21.6 16.2 31.0 8.5 14.0 0.0 0.0 20.7 22.1 Yds 207 13.8 186 8.5 0 0.0 393 10.6 367 Avg 43.7	0 30 71t LG 38 43 35 23 54 12 14 0 0 54 93t LG 61 43 LG 62	0 0 1 1 1D 0 0 0 0 0 0 0 0 0 0 0 0 0 0 0
Hall, Windlan 49ERS OPPONENTS KICKOFF RETURNS Washington, Vic McGill, Ralph Cunningham, Doug Thomas, Jimmy Atkins, Dave Olerich, Dave Hall, Windlan Simpson, Mike Sniadecki, Jim Willard, Ken 49ERS OPPONENTS PUNT RETURNS Taylor, Bruce McGill, Ralph Simpson, Mike 49ERS OPPONENTS PUNTING Wittum, Tom 49ERS OPPONENTS	1 17 25 No 24 17 8 5 3 2 1 1 1 1 63 52 No 15 2 2 0 37 46 No 79 79 72	0 134 379 Yds 549 374 173 81 93 17 14 0 0 1,301 1,151 FC 6 1 4 11 7 Yds 3,455 3,455 2,977	0.0 7.9 15.2 Avg 22.9 22.0 21.6 16.2 31.0 8.5 14.0 0.0 0.0 20.7 22.1 Yds Avg 207 13.8 186 8.5 0 0.0 393 10.6 367 8.0 Avg 43.7 43.7 41.4	0 30 71t LG 38 43 35 23 54 12 14 0 0 54 93t LG 61 43 LG 62 66 66	0 0 1 1 TD 0 0 0 0 0 0 1 1 TD 0 0 0 0 0 0 0 0 0 0 0 0 0 0 0 0 0 0
Hall, Windlan 49ERS OPPONENTS KICKOFF RETURNS Washington, Vic McGill, Ralph Cunningham, Doug Thomas, Jimmy Atkins, Dave Olerich, Dave Hall, Windlan Simpson, Mike Sniadecki, Jim Willard, Ken 49ERS OPPONENTS PUNT RETURNS Taylor, Bruce McGill, Ralph Simpson, Mike 49ERS OPPONENTS PUNTING Wittum, Tom 49ERS OPPONENTS PASSING Att	1 17 25 No 24 17 8 5 3 2 1 1 1 1 1 63 52 No 15 2 2 0 37 46 No 79 79 72	0 134 379 Yds 549 374 173 81 93 17 14 0 0 0 1,301 1,151 FC 6 1 4 11 7 Yds 3,455 3,455 2,977	0.0 7.9 15.2 Avg 22.9 22.0 21.6 16.2 31.0 8.5 14.0 0.0 0.0 20.7 22.1 Yds Avg 207 13.8 186 8.5 0 0.0 393 10.6 367 8.0 Avg 43.7 41.4 Yds LG TD	0 30 71t LG 38 43 35 23 54 12 14 0 0 54 93t LG 61 43 LG 62 66 Int	0 0 1 1 TD 0 0 0 0 0 0 0 1 1 TD 0 0 0 0 0 0 0 0 0 0 0 0 0 0 0 0 0 0
Hall, Windlan 49ERS OPPONENTS KICKOFF RETURNS Washington, Vic McGill, Ralph Cunningham, Doug Thomas, Jimmy Atkins, Dave Olerich, Dave Hall, Windlan Simpson, Mike Sniadecki, Jim Willard, Ken 49ERS OPPONENTS PUNT RETURNS Taylor, Bruce McGill, Ralph Simpson, Mike 49ERS OPPONENTS PUNTING Wittum, Tom 49ERS OPPONENTS PASSING Spurrier, Steve 157	1 17 25 No 24 17 8 5 3 2 1 1 1 1 1 63 52 No 15 22 0 37 46 No 79 72 Comp 83	0 134 379 Yds 549 374 173 81 93 17 14 0 0 0 1,301 1,151 FC 6 1 4 11 7 Yds 3,455 3,455 3,455 2,977	0.0 7.9 15.2 Avg 22.9 22.0 21.6 16.2 31.0 8.5 14.0 0.0 0.0 20.7 22.1 Yds Avg 207 13.8 186 8.5 0 0.0 393 10.6 367 8.0 Avg 43.7 41.4 Yds LG TD 382 58 4	0 30 71t LG 38 43 35 23 54 12 14 0 0 54 93t LG 61 43 LG 62 66 Int 7	0 0 1 1 TD 0 0 0 0 0 0 0 1 1 TD 0 0 0 0 0 0 0 0 0 0 0 0 0 0 0 0 0 0
Hall, Windlan 49ERS OPPONENTS KICKOFF RETURNS Washington, Vic McGill, Ralph Cunningham, Doug Thomas, Jimmy Atkins, Dave Olerich, Dave Hall, Windlan Simpson, Mike Sniadecki, Jim Willard, Ken 49ERS OPPONENTS PUNT RETURNS Taylor, Bruce McGill, Ralph Simpson, Mike 49ERS OPPONENTS PUNTING Wittum, Tom 49ERS OPPONENTS PASSING Spurrier, Steve Brodie, John 194	1 17 25 No 24 17 8 5 3 2 1 1 1 1 1 63 52 No 15 22 0 37 46 No 79 79 72 Comp 83 98	0 134 379 Yds 549 374 173 81 93 17 14 0 0 0 1,301 1,151 FC 6 1 4 11 7 Yds 3,455 3,455 2,977 Pct 52.9 50.5 1,7	0.0 7.9 15.2 Avg 22.9 22.0 21.6 16.2 31.0 8.5 14.0 0.0 0.0 20.7 22.1 Yds Avg 207 13.8 186 8.5 0 0.0 393 10.6 367 8.0 Avg 43.7 41.4 Yds LG TD 382 58 4 126 66 3	0 30 71t LG 38 43 35 23 54 12 14 0 0 54 93t LG 61 43 LG 62 66 Int 7 12	0 0 1 1 TD 0 0 0 0 0 0 0 1 1 TD 0 0 0 0 0 0 0 0 0 0 0 0 0 0 0 0 0 0
Hall, Windlan 49ERS OPPONENTS KICKOFF RETURNS Washington, Vic McGill, Ralph Cunningham, Doug Thomas, Jimmy Atkins, Dave Olerich, Dave Hall, Windlan Simpson, Mike Sniadecki, Jim Willard, Ken 49ERS OPPONENTS PUNT RETURNS Taylor, Bruce McGill, Ralph Simpson, Mike 49ERS OPPONENTS PUNTING Wittum, Tom 49ERS OPPONENTS PASSING Spurrier, Steve 157	1 17 25 No 24 17 8 5 3 2 1 1 1 1 1 63 52 No 15 22 0 37 46 No 79 72 Comp 83	0 134 379 Yds 549 374 173 81 93 17 14 0 0 0 1,301 1,151 FC 6 1 4 11 7 Yds 3,455 3,455 2,977 Pct 52.9 50.5 1,7	0.0 7.9 15.2 Avg 22.9 22.0 21.6 16.2 31.0 8.5 14.0 0.0 0.0 20.7 22.1 Yds Avg 207 13.8 186 8.5 0 0.0 393 10.6 367 8.0 Avg 43.7 41.4 Yds LG TD 382 58 4	0 30 71t LG 38 43 35 23 54 12 14 0 0 54 93t LG 62 62 66 Int 7 12 6	0 0 1 1 TD 0 0 0 0 0 0 0 1 1 TD 0 0 0 0 0 0 0 0 0 0 0 0 0 0 0 0 0 0
Hall, Windlan 49ERS OPPONENTS KICKOFF RETURNS Washington, Vic McGill, Ralph Cunningham, Doug Thomas, Jimmy Atkins, Dave Olerich, Dave Hall, Windlan Simpson, Mike Sniadecki, Jim Willard, Ken 49ERS OPPONENTS PUNT RETURNS Taylor, Bruce McGill, Ralph Simpson, Mike 49ERS OPPONENTS PUNTING Wittum, Tom 49ERS OPPONENTS PUNTING Wittum, Tom 49ERS OPPONENTS PASSING Service 157 Brodie, John 194 Reed, Joe 114	1 17 25 No 24 17 8 5 3 2 1 1 1 1 63 52 No 15 22 0 37 46 No 79 79 72 Comp 83 98 51	0 134 379 Yds 549 374 173 81 93 17 14 0 0 0 1,301 1,151 FC 6 1 4 11 7 Yds 3,455 3,455 2,977 Pct 52.9 50.5 1,1 44.7 100.0 50.0 2,4	0.0 7.9 15.2 Avg 22.9 22.0 21.6 16.2 31.0 8.5 14.0 0.0 0.0 0.0 20.7 22.1 Yds Avg 207 13.8 186 8.5 0 0.0 393 10.6 367 8.0 Avg 43.7 41.4 Vds LG TD 382 58 4 126 66 3 589 38 2	0 30 71t LG 38 43 35 23 54 12 14 0 0 54 93t LG 62 62 66 Int 7 12 6	0 0 1 1 TD 0 0 0 0 0 0 0 0 0 0 0 0 0 0 0 0 0 0





		1974 (6-8)	
		Dick Nolan, Coach	
W	17	at New Orleans (65,071), S-15	13
W	16	at Atlanta (47,686), S-22	10
L	3	Cincinnati (49,895), S-29	21
L	9	St. Louis (47,675), 0-6	34
L	13	at Detroit (45,199), MON/0-14	17
L	14	at Los Angeles Rams (74,070), 0-20	37
L	24	Oakland Raiders (58,524), 0-27	35
L	13	Los Angeles Rams (57,526), MON/N-4	15
L	14	at Dallas (50,018), N-10	20
W	34	at Chicago (42,731), N-17	0
W	27	Atlanta (45,435), N-24	0
L	0	at Cleveland (24,559), D-1	7
W	7	Green Bay (45,475), D-8	6
W	35	New Orleans (40,418), D-15	21
	226		236

TEAM STATISTICS	49ers	Орр
TOTAL FIRST DOWNS	227	232
By Rushing	101	113
By Passing	104	101
By Penalties	22	18
TOTAL NET YARDS	3,988	3,964
Net Yards Rushing	1,981	2,033
Net Yards Passing	2,007	1,931
TOTAL PLAYS FROM SCRIMMAGE	873	870
Rushes	477	503
Average Gain Per Rush	4.2	4.0
FORWARD PASSES ATTEMPTED	361	339
Number Completed	170	178
Per Cent Completed	47.1	52.5
Quarterback Sacks	34	28
Yards Lost	267	247
Passes Had Intercepted	28	20
Avg. Net Passing per Game	143.4	137.9
PUNTS	70	74
Total Yardage of Punts	2,856	2,922
Average Length	40.8	39.5
KICKOFF RETURNS	51	51
Total Yards Returned	1,144	1,099
Average Length of Return	22.4	21.6
PENALTIES	63	85
Yards Penalized	606	830
FUMBLES	31	38
Own Fumbles Recovered	17	18
Opponents' Fumbles Recovered	20	14
FIELD GOALS	11	12
Field Goals Attempted	24	19
TOTAL POINTS SCORED	226	236
Touchdowns Scored	28	29
Touchdowns Rushing	10	13
Touchdowns Passing	15	14
Touchdowns Returns	3	2
Extra Points	25	26
Field Goals	25 11	12
Safeties	0	0
บนเซนซอ	U	U

SCORING	TDs	Ru	Pa	Int	Fu	ко	Pu	PAT	FG	S	Pts
Gossett, Bruce	0	0	0	0	0	0	0	25/27	11/24	0	58
Washington, Gene	6	0	6	0	0	0	0	0/0	0/0	0	36
Schreiber, Larry	4	3	1	0	0	0	0	0/0	0/0	0	24
Beasley, Terry	3	0	3	0	0	0	0	0/0	0/0	0	18
Williams, Delvin	3	3	0	0	0	0	0	0/0	0/0	0	18
Jackson, Wilbur	2	0	2	0	0	0	0	0/0	0/0	0	12
Johnson, Sammy	2	2	0	0	0	0	0	0/0	0/0	0	12
Kwalick, Ted	2	0	2	0	0	0	0	0/0	0/0	0	12
Moore, Manfred	2	1	0	0	0	0	1	0/0	0/0	0	12
Abramowicz, Dan	1	0	1	0	0	0	0	0/0	0/0	0	6
Belk, Bill	1	0	0	0	1	0	0	0/0	0/0	0	6
Owen, Tom	1	1	0	0	0	0	0	0/0	0/0	0	6
Wilcox, Dave	1	0	0	1	0	0	0	0/0	0/0	0	6
49ERS	28	10	15	1	1	0	1	25/27	11/24	0	226
OPPONENTS	29	13	14	1	1	0	0	26/29	12/19	0	236

IIL DAI							
RUSHING		Att	Yds	Av	0	LG	TD
Jackson, Wilbur		174	705	4.	-	64	0
Schreiber, Larry		174	634	3.	6	21	3
Johnson, Sammy		44	237	5.		32	2
Williams, Delvin		36	201	5.		71t	3
Reed, Joe		16	107	6.		27	0
Owen, Tom		16	36	2.	-	7	1 0
Snead, Norm		1 10	25 24	25. 2.		25 8	1
<i>Moore, Manfred</i> Wittum, Tom		10	13	13.		0 13	0
Washington, Gene		2	4	2.		7	0
Morrison, Dennis		1	0	0.		0	0
Mitchell, Tom		1	-2	-2.		-2	0
Beasley, Terry		1	-3	-3.	0	-3	0
49ERS		477	1,981	4.	2	71t	10
OPPONENTS		503	2,033	4.	0	33	13
RECEIVING		No	Yds	Av	n	LG	TD
Schreiber, Larry		30	217	7.		16	1
Washington, Gene		29	615	21.		58t	6
Abramowicz, Dan		25	369	14.	В	30	1
Jackson, Wilbur		23	190	8.	3	31	2
Mitchell, Tom		19	262	13.	8	25	0
Beasley, Terry		17	253	14.		68t	3
Kwalick, Ted		13	231	17.		36	2
Johnson, Sammy		11	106	9.		23	0
Moore, Manfred		2	29	14.		26	0
Williams, Delvin 49ERS		1 170	9 2,281	9. 13.		9 68t	0 15
OPPONENTS		178	2,201	12.		64t	14
00			_,		_		
INTERCEPTIONS		No	Yds	Av	•	LG	TD
McGill, Ralph		5	71	14.		45	0
Nunley, Frank		4	30	7.		20	0
Johnson, Jimmy		3	50	16.		37	0
Holmes, Mike		3	26	8.		14	0
Vanderbundt, Skip Phillips, Mel		2 1	22 27	11. 27.		18 27	0 0
Wilcox, Dave		1	21	21.		21t	1
Taylor, Bruce		1	0	0.		0	0
49ERS		20	247	12.		45	1
OPPONENTS		28	409	14.		55	1
KICKOFF RETURN	ic.	No	Yds	۸.,	_	1.0	TD
Holmes, Mike	13	25	612	Av 24.		LG 57	0
Moore, Manfred		18	398	22.		51	0
Jackson, Wilbur		5	103	20.		30	0
Johnson, Sammy		2	31	15.		17	0
West, Robert		1	0	0.		0	0
49ERS		51	1,144	22.	4	57	0
OPPONENTS		51	1,099	21.	6	59	0
PUNT RETURNS		No	FC	Yds	Avg	LG	TD
McGill, Ralph		20	3	166	8.3	47	0
Moore, Manfred		5	0	149	29.8	88t	
Holmes, Mike		9	0	45	5.0	22	
Taylor, Bruce		10	2	38	3.8	21	0
49ERS		44	5	398	9.1	88t	1
OPPONENTS		46	2	491	10.7	45	0
PUNTING		No	Yds	Av		LG	Blk
Wittum, Tom		68	2,800	41.	-	67	1
Gossett, Bruce		2	56	28.		31	0
49ERS		70	2,856	40.		67	1
OPPONENTS		74	2,922	39.	5	61	0
PASSING	VTT	Com-	Dot V	do Lo	TD	Int	OP.
Owen, Tom	184	Comp 88	Pct Y 47.8 1,3	ds LG 27 68t		15	QB 56.1
owen, ioni	51	oo 21		27 001 27 26		5	21.9
Morrison Dennis	01			16 58t		7	22.1
Morrison, Dennis Reed, Joe	74	29	00.2 .,				
	74 48	30		68 39t	2	1	91.3
Reed, Joe			62.5 3				
Reed, Joe Snead, Norm Abramowicz, Dan Spurrier, Steve	48 1 3	30 1 1	62.5 3 100.0 33.3	68 39t 41 41 2 2	0	1 0 0	91.3 118.8 42.4
Reed, Joe Snead, Norm Abramowicz, Dan Spurrier, Steve 49ERS	48 1 3 361	30 1 1 1 70	62.5 3 100.0 33.3 47.1 2,2	68 39t 41 41 2 2 81 68t	0 0 15	1 0 0 28	91.3 118.8 42.4 49.2
Reed, Joe Snead, Norm Abramowicz, Dan Spurrier, Steve	48 1 3	30 1 1	62.5 3 100.0 33.3	68 39t 41 41 2 2 81 68t	0 0 15	1 0 0	91.3 118.8 42.4



	1975 (5-9)	
	Dick Nolan, Coach	
17	at Minnesota (48,418), S-21	27
14	Los Angeles Rams (55,072), S-28	23
20	at Kansas City (54,490), 0-5	3
3	Atlanta (43,719), 0-12	17
35	New Orleans (39,654), 0-19	21
16	at New England (60,358), 0-26	24
17	Detroit (42,683), N-2	28
24	at Los Angeles Rams (78,995), N-9	23
31	Chicago (41,319), N-16	3
16	at New Orleans (40,328), N-23	6
17	at Philadelphia (56,694), N-30	27
13	Houston (43,767), D-7	27
9	at Atlanta (38,501), D-14	31
23	New York Giants (33,939), D-21	26
255		286
	14 20 3 35 16 17 24 31 16 17 13 9	17 at Minnesota (48,418), S-21 14 Los Angeles Rams (55,072), S-28 20 at Kansas City (54,490), O-5 3 Atlanta (43,719), O-12 35 New Orleans (39,654), O-19 16 at New England (60,358), O-26 17 Detroit (42,683), N-2 24 at Los Angeles Rams (78,995), N-9 31 Chicago (41,319), N-16 16 at New Orleans (40,328), N-23 17 at Philadelphia (56,694), N-30 13 Houston (43,767), D-7 9 at Atlanta (38,501), D-14 23 New York Giants (33,939), D-21

TEAM STATISTICS	49ers	Орр
TOTAL FIRST DOWNS	240	253
By Rushing	86	102
By Passing	133	130
By Penalties	21	21
TOTAL NET YARDS	4,158	4,026
Net Yards Rushing	1,598	1,829
Net Yards Passing	2,560	2,197
TOTAL PLAYS FROM SCRIMMAGE	905	969
Rushes	422	518
Average Gain Per Rush	3.8	3.5
FORWARD PASSES ATTEMPTED	450	411
Number Completed	234	228
Per Cent Completed	52.0	55.5
Quarterback Sacks	33	40
Yards Lost	246	324
Passes Had Intercepted	19	11
Avg. Net Passing per Game	114.1	156.9
PUNTS	67	84
Total Yardage of Punts	2,804	3,536
Average Length	41.9	42.1
KICKOFF RETURNS	60	48
Total Yards Returned	1,372	1,061
Average Length of Return	22.9	22.1
PENALTIES	89	86
Yards Penalized	693	702
FUMBLES	44	34
Own Fumbles Recovered	19	18
Opponents' Fumbles Recovered	16	25
FIELD GOALS	14	17
Field Goals Attempted	28	22
TOTAL POINTS SCORED	255	286
Touchdowns Scored	31	34
Touchdowns Rushing	12	14
Touchdowns Passing	15	15
Touchdowns Returns	4	5
Extra Points	27	31
Field Goals	14	17
Safeties	0	0

SCORING	TDs	Ru	Pa	Int	Fu	KO	Pu	PAT	FG	S	Pts
Mike-Mayer, Steve	0	0	0	0	0	0	0	27/31	14/28	0	69
Washington, Gene	9	0	9	0	0	0	0	0/0	0/0	0	54
Schreiber, Larry	6	5	1	0	0	0	0	0/0	0/0	0	36
Williams, Delvin	4	3	1	0	0	0	0	0/0	0/0	0	24
Johnson, Sammy	3	3	0	0	0	0	0	0/0	0/0	0	18
Mitchell, Tom	3	0	3	0	0	0	0	0/0	0/0	0	18
Allen, Nate	1	0	0	1	0	0	0	0/0	0/0	0	6
Hart, Tommy	1	0	0	0	1	0	0	0/0	0/0	0	6
Holmes, Mike	1	0	1	0	0	0	0	0/0	0/0	0	6
McGill, Ralph	1	0	0	0	1	0	0	0/0	0/0	0	6
Snead, Norm	1	1	0	0	0	0	0	0/0	0/0	0	6
Washington, Dave*	1	0	0	0	0	0	1	0/0	0/0	0	6
49ERS	31	12	15	1	2	0	1	27/31	14/28	0	255
OPPONENTS	34	14	15	0	4	0	1	31/34	17/22	0	286
*returned blocked p	unt										

RUSHING Williams, Delvin Schreiber, Larry Jackson, Wilbur Johnson, Sammy Spurrier, Steve Snead, Norm Johnson, Kermit Moore, Manfred Beasley, Terry Owen, Tom Hayes, Bob Holmes, Mike Washington, Gene Wittum, Tom 49ERS OPPONENTS	Att 117 134 78 55 15 9 4 3 1 1 1 2 1 1 1 4 22 5 5 18	Yds 631 337 303 185 91 30 25 10 5 1 -22 -4 -10 1,598 1,829	Avg 5.4 2.5 3.9 3.4 6.7 3.3 6.3 3.3 5.0 1.0 -1.0 -4.0 -4.0 -10.0 3.8 3.5	LG 52 15 44 26t 14 10 19 4 5 1 -1 -4 -4 -10 52 26t	TD 3 5 0 3 0 1 0 0 0 0 0 0 12 14
RECEIVING Washington, Gene Schreiber, Larry Williams, Delvin Mitchell, Tom Johnson, Sammy Beasley, Terry Jackson, Wilbur Holmes, Mike Hayes, Bob Larson, Bill Wittum, Tom Moore, Manfred Fahnhorst, Keith 49ERS OPPONENTS	No 44 40 34 25 23 20 17 16 6 5 2 1 1 234 228	Yds 735 289 370 366 177 297 128 220 119 64 29 11 1 2,806 2,521	Avg 16.7 7.2 10.9 14.6 7.7 14.9 7.5 13.8 19.8 12.8 14.5 11.0 1.0 12.0 11.1	LG 68t 20 30 60t 20 28 20 25 36 24 18 11 1 68t 65t	TD 9 1 1 3 0 0 0 0 0 0 0 0 0 15 15
INTERCEPTIONS Taylor, Bruce Vanderbundt, Skip Johnson, Jimmy Allen, Nate McGill, Ralph Nunley, Frank Phillips, Mel 49ERS OPPONENTS	No 3 2 2 1 1 1 1 1 1 1	Yds 29 36 0 37 27 6 3 138 212	Avg 9.7 18.0 0.0 37.0 27.0 6.0 3.0 12.6 11.2	LG 15 21 0 37t 27 6 3 37t 74	TD 0 0 0 1 0 0 0 1 0 0
KICKOFF RETURNS Moore, Manfred Johnson, Sammy Johnson, Kermit Baker, Wayne Holmes, Mike Hart, Jeff Williams, Delvin Hall, Windlan Fahnhorst, Keith 49ERS OPPONENTS	No 26 17 6 4 2 2 1 1 1 60 48	Yds 650 400 135 45 59 28 24 18 13 1,372	Avg 25.0 23.5 22.5 11.3 29.5 14.0 24.0 18.0 13.0 22.9 22.1	LG 52 41 27 15 44 14 24 18 13 52 50	TD 0 0 0 0 0 0 0 0 0 0 0 0 0 0 0 0 0 0 0
PUNT RETURNS Taylor, Bruce Moore, Manfred McGill, Ralph 49ERS OPPONENTS	No 16 16 31 63 43	FC 1 0 0 1 1	Yds Avg 166 10.4 160 10.0 290 9.4 616 9.8 490 11.4	LG 66 17 34 66 76	TD 0 0 0 0 0
PUNTING Wittum, Tom 49ERS OPPONENTS	No 67 67 84	Yds 2,804 2,804 3,536	Avg 41.9 41.9 42.1	LG 64 64 56	3 3 3
PASSING Att Snead, Norm 189 Spurrier, Steve 207 Owens, Tom 51 Johnson, Sammy 2 Washington, Gene 1 49ERS 450 OPPONENTS 411	102 24 0 0	Pct Y0 57.1 1,33 49.3 1,15 47.1 31 0.0 0.0 52.0 2,88 55.5 2,52	87 60t 9 51 68t 5 18 24 1 0 0 0 0 0 0	Int 10 7 2 0 0 19 11	QB 73.0 60.3 57.5 39.6 39.6 64.9 74.9





		1976 (8-6)	
		Monte Clark. Coach	
W	26	at Green Bay (54,628), S-12	14
L	12	Chicago (44,158), S-19	19
W	37	at Seattle (59,108), S-26	21
W	17	New York Jets (42,961), 0-3	6
W	16	at Los Angeles Rams (84,483), MON/	0-11 0
W	33	New Orleans (43,160), 0-17	3
W	15	Atlanta (50,240), SUN /0-23	0
L	20	at St. Louis (50,365), 0-31	(OT) 23
L	21	Washington (56,134), N-7	24
L	16	at Atlanta (20,058), N-14	21
L	3	Los Angeles Rams (57,909), N-21	23
W	20	Minnesota (56,775), MON/N-29	16
L	7	at San Diego (33,539), D-5	(OT) 13
W	27	at New Orleans (42,536), D-12	7
	270		190

TEAM STATISTICS	49ers	Opp
TOTAL FIRST DOWNS	242	218
By Rushing	131	94
By Passing	91	102
By Penalties	20	22
TOTAL NET YARDS	4,085	3,562
Net Yards Rushing	2,447	1,786
Net Yards Passing TOTAL PLAYS FROM SCRIMMAGE	1,638	1,776
Rushes	916 576	922 487
Average Gain Per Rush	4.3	3.7
FORWARD PASSES ATTEMPTED	4.3 306	3.7 374
Number Completed	155	180
Per Cent Completed	50.7	48.1
Quarterback Sacks	34	61
Yards Lost	325	573
Passes Had Intercepted	21	9
Avg. Net Passing per Game	117.0	126.9
PUNTS	91	108
Total Yardage of Punts	3,634	4,327
Average Length	39.9	40.1
KICKOFF RETURNS	38	46
Total Yards Returned	777	924
Average Length of Return	20.5	20.1
PENALTIES	102	94
Yards Penalized	848	906
FUMBLES	30	37
Own Fumbles Recovered	18	21
Opponents' Fumbles Recovered	16	12
FIELD GOALS	16	6
Field Goals Attempted	28	21
TOTAL POINTS SCORED	270	190
Touchdowns Scored	32	25
Touchdowns Rushing	14	10
Touchdowns Passing	15	13
Touchdowns Returns	3	2
Extra Points	26	20
Field Goals	16	6
Safeties TR - Page No. 144 For 14	2	1
	(O Pu PAT FG O 0 26/30 16/2	
Mike–Mayer, Steve 0 0 0 0 0 Williams, Delvin 9 7 2 0 0	0 0 26/30 16/2	
	0 0 0/0 0/0	
Washington, Gene 6 0 6 0 0 McGee, Willie 4 0 4 0 0	0 0 0/0 0/0	
Bull, Scott 2 2 0 0 0	0 0 0/0 0/0	
Jackson, Wilbur 2 1 1 0 0	0 0 0/0 0/0	
Johnson, Sammy 2 2 0 0 0	0 0 0/0 0/0	
Elam, Cleveland 1 0 0 0 1	0 0 0/0 0/0	
Ferrell, Bob 1 1 0 0 0	0 0 0/0 0/0	
Hofer, Paul 1 0 1 0 0	0 0 0/0 0/0	
Johnson, Kermit 1 1 0 0 0	0 0 0/0 0/0	
Leonard, Anthony 1 0 0 0 0	0 1 0/0 0/0	
McGill, Ralph 1 0 0 0 0	0 1 0/0 0/0	
Mitchell, Tom 1 0 1 0 0	0 0 0/0 0/0	
Hart, Tommy 0 0 0 0 0	0 0 0/0 0/0	
Team 0 0 0 0 0	0 0 0/0 0/0	
40EDC 22 14 15 0 1	0 0 0/0 0/0	

RUSHING Williams, Delvin Jackson, Wilbur Johnson, Kermit Plunkett, Jim Hofer, Paul Bull, Scott Johnson, Sammy Ferrell, Bob Domres, Marty Lash, Jim McGee, Willie Washington, Gene 49ERS OPPONENTS	Att 248 200 32 19 18 15 24 9 4 3 3 1 576	Yds 1,203 792 99 95 74 66 52 28 18 5 12 3 2,447 1,786	Avg 4.9 4.0 3.1 5.0 4.1 4.4 2.2 3.1 4.5 1.7 4.0 3.0 4.3 3.7	LG 80t 24 16 12 17 18 12 11 8 8 19 3 80t 29	TD 7 1 1 0 0 2 2 1 0 0 0 0 14 10
RECEIVING Washington, Gene Jackson, Wilbur Williams, Delvin Mitchell, Tom McGee, Willie Lash, Jim Johnson, Sammy Hofer, Paul Harrison, Ken Johnson, Kermit Obradovich, Jim Ferrell, Bob Rivera, Steve 49ERS OPPONENTS	No 33 33 27 20 13 13 5 4 3 1 1 1 1 155 180	Yds 457 324 283 240 269 190 52 45 65 11 11 9 7 1,963 2,349	Avg 13.8 9.8 10.5 12.0 20.7 14.6 10.4 11.3 21.7 11.0 9.0 7.0 12.7 13.1	LG 55t 32 85t 27 52t 43 24 13t 41 11 9 7 85t 77t	TD 6 1 2 1 4 0 0 0 1 0 0 0 0 15 13
INTERCEPTIONS Rhodes, Bruce Phillips, Mel Vanderbundt, Skip Johnson, Jimmy Nunley, Frank 49ERS OPPONENTS	No 3 2 2 1 1 9 21	Yds 42 14 8 17 12 93 253	Avg 14.0 7.0 4.0 17.0 12.0 10.3 12.1	LG 30 14 8 17 12 30 43	TD 0 0 0 0 0 0 0
KICKOFF RETURNS Leonard, Anthony Hofer, Paul Johnson, Kermit Mitchell, Tom Ferrell, Bob 49ERS OPPONENTS	No 26 5 4 2 1 38 46	Yds 553 91 114 7 12 777 924	Avg 21.3 18.2 28.5 3.5 12.0 20.5 20.1	LG 39 23 40 7 12 40 38	TD 0 0 0 0 0 0 0 0 0 0 0
PUNT RETURNS Rhodes, Bruce Leonard, Anthony McGill, Ralph Taylor, Bruce Rivera, Steve 49ERS OPPONENTS	No 16 35 10 3 1 65 52	FC 2 5 1 1 0 9 2	Yds Avg 142 8.9 293 8.4 103 10.3 16 5.3 3 3.0 557 8.6 351 6.8	22 60t 50 11 3 60t 25	TD 0 1 1 0 0 2 0
PUNTING Wittum, Tom 49ERS OPPONENTS	No 89 89 108	Yds 3,634 3,634 4,327	Avg 40.8 40.8 40.1	LG 68 68 72	Blk 2 2 1
PASSING Att Plunkett, Jim 243 Domres, Marty 14 Bull, Scott 48 Williams, Delvin 1 49ERS 306 OPPONENTS 374	Comp 126 51. 7 50. 21 43. 1 100. 155 50. 180 48.	9 1,592 0 101 8 252 0 18 7 1,963	8 85t 13 41 0 8 30 2 8 18 0 8 85t 15	Int 16 1 4 0 21 9	QB 63.0 44.0 36.6 118.8 58.8 68.8

32 14 15 0 1 0 2 26/30 16/28 2 270 25 10 13 2 0 0 0 20/24 6/21 1 190 **OPPONENTS** Rookie Names in Italics

49ERS





		1977 (5-9)	
		Ken Meyer, Coach	
L	0	at Pittsburgh (48,046), MON/S-19	27
L	15	Miami (40,503), S-25	19
L	14	at Los Angeles Rams (55,466), 0-2	34
L	0	Atlanta (38,009), 0-9	7
L	17	at New York Giants (70,366), 0-16	20
W	28	Detroit (39,392), 0-23	7
W	20	Tampa Bay (34,750), 0-30	10
W	10	at Atlanta (46,577), N-6	3
W	10	at New Orleans (41,564), N-13	(OT) 7
L	10	Los Angeles Rams (56,779), N-20	23
W	20	New Orleans (33,702), N-27	17
L	27	at Minnesota (40,745), D-4	28
L	35	Dallas (55,848), MON/D-12	42
L	14	at G.B. in Milwaukee (44,902), D-18	16
	220		260

TEAM STATISTICS	49ers	Орр
TOTAL FIRST DOWNS	219	221
By Rushing	126	107
By Passing	81	94
By Penalties	12	20
TOTAL NET YARDS	3,594	3,457
Net Yards Rushing	2,086	1,869
Net Yards Passing	1,508	1,588
TOTAL PLAYS FROM SCRIMMAGE	877	863
Rushes	564	551
Average Gain Per Rush	3.7	3.4
FORWARD PASSES ATTEMPTED	277	270
Number Completed	136	139
Per Cent Completed	49.1	51.5
Quarterback Sacks	36	42
Yards Lost	289	360
Passes Had Intercepted	17	8
Avg. Net Passing per Game	107.7	113.4
PUNTS	80	86
Total Yardage of Punts	2,801	3,228
Average Length	35.0	37.5
KICKOFF RETURNS	49	48
Total Yards Returned	1,174	1,025
Average Length of Return	24.0	21.4
PENALTIES	99	96
Yards Penalized	830	820
FUMBLES	27	21
Own Fumbles Recovered	19	11
Opponents' Fumbles Recovered	10	8
FIELD GOALS	11	13
Field Goals Attempted	19	22
TOTAL POINTS SCORED	220	260
Touchdowns Scored	27	32
Touchdowns Rushing	16	16
Touchdowns Passing	9	14
Touchdowns Returns	2	2
Extra Points	25	29
Field Goals	11	13
Safeties	0	0

SCORING	TDs	Ru	Pa	Int	Fu	KO	Pu	PAT	FG	S	Pts
Williams, Delvin	9	7	2	0	0	0	0	0/0	0/0	0	54
Wersching, Ray	0	0	0	0	0	0	0	23/23	10/17	0	53
Jackson, Wilbur	7	7	0	0	0	0	0	0/0	0/0	0	42
Washington, Gene	5	0	5	0	0	0	0	0/0	0/0	0	30
Baldassin, Mike	1	0	0	0	0	0	1*	0/0	0/0	0	6
Ferrell, Bob	1	1	0	0	0	0	0	0/0	0/0	0	6
Harrison, Kenny	1	0	1	0	0	0	0	0/0	0/0	0	6
Plunkett, Jim	1	1	0	0	0	0	0	0/0	0/0	0	6
Seal, Paul	1	0	1	0	0	0	0	0/0	0/0	0	6
Williams, Dave	1	0	0	0	0	1	0	0/0	0/0	0	6
Wittum, Tom	0	0	0	0	0	0	0	2/4	1/2	0	5
49ERS	27	16	9	0	0	1	1	25/27	11/19	0	220
OPPONENTS	32	16	14	1	0	1	0	29/32	13/22	0	260
*roccuored blocked	nunt										

*recovered blocked punt Rookie Names in Italics

HL BAY							
RUSHING Williams, Delvin Jackson, Wilbur Ferrell, Bob Hofer, Paul Plunkett, Jim Bull, Scott Harrison, Kenny Williams, Dave McGee, Willie 49ERS OPPONENTS		Att 268 179 41 34 28 5 6 2 1 564 551	Yds 931 780 160 106 71 20 15 6 -3 2,086 1,869	-5	vg 3.5 4.4 3.9 3.1 2.5 4.0 2.5 3.0 3.0 3.7	LG 40 80 12 10 9 8 15 6 -3 80 42t	TD 7 7 1 0 1 0 0 0 0 16 16 16
RECEIVING Washington, Gene Jackson, Wilbur Williams, Dave Mitchell, Tom Harrison, Ken Seal, Paul Hofer, Paul Lash, Jim McGee, Willie Obradovich, Jim Ferrell, Bob Cline, Tony 49ERS OPPONENTS	•	No 32 22 20 19 15 13 5 3 2 2 2 1 136 139	Yds 638 169 179 226 217 230 46 22 27 16 12 15 1,797	19 7 11 14 17 13 18 6 6	vg 9.9 7.7 9.0 1.9 4.5 7.7 9.2 7.3 3.5 3.0 6.0 6.0 6.0 3.2	LG 47t 24 17 31 46 47t 16 16 14 11 7 15 47t 73t	TD 5 0 2 0 1 1 0 0 0 0 0 0 9 14
INTERCEPTIONS Washington, Dave Phillips, Mel McGill, Ralph Harper, Willie Vanderbundt, Skip Leonard, Anthony 49ERS OPPONENTS		No 2 2 1 1 1 1 8 17	Yds 68 23 30 6 6 0 133 298	34 11 30 6 6 (1	Vg 4.0 1.5 0.0 6.0 6.0 0.0 3.6 7.5	LG 50 23 30 6 6 0 50	TD 0 0 0 0 0 0 0 0 1
KICKOFF RETURN Hofer, Paul Williams, Delvin Jennings, Rick Ferrell, Bob Leonard, Anthony Obradovich, Jim Williams, Dave 49ERS OPPONENTS	IS	No 36 4 3 3 1 1 1 49 48	Yds 871 122 60 35 68 9 9 1,174 1,025	24 30 20 11 68 9	vg 4.2 0.5 0.0 1.7 3.0 9.0 9.0 9.0	LG 48 80t 24 17 68 9 9 80t 92t	TD 0 1 0 0 0 0 0 1 1 1
PUNT RETURNS Leonard, Anthony Black, Stan Jennings, Rick Rivera, Steve Williams, Dave Elia, Bruce Baldassin, Mike 49ERS OPPONENTS		No 22 13 7 3 1 1 1 48 47	FC 2 1 1 0 0 0 1 5 6	Yds 154 38 32 7 60 1 0 292 444	7.0 2.9 4.6 2.3 60.0 1.0 0.0 6.1 9.5	LG 19 11 13 3 60 1 0 60 63	TD 0 0 0 0 0 0 0 0 0 0 0 0
PUNTING Wittum, Tom 49ERS OPPONENTS		No 77 77 86	Yds 2,801 2,801 3,228	36 3 6	vg 6.4 6.4 7.5	LG 54 54 62	3 3 1
PASSING Plunkett, Jim Bull, Scott Wittum, Tom Harrison, Kenny Williams, Delvin 49ERS OPPONENTS	Att 248 24 3 1 1 277 270	Comp 128 7 1 0 0 136 139	29.2 33.3 0.0 0.0 49.1 1	,693 4 89 15 0 0	LG TD 47t 9 26 0 15 0 0 0 0 0 17t 9 73t 14	Int 14 2 0 0 1 17 8	QB 62.1 7.8 50.7 39.6 39.6 55.3 80.0





		Coach*	
L	7	at Cleveland (68,973), S-3	24
L	13	Chicago (49,502), S-10	16
L	19	at Houston (46,161), S-17	20
L	10	at New York Giants (71,536), S-24	27
W	28	Cincinnati (41,107), 0-1	12
L	10	at Los Angeles Rams (59,337), 0-8	27
L	7	New Orleans (37,671), 0-15	14
L	17	Atlanta (34,133), 0-22	20
L	20	at Washington (53,706), 0-29	38
L	10	at Atlanta (55,468), N-5	21
L	10	St. Louis (33,155), N-12	16
L	28	Los Angeles Rams (45,022), N-19	31
L	7	Pittsburgh (51,657), MON/N-27	24
L	13	at New Orleans (50,068), D-3	24
W	6	Tampa Bay (30,931), D-10	3
L	14	at Detroit (56,674), D-17	33
	219		350

TEAM STATISTICS								49ers		Орр
TOTAL FIRST DOWN	NS .							257		298
By Rushing	l							117		128
By Passing								106		133
By Penaltie								34		37
TOTAL YARDS GAIN							4,047 5,			
By Rushing								2,091		2,365
By Passing								1,956		2,659
TOTAL PLAYS FROM		INANA	VCE					1,062		1,097
Rushes	11 3011	IIVIIV	AUL					585		649
Average Ga	nin Do	· Du	a h					3.6		3.6
NET YARDS PASSIN		nu	SII							
								1,956		2,659
Passes Atte								435		413
Passes Cor								190		219
Percent Co		ed						43.2		53.0
Had Interce								36		18
Times Sack								42		35
Lost Attem	pting t	:o Pa	ISS					350		289
PUNTS								97		87
Total Yarda	ge of I	Punt	S				;	3,583		3,497
Average Le	ength							39.6		40.2
KICKOFF RETURNS								73		47
Total Yards	Retur	ned						1,421		928
Average Le	ength o	of Re	eturn			19.5 19.3				
PENALTIES	Ü							115		154
Yards Pena	lized							930		1,301
FUMBLES						56 50				
Own Fumb	les Re	COVE	ered					29		23
Opponents				overe	h	27 27				
FIELD GOALS	i uiiii	0100	1100	JVOIC	·u			15		23
Field Goals	Δtterr	nte	H					23		38
TOTAL POINTS SCO		ipto	u					219		350
Touchdown		rod						25		40
Touchdown								14		17
		-						9		20
Touchdown		_								
Touchdown		IIIS						2		3
Extra Points	S							24		39
Safeties	TD .	В	ъ.	14			В	0	F0 (1
SCORING	TDs			Int	Fu	K0		PAT		S Pts
Wersching, Ray	0	0	0	0	0	0	0	24/25		
Hofer, Paul	7	7	0	0	0	0	0	0/0		0 42
Simpson, O.J.	3	1	2	0	0	0	0	0/0		0 18
Solomon, Freddie	3	1	2	0	0	0	0	0/0		0 18
Boykin, Greg	2	2	0	0	0	0	0	0/0		0 12
Seal, Paul	2	0	2	0	0	0	0	0/0	0, 0	0 12
Boyd, Elmo	1	0	1	0	0	0	0	0/0		0 6
Bull, Scott	1	1	0	0	0	0	0	0/0		0 6
DeBerg, Steve	1	1	0	0	0	0	0	0/0		0 6
Ferrell, Bob	1	1	0	0	0	0	0	0/0		0 6
Leonard, Anthony	7	0	0	1	0	0	0	0/0		0 6
							(1	(1/(1		
MacAfee, Ken	1	0	1	0	0	0	0	0/0		0 6
Steptoe, Jack	1 1	0	1	0	0	0	0	0/0	0/0	0 6
Steptoe, Jack Williams, Dave	1 1 1	0	1	0	0	0 1	0	0/0 0/0	0/0 0/0	0 6
Steptoe, Jack	1 1 1 25	0	1	0	0	0	0	0/0 0/0 24/25	0/0	0 6 0 6 0 219

RUSHING Simpson, O.J. Ferrell, Bob Hofer, Paul Boykin, Greg Bull, Scott Solomon, Freddie DeBerg, Steve Williams, Dave Carr, Earl Elia, Bruce Jones, Larry 49ERS OPPONENTS		Att 161 125 121 102 29 14 15 15 1 1 1 585 649	59 44 44 31 11		Avg 3.7 3.8 3.5 5.0 1.3 1.2 2.0 0.0 -9.0 3.6 3.6		LG 34 20 40 23 15t 17 7 6 2 0 -9 40 39	TD 1 1 7 2 1 1 1 0 0 0 14 17
RECEIVING Solomon, Freddie MacAfee, Ken Seal, Paul Simpson, O.J. Boykin, Greg Harrison, Ken Ferrell, Bob Hofer, Paul LeCount, Terry Williams, Dave Boyd, Elmo Steptoe, Jack Jones, Larry 49ERS OPPONENTS		No 31 22 21 21 19 16 16 12 10 10 9 2 1	44 20 33 11 11 33 12 13 14 15		Avg 14.8 9.3 17.6 8.2 5.9 20.0 7.7 14.2 13.1 6.3 12.8 23.0 21.0 12.1 13.5		LG 58t 22 41t 19 22 50 14 46 30 13 32 35t 21 58t 71	TD 2 1 2 2 0 0 0 0 0 0 1 1 0 9 20
INTERCEPTIONS Crist, Chuck Leonard, Anthony Lewis, Eddie Odom, Ricky Roberson, Vern Bunz, Dan Nichols, Mark 49ERS OPPONENTS		No 6 4 3 2 1 1 1 18 36	1!	ds 59 44 17 19 31 13 0	Avg 26.5 11.0 5.7 9.5 31.0 13.0 0.0 15.7		LG 32 30 11 19 31 13 0 32 64	TD 0 1 0 0 0 0 0 0 1 1 1
Williams, Dave Hofer, Paul LeCount, Terry Hughes, Ernie Nichols, Mark Boykin, Greg Walker, Elliott Downing, Walt Ferrell, Bob Quillan, Fred 49ERS OPPONENTS	S	No 34 18 5 4 3 2 2 1 1 73 47	7,42	ds 45 86 91 53 39 37 25 13 24 8 21 28	Avg 21.9 21.4 18.2 22.8 17.7 13.0 18.5 12.5 13.0 24.0 19.5 19.7		LG 89t 40 23 17 20 25 23 13 24 8 89t 36	TD 1 0 0 0 0 0 0 0 0 1 0
PUNT RETURNS Steptoe, Jack Jones, Larry Solomon, Freddie Shumann, Mike Leonard, Anthony Roberson, Vern 49ERS OPPONENTS		No 11 10 9 8 8 1 47	FC 0 1 5 1 5 0 12 16	Yds 129 86 35 40 26 7 323 356) - 5 5 7	Avg 11.7 8.6 3.9 5.0 3.3 7.0 6.9 7.7	LG 28 52 11 36 14 7 52 44	TD 0 0 0 0 0 0 0 0 0 0 0 0 0 0 0 0 0 0 0
PUNTING Connell, Mike 49ERS OPPONENTS		96 96 87	Yds 3,583 3,583 3,497	Avg 37.3 37.3 40.2	TB 10 10 13	15 15 15 17	LG 59 59 62	1 1 0
PASSING DeBerg, Steve Bull, Scott Solomon, Freddie Threadgill, Bruce 49ERS OPPONENTS	Att 302 121 10 2 435 413	Comp 137 48 5 0 190 219	Pct 45.4 39.7 30.0 0.0 43.7 53.0	Yds 1,570 651 85 0 2,306 2,948	LG 58t 48 30 0 58t 71	TD 8 1 0 0 9 20	Int 22 11 1 2 36 18	QB 40.0 22.4 22.9 0.0 32.6 74.0

*returned blocked punt Rookie Names in Italics





		1979 (2-14)	
		Bill Walsh, Coach	
L	22	at Minnesota (46,539), S-2	28
L	13	Dallas (56,728), S-9	21
L	24	at Los Angeles Rams (44,303), S-16	27
L	21	New Orleans (39,727), S-23	30
L	9	at San Diego (50,893), S-30	31
L	24	Seattle (44,592), 0-7	35
L	16	at New York Giants (70,352), 0-14	32
W	20	Atlanta (33,952), 0-21	15
L	27	Chicago (42,773), 0-28	28
L	10	at Oakland Raiders (52,764), N-4	23
L	20	at New Orleans (65,551), N-11	31
L	28	Denver (42,910), N-18	38
L	20	Los Angeles Rams (49,282), N-25	26
L	10	at St. Louis (41,593), D-2	13
W	23	Tampa Bay (44,506), D-9	7
L	21	at Atlanta (37,211), D-16	31
	308		416

TEAM STATISTICS	49ers	Орр
TOTAL FIRST DOWNS	336	326
By Rushing	120	136
By Passing	200	160
By Penalties	16	30
TOTAL YARDS GAINED	5,573	5,393
By Rushing	1,932	2,213
By Passing	3,641	3,180
TOTAL PLAYS FROM SCRIMMAGE	1,099	1,014
Rushes	480	544
Average Gain Per Rush	4.0	4.1
NET YARDS PASSING	3,641	3,180
Passes Attempted	602	441
Passes Completed	361	262
Percent Completed	60.0	59.4
Had Intercepted	21	15
Times Sacked	17	29
Lost Attempting to Pass	119	227
PUNTS	72	74
Total Yardage of Punts	2,626	2,817
Average Length	36.5	38.1
KICKOFF RETURNS	75	68
Total Yards Returned	1,538	1,367
Average Length of Return	20.5	20.1
PENALTIES	95	119
Yards Penalized	853	858
FUMBLES	37	33
Own Fumbles Recovered	19	15
Opponents' Fumbles Recovered	18	18
FIELD GOALS	20	14
Field Goals Attempted	24	17
TOTAL POINTS SCORED	308	416
Touchdowns Scored	36	54
Touchdowns Rushing	17	24
Touchdowns Passing	18	25
Touchdown Returns	1	5
Extra Points	32	46
Safeties	0	2
SCORING TDs Ru Pa Int Fu	KO Pu PAT	FG S Pts

SCORING	TDs	Ru	Pa	Int	Fu	K0	Pu	PAT	FG	S	Pts
Wersching, Ray	0	0	0	0	0	0	0	32/35	20/24	0	92
Hofer, Paul	9	7	2	0	0	0	0	0/0	0/0	0	54
Solomon, Freddie	8	1	7	0	0	0	0	0/0	0/0	0	48
MacAfee, Ken	4	0	4	0	0	0	0	0/0	0/0	0	24
Shumann, Mike	4	0	4	0	0	0	0	0/0	0/0	0	24
Elliott, Lenvil	3	3	0	0	0	0	0	0/0	0/0	0	18
Simpson, 0.J.	3	3	0	0	0	0	0	0/0	0/0	0	18
Jackson, Wilbur	2	2	0	0	0	0	0	0/0	0/0	0	12
Bruer, Bob	1	0	1	0	0	0	0	0/0	0/0	0	6
Francis, Phil	1	1	0	0	0	0	0	0/0	0/0	0	6
Owens, James	1	0	0	0	0	1	0	0/0	0/0	0	6
+Montana, Joe	0	0	0	0	0	0	0	0/1	0/0	0	0
49ERS	36	17	18	0	0	1	0	32/36	20/24	0	308
OPPONENTS**	54	24	25	1	2	0	1*	46/54	14/17	2	416

^{*}returned blocked punt **had one return of a blocked FGA + incomplete pass on PAT attempt Rookie Names in Italics

HE BAY					
RUSHING Hofer, Paul Simpson, O.J. Jackson, Wilbur Elliott, Lenvil Francis, Phil Solomon, Freddie Owens, James Ferrell, Bob Hogan, Mike Montana, Joe DeBerg, Steve Melville, Dan Bruer, Bob 49ERS OPPONENTS	Att 123 120 114 33 31 6 8 8 9 3 17 3 5 480 544	Yds 615 460 375 135 118 85 52 33 31 22 10 0 -4 1,932 2,213	Avg 5.0 3.8 3.3 4.1 3.8 14.2 6.5 4.1 3.4 7.3 0.6 0.0 -0.8 4.0	LG 47 22 16 12 16 56t 19 8 6 13 8 0 6 56t 38	70 73 23 11 00 00 00 00 01 77 24
RECEIVING Hofer, Paul Solomon, Freddie Jackson, Wilbur Shumann, Mike Francis, Phil Bruer, Bob MacAfee, Ken Elliott, Lenvil Clark, Dwight Owens, James Hogan, Mike Simpson, O.J. Seal, Paul Ferrell, Bob 49ERS OPPONENTS	No 58 57 53 39 32 26 24 23 18 10 9 7 3 2 361 262	Yds 662 807 422 452 198 254 266 197 232 121 65 46 34 4 3,760 3,407	Avg 11.4 14.2 8.0 11.6 6.2 9.8 11.1 8.6 12.9 12.1 7.2 6.6 11.3 2.0 10.4 13.0	LG 44 44t 34 39 19 50 30 30 17 17 14 14 3 50 85	TD 2 7 0 4 0 1 4 0 0 0 0 0 1 1 8 25
INTERCEPTIONS Hicks, Dwight Williams, Gerard Cornelius, Charles Gray, Tim Bunz, Dan Morgan, Melvin 49ERS OPPONENTS	No 5 4 3 1 1 1 1 15 21	Yds 57 38 54 20 2 171 355	Avg 11.4 9.5 18.0 20.0 2.0 0.0 11.4 16.9	LG 29 22 54 20 2 13 54 91t	TD 0 0 0 0 0 0 0 0 0
KICKOFF RETURNS Owens, James Elliott, Lenvil Hofer, Paul Francis, Phil Ferrell, Bob Hicks, Dwight Bruer, Bob Barrett, Jean 49ERS OPPONENTS	No 41 9 8 7 6 2 1 1 75 68	Yds 1,002 170 124 103 78 36 20 5 1,538 1,367	Avg 24.4 18.9 15.5 14.7 13.0 18.0 20.0 5.0 20.5 20.1	LG 85t 33 23 23 18 19 20 5 85t 70	TD 1 0 0 0 0 0 0 0 1 0
PUNT RETURNS Solomon, Freddie Hicks, Dwight Dungy, Tony 49ERS OPPONENTS	No 23 13 8 44 37	FC 2 3 3 8 7	142 120 52 314	Nyg LG 6.2 14 9.2 33 6.5 11 7.1 33 7.1 44	TD 0 0 0 0 0
PUNTING Melville, Dan 49ERS OPPONENTS	No 71 71 74	2,626 3 2,626 3	Avg TB 7.0 10 7.0 10 8.1 6	1-20 LG 15 53 15 53 14 63	Blk 1 1 0
PASSING Att DeBerg, Steve 578 Montana, Joe 23 Solomon, Freddie 1 49ERS 602 OPPONENTS 441	347 13	60.0 3,6 56.5 100.0	7ds LG 52 50 96 18 12 12 760 50 07 85	TD Int 17 21 1 0 0 0 1 18 21 25 15	QB 73.1 81.1 116.7 73.5 88.5



		1980 (6-10)	
		Bill Walsh, Coach	
W	26	at New Orleans (58,621), S-7	23
W	24	St. Louis (49,999), S-14	(OT) 21
W	37	at New York Jets (50,608), S-21	27
L	17	Atlanta (56,518), S-28	20
L	26	at Los Angeles Rams (62,188), 0-5	48
L	14	at Dallas (63,399), 0-12	59
L	17	Los Angeles Rams (55,360), 0-19	31
L	23	Tampa Bay (51,925), 0-26	24
L	13	at Detroit (78,845), N-2	17
L	16	at G.B. in Milwaukee (54,475), N-9	23
L	13	at Miami (45,135), N-16	17
W	12	New York Giants (38,574), N-23	0
W	21	New England (45,254), N-30	17
W	38	New Orleans (37,949), D-7	(OT) 35
L	10	at Atlanta (55,767), D-14	35
L	13	Buffalo (37,476), D-21	18
	320		415

TEAM STATISTICS	49ers	Орр
TOTAL FIRST DOWNS	298	341
By Rushing	105	137
By Passing	171	185
By Penalties	22	19
TOTAL YARDS GAINED	5,320	5,969
By Rushing	1,743	2,218
By Passing	3,577	3,751
TOTAL PLAYS FROM SCRIMMAGE	1,042	556
Rushes	415	556
Average Gain Per Rush	4.2	4.0
NET YARDS PASSING	3,577	3,751
Passes Attempted	597	495
Passes Completed	363	327
Percent Completed	60.8	66.1
Had Intercepted	26	17
Times Sacked	30	31
Lost Attempting to Pass	222	207
PUNTS	77	67
Total Yardage of Punts	3,152	2,560
Average Length	40.9	38.2
KICKOFF RETURNS	75	58
Total Yards Returned	1,385	1,203
Average Length of Return	18.5	20.7
PENALTIES	109	92
Yards Penalized	933	286
FUMBLES	39	34
Own Fumbles Recovered	25	17
Opponents' Fumbles Recovered	17	14
FIELD GOALS	15	17
Field Goals Attempted	19	26
TOTAL POINTS SCORED	320	415
Touchdowns Scored	40	52
Touchdowns Rushing	10	20
Touchdowns Passing	27	29
Touchdown Returns	3	3
Extra Points	33	50
Safeties	1	1

SCORING	TDs	Ru	Pa	Int	Fu	KO	Pu	PAT	FG	S	Pts
Wersching, Ray	0	0	0	0	0	0	0	33/39	15/19	0	78
Solomon, Freddie	10	0	8	0	0	0	2	0/0	0/0	0	60
Cooper, Earl	9	5	4	0	0	0	0	0/0	0/0	0	54
Clark, Dwight	8	0	8	0	0	0	0	0/0	0/0	0	48
Elliott, Lenvil	3	2	1	0	0	0	0	0/0	0/0	0	18
Hofer, Paul	3	1	2	0	0	0	0	0/0	0/0	0	18
Montana, Joe	2	2	0	0	0	0	0	0/0	0/0	0	12
Ramson, Eason	2	0	2	0	0	0	0	0/0	0/0	0	12
Young, Charle	2	0	2	0	0	0	0	0/0	0/0	0	12
Owens, James	1	0	0	0	0	1	0	0/0	0/0	0	6
Stuckey, Jim	0	0	0	0	0	0	0	0/0	0/0	1	2
49ERS	40	10	27	0	0	1	2	33/39	15/19	1	320
OPPONENTS	52	20	29	2	1	0	0	50/52	17/26	0	415

Montana, Joe 2	Att Comp 273 176 221 186 1 0 2 1 597 363	•	95 71t 98 93t 0 0 6 6	10 64 TD Int 15 9 12 17 0 0 0 0 27 26	QB 87.8 66.7 39.6 56.3 76.2
PUNTING Miller, Jim 49ERS	No 77 77	3,152 4 3,152 4	0.9 5 0.9 5	I–20 LG 11 65 11 65	Blk 0 0
PUNT RETURNS Solomon, Freddie Hicks, Dwight Robinson, Jimmy Churchman, Ricky Ferrell, Bob 49ERS OPPONENTS	No 27 12 3 2 1 45 48	FC 3 3 0 0 0 6 11	298 13 58 4 36 12 16 8 1 1 1	vg LG 1.0 57t 4.8 10 2.0 21 3.0 13 1.0 1 57t 1.0 43	TD 2 0 0 0 0 2 0 0
KICKOFF RETURNS Owens, James Elliott, Lenvil Anderson, Terry Solomon, Freddie Francis, Phil Patton, Ricky Johnson, Charles Ramson, Eason Tautolo, Terry Young, Charle Hughes, Ernie Hofer, Paul 49ERS OPPONENTS	No 31 18 6 5 4 4 2 1 1 1 1 7 5 5 8	Yds 726 321 104 60 61 43 10 18 16 14 10 2 1,385 1,203	Avg 23.4 17.8 17.3 12.0 15.3 10.8 5.0 1.8 16.0 14.0 10.0 2.0 18.5 20.7	LG 101t 32 22 32 32 19 22 18 16 14 10 2 101t	TD 1 0 0 0 0 0 0 0 0 0 0 1 0
INTERCEPTIONS Hicks, Dwight Churchman, Ricky Leopold, Bobby Turner, Keena Williams, Gerard Rhodes, Ray Johnson, Charles Puki, Craig Tautolo, Terry 49ERS OPPONENTS	No 4 4 2 2 1 1 1 1 1 1 1 7 26	Yds 73 7 23 15 28 25 15 0 186 319	Avg 18.3 1.8 11.5 7.5 28.0 25.0 15.0 0.0 0.0 10.9 12.3	LG 44 7 13 11 28 25 15 0 0 44 48	TD 0 0 0 0 0 0 0 0 0 0 2
RECEIVING Cooper, Earl Clark, Dwight Solomon Freddie Hofer, Paul Young, Charle Elliott, Lenvil Ramson, Eason Woods, Don Owens, James Francis, Phil 49ERS OPPONENTS	No 83 82 48 41 29 27 21 20 9 3 3 363 327	Yds 567 991 658 467 325 285 179 171 133 23 3,799 3,958	Avg 6.8 12.1 13.7 11.4 11.2 10.6 8.5 8.6 14.8 7.7 10.5 12.1	LG 66t 71t 93t 28 41 45t 22 23 29 15 93t 81t	TD 4 8 8 2 2 1 2 0 0 27 29
RUSHING Cooper, Earl Elliott, Lenvil Hofer, Paul Woods, Don Montana, Joe Solomon, Freddie Francis, Phil DeBerg, Steve Patton, Ricky Ramson, Eason Miller, Jim 49ERS OPPONENTS	Att 171 76 60 50 32 8 7 6 1 2 2 415 556	Yds 720 341 293 229 77 56 36 4 1 -2 -12 1,743 2,218	Avg 4.2 4.5 4.9 4.6 2.4 7.0 5.1 0.7 1.0 -1.0 -6.0 4.2 4.0	LG 47 20 26t 23 11 11 14 7 1 4 0 47 48	5 2 1 0 2 0 0 0 0 0 0 10 20



		1981 (13-3/16-3)	
	NF	C West Champions – World Champions	
		Bill Walsh, Coach	
L	17	at Detroit (62,123), S-6	24
W	28	Chicago (49,520), S-13	17
L	17	at Atlanta (56,653), S-20	34
W	21	New Orleans (44,433), S-27	14
W	30	at Washington (51,843), 0-4	17
W	45	Dallas (57,574), 0-11	14
W	13	at G.B. in Milwaukee (50,171), 0-18	3
W	20	Los Angeles Rams (59,190), 0-25	17
W	17	at Pittsburgh (52,878), N-1	14
W	17	Atlanta (59,127), N-8	14
L	12	Cleveland (52,445), N-15	15
W	33	at Los Angeles Rams (63,456), N-22	31
W	17	New York Giants (57,186), N-29	10
W	21	at Cincinnati (56,796), D-6	3
W	28	Houston (55,707), D-13	6
W	21	at New Orleans (43,639), D–20	17
	357		250
		NFC PLAYOFF - JAN. 3	
		(at San Francisco – Candlestick Park)	
W	38	New York Giants (58,360)	24
		NFC CHAMPIONSHIP - JAN. 10	
		(at San Francisco – Candlestick Park)	
W	28	Dallas (60,525)	27
		SUPER BOWL XVI - JAN. 24	
		(at Pontiac, Michigan - Silverdome)	
W	26	Cincinnati (81,270)	21

TEAM OTATIOTION								40			
TEAM STATISTICS								49ers			Opp
TOTAL FIRST DOW								317			280
By Rushing	,							110			113
By Passing								183			144
By Penaltie								24			23
TOTAL YARDS GAIN								5,484			,763
By Rushing	,							1,941			,918
By Passing								3,543			,845
TOTAL PLAYS FROM	VI SCRI	MM	AGE					1,106		1	,014
Rushes		_						560			464
Average G		Rus	sh					3.5		_	4.1
NET YARDS PASSIN								3,543		2	,845
Passes Atte								517			514
Passes Cor								328			273
Percent Co		ed						63.4			53.1
Had Interce								13			27
Times Sac								29			36
Lost Attem	pting to	o Pa	ISS					223			290
PUNTS								93			83
Total Yarda		unt	S					3,858			,433
Average Le								41.5			41.4
KICKOFF RETURNS								45			67
Total Yards	Returr	ned						909		1	,389
Average Le	ength o	f Re	eturn					20.2			20.7
PENALTIES								92			108
Yards Pena	ılized							752			866
FUMBLES								26			36
Own Fumb	les Red	COVE	ered					14			15
Opponents	' Fumb	les	Reco	overe	d			21			12
FIELD GOALS								19			13
Field Goals	Attem	pte	b					29			23
TOTAL POINTS SCO	DRED							357			250
Touchdown								43			30
Touchdown	ns Rust	hing	l					17			10
Touchdown	ns Pass	sing						20			16
Touchdown	n Retur	ns						6			4
Extra Point	S							42			29
Safeties								0			1
SCORING	TDs	Ru	Pa	Int	Fu	K0	Pu	PAT	FG	S	Pts
Wersching, Ray	0	0	0	0	0	0	0	30/30	17/23	0	81
Solomon, Freddie	8	0	8	0	0	0	0	0/0	0/0	0	48
Davis, Johnny	7	7	0	0	0	0	0	0/0	0/0	0	42
Patton, Ricky	5	4	1	0	0	0	0	0/0	0/0	0	30
Young, Charle	5	0	5	0	0	0	0	0/0	0/0	0	30
Clark, Dwight	4	0	4	0	0	0	0	0/0	0/0	0	24
Bahr, Matt	0	0	0	0	0	0	0	12/12	2/6	0	18
Lott, Ronnie	3	0	0	3	0	0	0	0/0	0/0	0	18
Hicks, Dwight	2	0	0	1	1	0	0	0/0	0/0	0	12
Lawrence, Amos	2	1	0	0	0	1	0	0/0	0/0	0	12
		•	-	-			-	0.0	5. 5	-	

(continued)				
(oontinuou)				
SCORING	TDs Ru Pa	Int Fu KO	Pu PAT	FG S Pts
Montana, Joe	2 2 0	0 0 0	0 0/0	0/0 0 12
Cooper, Earl	1 1 0	0 0 0	0 0/0	0/0 0 6
Easley, Walt	1 1 0	0 0 0	0 0/0	0/0 0 6
Hofer, Paul	1 1 0	0 0 0	0 0/0	0/0 0 6
Ring, Bill	1 0 1	0 0 0	0 0/0	0/0 0 6
Wilson, Mike	1 0 1	0 0 0	0 0/0	0/0 0 6
49ERS	43 17 20	4 1 1	0 42/42	19/29 0 357
OPPONENTS	30 10 16	2 1 0		13/23 0 250
RUSHING	Att	Yds	Avg	LG TD
			•	
Patton, Ricky	152	543	3.6	28 4
Cooper, Earl	98	330	3.4	23 1
Davis, Johnny	94	297	3.2	14 7
Easley, Walt	76	224	2.9	9 1
Hofer, Paul	60	193	3.2	12 1
Ring, Bill	22	106	4.8	16 0
Montana, Joe	25	95	3.8	20t 2
Lawrence, Amos	13	48	3.7	14 1
Solomon, Freddie	9	43	4.8	16 0
Clark, Dwight	3	32	10.7	18 0
Elliott, Lenvil	7	29	4.1	9 0
Benjamin, Guy	1	1	1.0	1 0
49ERS	560	1,941	3.5	28 17
OPPONENTS	464	1,918	4.1	29 10
RECEIVING	No	Yds	Avg	LG TD
			•	
Clark, Dwight	85	1,105	13.0	78t 4
Solomon, Freddie	59	969	16.4	60t 8
Cooper, Earl	51	477	9.4	50 0
Young, Charle	37	400	10.8	29 5
Hofer, Paul	27	244	9.0	22 0
Patton, Ricky	27	195	7.2	31t 1
Wilson, Michael	9	125	13.9	27t 1
,	9			
Easley, Walt		62	6.9	21 0
Elliott, Lenvil	7	81	11.6	19 0
Ramson, Eason	4	45	11.3	16 0
Ring, Bill	3	28	9.3	21 1
Shumann, Mike	3	21	7.0	8 0
Lawrence, Amos	3	10	3.3	5 0
Davis, Johnny	3	-1	-0.3	3 0
Peets, Brian	1	5	5.0	5 0
,				
49ERS	328	3,766	11.5	78t 20
OPPONENTS	273			67 16
		3,135	11.5	
INTERCEPTIONS	No	Yds	Avg	LG TD
Hicks, Dwight	No 9			
		Yds	Avg	LG TD
Hicks, Dwight Lott, Ronnie	9 7	Yds 239	Avg 26.6 16.7	LG TD 72 1 41t 3
Hicks, Dwight Lott, Ronnie Williamson, Carlton	9 7 4	Yds 239 117 44	Avg 26.6 16.7 11.0	LG TD 72 1 41t 3 28 0
Hicks, Dwight Lott, Ronnie Williamson, Carlton Wright, Eric	9 7 4 3	Yds 239 117 44 26	Avg 26.6 16.7 11.0 8.7	LG TD 72 1 41t 3 28 0 26 0
Hicks, Dwight Lott, Ronnie Williamson, Carlton Wright, Eric McColl, Milt	9 7 4 3 1	Yds 239 117 44 26 22	Avg 26.6 16.7 11.0 8.7 22.0	LG TD 72 1 41t 3 28 0 26 0 22 0
Hicks, Dwight Lott, Ronnie Williamson, Carlton Wright, Eric McColl, Milt Reynolds, Jack	9 7 4 3 1 1	Yds 239 117 44 26 22 0	Avg 26.6 16.7 11.0 8.7 22.0 0.0	LG TD 72 1 41t 3 28 0 26 0 22 0 0 0
Hicks, Dwight Lott, Ronnie Williamson, Carlton Wright, Eric McColl, Milt Reynolds, Jack Martin, Saladin	9 7 4 3 1 1	Yds 239 117 44 26 22 0	Avg 26.6 16.7 11.0 8.7 22.0 0.0	LG TD 72 1 41t 3 28 0 26 0 22 0 0 0 0 0
Hicks, Dwight Lott, Ronnie Williamson, Carlton Wright, Eric McColl, Milt Reynolds, Jack Martin, Saladin Turner, Keena	9 7 4 3 1 1 1	Yds 239 117 44 26 22 0 0	Avg 26.6 16.7 11.0 8.7 22.0 0.0 0.0	LG TD 72 1 41t 3 28 0 26 0 22 0 0 0 0 0 0 0
Hicks, Dwight Lott, Ronnie Williamson, Carlton Wright, Eric McColl, Milt Reynolds, Jack Martin, Saladin Turner, Keena 49ERS	9 7 4 3 1 1 1 27	Yds 239 117 44 26 22 0 0 0	Avg 26.6 16.7 11.0 8.7 22.0 0.0 0.0 16.6	LG TD 72 1 41t 3 28 0 26 0 22 0 0 0 0 0 0 72 4
Hicks, Dwight Lott, Ronnie Williamson, Carlton Wright, Eric McColl, Milt Reynolds, Jack Martin, Saladin Turner, Keena 49ERS OPPONENTS	9 7 4 3 1 1 1 27 13	Yds 239 117 44 26 22 0 0	Avg 26.6 16.7 11.0 8.7 22.0 0.0 0.0	LG TD 72 1 41t 3 28 0 26 0 22 0 0 0 0 0 0 0
Hicks, Dwight Lott, Ronnie Williamson, Carlton Wright, Eric McColl, Milt Reynolds, Jack Martin, Saladin Turner, Keena 49ERS	9 7 4 3 1 1 1 27 13	Yds 239 117 44 26 22 0 0 0	Avg 26.6 16.7 11.0 8.7 22.0 0.0 0.0 16.6	LG TD 72 1 41t 3 28 0 26 0 22 0 0 0 0 0 0 72 4
Hicks, Dwight Lott, Ronnie Williamson, Carlton Wright, Eric McColl, Milt Reynolds, Jack Martin, Saladin Turner, Keena 49ERS OPPONENTS	9 7 4 3 1 1 1 27 13	Yds 239 117 44 26 22 0 0 448 297	Avg 26.6 16.7 11.0 8.7 22.0 0.0 0.0 16.6 22.9	LG TD 72 1 41t 3 28 0 26 0 22 0 0 0 0 0 0 0 72 4 101t 2
Hicks, Dwight Lott, Ronnie Williamson, Carlton Wright, Eric McColl, Milt Reynolds, Jack Martin, Saladin Turner, Keena 49ERS OPPONENTS KICKOFF RETURNS Lawrence, Amos	9 7 4 3 1 1 1 1 27 13 8	Yds 239 117 44 26 22 0 0 448 297 Yds	Avg 26.6 16.7 11.0 8.7 22.0 0.0 0.0 0.0 16.6 22.9 Avg 25.7	LG TD 72 1 41t 3 28 0 26 0 22 0 0 0 0 0 72 4 101t 2 LG TD
Hicks, Dwight Lott, Ronnie Williamson, Carlton Wright, Eric McColl, Milt Reynolds, Jack Martin, Saladin Turner, Keena 49ERS OPPONENTS KICKOFF RETURNS Lawrence, Amos Ring, Bill	9 7 4 3 1 1 1 27 13 No 17 10	Yds 239 117 44 26 22 0 0 448 297 Yds 437 217	Avg 26.6 16.7 11.0 8.7 22.0 0.0 0.0 16.6 22.9 Avg 25.7 21.7	LG TD 72 1 41t 3 28 0 26 0 22 0 0 0 0 0 72 4 101t 2 LG TD 92t 1 29 0
Hicks, Dwight Lott, Ronnie Williamson, Carlton Wright, Eric McColl, Milt Reynolds, Jack Martin, Saladin Turner, Keena 49ERS OPPONENTS KICKOFF RETURNS Lawrence, Amos Ring, Bill Lott, Ronnie	9 7 4 3 1 1 1 27 13 No 17 10 7	Yds 239 117 44 26 22 0 0 448 297 Yds 437 217	Avg 26.6 16.7 11.0 8.7 22.0 0.0 0.0 16.6 22.9 Avg 25.7 21.7 15.9	LG TD 72 1 41t 3 28 0 26 0 22 0 0 0 0 0 72 4 101t 2 LG TD 92t 1 29 0 20 0
Hicks, Dwight Lott, Ronnie Williamson, Carlton Wright, Eric McColl, Milt Reynolds, Jack Martin, Saladin Turner, Keena 49ERS OPPONENTS KICKOFF RETURNS Lawrence, Amos Riing, Bill Lott, Ronnie Wilson, Mike	9 7 4 3 1 1 1 27 13 No 17 10 7 4	Yds 239 117 44 26 22 0 0 448 297 Yds 437 217 111 67	Avg 26.6 16.7 11.0 8.7 22.0 0.0 0.0 16.6 22.9 Avg 25.7 21.7 15.9 16.8	LG TD 72 1 41t 3 28 0 26 0 22 0 0 0 0 0 0 72 4 101t 2 LG TD 92t 1 29 0 20 0 22 0
Hicks, Dwight Lott, Ronnie Williamson, Carlton Wright, Eric McColl, Milt Reynolds, Jack Martin, Saladin Turner, Keena 49ERS OPPONENTS KICKOFF RETURNS Lawrence, Amos Ring, Bill Lott, Ronnie Wilson, Mike Jones, Arrington	9 7 4 3 1 1 1 1 27 13 No 17 10 7 4 3	Yds 239 117 44 26 22 0 0 448 297 Yds 437 217 111 67 43	Avg 26.6 16.7 11.0 8.7 22.0 0.0 0.0 16.6 22.9 Avg 25.7 21.7 15.9 16.8 14.3	LG TD 72 1 41t 3 28 0 26 0 22 0 0 0 0 0 0 72 4 101t 2 LG TD 92t 1 29 0 20 0 22 0 22 0
Hicks, Dwight Lott, Ronnie Williamson, Carlton Wright, Eric McColl, Milt Reynolds, Jack Martin, Saladin Turner, Keena 49ERS OPPONENTS KICKOFF RETURNS Lawrence, Amos Ring, Bill Lott, Ronnie Wilson, Mike Jones, Arrington Hicks, Dwight	9 7 4 3 1 1 1 1 27 13 No 17 4 3 1	Yds 239 117 44 26 22 0 0 448 297 Yds 437 217 111 67 43 22	Avg 26.6 16.7 11.0 8.7 22.0 0.0 0.0 16.6 22.9 Avg 25.7 21.7 15.9 16.8 14.3 22.0	LG TD 72 1 41t 3 28 0 26 0 22 0 0 0 0 72 4 101t 2 LG TD 92t 1 29 0 20 0 22 0 22 0 22 0
Hicks, Dwight Lott, Ronnie Williamson, Carlton Wright, Eric McColl, Milt Reynolds, Jack Martin, Saladin Turner, Keena 49ERS OPPONENTS KICKOFF RETURNS Lawrence, Amos Ring, Bill Lott, Ronnie Wilson, Mike Jones, Arrington Hicks, Dwight Ramson, Eason	9 7 4 3 1 1 1 1 27 13 No 17 10 7 4 3 1 1 1	Yds 239 117 44 26 22 0 0 448 297 Yds 437 217 111 67 43 22 12	Avg 26.6 16.7 11.0 8.7 22.0 0.0 0.0 0.0 16.6 22.9 Avg 25.7 21.7 15.9 16.8 14.3 22.0 12.0	LG TD 72 1 41t 3 28 0 26 0 22 0 0 0 0 0 72 4 101t 2 LG TD 92t 1 29 0 20 0 22 0 22 0 22 0 12 0
Hicks, Dwight Lott, Ronnie Williamson, Carlton Wright, Eric McColl, Milt Reynolds, Jack Martin, Saladin Turner, Keena 49ERS OPPONENTS KICKOFF RETURNS Lawrence, Amos Ring, Bill Lott, Ronnie Wilson, Mike Jones, Arrington Hicks, Dwight	9 7 4 3 1 1 1 27 13 No 7 4 3 1 1 1 1 1 1 1 1 1 1 1 1 1 1 1 1 1 1	Yds 239 117 44 26 22 0 0 448 297 Yds 437 217 111 67 43 22	Avg 26.6 16.7 11.0 8.7 22.0 0.0 0.0 16.6 22.9 Avg 25.7 21.7 15.9 16.8 14.3 22.0	LG TD 72 1 41t 3 28 0 26 0 22 0 0 0 0 72 4 101t 2 LG TD 92t 1 29 0 20 0 22 0 22 0 22 0
Hicks, Dwight Lott, Ronnie Williamson, Carlton Wright, Eric McColl, Milt Reynolds, Jack Martin, Saladin Turner, Keena 49ERS OPPONENTS KICKOFF RETURNS Lawrence, Amos Ring, Bill Lott, Ronnie Wilson, Mike Jones, Arrington Hicks, Dwight Ramson, Eason	9 7 4 3 1 1 1 1 27 13 No 17 10 7 4 3 1 1 1	Yds 239 117 44 26 22 0 0 448 297 Yds 437 217 111 67 43 22 12	Avg 26.6 16.7 11.0 8.7 22.0 0.0 0.0 0.0 16.6 22.9 Avg 25.7 21.7 15.9 16.8 14.3 22.0 12.0	LG TD 72 1 41t 3 28 0 26 0 22 0 0 0 0 0 72 4 101t 2 LG TD 92t 1 29 0 20 0 22 0 22 0 22 0 12 0
Hicks, Dwight Lott, Ronnie Williamson, Carlton Wright, Eric McColl, Milt Reynolds, Jack Martin, Saladin Turner, Keena 49ERS OPPONENTS KICKOFF RETURNS Lawrence, Amos Ring, Bill Lott, Ronnie Wilson, Mike Jones, Arrington Hicks, Dwight Ramson, Eason Patton, Ricky	9 7 4 3 1 1 1 27 13 No 7 4 3 1 1 1 1 1 1 1 1 1 1 1 1 1 1 1 1 1 1	Yds 239 117 44 26 22 0 0 448 297 Yds 437 217 111 67 43 22 12 0	Avg 26.6 16.7 11.0 8.7 22.0 0.0 0.0 16.6 22.9 Avg 25.7 21.7 15.9 16.8 14.3 22.0 12.0 0.0	LG TD 72 1 41t 3 28 0 26 0 22 0 0 0 0 72 4 101t 29 129 0 20 0 22 0 22 0 22 0 22 0 12 0 0 0
Hicks, Dwight Lott, Ronnie Williamson, Carlton Wright, Eric McColl, Milt Reynolds, Jack Martin, Saladin Turner, Keena 49ERS OPPONENTS KICKOFF RETURNS Lawrence, Amos Ring, Bill Lott, Ronnie Wilson, Mike Jones, Arrington Hicks, Dwight Ramson, Eason Patton, Ricky Davis, Johnny 49ERS	9 7 4 3 1 1 1 27 13 No 17 10 7 4 3 1 1 1 1 45	Yds 239 117 44 26 22 0 0 448 297 Yds 437 217 111 67 43 22 12 0 0 909	Avg 26.6 16.7 11.0 8.7 22.0 0.0 0.0 16.6 22.9 Avg 25.7 21.7 15.9 16.8 14.3 22.0 12.0 0.0 0.0	LG TD 72 1 41t 3 28 0 26 0 22 0 0 0 0 72 4 101t 2 LG TD 92t 1 29 0 20 0 22 0 22 0 22 0 12 0 0 0 92t 1
Hicks, Dwight Lott, Ronnie Williamson, Carlton Wright, Eric McColl, Milt Reynolds, Jack Martin, Saladin Turner, Keena 49ERS OPPONENTS KICKOFF RETURNS Lawrence, Amos Riing, Bill Lott, Ronnie Wilson, Mike Jones, Arrington Hicks, Dwight Ramson, Eason Patton, Ricky Davis, Johnny 49ERS OPPONENTS	9 7 4 3 1 1 1 27 13 No 17 10 7 4 3 1 1 1 45 67	Yds 239 117 44 26 22 0 0 448 297 Yds 437 217 111 67 43 22 12 0 909 1,389	Avg 26.6 16.7 11.0 8.7 22.0 0.0 0.0 16.6 22.9 Avg 25.7 21.7 15.9 16.8 14.3 22.0 12.0 0.0 0.0	LG TD 72 1 41t 3 28 0 26 0 22 0 0 0 0 0 72 4 101t 2 LG TD 92t 1 29 0 20 0 22 0 22 0 22 0 12 0 0 0 92t 1 55 0
Hicks, Dwight Lott, Ronnie Williamson, Carlton Wright, Eric McColl, Milt Reynolds, Jack Martin, Saladin Turner, Keena 49ERS OPPONENTS KICKOFF RETURNS Lawrence, Amos Ring, Bill Lott, Ronnie Wilson, Mike Jones, Arrington Hicks, Dwight Ramson, Eason Patton, Ricky Davis, Johnny 49ERS OPPONENTS PUNT RETURNS	9 7 4 3 1 1 1 1 27 13 No 17 10 7 4 3 1 1 1 1 45 67 No	Yds 239 117 44 26 22 0 0 448 297 Yds 437 217 111 67 43 22 12 0 909 1,389 FC Yd YdS	Avg 26.6 16.7 11.0 8.7 22.0 0.0 0.0 0.0 16.6 22.9 Avg 25.7 21.7 15.9 16.8 14.3 22.0 12.0 0.0 0.0 20.2 20.7	LG TD 72 1 41t 3 28 0 26 0 22 0 0 0 0 0 0 72 4 101t 2 LG TD 92t 1 29 0 20 0 22 0 22 0 22 0 12 0 0 0 92t 1 55 0 LG TD
Hicks, Dwight Lott, Ronnie Williamson, Carlton Wright, Eric McColl, Milt Reynolds, Jack Martin, Saladin Turner, Keena 49ERS OPPONENTS KICKOFF RETURNS Lawrence, Amos Ring, Bill Lott, Ronnie Wilson, Mike Jones, Arrington Hicks, Dwight Ramson, Eason Patton, Ricky Davis, Johnny 49ERS OPPONENTS PUNT RETURNS Solomon, Freddie	9 7 4 3 1 1 1 1 27 13 No 17 10 7 4 3 1 1 1 1 45 67 No 29	Yds 239 117 44 26 22 0 0 448 297 Yds 437 217 111 67 43 22 12 0 909 1,389 FC 6 17	Avg 26.6 16.7 11.0 8.7 22.0 0.0 0.0 0.0 16.6 22.9 Avg 25.7 21.7 15.9 16.8 14.3 22.0 12.0 0.0 0.0 20.2 20.7 Is S Avg 6.0	LG TD 72 1 41t 3 28 0 26 0 22 0 0 0 0 0 72 4 101t 2 1092t 1 29 0 20 0 22 0 22 0 22 0 12 0 0 0 0 0 0 0 0 0 0 0 0 TD 0 0 0 0 0 0 0 TD 0 0 0 0 0 0 0 0 0 0 0 0 0 0 0 0 0 0 0
Hicks, Dwight Lott, Ronnie Williamson, Carlton Wright, Eric McColl, Milt Reynolds, Jack Martin, Saladin Turner, Keena 49ERS OPPONENTS KICKOFF RETURNS Lawrence, Amos Ring, Bill Lott, Ronnie Wilson, Mike Jones, Arrington Hicks, Dwight Ramson, Eason Patton, Ricky Davis, Johnny 49ERS OPPONENTS PUNT RETURNS Solomon, Freddie Hicks, Dwight	9 7 4 3 1 1 1 1 27 13 No 17 10 7 4 3 1 1 1 45 67 No 29 19	Yds 239 117 44 26 22 0 0 448 297 Yds 437 217 111 67 43 22 12 0 909 1,389 FC 4 17	Avg 26.6 16.7 11.0 8.7 22.0 0.0 0.0 0.0 16.6 22.9 Avg 25.7 21.7 15.9 16.8 14.3 22.0 12.0 0.0 0.0 20.2 20.7	LG TD 72 1 41t 3 28 0 26 0 22 0 0 0 0 72 4 101t 29 129 0 20 0 22 0 22 0 22 0 22 0 22 0 12 0 0 0 0 0 92t 1 55 0 LG TD 19 0 39 0
Hicks, Dwight Lott, Ronnie Williamson, Carlton Wright, Eric McColl, Milt Reynolds, Jack Martin, Saladin Turner, Keena 49ERS OPPONENTS KICKOFF RETURNS Lawrence, Amos Ring, Bill Lott, Ronnie Wilson, Mike Jones, Arrington Hicks, Dwight Ramson, Eason Patton, Ricky Davis, Johnny 49ERS OPPONENTS PUNT RETURNS Solomon, Freddie Hicks, Dwight 49ERS	9 7 4 3 1 1 1 27 13 No 17 10 7 4 3 1 1 1 45 67 No 29 19 48	Yds 239 117 44 26 22 0 0 0 448 297 Yds 437 217 111 67 43 22 12 0 0 909 1,389 FC 4 17 10 34	Avg 26.6 16.7 11.0 8.7 22.0 0.0 0.0 0.0 16.6 22.9 Avg 25.7 21.7 15.9 16.8 14.3 22.0 0.0 0.0 0.0 20.2 20.7 Is s 40 9.0 40 9.0 12.0 12.0 12.0 12.0 12.0 12.0 12.0 12	LG TD 72 1 41t 3 28 0 26 0 22 0 0 0 0 72 4 101t 2 LG TD 29 0 20 0 22 0 22 0 22 0 22 0 22 0 55 0 LG TD 19 0 39 0 39 0
Hicks, Dwight Lott, Ronnie Williamson, Carlton Wright, Eric McColl, Milt Reynolds, Jack Martin, Saladin Turner, Keena 49ERS OPPONENTS KICKOFF RETURNS Lawrence, Amos Ring, Bill Lott, Ronnie Wilson, Mike Jones, Arrington Hicks, Dwight Ramson, Eason Patton, Ricky Davis, Johnny 49ERS OPPONENTS PUNT RETURNS Solomon, Freddie Hicks, Dwight 49ERS OPPONENTS	9 7 4 3 1 1 1 27 13 No 17 10 7 4 3 1 1 1 45 67 No 29 19 48 57	Yds 239 117 44 26 22 0 0 0 448 297 Yds 437 217 111 67 43 22 12 0 0 909 1,389 FC 4 17 10 34 8 66	Avg 26.6 16.7 11.0 8.7 22.0 0.0 0.0 0.0 16.6 22.9 Avg 25.7 21.7 15.9 16.8 14.3 22.0 12.0 0.0 0.0 20.2 20.7 Is 6.0 3 6.0 14 7.2 14 7.2 14 11.7	LG TD 72 1 41t 3 28 0 26 0 22 0 0 0 0 0 72 4 101t 2 LG TD 92t 1 29 0 20 0 22 0 22 0 22 0 12 0 0 0 0 0 0 0 555 0 LG TD 19 0 39 0 39 0 58t 1
Hicks, Dwight Lott, Ronnie Williamson, Carlton Wright, Eric McColl, Milt Reynolds, Jack Martin, Saladin Turner, Keena 49ERS OPPONENTS KICKOFF RETURNS Lawrence, Amos Ring, Bill Lott, Ronnie Wilson, Mike Jones, Arrington Hicks, Dwight Ramson, Eason Patton, Ricky Davis, Johnny 49ERS OPPONENTS PUNT RETURNS Solomon, Freddie Hicks, Dwight 49ERS OPPONENTS PUNTING	9 7 4 3 1 1 1 27 13 No 17 10 7 4 3 1 1 1 45 67 No 29 19 48 57 No	Yds 239 117 44 26 22 0 0 448 297 Yds 437 217 111 67 43 22 12 0 909 1,389 FC 4 17 4 10 34 8 66 Yds Avg	Avg 26.6 16.7 11.0 8.7 22.0 0.0 0.0 16.6 22.9 Avg 25.7 21.7 15.9 16.8 14.3 22.0 12.0 0.0 20.2 20.7 is Avg (3 6.0 4 7.2 4 7.2 11.7	LG TD 72 1 41t 3 28 0 26 0 22 0 0 0 0 0 72 4 101t 2 LG TD 92t 1 29 0 20 0 22 0 22 0 22 0 22 0 12 0 0 0 0 0 92t 1 55 0 LG TD 19 0 39 0 39 0 58t 1 20 LG Blk
Hicks, Dwight Lott, Ronnie Williamson, Carlton Wright, Eric McColl, Milt Reynolds, Jack Martin, Saladin Turner, Keena 49ERS OPPONENTS KICKOFF RETURNS Lawrence, Amos Ring, Bill Lott, Ronnie Wilson, Mike Jones, Arrington Hicks, Dwight Ramson, Eason Patton, Ricky Davis, Johnny 49ERS OPPONENTS PUNT RETURNS Solomon, Freddie Hicks, Dwight 49ERS OPPONENTS	9 7 4 3 1 1 1 27 13 No 17 10 7 4 3 1 1 1 45 67 No 29 19 48 57	Yds 239 117 44 26 22 0 0 0 448 297 Yds 437 217 111 67 43 22 12 0 0 909 1,389 FC 4 17 10 34 8 66	Avg 26.6 16.7 11.0 8.7 22.0 0.0 0.0 16.6 22.9 Avg 25.7 21.7 15.9 16.8 14.3 22.0 12.0 0.0 20.2 20.7 Is Avg 3 6.0 4 7.2 4 7.2 11.7 TB I-2	LG TD 72 1 41t 3 28 0 26 0 22 0 0 0 0 0 72 4 101t 2 LG TD 92t 1 29 0 20 0 22 0 22 0 22 0 12 0 0 0 0 0 0 0 555 0 LG TD 19 0 39 0 39 0 58t 1
Hicks, Dwight Lott, Ronnie Williamson, Carlton Wright, Eric McColl, Milt Reynolds, Jack Martin, Saladin Turner, Keena 49ERS OPPONENTS KICKOFF RETURNS Lawrence, Amos Ring, Bill Lott, Ronnie Wilson, Mike Jones, Arrington Hicks, Dwight Ramson, Eason Patton, Ricky Davis, Johnny 49ERS OPPONENTS PUNT RETURNS Solomon, Freddie Hicks, Dwight 49ERS OPPONENTS PUNTING Miller, Jim	9 7 4 3 1 1 1 27 13 No 17 10 7 4 3 1 1 1 45 67 No 29 19 48 57 No	Yds 239 117 44 26 22 0 0 448 297 Yds 437 217 111 67 43 22 12 0 909 1,389 FC 6 17 10 34 8 66 Yds Avg 3,858 41.5	Avg 26.6 16.7 11.0 8.7 22.0 0.0 0.0 0.0 16.6 22.9 Avg 25.7 21.7 15.9 16.8 14.3 22.0 12.0 0.0 0.0 20.2 20.7 Is a fine fine fine fine fine fine fine fine	LG TD 72 1 41t 3 28 0 26 0 22 0 0 0 0 0 72 4 101t 2 LG TD 92t 1 29 0 20 0 22 0 22 0 22 0 22 0 12 0 0 0 0 0 92t 1 55 0 LG TD 19 0 39 0 39 0 58t 1 20 LG Blk
Hicks, Dwight Lott, Ronnie Williamson, Carlton Wright, Eric McColl, Milt Reynolds, Jack Martin, Saladin Turner, Keena 49ERS OPPONENTS KICKOFF RETURNS Lawrence, Amos Ring, Bill Lott, Ronnie Wilson, Mike Jones, Arrington Hicks, Dwight Ramson, Eason Patton, Ricky Davis, Johnny 49ERS OPPONENTS PUNT RETURNS Solomon, Freddie Hicks, Dwight 49ERS OPPONENTS PUNTING Miller, Jim 49ERS	9 7 4 3 1 1 1 1 27 13 No 17 10 7 4 3 1 1 1 45 67 No 29 19 48 57 No 93 93	Yds 239 117 44 26 22 0 0 0 448 297 Yds 437 217 111 67 43 22 12 0 909 1,389 FC 6 17 10 34 8 66 Yds Avg 3,858 41.5 3,858 41.5	Avg 26.6 16.7 11.0 8.7 22.0 0.0 0.0 16.6 22.9 Avg 25.7 21.7 15.9 16.8 14.3 22.0 12.0 0.0 0.0 20.2 20.7 Is 3 6.0 1 7.2 1 11.7 15.9 16.8 14.3 15.5 15.5	LG TD 72 1 41t 3 28 0 26 0 22 0 0 0 0 0 72 4 101t 2 LG TD 92t 1 29 0 20 0 22 0 22 0 12 0 0 0 0 0 0 0 0 0 0 0 0 0 0 0 0 0 0 0
Hicks, Dwight Lott, Ronnie Williamson, Carlton Wright, Eric McColl, Milt Reynolds, Jack Martin, Saladin Turner, Keena 49ERS OPPONENTS KICKOFF RETURNS Lawrence, Amos Ring, Bill Lott, Ronnie Wilson, Mike Jones, Arrington Hicks, Dwight Ramson, Eason Patton, Ricky Davis, Johnny 49ERS OPPONENTS PUNT RETURNS Solomon, Freddie Hicks, Dwight 49ERS OPPONENTS PUNTING Miller, Jim 49ERS OPPONENTS	9 7 4 3 1 1 1 1 27 13 No 17 10 7 4 3 1 1 1 1 45 67 No 29 19 48 57 No 93 93 83	Yds 239 117 44 26 22 0 0 0 448 297 Yds 437 217 111 67 43 22 12 0 0 909 1,389 FC Yds 4 17 10 34 8 7 4 10 34 8 7 8 8 7 8 8 8 8 8 8 8 8 8 8 8 8 8 8	Avg 26.6 16.7 11.0 8.7 22.0 0.0 0.0 16.6 22.9 Avg 25.7 21.7 15.9 16.8 14.3 22.0 12.0 0.0 0.0 20.2 20.7 IS 3 6.0 4 7.2 4 11.7 TB I-2 5 15	LG TD 72 1 41t 3 28 0 26 0 22 0 0 0 0 0 72 4 101t 29 101t 29 20 0 22 0 22 0 22 0 22 0 12 0 0 0 0 0 92t 1 55 0 LG TD 19 0 39 0 39 0 39 0 39 0 58t 1 120 LG Blk 14 65 0 17 66 0
Hicks, Dwight Lott, Ronnie Williamson, Carlton Wright, Eric McColl, Milt Reynolds, Jack Martin, Saladin Turner, Keena 49ERS OPPONENTS KICKOFF RETURNS Lawrence, Amos Ring, Bill Lott, Ronnie Wilson, Mike Jones, Arrington Hicks, Dwight Ramson, Eason Patton, Ricky Davis, Johnny 49ERS OPPONENTS PUNT RETURNS Solomon, Freddie Hicks, Dwight 49ERS OPPONENTS PUNTING Miller, Jim 49ERS OPPONENTS PUNTING Miller, Jim 49ERS OPPONENTS PASSING	9 7 4 3 1 1 1 27 13 No 17 10 7 4 3 1 1 1 45 67 No 29 19 48 577 No 93 93 93 83 83 84tt Comp	Yds 239 117 44 26 22 0 0 0 448 297 Yds 437 217 111 67 43 22 12 0 0 909 1,389 FC 4 17 10 34 8 66 Yds Avg 3,858 41.5 3,433 41.4 Pct Yds	Avg 26.6 16.7 11.0 8.7 22.0 0.0 0.0 16.6 22.9 Avg 25.7 21.7 15.9 16.8 14.3 22.0 12.0 0.0 0.0 20.2 20.7 IS 3 6.0 1 9.0 4 7.2 14 11.7 TB 1-2 5 15	LG TD 72 1 41t 3 28 0 26 0 22 0 0 0 0 0 72 4 101t 29 0 20 0 22 0 22 0 22 0 22 0 22 0 22 0
Hicks, Dwight Lott, Ronnie Williamson, Carlton Wright, Eric McColl, Milt Reynolds, Jack Martin, Saladin Turner, Keena 49ERS OPPONENTS KICKOFF RETURNS Lawrence, Amos Ring, Bill Lott, Ronnie Wilson, Mike Jones, Arrington Hicks, Dwight Ramson, Eason Patton, Ricky Davis, Johnny 49ERS OPPONENTS PUNT RETURNS Solomon, Freddie Hicks, Dwight 49ERS OPPONENTS PUNTING Miller, Jim 49ERS OPPONENTS PASSING Montana, Joe 44	9 7 4 3 1 1 1 27 13 No 17 10 7 4 3 1 1 1 45 67 No 29 19 48 57 No 93 93 83 84t Comp 88 311	Yds 239 117 44 26 22 0 0 0 448 297 Yds 437 217 111 67 43 22 12 0 0 909 1,389 FC 4 17 10 34 8 66 Yds Avg 3,858 41.5 3,858 41.5 3,858 41.5 63.7 3,565	Avg 26.6 16.7 11.0 8.7 22.0 0.0 0.0 16.6 22.9 Avg 25.7 21.7 15.9 16.8 14.3 22.0 12.0 0.0 0.0 20.2 20.7 Is Avg 3 6.0 1 9.0 4 7.2 14 11.7 TB I=1 15 15 15 5 LG TD 78t 19	LG TD 72 1 41t 3 28 0 26 0 22 0 0 0 0 0 72 4 101t 2 LG TD 92t 1 29 0 20 0 22 0 22 0 22 0 22 0 22 0 12 0 0 0 0 0 92t 1 55 0 LG TD 19 0 39 0 39 0 58t 1 20 LG Blk 14 65 0 11 66 0 11 66 0 11 68 0 11 68 0
Hicks, Dwight Lott, Ronnie Williamson, Carlton Wright, Eric McColl, Milt Reynolds, Jack Martin, Saladin Turner, Keena 49ERS OPPONENTS KICKOFF RETURNS Lawrence, Amos Ring, Bill Lott, Ronnie Wilson, Mike Jones, Arrington Hicks, Dwight Ramson, Eason Patton, Ricky Davis, Johnny 49ERS OPPONENTS PUNT RETURNS Solomon, Freddie Hicks, Dwight 49ERS OPPONENTS PUNTING Miller, Jim 49ERS OPPONENTS PASSING Montana, Joe Benjamin, Guy	9 7 4 3 1 1 1 1 27 13 No 17 10 7 4 3 1 1 1 45 67 No 29 19 48 57 No 93 93 93 84t Comp 88 311 26 15	Yds 239 117 44 26 22 0 0 0 448 297 Yds 437 217 111 67 43 22 12 0 0 909 1,389 FC Yd 4 17 10 34 8 66 Yds Avg 3,858 41.5 3,858 41.5 63.7 3,565 57.7 171	Avg 26.6 16.7 11.0 8.7 22.0 0.0 0.0 0.0 16.6 22.9 Avg 25.7 21.7 15.9 16.8 14.3 22.0 12.0 0.0 0.0 20.2 20.7 Is Avg 3 6.0 3 9.0 4 7.2 4 11.7 TB I-2 15 15 15 5 LG TD 78t 19 27 1	LG TD 72 1 41t 3 28 0 26 0 22 0 0 0 0 0 0 72 4 101t 2 LG TD 92t 1 29 0 20 0 22 0 22 0 12 0 0 0 0 0 52 1 155 0 LG TD 19 0 39 0 39 0 58t 1 120 LG Blk 14 65 0 17 66 0 17 66 0 17 66 0 17 66 0 17 66 0 17 66 0 17 66 0 17 66 0 17 66 0 17 66 0 17 66 0 17 68 0 17 66 0 17 66 0 17 66 0 17 66 0 17 66 0 18 88.4 1 74.4
Hicks, Dwight Lott, Ronnie Williamson, Carlton Wright, Eric McColl, Milt Reynolds, Jack Martin, Saladin Turner, Keena 49ERS OPPONENTS KICKOFF RETURNS Lawrence, Amos Ring, Bill Lott, Ronnie Wilson, Mike Jones, Arrington Hicks, Dwight Ramson, Eason Patton, Ricky Davis, Johnny 49ERS OPPONENTS PUNT RETURNS Solomon, Freddie Hicks, Dwight 49ERS OPPONENTS PUNTING Miller, Jim 49ERS OPPONENTS PASSING Montana, Joe Benjamin, Guy Easley, Walt	9 7 4 3 1 1 1 1 27 13 No 17 10 7 4 3 1 1 1 45 67 No 29 19 48 57 No 93 93 83 83 83 83 83 81 1 1 1 1 1 1 1 1 1 1	Yds 239 117 44 26 22 0 0 448 297 Yds 437 217 111 67 43 22 12 0 909 1,389 FC 4 17 10 8 6 17 4 3,858 41.5 3,858 41.5 3,433 41.4 Pct Yds 63.7 3,565 57.7 171 00.0 5	Avg 26.6 16.7 11.0 8.7 22.0 0.0 0.0 0.0 16.6 22.9 Avg 25.7 21.7 15.9 16.8 14.3 22.0 12.0 0.0 0.0 20.2 20.7 IS Avg 3 6.0 1 9.0 4 7.2 IS TB I=- 15 15 15 15 15 15 15 15 15 15 15 15 15	LG TD 72 1 41t 3 28 0 26 0 22 0 0 0 0 0 0 0 0 72 4 101t 2 LG TD 92t 1 29 0 20 0 22 0 22 0 12 0 0 0 0 0 92t 1 55 0 LG TD 19 0 39 0 39 0 39 0 39 0 14 65 0 11 66 0 Int QB 12 88.4 1 74.4 0 87.5
Hicks, Dwight Lott, Ronnie Williamson, Carlton Wright, Eric McColl, Milt Reynolds, Jack Martin, Saladin Turner, Keena 49ERS OPPONENTS KICKOFF RETURNS Lawrence, Amos Ring, Bill Lott, Ronnie Wilson, Mike Jones, Arrington Hicks, Dwight Ramson, Eason Patton, Ricky Davis, Johnny 49ERS OPPONENTS PUNT RETURNS Solomon, Freddie Hicks, Dwight 49ERS OPPONENTS PUNTING Miller, Jim 49ERS OPPONENTS PUNTING Miller, Jim 49ERS OPPONENTS PUNTING Miller, Jim 49ERS OPPONENTS PASSING Montana, Joe Benjamin, Guy Easley, Walt Solomon, Freddie	9 7 4 3 1 1 1 1 27 13 No 17 10 7 4 3 1 1 1 1 45 67 No 29 19 48 57 No 93 93 83 Att Comp 83 31 1 1 1 1 1 1 1 1 1 1 1 1 1 1 1 1 1	Yds 239 117 44 26 22 0 0 0 448 297 Yds 437 217 111 67 43 22 12 0 909 1,389 FC 6 17 4 17 10 34 8 66 Yds Avg 3,858 41.5 3,433 41.4 Pct Yds 3,858 41.5 57.7 171 00.0 5 00.0 25	Avg 26.6 16.7 11.0 8.7 22.0 0.0 0.0 0.0 16.6 22.9 Avg 25.7 21.7 15.9 16.8 14.3 22.0 12.0 0.0 0.0 20.2 20.7 Is Avg 11.7 TB I-1 15 15 15 15 15 15 15 15 15 15 15 15 15	LG TD 72 1 41t 3 28 0 26 0 22 0 0 0 0 0 0 72 4 101t 2 LG TD 92t 1 29 0 20 0 22 0 22 0 12 0 0 0 0 0 92t 1 55 0 LG TD 19 0 39 0 39 0 39 0 39 0 16 LG Blk 14 65 0 17 66 0 Int QB 12 88.4 1 74.4 0 87.5 0 118.8
Hicks, Dwight Lott, Ronnie Williamson, Carlton Wright, Eric McColl, Milt Reynolds, Jack Martin, Saladin Turner, Keena 49ERS OPPONENTS KICKOFF RETURNS Lawrence, Amos Ring, Bill Lott, Ronnie Wilson, Mike Jones, Arrington Hicks, Dwight Ramson, Eason Patton, Ricky Davis, Johnny 49ERS OPPONENTS PUNT RETURNS Solomon, Freddie Hicks, Dwight 49ERS OPPONENTS PUNTING Miller, Jim 49ERS OPPONENTS PUNTING Miller, Jim 49ERS OPPONENTS PUNTING Miller, Jim 49ERS OPPONENTS PASSING Montana, Joe Benjamin, Guy Easley, Walt Solomon, Freddie Clark, Dwight	9 7 4 3 1 1 1 1 27 13 No 17 10 7 4 3 1 1 1 1 45 67 No 93 93 93 83 83 84t Comp 88 311 26 15 1 1 1 1 1 1 1 0	Yds 239 117 44 26 22 0 0 0 448 297 Yds 437 217 111 67 43 22 12 0 0 909 1,389 FC Yds 4 17 10 34 4 17 10 34 8 7 4 17 10 34 8 7 4 17 10 34 8 7 8 7 8 8 7 8 8 9 9 9 9 1,389 9 9 1,389 9 1,389 9 1,389 9 1,389 10 34 17 10 34 17 10 34 17 10 34 17 10 34 17 10 34 17 10 34 17 10 34 17 10 34 17 10 34 17 10 34 17 10 34 17 10 34 17 10 34 17 10 34 17 10 34 17 10 34 17 10 34 17 10 34 17 10 34 17 10 34 17 10 34 17 10 34 17 10 34 17 10 34 17 10 34 17 10 34 17 10 34 17 10 34 17 10 34 17 10 34 17 10 34 17 10 34 17 10 34 17 10 34 17 10 34 17 10 34 17 10 34 17 10 34 17 10 34 17 10 34 17 10 34 17 10 34 17 10 34 17 10 34 17 10 34 17 10 34 17 10 34 17 10 34 17 10 34 17 10 34 17 10 34 17 10 34 17 10 34 17 10 34 17 10 34 17 10 34 17 10 34 17 10 34 17 10 34 17 10 34 17 10 34 17 10 34 17 10 34 17 10 34 17 10 34 17 10 34 17 10 34 17 10 34 17 10 34 17 10 34 17 10 34 17 10 34 17 10 34 17 10 34 17 10 34 17 10 34 17 10 34 17 10 34 17 10 34 17 10 34 17 10 34 17 10 34 17 10 34 17 10 34 17 10 34 17 10 34 17 10 34 17 10 34 17 10 34 17 10 34 17 10 34 17 10 34 17 10 34 17 10 34 17 10 34 17 10 34 17 10 34 17 10 34 17 10 34 17 10 34 17 10 34 17 10 34 17 10 34 17 10 34 17 10 34 17 10 34 17 10 34 17 10 34 17 10 34 17 10 34 17 10 34 17 10 34 17 10 34 17 10 34 17 10 34 17 10 34 17 10 34 17 10 34 17 10 34 17 10 34 17 10 34 17 10 34 17 10 34 17 10 34 17 10 34 17 10 34 17 10 34 17 10 34 17 10 34 17 10 34 17 10 34 17 10 34 17 10 34 17 10 34 17 10 34 17 10 34 17 10 34 17 10 34 17 10 34 17 10 34 17 10 34 10 34 10 34 10 34 10 34 10 34 10 34 10 34 10 34 10 34 10 34 10 34 10 34 10 34 10 34 10 34 10 34 10 34 10 34 10 34 10 34 10 34 10 34 10 34 10 34 10 34 10 34 10 34 10 34 10 34 10 34 10 34 10 34 10 34 10 34 10 34 10 34 10 34 10 34 10 34 10 34 10 34 10 34 10 34 10 34 10 34 10 34 10 34 10 34 10 34 10 34 10 34 10 34 10 34 10 34 10 34 10 34 10 34 10 34 10 34 10 34 10 34 10 34 10 34 10 34 10 34 10 34 10 34 10 34 10 34 10 34 10 34 10 34 10 34 10 34 10 34 10 34 10 34 10 34 10 34 10 34 10 34 10 34 10 34 10 34 10 34 10 34 10 34 10 34 10 34 10 34 10 34 10 34 10 34 10 34 10 34	Avg 26.6 16.7 11.0 8.7 22.0 0.0 0.0 0.0 16.6 22.9 Avg 25.7 21.7 15.9 16.8 14.3 22.0 12.0 0.0 0.0 20.2 20.7 IS S Avg 11.7 15.9 16.8 14.3 11.7 IS S TB IS S LG TD 78t 19 27 1 5 0 0 0 0 0 0 0 0 0 0 0 0 0 0 0 0 0 0	LG TD 72 1 41t 3 28 0 26 0 22 0 0 0 0 0 0 72 4 101t 29 0 20 0 22 0 22 0 22 0 22 0 22 0 12 0 0 0 0 0 92t 1 55 0 LG TD 19 0 39 0 39 0 39 0 58t 1 19 0 39 0 14 65 0 17 66 0 Int QB 12 88.4 1 74.4 0 87.5 0 118.8 0 39.6
Hicks, Dwight Lott, Ronnie Williamson, Carlton Wright, Eric McColl, Milt Reynolds, Jack Martin, Saladin Turner, Keena 49ERS OPPONENTS KICKOFF RETURNS Lawrence, Amos Ring, Bill Lott, Ronnie Wilson, Mike Jones, Arrington Hicks, Dwight Ramson, Eason Patton, Ricky Davis, Johnny 49ERS OPPONENTS PUNT RETURNS Solomon, Freddie Hicks, Dwight 49ERS OPPONENTS PUNTING Miller, Jim 49ERS OPPONENTS PUNTING Miller, Jim 49ERS OPPONENTS PUNTING Miller, Jim 49ERS OPPONENTS PUNTING Montana, Joe Benjamin, Guy Easley, Walt Solomon, Freddie Clark, Dwight 49ERS 5	9 7 4 3 1 1 1 27 13 No 17 10 7 4 3 1 1 1 45 67 No 29 19 48 57 No 93 93 83 83 11 1 1 1 1 1 1 1 1 1 1 1 1 1 1 1	Yds 239 117 44 26 22 0 0 0 448 297 Yds 437 217 111 67 43 22 12 0 909 1,389 FC 6 17 4 17 10 34 8 66 Yds Avg 3,858 41.5 3,433 41.4 Pct Yds 3,858 41.5 57.7 171 00.0 5 00.0 25	Avg 26.6 16.7 11.0 8.7 22.0 0.0 0.0 0.0 16.6 22.9 Avg 25.7 21.7 15.9 16.8 14.3 22.0 12.0 0.0 0.0 20.2 20.7 Is Avg 11.7 TB I-1 15 15 15 15 15 15 15 15 15 15 15 15 15	LG TD 72 1 41t 3 28 0 26 0 22 0 0 0 0 0 0 72 4 101t 2 LG TD 92t 1 29 0 20 0 22 0 22 0 12 0 0 0 0 0 92t 1 55 0 LG TD 19 0 39 0 39 0 39 0 39 0 16 LG Blk 14 65 0 17 66 0 Int QB 12 88.4 1 74.4 0 87.5 0 118.8

Lawrence, Amos Rookie Names in Italics





		<i>1982 (3-6)</i>	
		Bill Walsh, Coach	
L	17	Los Angeles Raiders (59,748), S-12	23
L	21	at Denver (73,899), S-19	24
W	31	at St. Louis (38,064), N-21	20
L	20	New Orleans (51,611), N-28	23
W	30	at Los Angeles Rams (58,574), THU/D-2	24
L	37	San Diego (51,988), SAT /D-11	41
L	7	Atlanta (53,234), SUN /D-19	17
W	26	at Kansas City (24,319), D-26	13
L	20	Los Angeles Rams (54,256), J-2	21
	209		206

TEAM STATISTICS	49ers	Орр
TOTAL FIRST DOWNS	183	170
By Rushing	49	71
By Passing	121	88
By Penalties	13	11
TOTAL YARDS GAINED	3,242	3,035
By Rushing	740	1,199
By Passing	2,502	1,836
TOTAL PLAYS FROM SCRIMMAGE	587	596
Rushes	219	303
Average Gain Per Rush	3.4	4.0
NET YARDS PASSING	2,502	1,836
Passes Attempted	348	278
Passes Completed	215	158
Percent Completed	61.8	56.8
Had Intercepted	11	9
Times Sacked	20	15
Lost Attempting to Pass	166	113
PUNTS	45	50
Total Yardage of Punts	1,676	2,134
Average Length	37.2	42.7
KICKOFF RETURNS	36	40
Total Yards Returned	742	847
Average Length of Return	20.6	21.4
PENALTIES	45	58
Yards Penalized	451	542
FUMBLES	17	14
Own Fumbles Recovered	7	4
Opponents' Fumbles Recovered	10	10
FIELD GOALS	12	13
Field Goals Attempted	17	19
TOTAL POINTS SCORED	209	206
Touchdowns Scored	25	24
Touchdowns Rushing	6	9
Touchdowns Passing	17	14
Touchdown Returns	2	1
Extra Points	23	23
Safeties	0	0
AVG. TIME OF POSSESSION	28:31	31:29

SCORING	TDs	Ru	Pa	Int	Fu	KO	Pu	PAT	FG	S	Pts
Wersching, Ray	0	0	0	0	0	0	0	23/25	12/17	0	59
Moore, Jeff	8	4	4	0	0	0	0	0/0	0/0	0	48
Clark, Dwight	5	0	5	0	0	0	0	0/0	0/0	0	30
Solomon, Freddie	3	0	3	0	0	0	0	0/0	0/0	0	18
Francis, Russ	2	0	2	0	0	0	0	0/0	0/0	0	12
Cooper, Earl	1	0	1	0	0	0	0	0/0	0/0	0	6
Lott, Ronnie	1	0	0	1	0	0	0	0/0	0/0	0	6
McLemore, Dana	1	0	0	0	0	0	1	0/0	0/0	0	6
Montana, Joe	1	1	0	0	0	0	0	0/0	0/0	0	6
Nehemiah, Renaldo	1	0	1	0	0	0	0	0/0	0/0	0	6
Ring, Bill	1	1	0	0	0	0	0	0/0	0/0	0	6
Wilson, Mike	1	0	1	0	0	0	0	0/0	0/0	0	6
49ERS	25	6	17	1	0	0	1	23/25	12/17	0	209
OPPONENTS	24	9	14	0	0	0	1	23/24	13/19	0	206

RUSHING	Att	Yds	Avg	LG	TD
Moore, Jeff	85	281	3.3	19	4
Ring, Bill	48	183	3.8	11	1
Montana, Joe	30	118	3.9	21	1
Cooper, Earl	24	77	3.2	9	0
Williams, Vince	20	68	3.4	12	0
,	20 5	11	2.2	5	0
Easley, Walt	5	7	1.4	4	0
Lawrence, Amos		-			
Nehemiah, Renaldo	1	-1	-1.0	-1	0
Solomon, Freddie	1	-4 740	-4.0	-4 21	0
49ERS	219	740	3.4	21 54	6 9
OPPONENTS	303	1,199	4.0	54	9
DECEMBE	N.	Yds	A		TD
RECEIVING	No		Avg	LG	TD
Clark, Dwight	60	913	15.2	51	5
Moore, Jeff	37	405	11.0	55	4
Francis, Russ	23	278	12.1	26	2
Young, Charle	22	189	8.6	30	0
Solomon, Freddie	19	323	17.0	46t	3
Cooper, Earl	19	153	8.1	20	1
Ring, Bill	13	94	7.2	15	0
Nehemiah, Renaldo	8	161	20.1	55	1
Wilson, Mike	6	80	13.3	27	1
Williams, Vince	4	33	8.3	13	0
Ramson, Eason	2	27	13.5	21	0
Lawrence, Amos	2	12	6.0	6	0
49ERS	215	2,668	12.4	55	17
OPPONENTS	158	1,949	12.3	46	14
		-,			
INTERCEPTIONS	No	Yds	Avg	LG	TD
Hicks, Dwight	3	5	1.7	3	0
Lott, Ronnie	2	95	47.5	83t	1
Wright, Eric	1	31	31.0	31	0
Horn, Bob	1	19	19.0	19	0
	1	0	0.0	0	0
Reynolds, Jack	1				
Harper, Willie		0 150	0.0	0	0 1
49ERS	9	150	16.7	83t	0
OPPONENTS	11	130	11.8	32	U
KICKOFF RETURNS	No	Yds	Avg	LG	TD
	16	353	22.1	45	0
McLemore, Dana	9	190			0
Lawrence, Amos	6	145	21.1	30	
Ring, Bill				44	
Domoon Foson	-		24.2	41	0
Ramson,Eason	2	20	10.0	13	0
Ferrari, Ron	2	20 19	10.0 9.5	13 11	0 0
Ferrari, Ron Moore, Jeff	2 2 1	20 19 15	10.0 9.5 15.0	13 11 15	0 0 0
Ferrari, Ron Moore, Jeff 49ERS	2 2 1 36	20 19 15 742	10.0 9.5 15.0 20.6	13 11 15 45	0 0 0 0
Ferrari, Ron Moore, Jeff	2 2 1	20 19 15	10.0 9.5 15.0	13 11 15	0 0 0
Ferrari, Ron Moore, Jeff 49ERS OPPONENTS	2 2 1 36 40	20 19 15 742 857	10.0 9.5 15.0 20.6 21.4	13 11 15 45 55	0 0 0 0
Ferrari, Ron Moore, Jeff 49ERS OPPONENTS PUNT RETURNS	2 2 1 36 40	20 19 15 742 857	10.0 9.5 15.0 20.6 21.4	13 11 15 45 55	0 0 0 0 0
Ferrari, Ron Moore, Jeff 49ERS OPPONENTS PUNT RETURNS McLemore, Dana	2 2 1 36 40 No 7	20 19 15 742 857 FC 0	10.0 9.5 15.0 20.6 21.4 Yds Avg 156 22.3	13 11 15 45 55 LG 93t	0 0 0 0 0 TD
Ferrari, Ron Moore, Jeff 49ERS OPPONENTS PUNT RETURNS McLemore, Dana Solomon, Freddie	2 2 1 36 40 No 7 13	20 19 15 742 857 FC 0	10.0 9.5 15.0 20.6 21.4 Yds Avg 156 22.3 122 9.4	13 11 15 45 55 LG 93t 27	0 0 0 0 0 TD 1
Ferrari, Ron Moore, Jeff 49ERS OPPONENTS PUNT RETURNS McLemore, Dana Solomon, Freddie Hicks, Dwight	2 2 1 36 40 No 7 13 10	20 19 15 742 857 FC 0 1	10.0 9.5 15.0 20.6 21.4 Yds Avg 156 22.3 122 9.4 54 5.4	13 11 15 45 55 LG 93t 27 13	0 0 0 0 0 TD 1 0
Ferrari, Ron Moore, Jeff 49ERS OPPONENTS PUNT RETURNS McLemore, Dana Solomon, Freddie	2 2 1 36 40 No 7 13	20 19 15 742 857 FC 0	10.0 9.5 15.0 20.6 21.4 Yds Avg 156 22.3 122 9.4	13 11 15 45 55 LG 93t 27 13	0 0 0 0 0 TD 1
Ferrari, Ron Moore, Jeff 49ERS OPPONENTS PUNT RETURNS McLemore, Dana Solomon, Freddie Hicks, Dwight	2 2 1 36 40 No 7 13 10	20 19 15 742 857 FC 0 1 1	10.0 9.5 15.0 20.6 21.4 Yds Avg 156 22.3 122 9.4 54 5.4	13 11 15 45 55 LG 93t 27 13 0	0 0 0 0 0 TD 1 0
Ferrari, Ron Moore, Jeff 49ERS OPPONENTS PUNT RETURNS McLemore, Dana Solomon, Freddie Hicks, Dwight Ring, Bill	2 2 1 36 40 No 7 13 10 0	20 19 15 742 857 FC 0 1 1 1	10.0 9.5 15.0 20.6 21.4 Yds Avg 156 22.3 122 9.4 54 5.4 0 0.0	13 11 15 45 55 LG 93t 27 13 0 93t	0 0 0 0 0 TD 1 0 0
Ferrari, Ron Moore, Jeff 49ERS OPPONENTS PUNT RETURNS McLemore, Dana Solomon, Freddie Hicks, Dwight Ring, Bill 49ERS	2 2 1 36 40 No 7 13 10 0	20 19 15 742 857 FC 0 1 1 1	10.0 9.5 15.0 20.6 21.4 Yds Avg 156 22.3 122 9.4 54 5.4 0 0.0 332 11.1	13 11 15 45 55 LG 93t 27 13 0 93t	0 0 0 0 0 TD 1 0 0
Ferrari, Ron Moore, Jeff 49ERS OPPONENTS PUNT RETURNS McLemore, Dana Solomon, Freddie Hicks, Dwight Ring, Bill 49ERS	2 2 1 36 40 No 7 13 10 0	20 19 15 742 857 FC 0 1 1 1 3	10.0 9.5 15.0 20.6 21.4 Yds Avg 156 22.3 122 9.4 54 5.4 0 0.0 332 11.1 224 11.2	13 11 15 45 55 LG 93t 27 13 0 93t	0 0 0 0 0 TD 1 0 0
Ferrari, Ron Moore, Jeff 49ERS OPPONENTS PUNT RETURNS McLemore, Dana Solomon, Freddie Hicks, Dwight Ring, Bill 49ERS OPPONENTS	2 2 1 36 40 No 7 13 10 0 30 20	20 19 15 742 857 FC 0 1 1 1 3 4	10.0 9.5 15.0 20.6 21.4 Yds Avg 156 22.3 152 9.4 54 5.4 0 0.0 332 11.1.2 vg TB I-	13 11 15 45 55 LG 93t 27 13 0 93t 27 47	0 0 0 0 0 1 1
Ferrari, Ron Moore, Jeff 49ERS OPPONENTS PUNT RETURNS McLemore, Dana Solomon, Freddie Hicks, Dwight Ring, Bill 49ERS OPPONENTS PUNTING	2 2 1 36 40 No 7 13 10 0 30 20	20 19 15 742 857 FC 0 1 1 1 3 4 Yds A 1,676 38	10.0 9.5 15.0 20.6 21.4 Yds Avg 156 22.3 122 9.4 54 5.4 0 0.0 332 11.1 224 11.2 vg TB I— 3.1 3	13 11 15 45 55 LG 3 93t 2 27 1 3 0 93t 2 67t	0 0 0 0 0 1 1 Blk
Ferrari, Ron Moore, Jeff 49ERS OPPONENTS PUNT RETURNS McLemore, Dana Solomon, Freddie Hicks, Dwight Ring, Bill 49ERS OPPONENTS PUNTING Miller, Jim	2 2 1 36 40 No 7 13 10 0 30 20	20 19 15 742 857 FC 0 1 1 1 3 4 Yds A 1,676 38 1,676 38	10.0 9.5 15.0 20.6 21.4 Yds Avg 156 22.3 122 9.4 54 5.4 0 0.0 332 11.1 224 11.2 vg TB I— 3.1 3 3.1 3	13 11 15 45 55 LG 8 93t 27 1 13 0 0 93t 2 27 67t	0 0 0 0 0 1 1 1 Blk
Ferrari, Ron Moore, Jeff 49ERS OPPONENTS PUNT RETURNS McLemore, Dana Solomon, Freddie Hicks, Dwight Ring, Bill 49ERS OPPONENTS PUNTING Miller, Jim 49ERS	2 2 1 36 40 No 7 13 10 0 30 20 No 44	20 19 15 742 857 FC 0 1 1 1 3 4 Yds A 1,676 38 1,676 38	10.0 9.5 15.0 20.6 21.4 Yds Avg 156 22.3 122 9.4 54 5.4 0 0.0 332 11.1 224 11.2 vg TB I— 3.1 3 3.1 3	13 11 15 45 55 1 LG 8 93t 27 4 13 0 93t 2 67t 20 LG 11 80	0 0 0 0 0 1 1 1 Blk 1
Ferrari, Ron Moore, Jeff 49ERS OPPONENTS PUNT RETURNS McLemore, Dana Solomon, Freddie Hicks, Dwight Ring, Bill 49ERS OPPONENTS PUNTING Miller, Jim 49ERS OPPONENTS	2 2 1 36 40 No 7 13 10 0 30 20 No 44	20 19 15 742 857 FC 0 1 1 1 3 4 Yds A 1,676 38 1,676 38	10.0 9.5 15.0 20.6 21.4 Yds Avg 156 22.3 122 9.4 54 5.4 0 0.0 332 11.1 224 11.2 vg TB I— 3.1 3 3.1 3 2.7 5	13 11 15 45 55 1 LG 8 93t 27 1 13 0 93t 2 67t 20 LG 11 80 10 58	0 0 0 0 0 1 1 1 Blk 1
Ferrari, Ron Moore, Jeff 49ERS OPPONENTS PUNT RETURNS McLemore, Dana Solomon, Freddie Hicks, Dwight Ring, Bill 49ERS OPPONENTS PUNTING Miller, Jim 49ERS OPPONENTS	2 2 1 36 40 No 7 13 10 0 30 20 No 44 44 50	20 19 15 742 857 FC 0 1 1 3 4 Yds A 1,676 38 2,134 42	10.0 9.5 15.0 20.6 21.4 Yds Avg 156 22.3 122 9.4 54 5.4 0 0.0 332 11.1 224 11.2 vg TB I— 3.1 3 3.1 3 2.7 5	13 11 15 45 55 LG 93t 27 13 0 0 93t 27 67t 20 LG 11 80 11 80 10 58	0 0 0 0 0 1 1 1 8lk 1 1
Ferrari, Ron Moore, Jeff 49ERS OPPONENTS PUNT RETURNS McLemore, Dana Solomon, Freddie Hicks, Dwight Ring, Bill 49ERS OPPONENTS PUNTING Miller, Jim 49ERS OPPONENTS PASSING Att	2 2 1 36 40 No 7 13 10 0 30 20 No 44 44 50	20 19 15 742 857 FC 0 1 1 3 4 Yds A 1,676 38 2,134 42	10.0 9.5 15.0 20.6 21.4 Yds Avg 156 22.3 122 9.4 54 0 0.0 332 11.1 224 11.2 vg TB I— 3.1 3.1 3.1 3.7 5 s LG TD 3 55 17	13 11 15 45 55 LG 93t 27 13 0 93t 27 67t 20 LG 11 80 11 80 11 80 10 58	0 0 0 0 0 1 1 1 8lk 1 1 0
Ferrari, Ron Moore, Jeff 49ERS OPPONENTS PUNT RETURNS McLemore, Dana Solomon, Freddie Hicks, Dwight Ring, Bill 49ERS OPPONENTS PUNTING Miller, Jim 49ERS OPPONENTS PASSING Montana, Joe 346	2 2 1 36 40 No 7 13 10 0 30 20 No 44 44 50	20 19 15 742 857 FC 0 1 1 1 3 4 Yds A 1,676 38 2,134 42 Pct Yd:	10.0 9.5 15.0 20.6 21.4 Yds Avg 156 22.3 122 9.4 54 0 0.0 332 11.1 224 11.2 vg TB I= 3.1 3 2.7 5 s LG TD 3 55 17 5 45 0	13 11 15 45 55 LG 93t 27 13 0 0 93t 26 67t 20 LG 11 80 11 80 11 80 11 80 11 80	0 0 0 0 0 1 1 1 8lk 1 1 0
Ferrari, Ron Moore, Jeff 49ERS OPPONENTS PUNT RETURNS McLemore, Dana Solomon, Freddie Hicks, Dwight Ring, Bill 49ERS OPPONENTS PUNTING Miller, Jim 49ERS OPPONENTS PASSING Montana, Joe Francis, Russ 1	2 2 1 36 40 No 7 13 10 0 30 20 No 44 44 50 Comp 213 (20 19 15 742 857 FC 0 1 1 1 3 4 Yds A 1,676 38 1,676 38 2,134 42 Pct Yd: 61.6 2,61: 50.0 48	10.0 9.5 15.0 20.6 21.4 Yds Avg 156 22.3 122 9.4 54 0 0.0 332 11.1 224 11.2 vg TB I— 3.1 3 3.1 3 2.7 5 s LG TD 3 55 17 5 45 0 0 10 0	13 11 15 45 55 LG 93t 13 0 93t 11 80 11 80 11 80 11 0 11 0 1	0 0 0 0 0 1 1 1 8ik 1 1 0 0 0 88.0 18.8
Ferrari, Ron Moore, Jeff 49ERS OPPONENTS PUNT RETURNS McLemore, Dana Solomon, Freddie Hicks, Dwight Ring, Bill 49ERS OPPONENTS PUNTING Miller, Jim 49ERS OPPONENTS PASSING Montana, Joe Francis, Russ Benjamin, Guy 1	2 2 1 36 40 No 7 13 10 0 30 20 No 44 44 45 50 Comp 213 (20 19 15 742 857 FC 0 1 1 1 3 4 Yds A 1,676 38 1,676 38 2,134 42 Pct Yd: 61.6 2,61: 50.0 48	10.0 9.5 15.0 20.6 21.4 Yds Avg 156 22.3 11.1 224 5.4 0 0.0 332 11.1 224 11.2 vg TB I— 3.1 3 3.1 3 2.7 5 s LG TD 3 55 17 5 45 0 0 10 0 8 55 17	13 11 15 45 55 LG 93t 27 13 0 0 93t 2 67t 20 LG 11 80 11 80 11 80 11 80 11 80 11 80 11 80 11 80 11 81 11 0 1	0 0 0 0 0 1 1 1 8lk 1 1 0 0 0 0 88.0 18.8 08.3
Ferrari, Ron Moore, Jeff 49ERS OPPONENTS PUNT RETURNS McLemore, Dana Solomon, Freddie Hicks, Dwight Ring, Bill 49ERS OPPONENTS PUNTING Miller, Jim 49ERS OPPONENTS PASSING Montana, Joe Francis, Russ Benjamin, Guy 49ERS 348	2 2 1 36 40 No 7 13 10 0 30 20 No 44 44 45 50 Comp 213 (20 19 15 742 857 FC 0 1 1 1 3 4 Yds A 1,676 38 1,676 38 2,134 42 Pct Yd 51.6 2,61: 50.0 4: 50.0 10	10.0 9.5 15.0 20.6 21.4 Yds Avg 156 22.3 11.1 224 5.4 0 0.0 332 11.1 224 11.2 vg TB I— 3.1 3 3.1 3 2.7 5 s LG TD 3 55 17 5 45 0 0 10 0 8 55 17	13 11 15 45 55 LG 93t 27 13 0 0 93t 2 67t 20 LG 11 80 11 80 11 80 11 80 11 80 11 80 11 80 11 80 11 81 11 0 1	0 0 0 0 0 1 1 1 8lk 1 1 0 0 0 0 88.0 18.8 08.3



			1000 (40 C (41 7)	
			1983 (10-6/11-7)	
			NFC West Champions	
			Bill Walsh, Coach	
	L	17	Philadelphia (55,775), SAT/S-3	22
	W	48	at Minnesota (58,167), THU /S-8	17
	W	42	at St. Louis (38,130), S-18	27
	W	24	Atlanta (57,814), S-25	20
	W	33	at New England (54,293), 0-2	13
	L	7	Los Angeles Rams (59,119), 0-9	10
	W	32	at New Orleans (68,134), 0-16	13
	W	45	at Los Angeles Rams (66,070), 0-23	35
	L	13	New York Jets (54,796), 0-30	27
	L	17	Miami (57,832), N-6	20
	W	27	New Orleans (40,022), N-13	0
	L	24	at Atlanta (32,782), N-20	28
	L	3	at Chicago (40,483), N-27	13
	W	35	Tampa Bay (49,773), D-4	21
	W	23	at Buffalo (38,039), D-11	10
	W	42	Dallas (59,957), MON /D-19	17
		432		293
			NFC PLAYOFF - DEC. 31	
			(at San Francisco – Candlestick Park)	
	W	24	Detroit (58,386)- SAT	23
			NFC CHAMPIONSHIP - JAN. 8	
			(at Washington, DC – RFK Stadium)	
	L	21	Washington (55,363)	24
L				

TEAM STATISTICS							4	49ers			Opp
TOTAL FIRST DOW By Rushin								344 129			302 98
By Passing	0							199			181
By Penalti								16			23
TOTAL YARDS GAI								6,054		5	,189
By Rushin								2,257			,936
By Passing								3,797			,253
TOTAL PLAYS FRO		MM	AGF					1,072			,032
Rushes								511		•	449
Average G	ain Per	Rus	sh					4.4			4.3
NET YARDS PASSII							;	3,797		3	,253
Passes Att		1						528			526
Passes Co								339			322
Percent Co	omplete	d						64.2			61.2
Had Interc	epted							12			24
Times Sac	ked							33			57
Lost Atten	pting t	o Pa	ISS					224			448
PUNTS								65			73
Total Yarda	age of F	unt	S					2,552		2	,993
Average L								39.3			41.0
KICKOFF RETURNS								52			78
Total Yards								958			,675
Average L	ength o	f Re	eturn					18.4			21.5
PENALTIES								89			91
Yards Pena	alized							695			793
FUMBLES								27			39
Own Fumb								8			21
Opponents	s' Fumb	iles	Kec	overe	α			18			19
FIELD GOALS	. Attom	nto	4					25 30			17 27
Field Goals		pte	J								
TOTAL POINTS SC Touchdow								432 51			293 35
Touchdow								อา 17			35 10
Touchdow								27			23
Touchdow								7			23
Extra Poin		113						51			32
Safeties	ıo							0			0
AVG. TIME OF POS	SESSI0	N					:	30:12		2	9:48
SCORING	TDs	Ru	Pa	Int	Fu	КО	Pu	PAT	FG	S	Pts
Wersching, Ray	0	0	0	0	0	0	0	51/51	25/30	0	126

SCURING	IDS	KU	ra	Inτ	Fu	KU	PU	PAI	FG	5	Pts
Wersching, Ray	0	0	0	0	0	0	0	51/51	25/30	0	126
Craig, Roger	12	8	4	0	0	0	0	0/0	0/0	0	72
Clark, Dwight	8	0	8	0	0	0	0	0/0	0/0	0	48
Tyler, Wendell	6	4	2	0	0	0	0	0/0	0/0	0	36
Francis, Russ	4	0	4	0	0	0	0	0/0	0/0	0	24
Solomon, Freddie	4	0	4	0	0	0	0	0/0	0/0	0	24
Cooper, Earl	3	0	3	0	0	0	0	0/0	0/0	0	18

(continued)									
SCORING	TD:	s Ru Pa		Fu I	KO	Pu F	PAT	FG :	S Pts
Hicks, Dwight		200) 2	0	0	0 (0/0	0/0	0 12
Montana, Joe		2 2 (0 (0	0	0 (0/0	0/0	0 12
Ring, Bill		2 2 (0	0		0/0		0 12
Wright, Eric	-	200	_	0	0		0/0		0 12
Board, Dwaine		100	-	1	0		0/0		0 6
Collier, Tim		100		0	0		0/0		0 6
McLemore, Dana		100	-	0	0		0/0		0 6
Moore, Jeff		11(-	0	0		0/0		0 6
Nehemiah, Renaldo		1 0 1	_	0	0		0/0		0 6
Ramson, Eason		1 0 1	-	0	0		0/0		0 6
49ERS	5			1	0			25/30	
OPPONENTS	3	5 10 23	3 1	1	0	1 32	2/33	17/27	0 293
RUSHING		Att		Yds		Avg		LG	TD
Tyler, Wendell		176		856		4.9		39	4
Craig, Roger		176		725		4.1		71	8
Montana, Joe		61		284		4.7		18	2
Ring, Bill		64		254		4.0		25	2
Moore, Jeff		15		43		2.9		14	1
Orosz, Tom		2		39		19.5		23	0
Monroe, Carl		10		23		2.3		5	0
Clark, Dwight		3		18		6.0		9	0
Cavanaugh, Matt		1		8		8.0		8	0
Ramson, Eason		1		3		3.0		3	0
Solomon, Freddie		1		3		3.0		3	0
Benjamin, Guy		1		1		1.0		1	0
49ERS		511		,257		4.4		71	17
OPPONENTS		449	1	,936		4.3		49	10
RECEIVING		No		Yds		Avg		LG	TD
Clark, Dwight		70		840		12.0		46t	8
Craig, Roger		48		427		8.9		23	4
Tyler, Wendell		34		285		8.4		26	2
Francis, Russ		33		357		10.8		25	4
Solomon, Freddie		31		662		21.4		77t	4
Wilson, Mike		30		433		14.4		49	0
Ring, Bill		23		182		7.9		24	0
Moore, Jeff		19		206		10.8		34	0
Nehemiah, Renaldo)	17		236		13.9		27	1
Ramson, Eason		17		125		7.4		16	1
Cooper, Earl		15		207		13.8		73t	3
Monroe, Carl		2		61		30.5		50	0
49ERS		339		,021		11.9	1	77t	27
OPPONENTS		322	3	,701		11.5		76t	23
INTERCEPTIONS		No		Yds		Avg		LG	TD
Wright, Eric		7		164		23.4		60t	2
Williamson, Carlton	ı	4		51		12.8		26	0
Lott, Ronnie		4		22		5.5		22	0
Collier, Tim		3		32		10.7		32t	1
Hicks, Dwight		2		102		51.0		62t	2
Leopold, Bobby		2		13		6.5		9	0
Harper, Willie		1		37		37.0		37	0
Pillers, Lawrence		1		16		16.0		16	0
49ERS		24		437		18.2		62t	5
OPPONENTS		12		168		14.0	1	43t	1
KICKOFF RETURNS	S	No		Yds		Avg		LG	TD
McLemore, Dana		30		576		19.2		39	0
Monroe, Carl		8		152		19.0		32	0
Moore, Jeff		7		117		16.7		46	0
Ring, Bill		4		68		17.0		18	0
Cooper, Earl		3		45		15.0		20	0
49ERS		52		958		18.4		46	Ō
OPPONENTS		78	1	,675		21.5		50	Ō
PUNT RETURNS		No		C	Yd		Avg		
		31		6	33		10.7		
McLemore, Dana		51 5		3		4	6.8		
Solomon, Freddie 49ERS		36		ა 9	ა 36		0.0 10.1	561	
		38		9 7			7.3		
OPPONENTS				-	27				
PUNTING		No	Yd		Avg		I-2		
Orosz, Tom		65	2,55		39.3			16 61	
49ERS		65	2,55		38.7			17 61	
OPPONENTS		73	2,99	3 4	10.5		1	15 60	1
PASSING	Att (Comp	Pct	Yo	ds	LG	TD	Int	QB
,	15	332	64.5	3,91		77t	26	12	94.5
Benjamin, Guy	12	7	58.3	11	11	73t	1	0	117.0
Clark, Dwight	1	0	0.0		0	0	0	0	39.6
49ERS 5	28	339	64.2	4,02	21	77t	27	12	94.9
OPPONENTS 5	26	322	61.2	3,70)1	76t	23	24	78.0



		1984 (15-1/18-1)	
	N	FC West Champions – World Champions	
		Bill Walsh, Coach	
W	30		27
w	37	Washington (59,707), MON /S–10	31
w	30	New Orleans (57,611), S–16	20
w	21	at Philadelphia (62,771), S–23	9
w	14		5
w	31	at New York Giants (76,112), MON /0–8	10
i	17	Pittsburgh (59,110), 0–14	20
w	34	at Houston (39,900), 0–21	21
W	33	at Los Angeles Rams (65,481), 0–28	0
W	23	Cincinnati (58,234), N–4	17
W	41	at Cleveland (60,092), N–11	7
W	24	Tampa Bay (57,704), N-18	17
W	35	at New Orleans (65,177), N-25	3
W	35	at Atlanta (29,644), D-2	17
W	51	Minnesota (56,670), SAT /D-8	7
W	19	Los Angeles Rams (59,743), FRI/D-14	16
	475		227
		NFC PLAYOFF - DEC. 29	
		(at San Francisco – Candlestick Park)	
W	21	New York Giants (60,303)-SAT	10
		NFC CHAMPIONSHIP - JAN. 6	
		(at San Francisco – Candlestick Park)	
W	23	Chicago (61,040)	0
		SUPER BOWL XIX - JAN. 20	
		(at Palo Alto, California – Stanford Stadium)	
W	38	Miami (84,059)	16

TEAM STATISTICS								49ers			Орр
TOTAL FIRST DOW	NS							356			302
By Rushing	J							138			101
By Passing								204			173
By Penaltie								14			28
TOTAL YARDS GAIN	IED							6,366		5	,176
By Rushing	J							2,465			,795
By Passing								3,901		3	,381
TOTAL PLAYS FROM	vi scri	MM	AGE					1,057		1	,029
Rushes								534			432
Average G		Rus	sh					4.6			4.2
NET YARDS PASSIN								3,901		3	,381
Passes Atte								496			546
Passes Cor								312			298
Percent Co		ed						62.9			54.6
Had Interce								10			25
Times Sac		_						27			51
Lost Attem	pting t	o Pa	ISS					178			363
PUNTS								61		_	80
Total Yarda		unt	S					2,536			,239
Average Le								41.6			40.5
KICKOFF RETURNS								47		_	78
Total Yards								1,039			,499
Average Le	engtn d	IT KE	eturn					22.1			19.2
PENALTIES								100			91
Yards Pena	llized							884			723
FUMBLES	I D.							26			28
Own Fumb								14			15
Opponents	Fullik	nes	Reco	overe	ea			13			12
FIELD GOALS	Attom	nto	4					25 35			19 25
Field Goals		ptet	J					475			227
Touchdow		rod						473 57			24
Touchdow								21			10
Touchdow								32			14
Touchdow		J						4			0
Extra Point		110						56			19
Safeties	J							1			1
AVG. TIME OF POSS	SESSIO	N						30:26		2	9:34
SCORING	TDs		Pa	Int	Fu	KO		PAT	FG		Pts
Wersching, Ray	0	0	0	0	0	0	0		25/35	_	131
Solomon, Freddie	11	1	10	0	0	0	0	0/0	0/0	0	66
Craig, Roger	10	7	3	0	0	0	0	0/0	0/0	0	60
Tyler, Wendell	9	7	2	0	0	0	0	0/0	0/0	0	54
Clark, Dwight	6	0	6	0	0	0	0	0/0	0/0	0	36
Cooper, Earl	4	0	4	0	0	0	0	0/0	0/0	0	24
Ring, Bill	3	3	0	0	0	0	0	0/0	0/0	0	18
Francis, Russ	2	0	2	0	0	0	0	0/0	0/0	0	12
McLemore, Dana	2	0	0	1	0	0	0	0/0	0/0	0	12
ivicectitote, dalla		U	U	- 1	U	U	U	U/U	U/U	U	14

(continued)											
SCORING	TDs	Ru	Pa	Int	Fu	ко	Pii	PAT	FG	S	Pts
+Montana, Joe	2		0	0	0	0	0	0/1	0/0		12
Nehemiah, Renaldo			2	0	0	0	0	0/0	0/0		12
Johnson, Gary	1	0	0	0	1	0	0	0/0	0/0		8
Frank, John	1	0	1	0	0	0	0	0/0	0/0	0	6
Harmon, Derrick	1	1	0	0	0	0	0	0/0	0/0	0	6
Monroe, Carl	1	0	1	0	0	0	0	0/0	0/0	0	6
Shell, Todd	1	0	0	1	0	0	0	0/0	0/0	0	6
Wilson, Mike	1	0	1	0	0	0	0	0/0	0/0		6
49ERS	57		32	2	1	0	1		25/3		475
OPPONENTS	24		14	0	0	0	0	24/24	19/2	5 1	227
+ incomplete pass	on PA				v.i.					_	
RUSHING			tt		Yds			vg	L		TD
Tyler, Wendell		24		,	262			5.1	4	-	7
Craig, Roger		15	15 19		649			1.2 1.9	2		7
Harmon, Derrick		-	18 18		192			1.3	19	-	1
Ring, Bill Montana, Joe		_	19		162 118			1.3 3.0	1	-	3 2
Solomon, Freddie		3	6		72			2.0	4		1
Cooper, Earl			3		13			1.3		7	0
Monroe, Carl			3		13			1.3		7	0
Runager, Max			1		-5			5.0	-:		0
Cavanaugh, Matt			4		-11			2.8	_		0
49ERS		53	-		465			1.6	4		21
OPPONENTS		43	2		795			1.2	2	5	10
RECEIVING		N	0		Yds			va	L		TD
Craig, Roger			1		675			9.5	64		3
Clark, Dwight		5	2		880		16	6.9	80)t	6
Cooper, Earl		4	1		459		11	1.2	2	6	4
Solomon, Freddie		4	-0		737		18	3.4	64	lt	10
Tyler, Wendell		2	8		230		8	3.2	26	it .	2
Francis, Russ		2	23		285		12	2.4	3	2	2
Nehemiah, Renaldo		1	8		357		19	9.8	59)t	2
Wilson, Mike			7		245			1.4	4	-	1
Monroe, Carl		1	1		139			2.6	4	-	1
Frank, John			7		60			3.6	2		1
Ring, Bill			3		10			3.3	1:		0
Harmon, Derrick			1		2			2.0		2	0
49ERS		31			079			3.1	80		32
OPPONENTS		29			744			2.6	6		14
INTERCEPTIONS		N	l o 4		Yds			vg	L		TD
Turner, Keena Lott. Ronnie			4		51 26			2.8 6.5	2 1		0
Shell, Todd			3		81			7.0	53		1
Hicks, Dwight			3		42			1.0	2		0
McLemore, Dana			2		54			7.0	54		1
Williamson, Carlton			2		42			1.0	2		0
Fahnhorst, Jim			2		9			1.5		9	0
Wright, Eric			2		0			0.0		0	0
Fuller, Jeff			1		38			3.0	3		0
Bunz, Dan			1		2			2.0		2	0
Clark, Mario			1		0			0.0		0	0
49ERS		2	5		345			3.8	54	lt	2
OPPONENTS		1	0		155		15	5.5	4:	3	0
KICKOFF RETURNS	;	N	o		Yds		Α	vg	L	G	TD
Monroe, Carl		2	7		561		20	8.0	4	4	0
Harmon, Derrick		1	3		357		27	7.5	5	1	0
McLemore, Dana			3		80			6.7	5		0
Ring, Bill			1		27			7.0	2		0
Wilson, Mike			1		14			1.0	1		0
Cooper, Earl			1		0			0.0		0	0
McIntyre, Guy			1		0			0.0		0	0
49ERS OPPONENTS			7 8		039 499			2.1 9.2	5 ⁻		0
PUNT RETURNS			o No	۱, F		Yo		o.z Avg		o LG	TD
McLemore, Dana			45	1		52		11.6	•	79t	1
49ERS			45 45	1		52		11.0		79t	1
OPPONENTS			30		4	19		6.3		25	Ö
PUNTING			No	Yd	-	Avg				LG	Blk
Runager, Max			56	2,34		41.8		12		59	1
Orosz, Tom			5	19		39.0		0	1	55	0
49ERS			61	2,530		40.9		12		59	1
OPPONENTS			80	3,239		40.5		4		58	1
PASSING	Att	Com	ıp	Pct		Yds	L	G TI) In	t	QB
Montana, Joe	432	27		64.6		630	80				02.9
Cavanaugh, Matt	61	3	33	54.1		449	5		4 (99.7
Harmon, Derrick	2		0	0.0		0			0 (39.6
Clark, Dwight	1	_	0	0.0	_	0			0 (39.6
	496 = 46	31		62.9	,	079	80				01.9
OPPONENTS !	546	29	70	54.6	3,	744	0	1 14	4 25	,	65.6



		1985 (10-6/10-7)	
		Bill Walsh, Coach	
L	21	at Minnesota (57,375), S-8	28
W	35	Atlanta (58,923), S-15	16
W	34	at Los Angeles Raiders (87,006)/, S-22	10
L	17	New Orleans (58,053), S-29	20
W	38	at Atlanta (44,740), 0-6	17
L	10	Chicago (60,523), 0-13	26
L	21	at Detroit (67,715), 0-20	23
W	28	at Los Angeles Rams (65,939), 0-27	14
W	24	Philadelphia (58,383), N-3	13
L	16	at Denver (73,173), MON /N-11	17
W	31	Kansas City (56,447), N-17	3
W	19	Seattle (57,482), MON/N-25	6
W	35	at Washington (51,321), D-1	8
L	20	Los Angeles Rams (60,581), MON/D-9	27
W	31	at New Orleans (46,065), D-15	19
W	31	Dallas (60,114), D-22	16
	411		263
		NFC WILD CARD - DEC. 28	
		(at Meadowlands, N.J. – Giants Stadium)	
L	3	New York Giants (75,842)-SAT	17

TEAM STATISTICS							4	49ers			Орр
TOTAL FIRST DOW								340			293
By Rushing								137			89
By Passing								179			183
By Penaltie								24		_	21
TOTAL YARDS GAIN								5,920			,191
By Rushing								2,232			,683
By Passing TOTAL PLAYS FROM		18.48.4	۸٥٢					3,688			,508
	VI SUR	IIVIIVI	AGE					1,069		- 1	,116
Rushes Average Ga	nin Dor	Du	nh.					477 4.7			435 3.9
NET YARDS PASSIN		nu	ы					4.7 3,688		2	508,
Passes Atte		Ч					•	550		J	621
Passes Cor								331			346
Percent Co								60.2			55.7
Had Interce		ou						14			18
Times Sacl								42			60
Lost Attem		n Pa	ISS					299			457
PUNTS	pung t	.0 1 0	.00					86			92
Total Yarda	ae of I	Punt	S				;	3,422		3	,644
Average Le	-							39.8			39.6
KICKOFF RETURNS	5							58			72
Total Yards	Retur	ned						1,269		1	,485
Average Le	ength o	of Re	eturn					21.9			20.6
PENALTIES	_							105			106
Yards Pena	lized							868			778
FUMBLES								29			31
Own Fumb	les Re	COV	ered					9			14
Opponents	' Fuml	oles	Rec	overe	d			17			20
FIELD GOALS								13			27
Field Goals		ipte	d					21			35
TOTAL POINTS SCO								411			263
Touchdowr								53			26
Touchdowr		_						20			10
Touchdowr		9						28			11
Touchdowr		rns						5			5
Extra Point	S							52 1			24 1
Safeties AVG. TIME OF POSS	SEGGIO	M						ا 28:45		2	ı 1:15
					_						
SCORING	TDs		Pa	Int		KO			FG	S	Pts 91
Wersching, Ray	0 15	0 9	6	0	0	0	0	0/0	13/21	0	90
Craig, Roger Clark, Dwight	10	-	10	0	0	0	0	0/0	0/0 0/0	0	60
Tyler, Wendell	8	6	2	0	0	0	0	0/0	0/0	0	48
Rice, Jerry	4	1	3	0	0	0	0	0/0	0/0	0	24
Francis, Russ	3	0	3	0	0	0	0	0/0	0/0	0	18
Montana, Joe	3	3	0	0	0	0	0	0/0	0/0	0	18
	9	_	-	-	-	_	-	5/0	5,0	-	

SCORING	TDs	Ru	Pa	Int	Fu	K0	Pu	PAT	FG	S	Pts
Wersching, Ray	0	0	0	0	0	0	0	52/53	13/21	0	91
Craig, Roger	15	9	6	0	0	0	0	0/0	0/0	0	90
Clark, Dwight	10	0	10	0	0	0	0	0/0	0/0	0	60
Tyler, Wendell	8	6	2	0	0	0	0	0/0	0/0	0	48
Rice, Jerry	4	1	3	0	0	0	0	0/0	0/0	0	24
Francis, Russ	3	0	3	0	0	0	0	0/0	0/0	0	18
Montana, Joe	3	3	0	0	0	0	0	0/0	0/0	0	18
Wilson, Mike	2	0	2	0	0	0	0	0/0	0/0	0	12
Frank, John	1	0	1	0	0	0	0	0/0	0/0	0	6
McColl, Milt	1	0	0	0	1	0	0	0/0	0/0	0	6
McIntyre, Guy	1	0	0	0	1	0	0	0/0	0/0	0	6

Rookie Names in Italics	Rookie	Names	in	Italics	
-------------------------	--------	-------	----	---------	--

Monroe, Carl 1 Ring, Bill 1 Solomon, Freddie 1 Turner, Keena 1 Williamson, Carlton 1 Harty, John 0 49ERS 53 OPPONENTS* 26	1 0 0 1 0 0 0 0	0 0 0 0 0 1 1 0 0 0 1 3 1 0	1 0 0/0 0 0 0/0 0 0 0/0 0 0 0/0 0 0 0/0 0 0 0/0 1 0 52/53	FG S Pts 0/0 0 6 0/0 0 6 0/0 0 6 0/0 0 6 0/0 0 6 0/0 0 6 0/0 1 2 13/21 1 411 27/35 1 263
RUSHING Craig, Roger Tyler, Wendell Montana, Joe Harmon, Derrick Rice, Jerry Ring, Bill Cooper, Earl Cavanaugh, Matt Solomon, Freddie 49ERS OPPONENTS	Att 214 171 42 28 6 8 2 4 2 477 435	Yds 1,050 867 153 92 26 23 12 5 4 2,232 1,683	Avg 4.9 5.1 3.6 3.3 4.3 2.9 6.0 1.3 2.0 4.7 3.9	LG TD 62t 9 30 6 16 3 17 0 15t 1 9t 1 14 0 13 0 6 0 62t 20 41 10
RECEIVING Craig, Roger Clark, Dwight Rice, Jerry Francis, Russ Solomon, Freddie Tyler, Wendell Harmon, Derrick Wilson, Mike Monroe, Carl Frank, John Cooper, Earl Ring, Bill 49ERS OPPONENTS	No 92 54 49 44 25 20 14 10 7 4 2 331 346	Yds 1,016 705 927 478 259 154 123 165 51 50 45 14 3,987 3,965	Avg 11.0 13.1 18.9 10.9 10.4 7.7 8.8 16.5 5.1 7.1 11.3 7.0 12.0 11.5	LG TD 73 6 49t 10 66t 3 25 3 39 1 16 2 42 0 52t 2 9 0 14 1 20 0 8 0 73 28 82t 11
INTERCEPTIONS Lott, Ronnie Hicks, Dwight Williamson, Carlton Kovach, Jim (N.O./SF) Shell, Todd Fuller, Jeff McLemore, Dana Walter, Mike Wright, Eric 49ERS OPPONENTS	No 6 4 3 1 1 1 1 1 1 1 1 1 1 1 1	Yds 68 68 137 53 33 4 0 0 0 80	Avg 11.3 17.0 45.7 53.0 33.0 4.0 0.0 0.0 0.0 17.2 5.7	LG TD 25 0 25 0 82 1 53 0 33 0 4 0 0 0 0 0 0 0 82 1 41t 1
KICKOFF RETURNS Monroe, Carl Harmon, Derrick McLemore, Dana Rice, Jerry Lott, Ronnie Frank, John 49ERS OPPONENTS	No 28 23 4 1 1 58 72	Yds 717 467 76 6 2 1 1,269	Avg 25.6 20.3 19.0 6.0 2.0 1.0 21.9 20.6	LG TD 95t 1 37 0 26 0 6 0 2 0 1 0 95t 1 86t 1
PUNT RETURNS McLemore, Dana 49ERS OPPONENTS	No 38 38 33	14 14	Yds Avg 258 6.8 258 6.8 294 8.9	22 0 22 0
PUNTING Runager, Max 49ERS OPPONENTS	No 86 86 92	3,422 39 3,422 39	9.8 9 9.3 9	20 LG Blk 30 57 1 30 57 1 23 58 0
PASSING Att Montana, Joe 494 Cavanaugh, Matt 54 Harmon, Derrick 1 Solomon, Freddie 1 49ERS 550 OPPONENTS 621	Comp 303 28 0 0 331 346	61.3 3,6	34 41t 0 0 0 0 87 73 2	D Int QB 7 13 91.3 1 1 69.5 0 0 39.6 0 0 39.6 8 14 88.8 1 18 68.9



		1986 (10-5-1/10-6-1)	
		NFC West Champions	
		Bill Walsh, Coach	
W	31	at Tampa Bay (50,780), S-7	7
L	13	at Los Angeles Rams (65,195), S-14	16
W	26	New Orleans (58,297), S-21	17
W	31	at Miami (70,264), S-28	17
W	35	Indianapolis (57,252), 0-5	14
L	24	Minnesota (58,637), 0-12	(OT) 27
T	10	at Atlanta (55,306), 0-19	(OT) 10
W	31	at G.B. in Milwaukee (50,557), 0-26	17
L	10	at New Orleans (52,234), N-2	23
W	43	St. Louis (59,172), N-9	17
L	6	at Washington (54,774), MON /N-17	14
W	20	Atlanta (58,747), N-23	0
L	17	New York Giants (59,777), MON/D-1	21
W	24	New York Jets (58,091), D-7	10
W	29	at New England (60,787), D-14	24
W	24	Los Angeles Rams (60,266), FRI/D-19	14
	374		247
		NFC PLAYOFF - JAN. 4	
		(at Meadowlands, N.J. – Giants Stadium)	
L	3	New York Giants (76,034)	49

TEAM STATISTICS							4	19ers			0pp
TOTAL FIRST DOW								346			285
By Rushin	_							114			97
By Passing	,							213			169
By Penaltic								19			19
TOTAL YARDS GAIN								6,082			,880
By Rushin	g							1,986		1.	,555
By Passing	J							4,096		3	,325
TOTAL PLAYS FRO	M SCRI	MM	AGE					1,118		1.	,061
Rushes								510			406
Average G	ain Per	Rus	sh					3.9			3.8
NET YARDS PASSIN	١G							4,096		3	,325
Passes Att	empted	1						582			604
Passes Co	mplete	d						353			324
Percent Co		ed						60.7			53.6
Had Interc	epted							20			39
Times Sac	ked							26			51
Lost Attem	pting to	o Pa	ISS					203			448
PUNTS								85			91
Total Yarda	age of F	unt	S				;	3,450		3	,765
Average L	ength							40.6			41.4
KICKOFF RETURNS	;							42			71
Total Yards	Returr	ned						757		1	,598
Average L	ength o	f Re	eturn					18.0			22.5
PENALTIES								95			89
Yards Pena	alized							691			653
FUMBLES								32			31
Own Fumb								23			21
Opponents	i' Fumb	les	Reco	overe	d			10			9
FIELD GOALS								25			15
Field Goals		pte	d					35			25
TOTAL POINTS SC								374			235
Touchdow								43			29
Touchdow		_						16			8
Touchdow		_						21			18
Touchdow		ns						6			1
Extra Point	ts							41			28
Safeties	050010							0		_	0
AVG. TIME OF POS			ь.	L.A	.			30:28			9:32
SCORING	TDs		Pa	Int	FU	K0	Pu	PAT	FG	S	Pts
Wersching, Ray	0	0	15	0	_	0	_	41/42		0	116 96
Rice, Jerry	16 7	7	0	0	0	0	0	0/0	0/0	0	96 42
Craig, Roger	, 5	5	0	0	0	0	0	0/0 0/0	0/0	0	42 30
Cribbs, Joe	2	0	2	0	0	0	0	0/0	0/0 0/0	0	30 12
Clark, Dwight	2	0	2	0	0	0	0	0/0	0/0	0	12
Frank, John	2	-		_	_	_	-			-	
Holmoe, Tom	1	0	0	2	0	0	0	0/0	0/0	0	12 6
Francis, Russ Griffin, Don	1	0	0	0	0	0	1	0/0 0/0	0/0 0/0	0	6
	1	1	0	0	0	0	0	0/0	0/0	0	6
Harmon, Derrick	1	0	0	1	0	0	0	0/0	0/0	0	6
Lott, Ronnie	1	0	0	1	0	0	0	0/0	0/0	0	6
McKyer, Tim	1	1	-	0	-	0	0			-	6
Moroski, Mike	1	0	0	1	0	0	0	0/0 0/0	0/0 0/0	0	6
Nixon, Tory		U	U	- 1	U	U	U	U/U	U/U	U	0
Rookie Names in Ita	lics										

Top Part Fig Fig Part	(continued)					
Wilson, Mike	, ,	Ds Ru Pa	Int Fu K	O Pu PAT	FG S Pts	
AGENES A	,					
PPPONENTS	,					
RUSHING						
Craig, Roger						
Cribbs, Joe 152 590 3.9 199 5 Rathman, Tom 33 138 4.2 291 1 1 1 1 1 1 1 1 1				•		
Rathman, Tom						
Harmon, Derrick 27						
Rice, Jerry						
Remp, Jeff 15						
Cherry, Tony						
Montaina, Joe 17	• •					
Ring, Bill				2.2		
Frank, John 1	,					
A9ERS			-			
DPPONENTS 406	,	-	_			
Rice, Jerry		406	,	3.8		
Craig, Roger 81 624 7.7 48 0 Clark, Dwight 61 794 13.0 45t 2 Francis, Russ 41 505 12.3 52 1 Cribbs, Joe 35 346 9.9 33 0 Rathman, Tom 13 121 9.3 14 0 Wilson, Mike 9 104 11.6 18 1 Frank, John 9 61 6.8 17 2 Harmon, Derrick 8 78 9.8 15 0 Margerum, Ken 2 12 6.0 6 0 Monroe, Carl 2 6 3.0 5 0 Ring, Bill 1 8 8.0 8 0 49ERS 353 4,299 12.2 66t 21 OPPONENTS 324 3,773 11.7 84t 18 INTERCEPTIONS No Yds Avg						
Clark, Dwight Francis, Russ						
Francis, Russ	0, 0					
Rathman, Tom 13 121 9.3 14 0 Wilson, Mike 9 104 11.6 18 1 Frank, John 9 61 6.8 17 2 Harmon, Derrick 5 70 14.0 42 0 Margerum, Ken 2 12 6.0 6 0 Monroe, Carl 2 6 3.0 5 0 Ring, Bill 1 8 8.0 8 0 49ERS 353 4,299 12.2 66t 21 OPPONENTS 324 3,773 11.7 84t 18 INTERCEPTIONS No Yds Avg LG TD Lott, Ronnie 10 134 13.4 57t 1 McKyer, Tim 6 33 5.5 21t 1 Fuller, Jeff 4 44 11.0 26 0 Hollmoe, Tom 3 149 49.7	. •					
Wilson, Mike						
Frank, John						
Harmon, Derrick Crawford, Derr						
Crawford, Derrick 5		-				
Monroe, Carl 2						
Ring, Bill	Margerum, Ken			6.0		
A9ERS 353 4,299 12.2 66t 21 OPPONENTS 324 3,773 11.7 84t 18 INTERCEPTIONS No Yds Avg LG TD Lott, Ronnie 10 134 13.4 57t 1 McKyer, Tim 6 33 5.5 21t 1 Fahnhorst, Jim 4 52 13.0 46 0 Fuller, Jeff 4 44 11.0 26 0 Holmoe, Tom 3 149 49.7 78t 2 Williamson, Carlton 3 0 0.0 0 0 Griffin, Don 3 0 0.0 0 0 Nixon, Tory 2 106 53.0 88t 1 Griffin, Don 1 18 18.0 18 0 Gustosopo, Manu 1 18 8.0 8 0 Agers 39 578 14.8 <td></td> <td>_</td> <td></td> <td></td> <td></td>		_				
Note	•		_			
Interceptions						
McKyer, Tim 6 33 5.5 21t 1 Fahnhorst, Jim 4 52 13.0 46 0 Fuller, Jeff 4 44 11.0 26 0 Holmoe, Tom 3 149 49.7 78t 2 0 Williamson, Carlton 3 3 1.0 2 0 0 Miscon, Tory 2 106 53.0 88t 1 1 Tuiasosopo, Manu 1 22 22.0 22 0 Cousineau, Tom 1 18 18 0 8 0 Turrer, Keena 1 9 9.0 9 0 0 0 Haley, Charles 1 8 8.0 8 0 8 0 49ERS 39 578 14.8 88t 5 5 OPPONENTS 20 205 10.3 57 0 0 KICKOFF RETURNS No 18 139 17.4<						
Fahnhorst, Jim	,					
Fuller, Jeff	, ,					
Holmoe, Tom	,					
Williamson, Carlton 3 3 1.0 2 0 Griffin, Don 3 0 0.0 0 0 Nixon, Tory 2 106 53.0 88t 1 Tuiasosopo, Manu 1 22 22.0 22 0 Cousineau, Tom 1 18 18.0 18 0 Turner, Keena 1 9 9.0 9 0 Haley, Charles 1 8 8.0 8 0 49ERS 39 578 14.8 88t 5 OPPONENTS 20 205 10.3 57 0 KICKOFF RETURNS No Yds Avg LG TD Korwford, Derrick 15 280 18.7 34 0 Monroe, Carl 8 139 17.4 25 0 Griffin, Don 5 97 19.4 28 0 Harmon, Derrick 4 82 2	,					
Nixon, Tory Tuiasosopo, Manu Cousineau, Tom 1 18 18.0 18 0 Turner, Keena 1 9 9.0 9 0 Haley, Charles 39 578 14.8 88t 5 OPPONENTS Cousineau, Tom KICKOFF RETURNS No NO KICKOFF RETURNS NO NO KICKOFF RETURNS NO						
Tuiasosopo, Manu	Griffin, Don		0	0.0		
Cousineau, Tom Turner, Keena 1 18 18.0 18 0 Turner, Keena 1 9 9.0 9 0 Haley, Charles 1 8 8.0 8 0 49ERS 39 578 14.8 88t 5 OPPONENTS 20 205 10.3 57 0 KICKOFF RETURNS No Yds Avg LG TD Crawford, Derrick 15 280 18.7 34 0 Monroe, Carl 8 139 17.4 25 0 Griffin, Don 5 97 19.4 28 0 Harmon, Derrick 4 82 20.5 28 0 Rathman, Tom 3 66 22.0 22 20 Cherry, Tony 2 29 14.5 17 0 Frank, John 1 15 15.0 15 0 Ring, Bill 1 10						
Turner, Keena 1 9 9.0 9 0 Haley, Charles 1 8 8.0 8 0 49ERS 39 578 14.8 88t 5 OPPONENTS 20 205 10.3 57 0 KICKOFF RETURNS No Yds Avg LG TD Krawford, Derrick 15 280 18.7 34 0 Monroe, Carl 8 139 17.4 25 0 Griffin, Don 5 97 19.4 28 0 Harmon, Derrick 4 82 20.5 28 0 Rathman, Tom 3 66 22.0 22 0 Cherry, Tony 2 29 14.5 17 0 Frank, John 2 24 12.0 16 0 McKyer, Tim 1 15 15.0 15 0 Ring, Bill 1 10 10.0						
Haley, Charles						
A9ERS 39 578 14.8 88t 5 OPPONENTS 20 205 10.3 57 0 KICKOFF RETURNS No Yds Avg LG TD Crawford, Derrick 15 280 18.7 34 0 Monroe, Carl 8 139 17.4 25 0 Griffin, Don 5 97 19.4 28 0 Harmon, Derrick 4 82 20.5 28 0 Rathman, Tom 3 66 22.0 22 0 Cherry, Tomy 2 29 14.5 17 0 Frank, John 2 24 12.0 16 0 McKyer, Tim 1 15 15.0 15 0 Ring, Bill 1 10 10.0 10 0 49ERS 42 757 18.0 34 0 OPPONENTS 71 1,598 22.5						
Crawford, Derrick	49ERS					
Crawford, Derrick 15 280 18.7 34 0 Monroe, Carl 8 139 17.4 25 0 Griffin, Don 5 97 19.4 28 0 Harmon, Derrick 4 82 20.5 28 0 Rathman, Tom 3 66 22.0 22 0 Cherry, Tony 2 29 14.5 17 0 Frank, John 2 24 12.0 16 0 McKyer, Tim 1 15 15.0 15 0 Ring, Bill 1 10 10.0 10 0 49ERS 42 757 18.0 34 0 OPPONENTS 71 1,598 22.5 101t 1 PUNT RETURNS No FC Yds Avg LG TD Griffin, Don 38 18 377 9.9 76t 1 Crawford, Derrick 4						
Monroe, Čarl 8 139 17.4 25 0 Griffin, Don 5 97 19.4 28 0 Harmon, Derrick 4 82 20.5 28 0 Rathman, Tom 3 66 22.0 22 0 Cherry, Tony 2 29 14.5 17 0 Frank, John 2 24 12.0 16 0 McKyer, Tim 1 15 15.0 15 0 Ring, Bill 1 10 10.0 10 0 49ERS 42 757 18.0 34 0 OPPONENTS 71 1,598 22.5 101t 1 PUNT RETURNS No FC Yds Avg LG TD Griffin, Don 38 18 377 9.9 76t 1 Crawford, Derrick 4 0 15 3.8 9 0 McKyer, Tim				•		
Griffin, Don 5 97 19.4 28 0 Harmon, Derrick 4 82 20.5 28 0 Rathman, Tom 3 66 22.0 22 0 Cherry, Tomy 2 29 14.5 17 0 Frank, John 2 24 12.0 16 0 McKyer, Tim 1 15 15.0 15 0 Ring, Bill 1 10 10.0 10 0 49ERS 42 757 18.0 34 0 OPPONENTS 71 1,598 22.5 101t 1 PUNT RETURNS No FC Yds Avg LG TD Griffin, Don 38 18 377 9.9 76t 1 Crawford, Derrick 4 0 15 3.8 9 0 McKyer, Tim 1 1 5 5.0 5 0 49ERS </td <td>,</td> <td></td> <td></td> <td></td> <td></td>	,					
Rathman, Tom 3 66 22.0 22 0 Cherry, Tony 2 29 14.5 17 0 Frank, John 2 24 12.0 16 0 McKyer, Tim 1 15 15.0 15 0 Ring, Bill 1 15 15.0 15 0 Wilson, Mike 1 10 10.0 10 0 49ERS 42 757 18.0 34 0 OPPONENTS 71 1,598 22.5 101t 1 PUNT RETURNS No FC Yds Avg LG TD Griffin, Don 38 18 377 9.9 76t 1 Crawford, Derrick 4 0 15 3.8 9 0 McKyer, Tim 1 1 5 5.0 5 0 49ERS 43 19 397 9.2 76t 1						
Cherry, Tony 2 29 14.5 17 0 Frank, John 2 24 12.0 16 0 McKyer, Tim 1 15 15.0 15 0 Ring, Bill 1 15 15.0 15 0 Wilson, Mike 1 10 10.0 10 0 49ERS 42 757 18.0 34 0 OPPONENTS 71 1,598 22.5 101t 1 PUNT RETURNS No FC Yds Avg LG TD Griffin, Don 38 18 377 9.9 76t 1 1 Crawford, Derrick 4 0 15 3.8 9 0 McKyer, Tim 1 1 5 5.0 5 0 49ERS 43 19 397 9.2 76t 1 OPPONENTS 49 12 373 7.6 39	Harmon, Derrick					
Frank, John 2 24 12.0 16 0 McKyer, Tim 1 15 15.0 15 0 Ring, Bill 1 15 15.0 15 0 Wilson, Mike 1 10 10.0 10 0 49ERS 42 757 18.0 34 0 OPPONENTS 71 1,598 22.5 101t 1 PUNT RETURNS No FC Yds Avg LG TD Griffin, Don 38 18 377 9.9 76t 1 Crawford, Derrick 4 0 15 3.8 9 0 McKyer, Tim 1 1 5 5.0 5 0 49ERS 43 19 397 9.2 76t 1 OPPONENTS 49 12 373 7.6 39 1 PUNTING No Yds Avg 18 23 <th< td=""><td></td><td></td><td></td><td></td><td></td></th<>						
McKyer, Tim 1 15 15.0 15 0 Ring, Bill 1 15 15.0 15 0 Wilson, Mike 1 10 10.0 10 0 49ERS 42 757 18.0 34 0 OPPONENTS 71 1,598 22.5 101t 1 PUNT RETURNS No FC Yds Avg LG TD Griffin, Don 38 18 377 9.9 76t 1 Crawford, Derrick 4 0 15 3.8 9 0 McKyer, Tim 1 1 5 5.0 5 0 49ERS 43 19 397 9.2 76t 1 OPPONENTS 49 12 373 7.6 39 1 PUNTING No Yds Avg TB I-20 LG Bk Runager, Max 83 3,450 41.6 8						
Ring, Bill 1 15 15.0 15 0 Wilson, Mike 1 10 10.0 10 0 49ERS 42 757 18.0 34 0 OPPONENTS 71 1,598 22.5 101t 1 PUNT RETURNS No FC Yds Avg LG TD Griffin, Don 38 18 377 9.9 76t 1 Crawford, Derrick 4 0 15 3.8 9 0 McKyer, Tim 1 1 5 5.0 5 0 49ERS 43 19 397 9.2 76t 1 OPPONENTS 49 12 373 7.6 39 1 PUNTING No Yds Avg IB I-20 LG Blk Runager, Max 83 3,450 41.6 8 23 62 2 OPPONENTS 91						
A9ERS 42 757 18.0 34 0 OPPONENTS 71 1,598 22.5 101t 1 PUNT RETURNS No FC Yds Avg LG TD Griffin, Don 38 18 377 9.9 76t 1 Crawford, Derrick 4 0 15 3.8 9 0 McKyer, Tim 1 1 5 5.0 5 5 5 0 49ERS 43 19 397 9.2 76t 1 0 1 0 1 7.6 39 1 PUNTING No Yds Avg 18 1-20 LG Blk Runager, Max 8 8 23 62 2 2 49ERS 41.6 8 23 62 2 OPPONENTS 9 3,765 41.4 9 20 73 0 PASSING Att	• '	1				
OPPONENTS 71 1,598 22.5 101 1 1 1 1 1 1 1 1 1 1 1 1 1 1 1 1 1 1 1 1 1 1 373 7.6 39 1 0PPONENTS 49 12 373 7.6 39 1 PUNTING No Yds Aug 15 1.0 1.0 1.0 1.0 1.0 1.0 1.0 1.0 1.0 1.0 1.0 1.0 1.0 1.0 1.0 1.0 1.0 1.0 <th colspan<="" td=""><td></td><td></td><td></td><td></td><td></td></th>	<td></td> <td></td> <td></td> <td></td> <td></td>					
PUNT RETURNS No FC Yds Avg LG TD Griffin, Don 38 18 377 9.9 76t 1 Crawford, Derrick 4 0 15 3.8 9 0 McKyer, Tim 1 1 5 5.0 5 0 49ERS 43 19 397 9.2 76t 1 OPPONENTS 49 12 373 7.6 39 1 PUNTING No Yds Avg TB 1-20 LG Blk Runager, Max 83 3,450 41.6 8 23 62 2 49ERS 85 3,450 40.6 8 23 62 2 OPPONENTS 91 3,765 41.4 9 20 73 0 PASSING Att Comp Pct Yds LG TD Int QB Montana, Joe 307 <td< td=""><td></td><td></td><td></td><td></td><td></td></td<>						
Griffin, Don 38 18 377 9.9 76t 1 Crawford, Derrick 4 0 15 3.8 9 0 McKyer, Tim 1 1 5 5.0 5 0 49ERS 43 19 397 9.2 76t 1 OPPONENTS 49 12 373 7.6 39 1 PUNTING No Vds Avg TB 1-20 LG Blk Runager, Max 83 3,450 41.6 8 23 62 2 49ERS 91 3,765 41.4 9 20 73 0 PASSING Att Comp Pct Vds LG TD Int QB Montana, Joe 307 191 62.2 2,236 48 8 9 8.7 Kemp, Jeff 200 119 59.5 1,554 66t 11 8 8.7						
Crawford, Derrick 4 0 15 3.8 9 0 McKyer, Tim 1 1 5 5.0 5 0 49ERS 43 19 397 9.2 76t 1 OPPONENTS 49 12 373 7.6 39 1 PUNTING No Yds Avg TB I-20 LG Blk Runager, Max 83 3,450 41.6 8 23 62 2 49ERS 85 3,450 40.6 8 23 62 2 OPPONENTS 91 3,765 41.4 9 20 73 0 PASSING Att Comp Pct Yds LG TD Int QB Montana, Joe 307 191 62.2 2,236 48 8 9 80.7 Kemp, Jeff 200 119 59.5 1,554 66t 11 8						
49ERS 43 19 397 9.2 76t 1 OPPONENTS 49 12 373 7.6 39 1 PUNTING No Yds Avg TB I-20 LG Blk Runager, Max 28 33,450 41.6 8 23 62 2 49ERS 85 3,450 41.4 9 20 73 0 PASSING Att Comp Pct Yds LG TD Int QB Montana, Joe 307 191 65.2 2,236 48 8 9 85.7 Kemp, Jeff 200 119 59.5 1,554 66t 11 8 8.5.7 Moroski, Mike 73 42 57.5 493 52t 2 3 70.2 Rice, Jerry 2 1 50.0 16 16t 0 0 77.1 49ERS 382 383	,	4	0		9 0	
OPPONENTS PUNTING 49 No Yds Avg TB I-20 LG Blk Runager, Max 83 3,450 41.6 8 23 62 22 49ERS 85 3,450 40.6 8 23 62 2 OPPONENTS 91 3,765 41.4 9 20 73 70 PASSING Att Comp PCS V36 12.2 2,236 48 8 9 9 08 Montana, Joe Montana, Joe Kemp, Jeff 119 59.5 1,554 66t 11 8 8 57 857 Moroski, Mike 73 42 57.5 493 52t 2 3 3 70.2 70.2 Rice, Jerry 2 11 50.0 16t 16t 0 0 7 7.1 77.1 49ERS 49ERS 48 8 7 8 9 9 8 7 8 7 8 7 8 7 8 7 8 7 7 8 7 8						
PUNTING No Yds Avg TB I-20 LG Blk Runager, Max 83 3,450 41.6 8 23 62 2 49ERS 95 3,450 41.6 8 23 62 2 OPPONENTS 91 3,765 41.4 9 20 73 0 PASSING Att Comp Pct Yds LG TD Int QB Montana, Joe 307 191 62.2 2,236 48 8 9 80.7 Kemp, Jeff 200 119 59.5 1,554 66t 11 8 85.7 Moroski, Mike 73 42 57.5 493 52t 2 3 70.2 Rice, Jerry 2 1 50.0 16 16t 0 0 77.1 49ERS 582 353 60.7 4,299 66t 21 20 5 71.1						
Runager, Max 49ERS 48 3,450 41.€ 8 23 62 2 OPPONENTS PASSING Montana, Joe Kemp, Jeff 2, Jerry 4, Jerry 5, Jerry 5, Jerry 6, Jerry 7, Jerry 6, Jerry 6, Jerry 6, Jerry 7, Jerry 6, Jerry 7, Jerry						
49ERS OPPONENTS 85 3,450 y1 3,765 y2 3,450 y1.4 y1.4 y1.6 y1.2 y1.2 y1.4 y1.4 y1.4 y1.4 y1.4 y1.4 y1.4 y1.4				•		
OPPONENTS 91 3,765 41.4 9 73 0 PASSING Att Comp Pct Yds LG TD Int QB Montana, Joe 307 191 62.2 2,236 48 8 9 80.7 Kemp, Jeff 200 119 59.5 1,554 66t 11 8 85.7 Moroski, Mike 73 42 57.5 493 52t 2 3 70.2 Rice, Jerry 2 1 50.0 16 16t 0 0 77.1 49ERS 582 353 60.7 4,299 66t 21 20.* 81.1	•					
Montana, Joe 307 191 62.2 2,236 48 8 9 80.7 Kemp, Jeff 200 119 59.5 1,554 66t 11 8 85.7 Moroski, Mike 73 42 57.5 493 52t 2 3 70.2 Rice, Jerry 2 1 50.0 16 16t 0 0 77.1 49ERS 582 353 60.7 4,299 66t 21 20 81.1		91	3,765 4			
Kemp, Jeff 200 119 59.5 1,554 66t 11 8 85.7 Moroski, Mike 73 42 57.5 493 52t 2 3 70.2 Rice, Jerry 2 1 50.0 16 16t 0 0 77.1 49ERS 582 353 60.7 4,299 66t 21 20 81.1					•	
Moroski, Mike 73 42 57.5 493 52t 2 3 70.2 Rice, Jerry 2 1 50.0 16 16t 0 0 77.1 49ERS 582 353 60.7 4,299 66t 21 20 81.1			,			
Rice, Jerry 2 1 50.0 16 16t 0 0 77.1 49ERS 582 353 60.7 4,299 66t 21 20 81.1			,			
·	Rice, Jerry 2	1 50	0.0 16	16t 0	0 77.1	
UPPUNENTS 604 324 53.6 3,773 84t 18 39 55.8						
	UPPUNENTS 604	324 5	ა.b 3,773	84t 18	39 55.8	



		<i>1987 (13-2/13-3)</i>	
		NFC West Champions	
		Bill Walsh, Coach	
L	17	at Pittsburgh (55,735), S-13	30
W	27	at Cincinnati (53,498), S-20	26
		*Philadelphia, S-27	
W	41	at New York Giants (16,471), MON /0-5	21
W	25	at Atlanta (8,684), 0-11	17
W	34	St. Louis (38,094), 0–18	28
W	24	at New Orleans (60,497), 0-25	22
W	31	at Los Angeles Rams (55,328), N-1	10
W	27	Houston (59,740), N-8	20
L	24	New Orleans (60,436), N-15	26
W	24	at Tampa Bay (63,211), N-22	10
W	38	Cleveland (60,243), SUN /N-29	24
W	23	at Green Bay (51,118), D-6	12
W	41	Chicago (63,509), MON/D-14	0
W	35	Atlanta (54,698), D-20	7
W	48	Los Angeles Rams (57,953), SUN/D-27	0
	459	-	253
		NFC PLAYOFF -JAN. 9	
		(at San Francisco – Candlestick Park)	
L	24	Minnesota (62,547)-SAT	36
* Ga	me can	celed due to NFL players' strike.	

TOTAL FIDEL DUMING								49ers 357			Opp 250
TOTAL FIRST DOWNS By Rushing	'							134			95
By Passing								202			132
By Penalties	,							21			23
TOTAL YARDS GAINED	J							5,987			1,095
By Rushing								2,237			1,611
By Passing			_					3,750		2	2,484
OTAL PLAYS FROM S	SCRIM	MAG	iΕ					1,054			933
Rushes								524			429
Average Gair	n Per F	≀ush						4.3			3.8
IET YARDS PASSING								3,750		2	2,484
Passes Atten	npted							501			467
Passes Com	pleted							322			224
Percent Com	ipleted							64.3			48.0
Had Intercep								14			25
Times Sacke								29			37
Lost Attempt		Pass	S					205			287
PUNTS	ung to	1 40						68			72
Total Yardage	of Pu	ınte						2.541			2,850
Average Len								37.4		-	39.6
Average Len (ICKOFF RETURNS	gui							57.4 55			39.0 76
)oture -	ď									
Total Yards R			ırn					1,144			1,598
Average Len	ytti ot	Hell	1111					20.8			21.0
PENALTIES								88			80
Yards Penaliz	zed							792			660
UMBLES								25			30
Own Fumble	s Reco	over	ed					13			17
Opponents' I	Fumble	es R	ecove	ered				13			12
TELD GOALS								16			24
Field Goals A	Attemp	ted						23			35
TOTAL POINTS SCORE	ED .							459			253
Touchdowns		d						59			26
Touchdowns	Rushi	na						11			8
Touchdowns								44			13
Touchdown I								4			5
	itotairi	•						55			25
Extra Points											
Extra Points Safeties								- 1			ſ
Safeties	SSION							1 31·43		2) 17≀8
Safeties NG. TIME OF POSSES		Ru	Pa	Int	Fir	ΚO	Pu	31:43	FG		28:17
Safeties NG. TIME OF POSSES CORING	TDs	Ru 1	Pa	Int 0	Fu 0	KO	Pu ∩	31:43 PAT	FG	S	28:17 Pts
Safeties NG. TIME OF POSSES CORING lice, Jerry	TDs 23	1	22	0	0	0	0	31:43 PAT 0/0	0/0	S 0	28:17 Pts 138
Safeties NG. TIME OF POSSES CORING Lice, Jerry Versching, Ray	TDs 23 0	1 0	22 0	0	0	0	0	31:43 PAT 0/0 44/46	0/0 13/17	S 0 0	28:17 Pts 138 83
Safeties NG. TIME OF POSSES CORING lice, Jerry Versching, Ray Clark, Dwight	TDs 23 0 5	1 0 0	22 0 5	0 0 0	0 0 0	0 0 0	0 0 0	31:43 PAT 0/0 44/46 0/0	0/0 13/17 0/0	S 0 0 0	28:17 Pts 138 83 30
Safeties NG. TIME OF POSSES CORING tice, Jerry Versching, Ray Jark, Dwight Vilson, Mike	TDs 23 0 5 5	1 0 0 0	22 0 5 5	0 0 0	0 0 0 0	0 0 0 0	0 0 0 0	31:43 PAT 0/0 44/46 0/0 0/0	0/0 13/17 0/0 0/0	\$ 0 0 0	28:17 Pts 138 83 30 30
Safeties NG. TIME OF POSSES CORING lice, Jerry Varsching, Ray Clark, Dwight Vilson, Mike Craig, Roger	TDs 23 0 5	1 0 0 0 3	22 0 5 5	0 0 0 0	0 0 0 0	0 0 0 0	0 0 0 0	31:43 PAT 0/0 44/46 0/0 0/0 0/0	0/0 13/17 0/0 0/0 0/0	\$ 0 0 0 0	28:17 Pts 138 83 30 30 24
Safeties WG. TIME OF POSSES CORING tice, Jerry Versching, Ray Jark, Dwight Vilson, Mike Graig, Roger Lathman, Tom	TDs 23 0 5 5 4 4	1 0 0 0 3 1	22 0 5 5 1 3	0 0 0 0 0	0 0 0 0 0	0 0 0 0 0	0 0 0 0 0	31:43 PAT 0/0 44/46 0/0 0/0 0/0 0/0 0/0	0/0 13/17 0/0 0/0 0/0 0/0 0/0	\$ 0 0 0 0 0	28:17 Pts 138 83 30 30 24 24
Safeties WG. TIME OF POSSES CORING tice, Jerry Versching, Ray clark, Dwight Vilson, Mike craig, Roger tathman, Tom Brockhaus, Jeff	TDs 23 0 5 5 4 4 0	1 0 0 0 3 1	22 0 5 5 1 3 0	0 0 0 0 0 0	0 0 0 0 0	0 0 0 0 0	0 0 0 0 0	31:43 PAT 0/0 44/46 0/0 0/0 0/0 0/0 11/13	0/0 13/17 0/0 0/0 0/0 0/0 0/0 3/6	\$ 0 0 0 0 0 0	28:17 Pts 138 83 30 30 24 24 20
Safeties WG. TIME OF POSSES CORING ilce, Jerry Versching, Ray Versching, Ray Versching, Ray Versching, Roy Versching, Roy Versching, Roy Versching, Roy Versching, Roy Versching, Versching Versch	TDs 23 0 5 5 4 4 0 3	1 0 0 0 3 1 0	22 0 5 5 1 3 0 3	0 0 0 0 0 0	0 0 0 0 0 0	0 0 0 0 0 0	0 0 0 0 0 0	31:43 PAT 0/0 44/46 0/0 0/0 0/0 0/0 11/13 0/0	0/0 13/17 0/0 0/0 0/0 0/0 0/0 3/6 0/0	\$ 0 0 0 0 0 0	28:17 Pts 138 83 30 30 24 24 20 18
Safeties AVG. TIME OF POSSES CORING iice, Jerry Versching, Ray Jark, Dwight Vilson, Mike Traig, Roger Jathman, Tom Brockhaus, Jeff Trank, John Jeller, Ron	TDs 23 0 5 5 4 4 0 0 3 3 3	1 0 0 0 3 1 0 0	22 0 5 5 1 3 0 3	0 0 0 0 0 0 0	0 0 0 0 0 0 0	0 0 0 0 0 0 0	0 0 0 0 0 0 0	31:43 PAT 0/0 44/46 0/0 0/0 0/0 0/0 11/13 0/0 0/0	0/0 13/17 0/0 0/0 0/0 0/0 0/0 3/6 0/0 0/0	\$ 0 0 0 0 0 0 0	28:17 Pts 138 83 30 30 24 24 20 18
Safeties WG. TIME OF POSSES CORING tice, Jerry Versching, Ray Jark, Dwight Vilson, Mike Traig, Roger tathman, Tom Brockhaus, Jeff Trank, John Heller, Ron Tribbs, Joe	TDs 23 0 5 5 4 4 0 0 3 3 2	1 0 0 0 3 1 0 0 0	22 0 5 5 1 3 0 3 0	0 0 0 0 0 0 0	0 0 0 0 0 0 0	0 0 0 0 0 0 0 0	0 0 0 0 0 0 0	31:43 PAT 0/0 44/46 0/0 0/0 0/0 0/0 11/13 0/0 0/0 0/0	0/0 13/17 0/0 0/0 0/0 0/0 3/6 0/0 0/0 0/0	\$ 0 0 0 0 0 0 0 0 0 0	28:17 Pts 138 83 30 30 24 24 24 18 18
Safeties VG. TIME OF POSSES CORING tice, Jerry Versching, Ray Versching, Ray Versching, Ray Versching, Roy Versching, Roy Versching, Roy Versching, Roy Versching, Roy Versching, Roy Versching, Soff Versching, John Versching, Joe Cherry, Tony	TDs 23 0 5 5 4 4 0 0 3 3 2 1	1 0 0 0 3 1 0 0 0 1 1	22 0 5 5 1 3 0 3 3 0 0	0 0 0 0 0 0 0 0	0 0 0 0 0 0 0 0	0 0 0 0 0 0 0 0 0	0 0 0 0 0 0 0 0	31:43 PAT 0/0 44/46 0/0 0/0 0/0 0/0 0/0 11/13 0/0 0/0 0/0 0/0 0/0	0/0 13/17 0/0 0/0 0/0 0/0 3/6 0/0 0/0 0/0 0/0	\$ 0 0 0 0 0 0 0 0 0	28:17 Pts 138 83 30 30 24 24 20 18 12
Safeties WG. TIME OF POSSES CORING lice, Jerry Versching, Ray Jerk, Dwight Vilson, Mike Craig, Roger Jathman, Tom Brockhaus, Jeff Trank, John Jeller, Ron Tribbs, Joe Therry, Tony Greer, Terry	TDs 23 0 5 5 4 4 0 3 3 2 1 1	1 0 0 0 3 1 0 0 0 1 1 0	22 0 5 5 1 3 0 3 3 0 0	0 0 0 0 0 0 0 0	0 0 0 0 0 0 0 0	0 0 0 0 0 0 0 0 0	0 0 0 0 0 0 0 0	31:43 PAT 0/0 44/46 0/0 0/0 0/0 0/0 0/0 11/13 0/0 0/0 0/0 0/0 0/0 0/0	0/0 13/17 0/0 0/0 0/0 0/0 3/6 0/0 0/0 0/0 0/0 0/0	\$ 0 0 0 0 0 0 0 0 0 0	28:17 Pts 138 83 30 30 24 24 20 18 12
Safeties CORINE OF POSSES CORING Lice, Jerry Versching, Ray Jeark, Dwight Vilson, Mike Traig, Roger Lathman, Tom Brockhaus, Jeff Trank, John Leller, Ron Libbs, Joe Cherry, Tony Licer, Terry McLemore, Dana	TDs 23 0 5 5 4 4 0 3 3 2 1 1 1	1 0 0 0 3 1 0 0 0 1 1 0 0	22 0 5 5 1 3 0 3 3 0 0 1 0	0 0 0 0 0 0 0 0 0	0 0 0 0 0 0 0 0 0	0 0 0 0 0 0 0 0 0 0	0 0 0 0 0 0 0 0 0	31:43 PAT 0/0 44/46 0/0 0/0 0/0 0/0 0/0 0/0 0/0 0/	0/0 13/17 0/0 0/0 0/0 0/0 3/6 0/0 0/0 0/0 0/0 0/0	\$ 0 0 0 0 0 0 0 0 0 0 0 0 0 0	28:17 Pts 138 83 30 30 24 24 20 18 12 6
Safeties VG. TIME OF POSSES CORING tice, Jerry Versching, Ray Clark, Dwight Vilson, Mike Traig, Roger tathman, Tom Brockhaus, Jeff Trank, John teller, Ron Tribbs, Joe Cherry, Tony treer, Terry McLemore, Dana Monroe, Carl	TDs 23 0 5 5 4 4 0 3 3 2 1 1 1 1 1	1 0 0 0 3 1 0 0 0 0 1 1 0 0	22 0 5 5 1 3 0 3 3 0 0 1	0 0 0 0 0 0 0 0 0	0 0 0 0 0 0 0 0 0	0 0 0 0 0 0 0 0 0 0	0 0 0 0 0 0 0 0 0 0	31:43 PAT 0/0 44/46 0/0 0/0 0/0 0/0 0/0 11/13 0/0 0/0 0/0 0/0 0/0 0/0 0/0 0/0	0/0 13/17 0/0 0/0 0/0 0/0 3/6 0/0 0/0 0/0 0/0 0/0 0/0	\$ 0 0 0 0 0 0 0 0 0 0 0 0 0 0 0 0 0	28:17 Pts: 138 83 30 30 24 24 20 18 12 6 6 6
Safeties VG. TIME OF POSSES CORING ilce, Jerry Versching, Ray Versching, Ray Versching, Ray Versching, Roy Versching, Roy Versching, Roy Versching, Roy Versching, Roy Versching, Roger Vertaman, Tom Brockhaus, Jeff Brank, John Heller, Ron Cherry, Tony Versching, Versching Versching, Versching V	TDs 23 0 5 5 4 4 0 3 3 2 1 1 1 1 1 1 1	1 0 0 0 0 3 1 0 0 0 0 1 1 0 0 0 1	22 0 5 5 1 3 0 3 3 0 0 1 0	0 0 0 0 0 0 0 0 0 0	0 0 0 0 0 0 0 0 0 0	0 0 0 0 0 0 0 0 0 0 0 0	0 0 0 0 0 0 0 0 0 0 0	31:43 PAT 0/0 44/46 0/0 0/0 0/0 0/0 11/13 0/0 0/0 0/0 0/0 0/0 0/0 0/0 0/0 0/0	0/0 13/17 0/0 0/0 0/0 0/0 3/6 0/0 0/0 0/0 0/0 0/0 0/0 0/0	\$ 0 0 0 0 0 0 0 0 0 0 0 0 0 0 0 0 0 0 0	28:17 Pts 138 83 30 30 24 24 20 18 18 66 66
Safeties WG. TIME OF POSSES CORING lice, Jerry Versching, Ray Jerk, Dwight Vilson, Mike Fraig, Roger Jethman, Tom Frockhaus, Jeff Frank, John Jeller, Ron Fribbs, Joe Cherry, Tony Frier, Terry McLemore, Dana Montone, Carl Montana, Joe Lodgers, Del	TDs 23 0 5 5 4 4 0 3 3 2 1 1 1 1 1 1 1 1	1 0 0 0 0 3 1 0 0 0 0 1 1 1 0 0 0 1 1 1	22 0 5 5 1 3 0 3 3 0 0 1 0 0 0	0 0 0 0 0 0 0 0 0 0	0 0 0 0 0 0 0 0 0 0 0	0 0 0 0 0 0 0 0 0 0 0 0 0	0 0 0 0 0 0 0 0 0 0 0 0	31:43 PAT 0/0 44/46 0/0 0/0 0/0 0/0 11/13 0/0 0/0 0/0 0/0 0/0 0/0 0/0 0/0 0/0 0/	0/0 13/17 0/0 0/0 0/0 0/0 3/6 0/0 0/0 0/0 0/0 0/0 0/0 0/0 0/0	\$ 0 0 0 0 0 0 0 0 0 0 0 0 0 0 0 0 0 0 0	28:17 Pts 138 833 30 30 24 24 20 18 12 6 6 6 6 6
Safeties VG. TIME OF POSSES CORING Lice, Jerry Versching, Ray Versching, Rop Versching, Soper Versching, John Versching, Soper Versching, Versching Ver	TDs 23 0 5 5 4 4 0 3 3 2 1 1 1 1 1 1 1 1 1	1 0 0 0 0 3 1 0 0 0 0 1 1 1 1 1	22 0 5 5 1 3 0 0 0 1 0 0 0 0	0 0 0 0 0 0 0 0 0 0 0 0	0 0 0 0 0 0 0 0 0 0 0 0 0	0 0 0 0 0 0 0 0 0 0 0 0 0 0 0 0 0	0 0 0 0 0 0 0 0 0 0 0 0 0	31:43 PAT 0/0 44/46 0/0 0/0 0/0 0/0 0/0 11/13 0/0 0/0 0/0 0/0 0/0 0/0 0/0 0/0 0/0 0/	0/0 13/17 0/0 0/0 0/0 0/0 3/6 0/0 0/0 0/0 0/0 0/0 0/0 0/0 0/0	\$ 0 0 0 0 0 0 0 0 0 0 0 0 0 0 0 0 0 0 0	28:17 Pts 138 83 30 30 24 20 18 12 6 6 6 6 6
Safeties NG. TIME OF POSSES CORING Nice, Jerry Versching, Ray Clark, Dwight Vilson, Mike Craig, Roger Nathman, Tom Rockhaus, Jeff Frank, John Heller, Ron Cribbs, Joe Cherry, Tony Greer, Terry McLemore, Dana Monroe, Carl Montana, Joe Nodgers, Del Stevens, Mark Taylor, John	TDs 23 0 55 4 4 0 3 3 2 1 1 1 1 1 1 1	1 0 0 0 3 1 0 0 0 1 1 0 0 0 1 1 1 0	22 0 5 5 1 3 0 0 1 0 0 0 0 0	0 0 0 0 0 0 0 0 0 0 0 0 0 0 0 0 0	0 0 0 0 0 0 0 0 0 0 0 0 0 0 0 0 0 0	0 0 0 0 0 0 0 0 0 0 0 0 0 0 0 0 0 0 0	0 0 0 0 0 0 0 0 0 0 0 0 0 0 0	31:43 PAT 0/0 44/46 0/0 0/0 0/0 0/0 0/0 0/0 0/0 0/0 0/0 0/	0/0 13/17 0/0 0/0 0/0 0/0 3/6 0/0 0/0 0/0 0/0 0/0 0/0 0/0 0/0 0/0 0	\$ 0 0 0 0 0 0 0 0 0 0 0 0 0 0 0 0 0 0 0	28:17 Pts 138 83 30 30 24 20 18 12 6 6 6 6 6
Safeties NG. TIME OF POSSES CORING Nice, Jerry Versching, Ray Jeark, Dwight Vilson, Mike Craig, Roger Anthman, Tom Brockhaus, Jeff Brank, John Jeller, Ron Cribbs, Joe Cherry, Tony Greer, Terry McLemore, Dana Monroe, Carl Montana, Joe Rodgers, Del Braylor, John Vells, Mike	TDs 23 0 5 5 4 4 0 3 3 2 1 1 1 1 1 1 1 1 1 1 1	1 0 0 0 3 1 0 0 0 1 1 0 0 0 1 1 1 0 0	$\begin{array}{cccccccccccccccccccccccccccccccccccc$	0 0 0 0 0 0 0 0 0 0 0 0 0 0 0 0 0 0 0 0	0 0 0 0 0 0 0 0 0 0 0 0 0 0 0 0 0 0 0	0 0 0 0 0 0 0 0 0 0 0 0 0 0 0 0 0 0 0	0 0 0 0 0 0 0 0 0 0 0 0 0 0 1 1 *	31:43 PAT 0/0 44/46 0/0 0/0 0/0 0/0 0/0 0/0 0/0 0/0 0/0 0/	0/0 13/17 0/0 0/0 0/0 0/0 3/6 0/0 0/0 0/0 0/0 0/0 0/0 0/0 0/0 0/0 0	\$ 0 0 0 0 0 0 0 0 0 0 0 0 0 0 0 0 0 0 0	Piss 17 Piss 138 833 300 304 244 200 18 18 18 18 18 18 18 18 18 18 18 18 18
Safeties VAG. TIME OF POSSES GCORING Rice, Jerry Versching, Ray Vark, Dwight Vilson, Mike Craig, Roger Rathman, Tom Brockhaus, Jeff Frank, John Heller, Ron Cribbs, Joe Cherry, Tony Greer, Terry McLemore, Dana Monroe, Carl Montana, Joe Rodgers, Del Stevens, Mark Faylor, John Vells, Mike Foung, Steve	TDs 23 0 55 4 4 0 3 3 2 1 1 1 1 1 1 1 1 1	1 0 0 0 3 1 0 0 0 1 1 0 0 0 1 1 0 0 1	22 0 5 5 1 3 0 0 1 0 0 0 0 0 0 0 0 0 0		0 0 0 0 0 0 0 0 0 0 0 0 0 0 0 0 0 0 0	0 0 0 0 0 0 0 0 0 0 0 0 0 0 0 0 0 0 0	0 0 0 0 0 0 0 0 0 0 0 0 0 1 * 0	31:43 PAT 0/0 44/46 0/0 0/0 0/0 0/0 0/0 11/13 0/0 0/0 0/0 0/0 0/0 0/0 0/0 0/0 0/0 0/	0/0 13/17 0/0 0/0 0/0 0/0 3/6 0/0 0/0 0/0 0/0 0/0 0/0 0/0 0/0 0/0 0	\$ 0 0 0 0 0 0 0 0 0 0 0 0 0 0 0 0 0 0 0	Piss 17 Piss 138 833 300 304 244 200 18 18 18 18 18 18 18 18 18 18 18 18 18
Safeties NG. TIME OF POSSES CORING lice, Jerry Versching, Ray Clark, Dwight Vilson, Mike Craig, Roger lathman, Tom Brockhaus, Jeff Frank, John teller, Ron Cribbs, Joe Cherry, Tony Greer, Terry McLemore, Dana Monroe, Carl Montana, Joe lodgers, Del Stevens, Mark Faylor, John Vells, Mike Young, Steve Guller, Jeff	TDs 23 0 5 5 5 4 4 4 0 0 3 3 3 2 2 1 1 1 1 1 1 1 1 1 1 1 1 1 1 1	1 0 0 0 3 1 0 0 0 1 1 0 0 0 1 1 0 0 1	22 0 5 5 1 3 0 0 1 0 0 0 0 0 0 0 0 0 0 0 0 0 0 0		0 0 0 0 0 0 0 0 0 0 0 0 0 0 0 0 0 0	0 0 0 0 0 0 0 0 0 0 0 0 0 0 0 0 0 0 0	0 0 0 0 0 0 0 0 0 0 0 0 0 1 * 0 0 0 0 0	31:43 PAT 0/0 44/46 0/0 0/0 0/0 0/0 0/0 11/13 0/0 0/0 0/0 0/0 0/0 0/0 0/0 0/0 0/0 0/	0/0 13/17 0/0 0/0 0/0 0/0 3/6 0/0 0/0 0/0 0/0 0/0 0/0 0/0 0/0 0/0 0	\$ 0 0 0 0 0 0 0 0 0 0 0 0 0 0 0 0 0 1	Pts:17 Pts:300 Pts:17 Pts:138 138 300 300 24 24 200 18 12 66 66 66 66 66 66 66 66 66 66 66 66 66
Safeties NG. TIME OF POSSES CORING lice, Jerry Versching, Ray Jark, Dwight Vilson, Mike Craig, Roger lathman, Tom Brockhaus, Jeff rrank, John Heller, Ron Cribbs, Joe Cherry, Tony Greer, Terry McLemore, Dana Monroe, Carl Montana, Joe Lodgers, Del Cevens, Mark Faylor, John Vells, Mike Oung, Steve	TDs 23 0 55 4 4 0 3 3 2 1 1 1 1 1 1 1 1 1	1 0 0 0 3 1 0 0 0 1 1 0 0 0 1 1 0 0 1	22 0 5 5 1 3 0 0 1 0 0 0 0 0 0 0 0 0 0		0 0 0 0 0 0 0 0 0 0 0 0 0 0 0 0 0 0 0	0 0 0 0 0 0 0 0 0 0 0 0 0 0 0 0 0 0 0	0 0 0 0 0 0 0 0 0 0 0 0 0 1 * 0	31:43 PAT 0/0 44/46 0/0 0/0 0/0 0/0 0/0 11/13 0/0 0/0 0/0 0/0 0/0 0/0 0/0 0/0 0/0 0/	0/0 13/17 0/0 0/0 0/0 0/0 3/6 0/0 0/0 0/0 0/0 0/0 0/0 0/0 0/0 0/0 0	\$ 0 0 0 0 0 0 0 0 0 0 0 0 0 0 0 0 0 0 0	Piss 17 Piss 138 833 300 304 244 200 18 18 18 18 18 18 18 18 18 18 18 18 18

RUSHING	Att	Yds	Avg	LG TD
Craig, Roger Cribbs. Joe	215 70	815 300	3.8 4.3	25 3 20 1
Rathman, Tom	62	257	4.2	35 1
Young, Steve Montana, Joe	26 35	190 141	7.3 4.0	29t 1 20 1
Sydney, Harry	29	125	4.3	15 0
Varajon, Mike	18 13	82 65	4.6 5.0	11 0 16 1
Cherry, Tony Rice, Jerry	8	51	6.4	17 1
Hardy, Andre	7 11	48 46	6.9 4.2	14 0 15 1
Rodgers, Del Stevens, Mark	10	45	4.5	16 1
<i>DuBose, Doug</i> Monroe, Carl	10 2	33 26	3.3 13.0	11 0 17 0
Flagler, Terrence	6	11	1.8	5 0
Frank, John Blount. Ed	1 1	2 0	2.0 0.0	2 0
49ERS	524	2,237	4.3	35 11
OPPONENTS RECEIVING	429 No	1,611 Yds	3.8 Avg	57 8 LG TD
Craig, Roger	66	492	7.5	35t 1
Rice, Jerry Rathman, Tom	65 30	1,078 329	16.6 11.0	57t 22 29 3
Wilson, Mike	29	450	15.5	46t 5
Frank, John Clark, Dwight	26 24	296 290	11.4 12.1	27 3 40t 5
Francis, Russ	22	202	9.2	19 0
Heller, Ron Taylor, John	12 9	165 151	13.8 16.8	39t 3 34 0
Cribbs, Joe	9	70	7.8	16 0
Greer, Terry Gladney, Tony	6 4	111 60	18.5 15.0	50 1 19 0
DuBose, Doug	4	37	9.3	14 0
Monroe, Carl <i>Varajon, Mike</i>	3 3	66 25	22.0 8.3	39t 1 12 0
Rodgers, Del	2	45	22.5	24 0
Jones, Brent Flagler, Terrence	2 2	35 28	17.5 14.0	22 0 24 0
Dressel, Chris	1	8	8.0	8 0
Hardy, Andre Margerum, Ken	1 1	7 7	7.0 7.0	7 0 7 0
Sydney, Harry	1	3	3.0	3 0
49ERS Opponents	322 224	3,955 2,771	12.3 12.4	57t 44 63t 13
INTERCEPTIONS	No	Yds	Avg	LG TD
Lott, Ronnie Griffin, Don	5 5	62 1	12.4 0.2	34 0 1 0
McLemore, Dana	2	35	17.5	25 0
McKyer, Tim Courtney, Matt	2 1	0 30	0.0 30.0	0 0 30 0
Williamson, Carlton	1 1	17	17.0 16.0	17 0 16 0
Walter, Mike Turner, Keena	1	16 15	15.0	15 0
Martin, Derrick	1 1	12 11	12.0	12 0 11 0
Cousineau, Tom Nixon, Tory	1	5	11.0 5.0	5 0
Shell, Todd	1 1	1 0	1.0	1 0 0 0
Fahnhorst, Jim Holmoe, Tom	i	0	0.0 0.0	0 0
McColl, Milt 49ERS	1 25	0 205	0.0 8.2	0 0 34 0
OPPONENTS	14	258	18.4	38 0
KICKOFF RETURNS Rodgers, Del	No 17	Yds 358	Avg 21.1	LG TD 50 0
Cribbs, Joe	13	327	25.2	92t 1
Sydney, Harry Monroe, Carl	12 5	243 91	20.3 18.2	30 0 24 0
Flagler, Terrence	3	31	10.3	16 0
Rathman, Tom McLemore,Dana	2 1	37 23	18.5 23.0	21 0 23 0
Henley, Thomas	1	21	21.0	21 0
Varajon, Mike 49ERS	1 55	13 1,144	13.0 20.8	13 0 92t 1
OPPONENTS	76	1,598	21.0	97t 1
PUNT RETURNS McLemore, Dana	No 21		Yds Avg 265 12.6	
Griffin, Don	9	2	79 8.8	
Martin, Derrick Pollard, Darryl	2 1	0 0	12 6.0 0 0.0	
Taylor, John	1	0	9 9.0	
49ERS Opponents	34 29	10	365 10.7 195 6.7	26 1
PUNTING Runager May	No 55			20 LG Blk 13 56 1
Runager, Max Asmus, Jim	12	384 32	2.0 1	3 51 0
49ERS OPPONENTS				16 56 1 13 68 1
PASSING Att	Comp F	ct Yds	LG TD	Int QB
Montana, Joe 398 Young, Steve 69		3.8 3,054 3.6 570	57t 31 50t 10	13 102.1 0 120.8
Gagliano, Bob 29	16 55	5.2 229	50 1	1 78.1
Stevens, Mark 4 Sydney, Harry 1	2 50 1 100).0 52).0 50	39t 1 50t 1	0 135.4 0 158.3
49ERS 501	322 64	1.3 3,955	57t 44	14 106.2
OPPONENTS 467	224 48	3.0 2,771	63t 13	25 53.8



		1988 (10-6/13-6)	
	NF	C West Champions – World Champio	ons
		Bill Walsh, Coach	
W	34	at New Orleans (66,357), S-4	33
W	20	at New York Giants (75,948), S-11	17
L	17	Atlanta (60,168), S-18	34
W	38	at Seattle (62,382), S-25	7
W	20	Detroit (58,285), 0-2	13
L	13	Denver (61,711), 0-9	(OT) 16
W	24	at L.A. Rams (65,450), 0-16	21
L	9	at Chicago (65,293), MON/0-24	10
W	24	Minnesota (60,738), 0-30	21
L	23	at Phoenix (64,544), N-6	24
L	3	L.A. Raiders (54,448), N-13	9
W	37	Washington (59,268), MON/N-21	21
W		at San Diego (51,484), N–27	10
W	13	at Atlanta (44,048), D-4	3
W		New Orleans (62,977), D-11	17
L	16	L.A. Rams (62,444), SUN /D-18	38
	369		294
		NFC PLAYOFF - JAN. 1	
		(at San Francisco – Candlestick Park)	
W	34	Minnesota (61,848)	9
		NFC CHAMPIONSHIP - JAN. 8	
		(at Chicago – Soldier Field)	
W	28	at Chicago (66,946)	3
		SUPER BOWL XXIII - JAN. 22	
		(at Miami – Joe Robbie Stadium)	4.0
W	20	Cincinnati (75,129)	16

TEAM STATISTIC								49ers			Opp
TOTAL FIRST DO								326			277
By Rush	0							141			90
By Passi	0							167			160
By Pena								18			27
TOTAL YARDS GA								5,900			,575
By Rush								2,523			,588
By Passi TOTAL PLAYS FR			ACE					3,377			,987
	IUIVI SUKI	IVIIVI	AGE					1,076		- 1	,013 441
Rushes	Gain Per	Du	ah					527 4.8			3.6
NET YARDS PASS		Hu	SH					4.6 3,377		9	
	Silva Attempted	1						502		2	,987 530
								293			292
	Complete Complete							58.4			55.1
Had Inte		;u						14			22
Times S								47			42
	acked empting t	n Da	occ.					298			297
PUNTS	ompung u	UIC	100					80			86
	dage of F	Punt	2					3,093		3	,522
Average	0	uiii	.0					38.7			41.0
KICKOFF RETURI								55			73
	ds Returr	ned						978		1	,362
	Length o		eturn	ı				17.8			18.7
PENALTIES	3							115			76
Yards Pe	enalized							986			603
FUMBLES								27			30
Own Fur	nbles Re	cove	ered					15			16
Opponer	nts' Fumb	les	Rec	overe	d			14			12
FIELD GOALS								27			18
Field Go	als Attem	pte	d					38			24
TOTAL POINTS S	CORED							369			294
Touchdo	wns Sco	red						41			34
Touchdo	wns Rusl	hing	J					18			8
Touchdo	wns Pass	sing						21			25
Touchdo	wn Retur	ns						2			1
Extra Po	ints							40			34
Safeties								1			1
AVG. TIME OF PO	OSSESSIO	N						30:31		2	9:29
SCORING	TDs	Ru	Pa	Int	Fu	KO	Pu	PAT	FG	s	Pts
Cofer, Mike	0		0	0	0	0		40/41		0	
Craig, Roger	10	9	1	0	0	0	0	0/0	0/0	0	60
Rice, Jerry	10	1	9	0	0	0	0	0/0	0/0	0	60
Tardin Islan		_	_	_	_	_	_	0.10	0.10	_	~ 4

Rice, Jerry Taylor, John

Frank, John

Montana, Joe

Rookie Names in Italics

(continued)						
SCORING		Ru Pa			AT FG S	
Wilson, Mike	3		0 0		/0 0/0 0	
DuBose, Doug	2		0 0		/0 0/0 0	. –
Jones, Brent	2		0 0		/0 0/0 0	
Rathman, Tom	2		0 0		/0 0/0 0	. –
McIntyre, Guy	1		0 0		/0 0/0 0	
Young, Steve	1		0 0		/0 0/0 0	_
Haley, Charles	(0 0 0 0		/0 0/0 1	2 369
49ERS Opponents	41 34		1 0		/41 27/38 1 /34 18/24 1	
RUSHING	34	Att	Yds	Avg	/34 10/24 1 LG	TD
Craig, Roger		310	1.502	4.8	46t	9
Rathman, Tom		102	427	4.2	26	2
Young, Steve		27	184	6.8	49t	1
Montana, Joe		38	132	3.5	15	3
DuBose, Doug		24	116	4.8	37t	2
Rice, Jerry		13	107	8.2	29	1
Sydney, Harry		9	50	5.6	13	0
Flagler, Terrence		3	5	1.7	4	0
Helton, Barry		1	0	0.0	0	0
49ERS		527	2,523	4.8	49t	18
OPPONENTS		441	1,588	3.6	36t	8
RECEIVING		No	Yds	Avg	LG	TD
Craig, Roger		76	534	7.0	22	1
Rice, Jerry		64	1,306	20.4	96t	9
Rathman, Tom		42	382	9.1	24	0
Wilson, Mike		33	405	12.3	31	3
Frank, John		16	195	12.2	38	3
Taylor, John		14	325	23.2	73t	2
Heller, Ron		14	140	10.0	22	0
Greer, Terry		8	120	15.0	31	0
Jones, Brent		8	57	7.1	18t	2
DuBose, Doug		6	57	9.5	13	0
Flagler, Terrence		4	72	18.0	57	0
Chandler, Wes		4	33	8.3	9	0
Sydney, Harry		2	18	9.0	9	0
McIntyre, Guy		1	17	17.0	17t	1
Nicholas, Calvin		1	14	14.0	14	0
49ERS						
		293	3,675	12.5	96t	21
OPPONENTS		292	3,284	11.3	67t	25
OPPONENTS INTERCEPTIONS		292 No	3,284 Yds	11.3 Avg	67t LG	25 TD
OPPONENTS INTERCEPTIONS McKyer, Tim		292 No 7	3,284 Yds 11	11.3 Avg 1.6	67t LG 7	25 TD 0
OPPONENTS INTERCEPTIONS McKyer, Tim Lott, Ronnie		292 No 7 5	3,284 Yds 11 59	11.3 Avg 1.6 11.8	67t LG 7 44	25 TD 0 0
OPPONENTS INTERCEPTIONS McKyer, Tim Lott, Ronnie Fuller, Jeff		292 No 7 5 4	3,284 Yds 11 59 18	11.3 Avg 1.6 11.8 4.5	67t LG 7 44 10	25 TD 0 0 0
OPPONENTS INTERCEPTIONS McKyer, Tim Lott, Ronnie Fuller, Jeff Holmoe, Tom		292 No 7 5 4	3,284 Yds 11 59 18	11.3 Avg 1.6 11.8 4.5 0.0	67t LG 7 44 10 0	25 TD 0 0 0
OPPONENTS INTERCEPTIONS McKyer, Tim Lott, Ronnie Fuller, Jeff Holmoe, Tom Wright, Eric		292 No 7 5 4 2 2	3,284 Yds 11 59 18 0 -2	11.3 Avg 1.6 11.8 4.5 0.0 -1.0	67t LG 7 44 10 0	25 TD 0 0 0 0
OPPONENTS INTERCEPTIONS McKyer, Tim Lott, Ronnie Fuller, Jeff Holmoe, Tom Wright, Eric Turner, Keena		292 No 7 5 4 2 2	3,284 Yds 11 59 18 0 -2 2	11.3 Avg 1.6 11.8 4.5 0.0 -1.0 2.0	67t LG 7 44 10 0 0	25 TD 0 0 0 0 0
OPPONENTS INTERCEPTIONS McKyer, Tim Lott, Ronnie Fuller, Jeff Holmoe, Tom Wright, Eric Turner, Keena Carter, Michael		292 No 7 5 4 2 2 1	3,284 Yds 11 59 18 0 -2 2	11.3 Avg 1.6 11.8 4.5 0.0 -1.0 2.0	67t LG 7 44 10 0 0 2	25 TD 0 0 0 0 0 0
OPPONENTS INTERCEPTIONS McKyer, Tim Lott, Ronnie Fuller, Jeff Holmoe, Tom Wright, Eric Turner, Keena Carter, Michael 49ERS		292 No 7 5 4 2 2 1 1	3,284 Yds 11 59 18 0 -2 2 0	11.3 Avg 1.6 11.8 4.5 0.0 -1.0 2.0 0.0	67t LG 7 44 10 0 0 2 0	25 TD 0 0 0 0 0 0 0
OPPONENTS INTERCEPTIONS McKyer, Tim Lott, Ronnie Fuller, Jeff Holmoe, Tom Wright, Eric Turner, Keena Carter, Michael 49ERS OPPONENTS	I S	292 No 7 5 4 2 2 1 1 22 14	3,284 Yds 11 59 18 0 -2 2 0 88 185	11.3 Avg 1.6 11.8 4.5 0.0 -1.0 2.0 0.0 4.0	67t LG 7 44 10 0 2 0 44 47t	25 TD 0 0 0 0 0 0 0 0 0 0
OPPONENTS INTERCEPTIONS McKyer, Tim Lott, Ronnie Fuller, Jeff Holmoe, Tom Wright, Eric Turner, Keena Carter, Michael 49ERS OPPONENTS KICKOFF RETURN	IS	292 No 7 5 4 2 2 1 1 22 14 No	3,284 Yds 11 59 18 0 -2 2 0 88 185 Yds	11.3 Avg 1.6 11.8 4.5 0.0 -1.0 2.0 0.0 4.0 13.2 Avg	67t LG 7 44 10 0 2 0 44 47t LG	25 TD 0 0 0 0 0 0 0 0 0 0
OPPONENTS INTERCEPTIONS McKyer, Tim Lott, Ronnie Fuller, Jeff Holmoe, Tom Wright, Eric Turner, Keena Carter, Michael 49ERS OPPONENTS KICKOFF RETURN DuBose, Doug	IS	292 No 7 5 4 2 2 1 1 22 14	3,284 Yds 11 59 18 0 -2 2 0 88 185 Yds 608	11.3 Avg 1.6 11.8 4.5 0.0 -1.0 2.0 0.0 4.0 13.2 Avg	67t LG 7 44 10 0 2 0 44 47t	25 TD 0 0 0 0 0 0 0 0 0 0
OPPONENTS INTERCEPTIONS McKyer, Tim Lott, Ronnie Fuller, Jeff Holmoe, Tom Wright, Eric Turner, Keena Carter, Michael 49ERS OPPONENTS KICKOFF RETURN DuBose, Doug Taylor, John	IS	292 No 7 5 4 2 2 1 1 22 14 No 32	3,284 Yds 11 59 18 0 -2 2 0 88 185 Yds	11.3 Avg 1.6 11.8 4.5 0.0 -1.0 2.0 0.0 4.0 13.2 Avg	67t LG 7 444 10 0 2 0 44 47t LG 44	25 TD 0 0 0 0 0 0 0 0 0 0 1 TD
OPPONENTS INTERCEPTIONS McKyer, Tim Lott, Ronnie Fuller, Jeff Holmoe, Tom Wright, Eric Turner, Keena Carter, Michael 49ERS OPPONENTS KICKOFF RETURN DuBose, Doug	NS	292 No 7 5 4 2 2 1 1 22 14 No 32	3,284 Yds 11 59 18 0 -2 2 0 888 185 Yds 608 225	11.3 Avg 1.6 11.8 4.5 0.0 -1.0 2.0 0.0 4.0 13.2 Avg 19.0 18.8	67t LG 7 444 10 0 2 0 44 47t LG 44 29	25 TD 0 0 0 0 0 0 0 0 0 0 0 0 0
OPPONENTS INTERCEPTIONS McKyer, Tim Lott, Ronnie Fuller, Jeff Holmoe, Tom Wright, Eric Turner, Keena Carter, Michael 49ERS OPPONENTS KICKOFF RETURN DUBose, Doug Taylor, John Rodgers, Del Craig, Roger	NS.	292 No 7 5 4 2 2 1 1 22 14 No 32 12 6	3,284 Yds 11 59 18 0 -2 2 0 88 185 Yds 608 225 98	11.3 Avg 1.6 11.8 4.5 0.0 -1.0 2.0 0.0 4.0 13.2 Avg 19.0 18.8 16.3	67t LG 7 444 10 0 2 0 44 47t LG 44 29 24	25 TD 0 0 0 0 0 0 0 0 0 0 0 0 0 0 0 0 0 0
OPPONENTS INTERCEPTIONS McKyer, Tim Lott, Ronnie Fuller, Jeff Holmoe, Tom Wright, Eric Turner, Keena Carter, Michael 49ERS OPPONENTS KICKOFF RETURN DuBose, Doug Taylor, John Rodgers, Del	us.	292 No 7 5 4 2 2 1 1 22 14 No 32 12 6 2	3,284 Yds 11 59 18 0 -2 2 0 88 185 Yds 608 225 98 32	11.3 Avg 1.6 11.8 4.5 0.0 -1.0 2.0 0.0 4.0 13.2 Avg 19.0 18.8 16.3	67t LG 7 444 10 0 2 0 44 47t LG 44 29 24	25 TD 0 0 0 0 0 0 0 0 0 0 0 0 0 0 0 0 0 0
OPPONENTS INTERCEPTIONS McKyer, Tim Lott, Ronnie Fuller, Jeff Holmoe, Tom Wright, Eric Turner, Keena Carter, Michael 49ERS OPPONENTS KICKOFF RETURN DuBose, Doug Taylor, John Rodgers, Del Craig, Roger Sydney, Harry	II S	292 No 7 5 4 2 2 1 1 22 14 No 32 12 6 2	3,284 Yds 11 59 18 0 -2 2 0 88 185 Yds 608 225 98 32 8	11.3 Avg 1.6 11.8 4.5 0.0 -1.0 2.0 0.0 4.0 13.2 Avg 19.0 18.8 16.3 16.0 8.0	67t LG 7 444 10 0 2 0 44 47t LG 44 29 24 17 8	25 TD 0 0 0 0 0 0 0 0 0 0 0 0 0 0 0 0 0 0
OPPONENTS INTERCEPTIONS McKyer, Tim Lott, Ronnie Fuller, Jeff Holmoe, Tom Wright, Eric Turner, Keena Carter, Michael 49ERS OPPONENTS KICKOFF RETURN DUBOSE, Doug Taylor, John Rodgers, Del Craig, Roger Sydney, Harry Thomas, Chuck	N N N N N N N N N N N N N N N N N N N	292 No 7 5 4 2 2 1 1 22 14 No 32 12 6 2 1	3,284 Yds 11 59 18 0 -2 2 0 88 185 Yds 608 225 98 32 8 5	11.3 Avg 1.6 11.8 4.5 0.0 -1.0 2.0 0.0 4.0 13.2 Avg 19.0 18.8 16.3 16.0 8.0	67t LG 7 444 10 0 2 0 44 47t LG 44 29 24 17 8 5	25 TD 0 0 0 0 0 0 0 0 0 0 0 0 0 0 0 0 0 0
OPPONENTS INTERCEPTIONS McKyer, Tim Lott, Ronnie Fuller, Jeff Holmoe, Tom Wright, Eric Turner, Keena Carter, Michael 49ERS OPPONENTS KICKOFF RETURN DUBose, Doug Taylor, John Rodgers, Del Craig, Roger Sydney, Harry Thomas, Chuck Wilson, Mike	N N N N N N N N N N N N N N N N N N N	292 No 7 5 4 2 2 1 1 22 14 No 32 12 6 2 1 1	3,284 Yds 11 59 18 0 -2 2 0 88 185 Yds 608 225 98 32 8 5 2	11.3 Avg 1.6 11.8 4.5 0.0 -1.0 2.0 0.0 4.0 13.2 Avg 19.0 18.8 16.3 16.0 5.0 2.0	67t LG 7 444 10 0 0 44 47t LG 44 29 24 17 8 5	25 TD 0 0 0 0 0 0 0 0 0 0 0 0 0 0 0 0 0 0 0
OPPONENTS INTERCEPTIONS McKyer, Tim Lott, Ronnie Fuller, Jeff Holmoe, Tom Wright, Eric Turner, Keena Carter, Michael 49ERS OPPONENTS KICKOFF RETURN DUBose, Doug Taylor, John Rodgers, Del Craig, Roger Sydney, Harry Thomas, Chuck Wilson, Mike 49ERS	is	292 No 7 5 4 2 2 1 1 1 22 14 No 32 12 6 2 1 1 1 5 5	3,284 Yds 11 59 18 0 -2 2 0 88 185 Yds 608 225 98 32 8 5 2 978 1,362 FC	11.3 Avg 1.6 11.8 4.5 0.0 -1.0 2.0 0.0 4.0 13.2 Avg 19.0 18.8 16.3 16.0 8.0 2.0 17.8 18.7	67t LG 7 444 10 0 0 44 47t LG 44 29 24 17 8 5 2 44	25 TD 0 0 0 0 0 0 0 0 0 0 0 0 0 0 0 0 0 0
OPPONENTS INTERCEPTIONS McKyer, Tim Lott, Ronnie Fuller, Jeff Holmoe, Tom Wright, Eric Turner, Keena Carter, Michael 49ERS OPPONENTS KICKOFF RETURN DuBose, Doug Taylor, John Rodgers, Del Craig, Roger Sydney, Harry Thomas, Chuck Wilson, Mike 49ERS OPPONENTS	is	292 No 7 5 4 2 2 1 1 1 22 14 No 32 12 6 2 1 1 1 5 5 7	3,284 Yds 11 59 18 0 -2 2 0 88 185 Yds 608 225 98 32 8 5 2 978 1,362 FC 7	11.3 Avg 1.6 11.8 4.5 0.0 -1.0 2.0 0.0 4.0 13.2 Avg 19.0 18.8 16.3 16.0 8.0 5.0 17.8 18.7 Yds	67t LG 7 444 10 0 0 44 47t LG 44 29 24 17 8 5 2 44 40	25 TD 0 0 0 0 0 0 0 0 0 0 0 0 0 0 0 0 0 0
OPPONENTS INTERCEPTIONS McKyer, Tim Lott, Ronnie Fuller, Jeff Holmoe, Tom Wright, Eric Turner, Keena Carter, Michael 49ERS OPPONENTS KICKOFF RETURN DuBose, Doug Taylor, John Rodgers, Del Craig, Roger Sydney, Harry Thomas, Chuck Wilson, Mike 49ERS OPPONENTS PUNT RETURNS Taylor, John Chandler, Wes	NS STATES	292 No 7 5 4 2 2 1 1 22 14 No 32 12 6 2 1 1 1 55 73 No 44 6	3,284 Yds 11 59 18 0 -2 2 0 88 185 Yds 608 225 98 32 8 5 2 978 1,362 FC 7 5	11.3 Avg 1.6 11.8 4.5 0.0 -1.0 2.0 0.0 4.0 13.2 Avg 19.0 18.8 16.3 16.0 8.0 2.0 17.8 18.7 Yds 556 28	67t LG 7 444 10 0 0 2 0 44 47t LG 44 29 24 17 8 5 2 44 40 Avg LG 12.6 95t 4.7	25 TD 0 0 0 0 0 0 0 0 0 0 0 0 0 0 0 0 0 0
OPPONENTS INTERCEPTIONS McKyer, Tim Lott, Ronnie Fuller, Jeff Holmoe, Tom Wright, Eric Turner, Keena Carter, Michael 49ERS OPPONENTS KICKOFF RETURN DUBOSE, Doug Taylor, John Rodgers, Del Craig, Roger Sydney, Harry Thomas, Chuck Wilson, Mike 49ERS OPPONENTS PUNT RETURNS Taylor, John Chandler, Wes Griffin, Don	યુંડ	292 No 7 5 4 2 2 1 1 22 14 No 32 12 6 2 1 1 1 5 5 7 3 8 7 8 8 9 9 1 9 1 9 1 9 1 9 1 9 1 9 1 9 1 9	3,284 Yds 11 59 18 0 -2 2 0 88 185 Yds 608 225 98 32 978 1,362 FC 7 5 3	11.3 Avg 1.6 11.8 4.5 0.0 -1.0 2.0 0.0 4.0 13.2 Avg 19.0 18.8 16.3 16.0 8.0 2.0 17.8 18.7 Yds 556 28 28	67t LG 7 444 10 0 0 44 47t LG 44 29 24 17 8 5 2 44 40 LG 40 LG 12.6 95t 4.7 13	25 TD 0 0 0 0 0 0 0 0 0 0 0 0 0 0 0 0 0 0
OPPONENTS INTERCEPTIONS McKyer, Tim Lott, Ronnie Fuller, Jeff Holmoe, Tom Wright, Eric Turner, Keena Carter, Michael 49ERS OPPONENTS KICKOFF RETURN DUBose, Doug Taylor, John Rodgers, Del Craig, Roger Sydney, Harry Thomas, Chuck Wilson, Mike 49ERS OPPONENTS Taylor, John Chandler, Wes Griffin, Don 49ERS	us	292 No 7 5 4 2 2 1 1 22 14 No 32 12 6 2 1 1 1 55 73 No 44 6 4 4 5 5 7	3,284 Yds 11 59 18 0 -2 2 0 88 185 Yds 608 225 98 32 978 1,362 FC 7 5 3 15	11.3 Avg 1.6 11.8 4.5 0.0 -1.0 0.0 0.0 4.0 13.2 Avg 19.0 18.8 16.3 16.0 5.0 2.0 17.8 18.7 Yds 556 28 28 612	67t LG 7 444 10 0 0 2 0 44 47t LG 44 29 24 17 8 5 2 44 40 Avg 12.6 95t 4.7 13 7.0 10 11.3 95t	25 TD 0 0 0 0 0 0 0 0 0 0 0 0 0 0 0 0 0 0
OPPONENTS INTERCEPTIONS McKyer, Tim Lott, Ronnie Fuller, Jeff Holmoe, Tom Wright, Eric Turner, Keena Carter, Michael 49ERS OPPONENTS KICKOFF RETURN DUBose, Doug Taylor, John Rodgers, Del Craig, Roger Sydney, Harry Thomas, Chuck Wilson, Mike 49ERS OPPONENTS PUNT RETURNS Taylor, John Chandler, Wes Griffin, Don 49ERS OPPONENTS	us	292 No 7 5 4 2 2 1 1 22 14 No 32 12 6 2 1 1 1 55 73 No 44 6 4 4 5 5 7	3,284 Yds 11 59 18 0 -2 2 0 88 185 Yds 608 225 98 32 978 1,362 FC 7 5 3 15 10	11.3 Avg 1.6 11.8 4.5 0.0 -1.0 2.0 0.0 4.0 13.2 Avg 19.0 18.8 16.3 16.0 5.0 2.0 17.8 18.7 Yds 556 28 28 612 426	67t LG 7 444 10 0 0 2 0 44 47t LG 44 29 24 17 8 5 2 44 40 LG 12.6 95t 13 7.0 11.3 95t 9.1	25 TD 0 0 0 0 0 0 0 0 0 0 0 0 0 0 0 0 0 0
OPPONENTS INTERCEPTIONS McKyer, Tim Lott, Ronnie Fuller, Jeff Holmoe, Tom Wright, Eric Turner, Keena Carter, Michael 49ERS OPPONENTS KICKOFF RETURN DUBose, Doug Taylor, John Rodgers, Del Craig, Roger Sydney, Harry Thomas, Chuck Wilson, Mike 49ERS OPPONENTS PUNT RETURNS Taylor, John Chandler, Wes Griffin, Don 49ERS OPPONENTS PUNTING	us	292 No 7 5 4 2 2 1 1 22 14 No 32 12 6 2 1 1 1 55 73 No 44 6 4 5 4 7	3,284 Yds 11 59 18 0 -2 2 0 88 185 Yds 608 225 98 322 978 1,362 FC 7 5 3 15 10 Yds	11.3 Avg 1.6 11.8 4.5 0.0 -1.0 0.0 4.0 13.2 Avg 19.0 18.8 16.3 16.0 2.0 17.8 18.7 Yds 556 28 28 612 426 Avg TB	67t LG 7 444 10 0 0 2 0 44 47t LG 44 29 24 17 8 5 2 44 40 Avg LG 12.6 95t 4.7 13 7.0 10 11.3 95t 9.1 LG	25 TD 0 0 0 0 0 0 0 0 0 0 0 0 0 0 0 0 0 0
OPPONENTS INTERCEPTIONS McKyer, Tim Lott, Ronnie Fuller, Jeff Holmoe, Tom Wright, Eric Turner, Keena Carter, Michael 49ERS OPPONENTS KICKOFF RETURN DUBose, Doug Taylor, John Rodgers, Del Craig, Roger Sydney, Harry Thomas, Chuck Wilson, Mike 49ERS OPPONENTS PUNT RETURNS Taylor, John Chandler, Wes Griffin, Don 49ERS OPPONENTS PUNTING Helton, Barry	I IS	292 No 7 5 4 2 2 1 1 1 22 14 No 32 12 6 2 1 1 1 55 73 No 44 6 4 5 4 7 8 7 8 7 8 8 8 8 8 8 8 8 8 8 8 8 8 8	3,284 Yds 11 59 18 0 -2 2 0 88 185 Yds 608 225 98 32 8 5 2 978 1,362 FC 7 5 3 15 10 Yds 3,069 3	11.3 Avg 1.6 11.8 4.5 0.0 -1.0 2.0 0.0 4.0 13.2 Avg 19.0 18.8 16.3 16.0 2.0 17.8 18.7 Yds 556 28 28 612 426 Avg TB 99.3 5	67t LG 7 444 10 0 0 2 0 44 47t LG 44 29 24 17 8 5 2 44 40 Avg LG 12.6 95t 4.7 13 7.0 10 11.3 95t 9.1 LG 22 53	25 TD 0 0 0 0 0 0 0 0 0 0 0 0 0 0 0 0 0 0
OPPONENTS INTERCEPTIONS McKyer, Tim Lott, Ronnie Fuller, Jeff Holmoe, Tom Wright, Eric Turner, Keena Carter, Michael 49ERS OPPONENTS KICKOFF RETURN DuBose, Doug Taylor, John Rodgers, Del Craig, Roger Sydney, Harry Thomas, Chuck Wilson, Mike 49ERS OPPONENTS PUNT RETURNS Taylor, John Chandler, Wes Griffin, Don 49ERS OPPONENTS PUNTING Helton, Barry Runager, Max	us.	292 No 7 5 4 2 2 1 1 1 22 14 No 32 12 6 2 1 1 1 55 73 No 44 6 4 4 5 4 7 8 7 8 1 1 1 1 1 1 1 1 1 1 1 1 1 1 1 1	3,284 Yds 11 59 18 0 -2 2 0 88 185 Yds 608 225 98 32 8 5 2 978 1,362 FC 7 5 3 15 10 Yds 3,069 3 4 2 4 2	11.3 Avg 1.6 11.8 4.5 0.0 -1.0 2.0 0 4.0 13.2 Avg 19.0 18.8 16.3 16.0 2.0 17.8 18.7 Yds 556 28 28 612 426 Avg TB 39.3 5 24.0 0	67t LG 7 444 10 0 0 44 47t LG 44 29 24 17 8 5 2 44 40 Avg LG 12.6 95t 4.7 13 7.0 10 11.3 95t 9.1 LG 22 53 0 24	25 TD 0 0 0 0 0 0 0 0 1 TD 0 0 0 0 0 0 0 0 0 0 0 0 0 0 0 0 0 0
OPPONENTS INTERCEPTIONS McKyer, Tim Lott, Ronnie Fuller, Jeff Holmoe, Tom Wright, Eric Turner, Keena Carter, Michael 49ERS OPPONENTS KICKOFF RETURN DuBose, Doug Taylor, John Rodgers, Del Craig, Roger Sydney, Harry Thomas, Chuck Wilson, Mike 49ERS OPPONENTS PUNT RETURNS Taylor, John Chandler, Wes Griffin, Don 49ERS OPPONENTS PUNTING Helton, Barry Runager, Max 49ERS	us .	292 No 7 5 4 2 2 1 1 1 22 14 No 32 12 6 2 1 1 1 55 73 No 44 6 4 4 54 7 8 7 8 1 7 8 1 7 8 1 8 1 8 1 8 1 8 1 8	3,284 Yds 11 59 18 0 -2 2 0 88 185 Yds 608 225 98 32 8 5 2 978 1,362 FC 7 5 3 15 10 Yds 3,069 24 2 3,093 3	11.3 Avg 1.6 11.8 4.5 0.0 -1.0 2.0 0.0 4.0 13.2 Avg 19.0 18.8 16.3 16.0 2.0 17.8 18.7 Yds 556 28 28 28 612 426 Avg TB 89.3 5 24.0 0 89.2 5	67t LG 7 444 10 0 44 47t LG 44 29 24 17 8 5 2 44 40 Avg LG 12.6 95t 4.7 13 7.0 10 11.3 95t 11-20 LG 22 53 0 24 22 53	25 TD 0 0 0 0 0 0 0 0 0 0 0 0 0 0 0 0 0 0
OPPONENTS INTERCEPTIONS McKyer, Tim Lott, Ronnie Fuller, Jeff Holmoe, Tom Wright, Eric Turner, Keena Carter, Michael 49ERS OPPONENTS KICKOFF RETURN DuBose, Doug Taylor, John Rodgers, Del Craig, Roger Sydney, Harry Thomas, Chuck Wilson, Mike 49ERS OPPONENTS PUNT RETURNS Taylor, John Chandler, Wes Griffin, Don 49ERS OPPONENTS PUNTING Helton, Barry Runager, Max 49ERS OPPONENTS		292 No 7 5 4 2 2 1 1 22 14 No 32 12 6 2 1 1 1 55 73 No 44 6 4 4 5 7 8 1 7 8 8 1 9 1 1 1 7 8 1 8 1 8 1 8 1 8 1 8 1 8 1 8 1	3,284 Yds 11 59 18 0 -2 2 0 88 185 Yds 608 225 98 32 8 5 2 978 1,362 FC 7 5 3 15 10 Yds 3,069 3 3,522 4 3 3,093 3 3,522 4	11.3 Avg 1.6 11.8 4.5 0.0 -1.0 2.0 0.0 4.0 13.2 Avg 19.0 18.8 16.3 16.0 2.0 2.0 17.8 18.7 Yds 556 28 28 28 28 612 426 426 426 426 41.0 0 39.2 5 11.0 5	67t LG 7 444 10 0 0 2 0 444 47t LG 44 29 24 17 8 5 2 44 40 Avg 12.6 95t 4.7 13 7.0 10 11.3 95t 9.1 1-20 LG 22 53 0 24 22 53 21 57	25 TD 0 0 0 0 0 0 0 0 0 0 0 0 0 0 0 0 0 0
OPPONENTS INTERCEPTIONS McKyer, Tim Lott, Ronnie Fuller, Jeff Holmoe, Tom Wright, Eric Turner, Keena Carter, Michael 49ERS OPPONENTS KICKOFF RETURN DUBOSE, Doug Taylor, John Rodgers, Del Craig, Roger Sydney, Harry Thomas, Chuck Wilson, Mike 49ERS OPPONENTS PUNT RETURNS Taylor, John Chandler, Wes Griffin, Don 49ERS OPPONENTS PUNTING Helton, Barry Runager, Max 49ERS OPPONENTS PASSING	Att	292 No 7 5 4 2 2 1 1 1 22 14 No 32 12 6 2 1 1 1 55 73 No 44 6 4 54 47 No 78 86 Comp	3,284 Yds 11 59 18 0 -2 2 0 88 185 Yds 608 225 978 32 978 1,362 FC 7 5 3 15 10 Yds 3,069 3 3,522 4 Pct Y	11.3 Avg 1.6 11.8 4.5 0.0 -1.0 2.0 0.0 4.0 13.2 Avg 19.0 18.8 16.3 16.0 2.0 17.8 18.7 Yds 556 28 28 612 426 Avg 18.3 5 4.0 5 4.0 5 5 5 6 8 18.6 8 6 8 6 8 6 8 6 8 6 8 6 8 6 8 8 8 8	67t LG 7 444 10 0 0 44 47t LG 44 29 24 17 8 5 2 44 40 LG 12.6 95t 4.7 7.0 10 11.3 95t 9.1 1-20 LG 22 53 21 57 TD Int	25 TD 0 0 0 0 0 0 0 0 0 0 0 0 0 0 0 0 0 0
OPPONENTS INTERCEPTIONS McKyer, Tim Lott, Ronnie Fuller, Jeff Holmoe, Tom Wright, Eric Turner, Keena Carter, Michael 49ERS OPPONENTS KICKOFF RETURN DUBose, Doug Taylor, John Rodgers, Del Craig, Roger Sydney, Harry Thomas, Chuck Wilson, Mike 49ERS OPPONENTS Taylor, John Chandler, Wes Griffin, Don 49ERS OPPONENTS PUNT ING Helton, Barry Runager, Max 49ERS OPPONENTS PUNTAING Helton, Barry Runager, Max 49ERS OPPONENTS PASSING Montana, Joe	Att 397	292 No 7 5 4 2 2 1 1 1 22 14 No 32 12 6 2 1 1 1 55 73 No 44 6 4 54 47 No 78 86 Comp 238	3,284 Yds 11 59 18 0 -2 2 0 88 185 Yds 608 225 98 32 978 1,362 FC 7 5 3 15 10 Yds 3,069 3 3,522 4 Pct 7 60.0 2,9	11.3 Avg 1.6 11.8 4.5 0.0 -1.0 0.0 0.0 4.0 13.2 Avg 19.0 18.8 16.3 16.0 5.0 2.0 17.8 18.7 Yds 556 612 426 Avg 18.9 556 612 426 18.9 612 618 619 618 619 619 619 619 619 619 619 619 619 619	67t LG 7 444 10 0 0 2 0 44 47t LG 44 29 24 17 8 5 2 44 40 40 LG 12.6 95t 4.7 13 7.0 10 11.3 95t 9.1 41 I-20 LG 22 53 0 24 22 53 0 10 11.5 57 TD lnt 18 10	25 TD 0 0 0 0 0 0 0 0 0 0 0 0 0 0 0 0 0 0
OPPONENTS INTERCEPTIONS McKyer, Tim Lott, Ronnie Fuller, Jeff Holmoe, Tom Wright, Eric Turner, Keena Carter, Michael 49ERS OPPONENTS KICKOFF RETURN DUBose, Doug Taylor, John Rodgers, Del Craig, Roger Sydney, Harry Thomas, Chuck Wilson, Mike 49ERS OPPONENTS PUNT RETURNS Taylor, John Chandler, Wes Griffin, Don 49ERS OPPONENTS PUNTING Helton, Barry RHONG Helton, Barry RHONG Montana, Joe Young, Steve	Att 397 101	292 No 7 5 4 2 2 1 1 22 14 No 32 12 6 2 1 1 1 55 73 No 44 6 4 54 47 No 78 1 79 86 Comp 238 54	3,284 Yds 11 59 18 0 -2 2 0 88 185 Yds 608 225 98 8 5 2 978 1,362 FC 7 5 3 15 10 Yds 3,069 3 3,522 4 2 3,093 3,522 9ct Yet 60.0 2,9 53.5 6	11.3 Avg 1.6 11.8 4.5 0.0 -1.0 0.0 0.0 4.0 13.2 Avg 19.0 18.8 16.3 16.0 5.0 2.0 17.8 18.7 Yds 28 28 612 426 Avg 18.9.3 5 5 ds LG 81 96t 80 73t	67t LG 7 444 10 0 0 44 47t LG 44 29 24 17 8 5 2 44 40 12.6 95t 12.6 95t 11.3 95t 9.1 1-20 LG 22 53 0 24 22 53 0 24 21 57 TD Int 18 10 3 3	25 TD 0 0 0 0 0 0 0 0 0 0 0 0 0 0 0 0 0 0
OPPONENTS INTERCEPTIONS McKyer, Tim Lott, Ronnie Fuller, Jeff Holmoe, Tom Wright, Eric Turner, Keena Carter, Michael 49ERS OPPONENTS KICKOFF RETURN DUBose, Doug Taylor, John Rodgers, Del Craig, Roger Sydney, Harry Thomas, Chuck Wilson, Mike 49ERS OPPONENTS PUNT RETURNS Taylor, John Chandler, Wes Griffin, Don 49ERS OPPONENTS PUNTING Helton, Barry Runager, Max 49ERS OPPONENTS PASSING Montana, Joe Young, Steve Rice, Jerry	Att 397 101 3	292 No 7 5 4 2 2 1 1 22 14 No 32 12 6 2 1 1 1 55 73 No 44 6 4 54 47 No 78 1 78 6 6 78 1 78 1 78 1 78 1 78 1 78	3,284 Yds 11 59 18 0 -22 0 88 185 Yds 608 225 98 322 978 1,362 FC 7 5 3 15 10 Yds 3,069 3,069 3,069 3,093 3,522 Pet Ye 60.0 2,9 53.5 6 33.3	11.3 Avg 1.6 11.8 4.5 0.0 -1.0 2.0 0.0 4.0 13.2 Avg 19.0 18.8 16.3 16.0 5.0 2.0 17.8 18.7 Yds 556 28 28 612 426 Avg 18.9.3 5 54.0 0 0 19.0 5 11.1 0 5 6 8 10 6 10 11 10 11 10 11 10 11 10 11 11 11 11	67t LG 7 444 10 0 0 44 47t LG 44 29 24 17 8 5 2 44 40 Avg 12.6 95t 47 13 7.0 10 11.3 95t 9.1 1-20 LG 22 53 0 24 22 53 0 24 21 57 TD Int 18 10 3 3 0 1	25 TD 0 0 0 0 0 0 0 0 0 0 0 0 0 0 0 0 0 0
OPPONENTS INTERCEPTIONS McKyer, Tim Lott, Ronnie Fuller, Jeff Holmoe, Tom Wright, Eric Turner, Keena Carter, Michael 49ERS OPPONENTS KICKOFF RETURN DUBose, Doug Taylor, John Rodgers, Del Craig, Roger Sydney, Harry Thomas, Chuck Wilson, Mike 49ERS OPPONENTS PUNT RETURNS Taylor, John Chandler, Wes Griffin, Don 49ERS OPPONENTS PUNTING Helton, Barry Runager, Max 49ERS OPPONENTS PUNTING Helton, Barry Runager, Max 49ERS OPPONENTS PONENTS PONENTS PONENTS PUNTING Helton, Barry Runager, Max 49ERS OPPONENTS PASSING Montana, Joe Young, Steve Rice, Jerry Sydney, Harry	Att 397 3101 3	292 No 7 5 4 2 2 1 1 1 22 14 No 32 12 6 2 1 1 1 55 73 No 44 6 4 54 47 No 78 1 79 86 Comp 2 38 5 5 6 6 7 8 8 8 8 8 8 8 8 8 8 8 8 8 8 8 8 8	3,284 Yds 11 59 18 0 -2 2 0 88 185 Yds 608 225 98 32 978 1,362 FC 7 5 3 15 10 Yds 3,069 24 2 3,093 3,522 4 Pct Y 60 0 2,9 53.5 6 33.3 0.0	11.3 Avg 1.6 11.8 4.5 0.0 -1.0 2.0 0.0 4.0 13.2 Avg 19.0 18.8 16.3 16.0 2.0 17.8 18.7 Yds 556 28 28 612 426 Avg 19.3 5 420 5 426 5 11.0 5 681 96t 881 96t 880 73t 14 14 0 0	67t LG 7 444 10 0 0 2 0 44 47t LG 44 29 24 17 8 5 2 44 40 Avg LG 12.6 95t 4.7 13 95t 9.1 1-20 LG 22 53 0 24 22 53 0 24 22 57 TD Int 18 10 3 3 0 1 0 0	25 TD 0 0 0 0 0 0 0 0 0 0 0 0 0 0 0 0 0 0
OPPONENTS INTERCEPTIONS McKyer, Tim Lott, Ronnie Fuller, Jeff Holmoe, Tom Wright, Eric Turner, Keena Carter, Michael 49ERS OPPONENTS KICKOFF RETURN DUBOSE, DOUG Taylor, John Rodgers, Del Craig, Roger Sydney, Harry Thomas, Chuck Wilson, Mike 49ERS OPPONENTS PUNT RETURNS Taylor, John Chandler, Wes Griffin, Don 49ERS OPPONENTS PUNTING Helton, Barry Runager, Max 49ERS OPPONENTS PASSING Montana, Joe Young, Steve Rice, Jerry Sydney, Harry 49ERS	Att 397 101 3	292 No 7 5 4 2 2 1 1 22 14 No 32 12 6 2 1 1 1 55 73 No 44 6 4 54 47 No 78 1 78 6 6 78 1 78 1 78 1 78 1 78 1 78	3,284 Yds 11 59 18 0 -22 0 88 185 Yds 608 225 98 322 978 1,362 FC 7 5 3 15 10 Yds 3,069 3,069 3,069 3,093 3,522 Pet Ye 60.0 2,9 53.5 6 33.3	11.3 Avg 1.6 11.8 4.5 0.0 -1.0 2.0 0.0 4.0 13.2 Avg 19.0 18.8 16.3 16.0 2.0 17.8 18.7 Yds 556 28 612 426 Avg 19.3 5 54.0 0 19.2 5 5 11.0 5 ds 80 75 14 14 0 0 75 96t	67t LG 7 444 10 0 0 44 47t LG 44 29 24 17 8 5 2 44 40 Avg 12.6 95t 47 13 7.0 10 11.3 95t 9.1 1-20 LG 22 53 0 24 22 53 0 24 21 57 TD Int 18 10 3 3 0 1	25 TD 0 0 0 0 0 0 0 0 0 0 0 0 0 0 0 0 0 0

0/0 0 24

0/0 0 18

0/0 0 18

4 0 2 0 0 0 2 0/0

3 0 3 0 0 0 0 0 0/0 3 3 0 0 0 0 0 0 0/0



	NFO	1989 (14-2/17-2) C West Champions – World Champions	
		George Seifert, Coach	
W	30	at Indianapolis (60,111), S-10	24
W	20	at Tampa Bay (64,087), S-17	10
W	38	at Philadelphia (66,042), S-24	28
L	12	Los Angeles Rams (64,250), 0-1	13
W	24	at New Orleans (60,488), 0-8	20
W	31	at Dallas (61,077), 0-15	14
W	37	New England (70,000), 0-22+	20
W	23	at New York Jets (62,805), 0-29	10
W	31	New Orleans (60,667), MON/N-6	13
W	45	Atlanta (59,914), N-12	,
L	17	Green Bay (62,219), N-19	2
W	34	New York Giants (63,461), MON/N-27	2
W	23	at Atlanta (43,128), D-3	10
W	30	at Los Angeles Rams (67,959), MON/D-11	2
W	21	Buffalo (60,927), D-17	10
W	26	Chicago (60,207), D-24	(
	442		253
		NFC PLAYOFF - JAN. 6	
		(at San Francisco – Candlestick Park)	
W	41	Minnesota (64,585)- SAT	13
		NFC CHAMPIONSHIP - JAN. 14	
		(at San Francisco – Candlestick Park)	
W	30	Los Angeles Rams (64,769)	3
		SUPER BOWL XXIV - JAN. 28	
	,	at New Orleans – Louisiana Superdome)	
W	55	Denver (72,919)	10
+ Ga - Od	ame play	/ed at Stanford Stadium due to Bay Area eartho	luak

TEAM STATISTIC TOTAL FIRST DOV	_							49ers 350			Opp 283		
By Rushi								124			203 76		
By Passir								209			178		
By Penali								17			29		
TOTAL YARDS GA								6,268		4.	618		
By Rushi								1,966			383		
By Passir								4,302			235		
TOTAL PLAYS FRO	OM SCRI	MM	AGE					1,021			979		
Rushes								493			372		
Average	Gain Per	Rus	sh					4.0			3.7		
NET YARDS PASS	ING							4,302		3,	235		
Passes A	ttempted	b						483			564		
Passes C								339			316		
		ed						70.2 11		į	56.0		
	Percent Completed Had Intercepted										21		
Times Sa		_						45			43		
Lost Atte	mpting t	o Pa	ISS					282			333		
PUNTS								55			74		
Total Yard	0	unt	S					2,226			875		
Average KICKOFF RETURN								40.5		,	38.9 76		
Total Yard		and						51 954		1			
Average			turn					18.7		1,435 18.9			
PENALTIES	Lengur	יו חכ	tuiii					10.7		75			
Yards Per	nalized							922			581		
FUMBLES	iuiizou							32			34		
Own Fur	bles Re	COVE	ered					18			18		
Opponen				overe	ed			16			14		
FIELD GOALS					-			29			23		
Field Goa	ls Attem	pted	d					36			31		
TOTAL POINTS SO	CORED							442			253		
Touchdov	vns Sco	red						51			26		
Touchdov	vns Rus	hing						14			9		
Touchdov								35			15		
Touchdov		าาร						2			2		
Extra Poi	nts							49			26		
Safeties								0			1		
AVG. TIME OF PO	SSESSI0	N						31:45		28	3:15		
SCORING	TDs	Ru	Pa	Int	Fu	ко	Pu	PAT	FG	S	Pts		
Cofer, Mike	0		0	0	0	0	0	49/51	29/36	0	136		
Rice, Jerry	17	0	17	0	0	0	0	0/0	0/0	0	102		
Taylor, John	10	0	10	0	0	0	0	0/0	0/0	0	60		
Craig, Roger	7	6	1	0	0	0	0	0/0	0/0	0	42		
Jones, Brent	4	0	4	0	0	0	0	0/0	0/0	0	24		
Montana, Joe	3	3	0	0	0	0	0	0/0	0/0	0	18		
Rathman, Tom	2	1	1	0	0	0	0	0/0	0/0	0	12		
Rookie Names in h	talics												

(continued)				
(continued) SCORING	TDs Ru Pa	Int Fu k	(O Pu PAT	FG S Pts
Young, Steve	2 2 0	0 0	0 0 0/0	0/0 0 12
Flagler, Terrence	1 1 0	0 0	0 0 0/0	0/0 0 6
Haley, Charles	1 0 0	0 1	0 0 0/0	0/0 0 6
Henderson, Keith	1 1 0	0 0	0 0 0/0	0/0 0 6
Jackson, Johnny* Walls, Wesley	1 0 0	0 0 0 0	0 0 0/0 0/0	0/0 0 6 0/0 0 6
Wilson, Mike	1 0 1	0 0	0 0 0/0	0/0 0 6
49ERS	51 14 35	0 1		29/36 0 442
OPPONENTS	26 9 15	0 1	0 1** 26/26	23/31 1 253
	**rcvrd blkd pu	nt		
RUSHING	Att	Yds	Avg	LG TD
Craig, Roger Rathman, Tom	271 79	1,054 305	3.9 3.9	27 6 13 1
Montana, Joe	79 49	227	4.6	19 3
Flagler, Terrence	33	129	3.9	29t 1
Young, Steve	38	126	3.3	22 2
Sydney, Harry	9	56	6.2	18 0
Rice, Jerry Henderson, Keith	5 7	33 30	6.6 4.3	17 0 11t 1
Taylor, John	1	6	6.0	6 0
Helton, Barry	1	0	0.0	0 0
49ERS	493	1,966	4.0	29t 14
OPPONENTS	372	1,383	3.7	23 9
RECEIVING	No	Yds	Avg	LG TD
Rice, Jerry	82 73	1,483 616	18.1 8.4	68t 17 36 1
Rathman, Tom Taylor, John	60	1,077	18.0	95t 10
Craig, Roger	49	473	9.7	44 1
Jones, Brent	40	500	12.5	36t 4
Wilson, Mike	9	103	11.4	19 1
Sydney, Harry Flagler, Terrence	9 6	71 51	7.9 8.5	13 0 30 0
Walls, Wesley	4	16	4.0	9 1
Henderson, Keith	3	130	43.3	78 0
Williams, Jamie	3	38	12.7	17 0
Greer, Terry	1	26	26.0	26 0
49ERS OPPONENTS	339 316	4,584 3,568	13.5 11.3	95t 35 65t 15
INTERCEPTIONS	No	Yds	Avg	LG TD
Lott, Ronnie	5	34	6.8	28 0
Brooks, Chet	3	31	10.3	19 0
Wright, Eric	2	37	18.5	23 0
Jackson, Johnny	2	35	17.5	19 0
Griffn, Don Turner, Keena	2 1	6 42	3.0 42.0	3 0 42 0
Holmoe, Tom	i	23	23.0	23 0
McKyer, Tim	1	18	18.0	18 0
Romanowski, Bill	1	13	13.0	13 0
Pollard, Darryl	1 1	12 10	12.0 10.0	12 0 10 0
Millen, Matt DeLong, Keith	1	10	1.0	1 0
49ERS	21	262	12.5	42 0
OPPONENTS	11	140	12.7	35 0
KICKOFF RETURN	S No	Yds	Avg	LG TD
Flagler, Terrence	32	643	20.1	41 0
Tillman, Spencer Sydney, Harry	10 3	206 16	20.6 5.3	60 0 16 0
Taylor, John	2	51	25.5	27 0
Henderson, Keith	2	21	10.5	13 0
Greer, Terry	1	17	17.0	17 0
Jackson, Johnny 49ERS	1 51	0 954	0.0	0 0 60 0
OPPONENTS	76	1,435	18.7 18.9	37 0
PUNT RETURNS	No	FC	Yds Avg	LG TD
Taylor, John	36	20	417 11.6	37 0
Greer, Terry	1	0	3 3.0	3 0
Griffin, Don Romanowski, Bill	1 1	0 0	9 9.0 0 0.0	9 0 0 0
49ERS	39	20	429 11.0	3 7 0
OPPONENTS	35	4	361 10.3	22 0
PUNTING	No		Avg TB I-2	
Helton, Barry	55 55	*		3 56 1
49ERS Opponents	55 74			3 56 1 8 57 0
		Pct Yds		Int QB
		0.2 3,521		8 112.4
	92 64 6	9.6 1,001	50t 8	3 120.8
Bono, Steve		0.0 62		0 157.9
		0.2 4,584 6.0 3,568		11 114.8 21 68.5
OFFUNENTS 3	J 310 3	6.0 3,568	, 031 13	£1 00.0

Montana, Joe Rathman, Tom Rookie Names in Italics





		1990 (14-2/15-3)	
		NFC West Champions	
		George Seifert, Coach	
W	13	at New Orleans (68,629), MON/S-10	12
W	26	Washington (64,287), S-16	13
W	19	Atlanta (62,858), S-23	13
_	_	BYE, S-30	_
W	24	at Houston (59,931), 0-7	21
W	45	at Atlanta (57,921), 0-14	35
W	27	Pittsburgh (64,301), 0-21	7
W	20	Cleveland (63,672), 0-28	17
W	24	at Green Bay (58,835), N-4	20
W	24	at Dallas (62,966), SUN /N-11	6
W	31	Tampa Bay (62,221), N-18	7
L	17	Los Angeles Rams (62,633), N-25	28
W	7	New York Giants (66,092), MON/D-3	3
W	20	at Cincinnati (60,084), D–9	(OT) 17
W	26	at Los Angeles Rams (65,619), MON/D-1	7 10
L	10	New Orleans (60,112), D-23	13
W	20	at Minnesota (51,590), D-30	17
	353		239
		NFC PLAYOFF - JAN. 12	
		(at San Francisco – Candlestick Park)	
W	28	Washington (65,292)-SAT	10
		NFC CHAMPIONSHIP - JAN. 20	
		(at San Francisco – Candlestick Park)	

TEAM STATISTIC	-							49ers			Opp
TOTAL FIRST DO								324			250
By Rushi								107			77
By Passir								201			157
By Penal								16			16
TOTAL YARDS GA								5,895			,273
By Rushi								1,718			,258
By Passir								4,177		3	,015
TOTAL PLAYS FR	UW SCRI	IVIIV	AGE					1,074			919
Rushes		_						454			353
Average		Rus	sh					3.8		_	3.6
NET YARDS PASS								4,177		3	,015
Passes A								583			522
Passes C								360			265
Percent (ed						61.8			50.8
Had Inter								16			17
Times Sa								37			44
Lost Atte	mpting t	o Pa	iss					194			263
PUNTS								70			82
Total Yard		Punt	S					2,537			,280
Average	-							36.2			40.0
KICKOFF RETURN								53			66
Total Yard								965			,284
Average	Length o	of Re	eturr	1				18.2			19.5
PENALTIES								104			85
Yards Per	nalized							828			641
FUMBLES								24			21
Own Fun								10			7
Opponen	ts' Fumb	oles	Rec	overe	ed			14			14
FIELD GOALS								24			19
Field Goa		pte	d					36			23
TOTAL POINTS S	CORED							353			239
Touchdo								40			26
Touchdo			,					12			7
Touchdo	vns Pass	sing						28			17
Touchdo	vn Retur	ns						0			2
Extra Poi	nts							39			26
Safeties								1			0
AVG. TIME OF PO	SSESSI0	N						32:49		2	7:11
SCORING	TDs	Ru	Pa	Int	Fu	KO	Pu	PAT	FG	S	Pts
Cofer, Mike	0	0	0	0	0	0	0	39/39	24/36	0	111
Rice, Jerry	13	0	13	0	0	0	0	0/0	0/0		78
Rathman, Tom	7	7	0	0	0	0		0/0	0/0	0	42
Taylor, John	7	0	7	0	0	0	0	0/0	0/0	0	42
Jones, Brent	5	0	5	0	0	0	0	0/0	0/0	0	30
Rookie Names in I	_	,		,	•	,	,	0.0	5. 5	•	

Sydney, Harry Sherrard, Mike Craig, Roger Carter, Dexter Montana, Joe Turner, Keena 49ERS	Os Ru Pa 3 2 1 2 0 2 1 1 0 1 1 0 1 1 0 0 0 0 40 12 28 26 7 17	Int Fu P 0 0 0 0 0 0 0 0 0 0 0 0 0 0 0 0 1 0		FG S Pts 0/0 0 18 0/0 0 12 0/0 0 6 0/0 0 6 0/0 0 6 0/0 1 2 24/36 1 353 19/23 0 239
RUSHING	Att	Yds	Avg	LG TD
Carter, Dexter Craig, Roger	114 141	460 439	4.0 3.1	74t 1 26 1
Rathman, Tom	101	318	3.2	22 7
Sydney, Harry Montana, Joe	35 40	166 162	4.7 4.1	19 2 20 1
Young, Steve	15	159	10.6	31 0
Henderson, Keith Rice, Jerry	6 2	14 0	2.3 0.0	9 0 2 0
49ERS	454	1,718	3.8	74t 12
OPPONENTS	353	1,258	3.6	27 7
RECEIVING Rice, Jerry	No 100	Yds 1,502	Avg 15.0	LG TD 64t 13
Jones, Brent	56	747	13.3	67t 5
Taylor, John Rathman, Tom	49 48	748 327	15.3 6.8	78t 7 28 0
Carter, Dexter	25	217	8.7	26 0
Craig, Roger Sherrard, Mike	25 17	201 264	8.0 15.5	31 0 43t 2
Sydney, Harry	10	116	11.6	23t 1
Williams, Jamie Wilson, Mike	9 7	54 89	6.0 12.7	9 0 34 0
Lewis, Ron	5	44	8.8	14 0
Walls, Wesley	5 4	27	5.4	11 0
Henderson, Keith 49ERS	360	35 4,371	8.7 12.1	9 0 78t 28
OPPONENTS	265	3,278	12.4	75t 17
INTERCEPTIONS Waymar Days	No 7	Yds 64	Avg	LG TD 24 0
Waymer, Dave Griffin, Don	3	32	9.1 10.7	23 0
Lott, Ronnie	3	26	8.7	15 0
Lewis, Kevin Plummer, Bruce (Den/S	1 SF) 1	28 16	28.0 16.0	28 0 16 0
Davis, Eric	1	13	13.0	13 0
Millen, Matt Pollard, Darryl	1 1	8	8.0 0.0	8 0 0 0
49ERS	17	171	10.1	28 0
OPPONENTS	16	176	11.0	65t 1
KICKOFF RETURNS Carter, Dexter	No 41	Yds 783	Avg 19.1	LG TD 35 0
Tillman, Spencer	6 2	111	18.5 16.5	30 0
Sydney, Harry Williams, Jamie	2	33 7	3.5	19 0 7 0
Walls, Wesley Griffin, Don	1 1	16	16.0	16 0
49ERS	53	15 965	15.0 18.2	15 0 35 0
OPPONENTS	66	1,284	19.5	50 0
PUNT RETURNS Taylor, John	No 26	FC 5	Yds Avg 212 8.2	
Griffin, Don	16	8	105 6.6	
<i>Davis, Eric</i> Wilson, Mike	5 1	3 0	38 7.6 1 1.0	
49ERS	48	16	356 7.4	
OPPONENTS	30	13	215 7.2	20 0
PUNTING Helton, Barry	No 69		Avg TB I– 36.8 8	20 LG Blk 15 56 1
49ERS	70	2,537 3	86.2 8	15 56 1
OPPONENTS	82	•		15 59 0
PASSING Att Montana, Joe 520		Pct Yds 1.7 3,944		Int QB 16 89.0
Young, Steve 62	38 6	1.3 427	7 34t 2	0 92.6
Helton, Barry 1 49ERS 583		0.0		0 79.2 16 89.4
OPPONENTS 522		0.8 3,278		17 67.8

Taylor, John Jones, Brent Rookie Names in Italics





		1991 (10-6)	
		George Seifert, Coach	
L	14	at New York Giants (76,319), MON/S-2	16
W	34	San Diego (60,753), S-8	14
L	14	at Minnesota (59,148), S-15	17
W	27	Los Angeles Rams (63,871), S-22	10
L	6	at Los Angeles Raiders (91,494), S-29	12
_	_	BYE, 0-6	_
L	34	Atlanta (57,343), 0-13	39
W	35	Detroit (61,240), 0-20	3
W	23	at Philadelphia (65,796), 0–27	7
L	14	at Atlanta (51,259), N-3	17
L	3	at New Orleans (68,591), N-10	10
W	14	Phoenix (50,180), N-17	10
W	33	at Los Angeles Rams (61,881), MON/N-25	10
W	38	New Orleans (62,092), D-1	24
W	24	at Seattle (56,711), D-8	22
W	28	Kansas City (62,672), SAT/D-14	14
W	52	Chicago (60,419), MON/D-23	14
	393		239

TEAM STATIST	ICS				4	l9ers			0pp
TOTAL FIRST DO	OWNS					336			260
By Rush	ning					112			86
By Pass	sing					197			155
By Pena	alties					27			19
TOTAL YARDS G	AINED				Ę	5,858		4	,554
By Rush	ning				1	1,861		1	,512
By Pass	sing				3	3,997		3	,042
TOTAL PLAYS FI	ROM SCRIMMAG	ìΕ				986			929
Rushes						440			399
Average	e Gain Per Rush					4.2			3.8
NET YARDS PAS	SING				3	3,997		3	,042
Passes	Attempted					522			499
Passes	Completed					325			267
Percent	Completed					62.3			53.5
Had Into	ercepted					12			12
Times S	Sacked					24			31
	empting to Pass					170			212
PUNTS						56			82
	rdage of Punts				2	2,197			,365
	e Length					39.2			41.0
KICKOFF RETUR						50			66
	rds Returned				1	1,028			,288
	e Length of Retu	rn				20.6			19.5
PENALTIES						114			84
	enalized					902			782
FUMBLES						33			32
	mbles Recovere					14			16
	nts' Fumbles Re	cover	ed			16			19
FIELD GOALS						14			22
	oals Attempted					28			25
TOTAL POINTS						393			239
	owns Scored					50			25
	owns Rushing					19			8
	owns Passing					29			16
	own Returns					2			1
Extra Po						49			23
Safeties						1		-	0
AVG. TIME OF P	USSESSION				3	31:34		2	8:26
SCORING	TDs Ru Pa	a Int	Fu	KO	Pu	PAT	FG	S	Pts

SCORING	TDs	Ru	Pa	Int	Fu	KO	Pu	PAT	FG	S	Pts
Cofer, Mike	0	0	0	0	0	0	0	49/50	14/28	0	91
Rice, Jerry	14	0	14	0	0	0	0	0/0	0/0	0	84
Taylor, John	9	0	9	0	0	0	0	0/0	0/0	0	54
Sydney, Harry	7	5	2	0	0	0	0	0/0	0/0	0	42
Rathman, Tom	6	6	0	0	0	0	0	0/0	0/0	0	36
Carter, Dexter	4	2	1	0	0	1	0	0/0	0/0	0	24
Young, Steve	4	4	0	0	0	0	0	0/0	0/0	0	24
Henderson, Keith	2	2	0	0	0	0	0	0/0	0/0	0	12
Sherrard, Mike	2	0	2	0	0	0	0	0/0	0/0	0	12
Griffin, Don	1	0	0	0	1	0	0	0/0	0/0	0	6
Williams, Jamie	1	0	1	0	0	0	0	0/0	0/0	0	6
Jordan, Darin	0	0	0	0	0	0	0	0/0	0/0	1	2
49ERS	50	19	29	0	1	1	0	49/50	14/28	1	393
OPPONENTS	25	8	16	0	0	1	0	23/25	22/25	0	239
Doolsia Namaa in Italia											

RUSHING		Att	Yd	s Avg	ı LG	TD
Henderson, Keith		137	56		•	2
Young, Steve		66	41			4
Carter, Dexter		85	379			2
Sydney, Harry		57	24			5
Rathman, Tom		63	183			6
Bono, Steve Tillman, Spencer		17 13	41 41			0 0
Rice, Jerry		1		2 2.0		0
Prokop, Joe		i	-10			0
49ERS		440	1,86	1 4.2	53t	19
OPPONENTS		399	1,51	2 3.8	37	8
RECEIVING		No	Yd			TD
Rice, Jerry Taylor, John		80 64	1,200 1,01			14 9
Rathman, Tom		34	280			0
Henderson, Keith		30	30			0
Jones, Brent		27	41			0
Sherrard, Mike		24	290	6 12.3	31	2
Carter, Dexter		23	25	3 11.0	26	1
Williams, Jamie		22	23			1
Sydney, Harry		13	91			2
Beach, Sanjay		4	4:			0
Walls, Wesley		2	2	4 12.0 3 1.5		0 0
Tillman, Spencer 49ERS		325	4,16			29
OPPONENTS		267	3,25			16
			-,			
INTERCEPTIONS		No	Yd	s Avç	j LG	TD
Waymer, Dave		4	7	7 19.3	3 42	0
Lewis, Kevin		2	20			0
Jackson, Johnny		1	1			0
Romanowski, Bill		1		7 7.0		0
Lee, Mark		1		5 5.0 5 5.0		0 0
Whitmore, David Bowles, Todd		1		5 5.0 0 0.0		0
Griffin, Don		1		0.0		0
49ERS		12	12			Ö
OPPONENTS		12	82	2 6.8	37	0
KICKOFF RETURN	IS	No	Yd			TD
Carter, Dexter		37	839			1
Tillman, Spencer Beach, Sanjay		9	13: 3:			0 0
Sydney, Harry		1	1:			0
Whitmore, David		1		7 7.0		0
49ERS		50	1,02			1
OPPONENTS		66	1,28			0
PUNT RETURNS		No		Yds	Avg LG	
Taylor, John		31	14	267	8.6 24	
Bach, Sanjay		10		53	5.3 15	
Lewis, Kevin		1	0	0	0.0	
Griffin, Don 49ERS		0 42		0 320	0.0 0 7.6 24	
OPPONENTS		30		239	8.0 23	
OI I OILLII IO			Ū	200	0.0 20	
PUNTING		No	Yds	Avg TB	I-20 LG	Blk
Prokop, Joe		40		38.5 1		
Mojsiejenko, Ralf		16		41.0 4		
49ERS		56	,	39.2 5		
OPPONENTS		82	3,365	41.0 10	17 58	0
PASSING	Att (Comp	Pct	Yds LG	TD Int	QB
	279	180		517 97t	17 8	101.8
•	237	141		617 78	11 4	88.5
Musgrave, Bill	5	4	80.0	33 15t	1 0	133.8
Sydney, Harry	1	0	0.0	0 0	0 0	39.6
	522	325		167 97t	29 12	96.2
OPPONENTS	499	267	53.5 3,	254 51	16 12	74.5



		4000 (44 0 (45 0)	
		1992 (14-2/15-3)	
		NFC West Champions	
		George Seifert, Coach	
W	31	at New York Giants (74,519), S-6	14
L	31	Buffalo (64,053), S-13	34
W	31	at New York Jets (71,020), S-20	14
W	16	at New Orleans (68,591), SUN /S-27	10
W	27	Los Angeles Rams (63,071), 0-4	24
W	24	at New England (54,126), 0-11	12
W	56	Atlanta (63,302), 0-18	17
_	_	BYE, 0-25	-
L	14	at Phoenix (47,642), N-1	24
W	41	at Atlanta (67,404), MON /N-9	3
W	21	New Orleans (64,895), N-15	20
W	27	at Los Angeles Rams (65,858), N-22	10
W	20	Philadelphia (63,374), N-29	14
W	27	Miami (58,474), D-6	3
W	20	at Minnesota (60,685), D-13	17
W	21	Tampa Bay (60,519), D-19	14
W	24	Detroit (55,907), MON/D-28	6
	431		236
		NFC PLAYOFF - JAN. 9	
		(at San Francisco – Candlestick Park)	
W	20	Washington (64,991)-SAT	13
		NFC CHAMPIONSHIP - JAN. 17	
		(at San Francisco – Candlestick Park)	
L	20	Dallas (64,920)	30

		_			
TEAM STATISTICS	49ers	Opp			
TOTAL FIRST DOWNS	344	277			
By Rushing	135	90			
By Passing	192	174			
By Penalties	17	13			
TOTAL YARDS GAINED	6,195	4,787			
By Rushing	2,315	1,418			
By Passing	3,880	3,369			
TOTAL PLAYS FROM SCRIMMAGE	994	943			
Rushes	482	351			
Average Gain Per Rush	4.8	4.0			
NET YARDS PASSING	3,880	3,369			
Passes Attempted	480	551			
Passes Completed	319	320			
Percent Completed	66.5	58.1			
Had Intercepted	9	17			
Times Sacked	32	41			
Lost Attempting to Pass	174	273			
PUNTS	49	76			
Total Yardage of Punts	1,918	3,134			
Average Length	39.1	41.2			
KICKOFF RETURNS	42	66			
Total Yards Returned	879	1,273			
Average Length of Return	20.9	19.3			
PENALTIES	80	79			
Yards Penalized	636 65				
FUMBLES	29	23			
Own Fumbles Recovered	16	11			
Opponents' Fumbles Recovered	12	13			
FIELD GOALS	18	16			
Field Goals Attempted	27	20			
TOTAL POINTS SCORED	431	236			
Touchdowns Scored	54	27			
Touchdowns Rushing	22	5			
Touchdowns Passing	29	20			
Touchdown Returns	3	2			
Extra Points	53	26			
Safeties	0	0			
AVG. TIME OF POSSESSION	32:19	27:41			
SCORING TDs Ru Pa Int Fu	KO Pu PAT FG	S Pts			
Cofer, Mike 0 0 0 0 0	0 0 53/54 18/27	0 107			
Rice, Jerry 11 1 10 0 0	0 0 0/0 0/0	0 66			
Watters, Ricky 11 9 2 0 0	0 0 0/0 0/0	0 66			
Rathman, Tom 9 5 4 0 0	0 0 0/0 0/0	0 54			
Jones, Brent 4 0 4 0 0	0 0 0/0 0/0	0 24			
Lee, Amp 4 2 2 0 0	0 0 0/0 0/0	0 24			
Young, Steve 4 4 0 0 0	0 0 0/0 0/0	0 24			
Taylor, John 3 0 3 0 0	0 0 0/0 0/0	0 18			
		-			

(continued)				
SCORING	TDs Ru Pa	Int Fu KO	Pu PAT	FG S Pts
Turner, Odessa	2 0 2	0 0 0	0 0/0	0/0 0 12
Carter, Dexter	1 0 1	0 0 0	0 0/0	0/0 0 6
Hanks, Merton	1 0 0	0 0 0	1 0/0	0/0 0 6
Johnson, John	1 0 0	1 0 0	0 0/0	0/0 0 6
	1 1 0			
Logan, Marc			0 0/0	0/0 0 6
Sherrard, Mike	1 0 0	0 1 0	0 0/0	0/0 0 6
Williams, Jamie	1 0 1	0 0 0	0 0/0	0/0 0 6
49ERS	54 22 29	1 1 0	1 53/54	18/27 0 431
OPPONENTS	27 5 20	2 0 0	0 26/27	16/20 0 236
RUSHING	Att	Yds	Avg	LG TD
Watters, Ricky	206	1,013	4.9	43 9
Young, Steve	76	537	7.1	39t 4
Lee, Amp	91	362	4.0	43 2
, ,				
Rathman, Tom	57	194	3.4	17 5
Rice, Jerry	9	58	6.4	26t 1
Logan, Marc	8	44	5.5	26 1
Henderson, Keith	10	37	3.7	9 0
Montana, Joe	3	28	9.3	16 0
Bono, Steve	15	23	1.5	19 0
Taylor, John	1	10	10.0	10 0
Carter, Dexter	4	9	2.3	6 0
Wilmsmeyer, Klaus	2	0	0.0	10 0
		_		
49ERS	482	2,315	4.8	43 22
OPPONENTS	351	1,418	4.0	35 5
RECEIVING	No	Yds	Avg	LG TD
Rice, Jerry	84	1,201	14.3	80t 10
Jones, Brent	45	628	14.0	43 4
Rathman, Tom	44	343	7.8	27t 4
Watters, Ricky	43	405	9.4	35 2
Sherrard, Mike	38	607	16.0	56 0
Taylor, John	25	428	17.1	54t 3
Lee, Amp	20	102	5.1	17 2
Turner, Odessa	9	200	22.2	57 2
Williams, Jamie	7	76	10.9	21 1
Logan, Marc	2	17	8.5	13 0
Carter, Dexter	1	43	43.0	43t 1
Henderson, Keith	1	4	4.0	4 0
49ERS	319	4.054	12.7	80t 29
		4.034	14.1	OUL 29
OPPONENTS	320	4,054 3.642		
OPPONENTS INTERCEPTIONS	320	3,642	11.4	55t 20
INTERCEPTIONS	320 No	3,642 Yds	11.4 Avg	55t 20 LG TD
INTERCEPTIONS Griffin, Don	320 No 5	3,642 Yds 4	11.4 Avg 0.8	55t 20 LG TD 2 0
INTERCEPTIONS Griffin, Don Davis, Eric	320 No 5 3	3,642 Yds 4 52	11.4 Avg 0.8 17.3	55t 20 LG TD 2 0 37 0
INTERCEPTIONS Griffin, Don Davis, Eric Hall, Dana	320 No 5 3 2	3,642 Yds 4 52 34	11.4 Avg 0.8 17.3 17.0	55t 20 LG TD 2 0 37 0 34 0
INTERCEPTIONS Griffin, Don Davis, Eric Hall, Dana Hanks, Merton	320 No 5 3 2 2	3,642 Yds 4 52 34 5	11.4 Avg 0.8 17.3 17.0 2.5	55t 20 LG TD 2 0 37 0 34 0 4 0
INTERCEPTIONS Griffin, Don Davis, Eric Hall, Dana	320 No 5 3 2 2	3,642 Yds 4 52 34	11.4 Avg 0.8 17.3 17.0	55t 20 LG TD 2 0 37 0 34 0 4 0 56t 1
INTERCEPTIONS Griffin, Don Davis, Eric Hall, Dana Hanks, Merton	320 No 5 3 2 2	3,642 Yds 4 52 34 5	11.4 Avg 0.8 17.3 17.0 2.5	55t 20 LG TD 2 0 37 0 34 0 4 0
INTERCEPTIONS Griffin, Don Davis, Eric Hall, Dana Hanks, Merton Johnson, John Roberts, Larry	320 No 5 3 2 2	3,642 Yds 4 52 34 5	11.4 Avg 0.8 17.3 17.0 2.5 56.0	55t 20 LG TD 2 0 37 0 34 0 4 0 56t 1
INTERCEPTIONS Griffin, Don Davis, Eric Hall, Dana Hanks, Merton Johnson, John Roberts, Larry DeLong, Keith	320 No 5 3 2 2 1	3,642 Yds 4 52 34 5 56 19	11.4 Avg 0.8 17.3 17.0 2.5 56.0 19.0 2.0	55t 20 LG TD 2 0 37 0 34 0 4 0 56t 1 19 0
INTERCEPTIONS Griffin, Don Davis, Eric Hall, Dana Hanks, Merton Johnson, John Roberts, Larry DeLong, Keith Brown, Dennis	320 No 5 3 2 2 1 1 1	3,642 Yds 4 52 34 5 56 19 2	11.4 Avg 0.8 17.3 17.0 2.5 56.0 19.0 2.0 0.0	55t 20 LG TD 2 0 37 0 34 0 4 0 56t 1 19 0 2 0 0 0
INTERCEPTIONS Griffin, Don Davis, Eric Hall, Dana Hanks, Merton Johnson, John Roberts, Larry DeLong, Keith Brown, Dennis Whitmore, David	320 No 5 3 2 2 1 1 1 1 1	3,642 Yds 4 52 34 5 56 19 2 0	11.4 Avg 0.8 17.3 17.0 2.5 56.0 19.0 2.0 0.0	55t 20 LG TD 2 0 37 0 34 0 4 0 56t 1 19 0 2 0 0 0
INTERCEPTIONS Griffin, Don Davis, Eric Hall, Dana Hanks, Merton Johnson, John Roberts, Larry DeLong, Keith Brown, Dennis Whitmore, David 49ERS	320 No 5 3 2 2 1 1 1 1 1	3,642 Yds 4 52 34 5 56 19 2 0 0	11.4 Avg 0.8 17.3 17.0 2.5 56.0 19.0 2.0 0.0 0.0	55t 20 LG TD 2 0 37 0 34 0 4 0 56t 1 19 0 0 0 0 0 56t 1
INTERCEPTIONS Griffin, Don Davis, Eric Hall, Dana Hanks, Merton Johnson, John Roberts, Larry DeLong, Keith Brown, Dennis Whitmore, David 49ERS OPPONENTS	320 No 5 3 2 2 1 1 1 1 1 17 9	3,642 Yds 4 52 34 5 56 19 2 0 0	11.4 Avg 0.8 17.3 17.0 2.5 56.0 19.0 2.0 0.0 0.0 10.1 14.0	55t 20 LG TD 2 0 37 0 34 0 4 0 56t 1 19 0 0 0 0 0 56t 1 51t 2
INTERCEPTIONS Griffin, Don Davis, Eric Hall, Dana Hanks, Merton Johnson, John Roberts, Larry DeLong, Keith Brown, Dennis Whitmore, David 49ERS OPPONENTS KICKOFF RETURNS	320 No 5 3 2 2 1 1 1 1 1 17 9	3,642 Yds 4 52 34 5 56 19 2 0 0 172 126 Yds	11.4 Avg 0.8 17.3 17.0 2.5 56.0 19.0 2.0 0.0 0.0 10.1 14.0 Avg	55t 20 LG TD 2 0 37 0 34 0 4 0 56t 1 19 0 2 0 0 0 0 0 56t 1 51t 2 LG TD
INTERCEPTIONS Griffin, Don Davis, Eric Hall, Dana Hanks, Merton Johnson, John Roberts, Larry DeLong, Keith Brown, Dennis Whitmore, David 49ERS OPPONENTS KICKOFF RETURNS Logan, Marc	320 No 5 3 2 2 1 1 1 1 1 1 7 9 No No No No No No No No No No	3,642 Yds 4 52 34 5 56 19 2 0 0 172 126 Yds 478	11.4 Avg 0.8 17.3 17.0 2.5 56.0 19.0 2.0 0.0 0.0 10.1 14.0 Avg 21.7	55t 20 LG TD 2 0 37 0 34 0 4 0 56t 1 19 0 2 0 0 0 0 0 56t 1 51t 2 LG TD 82 0
INTERCEPTIONS Griffin, Don Davis, Eric Hall, Dana Hanks, Merton Johnson, John Roberts, Larry DeLong, Keith Brown, Dennis Whitmore, David 49ERS OPPONENTS KICKOFF RETURNS Logan, Marc Lee, Amp	320 No 5 3 2 2 1 1 1 1 1 1 1 9 No No So No So No No No No No No No No No N	3,642 Yds 4 52 34 5 56 19 2 0 0 172 126 Yds 478 276	11.4 Avg 0.8 17.3 17.0 2.5 56.0 19.0 2.0 0.0 0.0 10.1 14.0 Avg 21.7 19.7	55t 20 LG TD 2 0 37 0 34 0 4 0 56t 1 19 0 2 0 0 0 0 0 56t 1 51t 2 LG TD 82 0 33 0
INTERCEPTIONS Griffin, Don Davis, Eric Hall, Dana Hanks, Merton Johnson, John Roberts, Larry DeLong, Keith Brown, Dennis Whitmore, David 49ERS OPPONENTS KICKOFF RETURNS Logan, Marc Lee, Amp Grant, Alan	320 No 5 3 2 2 1 1 1 1 1 9 No No 2 2 1 1 1 1 2 1 1 1 1 1 1 1 1 1 1 1 1 1	3,642 Yds 4 52 34 5 56 19 2 0 0 172 126 Yds 478 276 70	11.4 Avg 0.8 17.3 17.0 2.5 56.0 19.0 2.0 0.0 10.1 14.0 Avg 21.7 19.7 23.3	55t 20 LG TD 2 0 37 0 34 0 4 0 56t 1 19 0 2 0 0 0 56t 1 51t 2 LG TD 82 0 33 0 47 0
INTERCEPTIONS Griffin, Don Davis, Eric Hall, Dana Hanks, Merton Johnson, John Roberts, Larry DeLong, Keith Brown, Dennis Whitmore, David 49ERS OPPONENTS KICKOFF RETURNS LOgan, Marc Lee, Amp Grant, Alan Carter, Dexter	320 No 5 3 2 2 1 1 1 1 1 7 9 No 22 1 1 1 1 1 1 1 1 1 1 1 1 1	3,642 Yds 4 52 34 5 56 19 2 0 0 172 126 Yds 478 276	11.4 Avg 0.8 17.3 17.0 2.5 56.0 19.0 2.0 0.0 10.1 14.0 Avg 21.7 19.7 23.3 27.5	55t 20 LG TD 2 0 37 0 34 0 4 0 56t 1 19 0 2 0 0 0 56t 1 51t 2 LG TD 82 0 33 0 47 0 32 0
INTERCEPTIONS Griffin, Don Davis, Eric Hall, Dana Hanks, Merton Johnson, John Roberts, Larry DeLong, Keith Brown, Dennis Whitmore, David 49ERS OPPONENTS KICKOFF RETURNS Logan, Marc Lee, Amp Grant, Alan	320 No 5 3 2 2 1 1 1 1 1 9 No No 2 2 1 1 1 1 2 1 1 1 1 1 1 1 1 1 1 1 1 1	3,642 Yds 4 52 34 5 56 19 2 0 0 172 126 Yds 478 276 70	11.4 Avg 0.8 17.3 17.0 2.5 56.0 19.0 2.0 0.0 10.1 14.0 Avg 21.7 19.7 23.3	55t 20 LG TD 2 0 37 0 34 0 4 0 56t 1 19 0 2 0 0 0 56t 1 51t 2 LG TD 82 0 33 0 47 0
INTERCEPTIONS Griffin, Don Davis, Eric Hall, Dana Hanks, Merton Johnson, John Roberts, Larry DeLong, Keith Brown, Dennis Whitmore, David 49ERS OPPONENTS KICKOFF RETURNS LOgan, Marc Lee, Amp Grant, Alan Carter, Dexter	320 No 5 3 2 2 1 1 1 1 1 7 9 No 22 1 1 1 1 1 1 1 1 1 1 1 1 1	3,642 Yds 4 52 34 5 56 19 2 0 0 172 126 Yds 478 276 70 55	11.4 Avg 0.8 17.3 17.0 2.5 56.0 19.0 2.0 0.0 10.1 14.0 Avg 21.7 19.7 23.3 27.5	55t 20 LG TD 2 0 37 0 34 0 4 0 56t 1 19 0 2 0 0 0 56t 1 51t 2 LG TD 82 0 33 0 47 0 32 0
INTERCEPTIONS Griffin, Don Davis, Eric Hall, Dana Hanks, Merton Johnson, John Roberts, Larry DeLong, Keith Brown, Dennis Whitmore, David 49ERS OPPONENTS KICKOFF RETURNS Logan, Marc Lee, Amp Grant, Alan Carter, Dexter Turner, Odessa	320 No 5 3 2 2 1 1 1 1 17 9 No 22 14 3 2	3,642 Yds 4 52 34 5 56 19 2 0 0 172 126 Yds 478 276 70 55 0	11.4 Avg 0.8 17.3 17.0 2.5 56.0 19.0 2.0 0.0 10.1 14.0 Avg 21.7 19.7 23.3 27.5 0.0	55t 20 LG TD 2 0 37 0 34 0 4 0 56t 1 19 0 0 0 0 0 56t 1 51t 2 LG TD 82 0 33 0 47 0 32 0 0 0
INTERCEPTIONS Griffin, Don Davis, Eric Hall, Dana Hanks, Merton Johnson, John Roberts, Larry DeLong, Keith Brown, Dennis Whitmore, David 49ERS OPPONENTS KICKOFF RETURNS Logan, Marc Lee, Amp Grant, Alan Carter, Dexter Turner, Odessa 49ERS OPPONENTS	320 No 5 3 2 2 1 1 1 1 1 1 1 1 1 1 1 1 2 2 1 4 3 2 1 4 4 4 4 4 4 4 4 4 4 4 4 4	3,642 Yds 4 52 34 5 56 19 2 0 172 126 Yds 478 276 70 55 0 879 1,273	11.4 Avg 0.8 17.3 17.0 2.5 56.0 19.0 2.0 0.0 10.1 14.0 Avg 21.7 19.7 23.3 27.5 0.0 20.9 19.3	55t 20 LG TD 2 0 37 0 4 0 56t 1 19 0 2 0 0 0 56t 1 51t 2 LG TD 82 0 33 0 47 0 32 0 0 0 82 0
INTERCEPTIONS Griffin, Don Davis, Eric Hall, Dana Hanks, Merton Johnson, John Roberts, Larry DeLong, Keith Brown, Dennis Whitmore, David 49ERS OPPONENTS KICKOFF RETURNS Logan, Marc Lee, Amp Grant, Alan Carter, Dexter Turner, Odessa 49ERS OPPONENTS PUNT RETURNS	320 No 5 3 2 2 1 1 1 1 1 1 1 7 9 No 22 14 3 2 1 4 4 6 No No No No No No No No No No	3,642 Yds 4 52 34 5 56 19 2 0 0 172 126 Yds 478 276 70 55 0 879 1,273 FC	11.4 Avg 0.8 17.3 17.0 2.5 56.0 19.0 2.0 0.0 0.0 10.1 14.0 Avg 21.7 19.7 23.3 27.5 0.0 20.9 19.3 ds Avg	55t 20 LG TD 2 0 37 0 34 0 4 0 56t 1 19 0 2 0 0 0 56t 1 51t 2 LG TD 82 0 33 0 47 0 32 0 0 0 82 0 45 0 LG TD
INTERCEPTIONS Griffin, Don Davis, Eric Hall, Dana Hanks, Merton Johnson, John Roberts, Larry DeLong, Keith Brown, Dennis Whitmore, David 49ERS OPPONENTS KICKOFF RETURNS Logan, Marc Lee, Amp Grant, Alan Carter, Dexter Turner, Odessa 49ERS OPPONENTS PUNT RETURNS Grant, Alan	320 No 5 3 2 2 1 1 1 1 1 1 1 1 7 9 No 22 14 3 2 1 4 4 4 6 6 No 29 1 1 20 1 1 1 1 20 1 1 1 1 1 2 1 1 2 1 1 1 1 2 1 1 1 2 1 1 1 1 1 1 2 1 1 1 1 1 1 1 1 1 1 1 1 1	3,642 Yds 4 52 34 5 56 19 2 0 0 172 126 Yds 478 276 70 55 0 879 1,273 FC 10 2	11.4 Avg 0.8 17.3 17.0 2.5 56.0 19.0 2.0 0.0 0.0 10.1 14.0 Avg 21.7 19.7 23.3 27.5 0.0 20.9 19.3 ds Avg 49 8.6	55t 20 LG TD 2 0 37 0 34 0 4 0 56t 1 19 0 2 0 0 0 0 0 56t 1 51t 2 LG TD 82 0 33 0 47 0 32 0 0 0 82 0 45 0 LG TD 46 0
INTERCEPTIONS Griffin, Don Davis, Eric Hall, Dana Hanks, Merton Johnson, John Roberts, Larry DeLong, Keith Brown, Dennis Whitmore, David 49ERS OPPONENTS KICKOFF RETURNS Logan, Marc Lee, Amp Grant, Alan Carter, Dexter Turner, Odessa 49ERS OPPONENTS PUNT RETURNS Grant, Alan Griffin, Don	320 No 5 3 2 2 1 1 1 1 1 1 1 7 9 No 22 14 3 2 1 42 66 No 29 6	3,642 Yds 4 52 34 5 56 19 2 0 0 172 126 Yds 478 276 70 55 0 879 1,273 FC Y 10 2	11.4 Avg 0.8 17.3 17.0 2.5 56.0 19.0 2.0 0.0 10.1 14.0 Avg 21.7 19.7 23.3 27.5 0.0 20.9 19.3 ds Avg 49 8.6 69 11.5	55t 20 LG TD 2 0 37 0 34 0 4 0 56t 1 19 0 2 0 0 0 0 0 56t 1 51t 2 LG TD 82 0 33 0 47 0 32 0 0 0 82 0 45 0 LG TD 46 0 29 0
INTERCEPTIONS Griffin, Don Davis, Eric Hall, Dana Hanks, Merton Johnson, John Roberts, Larry DeLong, Keith Brown, Dennis Whitmore, David 49ERS OPPONENTS KICKOFF RETURNS LOgan, Marc Lee, Amp Grant, Alan Carter, Dexter Turner, Odessa 49ERS OPPONENTS PUNT RETURNS Grant, Alan Griffin, Don Lewis, Ronald	320 No 5 3 2 2 1 1 1 1 17 9 No 22 14 3 2 1 42 66 No 29 6 4	3,642 Yds 4 52 34 5 56 19 2 0 0 172 126 Yds 478 276 70 55 0 879 1,273 FC Your Service Se	11.4 Avg 0.8 17.3 17.0 2.5 56.0 19.0 2.0 0.0 0.0 10.1 14.0 Avg 21.7 19.7 23.3 27.5 0.0 20.9 19.3 ds Avg 49 8.6 69 11.5 23 5.8	55t 20 LG TD 2 0 37 0 34 0 4 0 56t 1 19 0 2 0 0 0 56t 1 51t 2 LG TD 82 0 33 0 47 0 32 0 0 0 82 0 45 0 LG TD 46 0 29 0
INTERCEPTIONS Griffin, Don Davis, Eric Hall, Dana Hanks, Merton Johnson, John Roberts, Larry DeLong, Keith Brown, Dennis Whitmore, David 49ERS OPPONENTS KICKOFF RETURNS Logan, Marc Lee, Amp Grant, Alan Carter, Dexter Turner, Odessa 49ERS OPPONENTS PUNT RETURNS Grant, Alan Griffin, Don Lewis, Ronald Hanks, Merton	320 No 5 3 2 2 1 1 1 1 17 9 No 22 14 3 2 1 42 66 No 29 6 4 1	3,642 Yds 4 52 34 5 56 19 2 0 0 172 126 Yds 478 276 70 555 0 879 1,273 FC 10 2 2 0 0 0 172 10 0	11.4 Avg 0.8 17.3 17.0 2.5 56.0 19.0 2.0 0.0 10.1 14.0 Avg 21.7 19.7 23.3 27.5 0.0 20.9 19.3 ds 49 8.6 69 11.5 23 5.8 48 48.0	55t 20 LG TD 2 0 37 0 34 0 4 0 56t 1 19 0 2 0 0 0 56t 1 51t 2 LG TD 82 0 33 0 47 0 32 0 0 0 82 0 45 0 LG TD 6 29 0 48t 1
INTERCEPTIONS Griffin, Don Davis, Eric Hall, Dana Hanks, Merton Johnson, John Roberts, Larry DeLong, Keith Brown, Dennis Whitmore, David 49ERS OPPONENTS KICKOFF RETURNS Logan, Marc Lee, Amp Grant, Alan Carter, Dexter Turner, Odessa 49ERS OPPONENTS PUNT RETURNS Grant, Alan Griffin, Don Lewis, Ronald Hanks, Merton 49ERS	320 No 5 3 2 2 1 1 1 1 1 1 1 1 1 1 1 1 2 1 4 2 6 6 No 29 6 4 1 4 4 4 4 4 4 4 4 4 4 4 4 4	3,642 Yds 4 52 34 55 56 19 2 0 172 126 Yds 478 276 70 55 0 879 1,273 FC 10 2 0 0 12 3	11.4 Avg 0.8 17.3 17.0 2.5 56.0 19.0 2.0 0.0 10.1 14.0 Avg 21.7 19.7 23.3 27.5 0.0 20.9 19.3 ds 49 8.6 69 11.5 23 5.8 48 48.0 89 9.7	55t 20 LG TD 2 0 37 0 34 0 4 0 56t 1 19 0 2 0 0 0 56t 1 51t 2 LG TD 82 0 33 0 47 0 32 0 0 0 82 0 45 0 LG TD 46 0 29 0 48t 1 48t 1
INTERCEPTIONS Griffin, Don Davis, Eric Hall, Dana Hanks, Merton Johnson, John Roberts, Larry DeLong, Keith Brown, Dennis Whitmore, David 49ERS OPPONENTS KICKOFF RETURNS Logan, Marc Lee, Amp Grant, Alan Carter, Dexter Turner, Odessa 49ERS OPPONENTS PUNT RETURNS Grant, Alan Griffin, Don Lewis, Ronald Hanks, Merton 49ERS OPPONENTS	320 No 5 3 2 2 1 1 1 1 1 1 1 1 1 1 1 1 1	3,642 Yds 4 52 34 55 56 19 2 0 172 126 Yds 478 276 70 55 0 879 1,273 FC 10 2 0 12 3 9 1'	11.4 Avg 0.8 17.3 17.0 2.5 56.0 19.0 2.0 0.0 10.1 14.0 Avg 21.7 19.7 23.3 27.5 0.0 20.9 19.3 ds Avg 49 8.6 69 11.5 23 5.8 48 48.0 89 9.7 77 77	55t 20 LG TD 2 0 37 0 34 0 4 0 56t 1 19 0 2 0 0 0 56t 1 51t 2 LG TD 82 0 33 0 47 0 32 0 0 0 82 0 45 0 LG TD 46 0 29 0 48t 1 48t 1 27 0
INTERCEPTIONS Griffin, Don Davis, Eric Hall, Dana Hanks, Merton Johnson, John Roberts, Larry DeLong, Keith Brown, Dennis Whitmore, David 49ERS OPPONENTS KICKOFF RETURNS Logan, Marc Lee, Amp Grant, Alan Carter, Dexter Turner, Odessa 49ERS OPPONENTS PUNT RETURNS Grant, Alan Griffin, Don Lewis, Ronald Hanks, Merton 49ERS	320 No 5 3 2 2 1 1 1 1 1 1 1 1 1 1 1 1 2 1 4 2 6 6 No 29 6 4 1 4 4 4 4 4 4 4 4 4 4 4 4 4	3,642 Yds 4 52 34 55 56 19 2 0 172 126 Yds 478 276 70 55 0 879 1,273 FC 10 2 0 0 12 3	11.4 Avg 0.8 17.3 17.0 2.5 56.0 19.0 2.0 0.0 0.0 10.1 14.0 Avg 21.7 19.7 23.3 27.5 0.0 20.9 19.3 ds 49 8.6 69 11.5 23 5.8 48 89 9.7 7 7 7 7 g TB I—	55t 20 LG TD 2 0 37 0 34 0 4 0 56t 1 19 0 2 0 0 0 56t 1 51t 2 LG TD 82 0 33 0 47 0 32 0 0 0 82 0 45 0 LG TD 6 46 0 29 0 148t 1 27 0 20 LG Blk
INTERCEPTIONS Griffin, Don Davis, Eric Hall, Dana Hanks, Merton Johnson, John Roberts, Larry DeLong, Keith Brown, Dennis Whitmore, David 49ERS OPPONENTS KICKOFF RETURNS Logan, Marc Lee, Amp Grant, Alan Carter, Dexter Turner, Odessa 49ERS OPPONENTS PUNT RETURNS Grant, Alan Griffin, Don Lewis, Ronald Hanks, Merton 49ERS OPPONENTS PUNTING Wilmsmeyer, Klaus	320 No 5 3 2 2 1 1 1 1 1 1 1 1 1 1 1 1 1	3,642 Yds 4 52 34 55 56 19 2 0 172 126 Yds 478 276 70 55 0 879 1,273 FC 10 2 0 12 3 9 1'	11.4 Avg 0.8 17.3 17.0 2.5 56.0 19.0 2.0 0.0 0.0 10.1 14.0 Avg 21.7 19.7 23.3 27.5 0.0 20.9 19.3 ds 49 8.6 69 11.5 23 5.8 48 89 9.7 7 7 7 7 g TB I—	55t 20 LG TD 2 0 37 0 34 0 4 0 56t 1 19 0 2 0 0 0 0 0 56t 1 51t 2 LG TD 82 0 33 0 47 0 32 0 0 0 82 0 45 0 LG TD 46 0 6 29 0 6 29 0 6 48t 1 27 0 20 LG Bik 19 58 0
INTERCEPTIONS Griffin, Don Davis, Eric Hall, Dana Hanks, Merton Johnson, John Roberts, Larry DeLong, Keith Brown, Dennis Whitmore, David 49ERS OPPONENTS KICKOFF RETURNS Logan, Marc Lee, Amp Grant, Alan Carter, Dexter Turner, Odessa 49ERS OPPONENTS PUNT RETURNS Grant, Alan Griffin, Don Lewis, Ronald Hanks, Merton 49ERS OPPONENTS PUNTING	320 No 5 3 2 2 1 1 1 1 1 1 1 1 1 1 1 1 1	3,642 Yds 4 52 34 55 56 19 2 0 172 126 Yds 478 276 70 55 0 879 1,273 FC 10 2 0 12 3 9 1 Yds Avg	11.4 Avg 0.8 17.3 17.0 2.5 56.0 19.0 2.0 0.0 0.0 10.1 14.0 Avg 21.7 19.7 23.3 27.5 0.0 20.9 19.3 ds 49 8.6 69 11.5 23 5.8 48 48.0 9.7 77 77 77 g TB I— 1	55t 20 LG TD 2 0 37 0 34 0 4 0 56t 1 19 0 2 0 0 0 56t 1 51t 2 LG TD 82 0 33 0 47 0 32 0 0 0 82 0 45 0 LG TD 6 46 0 29 0 148t 1 27 0 20 LG Blk
INTERCEPTIONS Griffin, Don Davis, Eric Hall, Dana Hanks, Merton Johnson, John Roberts, Larry DeLong, Keith Brown, Dennis Whitmore, David 49ERS OPPONENTS KICKOFF RETURNS Logan, Marc Lee, Amp Grant, Alan Carter, Dexter Turner, Odessa 49ERS OPPONENTS PUNT RETURNS Grant, Alan Griffin, Don Lewis, Ronald Hanks, Merton 49ERS OPPONENTS PUNTING Wilmsmeyer, Klaus	320 No 5 3 2 2 1 1 1 1 1 1 1 1 7 9 No 22 14 3 2 1 42 66 No 29 6 4 1 1 40 40 40 40 40 40 40 40 40 40	3,642 Yds 4 52 34 5 56 19 2 0 0 172 126 Yds 478 276 70 55 0 879 1,273 FC 10 2 2 0 12 3 19 14 Yds Av, 1,918 39, 1,918 39,	11.4 Avg 0.8 17.3 17.0 2.5 56.0 19.0 2.0 0.0 10.1 14.0 Avg 21.7 19.7 23.3 27.5 0.0 20.9 19.3 ds 49 8.6 69 11.5 23 5.8 48 99.7 77 77 77 77 77 77 81 1 2 1 2 1	55t 20 LG TD 2 0 37 0 34 0 4 0 56t 1 19 0 2 0 0 0 0 0 56t 1 51t 2 LG TD 82 0 33 0 47 0 32 0 0 0 82 0 45 0 LG TD 46 0 LG TD 46 0 29 0 48t 1 27 0 20 LG Bik 19 58 0
INTERCEPTIONS Griffin, Don Davis, Eric Hall, Dana Hanks, Merton Johnson, John Roberts, Larry DeLong, Keith Brown, Dennis Whitmore, David 49ERS OPPONENTS KICKOFF RETURNS Logan, Marc Lee, Amp Grant, Alan Carter, Dexter Turner, Odessa 49ERS OPPONENTS PUNT RETURNS Grant, Alan Griffin, Don Lewis, Ronald Hanks, Merton 49ERS OPPONENTS PUNTING Wilmsmeyer, Klaus 49ERS OPPONENTS	320 No 5 3 2 2 1 1 1 17 9 No 22 14 3 2 1 42 66 No 29 6 4 1 40 23 No 49 49 76	3,642 Yds 4 52 34 5 56 19 2 0 0 172 126 Yds 478 276 70 555 0 879 1,273 FC 10 2 2 0 12 3 19 Yds 478 39.3 3,134 41.3	11.4 Avg 0.8 17.3 17.0 2.5 56.0 19.0 2.0 0.0 10.1 14.0 Avg 21.7 19.7 23.3 27.5 0.0 20.9 19.3 49 8.6 69 11.5 23 5.8 48 48.0 89 9.7 77 77 77 77 77 81 1 2 1 2 7	55t 20 LG TD 2 0 37 0 34 0 4 0 56t 1 19 0 2 0 0 0 0 56t 1 51t 2 LG TD 82 0 33 0 47 0 32 0 0 0 82 0 45 0 LG TD 6 46 0 6 48 1 7 48t 1 7 27 0 7 20 20 LG Blk 19 58 0 19 58 0 23 71 0
INTERCEPTIONS Griffin, Don Davis, Eric Hall, Dana Hanks, Merton Johnson, John Roberts, Larry DeLong, Keith Brown, Dennis Whitmore, David 49ERS OPPONENTS KICKOFF RETURNS Logan, Marc Lee, Amp Grant, Alan Carter, Dexter Turner, Odessa 49ERS OPPONENTS PUNT RETURNS Grant, Alan Griffin, Don Lewis, Ronald Hanks, Merton 49ERS OPPONENTS PUNTING Wilmsmeyer, Klaus 49ERS OPPONENTS PUNTING Wilmsmeyer, Klaus 49ERS OPPONENTS PASSING Att	320 No 5 3 2 2 1 1 1 1 17 9 No 22 14 3 2 1 42 66 No 29 6 4 1 40 23 No 49 49 49 49 40 40 40 40 40 40 40 40 40 40	3,642 Yds 4 52 34 55 56 19 2 0 0 172 126 Yds 478 276 70 55 0 879 1,273 FC 10 2 2 0 12 3 9 1,918 39: 1,918 39: 1,918 39: 1,918 39: 1,918 31,34 41.: Pct Yds	11.4 Avg 0.8 17.3 17.0 2.5 56.0 19.0 2.0 0.0 10.1 14.0 Avg 21.7 19.7 23.3 27.5 0.0 20.9 19.3 ds 49 8.6 69 11.5 23 5.8 48 48.0 89 9.7 77 7.7 g TB 1 2 1 2 7 LG TD	55t 20 LG TD 2 0 37 0 34 0 4 0 56t 1 19 0 2 0 0 0 56t 1 51t 2 LG TD 82 0 33 0 47 0 32 0 0 0 82 0 45 0 LG TD 6 46 0 6 9 0 6 48t 1 7 48t 1 7 48t 1 7 27 0 19 58 0 19 58 0 19 58 0 23 71 0 Int QB
INTERCEPTIONS Griffin, Don Davis, Eric Hall, Dana Hanks, Merton Johnson, John Roberts, Larry DeLong, Keith Brown, Dennis Whitmore, David 49ERS OPPONENTS KICKOFF RETURNS Logan, Marc Lee, Amp Grant, Alan Carter, Dexter Turner, Odessa 49ERS OPPONENTS PUNT RETURNS Grant, Alan Griffin, Don Lewis, Ronald Hanks, Merton 49ERS OPPONENTS PUNTING Wilmsmeyer, Klaus 49ERS OPPONENTS PUNTING Wilmsmeyer, Klaus 49ERS OPPONENTS PASSING Young, Steve 402	320 No 5 3 2 2 1 1 1 1 1 1 1 1 1 1 1 1 1	3,642 Yds 4 52 34 55 56 19 2 0 172 126 Yds 478 276 70 55 0 879 1,273 FC 10 2 0 12 3 9 1 Yds Av, 1,918 39. 1,918 39. 3,134 41. Pct Yds 6.7 3,465	11.4 Avg 0.8 17.3 17.0 2.5 56.0 19.0 2.0 0.0 10.1 14.0 Avg 21.7 19.7 23.3 27.5 0.0 20.9 19.3 ds Avg 49 8.6 69 11.5 23 5.8 48 48.0 89 9.7 77 7.7 g TB 1 2 1 2 1 2 1 2 1 2 1 2 2 7 LG 80t 25	55t 20 LG TD 2 0 37 0 34 0 4 0 56t 1 19 0 2 0 0 0 0 56t 1 51t 2 LG TD 82 0 33 0 47 0 32 0 0 0 82 0 45 0 LG TD 46 0 29 0 45 0 LG TD 48t 1 27 0 20 LG Blk 19 58 0 19 58 0 23 71 0 lnt QB 7 107.0
INTERCEPTIONS Griffin, Don Davis, Eric Hall, Dana Hanks, Merton Johnson, John Roberts, Larry DeLong, Keith Brown, Dennis Whitmore, David 49ERS OPPONENTS KICKOFF RETURNS Logan, Marc Lee, Amp Grant, Alan Carter, Dexter Turner, Odessa 49ERS OPPONENTS PUNT RETURNS Grant, Alan Griffin, Don Lewis, Ronald Hanks, Merton 49ERS OPPONENTS PUNTING Wilmsmeyer, Klaus 49ERS OPPONENTS PUNTING Wilmsmeyer, Klaus 49ERS OPPONENTS PASSING AT Young, Steve Bono, Steve 55	320 No 5 3 2 2 1 1 1 1 1 1 1 1 1 1 1 1 1	3,642 Yds 4 52 34 56 19 2 0 172 126 Yds 478 276 70 55 0 879 1,273 FC 10 2 0 12 3 9 1 Yds 1,918 39 1,918 39 3,134 41 1,918 39 3,134 41 6,7 3,465 4.3	11.4 Avg 0.8 17.3 17.0 2.5 56.0 19.0 2.0 0.0 0.0 10.1 14.0 Avg 21.7 19.7 23.3 27.5 0.0 20.9 19.3 ds 48 48 48 69 11.5 23 5.8 89 9.7 7 7 7 g TB I— 1 2 1 2 1 2 2 7 LG TD 80t 25 36 2	55t 20 LG TD 2 0 37 0 34 0 4 0 56t 1 19 0 2 0 0 0 0 56t 1 51t 2 LG TD 82 0 33 0 47 0 32 0 0 0 82 0 45 0 LG TD 6 46 0 6 29 0 6 48t 1 7 107.0 2 87.1
INTERCEPTIONS Griffin, Don Davis, Eric Hall, Dana Hanks, Merton Johnson, John Roberts, Larry DeLong, Keith Brown, Dennis Whitmore, David 49ERS OPPONENTS KICKOFF RETURNS Logan, Marc Lee, Amp Grant, Alan Carter, Dexter Turner, Odessa 49ERS OPPONENTS PUNT RETURNS Grant, Alan Griffin, Don Lewis, Ronald Hanks, Merton 49ERS OPPONENTS PUNTING Wilmsmeyer, Klaus 49ERS OPPONENTS PUNTING Wilmsmeyer, Klaus 49ERS OPPONENTS PASSING At Young, Steve Hoon, Steve Hoon, Steve Hoon, Steve Hoon Boriffin, Don Lewis, Ronald Hanks, Merton Hang Wilmsmeyer, Klaus 49ERS OPPONENTS PASSING At Young, Steve Hoon, Steve Hoon, Steve Hoon, Steve Hoon, Steve Hoon Hanks, Merton Hoon Hoon Hoon Hoon Hoon Hoon Hoon H	320 No 5 3 2 2 1 1 1 1 1 1 1 1 1 1 1 1 1	3,642 Yds 4 52 34 56 19 2 0 0 172 126 Yds 478 276 70 55 0 879 1,273 FC 10 2 0 12 3 9 1 Yds 1,918 39: 1,918 39: 1,918 39: 1,918 39: 1,918 30: 3,134 41: 66.7 3,465 4.3 463 1.4	11.4 Avg 0.8 17.3 17.0 2.5 56.0 19.0 2.0 0.0 0.0 10.1 14.0 Avg 21.7 19.7 23.3 27.5 0.0 20.9 19.3 ds 48 48 48 48 48 48 48 48 48 48 48 48 48	55t 20 LG TD 2 0 37 0 34 0 4 0 56t 1 19 0 2 0 0 0 0 56t 1 51t 2 LG TD 82 0 33 0 47 0 32 0 0 0 82 0 45 0 LG TD 6 46 0 6 29 0 6 46 0 6 29 0 6 48 1 7 107.0 2 87.1 0 118.4
INTERCEPTIONS Griffin, Don Davis, Eric Hall, Dana Hanks, Merton Johnson, John Roberts, Larry DeLong, Keith Brown, Dennis Whitmore, David 49ERS OPPONENTS KICKOFF RETURNS Logan, Marc Lee, Amp Grant, Alan Carter, Dexter Turner, Odessa 49ERS OPPONENTS PUNT RETURNS Grant, Alan Griffin, Don Lewis, Ronald Hanks, Merton 49ERS OPPONENTS PUNTING Wilmsmeyer, Klaus 49ERS OPPONENTS PASSING Young, Steve Montana, Joe Watters, Ricky	320 No 5 3 2 2 1 1 1 1 1 17 9 No 22 14 3 2 1 42 66 No 29 6 4 1 40 23 No 49 49 49 76 15 15 16 17 17 18 19 10 10 10 10 10 10 10 10 10 10	3,642 Yds 4 52 34 55 56 19 2 0 0 172 126 Yds 478 276 70 55 0 879 1,273 FC 10 2 2 0 12 3 9 1 Yds Av, 1,918 39. 3,134 41.2 Pct Yds 6.7 3,465 6.7 3,465 6.7 3,465 6.7 3,463 1.4 126 0.0 0	11.4 Avg 0.8 17.3 17.0 2.5 56.0 19.0 2.0 0.0 0.0 10.1 14.0 Avg 21.7 19.7 23.3 27.5 0.0 20.9 19.3 ds Avg 49 8.6 69 11.5 23 5.8 48 48.0 89 9.7 7.7 g TB 1 2 1 2 7 LG TD 80t 25 36 2 17 2 0 0	55t 20 LG TD 2 0 37 0 34 0 4 0 56t 1 19 0 2 0 0 0 56t 1 51t 2 LG TD 82 0 33 0 47 0 32 0 0 0 82 0 45 0 LG TD 6 29 0 6 48t 1 7 48t 1 7 48t 1 7 107.0 20 LG Blk 19 58 0 19 58 0 19 58 0 19 58 0 19 58 0 19 58 0 19 58 0 19 58 0 19 58 0 19 58 0 19 58 0 19 58 0 19 58 0 19 58 0 19 58 0 19 58 0 19 58 0 19 58 0 19 58 0 19 58 0 19 58 0 19 58 0 19 58 0 19 58 0 19 58 0 19 58 0 19 58 0 19 58 0 19 58 0 19 58 0 19 58 0 19 58 0 19 58 0 19 58 0 19 58 0 19 58 0 19 58 0 19 58 0 19 58 0 19 58 0 19 58 0 19 58 0 19 58 0 19 58 0 19 58 0 19 58 0 19 58 0 19 58 0 19 58 0 19 58 0 19 58 0 19 58 0 19 58 0 19 58 0 19 58 0 19 58 0 19 58 0 19 58 0 19 58 0 19 58 0 19 58 0 19 58 0 19 58 0 19 58 0 19 58 0 19 58 0 19 58 0 19 58 0 19 58 0 19 58 0 19 58 0 19 58 0 19 58 0 19 58 0 19 58 0 19 58 0 19 58 0 19 58 0 19 58 0 19 58 0 19 58 0 19 58 0 19 58 0 19 58 0 19 58 0 19 58 0 19 58 0 19 58 0 19 58 0 19 58 0 19 58 0 19 58 0 19 58 0 19 58 0 19 58 0 19 58 0 19 58 0 19 58 0 19 58 0 19 58 0 19 58 0 19 58 0 19 58 0 19 58 0 19 58 0 19 58 0 19 58 0 19 58 0 19 58 0 19 58 0 19 58 0 19 58 0 19 58 0 19 58 0 19 58 0 19 58 0 19 58 0 19 58 0 19 58 0 19 58 0 19 58 0
INTERCEPTIONS Griffin, Don Davis, Eric Hall, Dana Hanks, Merton Johnson, John Roberts, Larry DeLong, Keith Brown, Dennis Whitmore, David 49ERS OPPONENTS KICKOFF RETURNS Logan, Marc Lee, Amp Grant, Alan Carter, Dexter Turner, Odessa 49ERS OPPONENTS PUNT RETURNS Grant, Alan Griffin, Don Lewis, Ronald Hanks, Merton 49ERS OPPONENTS PUNTING Wilmsmeyer, Klaus 49ERS OPPONENTS PUNTING Wilmsmeyer, Klaus 49ERS OPPONENTS PUNTING Wilmsmeyer, Klaus 49ERS OPPONENTS PASSING 400 Wilmsmeyer, Steve Bono, Steve Bono, Steve Bono, Steve Bono, Steve Montana, Joe Watters, Ricky 49ERS	320 No 5 3 2 2 1 1 1 1 1 1 1 1 1 1 1 1 1	3,642 Yds 4 52 34 55 56 19 2 0 0 172 126 Yds 478 276 70 55 0 879 1,273 FC 10 2 2 0 12 3 1,918 39. 1,918 39. 3,134 41.2 Pct Yds 6.7 3,465 4.3 463 1.4 126 0.0 0 6.5 4,054	11.4 Avg 0.8 17.3 17.0 2.5 56.0 19.0 2.0 0.0 10.1 14.0 Avg 21.7 19.7 23.3 27.5 0.0 20.9 19.3 ds 49 8.6 69 11.5 23 5.8 48 48.0 89 9.7 77 77 7.7 g TB 1 2 1 2 7 LG 80t 29	55t 20 LG TD 2 0 37 0 34 0 4 0 56t 1 19 0 2 0 0 0 0 0 56t 1 51t 2 LG TD 82 0 33 0 47 0 32 0 0 0 82 0 45 0 LG TD 6 46 0 6 48t 1 7 107.0 20 LG Blk 19 58 0 27 0 10t QB 10t QB 7 107.0 2 87.1 0 118.4 0 39.6 9 105.0
INTERCEPTIONS Griffin, Don Davis, Eric Hall, Dana Hanks, Merton Johnson, John Roberts, Larry DeLong, Keith Brown, Dennis Whitmore, David 49ERS OPPONENTS KICKOFF RETURNS Logan, Marc Lee, Amp Grant, Alan Carter, Dexter Turner, Odessa 49ERS OPPONENTS PUNT RETURNS Grant, Alan Griffin, Don Lewis, Ronald Hanks, Merton 49ERS OPPONENTS PUNTING Wilmsmeyer, Klaus 49ERS OPPONENTS PASSING Young, Steve Montana, Joe Watters, Ricky	320 No 5 3 2 2 1 1 1 1 1 1 1 1 1 1 1 1 1	3,642 Yds 4 52 34 55 56 19 2 0 0 172 126 Yds 478 276 70 55 0 879 1,273 FC 10 2 2 0 12 3 9 1 Yds Av, 1,918 39. 3,134 41.2 Pct Yds 6.7 3,465 6.7 3,465 6.7 3,465 6.7 3,463 1.4 126 0.0 0	11.4 Avg 0.8 17.3 17.0 2.5 56.0 19.0 2.0 0.0 0.0 10.1 14.0 Avg 21.7 19.7 23.3 27.5 0.0 20.9 19.3 ds Avg 49 8.6 69 11.5 23 5.8 48 48.0 89 9.7 7.7 g TB 1 2 1 2 7 LG TD 80t 25 36 2 17 2 0 0	55t 20 LG TD 2 0 37 0 34 0 4 0 56t 1 19 0 2 0 0 0 56t 1 51t 2 LG TD 82 0 33 0 47 0 32 0 0 0 82 0 45 0 LG TD 6 29 0 6 48t 1 7 48t 1 7 48t 1 7 107.0 20 LG Blk 19 58 0 19 58 0 19 58 0 19 58 0 19 58 0 19 58 0 19 58 0 19 58 0 19 58 0 19 58 0 19 58 0 19 58 0 19 58 0 19 58 0 19 58 0 19 58 0 19 58 0 19 58 0 19 58 0 19 58 0 19 58 0 19 58 0 19 58 0 19 58 0 19 58 0 19 58 0 19 58 0 19 58 0 19 58 0 19 58 0 19 58 0 19 58 0 19 58 0 19 58 0 19 58 0 19 58 0 19 58 0 19 58 0 19 58 0 19 58 0 19 58 0 19 58 0 19 58 0 19 58 0 19 58 0 19 58 0 19 58 0 19 58 0 19 58 0 19 58 0 19 58 0 19 58 0 19 58 0 19 58 0 19 58 0 19 58 0 19 58 0 19 58 0 19 58 0 19 58 0 19 58 0 19 58 0 19 58 0 19 58 0 19 58 0 19 58 0 19 58 0 19 58 0 19 58 0 19 58 0 19 58 0 19 58 0 19 58 0 19 58 0 19 58 0 19 58 0 19 58 0 19 58 0 19 58 0 19 58 0 19 58 0 19 58 0 19 58 0 19 58 0 19 58 0 19 58 0 19 58 0 19 58 0 19 58 0 19 58 0 19 58 0 19 58 0 19 58 0 19 58 0 19 58 0 19 58 0 19 58 0 19 58 0 19 58 0 19 58 0 19 58 0 19 58 0 19 58 0 19 58 0 19 58 0 19 58 0 19 58 0 19 58 0 19 58 0 19 58 0 19 58 0 19 58 0 19 58 0 19 58 0 19 58 0 19 58 0 19 58 0 19 58 0 19 58 0 19 58 0 19 58 0



		1993 (10-6/11-7)	
		NFC West Champions	
		George Seifert, Coach	
W	24	at Pittsburgh (57,502), S–5	13
l VV	13	at Cleveland (78,218), MON /S–13	23
W	37	Atlanta (63,032), S–19	30
L	13	at New Orleans (69,041), S–26	16
W	38	Minnesota (63,071), 0–3	19
VV	-	BYE. 0–10	19
ī	17	at Dallas (65,099), 0–17	26
W	28	Phoenix (62,020), 0–24	14
W	40	Los Angeles Rams (63,417), 0–31	17
VV	-	BYE. N–7	17
W	- 45	at Tampa Bay (43,835), N–14	21
W	42	New Orleans (66,500), MON /N–22	7
W	35	at Los Angeles Rams (62,143), N–28	10
W	21	Cincinnati (60,039), SUN /D–5	8
L	24	at Atlanta (64.688), SAT /D=11	27
W	55	at Detroit (77,052), D–19	17
L	7	Houston (61,744), SAT /D–25	10
i	34	Philadelphia (61,653), MON /J–3	(OT) 37
	473	1 madeipma (01,000), mon /0 0	295
		NFC PLAYOFF - JAN. 15	200
		(at San Francisco – Candlestick Park)	
w	44	New York Giants (67,143)	3
		NFC CHAMPIONSHIP - JAN. 23	ŭ
		(at Irving – Texas Stadium)	
L	21	at Dallas (64,902)	38
		, ,	

TEAM STATISTICS TOTAL FIRST DOWNS	49ers 372	Opp 297
By Rushing	134	109
By Passing	212	171
By Penalties	26	17
TOTAL YARDS GAINED	6,435	4,997
By Rushing	2,133	1,800
By Passing	4,302	3,197
TOTAL PLAYS FROM SCRIMMAGE	1,022	1,012
Rushes	463	404
Average Gain Per Rush	4.6	4.5
NET YARDS PASSING	4,302	3,197
Passes Attempted	524	564
Passes Completed	354	314
Percent Completed	67.6	55.7
Had Intercepted	17	19
Times Sacked	35	44
Lost Attempting to Pass	178	316
PUNTS	42	68
Total Yardage of Punts	1,718	2,985
Average Length	40.9	43.9
KICKOFF RETURNS	40	61
Total Yards Returned	715	1,196
Average Length of Return PENALTIES	17.9	19.6
Yards Penalized	95 800	99 743
FUMBLES	32	20
Own Fumbles Recovered	32 19	20 9
Opponents' Fumbles Recovered	11	13
FIELD GOALS	16	27
Field Goals Attempted	26	30
TOTAL POINTS SCORED	473	295
Touchdowns Scored	61	30
Touchdowns Rushing	26	6
Touchdowns Passing	29	23
Touchdown Returns	6	1
Extra Points	59	30
Safeties	0	2
AVG. TIME OF POSSESSION	30:24	29:36
SCORING TDs Ru Pa Int Fu	KO Pu PAT	FG S Pts
Cofer, Mike 0 0 0 0 0	0 0 59/61 10	6/26 0 107
Rice, Jerry 16 1 15 0 0		0/0 0 96
Watters, Ricky 11 10 1 0 0		0/0 0 66
Logan, Marc 7 7 0 0 0		0/0 0 42
Taylor, John 5 0 5 0 0		0/0 0 30
Jones, Brent 3 0 3 0 0		0/0 0 18
Lee, Amp 3 1 2 0 0	0 0 0/0	0/0 0 18

(continued)						
SCORING	TDs Ru F	Pa Int	Fu KO	Pu PAT	FG S	Pts
Rathman, Tom	3 3	0 0	0 0	0 0/0	0/0 0	18
Carter, Dexter	2 1	0 0	0 0	1 0/0	0/0 0	12
Davis, Eric	2 0	0 1	1 0	0 0/0	0/0 0	12
Young, Steve	2 2	0 0	0 0	0 0/0	0/0 0	12
Beach, Sanjay	1 0	1 0	0 0	0 0/0	0/0 0	6
Bono, Steve	1 1	0 0	0 0	0 0/0	0/0 0	6
Hanks, Merton	1 0	0 1	0 0	0 0/0	0/0 0	6
McGruder, Mike	1 0	0 1	0 0	0 0/0	0/0 0	6
Singleton, Nate	1 0	1 0	0 0	0 0/0	0/0 0	6
Tamm, Ralph	1 0	0 0	1 0	0 0/0	0/0 0	6
Williams, Jamie	1 0	1 0	0 0	0 0/0	0/0 0	6
49ERS	61 26 2		2 0			473
OPPONENTS	30 6 2		0 0			295
RUSHING	Att		Yds	Avg	LG	TD
Watters, Ricky	208		950	4.6	39	10
Young, Steve	69 58		407	5.9	35 45	2 7
Logan, Marc	72		280	4.8	45 13	1
Lee, Amp Rathman, Tom	19		230 80	3.2 4.2	19	3
Carter, Dexter	19		72	7.2	50t	1
Rice, Jerry	3		69	23.0	43t	1
Taylor, John	2		17	8.5	12	Ó
Walker, Adam	5		17	3.4	11	0
Bono, Steve	12		14	1.2	10	1
Wilmsmeyer, Klaus	2		0	0.0	0	Ö
Musgrave, Bill	3		-3	-1.0	-1	0
49ERS	463	2,	133	4.6	50t	26
OPPONENTS	404	- 1,	800	4.5	41	6
RECEIVING	No		Yds	Avg	LG	TD
Rice, Jerry	98	1,	,503	15.3	80t	15
Jones, Brent	68		735	10.8	29	3
Taylor, John	56		940	16.8	76t	5
Logan, Marc	37		348	9.4	24	0
Watters, Ricky	31		326	10.5	48t	1
Williams, Jamie	16		132	8.3	15	1
Lee, Amp	16		115	7.2	22	2
Rathman, Tom	10		86	8.6	17	0
Singleton, Nate	8		126	15.8	33	1
Beach, Sanjay	5		59	11.8	20t	1
Turner, Odessa	3		64 40	21.3 20.0	32 14	0
Carter, Dexter Young, Steve	2		2	1.0	6	0
Walker, Adam	1		4	4.0	4	0
49ERS	354		480	12.7	80t	29
OPPONENTS	314		513	11.2	65t	23
INTERCEPTIONS	No		Yds	Avg	LG	TD
McGruder, Michael	5		89	17.8	37	1
Davis, Eric	4		45	11.3	41t	1
Hanks, Merton	3		104	34.7	67t	1
McDonald, Tim	3		23	7.7	21	0
Griffin, Don	3		6	2.0	3	0
Johnson, John	1		0	0.0	0	0
49ERS	19	1	267	14.1	67t	3
OPPONENTS	17		157	9.2	30	0
KICKOFF RETURNS			Yds	Avg	LG	TD
Carter, Dexter	25		494	19.8	60	0
Lee, Amp	10		160	16.0	28	0
Walker, Adam	3		51	17.0	30	0
Brandes, John	1		10	10.0	10	0
Kelm, Larry	1		0	0.0	0	0
49ERS	40		715	17.9	60	0
OPPONENTS	61 N	,	196 C V	19.6	50	1 TD
PUNT RETURNS Carter, Dexter	N:			ds Avg 11 12.1		TD 1
Kelm, Larry			0	0 0.0		0
49ERS	3			0.0 11 11.7		1
OPPONENTS	1			71 11. <i>4</i>		Ö
PUNTING	N.					Blk
Wilmsmeyer, Klaus	4:			-	11 61	0
49ERS	4:				11 61	Ö
OPPONENTS	6	,			12 57	Ö
PASSING At		Pct	Yds	LG TD	Int	QB
Young, Steve 462			4,023	80t 29		1.5
Bono, Steve 6		63.9	416	33 0		6.9
Taylor, John	l 1	100.0	41	41 0	0 11	8.8
49ERS 524			4,480	80t 29		8.9
OPPONENTS 564	1 314	55.7	3,513	65t 23	19 7	4.0





		1994 (13-3/16-3)									
NFC West Champions - World Champions											
George Seifert, Coach											
W	44	Los Angeles Raiders (68,032), MON/S-5	14								
L	17	at Kansas City (79,907), S-11	24								
W	34	at Los Angeles Rams (56,479), S-18	19								
W	24	New Orleans (63,971), S-25	13								
L	8	Philadelphia (64,843), 0-2	40								
W	27	at Detroit (77,340), 0-9	21								
W	42	at Atlanta (67,298), 0-16	3								
W	41	Tampa Bay (62,741), 0-23	16								
_	_	BYE, 0-30									
W	37	at Washington (54,335), N-6	22								
W	21	Dallas (69,014), N-13	14								
W	31	Los Angeles Rams (62,774), SUN/N-20	27								
W	35	at New Orleans (61,304), MON/N-28	14								
W	50	Atlanta (60,549), D-4	14								
W	38	at San Diego (62,105), SAT /D-11	15								
W	42	Denver (64,884), SAT /D-17	19								
L	14	at Minnesota (63,326), MON /D-26	21								
	505		296								
		NFC PLAYOFF - JAN. 7									
		(at San Francisco – Candlestick Park)									
W	44	Chicago (64,644)- SAT	15								
		NFC CHAMPIONSHIP - JAN. 15									
		(at San Francisco – Candlestick Park)									
W	38	Dallas (69,125)	28								
		SUPER BOWL XXIX - JAN. 29									
		(at Miami – Joe Robbie Stadium)									
W	49	San Diego (74,107)	26								

TEAM STATISTICS								49ers			0
TOTAL FIRST DOW		49ers Opp 362 285									
By Rushin								122			82
By Passin								210			182
By Penalti	_							30			21
TOTAL YARDS GAIL				6,060		1	,839				
By Rushin	1,897 1,338										
By Passin			4,163			,501					
TOTAL PLAYS FRO		IMM	ΔGF			1,037 99					
Rushes	W CON		, ial					491			375
Average G	ain Per	Rus	sh					3.9			3.6
NET YARDS PASSI		riu	,,,					4.163		3	,501
Passes At		h						511		•	583
Passes Co								359			329
Percent C								70.3			56.4
Had Interd								11			23
Times Sac								35			38
Lost Atten	npting t	o Pa	ISS					199			255
PUNTS								54			77
Total Yarda	age of I	Punt	S					2,235		3	,274
Average L	ength							41.4			42.5
KICKOFF RETURNS	S							58			89
Total Yards	s Retur	ned						1,244		1	,912
Average L	ength o	of Re	eturn	l				21.4			21.5
PENALTIES								109			108
Yards Pen	alized							890			912
FUMBLES											25
Own Fuml						12 13					
Opponents	s' Fuml	oles	Rec	overe	d			12			13
FIELD GOALS						15 15					
Field Goal		ipteo	d					20			21
TOTAL POINTS SC								505			296
Touchdow								66			35
Touchdow		_						23			16
Touchdow		J						37			15
Touchdow		rns						6			4
Extra Poin	ts							60			23
Safeties	CECCIO	141						0		0	2
AVG. TIME OF POS			D-	14	ь	ио		31:38	F0		8:22
SCORING	TDs					KO		PAT	FG	_	Pts
<i>Brien, Doug</i> Rice, Jerry	0 15	0	0 13	0	0	0	0	60/62 0/0	0/0	0	105 92
	, ,									0	92 66
										0	56
Young, Steve										0	36 42
9,										0	36
Rookie Names in Ita	_	U	U	U	U	U	U	0/0	0/0	U	30
ниикіе Names In Ita	เมเร										

(continued) SCORING Taylor, John Sanders, Deion Logan, Marc McCaffrey, Ed McDonald, Tim Singleton, Nate Carter, Dexter Walker, Adam 49ERS OPPONENTS	5 0 3 0 2 1 2 0 2 0 2 0 1 0 1 1 66 23	Pa Int 5 0 0 3 1 0 2 0 0 1 2 0 0 0 0 0 37 4 15 1	Fu KO 0 0 0 0 0 0 0 0 0 1 0 0 1 1 3 0	0 0/0 0 0/0 0 0/0 0 0/0 0 0/0 0 0/0 0 0/0 0 60/62	FG S 0/0 0 0/0 0 0/0 0 0/0 0 0/0 0 0/0 0 0/0 0 0/0 0 0/0 0 15/20 0 15/21 2	
RUSHING Watters, Ricky Floyd, William Young, Steve Logan, Marc Loville, Derek Rice, Jerry Walker, Adam Carter, Dexter Grbac, Elvis Taylor, John 49ERS OPPONENTS	At 238 8 8 8 3 3 3 1 7 1 1 5 8 1 2 4 9 1 3 7 5	9 7 3 3 1 7 3 3 3 3 2 1 1 1	Yds 877 305 293 143 99 93 54 34 1 -2 ,897	Avg 3.7 3.5 5.1 4.3 3.2 13.3 4.2 4.3 0.1 -1.0 3.9 3.6	23 26 27 22 13 28t 14 18 6 1 28t 44t	TD 6 6 7 1 0 2 1 0 0 0 2 3 16
RECEIVING Rice, Jerry Watters, Ricky Jones, Brent Taylor, John Singleton, Nate Floyd, William Logan, Marc Popson, Ted McCaffrey, Ed Carter, Dexter Loville, Derek Carolan, Brett 49ERS OPPONENTS	Ne 112 66 48 41 21 19 11 11 11 11 11 11 11 11 11 11 11 11	2 1 6 9 1 1 1 9 6 6 8 8 1 7 7 2 2 2	Yds ,499 719 670 531 294 145 97 141 131 99 26 10 1,362 2,756	Avg 13.4 10.9 13.7 13.0 14.0 7.6 6.1 10.9 11.9 14.1 13.0 5.0 12.2 11.4	69t 65t 69t 35 43t 15 24 32 44 19 6 6 69t 90	TD 13 5 9 5 2 0 1 0 2 0 0 37 15
INTERCEPTIONS Hanks, Merton Sanders, Deion McDonald, Tim Hall, Dana Cook, Toi Davis, Eric Drakeford, Tyronne Plummer, Gary Brown, Dennis Norton, Ken, Jr. 49ERS OPPONENTS	6	7 6 2 2 1 1 1 1 1 1	Yds 93 303 79 0 18 8 6 1 0 0 508 107	Avg 13.3 50.5 39.5 0.0 18.0 6.0 1.0 0.0 0.0 22.1 9.7	LG 38 93t 73t 0 18 8 6 1 0 0 93t 36t	TD 0 3 1 0 0 0 0 0 0 0 4 1
Carter, Dexter Walker, Adam Loville, Derek Singleton, Nate 49ERS OPPONENTS	48 6 2	3 1 5 2 2 3 1	Yds ,105 82 34 23 ,244 ,912	Avg 23.0 13.7 17.0 11.5 21.5 21.5	LG 96t 19 19 17 96t 51	1 0 0 0 1 0
PUNT RETURNS Carter, Dexter Singleton, Nate 49ERS OPPONENTS	3 4	88 2 1 0	12 3 1 13 3	ds Avg 21 8.5 13 6.5 34 8.4 42 8.6	26 8 1 26	TD 0 0 0 0 0
PUNTING Wilmsmeyer, Klaus 49ERS OPPONENTS	5 5	lo Yo 54 2,23 54 2,23 7 3,27	35 41. 35 41.	4 3 4 3	20 LG 18 60 18 60 19 65	Bik 0 0 0
PASSING At Young, Steve 46° Grbac, Elvis 50° 49ERS 51° OPPONENTS 58°	324 35 359	Pct 70.3 70.0 70.3 56.4	Yds 3,969 393 4,362 3,756	LG TD 69t 35 42 2 69t 37 90 15	1	QB 112.8 98.2 111.4 68.1



		1995 (11-5/11-6)	
		NFC West Champions	
		George Seifert, Coach	
W	24	at New Orleans (66,627), S-3	22
W	41	Atlanta (63,627), S-10	10
W	28	New England (66,179), S-17	3
L	24	at Detroit (76,236), MON /S-25	27
W	20	New York Giants (65,536), 0-1	6
_	_	BYE, 0-8	_
L	17	at Indianapolis (60,273), 0-15	18
W	44	at St. Louis Rams (59,915), 0-22	10
L	7	New Orleans (65,272), 0-29	11
L	7	Carolina (61,722), N-5	13
W	38	at Dallas (65,180), N-12	20
W	44	at Miami (73,080), MON/N-20	20
W	41	St. Louis Rams (66,049), N-26	13
W	27	Buffalo (65,568), SUN /D-3	17
W	31	at Carolina (76,136), D-10	10
W	37	Minnesota (64,975), MON/D-18	30
L	27	at Atlanta (51,785), D-24	28
	457		258
		NFC PLAYOFF - JAN. 6	
		(at San Francisco – 3Com Park)	
L	17	Green Bay (69,311)- SAT	27

TEAM STATISTICS								49ers			Орр
TOTAL FIRST DOWNS								355			264
By Rushing						109 231					57
By Passing By Penalties								231 15			192 15
TOTAL YARDS GAINED								6,087		4	,398
By Rushing								1.479			,061
By Passing								4,608			,337
TOTAL PLAYS FROM SO	CRII	MM.	AGE					1,092			999
Rushes								415			348
Average Gain F	Per	Rus	sh					3.6		_	3.1
NET YARDS PASSING							•	4,608		3	,337
Passes Attemp Passes Comple								644 432			611 330
Percent Compl								67.1			54.0
Had Intercepte		u						16			26
Times Sacked								33			40
Lost Attemptin	g to) Pa	SS					171			240
PUNTS								57			70
Total Yardage o		unt	S				1	2,312			,918
Average Lengt	h							40.6			41.7
KICKOFF RETURNS Total Yards Ret	urn	nd						58 1,183		1	.857 ,857
Average Lengt			turn					20.4			,63 <i>1</i> 22.6
PENALTIES PENALTIES	0		tuiii					88			74
Yards Penalize	d							711			556
FUMBLES								21			23
Own Fumbles								9			15
Opponents' Fu	mb	les	Reco	overe	d			8			12
FIELD GOALS Field Goals Att	om.	atac	1					20 28			27 32
TOTAL POINTS SCORE		DIEC	1			457 258					
Touchdowns S		ed				57 26					
Touchdowns R						19 5					
Touchdowns P	ass	ing				29 19					19
Touchdown Re	turi	ns				9 2					
Extra Points								51			17
Safeties AVG. TIME OF POSSES	וחום	NI						0 31:56		2	0 8:04
		N Ru	Pa	Int	Fu	KO		PAT	FG	S	Pts
	7	1	15	0	1	0	0	0/0	0/0	0	104
	3	10	3	0	0	0	0	0/0	0/0	0	80
Wilkins, Jeff	0	0	0	0	0	0	0	27/29	12/13	0	63
Brien, Doug	0	0	0	0	0	0	0	19/19	7/12	0	40
Stokes, J.J.	4	0	4	0	0	0	0	0/0	0/0	0	24
Floyd, William	3	2	1	0	0	0	0	0/0 0/0	0/0 0/0	0	18 18
Jones, Brent Young, Steve	3	3	0	0	0	0	0	0/0	0/0	0	18
Grbac, Elvis	2	2	0	0	0	0	0	0/0	0/0	0	12
McDonald, Tim	2	0	0	2	0	0	0	0/0	0/0	0	12
Norton, Ken	2	0	0	2	0	0	0	0/0	0/0	0	12
Taylor, John	2	0	2	0	0	0	0	0/0	0/0	0	12
Zendejas, Tony	0	0	0	0	0	0	0	5/6	1/3	0	8
Carter, Dexter	1	0	0	0	0	0	1	0/0	0/0	0	6
Davis, Eric	1	0	0	1	0	0	0	0/0	0/0	0	6
Rookie Names in Italics											

(continued)			_				_				
SCORING	TI	Ds Ru		Int		K0		PAT	FG	S Pts	
Hanks, Merton		1 0	0 1	0	1	0	0	0/0	0/0		3
Singleton, Nate Walker, Adam		1 0	0	0	0	0	0	0/0 0/0	0/0 0/0		3
Woodall, Lee		1 0	0	0	1	0	0	0/0	0/0	0 6	
49ERS			29	5	3	Ö	1		20/28	•	
OPPONENTS			19	2	0	0	-	17/18			
2-pt conversions											
RUSHING		At	tt		Yds		Α	vg	LG	TD	
Loville, Derek		21			723			3.3	27	10	
Young, Steve		5	-		250			5.0	29	3	
Floyd, William		6			237			3.7	23	2	
Ervins, Ricky		2			88			3.8	13	0	
Walker, Adam		1	-		44			3.1	16	1	
Rice, Jerry		1	5		36			7.2	20t	1	
<i>Willis, Jamal</i> Grbac, Elvis		2			35 33			2.9 1.7	15 11	0	
Carter, Dexter			7		22			3.1	15	0	
Lynn, Anthony			2		11			5.5	6	0	
49ERS		41		1	,479			3.6	29	19	
OPPONENTS		34			,061			3.1	33	5	i
RECEIVING		N	0		Yds		Α	vg	LG	TD	ĺ
Rice, Jerry		12	2	1	,848		15	5.1	81t	15	,
Loville, Derek		8			662			7.6	31	3	
Jones, Brent		6			595			9.9	39	3	
Floyd, William		4			348			7.4	23	1	
Stokes, J.J.		3			517			3.6	41t	4	
Taylor, John		2			387			3.3	40	2	
Popson, Ted		1			128 78			3.0 7.1	16 15	0	
Walker, Adam Singleton, Nate			1 8		108			3.5	23	1	
Thomas, Chris			6		73			2.2	23	0	
Willis, Jamal			3		8			2.7	5	0	
Ervins, Ricky			2		21).5	11	0	
Carter, Dexter			1		4			1.0	4	0	
Carolan, Brett			1		3		3	3.0	3	0	į
Dalman, Chris			1		-1		-1	1.0	-1	0	į
49ERS		43			,779		11	1.1	81t	29	1
OPPONENTS		33		3	,577			0.8	53	19	
INTERCEPTIONS		N			Yds			vg	LG	TD	
Drakeford, Tyronn	ie		5		54			0.8	37	0	
Hanks, Merton			5 4		31 135			5.2 3.8	23 52t	0	
McDonald, Tim Norton, Ken, Jr.			3		102			5.0 1.0	46	2	
Davis, Eric			3		84			3.0	86t	1	
Woodall, Lee			2		0			0.0	0	0	
Dodge, Dedrick			1		13			3.0	13	0	ı
Stubblefield, Dana	a		1		12		12	2.0	12	0	i
Jackson, Rickey			1		1		1	1.0	1	0	
Pope, Marquez			1		-7			7.0	-7	0	
49ERS		2	-		425			5.4	86t	5	
OPPONENTS		1			247			5.4	96t	2	
Cortor Douter	12	N			Yds			vg	LG	TD	
Carter, Dexter Willis, Jamal		2 1			522 427			2.7 5.1	46 39	0	
Ervins, Ricky			, 5		32			5.4	14	0	
Warren, Terrence			4		67			5.8	21	0	
Thomas, Mark			3		49			5.3	20	0	
Dalman, Chris			3		29			9.7	12	0	
Caldwell, Mike			2		40		20	0.0	20	0	į
Walker, Adam			1		17		17	7.0	17	0	
49ERS		5			,183).4	46	0	
OPPONENTS		8			,857			2.7	71	1	
PUNT RETURNS		ľ	lo	- 1	C	Y		Avg		G TD	
Carter, Dexter			9		7	16		18.2			
Taylor, John			11 5		9		56 27	5.1		1 0 9 0	
Singleton, Nate			1		0	4	27 0	5.4 0.0		9 0 0 0	
Hanks, Merton Thomas, Chris			1		0	,	25	25.0		5 0	
49ERS			27	1	7	27		10.1			
OPPONENTS			26		20	29		11.2		4 0	
PUNTING			lo	Yd		Avo				G BIK	
Thompson, Tomm	ıy			2,31		40.6	•	5		5 0	
49ERS		į		2,31		40.6	6			5 0	į
OPPONENTS		7	70	2,91		41.7		11	19 5	5 0	1
	Att	Comp		oct	Yo		LG	TD	Int	QE	
Young, Steve 4	47	299		6.9	3,20		57	20	11	92.3	3
Grbac, Elvis 1	83	127		9.4	1,46		81t	8	5	80.8	
Conklin, Cary	12	4		3.3		8	28	0	0	46.5	
Rice, Jerry	1	1	100			1	41t	1	0	158.3	
Taylor, John	1	1	100			!1	21	0	0	118.8	
	44	432		7.1	4,77		81t	29	16	93.6	
OPPONENTS 6	11	330	5	4.0	3,57	7	53	19	26	64.1	I



		1996 (12-4/13-5)	
		George Seifert, Coach	
w	27	New Orleans (63,970), S-1	11
W	34	St. Louis (63,624), S-8	0
_	_	BYE, S-15	_
L	7	at Carolina (72,224), S–22	23
W	39	Atlanta (62,995), S-29	17
W	28	at St. Louis (61,260), 0-6	11
L	20	at Green Bay (60,716), MON/0-14	(OT) 23
W	28	Cincinnati (63,218), 0-20	21
W	10	at Houston (53,664), 0-27	9
W	24	at New Orleans (53,297), SUN/N-3	17
L	17	Dallas (68,919), N-10	(OT) 20
W	38	Baltimore (51,597), N-17	20
W	19	at Washington (54,235), N-24	(OT) 16
W	34	at Atlanta (46,318), MON/D-2	10
L	24	Carolina (66,291), D-8	30
W	25	at Pittsburgh (59,823), D-15	15
W	24	Detroit (61,921), MON/D-23	14
	398		257
		NFC WILD CARD - DEC. 29	
		(at San Francisco – 3Com Park)	
W	14	Philadelphia (56,460)	0
		NFC PLAYOFF - JAN. 4	
		(at Green Bay – Lambeau Field)	
L	14	Green Bay (60,787)	35

TEAM STATISTICS	49ers	Onn				
TOTAL FIRST DOWNS	315	Opp 269				
By Rushing	108	76				
By Passing	188	164				
By Penalties	19	29				
TOTAL YARDS GAINED	5,506 4,6					
By Rushing	1,847	1,497				
By Passing	3,659 3,10					
TOTAL PLAYS FROM SCRIMMAGE	1,046 1,0					
Rushes	454 4 ⁻					
Average Gain Per Rush	4.1	3.6				
NET YARDS PASSING	3,659	3,164				
Passes Attempted	550	558				
Passes Completed	358	287				
Percent Completed	65.1	51.4				
Had Intercepted	16	20				
Times Sacked	42	45				
Lost Attempting to Pass	200	297				
PUNTS	73	88				
Total Yardage of Punts	3,217	3,695				
Average Length	44.1	42.0				
KICKOFF RETURNS	59	77				
Total Yards Returned	1,258	1,414				
Average Length of Return	21.3	18.4				
PENALTIES	119	97				
Yards Penalized	925	819				
FUMBLES	16	29				
Own Fumbles Recovered	8 14	15				
Opponents' Fumbles Recovered						
FIELD GOALS	30 26					
Field Goals Attempted TOTAL POINTS SCORED	34 29					
Touchdowns Scored	398 257 43 25					
Touchdowns Rushing	17	4				
Touchdowns Passing	24	21				
Touchdown Returns	2	0				
Extra Points	40	21				
Safeties	4	0				
AVG. TIME OF POSSESSION	31:28	28:32				
	O Pu PAT FG	S Pts				
Wilkins, Jeff 0 0 0 0 0	0 0 40/40 30/34	4 0 130				
Rice, Jerry 9 1 8 0 0	0 0 0/0 0/0	0 54				
Popson, Ted 6 0 6 0 0	0 0 0/0 0/0	0 36				
	0 0 0/0 0/0	0 26				
Kirby, Terry 4 3 1 0 0	0 0 0/0 0/0	0 24				
Loville, Derek 4 2 2 0 0	0 0 0/0 0/0	0 24				
Owens, Terrell 4 0 4 0 0	0 0 0/0 0/0	0 24				
Floyd, William 3 2 1 0 0	0 0 0/0 0/0	0 18				
,	0 0 0/0 0/0	0 12				
Vardell, Tommy 2 2 0 0 0	0 0 0/0 0/0	0 12				
Carter, Dexter 1 1 0 0 0	0 0 0/0 0/0	0 6				

(continued) SCORING	TDs Ru Pa	Int Fu KO	Pu PAT	FG S Pts
Doleman, Chris	1 0 0	0 1 0		0/0 0 6
Jones, Brent	1 0 1	0 0 0		0/0 0 6
Pope, Marquez	1 0 0	1 0 0		0/0 0 6 0/0 0 6
<i>Uwaezuoke, Iheanyi</i> Young, Bryant	0 0 0	0 0 0		0/0 0 6 0/0 2 4
49ERS	43 17 24	1 1 0		30/34 4*394
OPPONENTS	25 4 21	0 0 0		26/29 0 257
2-pt conversions: S.	•		ents: 4–4	
*49ers credited with RUSHING	2 team sate	iles Yds	Avg	LG TD
Kirby, Terry	134	559	4.2	31 3
Young, Steve	52	310	6.0	33 4
Loville, Derek	70	229	3.3	16 2
Vardell, Tommy	58 47	192	3.3	17 2 12 2
Floyd, William Lynn, Anthony	47 24	186 164	4.0 6.8	67 0
Rice, Jerry	11	77	7.0	38 1
Carter, Dexter	19	66	3.5	18 1
Brohm, Jeff	16	43	2.7	22 0
Grbac, Elvis 49ERS	23 454	21 1,847	0.9 4.1	12 2 67 17
OPPONENTS	418	1,497	3.6	54t 4
RECEIVING	No	Yds	Avg	LG TD
Rice, Jerry	108	1,254	11.6	39 8
Kirby, Terry	52	439	8.4	52 1 46t 4
Owens, Terrell Jones, Brent	35 33	520 428	14.9 13.0	46t 4 39 1
Vardell, Tommy	28	179	6.4	22 0
Popson, Ted	26	301	11.6	39t 6
Floyd, William	26	197	7.6	24 1
Stokes, J.J. Loville, Derek	18 16	249 138	13.8 8.6	40 0 44t 2
Uwaezuoke, Iheanyi	7	91	13.0	29t 1
Manuel, Sean	3	18	6.0	7 0
Lynn, Anthony	2	14	7.0	8 0
Caldwell, Mike	2 1	9 11	4.5 11.0	8 0 11 0
Cooper, Adrian Singleton, Nate	1	11	11.0	11 0
49ERS	358	3,859	10.8	52 24
OPPONENTS	287	3,461	12.1	65t 21
INTERCEPTIONS	No	Yds	Avg	LG TD
Pope, Marquez Hanks, Merton	6 4	98 7	16.3 1.8	55t 1 8 0
Dodge, Dedrick	3	27	9.0	26 0
McDonald, Tim	2	14	7.0	14 0
Doleman, Chris	2	1	0.5	1 0
Stubblefield, Dana Drakeford, Tyronne	1 1	15 11	15.0 11.0	15 0 11 0
Israel, Steve	i	3	3.0	3 0
49ERS	20	176	8.8	55t 1
OPPONENTS	16	107	6.7	35 0
KICKOFF RETURNS Carter, Dexter	No 41	Yds 909	Avg 22.2	LG TD 71 0
Loville, Derek	10	229	22.2	35 0
Owens, Terrell	3	47	15.7	18 0
Deese, Derrick	2	20	10.0	12 0
Kirby, Terry <i>Uwaezuoke, Iheanyi</i>	1 1	22 21	22.0 21.0	22 0 21 0
Singleton, Nate	1	10	10.0	10 0
49ERS	59	1,258	21.3	71 0
OPPONENTS	77	1,414	18.4	58 0
PUNT RETURNS Carter, Dexter	No 36		' ds Avg 17 8.8	
Singleton, Nate	2		32 16.0	
Kirby, Terry	1	4	3 3.0	
49ERS	39		52 9.0	
OPPONENTS PUNTING	36 No		35 6.5 q TB I-	22 0 20 LG Blk
Thompson, Tommy	73	Yds Av 3,217 44.	_	20 LG BIK 20 65 2
49ERS	73	3,217 42.	9 6	20 65 2
OPPONENTS	88	3,695 42.		23 62 0
PASSING Att Young, Steve 316		Pct Yds 7.7 2,410	LG TD 52 14	Int QB 6 97.2
Grbac, Elvis 197		1.7 2,410	40 8	10 72.2
Brohm, Jeff 34		1.8 189	49 1	0 86.5
Kirby, Terry 2		0.0 24	24t 1	0 133.3
Rice, Jerry 1 49ERS 550		0.0 0 5.1 3,859	0 0 52 24	0 39.6 16 88.0
OPPONENTS 558		5.1 3,859 1.4 3,461	52 24 65t 21	20 68.4
	-	,		



		1997 (13-3/14-4) NFC West Champions	
		Steve Mariucci, Coach	
L	6	at Tampa Bay (62,554), A–31	13
w	15	at St. Louis (64,630), S–7	12
w	33	New Orleans (61,838), S-14	7
w	34	Atlanta (60,404), S–21	7
w	34	at Carolina (70,972), MON /S-29	21
_	_	BYE. 0–5	_
W	30	St. Louis (63,825), 0–12	10
W	35	at Atlanta (53,378), 0–19	28
W	23	at New Orleans (60,443), 0-26	0
W	17	Dallas (68,657), N-2	10
W	24	at Philadelphia (67,133), MON/N-10	12
W	27	Carolina (61,500), N-16	19
W	17	San Diego (61,195), N-23	10
L	9	at Kansas City (77,535), N-30	44
W	28	Minnesota (55,761), D-7	17
W	34	Denver (68,461), MON /D-15	17
L	9	at Seattle (66,253), SUN /D-21	38
	375		265
		NFC PLAYOFF - JAN. 3	
		(at San Francisco – 3Com Park)	
W	38	Minnesota (65,018)-SAT	22
		NFC CHAMPIONSHIP - JAN. 11	
		(at San Francisco – 3Com Park)	
L	10	Green Bay (68,987)	23

		_				
TEAM STATISTICS	49ers Opp					
TOTAL FIRST DOWNS	294	242				
By Rushing	106	67				
By Passing	167	145				
By Penalties	21	30				
TOTAL YARDS GAINED	5,112 4,0					
By Rushing	1,969	1,366				
By Passing TOTAL PLAYS FROM SCRIMMAGE	3,143	2,647				
	999	949				
Rushes	523 3.8	386 3.5				
Average Gain Per Rush NET YARDS PASSING	3.6 3.143					
Passes Attempted	3,143 432	3,164 558				
•	432 278	287				
Passes Completed Percent Completed	64.4	207 50.7				
Had Intercepted	11	25				
Times Sacked	44	23 54				
Lost Attempting to Pass	289	364				
PUNTS	78	82				
Total Yardage of Punts	3,182	3.473				
Average Length	40.8	42.4				
KICKOFF RETURNS	50	82				
Total Yards Returned	1,133	1,746				
Average Length of Return	22.7	21.3				
PENALTIES	115	91				
Yards Penalized	979	742				
FUMBLES	22					
Own Fumbles Recovered	13	8				
Opponents' Fumbles Recovered	16	9				
FIELD GOALS	29	16				
Field Goals Attempted	36	20				
TOTAL POINTS SCORED	375	265				
Touchdowns Scored	41	31				
Touchdowns Rushing	16	5				
Touchdowns Passing	20	23				
Touchdown Returns	5	3				
Extra Points	38	29				
Safeties	0	1				
AVG. TIME OF POSSESSION	32:28	27:32				
	KO Pu PAT FG	S Pts				
Anderson, Gary 0 0 0 0 0	0 0 38/38 29/36					
Kirby, Terry 8 6 1 0 0	1 0 0/0 0/0					
Owens, Terrell 8 0 8 0 0	0 0 0/0 0/0					
Hearst, Garrison 6 4 2 0 0	0 0 0/0 0/0					
Floyd, William 4 3 1 0 0 Stokes, J.J. 4 0 4 0 0	0 0 0/0 0/0 0/0 0 0/0					
	0 0 0/0 0/0	0 24 0 18				
Young, Steve 3 3 0 0 0 Hanks, Merton 2 0 0 1 1	0 0 0/0 0/0	0 18				
TIGITAS, WIETTON Z U U I I	0 0 0/0 0/0	U IZ				

(continued)											
(continued) SCORING	TDe	Ru	Pa	Int	Fu	KΩ	Pii	PAT	F	G S	Pts
Jones, Brent	2		2	0	0	0	0	0/0	0/		
Clark, Greg	1	0	1	0	0	0	0	0/0	0/	0 0	6
Greene, Kevin	1	0	0	0	1	0	0	0/0	0/	0 0	6
Levy, Chuck	1	0	0	0	0	0	1	0/0	0/		_
Rice, Jerry	1	0	1	0	0	0	0	0/0	0/		_
49ERS OPPONENTS	41 31	16	20	1 2	2	1 0		38/38 29/29			375 265
2-pt conversions:		_		_	-	_	_			20 I	203
RUSHING		A1				opp.					TD
Hearst, Garrison		23			Yds 019			vg 4		L G 51	لاا
Kirby, Terry		12		,	418			3.3		38	6
Floyd, William		7			231			3.0		22	3
Young, Steve		5	0		199		4	.0		13	3
Levy, Chuck		1			90			.6		24	0
Edwards, Marc			5		17			5.4		6	0
Brohm, Jeff Druckenmiller, Jim		1	4 n		11 –6		_0	1.8		10 2	0
Rice, Jerry			1		-0 -10		-10		_	10	0
49ERS		52			969			.8		51	16
OPPONENTS		38	6		366		3	.5		46	5
RECEIVING		N	0		Yds		A	va		LG	TD
Owens, Terrell		6	0		936		15	-		6t	8
Stokes, J.J.		5			733		12	2.6		36	4
Floyd, William		3			321			.7		4t	1
Jones, Brent		2			383		13			33	2
Kirby, Terry Hearst, Garrison		2			279 194		12	I 1.2		82 69	1
Uwaezuoke, Iheanyi		1			165		11			25	0
Clark, Greg			8		96		12			23	1
Rice, Jerry			7		78		11	.1		16	1
Edwards, Marc			6		48			3.0		19	0
Fann, Chad			5		78		15			21	0
Levy, Chuck			5 5		68 53		13 10			30 16	0
Harris, Mark 49ERS		27	-	3.	432		12			82	20
OPPONENTS		25		,	011		11			69	23
INTERCEPTIONS		N	0		Yds		A	vg		LG	TD
Hanks, Merton			6		103		17			5t	1
Drakeford, Tyronne			5		15		3	3.0		15	0
Woodson, Rod			3		81		27			41	0
Walker, Darnell			3 3		49		16			28	0
McDonald, Tim Woodall, Lee			ა 2		34 55		11 27			17 55	0
Bronson, Zack			1		22		22			22	0
Pope, Marquez			1		7		7	.0		7	0
Maxie, Brett			1		0		0	0.0		0	0
49ERS		2			366		14			5t	1
OPPONENTS		1			169		15			'5t	2
KICKOFF RETURNS		N			Yds			vg		LG	TD
Levy, Chuck Uwaezuoke, Iheanyi		3	о 6		793 131		22 21			59 25	0
Kirby, Terry			3		124		41			25)1t	1
Owens, Terrell			2		31		15			23	0
Edwards, Marc			1		30		30	0.0		30	0
Drakeford, Tyronne			1		24		24			24	0
Fann, Chad			1		0			0.0	40	0	0
49ERS OPPONENTS		5 8			133 746		22 21			11t 61	1
			- Vo	., F		V				LG	TD
PUNT RETURNS Uwaezuoke, Iheanyi		-	vo 34	1		Y c 37		Av (36	0
Levy, Chuck		,	6		2	10		18.2		73t	1
Woodson, Rod			1		0		0	0.0		0	0
49ERS			41	1		48	32	11.8	В	73t	1
OPPONENTS		4	41		9	30)7	7.	5	37	0
PUNTING		- 1	No	Yds	S	Avg	ı T	В I-	-20	LG	Blk
Thompson, Tommy			78	3,182		40.8		7	22	55	1
49ERS Opponents			78 33	3,182		40.3 41.9		7 1	22 25	55 59	1
	**			3,473							
	ltt 56	Com 24		Pct 67.7		Yds 029	L(82			nt 6	QB 104.7
•	52	2		40.4		239	33			4	29.2
,	24		6	66.7		164	2			1	68.7
	32	27		64.4		432	82			11	93.6
OPPONENTS 50)9	25	ď	50.7	3,0	011	69	9 23	5 2	25	63.6

L

18



20



Atlanta (70,262)-SAT

TEAM STATISTICS	49ers)pp		
TOTAL FIRST DOWNS	381		4	297		
By Rushing	129			91 178		
By Passing By Penalties	223 29					
TOTAL YARDS GAINED			E 4	28 343		
By Rushing	6,800 2,544		,	543 510		
By Passing	4.256			733		
TOTAL PLAYS FROM SCRIMMAGE	1,100) 12		
Rushes	491			395		
Average Gain Per Rush	5.2			4.1		
NET YARDS PASSING	4,256			4. i 733		
Passes Attempted	556			566		
Passes Completed	347			294		
Percent Completed	62.4			1.9		
Had Intercepted	15		J	21		
Times Sacked	53			51		
Lost Attempting to Pass	254		2	259		
PUNTS	69		•	83		
Total Yardage of Punts	2,835		3.4	492		
Average Length	41.1			2.1		
KICKOFF RETURNS	59			67		
Total Yards Returned	1,108		1.2	296		
Average Length of Return	18.8		,	9.3		
PENALTIES	133		1	101		
Yards Penalized	1,156		8	300		
FUMBLES	22			24		
Own Fumbles Recovered	7			12		
Opponents' Fumbles Recovered	12			15		
FIELD GOALS	18			19		
Field Goals Attempted	27			32		
TOTAL POINTS SCORED	479		3	328		
Touchdowns Scored	61			39		
Touchdowns Rushing	19			13		
Touchdowns Passing	41			25		
Touchdown Returns	1			1		
Extra Points	49			35		
Safeties	0			1		
AVG. TIME OF POSSESSION	31:52		28	:08		
SCORING TDs Ru Pa Int Fu				Pts		
Richey, Wade 0 0 0 0 0	0 0 49/5	1 18/27	0 1	103		

AVG. TIME OF PUSSESSION									31:52		28:0				
	SCORING	TDs	Ru	Pa	Int	Fu	KO	Pu	PAT	FG	S	Pts			
	Richey, Wade	0	0	0	0	0	0	0	49/51	18/27	0	103			
	Owens, Terrell	15	1	14	0	0	0	0	0/0	0/0	0	92			
	Rice, Jerry	9	0	9	0	0	0	0	0/0	0/0	0	58			
	Hearst, Garrison	9	7	2	0	0	0	0	0/0	0/0	0	56			
	Stokes, J.J.	8	0	8	0	0	0	0	0/0	0/0	0	48			
	Young, Steve	6	6	0	0	0	0	0	0/0	0/0	0	36			
	Smith, Irv	5	0	5	0	0	0	0	0/0	0/0	0	30			
	Edwards, Marc	3	1	2	0	0	0	0	0/0	0/0	0	18			
	Kirby, Terry	3	3	0	0	0	0	0	0/0	0/0	0	18			
	Dookio Namao in Itali														

Clark, Greg Levy, Chuck <i>McQuarters, R.W.</i> 49ERS OPPONENTS	TDs Ru Pa 1 0 1 1 1 0 1 0 0 61 19 41 39 13 25 . Rice 2, G. C	0 0 0 0 0 0 0 0 0	0 0 0/0 0 0 0/0 0 1 0/0 0 1 49/51 0 0 35/38	FG S Pts 0/0 0 8 0/0 0 6 0/0 0 6 18/27 0 479 19/32 1 328 s, Team: 5-9,
RUSHING Hearst, Garrison Young, Steve Kirby, Terry Levy, Chuck Edwards, Marc Owens, Terrell Detmer, Ty Roby, Reggie Druckenmiller, Jim 49ERS OPPONENTS	Att 310 70 48 25 22 4 8 1 3 491 395	Yds 1,570 454 258 112 94 53 7 0 -4 2,544 1,610	Avg 5.1 6.5 5.4 4.5 4.3 13.3 0.9 0.0 -1.3 5.2 4.1	Lg TD 96t 7 24 6 31t 3 21t 1 32 1 21t 1 10 0 0 0 -1 0 96t 19 65t 13
RECEIVING Rice, Jerry Owens, Terrell Stokes, J.J. Hearst, Garrison Smith, Irv Edwards, Marc Kirby, Terry Levy, Chuck Clark, Greg Uwaezuoke, Iheanyi Harris, Mark Beasley, Fred 49ERS OPPONENTS	No 82 67 63 39 25 22 16 15 12 3 2 1 347 294	Yds 1,157 1,097 770 535 266 218 134 64 124 67 67 11 4,510 3,992	Avg 14.1 16.4 12.2 13.7 10.6 9.9 8.4 4.3 10.3 22.3 33.5 11.0 13.0 13.6	LG TD 75t 9 79t 14 33t 8 81t 2 25t 5 47t 2 25 0 13 0 23 1 35 0 42 0 11 0 81t 41 80t 25
INTERCEPTIONS Walker, Darnell Hanks, Merton Bronson, Zack McDonald, Tim Tubbs, Winfred Woodall, Lee Langham, Antonio Pope, Marquez Barker, Roy 49ERS OPPONENTS	No 4 4 4 4 1 1 1 1 21 15	Yds 78 37 34 22 7 4 0 0 -4 178 304	Avg 19.5 9.3 8.5 5.5 7.0 4.0 0.0 0.0 -4.0 8.5 20.3	LG TD 36 0 37 0 28 0 18 0 7 0 4 0 0 0 0 0 -4 0 37 0 43 0
KICKOFF RETURNS Levy, Chuck Kirby, Terry McQuarters, R.W. Smith, Irv Richie, David 49ERS OPPONENTS	No 22 17 17 2 1 59 67	Yds 383 340 339 35 11 1,108 1,296	Avg 17.4 20.0 19.9 17.5 11.0 18.8 19.3	LG TD 30 0 33 0 45 0 23 0 11 0 45 0 47 0
PUNT RETURNS McQuarters, R.W. 49ERS OPPONENTS	No 47 47 36	10 4 10 4	Yds Avg 406 8.6 406 8.6 341 9.5	72t 1
PUNTING Roby, Reggie Howard, Ed 49ERS OPPONENTS	No 60 9 69 83	Yds Av 2,511 41 324 36 2,835 41 3,492 42	.9 6 i.0 1 . 1 7	20 LG Blk 14 66 0 2 45 0 16 66 0 20 64 0
PASSING Att Young, Steve 517 Detmer, Ty 38 Kirby, Terry 1 49ERS 556 OPPONENTS 566	322 6 24 6 1 10 347 6	Pct Yds 2.3 4,170 3.2 312 0.0 28 2.4 4,510 1.9 3,992	LG TD 81t 36 36t 4 28t 1 81t 41 80t 25	Int QB 12 101.1 3 91.1 0 158.3 15 101.2 21 74.0



			1999 (4-12)	
			Steve Mariucci, Coach	
	L	3	at Jacksonville (68,678), S-12	41
	W	28	New Orleans (67,685), S-19	21
	W	24	at Arizona (71,200), MON/S-27	10
	W	24	Tennessee (67,447), 0-3	22
	L	20	at St. Louis (65,872), 0-10	42
	L	29	Carolina (68,151), 0-17	31
	L	16	at Minnesota (64,109), 0-24	40
	_	_	BYE, 0-31	
	L	6	Pittsburgh (68,657), N-7	27
	L	6	at New Orleans (52,198), N-14	24
	L	7	St. Louis (68,193), N-21	23
	L	3	Green Bay (68,304), MON/N-29	20
	L	30	at Cincinnati (53,463), D-5	44
	W	26	Atlanta (67,465), D-12	7
	L	24	at Carolina (62,373), D-18	41
	L	20	Washington (68,329), SUN/D-26	(OT) 26
	L	29	at Atlanta (57,980), MON/J-3	34
		295		453
۱				

TEAM STATISTICS							4	19ers			Орр			
TOTAL FIRST DOWN			300											
By Rushing			102			91								
By Passing			172			192 32								
By Penaltie TOTAL YARDS GAIN	26 3 5,380 5,68													
By Rushing			2,085			,								
By Passing	2,085 1,619 3,295 4,068													
TOTAL PLAYS FROM	1,012 979													
Rushes	419 426													
Average Ga	in Per	Rus	eh.				5.0 3.8							
NET YARDS PASSIN		Huc) 1					3,295 4,068						
Passes Atte		1					560 521							
Passes Cor						324 317								
Percent Co								57.9			60.8			
Had Interce								19			13			
Times Sack								34			32			
Lost Attem	pting t	o Pa	ISS					241			227			
PUNTS								73			69			
Total Yarda	ge of F	Punt	S				1	2,883		2	,712			
Average Le	ngth							39.5			39.3			
KICKOFF RETURNS		77			47									
Total Yards			1,579			,093								
Average Le	ngth c	of Re	eturn					20.5			23.3			
PENALTIES								120			96			
Yards Pena	lized							1,045			760			
FUMBLES							29 18							
Own Fumb						16 11								
Opponents	Fumb	oles	Reco	overe	d		7 13							
FIELD GOALS	Attom	nto	1					21 23			27			
Field Goals TOTAL POINTS SCO		pte	ı					295			32 453			
Touchdowr		rod					33 53							
Touchdown							33 53 14 11							
Touchdowr							14 36							
Touchdown						5 6								
Extra Point		110				30 50								
Safeties	_							1			1			
AVG. TIME OF POSS	SESSIC	N					;	30:17		2	9:43			
SCORING	TDs	Ru	Pa	Int	Fu	K0	Pu	PAT	FG	S	Pts			
Richey, Wade	0	0	0	0	0	0	0	30/31	21/23	0	93			
Garner, Charlie	6	4	2	0	0	0	0	0/0	0/0	0	36			
Rice, Jerry	5	0	5	0	0	0	0	0/0	0/0	0	30			
Beasley, Fred	4	4	0	0	0	0	0	0/0	0/0	0	24			
Owens, Terrell	4	0	4	0	0	0	0	0/0	0/0	0	24			
Stokes, J.J.	3	0	3	0	0	0	0	0/0	0/0	0	20			
Garcia, Jeff 2 2 0 0 0							0	0/0	0/0	0	12			
Phillips, Lawrence	2	2	0	0	0	0	0	0/0	0/0	0	12			
Walker, Darnell 2 0 0 1 1							0	0/0	0/0	0	12			
Bryant, Junior	1	0	0	0	1	0	0	0/0	0/0	0	6			
Jervey, Travis	1	1	0	0	0	0	0	0/0	0/0	0	6			
McMillian, Mark	1	0	0	0	1	0	0	0/0	0/0	0	6			
Schulters, Lance	1	0	0	1	0	0	0	0/0	0/0	0	6			
Vardell,Tommy	1	ı	U	0	U	U	U	0/0	0/0	U	6			

(continued)												
SCORING Young Dayont		Ru				KO		PA		FG	S	Pts
Young, Bryant 49ERS	33	0 3 14	0 1 /1	0 2	0 3	0 0	0	30/3		0/0 2 1/23	1	2 295
OPPONENTS		3 11		2	1	1				7/32		453
2-pt conversions:				_	-	-					•	
RUSHING		At			Yds			vg		LG		TD
Garner, Charlie		24	•	,	229			5.1		53		4
Beasley, Fred Garcia, Jeff		58 4!	_		276 231			4.8 5.1		44t 25		4 2
Phillips, Lawrence	<u> </u>	30			231 144			1.8		68t		2
Jackson, Terry		1			75			5.0		11		1
Young, Steve		1	1		57			5.2		14		0
Jervey, Travis			3		49			3.2		33		1
Stenstrom, Steve			3 2		15 13			5.0 6.5		8 11		0
Rice, Jerry Vardell, Tommy			e 3		6			i.0		5		0
Stanley, Chad			1		0			0.0		0		0
49ERS		418	3	2,	095		5	5.0		68t		14
OPPONENTS		420	_	,	619			3.8		52		11
RECEIVING Rice, Jerry		N o	_		Yds 830			vg		LG 62		TD 5
Owens, Terrell		60			030 754			2.4 2.6		36		4
Garner, Charlie		56			535			9.6		53		2
Stokes, J.J.		34	4		429		12	2.6		47		3
Clark, Greg		34			347			0.2		24		0
Beasley, Fred		32			282			3.8		24		0
Phillips, Lawrence Vardell, Tommy	,	1	o 7		152 36			0.1 5.1		47 11		0
Harris, Mark			r S		66			1.0		33		0
Cline, Tony			4		45			1.3		30		0
Jackson, Terry		;	3		6		2	2.0		4		0
Streets, Tai			2		25			2.5		14		0
Fann, Chad			2		8			4.0		6		0
Stenstrom, Steve Jervey, Travis			1 1		9			9.0 2.0		9		0
49ERS		324	-	3.	526).9		62		14
OPPONENTS		317	7		295		13	3.6		80t		36
INTERCEPTIONS		No			Yds			vg		LG		TD
Schulters, Lance			3		127			1.2		64t		1
McDonald, Tim Walker, Darnell			2		18 27			9.0 7.0		18 27t		0 1
McQuarters, R.W.			1		25			5.0		25		0
Tubbs, Winfred			1		8			3.0		8		0
McDonald, Ramos	6				4		4	4.0		4		0
McMillian, Mark			1		0			0.0		0		0
49ERS Opponents		13 19	_		209 286			5.1 5.1		64t 93t		2
KICKOFF RETURN	IS	No	_		zoo Yds			vg		LG		TD
McQuarters, R.W.		26			568			1.9		37		0
Phillips, Lawrence)	19			415		21	1.8		75		0
Preston, Roell		10			292			3.3		58		0
Jervey, Travis Prioleau, Pierson			3		191 73			3.9 4.3		48 32		0
Harris, Mark			2		26			+.3 3.0		15		0
Peterson, Anthony	,		2		10			5.0		10		0
Lynch, Ben			1		4			4.0		4		0
49ERS		7			579			0.5		75		0
OPPONENTS PUNT RETURNS		47	/ lo	I, F(093 r	Yd		3.3 ^	vg	97t	G	1 TD
McQuarters, R.W.			8		3		0		5.0		2	0
Preston, Roell			3		8		6		2.0		6	0
Harris, Mark			4		2		8	2	2.0		5	0
Givens, Reggie			1		0		0		0.0	_	0	0
49ERS			26 33	1: 1:		10 39			↓.0 2.1	3 70	2	0 2
OPPONENTS PUNTING			lo	Yds		Avg			. i I–2(G	Blk
Stanley, Chad			9	2,737		39.7		9	20		0	2
Richey, Wade			4	146		36.5		0			5	0
49ERS			73	2,883		38.4		9	2		6	0
OPPONENTS	Λ+4		9	2,714		39.3		10	24 TD		5	0 0P
PASSING Garcia, Jeff	Att 375	Com 22		Pct 60.0		Yds 544		. G 32	TD 11	Int 11		QB 77.9
Stenstrom, Steve	100	5		54.0		536		32 32	0	4		52.8
Young, Steve	84	4		53.6		446		3	3	4		60.9
Rice, Jerry	1		0	0.0	_	0		0	0	0		39.6
49ERS	560 521	32		57.9		526 205		62 ∩+	14 36	19		70.7 99.8
OPPONENTS	521	31	•	60.8	4,	295	80	υL	36	13		33.0



2000 (6-10) Steve Mariucci, Coach L 28 at Atlanta (54,626), S-3 L 22 Carolina (66,879), S-10 L 24 at St. Louis (65,945), S-17 W 41 at Dallas (64,127), S-24 W 27 Arizona (66,985), O-1 L 28 Oakland (68,344), O-8 L 28 at Green Bay (59,870), O-15 L 16 at Carolina (73,169), O-22 L 24 St. Louis (68,109), O-29 L 15 at New Orleans (64,900), N-5 W 21 Kansas City (68,002), N-12 W 16 Atlanta (67,447), N-19 - BYE, N-26	36 38 41
L 28 at Atlanta (54,626), S-3 L 22 Carolina (66,879), S-10 L 24 at St. Louis (65,945), S-17 W 41 at Dallas (64,127), S-24 W 27 Arizona (66,985), 0-1 L 28 Oakland (68,344), 0-8 L 28 at Green Bay (59,870), 0-15 L 16 at Carolina (73,169), 0-22 L 24 St. Louis (68,109), 0-29 L 15 at New Orleans (64,900), N-5 W 21 Kansas City (68,002), N-12 W 16 Atlanta (67,447), N-19	38 41
L 22 Carolina (66,879), S-10 L 24 at St. Louis (65,945), S-17 W 41 at Dallas (64,127), S-24 W 27 Arizona (66,985), O-1 L 28 Oakland (68,344), O-8 (0' L 28 at Green Bay (59,870), O-15 L 16 at Carolina (73,169), O-22 L 24 St. Louis (68,109), O-29 L 15 at New Orleans (64,900), N-5 W 21 Kansas City (68,002), N-12 W 16 Atlanta (67,447), N-19	38 41
L 24 at St. Louis (65,945), S–17 W 41 at Dallas (64,127), S–24 W 27 Arizona (66,985), O–1 L 28 Oakland (68,344), O–8 L 28 at Green Bay (59,870), O–15 L 16 at Carolina (73,169), O–22 L 24 St. Louis (68,109), O–29 L 15 at New Orleans (64,900), N–5 W 21 Kansas City (68,002), N–12 W 16 Atlanta (67,447), N–19	41
W 41 at Dallas (64,127), S-24 W 27 Arizona (66,985), O-1 L 28 Oakland (68,344), O-8 L 28 at Green Bay (59,870), O-15 L 16 at Carolina (73,169), O-22 L 24 St. Louis (68,109), O-29 L 15 at New Orleans (64,900), N-5 W 21 Kansas City (68,002), N-12 W 16 Atlanta (67,447), N-19	
W 27 Arizona (66,985), 0-1 L 28 Oakland (68,344), 0-8 (0' L 28 at Green Bay (59,870), 0-15 L 16 at Carolina (73,169), 0-22 L 24 St. Louis (68,109), 0-29 L 15 at New Orleans (64,900), N-5 W 21 Kansas City (68,002), N-12 W 16 Atlanta (67,447), N-19	
L 28 Oakland (68,344), 0-8 (O L 28 at Green Bay (59,870), 0-15 L 16 at Carolina (73,169), 0-22 L 24 St. Louis (68,109), 0-29 L 15 at New Orleans (64,900), N-5 W 21 Kansas City (68,002), N-12 W 16 Atlanta (67,447), N-19	24
L 28 at Green Bay (59,870), 0-15 L 16 at Carolina (73,169), 0-22 L 24 St. Louis (68,109), 0-29 L 15 at New Orleans (64,900), N-5 W 21 Kansas City (68,002), N-12 W 16 Atlanta (67,447), N-19	20
L 16 at Carolina (73,169), 0–22 L 24 St. Louis (68,109), 0–29 L 15 at New Orleans (64,900), N–5 W 21 Kansas City (68,002), N–12 W 16 Atlanta (67,447), N–19	34
L 24 St. Louis (68,109), 0–29 L 15 at New Orleans (64,900), N–5 W 21 Kansas City (68,002), N–12 W 16 Atlanta (67,447), N–19	31
L 15 at New Orleans (64,900), N-5 W 21 Kansas City (68,002), N-12 W 16 Atlanta (67,447), N-19	34
W 21 Kansas City (68,002), N-12 W 16 Atlanta (67,447), N-19	34
W 16 Atlanta (67,447), N–19	31
(, , , , , , , , , , , , , , , , , , ,	7
– – BYE, N–26	6
	_
W 45 at San Diego (57,255), D-3	17
L 27 New Orleans (67,892), D-10	31
W 17 Chicago (68,306), D-17	0
L 9 at Denver (76,098), D-23	9
388	38

TEAM STATISTIC	CS							49ers			Орр
TOTAL FIRST DO	WNS							334			347
By Rushi	ing							98			110
By Passi	ng							211			194
By Penal	ties							25			43
TOTAL YARDS GA	AINED							6,040		5	,709
By Rushi	ing							1,801		1	,794
By Passi	ng							4,239		3	,915
TOTAL PLAYS FR	OM SCRI	MM	IAGE					1,024		1	,031
Rushes								416			435
Average	Gain Per	Rus	sh					4.3			4.1
NET YARDS PASS	SING							4,239		3	,915
Passes A	ttempted	i						583			558
Passes 0	Complete	d						366			320
Percent	Complete	ed						62.8			57.4
Had Inte								10			13
Times Sa	acked							25			38
Lost Atte	mpting to	o Pa	ass					161			270
PUNTS								70			65
Total Yar		unt	S					2,727			,773
Average								39.0			42.7
KICKOFF RETURN								68			63
Total Yar								1,299			,358
Average	Length o	f Re	eturn	l				19.1			21.6
PENALTIES								134			102
Yards Pe	nalized							1,135			857
FUMBLES								22			19
	nbles Re							13			8
	its' Fumb	les	Rec	overe	ed			11			9
FIELD GOALS								15			26
Field Go		pte	d					22			31
TOTAL POINTS S								388			422
Touchdo								49			49
Touchdo		-	,					15			22
Touchdo								32			25
Touchdo		ns						2			2
Extra Poi	nts							43			46
Safeties	0050010							0			0
AVG. TIME OF PO	99F92I0	IV						29:38		3	0:22
SCORING	TDs	Ru	Pa	Int	Fu	K0	Pu	PAT	FG	S	Pts
Richey, Wade	0	0	0	0	0	0	0	43/45	15/22	0	88

SCORING	IUS	Ku	Рa	Int	Fu	ΚU	Pu	PAI	FG	S	Pts
Richey, Wade	0	0	0	0	0	0	0	43/45	15/22	0	88
Owens, Terrell	13	0	13	0	0	0	0	0/0	0/0	0	80
Garner, Charlie	10	7	3	0	0	0	0	0/0	0/0	0	60
Rice, Jerry	7	0	7	0	0	0	0	0/0	0/0	0	42
Beasley, Fred	6	3	3	0	0	0	0	0/0	0/0	0	36
Garcia, Jeff	4	4	0	0	0	0	0	0/0	0/0	0	24
Stokes, J.J.	3	0	3	0	0	0	0	0/0	0/0	0	20
Jackson, Terry	2	1	1	0	0	0	0	0/0	0/0	0	14
Clark, Greg	2	0	2	0	0	0	0	0/0	0/0	0	12
Montgomery, M.	1	0	0	1	0	0	0	0/0	0/0	0	6
Webster, Jason	1	0	0	1	0	0	0	0/0	0/0	0	6
49ERS	49	15	32	2	0	0	0	43/45	15/22	0	388
OPPONENTS	49	22	25	2	0	0	0	46/46	26/31	0	422
0	г 1-		_	_							

2-pt. conversions: T. Jackson, T. Owens, J.J. Stokes

Team: 3-4, Opponents: 2-2

THE BAY					
RUSHING Garner, Charlie Garcia, Jeff Beasley, Fred Smith, Paul Owens, Terrell Jackson, Terry Lewis, Jonas Stokes, J.J. Jervey, Travis Mirer, Rick Streets, Tai Rattay, Tim Rice, Jerry 49ERS OPPONENTS	Att 258 72 50 18 3 5 1 1 1 2 1 416 435	Yds 1,142 414 147 72 11 6 6 6 0 0 -1 -2 1,801 1,794	Avg 4.4 5.8 2.9 4.0 3.7 1.2 6.0 6.0 0.0 0.0 -0.5 -2.0 4.3 4.1	LG 42 33 9 14 5 3 6 6 0 0 0 -2 42 31	7 4 3 0 0 1 0 0 0 0 0 0 0 0 1 5 1 5 1 5 1 5 1
RECEIVING Owens, Terrell Rice, Jerry Garner, Charlie Clark, Greg Beasley, Fred Stokes, J.J. Streets, Tai Jackson, Terry Smith, Paul Swift, Justin 49ERS OPPONENTS	No 97 75 68 38 31 30 19 5 2 1 366 320	Yds 1,451 805 647 342 233 524 287 48 55 8 4,400 4,185	Avg 15.0 10.7 9.5 9.0 7.5 17.5 15.1 9.6 27.5 8.0 12.0	LG 69t 68t 62 34 34 53 39 16 47 8 69t 78t	TD 13 7 3 2 3 0 1 0 0 32 25
INTERCEPTIONS Bronson, Zack Montgomery, Monty Webster, Jason Peterson, Julian Prioleau, Pierson Tubbs, Winfred Keith, John 49ERS OPPONENTS	No 3 3 2 2 2 1 1 1 1 1 13	Yds 75 68 78 33 13 11 0 278 94	Avg 25.0 22.7 39.0 16.5 13.0 11.0 0.0 21.4 9.4	LG 43 46t 70t 31 13 11 0 70t 36t	TD 0 1 1 0 0 0 0 2 2 2
WICKOFF RETURNS Williams, Kevin Lewis, Jonas Smith, Paul Jervey, Travis Streets, Tai Jackson, Terry Milem, John Okeafor, Chike Plummer, Ahmed 49ERS OPPONENTS	No 30 9 9 8 8 1 1 1 1 68 63	Yds 536 168 167 209 180 9 13 17 0 1,299 1,358	Avg 17.9 18.7 18.6 26.1 22.5 9.0 13.0 17.0 0.0 19.1 21.6	LG 33 26 28 68 37 19 13 17 0 68 57	TD 0 0 0 0 0 0 0 0 0 0 0 0 0 0 0 0 0 0 0
PUNT RETURNS Williams, Kevin 49ERS OPPONENTS	No 26 26 32	13 2 13 2	ds Avg 220 8.5 220 8.5 332 10.4	25 25	TD 0 0 0
PUNTING Stanley, Chad 49ERS OPPONENTS	70 2	Yds Av 2,727 39. 2,727 39. 2,773 42.	.5 7 ·	20 LG 15 56 15 56 16 66	Blk 1 1 0
PASSING Att Garcia, Jeff 561 Mirer, Rick 20 Rattay, Tim 1 Rice, Jerry 1 49ERS 583 OPPONENTS 558	355 63 10 50 1 100 0 0	Yds .3 4,278 .0 126 .0 -4 .0 0 .8 4,400 .4 4,185	LG TD 69t 31 26 1 -4 0 0 0 69t 32 78t 25	Int 10 0 0 0 10 13	QB 97.6 86.7 79.2 39.6 97.0 86.4



		2001 (12-4/12-5)	
		Steve Mariucci, Coach	
V	V 16	Atlanta (65,989), S-9	(OT) 13
L	. 26	St. Louis (67,536), S-23	30
V	V 19	at New York Jets (78,722), MON /0-1	17
V	V 24	Carolina (66,944), SUN /0-7	14
V	V 37	at Atlanta (48,100), 0-14	(OT) 31
-		BYE, 0–21	-
L	. 31	at Chicago (66,944), 0-28	(OT) 37
V	V 21	Detroit (67,605), N-4	13
V	V 28	New Orleans (68,083), N-11	27
V	V 25	at Carolina (72,665), N-18	(OT) 22
V	V 40	at Indianapolis (56,393), N–25	21
V	V 35	Buffalo (67,252), SUN /D-2	0
L	. 14	at St. Louis (66,218),D-9	27
V	V 21	Miami (68,223), D-16	0
V	V 13	Philadelphia (68,124), D-22	3
L	. 21	at Dallas (64,366), D-30	27
V	V 38	at New Orleans (70,020), J–6	0
	409		282
		NFC WILD CARD - JAN. 13	
		(at Green Bay – Lambeau Field)	
L	. 15	at Green Bay (59,825)	25

TEAM STATISTIC	S							49ers			Орр
TOTAL FIRST DOV	VNS							328			289
By Rushir	0							121			89
By Passin								184			179
By Penalt								23			21
TOTAL YARDS GA								5,689			,954
By Rushir								2,244			,571
By Passin			405					3,445		3	,383
TOTAL PLAYS FRO	JM SCRI	IVIIVI	AGE					1,041			988
Rushes	D	D	. 1.					509			389
Average (Kus	sn					4.3		0	4.1
NET YARDS PASS								3,445		3	,383
Passes At								506 318			567 332
Passes C Percent C								62.8			58.6
Had Inter		tu						12			24
Times Sa								26			32
Lost Atter		n Pa	100					114			220
PUNTS	iiptiiig t	016	100					69			72
Total Yard	age of F	Print	S					2,813		2	,981
Average I	-		•					40.8			41.4
KICKOFF RETURN								61			68
Total Yard		ned						1,336		1	,408
Average I	enath c	of Re	eturn					21.9			20.7
PENALTIES	3							82			95
Yards Per	alized							669			812
FUMBLES								19			24
Own Fum	bles Re	COVE	ered					12			14
Opponent	s' Fumb	oles	Rec	overe	d			10			7
FIELD GOALS								18			23
Field Goa		pte	d					25			27
TOTAL POINTS SO								409			282
Touchdov								51			30
Touchdov								16			9
Touchdov		9						32			18
Touchdov		ns						3			3
Extra Poir	its							47			23
Safeties	פרפפום							0		0	1
AVG. TIME OF POS	55E55IU	Ν						31:49		2	8:11
SCORING	TDs	Ru	Pa	Int	Fu	K0	Pu	PAT	FG	_	Pts
Cortez, Jose	0	0	0	0	0	0	0	47/47			
Owens, Terrell	16	-	16	_	0	_	_	0/0	0/0	0	96
Stokes, J.J.	7	0	7	0	0	0	-	0/0	0/0	0	42
Barlow, Kevan	5	4	1	0	0	0	0	0/0	0/0	0	30

(continued) SCORING Beasley, Fred Peterson, Julian Smith, Paul Streets, Tai Swift, Justin 49ERS OPPONENTS 2—pt conversions: E.	TDs Ru Pa 1 1 0 1 0 0 1 1 0 1 1 0 1 51 16 32 30 9 18 Johnson To	Int Fu K0 0 0 0 0 1 0 0 0 0 0 0 0 0 0 0 2 1 0 3 0 0 eam: 1-3, 0	0 0/0 0 0/0 0 0/0 0 0/0 0 0/0 0 0/0 0 0 47/47 0 0 23/23	FG S Pts 0/0 0 6 0/0 0 6 0/0 0 6 0/0 0 6 0/0 0 6 0/0 0 6 0/0 0 6 18/25 0 409 23/27 1 282 4-6
RUSHING Hearst, Garrison Barlow, Kevan Garcia, Jeff Jackson, Terry Beasley, Fred Smith, Paul Owens, Terrell Sutherland, Vinny Baker, Jason Rattay, Tim 49ERS OPPONENTS	Att 252 125 72 22 23 4 4 1 1 5 509 389	Yds 1,206 512 254 138 73 27 21 16 0 -3 2,244 1,571	Avg 4.8 4.1 3.5 6.3 3.2 6.8 5.3 16.0 0.0 -0.6 4.4 4.0	LG TD 43t 4 25 4 25 5 15 1 16 1 13t 1 12 0 16 0 0 0 1 0 43t 16 39 9
RECEIVING Owens, Terrell Stokes, J.J. Hearst, Garrison Johnson, Eric Streets, Tai Barlow, Kevan Beasley, Fred Jackson, Terry Swift, Justin Sutherland, Vinny 49ERS OPPONENTS	No 93 54 41 40 28 22 16 12 11 1 318 332	Yds 1,412 585 347 362 345 247 99 91 66 5 3,559 3,603	Avg 15.2 10.8 8.5 9.1 12.3 11.2 6.2 7.6 6.0 5.0 11.2 10.9	Long TD 60t 16 47 7 60t 1 24 3 52 1 61t 1 15 0 14 2 13 1 5 0 61t 32 63 18
INTERCEPTIONS Bronson, Zack Plummer Ahmed Webster, Jason Schulters, Lance Winborn, Jamie Holman, Rashad Smith, Derek 49ERS OPPONENTS	No 7 7 3 3 2 1 1 24 12	Yds 165 45 61 0 40 19 0 330 232	Avg 23.6 6.4 20.3 0.0 20.0 19.0 0.0 13.8 19.3	Long TD 97t 2 24 0 31 0 0 0 29 0 19 0 0 0 97t 2 74t 3
KICKOFF RETURNS Sutherland, Vinny Wilson, Cedrick Smith, Paul Lewis, Jonas 49ERS OPPONENTS	No 50 6 3 2 61 68	Yds 1,140 127 37 32 1,336 1,408	Avg 22.8 21.2 12.3 16.0 21.9 20.7	Long TD 65 0 34 0 16 0 19 0 65 0 46 0
PUNT RETURNS Sutherland, Vinny Wilson, Cedrick 49ERS OPPONENTS	No 21 2 23 34	19 1 0 19 1	/ds Avg 47 7.0 4 2.0 51 6.6 290 8.5	19 0 3 0 19 0
PUNTING Baker, Jason 49ERS OPPONENTS	No 69 69 72	Yds Av 2,813 40. 2,813 40. 2,981 41.	.8 4 .8 4 .4 12	20 LG Blk 21 64 0 21 64 0 25 68 1
PASSING Att Garcia, Jeff 504 Rattay, Tim 2 49ERS 506 OPPONENTS 567	316 6 2 10 318 6	Pct Yds 2.7 3,538 0.0 21 2.8 3,559 8.6 3,603	LG TD 61t 32 20 0 61t 32 63 18	 Int QB 12 94.8 0 110.4 12 95.0 24 70.3

Garcia, Jeff

Hearst, Garrison

Johnson, Eric

Jackson, Terry

Bronson, Zack

0/0 0 30

0/0 0 30

0/0 0 20

0/0 0 18

0/0 0 12

5 5 0 0 0 0 0 0/0

5 4 1 0 0 0 0 0/0

3 0 3 0 0 0 0 0/0

3 1 2 0 0 0 0 0/0 2 0 0 2 0 0 0 0/0



,				
			2002 (10-6/11-7)	
			NFC West Champions	
			Steve Mariucci, Coach	
	W	16	at New York Giants (78,748), THU/S-5	13
	L	14	Denver (67,685), S-15	24
	W	20	Washington (67,541), S-22	10
	_	_	BYE, S-29	_
	W	37	St. Louis (67,853), 0-6	13
	W	28	at Seattle (66,420), MON/0-14	21
	L	27	at New Orleans (67,903), 0-20	35
	W	38	Arizona (67,173), 0-27	28
	W	23	at Oakland (62,660), N-3	(OT) 20
	W	17	Kansas City (67,881), N-10	13
	L	17	at San Diego (67,161), N-17	(OT) 20
	L	17	Philadelphia (67,919), MON/N-25	38
	W	31	Seattle (67,594), D-1	24
	W	31	at Dallas (64,097), D-8	27
	L	14	Green Bay (67,947), D-15	20
	W	17	at Arizona (44,051), D-21	14
	L	20	at St. Louis (66,118), MON /D-30	31
		367		351
			NFC WILD CARD - JAN. 5	
			(at San Francisco – 3Com Park)	
	W	39	New York Giants (66,318)	38
			NFC PLAYOFF - JAN. 12	
			(at Tampa Bay – Raymond James Stadium)	
	L	6	at Tampa Bay (65,599)	31
ı				

TEAM STATISTICS	49ers	Орр
TOTAL FIRST DOWNS	342	307
By Rushing	141	96
By Passing	182	188
By Penalties	19	23
TOTAL YARDS GAINED	5,701	5,158
By Rushing	2,244	1,652
By Passing	3,457	3,506
TOTAL PLAYS FROM SCRIMMAGE	1,082	978
Rushes	489	394
Average Gain Per Rush	5.3	5.3
NET YARDS PASSING	3,457	3,506
Passes Attempted	571	552
Passes Completed	354	340
Percent Completed	62.0	61.6
Had Intercepted	10	19
Times Sacked	22	32
Lost Attempting to Pass	119	195
PUNTS	65	65
Total Yardage of Punts	2,493	2,699
Average Length	38.4	41.5
KICKOFF RETURNS	68	73
Total Yards Returned	1,386	1,665
Average Length of Return	20.4	22.8
PENALTIES	87	82
Yards Penalized	725	681
FUMBLES	15	24
Own Fumbles Recovered	8	16
Opponents' Fumbles Recovered	8	7
FIELD GOALS	26	22
Field Goals Attempted	36	30
TOTAL POINTS SCORED	367	351
Touchdowns Scored	41	41
Touchdowns Rushing	16	14
Touchdowns Passing	23	23
Touchdown Returns	2	4
Extra Points	39	39
Safeties	0	0
AVG. TIME OF POSSESSION	32:00	28:00

SCORING	TDs	Ru	Pa	Int	Fu	K0	Pu	PAT	FG	S	Pts
Owens, Terrell	14	1	13	0	0	0	0	0/0	0/0	0	84
Cortez, Jose TM	0	0	0	0	0	0	0	25/25	18/24	0	79
Hearst, Garrison	9	8	1	0	0	0	0	0/0	0/0	0	56
Chandler, Jeff	0	0	0	0	0	0	0	14/14	8/12	0	38
Barlow, Kevan	5	4	1	0	0	0	0	0/0	0/0	0	30
Streets, Tai	5	0	5	0	0	0	0	0/0	0/0	0	30

Garcia, Jeff Beasley, Fred Stokes, J.J. Webster, Jason	1 0 1 1 0 0 1 0 0 1 0 1 1 16 23 1 14 23	Int Fu K0 0 0 0 0 0 0 1 0 0 0 0 0 1 0 0 1 0 0 0 1 1 earst Team:	0 0/0 0 0 0/0 0 0 0/0 0 0 0/0 0 1 0/0 0 0 0/0 0 1 39/39	FG S Pts 0/0 0 20 0/0 0 6 0/0 0 6 0/0 0 6 0/0 0 6 0/0 0 6 0/0 0 6 26/36 0 367 22/30 0 351 onents: 0-2
RUSHING Hearst, Garrison Barlow, Kevan Garcia, Jeff Smith, Paul Owens, Terrell Beasley, Fred Rattay, Tim 49ERS OPPONENTS	Att 215 145 73 18 7 26 5 489 394	Yds 972 675 353 90 79 75 0 2,244 1,652	Avg 4.5 4.7 4.8 5.0 11.3 2.9 0.0 4.6 4.2	LG TD 40 8 35 4 21t 3 16 0 38t 1 9 0 5 0 40 16 53 14
RECEIVING Owens, Terrell Streets, Tai Hearst, Garrison Johnson, Eric Stokes, J.J. Beasley, Fred Wilson, Cedrick Barlow, Kevan Swift, Justin Smith, Paul 49ERS OPPONENTS	No 100 72 48 36 32 22 15 14 10 5 354 340	Yds 1,300 756 317 321 332 152 166 136 63 33 3,576 3,701	Avg 13.0 10.5 6.6 8.9 10.4 6.9 11.1 9.7 6.3 6.6 10.1 10.9	Long TD 76t 13 47t 5 16 1 38 0 51 1 25t 1 22 1 29 1 11 0 76t 23 58 23
INTERCEPTIONS Parrish, Tony Heard, Ronnie Bronson, Zack Webster, Jason Hawthorne, Duane Peterson, Julian Holman, Rashad Plummer, Ahmed Stewart, Quincy 49ERS OPPONENTS	No 7 4 3 1 1 1 1 1 1 1 1 1 1 1 1 1 1 1 1 1 1	Yds 204 60 28 37 15 2 1 0 0 332 54	Avg 29.1 15.0 9.3 37.0 15.0 2.0 1.0 0.0 0.0 17.5 5.4	Long TD 60 0 30 0 20 0 37t 1 15 0 2 0 1 0 0 0 0 0 0 1 36 0
KICKOFF RETURNS Williams, Jimmy Robertson, Jamal Wilson, Cedrick Smith, Paul Jackson, Eric Kosier, Kyle 49ERS OPPONENTS	No 35 11 10 7 4 1 68 73	Yds 765 242 195 107 67 10 1,386 1,665	Avg 21.9 22.0 19.5 15.3 16.8 10.0 20.4 22.8	Long TD 50 0 42 0 37 0 28 0 23 0 10 0 50 0 84t 1
PUNT RETURNS Williams, Jimmy Wilson, Cedrick 49ERS OPPONENTS	No 20 8 28 37	8 3 4 12 3	/ds Avg 336 16.8 59 7.4 395 14.1 359 9.7	8 89t 1 13 0 89t 1
PUNTING Baker, Jason TM LaFleur, Bill 49ERS OPPONENTS	No 42 22 64 65	Yds Av 1,688 40 805 36 2,493 38 2,699 41	.2 3 .6 1 .4 4	20 LG Blk 12 51 0 5 60 1 17 60 1 17 64 0
PASSING Att C Garcia, Jeff 52 Rattay, Tim 43 49ERS 571 OPPONENTS 552	328 6 26 6 354 6	Pct Yds 2.1 3,344 0.5 232 2.0 3,576 1.6 3,701	LG TD 76t 21 27t 2 76t 23 58 23	Int QB 10 85.6 0 90.5 10 86.0 19 80.9



		2003 (7-9)	
		• • •	
		Dennis Erickson, Coach	
W	49	Chicago (67,554), S-7	7
L	24	at St. Louis (65,990), S-14	(OT) 27
L	12	Cleveland (67,412), S-21	13
L	7	at Minnesota (64,111), S-28	35
W	24	Detroit (67,365), 0-5	17
L	19	at Seattle (66,437), SUN /0-12	20
W	24	Tampa Bay (67,809), 0-19	7
L	13	at Arizona (40,824), 0-26	(OT) 16
W	30	St. Louis (67,812), N-2	10
_	_	BYE, N-9	_
W	30	Pittsburgh (67,877), MON/N-17	14
L	10	at Green Bay (70,250), N-23	20
L	6	at Baltimore (69,549), N-30	44
W	50	Arizona (66,975), D-7	14
L	38	at Cincinnati (64,666), D-14	41
W	31	at Philadelphia (67,866), D–21	(OT) 28
L	17	Seattle (67,840), D-27	24
	384	//	337

TEAM STATISTICS						49ers Opp							
TOTAL FIRST DOW	VS					313 29							
By Rushing	l							118			99		
By Passing								172			165		
By Penaltie	S							23			28		
TOTAL YARDS GAIN	ED							4	,928				
By Rushing	l							1,	,690				
By Passing								3	,238				
TOTAL PLAYS FROM	/I SCRI	AGE				1,038			976				
Rushes								499			420		
Average Ga	ain Per	Rus	sh					5.5			5.0		
NET YARDS PASSIN								3,408		3	,238		
Passes Atte	empted	1						511			514		
Passes Cor	nplete	d						299			310		
Percent Co								58.5			60.3		
Had Interce								15			23		
Times Sack								28			32		
Lost Attem		o Pa	ISS					158			195		
PUNTS								69			76		
Total Yarda	ae of P	unt	S					2,629		2	975		
Average Le			•					38.1			39.1		
KICKOFF RETURNS								64			77		
Total Yards	Return	ned						1,327		1	,641		
Average Le			eturn						21.3				
PENALTIES	nigur o		, cui i i					20.7 104			78		
Yards Pena	lized							807			720		
FUMBLES	IIZOU							24			23		
Own Fumb	les Rei	ากหล	ared					14			9		
Opponents				overe	h			14			10		
FIELD GOALS	i uiiib	103	11001	JVCIC	·u	26					17		
Field Goals	Attom	nta	4			26 37					26		
TOTAL POINTS SCO		pici	J			384					337		
Touchdowr		ha [.]				384 44					41		
Touchdowr						44 16					13		
Touchdowr								25			25		
Touchdowr								3			3		
Extra Points		110						38			40		
Safeties	3							1			0		
AVG. TIME OF POSS	ESSIU	N						30:54		2	9:06		
SCORING	TDs			Int		KO		PAT	FG	S	Pts		
Peterson, Todd	0	0	0	0	0	0	0	22/23			58		
Owens, Terrell	9	0	9	0	0	0	0	0/0	0/0	0	54		
Barlow, Kevan	7	6	1	0	0	0	0	0/0	0/0	0	42		
Garcia, Jeff	7	7	0	0	0	0	0	0/0	0/0	0	42		
Streets, Tai	7	0	7	0	0	0	0	0/0	0/0	0	42		
Pochman, Owen	0	0	0	0	0	0	0	9/10	8/15	0	33		
Chandler, Jeff	0	0	0	0	0	0	0	7/8	6/7	0	25		
Hearst, Garrison	4	3	1	0	0	0	0	0/0	0/0	0	24		
Wilson, Cedrick	3	0	2	0	0	1	0	0/0	0/0	0	18		
Lloyd, Brandon	2	0	2	0	0	0	0	0/0	0/0	0	14		
Beasley, Fred	1	0	1	0	0	0	0	0/0	0/0	0	6		
Harris, Kwame	1	0	0	1	0	0	0	0/0	0/0	0	6		
Plummer, Ahmed	1	0	0	1	0	0	0	0/0	0/0	0	6		
D 1 - 1 - 1 1 - 1 - 1													

(continued) SCORING Walker, Aaron Weaver, Jed Ulbrich, Jeff 49ERS OPPONENTS 2-pt conversions: B	TDs Ru Pa 1 0 1 1 0 0 1 0 0 0 44 16 25 41 13 25 Lloyd Tear	Int Fu KO 0 0 0 0 0 0 0 0 0 2 0 1 3 0 0 m: 1-3, Opp	0 0/0 0 0/0 0 0/0 0 38/41 0 40/40	FG S Pts 0/0 0 6 0/0 0 6 0/0 1 2 26/37 1 384 17/26 0 337	5
RUSHING	Att	Yds	Avg	LG TD	
Barlow, Kevan	201	1,024	5.1	78t 6	
Hearst, Garrison Garcia, Jeff	178 56	768 319	4.3 5.7	36 3 21t 7	
Robertson, Jamal	32	136	4.3	23 0	
Beasley, Fred	17	24 14	1.4 7.0	5 0	
<i>Battle, Arnaz</i> LaFleur, Bill	2 1	0	7.0 0.0	9 0	
Rattay, Tim	8	0	0.0	6 0	
Owens, Terrell Wilson, Cedrick	3 1	-2 -4	7 -4.0	3 0 -4 0	
49ERS	499	2,279	4.6	78t 16	
OPPONENTS	420	1,690	4.0	49t 13	
RECEIVING	No	Yds	Avg	Long TD	
Owens, Terrell	80	1,102 595	13.8 12.7	75t 9	
Streets, Tai Weaver, Jed	47 35	595 437	12. <i>1</i> 12.5	41t 7 30 1	
Wilson, Cedrick	35	396	11.3	29 2	
Barlow, Kevan	35 25	307	8.8	48 1 26 1	
Hearst, Garrison Beasley, Fred	25 19	211 184	8.4 9.7	26 1 32 1	
Lloyd, Brandon	14	212	15.1	44 2	
<i>Walker, Aaron</i> Garcia, Jeff	8 1	116 6	14.5 6.0	26 1 6 0	
49ERS	299	3,566	11.9	75t 25	
OPPONENTS	310	3,544	11.4	75t 25	
INTERCEPTIONS	No	Yds	Avg	Long TD	
Parrish, Tony Plummer, Ahmed	9 4	202 85	22.4 21.3	49 0 68t 1	
Rumph, Mike	3	19	6.3	12 0	
Peterson, Julian	2	31	15.5	31 0	
Bronson, Zack Webster, Jason	1 1	22 17	22.0 17.0	22 0 17 0	
Ulbrich, Jeff	1	7	7.0	7 0	
Williams, Jimmy	1	6	6.0	6 0	
Heard, Ronnie 49ERS	1 23	0 389	0.0 16.9	0 0 68t 1	
OPPONENTS	15	291	19.4	65 1	
KICKOFF RETURNS	No	Yds	Avg	Long TD	
Williams, Limmy	37	836	22.6	95t 1	
Williams, Jimmy Bruce, Arland	11 6	207 125	18.8 20.8	41 0 29 0	
Battle, Arnaz	5	88	17.6	21 0	
<i>Lloyd, Brandon</i> Moran, Sean	2	32 35	16.0 17.5	21 0 19 0	
Gutierrez, Brock	1	4	4.0	4 0	
49ERS	64	1,327	20.7	95t 1	
OPPONENTS	77	1,641	21.3	75 0	
PUNT RETURNS	No 35		'ds Avg 240 6.9		
Williams, Jimmy Bruce, Arland	4	2	24 6.0		
Wilson, Cedrick	1	3	12 12.0		
49ERS OPPONENTS	40 28		276 6.9 258 9.2		
PUNTING LaFleur, Bill	No 68	Yds Av 2,629 38.	•	20 LG Blk 17 56 1	
49ERS	68	2,629 38.	.1 3	17 56 1	
OPPONENTS	76	2,975 39.	.1 3	16 58 1	
PASSING Att		Pct Yds	LG TD	Int QE	
Garcia, Jeff 392 Rattay, Tim 118		57.4 2,704 61.9 856	75t 18 61t 7	13 80.1 2 96.6	
Wilson, Cedrick 1	1 1	00.0 6	6 0	0 91.7	7
49ERS 511 OPPONENTS 514		58.5 3,566 60.3 3,544	75t 25 75t 25	15 84.0 23 78.6	
		,- 11			



		2004 (2-14)	
		Dennis Erickson, Coach	
L	19	Atlanta (65,584), S-12	21
L	27	at New Orleans (64,900), S-19	30
L	0	at Seattle (66,709), S-26	34
L	14	St. Louis (66,696), SUN /0-3	24
W	31	Arizona (62,836), 0-10	(OT) 28
L	14	at New York Jets (78,189), 0-17	22
_	_	BYE, 0-24	_
L	13	at Chicago (62,054), SUN /0-31	23
L	27	Seattle (64,423), N-7	42
L	27	Carolina (63,618), N-14	37
L	3	at Tampa Bay (65,234), N-21	35
L	17	Miami (66,156), N-28	24
L	6	at St. Louis (65,793), D-5	16
W	31	at Arizona (35,069), D-12	(OT) 28
L	16	Washington (65,710), SAT/D-19	26
L	7	Buffalo (63,248), D-26	41
L	7	at New England (68,756), J-2	21
	259		452

TEAM STATISTICS								49ers		Орр
TOTAL FIRST DOWNS	3							280		322
By Rushing								83		121
By Passing								172		179
By Penalties								25		22
TOTAL YARDS GAINE	D							4,585		5,481
By Rushing								1,449		1,995
By Passing								3,136		3,486
TOTAL PLAYS FROM	SCR	IMM	AGE					1,026		1,014
Rushes								413		495
Average Gair	n Per	Rus	sh					4.5		5.4
NET YARDS PÄSSING								3,136		3.486
Passes Atten	nnte	h						561		490
Passes Comp								325		308
Percent Com								57.9		62.9
Had Intercep		Ju						21		9
Times Sacke								52		29
Lost Attempt		o Do						319		194
PUNTS	iliy t	U Pa	155					96		
Total Yardage	of I	Junt						3,990		80 3,268
		ulli	.5					,		,
Average Len	gın							41.6		40.9
KICKOFF RETURNS	. 4							84		56
Total Yards R								1,716		1,119
Average Len	gth c	ot Ke	eturn					20.4		20.0
PENALTIES								103		107
Yards Penaliz	zed							859		867
FUMBLES								33		24
Own Fumble								14		12
Opponents' I	uml	oles	Rec	overe	d			12		19
FIELD GOALS								18		25
Field Goals A	ttem	ipte	d					22		29
TOTAL POINTS SCOR	ED							259		452
Touchdowns	Sco	red						30		54
Touchdowns	Rus	hing	ı					10		22
Touchdowns	Pas	sing						17		27
Touchdown I	Retu	rns						3		5
Extra Points								23		51
Safeties								1		0
AVG. TIME OF POSSE	SSIC	N						29:00		31:00
	ΓDs		Pa	Int	Fu	K0		PAT	FG S	Pts
Peterson, Todd	0	0	0	0	0	0	0		18/22 (
Barlow, Kevan	7	7	0	0	0	0	0	0/0	0/0 (
Lloyd, Brandon	6	0	6	0	0	0	0	0/0	0/0 (38
Conway, Curtis	3	0	3	0	0	0	0	0/0	0/0 (
Wilson, Cedrick	3	0	3	0	0	0	0	0/0	0/0 (
Hicks, Maurice	2	2	0	0	0	0	0	0/0	0/0 (
Johnson, Eric	2	0	2	0	0	0	0	0/0	0/0 (
Battle, Arnaz	1	0	0	0	0	1	0	0/0	0/0 (
Bush, Steve LG	i	0	1	0	0	0	0	0/0	0/0 (
Carpenter, Dwaine	1	0	0	0	0	1	0	0/0	0/0 (
Robertson, Jamal TM	-	1	0	0	0	0	0	0/0	0/0 (-
Smith, Derek	1	0	0	0	0	1	0	0/0	0/0 (
Woods, Rashaun	i	0	1	0	0	0	0	0/0	0/0 (
Rattay, Tim	0	0	0	0	0	0	0	0/0	0/0 (
49ERS		10	_	Ô	0	3	_		18/22	_
OPPONENTS		22		0	0	5			25/29 (
2 pt conversions (_		_		31/31	20,23	. 402

RUSHING Barlow, Kevan Hicks, Maurice Jackson, Terry Robertson, Jamal TM Rattay, Tim Beasley, Fred Dorsey, Ken Wilson, Cedrick Battle, Arnaz Pickett, Cody Isom, Jasen 49ERS OPPONENTS	No 244 96 26 16 12 9 5 1 2 1 413 495	Yds 822 362 101 71 55 15 7 6 5 5 0 1,449 1,995	Avg 3.4 3.8 3.9 4.4 4.6 1.7 1.4 6.0 2.5 5.0 0.0 3.5 4.0	Long 60 35 13 16 15 4 3 6 7 5 0 60 29	TD 7 2 0 1 0 0 0 0 0 0 0 10 22
RECEIVING Johnson, Eric Wilson, Cedrick Lloyd, Brandon Conway, Curtis Barlow, Kevan Jackson, Terry Hicks, Maurice Walker, Aaron Beasley, Fred Battle, Arnaz Woods, Rashaun Robertson, Jamal TM Bush, Steve LG Bush, Steve TM Ware, Kevin Isom, Jasen 49ERS OPPONENTS	No 82 47 43 38 35 21 16 10 10 8 7 4 2 2 1 1 325 308	Yds 825 641 565 403 212 139 154 115 44 143 160 34 10 10 9 1 13,455 3,680	Avg 10.1 13.6 13.1 10.6 6.1 6.6 9.6 11.5 4.4 17.9 22.9 8.5 5.0 9.0 1.0 10.6 11.9	25 39 52 37 15 22 19 30 9 65 59 14 6 6 9	TD 2 3 6 3 0 0 0 0 0 0 1 0 1 1 0 0 16 27
INTERCEPTIONS Parrish, Tony Carpenter, Dwaine Ulbrich, Jeff Heard, Ronnie Winborn, Jamie Adams, Mike 49ERS OPPONENTS	No 4 1 1 1 1 9 21	Yds 64 31 19 14 1 0 129 479	Avg 16.0 31.0 19.0 14.0 1.0 0.0 14.3 22.8	26 31 19 14 1 0 31 85	TD 0 0 0 0 0 0 0 0 4
KICKOFF RETURNS Hicks, Maurice Robertson, Jamal TM Battle, Arnaz Wilson, Cedrick Williams, Jimmy Jackson, Terry 49ERS OPPONENTS	No 31 25 13 10 3 2 84 56	Yds 623 560 257 196 58 22 1,716 1,119	Avg 20.1 22.4 19.8 19.6 19.3 11.0 20.4 20.0	35 37 40 36 23 14 40 73	TD 0 0 0 0 0 0 0 0 0 0 0 0 0 0 0 0 0 0 0
PUNT RETURNS Battle, Arnaz Wilson, Cedrick Fleck, P.J. Peterson, Julian 49ERS OPPONENTS	Ret 31 2 1 1 35 51	FC 20 1 0 0 21 17	Yds Avg 266 8.6 21 10.5 10 10.6 6 6.6 303 8.7 445 8.7	71t 71t 710 71t	TD 1 0 0 1 1 0 0 0 0
PUNTING No Lee, Andy 96 49ERS 96 OPPONENTS 79	Yds 3,990 3,990 3,268	41.6	Net TB I- 35.3 8 35.3 8 35.8 5	20 Lg 25 81 25 81 28 61	B 0 0 1
PASSING Att (Rattay, Tim 325 325 Dorsey, Ken 226 226 Pickett, Cody 10 49ERS OPPONENTS 490	198 60 123 54 4 40 325 57 308 62	.4 1,231 .0 55 .9 3,455	65 10 59 6 5 18 0 65 65 16	Int 10 9 2 21 9	QB 78.1 62.4 18.8 69.9 96.5

2-pt. conversions: C. Conway, B. Lloyd, T. Rattay Team: 3-6, Opponents: 1-3 Rookie Names in Italics



		2005 (4-12)	
		Mike Nolan, Coach	
W	28	St. Louis (67,918), S-11	25
L	3	at Philadelphia (67,727), S-18	42
L	31	Dallas (68,247), S-25	34
L	14	at Arizona in MC (103,467), SUN/0-2	31
L	3	Indianapolis (68,084), 0-9	28
_	_	BYE, 0-16	_
L	17	at Washington (90,224), 0-23	52
W	15	Tampa Bay (63,358), 0-30	10
L	6	New York Giants (63,820), N-6	24
L	9	at Chicago (62,153), N-13	17
L	25	Seattle (63,590), N-20	27
L	22	at Tennessee (69,149), N-27	33
L	10	Arizona (60,439), D-4	17
L	3	at Seattle (66,690), D-11	41
L	9	at Jacksonville (64,764), D-18	10
W	24	at St. Louis (65,473), D-24	20
W	20	Houston (67,970), J-1	(OT) 17
	239		428

											_				
TEAM STATISTICS						49ers Opp									
TOTAL FIRST DOWN								191			335				
By Rushing								70			115				
By Passing								96			205				
By Penaltie								25			15				
TOTAL YARDS GAIN								3,587			259				
, ,	By Rushing									1,689 1,83					
By Passing						1,898 4,42									
TOTAL PLAYS FROM	1 SCRI	MM	AGE			865 1,09									
Rushes		_						428			486				
Average Ga		Rus	sh					4.1			5.7				
NET YARDS PASSIN								1,898		4,	427				
Passes Atte								389			576				
Passes Con								204			374				
Percent Cor		d						52.4		(64.9				
Had Interce								21			16				
Times Sack		_						48			28				
Lost Attemp	oting to	o Pa	ISS					292			193				
PUNTS								108		_	71				
Total Yardaç	-	unt	S					4,447			846				
Average Le	ngth							41.2		4	40.1				
KICKOFF RETURNS								81			48				
Total Yards								1,540			960				
Average Le	ngth o	t Ke	eturn					19.0		- 7	20.0				
PENALTIES								106			120				
Yards Penal	ized							780			961				
FUMBLES	-							31			18				
Own Fumbl					.i			17			8 14				
Opponents'	Fump	ies	Kec	overe	a	10 14 26 29									
FIELD GOALS	۸		J												
Field Goals		ptec	1												
TOTAL POINTS SCO		o d				===									
Touchdown															
Touchdown Touchdown		_				9 1									
Touchdown		9				8 28 6 2									
Extra Points		115						21			43				
Field Goals	•							26			29				
Safeties								0			0				
AVG. TIME OF POSS	ESSIN	N						27:18		3,	2:42				
SCORING	TDs					KO		PAT	FG	S	Pts				
Nedney, Joe	0	0	0	0	0	0	0		26/28		97				
Lloyd, Brandon	5	0	5	0	0	0	0	0/0	0/0	0	30				
Barlow, Kevan	3	3	0	0	0	0	0	0/0	0/0	0	18				
Battle, Arnaz	3	0	3	0	0	0	0	0/0	0/0	0	18				
Gore, Frank	3	3	0	0	0	0	0	0/0	0/0	0	18				
Hicks, Maurice	3	3	0	0	0	0	0	0/0	0/0	0	18				
Adams, Mike	1	0	0	1	0	0	0	0/0	0/0	0	6				
Amey, Fred	1	0	0	0	0	0	1	0/0	0/0	0	6				
Johnson, Derrick	1	0	0	0	1	0	0	0/0 0/0	0/0	0	6 6				
Parrish, Tony	1	-	0	0	_	_	_		0/0	0					
Smith, Derek	1	0	0	1	1	0	0	0/0 0/0	0/0 0/0	0	6 6				
Spencer, Shawntae	-	U	U	- 1	U	U	U	U/U	U/U	U	0				
Rookie Names in Italia	cs														

(continued)							
SCORING	TD	s Ru Pa				FG S	
Cortez, Jose TM Jackson, Terry		0 0 0				0/1 0 0/0 0	_
49ERS	2	3 9 8	3 2	0 1	21/21	26/29 0	239
OPPONENTS*		9 19 28				29/36 0	428
2-pt conversions *ret blkd FGA	s: Jac	kson, Tea	am: 1–2,	Oppone	nts: 2–5	Ò	
RUSHING		No	Yd		Avg	Long	TD
Gore, Frank		127	608		4.8	72t	3
Barlow, Kevan		176	58		3.3	29	3
Hicks, Maurice		59 30	308 103		5.2 3.4	73t 19	3
<i>Smith, Alex</i> Pickett, Cody		13	4:		3.4	12	0
Rattay, Tim TM		7	18		2.6	13	0
Battle, Arnaz		8	1		1.4	9	0
Dorsey, Ken Jackson, Terry		4	1 ⁻		2.8 5.5	6 11	0
Hetherington, Ch	ris	1		3	3.0	3	0
Marshall, Rashee	ed	1			-7.0	- 7	0
49ERS Opponents		428 486	1,689 1,832		3.9 3.8	73t 40	9 19
RECEIVING		No	Yd		Ava	Long	TD
Lloyd, Brandon		48	73		15.3	89t	5
Battle, Arnaz		32	36		11.3	39	3
Barlow, Kevan Morton, Johnnie		31 21	24 ⁻ 28		7.8 13.7	24 30	0
Gore, Frank		15	13		8.7	47	0
Hicks, Maurice		12	4	7	3.9	11	0
Jackson, Terry		10	6		6.7	12	0
Jones, Terry LG Jones, Terry TM		9	70 70		8.4 8.4	21 21	0
McAddley, Jason		7	12		17.9	38	0
Bajema, Billy		5	54		8.01	24	0
Hetherington, Ch Bush, Steve	ris	5 3	20 2		5.2 7.0	11 10	0
Smith, Trent		3		7	2.3	6	0
Beasley, Fred		2	13		6.0	6	0
Marshall, Rashee	ed	1 204	2,19		-1.0 I 0.7	−1 89t	0 8
OPPONENTS		374	4,62		12.4	78t	28
INTERCEPTIONS		No	Yd		Avg	Long	TD
Spencer, Shawnt	ae	4	8		21.3	61t	1
Adams, Mike		4	3(3)		9.0 17.0	40t 34t	1 1
Parrish, Tony Thornton, Bruce		2	-	+ ')	0.0	34t 0	0
Emanuel, Ben		1	38		38.0	35	0
Smith, Derek		1 1	1:		13.0	13	0
Moore, Brandon Lewis, Keith		1	1:	2 1	12.0 2.0	12 2	0
49ERS		16	220		13.8	61t	3
OPPONENTS		21	26	5 1	12.6	34	1
KICKOFF RETUR Hicks, Maurice	NS	No 34	Yd : 68!		Avg 20.3	Long 40	TD 0
Marshall, Rashee	ed	26	488		18.8	29	0
Amey, Fred		14	24		17.2	25	0
McAddley, Jason		7	12:		17.4	22	0
49ERS Opponents		81 48	1,540 960		19.0 20.0	40 35	0
PUNT RETURNS		Ret	FC	Yds	Avg		TD
Marshall, Rashee	ed	17	10	87	5.1	13	0
Amey, Fred		11	2	125	11.4		1
49ERS Opponents		28 62	12 20	212 471	7.6 7.6		1 0
PUNTING	No	Yds	Avg	Net	TB I-2		_
Lee, Andy	107	4,447	41.6	36.3	3	15 58	1
49ERS	107	4,447	41.6	36.3		15 58	
OPPONENTS PASSING	71 Att	2,846	40.1	33.7 /ds L	12 2 .G TD	22 56	
Smith, Alex	165	Comp 84			.u 10 17 1	Int 11	QB 40.8
Rattay, Tim TM	97	56	57.7	667 8	9t 5	6	70.3
Dorsey, Ken	90 35	48 14			14 2 28 0	2 2	66.9
Pickett, Cody Battle, Arnaz	35 2		40.0 100.0		28 0		28.3 118.8
49ERS	389	204	52.4 2,	190 2	21 8	89t	53.6
OPPONENTS	576	374	64.9 4,0	620 1	6 28	78t	94.2





		2006 (7-9)	
		Mike Nolan, Coach	
L	27	at Arizona (63,407), S-10	34
W	20	St. Louis (67,791), S-17	13
L	24	Philadelphia (68,166), S-24	38
L	0	at Kansas City (77,609), 0-1	41
W	34	Oakland (68,368), 0-8	20
L	19	San Diego (68,137), 0-15	48
_	_	BYE, 0-22	_
L	10	at Chicago (62,200), 0-29	41
W	9	Minnesota (68,088), N-5	3
W	19	at Detroit (60,707), N-12	13
W	20	Seattle (68,367), N-19	14
L	17	at St. Louis (65,517), N-26	20
L	10	at New Orleans (68,241), D-3	34
L	19	Green Bay (68,539), D-10	30
W	24	at Seattle (67,650), THU /D-14	14
L	20	Arizona (67,751), D-24	26
W	26	at Denver (75,555), D-31	(OT) 23
	298		412

TEAM STATISTICS	49ers	Орр
TOTAL FIRST DOWNS	243	326
By Rushing	97	107
By Passing	132	189
By Penalties	14	30
TOTAL YARDS GAINED	4,860	5,507
By Rushing	2,172	1,936
By Passing	2,688	3,571
TOTAL PLAYS FROM SCRIMMAGE	918	1,025
Rushes	439	473
Average Gain Per Rush	5.3	5.4
NET YARDS PASSING	2,688	3,571
Passes Attempted	444	518
Passes Completed	257	331
Percent Completed	57.9	63.9
Had Intercepted	16	14
Times Sacked	35	34
Lost Attempting to Pass	202	246
PUNTS	81	66
Total Yardage of Punts	3,625	2,794
Average Length	44.8	42.3
KICKOFF RETURNS	79	65
Total Yards Returned	1,907	1,373
Average Length of Return	24.1	21.1
PENALTIES	93	87
Yards Penalized	818	703
FUMBLES	24	23
Own Fumbles Recovered	8	10
Opponents' Fumbles Recovered	13	16
FIELD GOALS	29	30
Field Goals Attempted	35	32
TOTAL POINTS SCORED	298	412
Touchdowns Scored	30	46
Touchdowns Rushing	12	18
Touchdowns Passing	16	25
Touchdown Returns	2	3
Extra Points	29	46
Field Goals	29	30
Safeties	1	01.00
AVG. TIME OF POSSESSION	28:37	31:23

SCORING	TDs	Ru	Pa	Int	Fu	K0	Pu	PAT	FG	S	Pts
Nedney, Joe	0	0	0	0	0	0	0	29/29	29/35	0	116
Gore, Frank	9	8	1	0	0	0	0	0/0	0/0	0	54
Battle, Arnaz	3	0	3	0	0	0	0	0/0	0/0	0	18
Bryant, Antonio	3	0	3	0	0	0	0	0/0	0/0	0	18
Davis, Vernon	3	0	3	0	0	0	0	0/0	0/0	0	18
Johnson, Eric	2	0	2	0	0	0	0	0/0	0/0	0	12
Norris, Moran	2	0	2	0	0	0	0	0/0	0/0	0	12
Robinson, Michael	2	2	0	0	0	0	0	0/0	0/0	0	12
Smith, Alex	2	2	0	0	0	0	0	0/0	0/0	0	12
Gilmore, Bryan	1	0	1	0	0	0	0	0/0	0/0	0	6

(continued) SCORING Harris, Walt Hicks, Maurice Oliver, Melvin 49ERS OPPONENTS 2—pt conversions:	46	0 0 0 1 0 0 12 16 18 25	1 0 0 1 1	0 0 1 1	0 0 0 0 0 0	0 0 0 0 0		0 0 0 29 2	0/0 (0/0 (0/0 (9/35	S Pts 0 6 0 6 0 6 1 298 0 412
RUSHING		No		Yds			vg	ı	.ong	TD
Gore, Frank Smith, Alex		312 44	,	695 147		_	5.4 3.3		72 22	8 2
Robinson, Michael		38		116			3.1		33	2
Gilmore, Bryan		7		94			3.4		22	0
Hicks, Maurice Battle, Arnaz		29 5		82 25			2.8 5.0		9 18	0 0
Norris, Moran		2		8			l.0		4	0
Davis, Vernon		2		5			2.5		9	0
49ERS Opponents		439 473		172 936			l.9 l.1		72 71t	12 18
RECEIVING		No	,	Yds		Δ	vg		.ong	TD
Gore, Frank		61		485			3.0		39	1
Battle, Arnaz		59		686			.6		56	3
Bryant, Antonio		40 34		733 292			3.3 3.6		72t 26	3 2
Johnson, Eric Davis, Vernon		20		292 265			3.3		52t	3
Hicks, Maurice		13		137).5		33t	1
Robinson, Michael		9		47			5.2		12	0
Gilmore, Bryan Norris, Moran		8 5		150 36			3.8 7.2		75 32t	1 2
Jacobs, Taylor		4		29			.z '.3		10	0
Walker, Delanie		2		30			5.0		29	0
Hetherington, Chris		2		0			0.0		0	0
49ERS Opponents		257 331		890 817			.2 .5		75 74	16 25
0.10.12.110			-,							
INTERCEPTIONS		No	,	Yds			vg	L	.ong	TD
Harris, Walt Lewis, Keith		8 2		84 24).5 2.0		42 24	1 0
Williams, Chad		1		43			3.0		43	0
Roman, Mark		1		27			.0		27	0
Lawson, Manny		1 1		0			0.0		0	0 0
Spencer, Shawntae 49ERS		14		0 178).0 ?.7		0 43	1
OPPONENTS		16		213			3.3		70t	1
KICKOFF RETURNS	;	No	,	Yds		A	vg	ı	.ong	TD
Hicks, Maurice		57	1,	428			5.1		64	0
Williams, Brandon		16	;	380			8.8		44	0
Robinson, Michael Norris, Moran		4 1		73 1			3.3 .0		19 1	0 0
Walker, Delanie		1		25			5.0		25	0
49ERS		79		907		24			64	0
OPPONENTS		65	1,	373		21	.1		47	0
PUNT RETURNS		Ret	F		Yd			vg	Long	
Williams, Brandon		22	12	2 7	14			6.7	25	
Battle, Arnaz 49ERS		6 28	19		9 23			5.0 8.5	60 60	
OPPONENTS		35	19		46			3.2	60t	
PUNTING	No	Yds	Av	q	Ne	t	ТВ	I-20) L	q B
	81	3,625	44.	_	36.8		9	22	•	-
	81 ee	3,625	44.		36.8		9	22		
OPPONENTS	66	2,794	42.	.3	36.6	U	7	23	6	5 1
	Att	Comp	Pct		Yds		LG	TD	Int	QB
Smith, Alex Battle, Arnaz	142 1	257 0	58.1 0.0		2,890 1) .	75 0	16 0	16 0	74.8 39.6
Robinson, Michael	1	0	0.0)	0	0	0	39.6
49ERS 4	144	257	57.9) 2	2,890		75	16	16	74.4
OPPONENTS 5	518	331	63.9) ;	3,817	7	74	25	14	90.9



		2007 (5-11)	
		Mike Nolan, Coach	
W	20	Arizona (68,111), MON/S-10	17
W	17	at St. Louis (65,295), S-16	16
L	16	at Pittsburgh (64,313), S-23	37
L	3	Seattle (67,651), S-30	23
L	7	Baltimore (67,885), 0-7	9
_	_	BYE, 0-14	_
L	15	at New York Giants (78,912), 0-21	33
L	10	New Orleans (68,244), 0-28	31
L	16	at Atlanta (66,049), N-4	20
L	0	at Seattle (68,331), MON/N-12	24
L	9	St. Louis (68,039), N-18	13
W	37	at Arizona (64,483), N-25	(OT) 31
L	14	at Carolina (73,191), D-2	31
L	7	Minnesota (68,050), D-9	27
W	20	Cincinnati (68,053), SAT/D-15	13
W	21	Tampa Bay (68,193), SUN /D-23	19
L	7	at Cleveland (73,041), D-30	20
	219		364

TEAM STATISTICS								49ers			Орр
TOTAL FIRST DOWN								218			308
By Rushing								65			94
By Passing								140			187
By Penaltie	S							13			27
TOTAL YARDS GAIN	ED							3,797		5	,539
By Rushing								1,477		1.	,896
By Passing								2,320		3	643
TOTAL PLAYS FROM	/I SCRI	MM	AGE					925		1	078
Rushes								357			504
Average Ga	in Per	Rus	sh					4.1			3.8
NET YARDS PASSIN								2.320		3	.643
Passes Atte		1						513			543
Passes Cor								274			345
Percent Co								53.4			63.5
Had Interce		u						17			12
Times Sack								55			31
Lost Attem		. Do						365			183
PUNTS	pung u	JPa	155					105			89
	an of D	lunt	•							2	
Total Yarda		unı	S					4,968			,644
Average Le	ngın							47.3		•	40.9
KICKOFF RETURNS	ъ.							73			45
Total Yards								1,702			982
Average Le	ngth o	t Re	eturn	l				23.3			21.8
PENALTIES								97			89
Yards Pena	lized							702			661
FUMBLES								36			17
Own Fumb								19			7
Opponents'	' Fumb	les	Rec	overe	ed						17
FIELD GOALS						17					31
Field Goals	Attem	pte	t			19					35
TOTAL POINTS SCO	RED					219 3					364
Touchdown	is Scor	ed						24			39
Touchdown	is Rush	ning						8			9
Touchdown	is Pass	ing						15			24
Touchdown	n Retur	ns						1			6
Extra Points	S							22			37
Field Goals								17			31
Safeties								1			0
AVG. TIME OF POSS	SESSI0	N						26:51		3	3:09
SCORING	TDs	Ru	Pa	Int	Fu	KO			FG	S	Pts
Nedney, Joe	0	0	0	0	0	0		22/22		0	73
Battle, Arnaz	6	1	5	0	0	0	0	0/0	0/0	0	36
Gore, Frank	6	5	1	0	0	0	0	0/0	0/0	0	36
Davis, Vernon	4	0	4	0	0	0	0	0/0	0/0	0	24
Jackson, Darrell	3	0	3	0	0	0	0	0/0	0/0	0	18
Banta–Cain, Tully	1	0	0	0	1	0	0	0/0	0/0	0	6
,							0	0/0	0/0	0	6
,							0	0/0	0/0	0	6
,							0	0/0	0/0	0	6
Team	0	0	0	0	0	0	0	0/0	0/0	0	2
49ERS	24		15	0	1	0	-	22/22		-	219
OPPONENTS	39	_	24	3	i	1	1	37/38			
2_nt conversions		_		_	-	-	-	31/30	31/33	U	JU4
Z-OL COUVELSIONS.	IPAII		_ ı	1 11 11 16	11111111	15.	1-1				

RUSHING Gore, Frank Robinson, Mich Hicks, Maurice Smith, Alex Dilfer, Trent Norris, Moran Hill, Shaun Battle, Arnaz Keasey, Zak Gilmore, Bryan Jacobs, Taylor 49ERS OPPONENTS	ael TM	No 260 26 21 13 10 7 12 4 2 1 1 357 504	1	Yds 1,102 121 117 89 25 17 14 4 -8 -8 1,477 1,896	44 5 6 2 2 1 1 1 2 -8 -8	vg 1.2 1.7 5.6 5.8 2.5 2.4 1.2 1.0 2.0 3.0 3.0	43t 28 18 25 11 6 12 8 3 -8 -8 43t 84t	TD 5 0 1 0 0 0 1 1 1 0 0 0 8 9
RECEIVING Gore, Frank Davis, Vernon Battle, Arnaz Jackson, Darrel Walker, Delanie Hicks, Maurice Robinson, Mich Lelie, Ashley Gilmore, Bryan Norris, Moran Jacobs, Taylor Hill, Jason 49ERS OPPONENTS	ael	No 53 52 50 46 21 14 11 10 7 6 3 1 274 345		Yds 436 509 600 497 174 86 73 115 111 38 40 6 2,685 3,826	8 9 12 10 8 6 6 11 15 6 6	vg 3.2 9.8 2.0 9.8 3.3 3.1 5.6 1.5 5.9 5.3 3.3 6.0 9.8	23t 31 57t 34 26 11 20 47 42 13 21t 6 57t 65	10 14 55 33 1 0 0 0 0 0 1 0 1 5 24
INTERCEPTION Clements, Nate Harris, Walt Lewis, Michael Smith, Derek Spencer, Shawn 49ERS OPPONENTS KICKOFF RETU Hicks, Maurice Lewis, Michael	M. ntae RNS	No 4 4 2 1 1 12 17 No 63 5		Yds 74 42 18 4 0 138 298 Yds 1,502 86	18 10 9 4 0 11 17 A	vg 3.5 0.5 0.0 4.0 0.0 1.5 7.5 vg 3.8	62 23 18 4 0 62 73t Long 55 24	TD 0 0 0 0 0 0 3 TD 0 0 0
Walker, Delanie Robinson, Mich 49ERS OPPONENTS PUNT RETURN: Lewis, Michael Clements, Nate Williams, Brand 49ERS	ael S L.	3 2 73 45 Ret 44 7 5 56	I	63 51 1,702 982 FC 4 0 5	21 25 23	1.0 5.5 3.3 1.8 Avg 7.6 16.4 6.4 8.6	30 30 55 98t Long 51 41 12 51	0 0 0 1 TD 0 0
OPPONENTS PUNTING Lee, Andy 49ERS OPPONENTS PASSING Dilfer, Trent Smith, Alex Hill, Shaun Weinke, Chris 49ERS OPPONENTS	No 105 105 89 Att C 219 193 79 22 513 543	7ds 4,968 4,968 3,644 0mp 113 94 54 13 274 345	4 4	7.3	41.0 41.0 33.9 57t 45 26 21 57t	13 4	12 74 12 74 26 63 Int 12 4	1 B 0 0 1 QB 55.1 57.2 01.3 86.2 64.3 89.9

2-pt. conversions: Team: 0-1, Opponents: 0-1

Rookie Names in Italics



		Coach*	
L	13	Arizona (67,186), S-7	23
W	33	at Seattle (67,951), S-14	(OT) 30
W	31	Detroit (67,249), S-21	13
L	17	at New Orleans (70,008), S-28	31
L	21	New England (67,650), 0-5	30
L	26	Philadelphia (67,640), 0-12	40
L	17	at New York Giants (78,676), 0-19	29
L	13	Seattle (67,504), 0-26	34
_	_	BYE, N-2	_
L	24	at Arizona (64,519), MON /N-10	29
W	35	St. Louis (67,573), N-16	16
L	22	at Dallas (63,272), N-23	35
W	10	at Buffalo (70,988), N-30	3
W	24	New York Jets (67,782), D-7	14
L	9	at Miami (65,893), D-14	14
W	17	at St. Louis (54,948), D-21	16
W	27	Washington (67,519), D-28	24
	339	//	381

TEAM STATISTI								49ers			Орр		
TOTAL FIRST DO								287			293		
Rushing								83			104		
Passing								176			170		
Penalty								28		_	19		
TOTAL YARDS G								4,978			,216		
By Rush								1,599			,709		
By Pass								3,379			,507		
TOTAL PLAYS FF	ROM SCR	IMM	AGE			961 1,02							
Rushes		_						397			452		
	Gain Per	Rus	sh					4.0		_	3.8		
NET YARDS PAS								3,379		3	,507		
	Attempte							509			545		
	Complete							309			331		
	Complete	ed						60.7			60.7		
Had Inte								19			22		
Times S		_						55			30		
	empting t	o Pa	ISS					345			161		
PUNTS								67		_	72		
	dage of l	² unt	S					3,155			,054		
Average								47.1			42.4		
KICKOFF RETUR								76		_	65		
	ds Retur										,515,		
	Length of	OT KE	eturn					23.3			23.3		
PENALTIES								98			111		
Yards Pe	enalized							732			869		
FUMBLES	blas Da							36			16		
	mbles Re				الد			20			10		
	nts' Fuml	oies	Rec	overe	eu			6			16		
FIELD GOALS	-l- A++							29 33			35		
TOTAL POINTS S	als Atten	pte	u					33 339			42 381		
	wns Sco	rad						36			39		
								10			39 14		
	wns Rus							21			22		
	wns Pas wn Retu	_						21 5			3		
Extra Po		IIIS						34			38		
Field Go								34 29			35		
Safeties								29			33 2		
AVG. TIME OF PO		N						29:22		3	0:38		
SCORING	TDs	Ru	Pa	Int	Fu	KO	Pu	PAT	FG	S	Pts		
Nedney, Joe	0	0	0	0	0	0	0	34/34		_	121		
Gore, Frank	8	6	2	0	0	0	0	0/0	0/0	0	50		

SCORING	TDs	Ru	Pa	Int	Fu	K0	Pu	PAT	FG	S	Pts
Nedney, Joe	0	0	0	0	0	0	0	34/34	29/33	0	121
Gore, Frank	8	6	2	0	0	0	0	0/0	0/0	0	50
Bruce, Isaac	7	0	7	0	0	0	0	0/0	0/0	0	42
Johnson, Bryant	3	0	3	0	0	0	0	0/0	0/0	0	18
Morgan, Josh	3	0	3	0	0	0	0	0/0	0/0	0	18
Davis, Vernon	2	0	2	0	0	0	0	0/0	0/0	0	12
Foster, DeShaun	2	1	1	0	0	0	0	0/0	0/0	0	12
Hill, Jason	2	0	2	0	0	0	0	0/0	0/0	0	12
Hill, Shaun	2	2	0	0	0	0	0	0/0	0/0	0	12
Rossum, Allen	2	1	0	0	0	1	0	0/0	0/0	0	12
Clements, Nate#	1	0	0	0	1	0	0	0/0	0/0	0	6
Staley, Joe	1	0	0	0	1	0	0	0/0	0/0	0	6
Strickland, Donald*	1	0	0	0	1	0	0	0/0	0/0	0	6
Destrict Names in Heli											

(continued) SCORING Walker, Delanie Willis, Patrick 49ERS OPPONENTS # ret blckd punt, *	1 36 39	Ru Pa 0 1 0 0 10 21 14 22 ckd FG	0 1 1	u KO 0 0 0 0 1 1 1 0	0 0/0 0 0/0 0 34/ 3	0 0/0 0	6 6 339
RUSHING Gore, Frank Foster, DeShaun O'Sullivan, J.T. Hill, Shaun Robinson, Michael Battle, Arnaz Davis, Vernon Hill, Jason Rossum, Allen Bruce, Isaac Walker, Delanie 49ERS OPPONENTS		No 240 76 30 24 19 1 1 2 1 2 397 452	1,00 23 14 11 11	34 45 15 50 18 11 5 1 -3 13	Avg 4.3 3.1 4.8 4.8 2.6 11.0 2.5 1.0 -3.0 -6.5 4.0 3.8	Long 41t 18 18 24 10 18 11 9 1t -3 -3 41t 50	TD 6 1 0 2 0 0 0 0 1 0 0 10 14
RECEIVING Bruce, Isaac Johnson, Bryant Gore, Frank Davis, Vernon Hill, Jason Battle, Arnaz Morgan, Josh Robinson, Michael Foster, DeShaun Walker, Delanie Zeigler, Dominique Keasey, Zak Ryan, Sean Bajema, Billy Rossum, Allen 49ERS OPPONENTS		No 61 45 43 31 30 24 20 17 16 10 5 3 1 2 1 309 331	8 5 3 3 3 3 2 1 1,		Avg 13.7 12.1 8.7 11.5 10.6 13.3 16.0 11.9 8.3 15.5 19.4 8.3 8.0 17.0 4.0 12.1 11.1	Long 63 42 26 57 33 36 48t 36 31 53 31 12 8 29 4 63 81	TD 7 3 2 2 2 0 3 0 1 1 0 0 0 0 0 21 22
INTERCEPTIONS Harris, Walt Spikes, Takeo Clements, Nate Brown, Tarell Willis, Patrick Smith, Justin 49ERS OPPONENTS		No 3 3 2 2 1 1 1 12 19	1:	ds 25 14 13 1 86 0 39	8.3 4.7 6.5 0.5 86.0 0.0 11.6 18.8	Long 24 13 13 1 86t 0 86t 75t	TD 0 0 0 0 1 0 1 2
KICKOFF RETURNS Rossum, Allen Walker, Delanie Robinson, Michael Balmer, Kentwan Bajema, Billy Ryan, Sean Battle, Arnaz Spikes, Takeo 49ERS OPPONENTS	5	No 47 13 6 5 2 1 1 1 76 65	1,25 25 13	57 35 47 27 14 28 0	Avg 26.8 19.8 22.5 9.4 13.5 14.0 28.0 0.0 23.3 23.3	Long 104t 35 34 14 14 28 0 104t 63	TD 1 0 0 0 0 0 0 1 0
PUNT RETURNS Rossum, Allen Battle, Arnaz Clements, Nate Zeigler, Dominique 49ERS OPPONENTS		15 6 6 2 29 39	7 2 0 3 12 2	Yds 223 29 46 0 298 364	Avg 14.9 4.8 7.7 0.0 10.3 9.3	Long 45 19 16 0 45 30	TD 0 0 0 0 0 0
PUNTING Lee, Andy 49ERS OPPONENTS	No 66 66 72	Yds 3,155 3,155 3,054	Avg 47.8 47.1 42.4	39.0 39. 0	9 9	1-20 Lg 13 82 13 82 23 70	1 1
O'Sullivan, J.T. Bruce, Isaac 49ERS	Att 288 220 1 509 545	Comp 181 128 0 309 331	Pct 62.8 58.2 0.0 60.7 60.7	Yds 2,046 1,678 0 3,724 3,668	LG 48t 63 0 63	TD Int 13 8 8 11 0 0 21 19 22 12	QB 87.5 73.6 0.0 81.3 85.0



		2009 (8-8)	
		Mike Singletary, Coach	
W	20	at Arizona (61,981), S-13	16
W	23	Seattle (69,732), S-20	10
L	24	at Minnesota (63,398), S-27	27
W	35	St. Louis (69,732), 0-4	0
L	10	Atlanta (70,820), 0-11	45
-	_	BYE, 0-18	_
L	21	at Houston (66,229), 0-25	24
L	14	at Indianapolis (69,732), N-1	18
L	27	Tennessee (69,732), N-8	34
W	10	Chicago (70,445), THU /N-12	6
L	24	at Green Bay (69,732), N-22	30
W	20	Jacksonville (67,761), N-29	3
L	17	at Seattle (69,732), D-6	20
W	24	Arizona (67,782), MON/D-14	9
L	13	at Philadelphia (69,144), D-20	27
W	20	Detroit (69,732), D-27	6
W	28	at St. Louis (47,965), J-3	6
	330		281

TEAM STATISTICS	49ers	Орр
TOTAL FIRST DOWNS	238	278
Rushing	77	77
Passing	137	176
Penalty	24	25
TOTAL YARDS GAINED	4,652	5,222
By Rushing	1,600	1,552
By Passing	3,052	3,670
TOTAL PLAYS FROM SCRIMMAGE	939	1,050
Rushes	371	426
Average Gain Per Rush	4.3	3.6
NET YARDS PASSING	3,052	
		3,670
Passes Attempted	528	580
Passes Completed	312	352
Percent Completed	59.1	60.7
Had Intercepted	14	18
Times Sacked	40	44
Lost Attempting to Pass	241	293
PUNTS	99	95
Total Yardage of Punts	4,711	4,295
Average Length	47.6	45.2
KICKOFF RETURNS	52	65
Total Yards Returned	1,135	1,415
Average Length of Return	21.8	21.8
PENALTIES	98	114
Yards Penalized	758	969
FUMBLES	24	29
Own Fumbles Recovered	14	14
Opponents' Fumbles Recovered	15	10
FIELD GOALS	19	29
Field Goals Attempted	24	34
TOTAL POINTS SCORED	330	281
Touchdowns Scored	39	28
Touchdowns Rushing	12	12
Touchdowns Passing	23	14
Touchdown Returns	4	2
Extra Points	39	26
Field Goals	19	29
Safeties	0	0
AVG. TIME OF POSSESSION	29:47	30:14
SCORING TDs Ru Pa Int Fu I		S Pts
Nedney, Joe 0 0 0 0 0	0 0 33/33 17/21	
Gore, Frank 13 10 3 0 0	0 0 0/0 0/0	0 78
Davis, Vernon 13 0 13 0 0	0 0 0/0 0/0	0 78
Morgan, Josh 3 0 3 0 0	0 0 0/0 0/0	0 18
Crabtree, Michael 2 0 2 0 0	0 0 0/0 0/0	0 12
Hill, Jason 2 0 2 0 0	0 0 0/0 0/0	0 12
Schmitt, Ricky 0 0 0 0 0	0 0 2/2 2/3	0 8
Coffee, Glen 1 1 0 0 0	0 0 0/0 0/0	0 6
McKillop, Scott 0 0 0 0 1*	0 0 0/0 0/0	0 6
McDonald, Ray 1 0 0 0 1&	0 0 0/0 0/0	0 6
Willis, Patrick 1 0 0 1 0	0 0 0/0 0/0	0 6
Clements, Nate 1 0 0 0 1#	0 0 0/0 0/0	0 6
Norris, Moran 1 1 0 0 0	0 0 0/0 0/0	0 6
Andrus, Shane 0 0 0 0 0	0 0 4/4 0/0	0 4
49ERS 39 12 23 1 3	0 0 39/39 19/24	
OPPONENTS 28 12 14 1 0	1 0 26/27 29/34	
*returned special teams FR #returned block	red FG &returned on	FR

RUSHING	No	Yds	Avg	Long	TD
Gore, Frank	229	1,120	4.9	80t	10
Coffee, Glen	83	226	2.7	17	1
Hill, Shaun	8	70	8.8	22	0
Morgan, Josh	5	61	12.2	20	0
Smith, Alex	24	51	2.1	11	0
Norris, Moran	14	41 34	2.9	15 16	1 0
Walker, Delanie	3 1	34	11.3	3	0
Spurlock, Micheal Robinson, Michael	3	ა 2	0.7	3 4	0
Bruce, Isaac	1	_8	-8.0	-8	0
49ERS	371	1,600	4.3	80t	12
OPPONENTS	426	1,552	3.6	41	12
RECEIVING	No	Yds	Avg	Long	TD
Davis, Vernon	78	965	12.4	73t	13
Morgan, Josh	52	527	10.1	61	3
Gore, Frank	52	406	7.8	48	3
Crabtree, Michael	48	625	13.0	50	2
Bruce, Isaac	21	264	12.6	50	0
Walker, Delanie	21	233	11.1	39	0
Coffee, Glen	11	76	6.9	12	0
Hill, Jason	9	90	10.0	30	2
Norris, Moran	7	31	4.4	11	0
Robinson, Michael	6	24	4.0	8	0
Battle, Arnaz Jones, Brandon	5 1	40 18	8.0 18.0	12 18	0 0
Smith, Alex	1	-6	-6.0	–6	0
49ERS	312	3,293	10.6	73t	23
OPPONENTS	352	3,963	11.3	90t	14
INTERCEPTIONS	No	Yds	Avg	Long	TD
Goldson, Dashon	4	39	9.8	34	0
Bly, Dre'	3	66	22.0	31	0
Willis, Patrick	3	33	11.0	23t	1
Brown, Tarell	2	52	26.0	51	0
Spencer, Shawntae	2	2	1.0	2	0
Roman, Mark	1	27	27.0	27	0
Franklin, Aubrayo	1	10	10.0	10	0
Clements, Nate	1	8	8.0	8	0
Lewis, Michael	1 18	0	0.0	0	0 1
49ERS Opponents	14	237 168	13.2 12.0	51 43	1
KICKOFF RETURNS Robinson, Michael	No 18	Yds 414	Avg 23.0	Long 40	TD 0
Morgan, Josh	13	367	28.2	76	0
Rossum, Allen	7	152	21.7	40	0
Walker, Delanie	5	85	17.0	25	0
Battle, Arnaz	3	68	22.7	26	0
Coffee, Glen	3	42	14.0	16	0
Balmer, Kentwan	2	7	3.5	4	0
Norris, Moran	1	0	0.0	0	0
49ERS	52	1,135	21.8	76	0
OPPONENTS	65	1,415	21.8	101t	1
PUNT RETURNS	Ret	FC Yds	Avg	Long	TD
Battle, Arnaz	21	10 61	2.9	18	0
Rossum, Allen	12	1 84	7.0	14	0
Jones, Brandon	9	1 26	2.9	13	0
Clements, Nate	4	1 38	9.5	12	0
Smith, Reggie	3	0 7	2.3	9	0
49ERS	49 57	13 216 14 495	4.4	18 56	0
OPPONENTS	57		8.7	56	
PUNTING No	Yds	Avg Net		I–20 Lg	В
Lee, Andy 99	4,711	47.6 41.0		30 64	0
49ERS 99 OPPONENTS 95	4,711 4,295	47.6 41.0 45.2 41.5		30 64 31 67	0 0
	•				
PASSING Att Smith, Alex 372	Comp 225	Pct Yds 60.5 2,350	LG 73t	TD Int 18 12	QB 81.5
Hill, Shaun 155	87	56.1 943	61	5 2	79.6
Spurlock, Micheal 1	0	0.0 0	0	0 0	39.6
49ERS 528	312	59.1 3,293	73t	23 14	80.8
OPPONENTS 580	352	60.7 3,963	90t	14 18	76.2
OPPONENTS 580	352		90t	14 18	76.2

^{*}returned special teams FR #returned blocked FG &returned on FR Rookie Names in Italics





	M	ike Singletary/Jim Tomsula, Coach	*
L	6	at Seattle (67,044), S-12	31
L	22	New Orleans (69,732), MON/S-20	25
L	10	at Kansas City (68,188), S-26	31
L	14	at Atlanta (66,874), 0-3	16
L	24	Philadelphia (69,732), SUN/ 0-10	27
W	17	Oakland (69,732), 0-17	ç
L	20	at Carolina (72,741), 0-24	23
W	24	Denver in London (83,841), 0-31	16
-	-	BYE, N-7	-
W	23	St. Louis (69,732), N-14	(OT) 20
L	0	Tampa Bay (69,732), N-21	21
W	27	at Arizona (62,308), MON/N-29	6
L	16	at Green Bay (70,575), D-5	34
W	40	Seattle (69,732), D-12	21
L	7	at San Diego (67,820), THU /D-16	34
L	17	at St. Louis (52,820), D-26	25
W	38	Arizona (69,732), J-2	7
	305		346

											_
TEAM STATISTICS							4	19ers			Opp
TOTAL FIRST DOWN	IS							251			299
Rushing								85			86
Passing								149			188
Penalty								17		_	25
TOTAL YARDS GAINI	ΞÜ							5,013			244
By Rushing								1,657			547
By Passing	I CODI		A O E				•	3,356			697
TOTAL PLAYS FROM	I SUKI	IVIIVI	AGE					945			033
Rushes	D	D	. 1.					401			447
Average Ga		Kus	sn				,	4.1			3.5
NET YARDS PASSIN							,	3,356		,	697
Passes Atte								500			550
Passes Con								282			358
Percent Cor		ed						56.4		6	5.1
Had Interce								15			15
Times Sack		_						44			36
Lost Attemp	oting t	o Pa	SS					257			244
PUNTS								91		_	84
Total Yardaç		unt	S				4	1,203			571
Average Le	ngth							46.2		4	2.5
KICKOFF RETURNS								61			67
Total Yards								1,187			485
Average Le	ngth d	f Re	eturn					19.5		2	2.2
PENALTIES								112			97
Yards Penal	ized							933			839
FUMBLES								22			18
Own Fumbl								14			11
Opponents'	Fumb	oles	Reco	overe	d			7			8
FIELD GOALS								22			28
Field Goals		pted	d					27			33
TOTAL POINTS SCO								305			346
Touchdown								34			37
Touchdown								10			9
Touchdown								19			25
Touchdown		ns						5			3
Extra Points	;							33			36
Field Goals								22			28
Safeties	F0010						,	0		0.4	0
AVG. TIME OF POSS			D-	lA	ь	νо.		28:37	F0		:23
SCORING	TDs			Int	Fu			PAT 17/17	FG	_	Pts
Nedney, Joe	0 7	0	0 7	0	0	0	0	0/0	11/13 0/0	0	50 44
Davis, Vernon	0	0	0	0	0	0	0	13/13	9/10	0	44
Reed, Jeff Crabtree, Michael	6	0	6	0	0	0	0	0/0	0/0	0	36
	5	4	1	0	0	0	0	0/0	0/0	0	30
Westbrook, Brian	5	3	2	0	0	0	0	0/0	0/0	0	30
Gore, Frank Ginn, Ted	2	0	1	0	0	0	1	0/0	0/0	0	12
Dixon, Anthony	2	2	0	0	0	0	0	0/0	0/0	0	12
	2	0	2	0	0	0	0	0/0	0/0	0	12
Morgan, Joshua		-	0	-	_	_	_			-	
Andrus, Shane	0 1	0	0	0	0	0	0	3/3 0/0	2/4 0/0	0	9 6
McDonald, Ray	1	0	0	1	0	0	0	0/0	0/0	0	6
Goldson, Dashon		-	-	-	-	_	-			0	6
Brown, Tarell	1	0 1	0	1	0	0	0	0/0	0/0 0/0	0	
Smith, Troy	1	0	0	0	0 1*	0	0	0/0 0/0	0/0	0	6 6
Mays, Taylor 49ERS	34	10	1 9	3	1	0	1	33/33			
OPPONENTS	37		25	ა 1	i	1	-	36/37			
*returned blcked pu											
Pankin Namon in Italia		Pt.	0011	• 01 01	JI 10.	iod	1	۱, ۱	POLICII	٠٠. ١	, ,

RUSHING		No	,	'ds	Avg	10	ng	TD
Gore, Frank		203		us 353	4.2	Lu	64	3
Westbrook, Brian		77		340	4.4		30	4
Dixon, Anthony		70	2	237	3.4		34	2
Smith, Troy		23	1	21	5.3		16	1
Smith, Alex		18		60	3.3		12	0
Walker, Delanie		3 2		18 17	6.0 8.5		10 13	0 0
Morgan, Joshua Ginn, Ted		2		11	5.5		9	0
Norris, Moran		3		0	0.0		1	0
49ERS		401	1,6	57	4.1		64	10
OPPONENTS		447	1,5	i47	3.5		43	9
RECEIVING		No		'ds	Avg		ng	TD
Davis, Vernon Crabtree, Michael		56 55)14 '41	16.3 13.5		66t 60t	7 6
Gore, Frank		46		152	9.8	'	41	2
Morgan, Joshua		44		98	15.9		65	2
Walker, Delanie		29	3	31	11.4		38	0
Westbrook, Brian		16		50	9.4		62t	1
Ginn, Ted		12	1	63	13.6	;	37t	1
Zeigler, Dominique	е	9 5		98 27	10.9 5.4		20 9	0 0
Byham, Nate Dixon, Anthony		5 5		11	2.2		8	0
Norris, Moran		4		20	5.0		8	0
Williams, Kyle		1		8	8.0		8	0
49ERS		282	,	13	12.8	(66t	19
OPPONENTS		358	3,9		11.0		71	25
INTERCEPTIONS		No	١	'ds	Avg	Lo	ng	TD
Clements, Nate Spikes, Takeo		3 3		46 9	15.3 3.0		39 6	0 0
Spencer, Shawnta	e	3		0	0.0		0	0
Brown, Tarell		1		62	62.0		62t	1
Goldson, Dashon		1		39	39.0	;	39t	1
Brooks, Ahmad		1		32	32.0		32	0
McDonald, Ray		1		31	31.0	;	31t	1
Smith, Reggie		1 1		20	20.0		20 0	0 0
Lawson, Manny 49ERS		15	2	2 39	1 5.9		62t	3
OPPONENTS		15	_	82	12.1	•	41	1
KICKOFF RETURN	IS	No	١	'ds	Avg	Lo	ng	TD
Ginn, Ted		47	ç	92	21.1		61	0
Walker, Delanie		5		70	14.0		20	0
Williams, Kyle		4		82	20.5		30	0
Morgan, Joshua Norris, Moran		2 1		19 12	9.5 12.0		13 12	0 0
Wragge, Tony		i		12	12.0		12	0
Crabtree, Michael		i		0	0.0		0	0
49ERS		61	1,1	87	19.5		61	0
OPPONENTS		67		185	22.2		92t	1
PUNT RETURNS		Ret	FC	Yds	Avg		ng	TD
Ginn, Ted		24 4	18	321	13.4		78t 16	1 0
Adams, Phillip Williams, Kyle		3	0 6	29 16	7.3 5.3		9	0
Smith, Reggie		0	1	0	0.0		0	0
49ERS		31	25	366	11.8	-	78t	1
OPPONENTS		54	12	483	8.9		43	0
PUNTING	No	Yds	Avg			I-20	Lg	
Lee, Andy	91	4,203	46.2			34	64	
49ERS	91 83	4,203 3 571	46.2			34 29	64 65	
OPPONENTS	83	3,571	42.					
PASSING Smith, Alex	Att 342	Comp 204	Pct 59.6	Yds 2,370	LG 62t	TD 14	Int 10	QB 82.1
Smith, Troy	145	73	50.3	1,176	66t	5	4	77.8
Carr, David	13	5	38.5	67	22	0	1	23.6
49ERS	500	282	56.4	3,613	66t	19	15	79.3
OPPONENTS	550	358	65.1	3,941	71	25	15	90.0



		2011 (13-3/14-4)	
		NFC West Champions	
		Jim Harbaugh, Coach	
W	33	Seattle (69,732), S-11	17
Ĺ	24	Dallas (69,732), S-18	(OT) 27
W	13	at Cincinnati (43,363), S–25	8
W	24	at Philadelphia (69,144), 0–2	23
W	48	Tampa Bay (69,732), 0–9	3
W	25	at Detroit (62,061), 0–16	19
_	_	BYE. 0–23	_
W	20	Cleveland (69,732), 0–30	10
W	19	at Washington (78,032), N-6	11
W	27	New York Giants (69,732), N-13	20
W	23	Arizona (69,732), N-20	7
L	6	at Baltimore (71,345), THU /N-24	16
W	26	St. Louis (69,732), D-4	0
L	19	at Arizona (60,808), D-11	21
W	20	Pittsburgh (69,732), MON /D-19	3
W	19	at Seattle (66,697), D-24	17
W	34	at St. Louis (55,990), J-1	27
	380		229
		NFC DIVISIONAL ROUND - JAN. 14	
		(at San Francisco – Candlestick Park)	
W	36	New Orleans (69,732)-SAT	32
		NFC CHAMPIONSHIP - JAN. 22	
		(at San Francisco – Candlestick Park)	(a= aa
L	17	New York Giants (69,732)	(OT) 20

TEAM STATISTICS								49ers			Орр
TOTAL FIRST DOW	NS							282			267
Rushing								101			53
Passing								150			190
Penalty	IED							31			24
TOTAL YARDS GAIN								4,974			,931
By Rushing								2,044			,236
By Passing TOTAL PLAYS FROM			۸٥٢					2,930		3	,695
Rushes	VI SURI	IVIIVI	AGE					993 498			974 353
	nin Dor	Duc	h					490			3.5
Average Ga NET YARDS PASSIN	alli Pei	nus	ы					2,044		2	.695
Passes Atte								451		3	579
Passes Cor								277			333
Percent Co								61.4			57.5
Had Interce		u						5		•	23
Times Sacl								44			42
Lost Attem		n Pa	99					263			283
PUNTS	pung u	JIU	100					79			87
Total Yarda	ne of P	unt	S					3.970		3	911
Average Le			_					50.3			45.0
KICKOFF RETURNS								39			46
Total Yards	Return	ned						1,060		1.	.061
Average Le			turn					27.2			23.1
PENALTIES								113			98
Yards Pena	lized							1,014			867
FUMBLES								14			31
Own Fumb	les Red	cove	ered					9			16
Opponents	' Fumb	les	Reco	overe	ed			15			5
FIELD GOALS								44			22
Field Goals		pted	t					52			27
TOTAL POINTS SCO								380			229
Touchdowr								35			23
Touchdowr								14			3
Touchdowr								18			20
Touchdown		ns						3			0
Extra Point	-							34			21
Field Goals	i							44			22
Safeties	250010							1			1
AVG. TIME OF POSS			ь.	14	-			32:02			7:58
SCORING	TDs			Int		KO		PAT	FG	_	Pts
Akers, Davis	0	0	0	0	0	0	0		44/52		166
Gore, Frank	8 6	8	6	•	0	0	0	0/0	0/0 0/0	0	48 36
Davis, Vernon	_	-	4	0	_	_	-	0/0		0	
Crabtree, Michael	4	0	3	0	0	0	0	0/0 0/0	0/0 0/0	0	26 18
Williams, Kyle Walker, Delanie	3	0	3	0	0	0	0	0/0	0/0	0	18
	2	0	0	0	0	1	1	0/0	0/0	0	12
Ginn Jr., Ted Dixon, Anthony	2	2	0	0	0	0	0	0/0	0/0	0	12
Hunter, Kendall	2	2	0	0	0	0	0	0/0	0/0	0	12
Smith, Alex	2	2	0	0	0	0	0	0/0	0/0	0	12
Miller, Bruce	1	0	1	0	0	0	0	0/0	0/0	0	6
NIIIICI, DIUCC	. '	U	'	U	U	U	U	0/0	0/0	U	U

Rogers, Carlos Morgan, Joshua Smith, Aldon		Int Fu KO 1 0 0 0 0 0 0 0 1 1 0 1 0 0 0 Opponents: 1—	0 0/0 0 0/0 0 0/0 1 34/3 4 0 21/21	FG S Pts 0/0 0 6 0/0 0 6 0/0 1 2 44/52 1 380 22/27 1 229
RUSHING Core Frenk	No	Yds	Avg	Long TD 55 8
Gore, Frank Hunter, Kendall	282 112	1,211 473	4.3 4.2	55 8 44 2
Smith, Alex	52	179	3.4	14 2
Dixon, Anthony	29	87	3.0	9 2
Ginn Jr., Ted Williams, Kyle	8 2	68 32	8.5 16.0	24 0 25 0
Miller, Bruce	4	8	2.0	3 0
Crabtree, Michael	1	6	6.0	6 0
Walker, Delanie Kaepernick, Colin	3 2	5 –2	1.7 –1.0	14 0 -1 0
Davis, Venon	2	-2 -5	-1.0 -2.5	-1 0 -2 0
Lee, Andy	1		-18.0	-18 0
49ERS OPPONENTS	498 353	2,044 1,236	4.1 3.5	55 14 34 3
RECEIVING	No	Yds	Avg	Long TD
Crabtree, Michael	72	874	12.1	52t 4
Davis, Vernon	67	792	11.8	44 6
Williams, Kyle	20 19	241	12.1	56t 3 26 0
Ginn Jr., Ted Walker, Delanie	19	220 198	11.6 10.4	26 U 29t 3
Gore, Frank	17	114	6.7	13 0
Hunter, Kendall	16	195	12.2	44 0 30t 1
Morgan, Joshua Edwards, Braylon	15 15	220 181	14.7 12.1	30t 1 24 0
Miller, Bruce	11	83	7.5	30t 1
Swain, Brett	2 1	15	7.5	9 0
Peelle, Justin Sopoaga, Isaac	1	19 18	19.0 18.0	19 0 18 0
Staley, Joe	1	17	17.0	17 0
Dixon, Anthony	1	6	6.0	6 0
49ERS Opponents	277 333	3,193 3,978	11.5 11.9	56t 18 77 20
INTERCEPTIONS	No	Yds	Avg	Long TD
Rogers, Carlos Goldson, Dashon	6 6	106 53	17.7 8.8	31t 1 21 0
Brown, Tarell	4	15	3.8	11 0
Whitner, Donte	2	48	24.0	48 0
Brock, Tramaine Culliver, Chris	2 1	18 23	9.0 23.0	18 0 23 0
Smith, Reggie	1	11	11.0	11 0
Willis, Patrick	1	10	10.0	10 0
49ERS Opponents	23 5	284 51	12.3 10.2	48 1 30 0
KICKOFF RETURNS	No	Yds	Avg	Long TD
Ginn Jr., Ted	29	800	27.6	102t 1
Hunter, Kendall	6	156	26.0	43 0
Williams, Kyle 49ERS	4 39	104 1,060	26.0 27.2	33 0 102t 1
OPPONENTS	46	1,061	23.1	39 0
PUNT RETURNS	Ret	FC Yds	Avg	Long TD
Ginn Jr., Ted	38	18 466	12.3	55t 1
Smith, Reggie Williams, Kyle	4 2	1 37 4 41	9.3 20.5	14 0 36 0
49ERS	44	23 544	12.4	55t 1
OPPONENTS	39	17 315	8.1	24 0
PUNTING No Lee, Andy 78	Yds 3 070	Avg Ne 50.9 44.0		- 20 Lg B 28 68 1
Lee, Andy 78 49ERS 78	3,970 3,970	50.9 44.0 50.3 44. 0		28 68 1
OPPONENTS 87	3,911	45.0 37.1		21 77 0
PASSING Att	Comp	Pct Yds	LG T	•
Smith, Alex 445 Kaepernick, Colin 5	273 3	61.3 3,144 60.0 35	56t 1 19	7 5 90.7 0 0 81.3
Akers, David 1		00.0 33		1 0 158.3
49ERS 451	277	61.4 3,193	56t 1	
OPPONENTS 579	333	57.5 3,978	77 2	0 20 73.6



		2012 (11-4-1/13-5-1)	
	NF	FC West Champions - NFC Champions	
		Jim Harbaugh, Coach	
W	30	at Green Bay (70,523), S-9	22
W	27	Detroit (69,732), SUN /S-16	19
L	13	at Minnesota (57,288), S-23	24
W	34	at New York Jets (79,088), S-30	0
W	45	Buffalo (69,732), 0-7	3
L	3	New York Giants (69,732), 0-14	26
W	13	Seattle (69,732), THU /0-18	6
W	24	at Arizona (62,810), MON /0-29	3
_	_	BYE, N-4	_
T	24	St. Louis (69,732), N-11	(OT) 24
W	32	Chicago (69,732), MON/N-19	7
W	31	at New Orleans (73,147), N-25	21
L	13	at St. Louis (57,279), D-2	(OT) 16
W	27	Miami (69,732), D-9	13
W	41	at New England (68,756), SUN /D-16	34
L	13	at Seattle (68,161), SUN /D-23	42
W	27	Arizona (69,732), D-30	13
	397		273
		NFC DIVISIONAL ROUND - JAN. 12	
		(at San Francisco – Candlestick Park)	
W	45	Green Bay (68,732)— SAT	31
		NFC CHAMPIONSHIP - JAN. 20	
w	28	(at Atlanta – Georgia Dome) Atlanta (60,863)	24
VV	20	SUPER BOWL XLVII - FEB. 3	24
	(at I	New Orleans – Mercedes-Benz Superdome)	
L	31	Baltimore (71,024)	34

TEAM STATISTICS 49ers Opp TOTAL FIRST DOWNS 322 284 Rushing 128 72 Passing 172 178 Penalty 22 34 TOTAL YARDS GAINED 5,789 4,710 By Rushing 2,491 1,507 By Passing 3,298 3,203 TOTAL PLAYS FROM SCRIMMAGE 969 1,012 Rushes 492 407 Average Gain Per Rush 5.1 3,7
Rushing 128 72 Passing 172 178 Penalty 22 34 TOTAL YARDS GAINED 5,789 4,710 By Rushing 2,491 1,507 By Passing 3,298 3,203 TOTAL PLAYS FROM SCRIMMAGE 969 1,012 Rushes 492 407
Passing Passing Passing Penalty 172 178 Penalty 22 34 TOTAL YARDS GAINED 5,789 4,710 By Rushing 2,491 1,507 By Passing 3,298 3,203 TOTAL PLAYS FROM SCRIMMAGE 969 1,012 Rushes 492 407
Penalty 22 34 TOTAL YARDS GAINED 5,789 4,710 By Rushing 2,491 1,507 By Passing 3,298 3,203 TOTAL PLAYS FROM SCRIMMAGE 969 1,012 Rushes 492 407
TOTAL YARDS GAINED 5,789 4,710 By Rushing 2,491 1,507 By Passing 3,298 3,203 TOTAL PLAYS FROM SCRIMMAGE 969 1,012 Rushes 492 407
By Rushing 2,491 1,507 By Passing 3,298 3,203 TOTAL PLAYS FROM SCRIMMAGE 969 1,012 Rushes 492 407
By Passing 3,298 3,203 TOTAL PLAYS FROM SCRIMMAGE 969 1,012 Rushes 492 407
TOTAL PLÂYS FROM SCRIMMAGE 969 1,012 Rushes 492 407
Rushes 492 407
Average Gain Per Rush 5.1 3.7
NET YARDS PASSING 3.298 3.203
Passes Attempted 436 567 Passes Completed 289 337
Percent Completed 209 337 Percent Completed 66.3 59.4
Had Intercepted 8 14 Times Sacked 41 38
Lost Attempting to Pass 253 270
PUNTS 67 79
Total Yardage of Punts 3,226 3,609
Average Length 48.1 45.7
KICKOFF RETURNS 49 48
Total Yards Returned 1,216 1,289
Average Length of Return 24.8 26.9
PENALTIES 109 93
Yards Penalized 960 758
FUMBLES 26 21
Own Fumbles Recovered 18 10
Opponents' Fumbles Recovered 11 8
FIELD GOALS 29 22
Field Goals Attempted 42 27
TOTAL POINTS SCORED 397 273
Touchdowns Scored 44 29
Touchdowns Rushing 17 7
Touchdowns Passing 23 19
Touchdown Returns 4 3
Extra Points 44 27
Field Goals 29 22
Safeties 1 1
AVG. TIME OF POSSESSION 30:49 29:11
SCORING TDs Ru Pa Int Fu KO Pu PAT FG S Pts
Akers, David 0 0 0 0 0 0 44/44 29/42 0 131
Gore, Frank 10 8 1 0 1 0 0 0 0 60
Crabtree, Michael 9 0 9 0 0 0 0 0 0 54
Davis, Vernon 5 0 5 0 0 0 0 0 0 30
Kaepernick, Colin 5 5 0 0 0 0 0 0 0 30
Moss, Randy 3 0 3 0 0 0 0 0 0 18
Walker, Delanie 3 0 3 0 0 0 0 0 0 18
Rookie Names in Italics

H 4 1/ 4 - H 0	Ru Pa	Int Fu KO F	u PAT	FG S	Pts
Hunter, Kendall 2		0 0 0	0 0	0 0	12
Dixon, Anthony 2		0 0 0	0 0	0 0	12
Manningham, Mario 1 Williams, Kyle 1	0 1 0 1	$ \begin{array}{cccccccccccccccccccccccccccccccccccc$	0 0	0 0	6 6
Brooks, Ahmad 1	0 0	1 0 0	0 0	0 0	6
Rogers, Carlos 1	0 0	0 1 0	0 0	0 0	6
Whitner, Donte 1	0 0	1 0 0	0 0	0 0	6
McDonald, Ray 0 49ERS 44		0 0 0 2 2 0	0 0	0 1 2 9/42 1	2 397
49ERS 44 OPPONENTS 29		0 2* 0		29/42 1	273
*ret blcked FG 2-pt co					210
RUSHING	No	Yds	Avg	Long	TD
Gore, Frank	258	1,214	4.7	37	8
Kaepernick, Colin	63	415	6.6	50t	5
Hunter, Kendall	72	371	5.2	26	2
Smith, Alex	31	132	4.3	24	0
James, LaMichael Dixon, Anthony	27 21	125 78	4.6 3.7	26 9	0 2
Manningham, Mario	3	64	21.3	29	0
Goldson, Dashon	1	31	31	31	0
Williams, Kyle	4	21	5.3	9	0
Miller, Bruce	5	18	3.6	9	0
Crabtree, Michael	1	8	8	8	0
Jacobs, Brandon	5	7	1.4	3	0
Ginn Jr., Ted	1	7	7	7	0
49ERS OPPONENTS	492 407	2,491	5.1 3.7	50t 35	17 7
		1,507			
RECEIVING Crabtree, Michael	No	Yds	Avg	Long	TD
Manningham, Mario	85 42	1,105 449	13 10.7	49t 40	9 1
Davis. Vernon	41	548	13.4	53	5
Moss, Randy	28	434	15.5	55	3
Gore, Frank	28	234	8.4	26	1
Walker, Delanie	21	344	16.4	45	3
Williams, Kyle	14	212	15.1	57	1
Miller, Bruce	12	84	7	26	0
Hunter, Kendall	9	60	6.7	12	0
Celek, Garrett	4	51	12.8	35	0
<i>James, LaMichael</i> Ginn Jr., Ted	3 2	29 1	9.7 0.5	15 1	0
49ERS	289	3,551	12.3	57	23
OPPONENTS	337	3,473	10.3	53	19
INTERCEPTIONS	No	Yds	Avg	Long	TD
Goldson, Dashon	3	21	7.0	20	0
Brown, Tarell	2	17	8.5	12	0
Culliver, Chris	2	4	2.0	4	0
Willis, Patrick	2	2	1.0	2	0
Rogers, Carlos Brooks, Ahmad	1 1				_
		63	63.0	63	0
		50	63.0 50.0	63 50t	1
Whitner, Donte	1	50 42	63.0 50.0 42.0	63 50t 42t	1
Whitner, Donte Bowman, NaVorro	1 1	50 42 11	63.0 50.0 42.0 11.0	63 50t 42t 11	1 1 0
Whitner, Donte	1	50 42	63.0 50.0 42.0	63 50t 42t	1
Whitner, Donte Bowman, NaVorro Smith, Aldon	1 1 1	50 42 11 6	63.0 50.0 42.0 11.0 6.0	63 50t 42t 11 6	1 1 0 0
Whitner, Donte Bowman, NaVorro Smith, Aldon 49ERS	1 1 1 14	50 42 11 6 216	63.0 50.0 42.0 11.0 6.0 15.4 8.8	63 50t 42t 11 6 63 24	1 1 0 0 2
Whitner, Donte Bowman, NaVorro Smith, Aldon 49ERS OPPONENTS	1 1 1 14 8	50 42 11 6 216 70	63.0 50.0 42.0 11.0 6.0 15.4	63 50t 42t 11 6 63	1 1 0 0 2 0
Whitner, Donte Bowman, NaVorro Smith, Aldon 49ERS OPPONENTS KICKOFF RETURNS	1 1 1 14 8 No	50 42 11 6 216 70 Yds	63.0 50.0 42.0 11.0 6.0 15.4 8.8 Avg	63 50t 42t 11 6 63 24 Long	1 1 0 0 2 0 TD
Whitner, Donte Bowman, NaVorro Smith, Aldon 49ERS OPPONENTS KICKOFF RETURNS James, LaMichael Williams, Kyle Ginn Jr., Ted	1 1 1 14 8 No 14 13 11	50 42 11 6 216 70 Yds 417 353 253	63.0 50.0 42.0 11.0 6.0 15.4 8.8 Avg 29.8 27.2 23.0	63 50t 42t 11 6 63 24 Long 62 94 31	1 1 0 0 2 0 TD 0 0
Whitner, Donte Bowman, NaVorro Smith, Aldon 49ERS OPPONENTS KICKOFF RETURNS James, LaMichael Williams, Kyle Ginn Jr., Ted Hunter, Kendall	1 1 1 14 8 No 14 13 11 7	50 42 11 6 216 70 Yds 417 353 253 165	63.0 50.0 42.0 11.0 6.0 15.4 8.8 Avg 29.8 27.2 23.0 23.6	63 50t 42t 11 6 63 24 Long 62 94 31 31	1 1 0 0 2 0 TD 0 0 0
Whitner, Donte Bowman, NaVorro Smith, Aldon 49ERS OPPONENTS KICKOFF RETURNS James, LaMichael Williams, Kyle Ginn Jr., Ted Hunter, Kendall Walker, Delanie	1 1 1 14 8 No 14 13 11 7	50 42 11 6 216 70 Yds 417 353 253 165 28	63.0 50.0 42.0 11.0 6.0 15.4 8.8 Avg 29.8 27.2 23.0 23.6 7.0	63 50t 42t 11 6 63 24 Long 62 94 31 31 18	1 1 0 0 2 0 TD 0 0 0 0
Whitner, Donte Bowman, NaVorro Smith, Aldon 49ERS OPPONENTS KICKOFF RETURNS James, LaMichael Williams, Kyle Ginn Jr., Ted Hunter, Kendall Walker, Delanie 49ERS	1 1 1 14 8 No 14 13 11 7 4	50 42 11 6 216 70 Yds 417 353 253 165 28 1,216	63.0 50.0 42.0 11.0 6.0 15.4 8.8 Avg 29.8 27.2 23.0 23.6 7.0 24.8	63 50t 42t 11 6 63 24 Long 62 94 31 31 18 94	1 1 0 0 2 0 TD 0 0 0 0 0 0
Whitner, Donte Bowman, NaVorro Smith, Aldon 49ERS OPPONENTS KICKOFF RETURNS James, LaMichael Williams, Kyle Ginn Jr., Ted Hunter, Kendall Walker, Delanie 49ERS OPPONENTS	1 1 1 14 8 No 14 13 11 7 4 49 48	50 42 11 6 216 70 Yds 417 353 253 165 28 1,216 1,289	63.0 50.0 42.0 11.0 6.0 15.4 8.8 Avg 29.8 27.2 23.0 23.6 7.0 24.8 26.9	63 50t 42t 11 6 63 24 Long 62 94 31 31 18 94 66	1 1 0 0 2 0 TD 0 0 0 0 0 0
Whitner, Donte Bowman, NaVorro Smith, Aldon 49ERS OPPONENTS KICKOFF RETURNS James, LaMichael Williams, Kyle Ginn Jr., Ted Hunter, Kendall Walker, Delanie 49ERS OPPONENTS PUNT RETURNS	1 1 1 14 8 No 14 13 11 7 4 49 48 Ret	50 42 11 6 216 70 Yds 417 353 253 165 28 1,216 1,289 FC Yds	63.0 50.0 42.0 11.0 6.0 15.4 8.8 Avg 29.8 27.2 23.0 23.6 7.0 24.8 26.9	63 50t 42t 11 6 63 24 Long 62 94 31 31 18 94 66 Long	1 1 0 0 2 0 TD 0 0 0 0 0 0 0 0 0 TD
Whitner, Donte Bowman, NaVorro Smith, Aldon 49ERS OPPONENTS KICKOFF RETURNS James, LaMichael Williams, Kyle Ginn Jr., Ted Hunter, Kendall Walker, Delanie 49ERS OPPONENTS PUNT RETURNS Ginn Jr., Ted	1 1 1 14 8 No 14 13 11 7 4 49 48 Ret 32	50 42 11 6 216 70 Yds 417 353 253 165 28 1,216 1,289 FC Yds 12 326	63.0 50.0 42.0 11.0 6.0 15.4 8.8 Avg 29.8 27.2 23.0 23.6 7.0 24.8 26.9 Avg 10.2	63 50t 42t 11 6 63 24 Long 62 94 31 31 18 94 66 Long 38	1 1 0 0 2 0 TD 0 0 0 0 0 0 0 0 TD
Whitner, Donte Bowman, NaVorro Smith, Aldon 49ERS OPPONENTS KICKOFF RETURNS James, LaMichael Williams, Kyle Ginn Jr., Ted Hunter, Kendall Walker, Delanie 49ERS OPPONENTS PUNT RETURNS Ginn Jr., Ted Williams, Kyle	1 1 1 14 8 No 14 13 11 7 4 49 48 Ret 32 4	50 42 11 6 216 70 Yds 417 353 253 165 28 1,216 1,289 FC Yds 12 326 6 52	63.0 50.0 42.0 11.0 6.0 15.4 8.8 Avg 29.8 27.2 23.0 23.6 7.0 24.8 26.9 Avg 10.2	63 50t 42t 11 6 63 24 Long 62 94 31 31 18 94 66 Long 38 20	1 1 0 0 0 2 0 TD 0 0 0 TD 0 0 0 0 0 0
Whitner, Donte Bowman, NaVorro Smith, Aldon 49ERS OPPONENTS KICKOFF RETURNS James, LaMichael Williams, Kyle Ginn Jr., Ted Hunter, Kendall Walker, Delanie 49ERS OPPONENTS PUNT RETURNS Ginn Jr., Ted	1 1 1 14 8 No 14 13 11 7 4 49 48 Ret 32	50 42 11 6 216 70 Yds 417 353 253 165 28 1,216 1,289 FC Yds 12 326	63.0 50.0 42.0 11.0 6.0 15.4 8.8 Avg 29.8 27.2 23.0 23.6 7.0 24.8 26.9 Avg 10.2	63 50t 42t 11 6 63 24 Long 62 94 31 31 18 94 66 Long 38	1 1 0 0 2 0 TD 0 0 0 0 0 0 0 0 TD
Whitner, Donte Bowman, NaVorro Smith, Aldon 49ERS OPPONENTS KICKOFF RETURNS James, LaMichael Williams, Kyle Ginn Jr., Ted Hunter, Kendall Walker, Delanie 49ERS OPPONENTS PUNT RETURNS Ginn Jr., Ted Williams, Kyle 49ERS OPPONENTS	1 1 1 14 8 No 14 13 11 7 4 49 48 Ret 32 4 36 36	50 42 11 6 216 70 Yds 417 353 253 165 28 1,216 1,289 FC Yds 12 326 6 52 18 378 18 249	63.0 50.0 42.0 11.0 6.0 15.4 8.8 Avg 29.8 27.2 23.0 24.8 26.9 Avg 10.2 13.0 10.5 6.9	63 50t 42t 11 6 63 24 Long 62 94 31 18 94 66 Long 38 20 38 75t	1 1 0 0 0 2 0 TD 0 0 0 0 0 TD 0 0 0 0 1 1
Whitner, Donte Bowman, NaVorro Smith, Aldon 49ERS OPPONENTS KICKOFF RETURNS James, LaMichael Williams, Kyle Ginn Jr., Ted Hunter, Kendall Walker, Delanie 49ERS OPPONENTS PUNT RETURNS Ginn Jr., Ted Williams, Kyle 49ERS OPPONENTS PUNTING No	1 1 1 1 1 1 1 1 1 1 1 1 1 1 1 1 1 1 1	50 42 11 6 216 70 Yds 417 353 253 165 28 1,216 1,289 FC Yds 12 326 6 52 18 378 18 249 Avg Net	63.0 50.0 42.0 11.0 6.0 15.4 8.8 Avg 29.8 27.2 23.0 24.8 26.9 Avg 10.2 13.0 10.5 6.9 TB I-	63 50t 42t 11 6 63 24 Long 62 94 31 31 18 94 66 Long 38 20 38 75t	1 1 0 0 2 0 TD 0 0 0 0 TD 0 0 0 0 0 0 0 0 0 0 0 0
Whitner, Donte Bowman, NaVorro Smith, Aldon 49ERS OPPONENTS KICKOFF RETURNS James, LaMichael Williams, Kyle Ginn Jr., Ted Hunter, Kendall Walker, Delanie 49ERS OPPONENTS PUNT RETURNS Ginn Jr., Ted Williams, Kyle 49ERS OPPONENTS	1 1 1 14 8 No 14 13 11 7 4 49 48 Ret 32 4 36 36	50 42 11 6 216 70 Yds 417 353 253 165 28 1,216 1,289 FC Yds 12 326 6 52 18 378 18 249	63.0 50.0 42.0 11.0 6.0 15.4 8.8 Avg 29.8 27.2 23.0 23.6 7.0 24.8 26.9 Avg 10.2 13.0 10.5 6.9 TB I-	63 50t 42t 11 6 63 24 Long 62 94 31 31 18 94 66 Long 38 20 38 75t	1 1 0 0 0 2 0 TD 0 0 0 0 0 TD 0 0 0 1 B
Whitner, Donte Bowman, NaVorro Smith, Aldon 49ERS OPPONENTS KICKOFF RETURNS James, LaMichael Williams, Kyle Ginn Jr., Ted Hunter, Kendall Walker, Delanie 49ERS OPPONENTS PUNT RETURNS Ginn Jr., Ted Williams, Kyle 49ERS OPPONENTS PUNTING Lee, Andy 67	1 1 1 14 8 No 14 13 11 7 4 49 48 Ret 32 4 36 36 Yds 3,226	50 42 11 6 216 70 Yds 417 353 253 165 28 1,216 1,289 FC Yds 12 326 6 52 18 378 18 249 Avg Net 48.1 43.2	63.0 50.0 42.0 11.0 6.0 15.4 8.8 Avg 29.8 27.2 23.0 23.6 7.0 24.8 26.9 Avg 10.2 13.0 10.5 6.9 TB I-	63 50t 42t 11 6 63 24 Long 62 94 31 31 18 94 66 Long 38 20 38 75t	1 1 0 0 0 2 0 TD 0 0 0 0 0 TD 0 0 0 1 B 0
Whitner, Donte Bowman, NaVorro Smith, Aldon 49ERS OPPONENTS KICKOFF RETURNS James, LaMichael Williams, Kyle Ginn Jr., Ted Hunter, Kendall Walker, Delanie 49ERS OPPONENTS PUNT RETURNS Ginn Jr., Ted Williams, Kyle 49ERS OPPONENTS PUNTING Lee, Andy 67 49ERS 67 OPPONENTS 78	1 1 1 14 8 No 14 13 11 7 4 49 48 Ret 32 4 36 36 36 Yds 3,226 3,226 3,609	50 42 11 6 216 70 Yds 417 353 253 165 28 1,216 1,289 FC Yds 12 326 6 52 18 378 18 249 Avg Net 48.1 43.2 48.1 43.2 45.7 39.1	63.0 50.0 42.0 11.0 6.0 15.4 8.8 Avg 29.8 27.2 23.0 23.6 7.0 24.8 26.9 Avg 10.2 13.0 10.5 6.9 TB I-	63 50t 42t 11 6 63 24 Long 62 94 31 31 18 94 66 Long 38 20 38 75t -20 Lg 36 66 36 66 24 70	1 1 0 0 0 2 0 TD 0 0 0 0 0 TD 0 0 0 1 B 0 0 1
Whitner, Donte Bowman, NaVorro Smith, Aldon 49ERS OPPONENTS KICKOFF RETURNS James, LaMichael Williams, Kyle Ginn Jr., Ted Hunter, Kendall Walker, Delanie 49ERS OPPONENTS PUNT RETURNS Ginn Jr., Ted Williams, Kyle 49ERS OPPONENTS PUNT RETURNS Ginn Jr., Ted Williams, Kyle 49ERS OPPONENTS PUNTING Lee, Andy 67 49ERS 67	1 1 1 14 8 No 14 13 11 7 4 49 48 Ret 32 4 36 36 Yds 3,226 3,226	50 42 11 6 216 70 Yds 417 353 253 165 28 1,216 1,289 FC Yds 12 326 6 52 18 378 18 249 Avg Net 48.1 43.2 48.1 43.2	63.0 50.0 42.0 11.0 6.0 15.4 8.8 Avg 29.8 27.2 23.0 23.6 7.0 24.8 26.9 Avg 10.2 13.0 10.5 6.9 TB I-	63 50t 42t 11 6 63 24 Long 62 94 31 31 18 94 66 Long 38 20 38 75t -20 Long 36 66 66 24 10 10 10 10 10 10 10 10 10 10	1 1 0 0 0 2 0 TD 0 0 0 0 0 TD 0 0 0 0 1 B 0 0 0
Whitner, Donte Bowman, NaVorro Smith, Aldon 49ERS OPPONENTS KICKOFF RETURNS James, LaMichael Williams, Kyle Ginn Jr., Ted Hunter, Kendall Walker, Delanie 49ERS OPPONENTS PUNT RETURNS Ginn Jr., Ted Williams, Kyle 49ERS OPPONENTS PUNTING Lee, Andy 67 49ERS OPPONENTS PUNTING Lee, Andy 67 49ERS OPPONENTS 78 PASSING Att	1 1 1 1 1 1 1 1 1 1 1 1 1 1 1 1 1 1 1	50 42 11 6 216 70 Yds 417 353 253 165 28 1,216 1,289 FC Yds 12 326 6 52 18 378 18 249 Avg Net 48.1 43.2 45.7 39.1 Pct Yds	63.0 50.0 42.0 11.0 6.0 15.4 8.8 Avg 27.2 23.0 23.6 7.0 24.8 26.9 Avg 10.2 13.0 10.5 6.9 TB I- 4 7 LG TI 57 1	63 50t 42t 11 6 63 24 Long 62 94 31 31 18 94 66 Long 38 20 38 75t -20 Lg 36 66 36 66 24 70 D Int 0 3 0	1 1 0 0 0 2 0 TD 0 0 0 0 0 0 0 0 0 0 0 0 0 0 0 0 0
Whitner, Donte Bowman, NaVorro Smith, Aldon 49ERS OPPONENTS KICKOFF RETURNS James, LaMichael Williams, Kyle Ginn Jr., Ted Hunter, Kendall Walker, Delanie 49ERS OPPONENTS PUNT RETURNS Ginn Jr., Ted Williams, Kyle 49ERS OPPONENTS PUNTING Lee, Andy 67 49ERS OPPONENTS 78 PASSING Att Kaepernick, Colin Smith, Alex 218 49ERS 436	1 1 1 1 1 1 1 1 1 1 1 1 1 1 1 1 1 1 1	50 42 11 6 216 70 Yds 417 353 253 165 28 1,216 1,289 FC Yds 12 326 6 52 18 378 18 249 Avg Net 48.1 43.2 45.7 39.1 Pct Yds 62.4 1,814 70.2 1,737 66.3 3,551	63.0 50.0 42.0 11.0 6.0 15.4 8.8 Avg 29.8 27.2 23.0 23.6 7.0 24.8 26.9 Avg 10.2 13.0 10.5 6.9 TB I- 4 7 LG T 57 1 55 1 57 2	63 50t 42t 11 6 63 24 Long 62 94 31 31 18 94 66 Long 38 20 20 38 75t -20 Lg 36 66 24 70 D Int 0 3 5 1 8 1	1 1 0 0 0 0 0 0 0 0 0 0 0 0 0 1 B 0 0 0 1 0 0 0 0
Whitner, Donte Bowman, NaVorro Smith, Aldon 49ERS OPPONENTS KICKOFF RETURNS James, LaMichael Williams, Kyle Ginn Jr., Ted Hunter, Kendall Walker, Delanie 49ERS OPPONENTS PUNT RETURNS Ginn Jr., Ted Williams, Kyle 49ERS OPPONENTS PUNTING Lee, Andy 67 49ERS OPPONENTS PUNTING Lee, Andy 67 49ERS OPPONENTS 78 PASSING Kaepernick, Colin Smith, Alex 218	1 1 1 1 1 1 1 1 1 1 1 1 1 1 1 1 1 1 1	50 42 11 6 216 70 Yds 417 353 253 165 28 1,216 1,289 FC Yds 12 326 6 52 18 378 18 249 Avg Net 48.1 43.2 45.7 39.1 Pct Yds 62.4 1,814 70.2 1,737	63.0 50.0 42.0 11.0 6.0 15.4 8.8 Avg 29.8 27.2 23.0 23.6 7.0 24.8 26.9 Avg 10.2 13.0 10.5 6.9 TB I- 4 7 LG T 57 1 55 1 57 2	63 50t 42t 11 6 63 24 Long 62 94 31 31 18 94 66 Long 38 20 20 38 75t -20 Lg 36 66 24 70 D Int 0 3 5 1 8 1	1 1 0 0 0 0 2 0 TD 0 0 0 0 0 0 0 1 B 0 0 0 1 1 B 98.3 04.1



				•
			2013 (12-4/14-5)	
			Jim Harbaugh, Coach	
	W	34	Green Bay (69,732), S-8	28
	L	3	at Seattle (68,338), SUN /S-15	29
	L	7	Indianapolis (69,732), S-22	27
	W	35	at St. Louis (56,640), THU/S-26	11
	W	34	Houston (69,732), SUN /0-6	3
	W	32	Arizona (69,732), 0-13	20
	W	31	at Tennessee (69,143), 0-20	17
	W	42	at Jacksonville in London (83,559), 0-27	10
	_	_	BYE, N-3	_
	L	9	Carolina (69,732), N-10	10
	L	20	at New Orleans (73,025), N-17	23
	W	27	at Washington (79,773), MON/N-25	6
	W	23	St. Louis (69,732), D-1	13
	W	19	Seattle (69,732), D-8	17
	W	33	at Tampa Bay (64,142), D-15	14
	W	34	Atlanta (69,732), MON /D-23	24
	W	23	at Arizona (63,570), D-29	20
		406		272
			NFC WILDCARD - JAN. 5	
			(at Green Bay – Lambeau Field)	
	W	23	at Green Bay (77,525)	20
			NFC DIVISIONAL ROUND - JAN. 12	
	W	23	(at Carolina – Bank of America Stadium)	10
	VV		at Carolina (73,784) NFC CHAMPIONSHIP GAME - JAN. 19	10
			(at Seattle – CenturyLink Field)	
	L	17	at Seattle (68,454)	23
L				

TEAL OTATIOTICS	40	_			
TEAM STATISTICS	49ers	Opp			
TOTAL FIRST DOWNS	286	284			
Rushing	115	77			
Passing	148	181			
Penalty	23	26			
TOTAL YARDS GAINED	5,180	5,071			
By Rushing	2,201	1,535			
By Passing	2,979	3,536			
TOTAL PLAYS FROM SCRIMMAGE	961	1,020			
Rushes	505	397			
Average Gain Per Rush	4.4	3.9			
NET YARDS PÄSSING	2,979	3,536			
Passes Attempted	417	585			
Passes Completed	244	345			
Percent Completed	58.5	59.0			
Had Intercepted	8	18			
Times Sacked	39	38			
	231	283			
Lost Attempting to Pass					
PUNTS	79	87			
Total Yardage of Punts	3,804	3,884			
Average Length	48.2	44.6			
KICKOFF RETURNS	32	. 54			
Total Yards Returned	726	1,104			
Average Length of Return	22.7	20.4			
PENALTIES	103 96				
Yards Penalized	845 878				
FUMBLES	20 2				
Own Fumbles Recovered	10	9			
Opponents' Fumbles Recovered	12	10			
FIELD GOALS	32	20			
Field Goals Attempted	36	25			
TOTAL POINTS SCORED .	406	272			
Touchdowns Scored	44	30			
Touchdowns Rushing	18	11			
Touchdowns Passing	21	19			
Touchdown Returns	5	0			
Extra Points	44	28			
Field Goals	32	20			
Safeties	1	1			
AVG. TIME OF POSSESSION	30:35	29:26			
	(O Pu PAT FG	S Pts			
Dawson, Phil 0 0 0 0 0	0 0 44/44 32/36				
Davis, Vernon 13 0 13 0 0	0 0 0/0 0/0	0 78			
	0 0 0/0 0/0	0 78			
,					
Boldin, Anguan 7 0 7 0 0	0 0 0/0 0/0	0 42 0 24			
Kaepernick, Colin 4 4 0 0 0	0 0 0/0 0/0				
Hunter, Kendall 4 3 0 0 1	0 0 0/0 0/0	0 24			
Dixon, Anthony 2 2 0 0 0	0 0 0/0 0/0	0 12			
Bowman, NaVorro 1 0 0 1 0	0 0 0/0 0/0	0 6			
Osgood, Kassim 1 0 0 0 1	0 0 0/0 0/0	0 6			
Skuta, Dan 1 0 0 0 1	0 0 0/0 0/0	0 6			
Rookie Names in Italics					

(continued) SCORING Crabtree, Michael Brock, Tramaine Lemonier, Corey 49ERS OPPONENTS 2-pt conversions:	1 1 0 44 30	Ru Pa 0 1 0 0 0 0 18 21 11 19 : 0-0, (0 0 1 0 0 0 2 3	0 0 0 0 0 0 0	0 0/0 0 0/0 0 0/0 0 44/ 0 0 28/ 0	0 0/0 0 0/0	
RUSHING Gore, Frank Kaepernick, Colin Hunter, Kendall James, LaMichael Dixon, Anthony Patton, Quinton Williams, Kyle Miller, Bruce Boldin, Anquan Moore, Marlon McCoy, Colt 49ERS OPPONENTS		No 276 92 78 12 28 1 2 7 2 1 6 505 397	5 2 2 1 1	8 4 8 9 6 6 3 3 1 9 6 1	Avg 4.1 5.7 4.6 4.9 2.0 26.0 11.5 1.9 5.5 9.0 -1.0 4.4 3.9	Long 51 28 45 21 9 26 13 4 11 9 -1 51	TD 9 4 3 0 2 0 0 0 0 0 0 18 11
RECEIVING Boldin, Anquan Davis, Vernon Miller, Bruce Crabtree, Michael Gore, Frank Williams, Kyle Manningham, Mario McDonald, Vance Patton, Quinton Dixon, Anthony Baldwin, Jonathan Celek, Garrett James, LaMichael Hunter, Kendall Osgood, Kassim Staley, Joe Moore, Marlon 49ERS OPPONENTS)	No 85 52 25 19 16 12 9 8 3 3 2 2 2 2 1 1 1 1 2 4 4 3 4 4 4 4 4 4 4 4 4 4 4 4 4 4 4 4	Yd 1,17 85 24 28 14 11 3 3 3 1 1 1 1 1 3 3 3 3 3 3 3 3 3	9 0 3 4 1 3 5 9 4 0 8 8 6 6 3 7 4 6 0	Avg 13.9 16.3 9.7 14.9 8.8 9.4 14.9 11.3 10.0 6.5 17.0 6.0 13.2 11.1	Long 63 64t 43 60 29 16 14 25 29 19 15 30 12 9 17 14 6 64t 75t	TD 7 13 0 1 0 0 0 0 0 0 0 0 0 0 0 0 0 0 0 0
INTERCEPTIONS Brock, Tramaine Reid, Eric Bowman, NaVorro Rogers, Carlos Whitner, Donte Brooks, Ahmad Jerod-Eddie, Tony Wright, Eric 49ERS OPPONENTS		No 5 4 2 2 2 1 1 1 1 18 8	2	2 4 3 4 7 2 6 0 8	Avg 16.4 13.5 46.5 7.0 3.5 22.0 6.0 0.0 15.4 14.6	Long 41 53 89t 11 7 22 6 0 89t 43	TD 1 0 1 0 0 0 0 0 2 0
KICKOFF RETURNS James, LaMichael Williams, Kyle Dixon, Anthony Hunter, Kendall Cox, Perrish Patton, Quinton 49ERS Opponents		No 12 7 5 4 3 1 32 54	Yd 32 13 10 8 8 72 1,10	1 4 1 1 2 7 6	Avg 26.8 19.1 20.2 20.3 27.3 7.0 22.7 20.4	Long 41 35 47 30 30 7 47 82	TD 0 0 0 0 0 0 0
PUNT RETURNS James, LaMichael Williams, Kyle 49ERS OPPONENTS		23 12 35 38	12 2 20 32 3	ds 51 61 12 30	Avg 10.9 5.1 8.9 8.7	40 22 40 38	TD 0 0 0 0
Lee, Andy 49ERS	No 79 79 85	Yds 3,804 3,804 3,884	Avg 48.2 48.2 44.6	Net 41.7 41.7 40.1	7 9 7 9	27 6 27 6	g B 2 0 2 0 5 2
Kaepernick, Colin 4 McCoy, Colt 49ERS 4		Comp 243 1 1 244 345	00.0 58.5 3	Yds 3,197 13 3,210 3,819	LG 64t 13 64t 75t	TD Int 21 8 0 0 21 8 19 18	91.6 118.8 91.7 76.4



		2014 (8-8)	
		Jim Harbaugh, Coach	
W	28	at Dallas (91,174), S-7	17
L	20	Chicago (70,799), SUN/S-14	28
L	14	at Arizona (61,572), S-21	23
W	26	Philadelphia (70,799), S-28	21
W	22	Kansas City (70,799), 0-5	17
W	31	at St. Louis (56,851), MON/0-13	17
L	17	at Denver (77,047), SUN /0-19	42
_	_	BYE, 0-26	-
L	10	St. Louis (70,799) N-2	13
W	27	at New Orleans (73,129), N-9	(OT) 24
W	16	at New York Giants (80,352), N-16	10
W	17	Washington (70,799), N-23	13
L	3	Seattle (70,799), THU /N-27	19
L	13	at Oakland (55,300), D-7	24
L	7	at Seattle (68,526), D-14	17
L	35	San Diego (70,799), SAT /D-20	(OT) 38
W	20	Arizona (70,799), D–28	17
	306		340

TEAM STATISTICS	49ers	Орр
TOTAL FIRST DOWNS	303	308
Rushing	104	83
Passing	165	188
Penalty	34	37
TOTAL YARDS GAINED	5,239	5,143
By Rushing	2,176	1,612
By Passing	3,063	3,531
TOTAL PLAYS FROM SCRIMMAGE	1,009	989
Rushes	470	402
Average Gain Per Rush	4.6	4.0
NET YARDS PÄSSING	3,063	3,531
Passes Attempted	487	551
Passes Completed	292	324
Percent Completed	60.0	58.8
Had Intercepted	10	23
Times Sacked	52	36
Lost Attempting to Pass	344	200
PUNTS	73	74
Total Yardage of Punts	3,369	3,362
Average Length	46.2	45.4
KICKOFF RETURNS	45	40
Total Yards Returned	1,104	907
Average Length of Return	24.5	22.7
PENALTIES	116	122
Yards Penalized	937	909
FUMBLES	18	18
Own Fumbles Recovered	6	12
Opponents' Fumbles Recovered	12	6
FIELD GOÀLS	25	20
Field Goals Attempted	31	20
TOTAL POINTS SCORED	306	340
Touchdowns Scored	33	40
Touchdowns Rushing	10	7
Touchdowns Passing	20	29
Touchdown Returns	3	4
Extra Points	33	40
Field Goals	25	20
Safeties	0	0
AVG. TIME OF POSSESSION	31:16	28:44

SCORING	TDs	Ru	Pa	Int	Fu	K0	Pu	PAT	FG	S	Pts
Dawson, Phil	0	0	0	0	0	0	0	33/33	25/31	0	108
Boldin, Ánguan	5	0	5	0	0	0	0	0/0	0/0	0	30
Gore, Frank	5	4	1	0	0	0	0	0/0	0/0	0	30
Crabtree, Michael	4	0	4	0	0	0	0	0/0	0/0	0	24
Hyde, Carlos	4	4	0	0	0	0	0	0/0	0/0	0	24
Ellington, Bruce	3	1	2	0	0	0	0	0/0	0/0	0	18
Johnson, Stevie	3	0	3	0	0	0	0	0/0	0/0	0	18
Davis, Vernon	2	0	2	0	0	0	0	0/0	0/0	0	12
Miller, Bruce	2	0	2	0	0	0	0	0/0	0/0	0	12
Kaepernick, Colin	1	1	0	0	0	0	0	0/0	0/0	0	6
Culliver, Chris	1	0	0	0	1	0	0	0/0	0/0	0	6
Bethea, Antoine	1	0	0	1	0	0	0	0/0	0/0	0	6
Johnson, Dontae	1	0	0	1	0	0	0	0/0	0/0	0	6
Lloyd, Brandon	1	0	1	0	0	0	0	0/0	0/0	0	6
49ERS	33	10	20	2	1	0	0	33/33	25/31	0	306
OPPONENTS	40	7	29	1	2*	0	1	40/40	20/20	0	340
*returned blocked r	unt l	2_n	t co	nvers	inns	· Te	am·	n_n n	nnoner	ıtç.	0-0

returned blocked pu	nt 2–pt	. conversions:	Team: 0-0,	Opponents: 0-0
Rookie Names in Italics				

RUSHING Gore, Frank Kaepernick, Colin Hyde, Carlos Ellington, Bruce Patton, Quinton Smith, Alfonso Miller, Bruce Gabbert, Blaine Davis, Vernon Boldin, Anquan Crabtree, Michael Dahl, Craig Carrier, Derek James, LaMichael 49ERS OPPONENTS	No 255 104 83 6 1 7 6 1 1 1 1 1 2 470 402	Yds 1,106 639 333 28 20 19 9 5 4 4 4 2 0 2,176 1,612	Avg 4.3 6.1 4.0 4.7 20.0 2.7 1.5 5.0 4.0 4.0 4.0 3.0 2.0 0.0 4.6 4.0	Long 52t 90t 28 15 20 12 4 5 4 4 4 9 1 90t 37t	TD 4 1 4 1 0 0 0 0 0 0 0 0 0 0 0 0 0 0 0 0
RECEIVING Boldin, Anquan Crabtree, Michael Johnson, Stevie Davis, Vernon Miller, Bruce Lloyd, Brandon Hyde, Carlos Gore, Frank Carrier, Derek Ellington, Bruce Patton, Quinton Smith, Alfonso Celek, Garrett McDonald, Vance Cleveland, Asante Osgood, Kassim 49ERS OPPONENTS	No 83 68 35 26 18 14 12 11 9 6 3 3 3 2 2 0 0 0 292 324	Yds 1,062 698 435 245 189 294 68 111 105 62 44 11 53 30 0 0 3,407 3,731	Avg 12.8 10.3 12.4 9.4 10.5 21.0 5.7 10.1 11.7 10.3 14.7 26.5 15.0 0 0 11.7 11.5	Long 76t 51 32 29t 22 80t 16 55t 23 20t 35 5 31 21 0 0 80t 63	TD 5 4 3 2 2 1 0 1 0 2 0 0 0 0 0 0 0 29
INTERCEPTIONS Cox, Perrish Bethea, Antoine Culliver. Chris Reid, Eric Borland, Chris Wilhoite, Michael Johnson, Dontae Dahl, Craig Willis, Patrick 49ERS OPPONENTS	No 5 4 4 3 2 2 1 1 1 23 10	Yds 12 71 61 138 12 1 20 0 315	Avg 2.4 17.8 15.3 46.0 0.5 20.0 0.0 13.7 11.1	Long 10 49t 29 73 12 1 20t 0 0 73 53t	TD 0 1 0 0 0 1 0 0 2 1
KICKOFF RETURNS Ellington, Bruce Hyde, Carlos Holliday, Trindon Cox, Perrish Patton, Quinton Miller, Bruce Jerod-Eddie, Tony Lynch, Aaron Thomas, Chase 49ERS OPPONENTS	No 24 11 3 2 1 1 1 1 45 40	Yds 614 268 83 60 24 19 18 10 8 1,104	Avg 25.6 24.4 27.7 30.0 24.0 19.0 18.0 10.0 8.0 24.5 22.7	Long 38 30 32 57 24 19 18 10 8 57 38	TD 0 0 0 0 0 0 0 0 0 0 0 0 0 0 0 0 0 0 0
PUNT RETURNS Ellington, Bruce Cox, Perrish Osgood, Kassim Cook, Chris 49ERS OPPONENTS	23 10 1 1 35 36	FC Yds 12 188 1 35 0 2 0 2 13 227 22 336	8.2 3.5 2.0 2.0 6.5 9.3	23 9 2 2 2 23 82t	TD 0 0 0 0 0 0
PUNTING No Lee, Andy 72 49ERS 73 OPPONENTS 74	Yds 3,369 3,369 3,362	Avg Net 46.8 39.6 46.2 39.6 45.4 40.2	7 7	I-20 Lg 28 71 28 71 21 61	B 1 1 1
PASSING Att Kaepernick, Colin 478 Gabbert, Blaine 7 Boldin, Anquan 1 Lee, Andy 1 49ERS 487 OPPONENTS 551	Comp 289 3 0 0 292 324	Pct Yds 60.5 3,369 42.9 38 0.0 0 0.0 0 60.0 3,407 58.8 3,731	LG 80t 20t 0 0 80t 63	TD Int 19 10 1 0 0 0 0 0 20 10 29 23	QB 86.4 100.0 39.6 39.6 86.3 79.5



		2015 (5-11)	
		• • •	
		Jim Tomsula, Coach	
W	20	Minnesota (70,799), MON /S-14	3
L	18	at Pittsburgh (66,472), S-20	43
L	7	at Arizona (63,663), S-27	47
L	3	Green Bay (70,799), 0-4	17
L	27	at New York Giants (78,515), SUN/0-11	30
W	25	Baltimore (70,799), 0-18	20
L	3	Seattle (70,799), THU /0-22	20
L	6	at St. Louis (51,207), N-1	27
W	17	Atlanta (70,799), N-8	16
_	_	BYE, N-15	_
L	13	at Seattle (68,993), N-22	29
L	13	Arizona (70,799), N-29	19
W	26	at Chicago (62,088), D-6	(OT) 20
L	10	at Cleveland (63,916), D-13	24
L	14	Cincinnati (70,799), D-20	24
L	17	at Detroit (61,313), D-27	32
W	19	St. Louis (70,799), J-3	(OT) 16
	238		387

TEAM STATISTICS	40000	0
TEAM STATISTICS TOTAL FIRST DOWNS	49ers 261	Opp 356
Rushing	83	128
Passing	154	199
Penalty	24	29
TOTAL YARDS GAINED	4,860	6,199
By Rushing	1,544	2,020
By Passing	3,316	4,179
TOTAL PLAYS FROM SCRIMMAGE	969	1,081
Rushes	390	504
Average Gain Per Rush	4.0	4.0
NET YARDS PASSING	3,316	4,179
Passes Attempted	526	549
Passes Completed	322	375
Percent Completed	61.2	68.3
Had Intercepted	12	9
Times Sacked	53	28
Lost Attempting to Pass	330	196
PUNTS	92	74
Total Yardage of Punts	4,017	3,363
Average Length	43.7	45.4
KICKOFF RETURNS	42	23
Total Yards Returned	993	591
Average Length of Return	23.6	25.7
PENALTIES	113	112
Yards Penalized	823	920
FUMBLES	21	10
Own Fumbles Recovered	16	7
Opponents' Fumbles Recovered	3	5
FIELD GOALS	24	28
Field Goals Attempted	27	37
TOTAL POINTS SCORED	238	387
Touchdowns Scored	24	43
Touchdowns Rushing	7	20
Touchdowns Passing	16	21
Touchdown Returns	1	2
Extra Points Field Goals	20 24	35
Safeties	24 0	28 2
AVG. TIME OF POSSESSION	26:20	33:40
AVG. HIVIL OF TOUSLOSION	20.20	55.40

SCORING	TDs	Ru	Pa	Int	Fu	KO	Pu	PAT	FG	S	Pts
Dawson, Phil	0	0	0	0	0	0	0	20/21	24/27	0	92
Smith, Torrey	4	0	4	0	0	0	0	0/0	0/0	0	26
Boldin, Anquan	4	0	4	0	0	0	0	0/0	0/0	0	24
Celek, Garrett	3	0	3	0	0	0	0	0/0	0/0	0	18
McDonald, Vance	3	0	3	0	0	0	0	0/0	0/0	0	18
Hyde, Carlos	3	3	0	0	0	0	0	0/0	0/0	0	18
Ward, Jimmie	1	0	0	1	0	0	0	0/0	0/0	0	6
Patton, Quinton	1	0	1	0	0	0	0	0/0	0/0	0	6
Miller, Bruce	1	1	0	0	0	0	0	0/0	0/0	0	6
Draughn, Shaun	1	1	0	0	0	0	0	0/0	0/0	0	6
Simpson, Jerome	1	0	1	0	0	0	0	0/0	0/0	0	6
Gabbert, Blaine	1	1	0	0	0	0	0	0/0	0/0	0	6
Kaepernick, Colin	1	1	0	0	0	0	0	0/0	0/0	0	6
49ERS	24	7	16	1	0	0	0	20/21	24/27	0	238
OPPONENTS	43	20	21	2	0	0	0	35/39	28/37	2	387
2-nt conversions:	Team	r 1.	_2	∩nno	nent	c. 3	_4				

2-pt. conversions: Team: 1-2, Opponents: 3-4

RUSHING	No	Yds	Avg	Long	TD 3
Hyde, Carlos	115	470	4.1	22	
Draughn, Shaun	76	263	3.5	30	1
Kaepernick, Colin	45	256	5.7	15	1
Gabbert, Blaine	32	185	5.8	44t	1
Harris, DuJuan	27	140	5.2	47	0
Davis, Mike Hayne, Jarryd	35 17	58 52	1.7	13 11	0
Gaskins, Kendall	16 8	38 28	2.4 3.5	14 9	0
Bush, Reggie Cadet, Travaris	7	16	2.3	4	0
Miller, Bruce	6	14	2.3	4	1
Thomas, Pierre	4	12	3.0	4	0
Ellington, Bruce	1	7	7.0	7	0
Patton, Quinton	1	5	5.0	5	0
49ERS	390	1,544	4.0	47	7
OPPONENTS	504	2,020	4.0	71t	20
RECEIVING	No	Yds	Avg	Long	TD
Boldin, Anquan	69	789	11.4	51	4
Smith, Torrey	33	663	20.1	76t	4
Patton, Quinton	30	394	13.1	41	1
McDonald, Vance	30	326	10.9	36	3
Draughn, Shaun	25	175	7.0	26	0
Celek, Garrett	19	186	9.8	33	3
Davis, Vernon	18	194	10.8	43	0
<i>Bell, Blake</i>	15	186	12.4	48	0
Ellington, Bruce	13	153	11.8	44	
Hyde, Carlos	11	53	4.8	11	0
Miller, Bruce	10	135	13.5	52	0
Harris, DuJuan	9	97	10.8	31	0
Gaskins, Kendall	8	69	8.6	16	0
Cadet, Travaris	7	66	9.4	16	
Davis, Mike	7 6	38 27	5.4 4.5	11 7	0
Hayne, Jarryd Simpson, Jerome	5	54	10.8	16	1
Bush, Reggie	4	19	4.8	8	0
White, DeAndrew	2	18	9.0	10	0
Leonhardt, Brian	1	4	4.0	4	0
49ERS	322	3,646	11.3	76t	16
OPPONENTS	375	4,375	11.7	66t	21
INTERCEPTIONS	No	Yds	Avg 15.0	Long	TD
Acker, Kenneth	3	45		45	0
Brock, Tramaine	3	26	8.7	26	0
Ward, Jimmie	1	29	29.0	29t	1
<i>Tartt, Jaquiski</i>	1	25	25.0	25	0
Wilhoite, Michael	1	0	0.0	0	0
49ERS	9	125	13.9	45	1
OPPONENTS	12	174	14.5	42	2
KICKOFF RETURNS	No	Yds	Avg 25.6	Long	TD
Ellington, Bruce	26	665		40	0
Patton, Quinton	7	157	22.4	35	0
White, DeAndrew	6	142	23.7	30	
Thomas, Pierre	1	15	15.0	15	0
Jerod–Eddie, Tony	1	11	11.0	11	0
Miller, Bruce	1	3	3.0	3	
49ERS	42	993	23.6	40	0
Opponents	23	591	25.7	74	0
PUNT RETURNS	Ret	FC Yds	Avg	Long	TD
Ellington, Bruce	19	17 137	7.2	36	0
Hayne, Jarryd	8	5 76	9.5	37	
Bush, Reggie White. DeAndrew	2	1 9 0 4	4.5	9	0
49ERS	30	23 226	7.5	37	0
OPPONENTS	44	22 283	6.4	41	0
PUNTING No Pinion, Bradley 91	Yds 3969	Avg Net 43.6 39.4	5	I –20 Lg 31 62	0
Dawson, Phil 1 49ERS 92	48 4,017	48.0 47.0 43.7 39. 5		0 48 31 62	
OPPONENTS 74	3,363	45.4 40.5		31 68	
PASSING Att Gabbert, Blaine 282	Comp 178	Pct Yds 63.1 2,031	LG 71t	TD Int 10 7	QB 86.2
Kaepernick, Colin 244	144	59.0 1,615	76t	6 5	78.5
49ERS 526	322	61.2 3,646	76t	16 12	82.6
OPPONENTS 526	375	68.3 4,375	76t 66t	21 9	98.1



		2016 (2-14)	
		Chip Kelly, Coach	
W	28	Los Angeles Rams (70,178), MON/S-12	0
L	27	at Carolina (74,143), S-18	46
L	18	at Seattle (69,010), S-25	37
L	17	Dallas (70,178), 0-2	24
L	21	Arizona (70,178), THU /0-6	33
L	16	at Buffalo (70,003), 0-16	45
L	17	Tampa Bay (70,178), 0-23	34
_	_	BYE, 0-30	_
L	23	New Orleans (70,178) N-6	41
L	20	at Arizona (65,127), N-13	23
L	17	New England (70,178), N-20	30
L	24	at Miami (65,856), N-27	31
L	6	at Chicago (59,782), D-4	26
L	17	New York Jets (70,178), D-11 (C	T) 23
L	13	at Atlanta (70,164), D-18	41
W	22	at Los Angeles Rams (83,656), SAT/D-24	21
L	23	Seattle (70,178), J-1	25
	309		480

TEAM STATISTICS	49ers	Орр
TOTAL FIRST DOWNS	287	358
Rushing	116	140
Passing	152	187
Penalty	19	31
TOTAL YARDS GAINED	4,930	6,502
By Rushing	2,019	2,654
By Passing	2,911	4,848
TOTAL PLAYS FROM SCRIMMAGE	996	1,102
Rushes	458	548
Average Gain Per Rush	4.4	4.8
NET YARDS PASSING	2,911	4,848
Passes Attempted	491	521
Passes Completed	287	322
Percent Completed	58.5	61.8
Had Intercepted	10	10
Times Sacked	47	33
Lost Attempting to Pass	255	165
PUNTS	100	78
Total Yardage of Punts	4,402	3,429
Average Length	44.0	44.0
KICKOFF RETURNS	38	44
Total Yards Returned	749	869
Average Length of Return	19.7	19.8
PENALTIES	99	93
Yards Penalized	831	795
FUMBLES	29	25
Own Fumbles Recovered	19	10
Opponents' Fumbles Recovered	10	15
FIELD GOALS	18	29
Field Goals Attempted	21	32
TOTAL POINTS SCORED	309	480
Touchdowns Scored	36	56
Touchdowns Rushing	15	25
Touchdowns Passing	21	30
Touchdown Returns	0	1
Extra Points	33	51
Field Goals	18	29
Safeties	1	2
AVG. TIME OF POSSESSION	26:45	33:15

SCORING	TDs	Ru	Pa	Int	Fu	KO	Pu	PAT	FG	s	Pts
Dawson, Phil	0	0	0	0	0	0	0	33/34	18/21	0	87
Hyde, Carlos	9	6	3	0	0	0	0	0/0	0/0	0	56
Draughn, Shaun	6	4	2	0	0	0	0	0/0	0/0	0	36
McDonald, Vance	4	0	4	0	0	0	0	0/0	0/0	0	24
Celek, Garrett	3	0	3	0	0	0	0	0/0	0/0	0	18
Kerley, Jeremy	3	0	3	0	0	0	0	0/0	0/0	0	18
Smith, Torrey	3	0	3	0	0	0	0	0/0	0/0	0	18
Kaepernick, Colin	2	2	0	0	0	0	0	0/0	0/0	0	14
Gabbert, Blaine	2	2	0	0	0	0	0	0/0	0/0	0	12
Streater, Rod	2	0	2	0	0	0	0	0/0	0/0	0	12
Davis, Mike	1	1	0	0	0	0	0	0/0	0/0	0	6
Harris, DuJuan	1	0	1	0	0	0	0	0/0	0/0	0	6
49ERS	36	15	21	0	0	0	0	33/34	18/21	1	309
OPPONENTS	56	25	30	0	1	0	1	51/54	29/32	2	480
2 nt conversions:	Toom	. 0	2	Onno	nont	o. 1	4				

2-pt. conversions: Team: 2–2, Opponents: 1–1

RUSHING Hyde, Carlos Kaepernick, Colin Draughn, Shaun Gabbert, Blaine Harris, DuJuan Davis, Mike Mostert, Raheem 49ERS OPPONENTS	No 217 69 74 40 38 19 1 458 548	Yds 988 468 196 173 138 50 6 2,019 2,654	Avg 4.6 6.8 2.6 4.3 3.6 2.6 6.0 4.4 4.8	Long 47 30 18 24 19 8 6 47 75t	TD 6 2 4 2 0 1 0 15 25
RECEIVING Kerley, Jeremy Patton, Quinton Celek, Garrett Draughn, Shaun Hyde, Carlos McDonald, Vance Smith, Torrey Streater, Rod Harper, Chris Harris, DuJuan Burbridge, Aaron Bell, Blake Davis, Mike Hamm, Je'Ron Smelter, DeAndre Gabbert, Blaine 49ERS OPPONENTS	No 64 37 29 27 24 20 18 13 8 7 4 3 2 1 1 1 287 322	Yds 667 408 350 263 163 391 267 191 133 115 88 85 25 13 23 -16 3,166 4,013	Avg 10.4 11.0 12.1 9.1 6.0 16.3 13.4 10.6 10.2 14.4 12.6 21.3 8.3 6.5 23.0 -16.0 11.0	Long 33t 45 31 29 19t 75t 53t 25 19 47t 24 45 10 7 23 –16 75t 78t	TD 3 0 3 2 3 4 3 2 0 1 0 0 0 0 21 30
INTERCEPTIONS Hodges, Gerald Brock, Tramaine Reid, Eric Ward, Jimmie Armstrong, Ray—Ray Bellore, Nick Bethea, Antoine Bowman, NaVorro Robinson, Rashard 49ERS OPPONENTS	No 2 1 1 1 1 1 1 1 1 1 1 1 1 1 1 1 1 1 1	Yds 27 39 13 8 5 4 0 0 96 134	Avg 13.5 39.0 13.0 8.0 5.0 4.0 0.0 0.0 9.6 13.4	Long 21 39 13 8 5 4 0 0 39 29	TD 0 0 0 0 0 0 0 0 0 0 0 0 0 0 0 0 0 0 0
KICKOFF RETURNS Shepherd, JaCorey Davis, Chris Martin, Keshawn Mostert, Raheem Kerley, Jeremy Davis, Mike Harris, DuJuan Smith, Torrey Patton, Quinton 49ERS OPPONENTS	No 21 6 2 2 2 2 1 1 1 38 44	Yds 456 129 37 35 32 18 18 13 11 749 869	Avg 21.7 21.5 18.5 17.5 16.0 9.0 18.0 13.0 11.0 19.7	Long 41 26 20 26 20 12 18 13 11 41 78	TD 0 0 0 0 0 0 0 0 0 0 0 0 0 0 0 0 0 0 0
PUNT RETURNS Kerley, Jeremy Johnson, Dontae Burbridge, Aaron Mostert, Raheem 49ERS OPPONENTS	21 1 1 0 23 40	FC Yds 36 158 0 25 0 0 0 33 36 216 41 345	7.5 25.0 0.0 0 9.4 8.6	26 25 0 33 33 62	TD 0 0 0 0 0 0
PUNTING No Pinion, Bradley 100 49ERS 100 OPPONENTS 78	Yds 4,402 4,402 3,429	44.0 39 44.0 39		1-20 Lg 28 65 28 65 34 64	0 0
PASSING Att Kaepernick, Colin 331 Gabbert, Blaine 160 49ERS 491 OPPONENTS 521	Comp 196 91 287 322	Pct Yds 59.2 2,241 56.9 925 58.5 3,166 61.8 4,013	65t 75t 75t	TD Int 16 4 5 6 21 10 30 10	QB 90.7 68.4 83.4 96.9





		2017 (6-10)	
		Kyle Shanahan, Coach	
L	3	Carolina (70,178), S-10	23
L	9	at Seattle (68,729), S-17	12
L	39	Los Angeles Rams (70,178), THU/S-21	41
L	15	at Arizona (64,121), 0-1	(OT) 18
L	23	at Indianapolis (65,612), 0-8	(OT) 26
L	24	at Washington (75,568), 0-15	26
L	10	Dallas (70,133), 0-22	40
L	10	at Philadelphia (69,596), 0–29	33
L	10	Arizona (70,133), N-5	20
W	31	New York Giants (70,133), N-12	21
_	_	BYE, N-19	_
L	13	Seattle (70,134), N-26	24
W	15	at Chicago (61,302), D-3	14
W	26	at Houston (71,802), D-10	16
W	25	Tennessee (70,133), D-17	23
W	44	Jacksonville (70,133), D-24	33
W	34	at Los Angeles Rams (66,125), D-31	13
	331		383

T-111 0717107100	40	
TEAM STATISTICS	49ers	Opp
TOTAL FIRST DOWNS	321	343
Rushing	88	108
Passing	206	198
Penalty	27	37
TOTAL YARDS GAINED	5,587	5,625
By Rushing	1,662	1,861
By Passing	3,925	3,764
TOTAL PLAYS FROM SCRIMMAGE	1,058	1,065
Rushes	408	491
Average Gain Per Rush	4.1	3.8
NET YARDS PASSING	3,925	3,764
Passes Attempted	607	544
Passes Completed	362	344
Percent Completed	59.6	63.2
Had Intercepted	15	10
Times Sacked	43	30
Lost Attempting to Pass	310	179
PUNTS	75	74
Total Yardage of Punts	3,255	3,462
Average Length	43.4	46.8
KICKOFF RETURNS	_31	15
Total Yards Returned	570	302
Average Length of Return	18.4	20.1
PENALTIES	123	97
Yards Penalized	988	791
FUMBLES	14	25
Own Fumbles Recovered	6	15
Opponents' Fumbles Recovered	10	8
FIELD GOALS	39	31
Field Goals Attempted	41	35
TOTAL POINTS SCORED	331	383
Touchdowns Scored	31	42
Touchdowns Rushing	15	13
Touchdowns Passing	15	27
Touchdown Returns	1	2
Extra Points	28	30
Field Goals	39	31
Safeties	0	0
AVG. TIME OF POSSESSION	28:44	31:16

SCORING	TDs	Ru	Pa	Int	Fu	K0	Pu	PAT	FG	S	Pts
Gould, Robbie	0	0	0	0	0	0	0	28/30	39/41	0	145
Hyde, Carlos	8	8	0	0	0	0	0	0/0	0/0	0	48
Celek, Garrett	4	0	4	0	0	0	0	0/0	0/0	0	24
Breida, Matt	3	2	1	0	0	0	0	0/0	0/0	0	18
Beathard, C.J.	3	3	0	0	0	0	0	0/0	0/0	0	18
Goodwin, Marquise	2	0	2	0	0	0	0	0/0	0/0	0	12
Kittle, George	2	0	2	0	0	0	0	0/0	0/0	0	12
Taylor, Trent	2	0	2	0	0	0	0	0/0	0/0	0	12
Robinson, Aldrick	2	0	2	0	0	0	0	0/0	0/0	0	12
Johnson, Dontae	1	0	0	1	0	0	0	0/0	0/0	0	6
Garoppolo, Jimmy	1	1	0	0	0	0	0	0/0	0/0	0	6
Juszczyk, Kyle	1	0	1	0	0	0	0	0/0	0/0	0	6
Hoyer, Brian	1	1	0	0	0	0	0	0/0	0/0	0	6
Murphy, Louis	1	0	1	0	0	0	0	0/0	0/0	0	6
49ERS	31	15	15	1	0	0	0	28/30	39/41	0	331
OPPONENTS	42	13	27	1	0	0	1	30/37	31/35	0	383
2 nt conversions:	Toom	. 0	1 1	Onno	nont	c. 2	1				

2-pt. conversions: Team: 0-1, Opponents: 3-4

RUSHING Hyde, Carlos Breida, Matt Beathard, C.J. Goodwin, Marquise Juszczyk, Kyle Mostert, Raheem Garoppolo, Jimmy Hoyer, Brian 49ERS OPPONENTS	No 240 105 26 4 7 6 15 5 408 491	Yds 938 465 136 44 31 30 11 7 1,662 1,861	Avg 3.9 4.4 5.2 11.0 4.4 5.0 0.7 1.4 4.1 3.8	Long 61 33t 16 18 12 16 8 9t 61 45	TD 8 2 3 0 0 0 1 1 15 13
RECEIVING Hyde, Carlos Goodwin, Marquise Kittle, George Taylor, Trent Garçon, Pierre Juszczyk, Kyle Celek, Garrett Breida, Matt Robinson, Aldrick Bourne, Kendrick Murphy, Louis Hikutini, Cole Garoppolo, Jimmy 49ERS OPPONENTS	No 59 56 43 43 40 33 21 21 19 16 8 2 1	Yds 350 962 515 430 500 315 336 180 260 257 121 15 -6 4,235 3,943	Avg 5.9 17.2 12.0 10.0 12.5 9.5 16.0 8.6 13.7 16.1 15.1 7.5 -6.0 11.7	Long 18 83t 44 33 59 44 61 32 45t 54 40 10 -6 83t 72t	TD 0 2 2 2 0 1 4 1 2 0 1 0 1 5 27
INTERCEPTIONS Witherspoon, Ahkello Armstrong, Ray-Ray Reid, Eric Johnson, Dontae Tartt, Jaquiski Williams, K'Waun Robinson, Rashard 49ERS OPPONENTS	No 2 2 2 1 1 1 1 1 10 15	Yds 42 29 0 50 37 27 0 185 163	Avg 21.0 14.5 0.0 50.0 37.0 27.0 0.0 18.5 10.9	Long 23 29 0 50t 37 27 0 50t 38	TD 0 0 0 1 0 0 0 1 1
KICKOFF RETURNS Bolden Jr., Victor Breida, Matt Mostert, Raheem Taylor, Trent Blair III, Ronald 49ERS OPPONENTS	No 19 5 5 1 1 1 31	Yds 396 83 83 8 0 570 302	Avg 20.8 16.6 16.6 8.0 0.0 18.4 20.1	Long 34 28 21 8 0 34 28	TD 0 0 0 0 0 0 0 0 0 0
PUNT RETURNS Taylor, Trent Bolden Jr., Victor 49ERS OPPONENTS	30 4 34 33	FC Yds 16 281 1 23 17 304 23 138	9.4 5.8 8.9 4.2	Long 39 16 39 61t	TD 0 0 0 0
PUNTING NO Pinion, Bradley 75 49ERS 75 OPPONENTS 74	Yds 3255 3255 3462	Avg Ne 43.4 41. 43.4 41. 46.8 40.	3 1 3 1	1-20 Lg 31 59 31 59 27 74	0 0
PASSING Att Garoppolo, Jimmy 178 Beathard, C.J. 224 Hoyer, Brian 205 49ERS 607 OPPONENTS 544	120 123 119 362	Pct Yds 67.4 1,560 54.9 1,430 58.0 1,245 59.6 4,235 63.2 3,943	LG 61 83t 59 83t 72t	TD Int 7 5 4 6 4 4 15 15 27 10	QB 96.2 69.2 74.1 78.8 93.9





		2018 (4-12)	
		Kyle Shanahan, Coach	
L	16	at Minnesota (66,673), S-9	24
W	30	Detroit (70,164), S-16	27
L	27	at Kansas City (76,023), S-23	38
L	27	at Los Angeles Chargers (25,397), S-30	29
L	18	Arizona (68,337), 0-7	28
L	30	at Green Bay (77,642), MON/0-15	33
L	10	Los Angeles Rams (66,597), 0-21	39
L	15	at Arizona (61,923), 0-28	18
W	34	Oakland (69,592), THU /N-1	3
L	23	New York Giants (69,409), MON/N-12	27
_	_	BYE, N-19	_
L	9	at Tampa Bay (50,436), N-25	27
L	16	at Seattle (69,009), D-2	43
W	20	Denver (69,449), D-9	14
W	26	Seattle (68,836), D-16	(OT) 23
L	9	Chicago (70,806), D-23	14
L	32	at Los Angeles Rams (72,161), D-30	48
	342		435

TEAM STATISTICS	49ers	Opp
TOTAL FIRST DOWNS	344	337
Rushing	98	104
Passing	201	195
Penalty	45	38
TOTAL YARDS GAINED	5,769	5,546
By Rushing	1,902	1,814
By Passing	3.867	3.732
TOTAL PLAYS FROM SCRIMMAGE	1,003	1,023
Rushes	423	444
Average Gain Per Rush	4.5	4.1
NET YARDS PASSING	3,867	3,732
Passes Attempted	532	542
Passes Completed	331	344
Percent Completed	62.2	63.5
Had Intercepted	20	2
Times Sacked	48	37
Lost Attempting to Pass	380	227
PUNTS	69	78
Total Yardage of Punts	2,973	3,379
Average Length	43.1	43.3
KICKOFF RETURNS	36	27
Total Yards Returned	944	662
Average Length of Return	26.2	24.5
PENALTIES	112	117
Yards Penalized	982	1,011
FUMBLES	31	21
Own Fumbles Recovered	19	16
Opponents' Fumbles Recovered	5	12
FIELD GOALS	33	24
Field Goals Attempted	34	27
TOTAL POINTS SCORED	342	435
Touchdowns Scored	35	52
Touchdowns Rushing	7	13
Touchdowns Passing	26	35
Touchdown Returns	2	4
Extra Points	27	45
Field Goals	33	24
Safeties	1	1
AVG. TIME OF POSSESSION	29:42	30:18

COORING	TD.	ъ	ь.	Local	.		р	DAT		_	ъ.
SCORING	TDs		Pa	Int	Fu	KO	Pu	PAT	FG	S	Pts
Gould, Robbie	0	0	0	0	0	0	0	27/29	33/34	0	126
Kittle, George	5	0	5	0	0	0	0	0/0	0/0	0	32
Breida, Matt	5	3	2	0	0	0	0	0/0	0/0	0	30
Pettis, Dante	5	0	5	0	0	0	0	0/0	0/0	0	30
Bourne, Kendrick	4	0	4	0	0	0	0	0/0	0/0	0	24
Goodwin, Marquise	4	0	4	0	0	0	0	0/0	0/0	0	24
Celek, Garrett	2	0	2	0	0	0	0	0/0	0/0	0	12
Morris, Alfred	2	2	0	0	0	0	0	0/0	0/0	0	12
James Jr., Richie	2	0	1	0	0	1	0	0/0	0/0	0	12
Taylor, Trent	1	0	1	0	0	0	0	0/0	0/0	0	8
Exum Jr., Antone	1	0	0	1	0	0	0	0/0	0/0	0	6
Mostert, Raheem	1	1	1	0	0	0	0	0/0	0/0	0	6
Juszczyk, Kyle	1	0	1	0	0	0	0	0/0	0/0	0	6
Garçon, Pierre	1	0	1	0	0	0	0	0/0	0/0	0	6
Beathard, C.J.	1	1	0	0	0	0	0	0/0	0/0	0	6
49ERS	35	7	26	1	0	1	0	27/29	33/34	1	342
OPPONENTS	52	13	35	3	1	0	0	45/50	24/27	1	435
2-pt. conversions:	Team	: 2-	-6,	Oppo	nent	s: 2	-2				

RUSHING Breida, Matt Morris, Alfred Wilson Jr., Jeff Mostert, Raheem Beathard, C.J. Garoppolo, Jimmy Juszczyk, Kyle Kittle, George Goodwin, Marquise Pinion, Bradley Pettis, Dante Mullens, Nick 49ERS OPPONENTS	No 153 111 66 34 19 8 8 1 4 0 1 18 423 444	Yds 814 428 266 261 69 33 30 10 9 0 -2 -16 1,902 1,814	Avg 5.3 3.9 4.0 7.7 3.6 4.1 3.8 10.0 2.3 0 -2.0 -0.9 4.5 4.1	Long 66t 51 18 52t 13 12 10 5 0 -2 2 66t 34	TD 3 2 0 1 1 0 0 0 0 0 7 13
RECEIVING Kittle, George Bourne, Kendrick Juszczyk, Kyle Pettis, Dante Breida, Matt Taylor, Trent Garçon, Pierre Goodwin, Marquise Wilson Jr., Jeff James Jr., Richie Morris, Alfred Mostert, Raheem Celek, Garrett Dwelley, Ross Bolden Jr., Victor Staley, Joe 49ERS OPPONENTS	No 88 42 30 27 26 24 23 12 9 8 6 5 2 1 1 1 331 344	Yds 1,377 487 324 467 261 215 286 395 98 130 73 25 90 14 10 -5 4,247 3,959	Avg 15.6 11.6 10.8 17.3 9.7 8.3 11.9 17.2 8.2 14.4 9.1 4.2 18.0 7.0 10.0 -5.0 12.8 11.5	Long 85t 33 56 75t 26 23 25 67t 24 53 16 23 41t 8 10 -5 85t 75t	TD 5 4 1 5 2 1 1 4 0 0 1 0 0 2 0 0 0 26 35
INTERCEPTIONS Exum Jr., Antone Tartt, Jaquiski 49ERS OPPONENTS	No 1 1 2 20	Yds 32 23 55 336	Avg 32.0 23.0 27.5 16.8	Long 32t 23 32t 98t	TD 1 0 1 3
KICKOFF RETURNS James Jr., Richie Reed Jr., D.J. Dayes, Matthew Taylor, Trent 49ERS OPPONENTS	No 23 11 1 1 36 27	Yds 580 332 17 15 944 662	Avg 25.2 30.2 17.0 15.0 26.2 24.5	97t 90 17 15 97t 84	TD 1 0 0 1 1 0 0 0 0
PUNT RETURNS James Jr., Richie Taylor, Trent Pettis, Dante 49ERS OPPONENTS	Ret 12 10 9 31 25	FC Yds 10 75 6 78 2 27 18 180 28 195	Avg 6.3 7.8 3.0 5.8 7.8	23 18 14 23 56	TD 0 0 0 0 0
PUNTING No Pinion, Bradley 68 49ERS 69 OPPONENTS 78	Yds 2,973 2,973 3,379	Avg Ne 43.7 39. 43.1 39. 43.3 39.	1 4 1 4	22 64 22 64 35 65	1 1 1 1
PASSING Att Mullens, Nick 274 Beathard, C.J. 169 Garoppolo, Jimmy 89 49ERS 532 OPPONENTS 542	Comp 176 102 53 331 344	Pct Yds 64.2 2,277 60.4 1,252 59.6 718 62.2 4,247 63.5 3,959	85t 82t 56 85t 75t	TD Int 13 10 8 7 5 3 26 20 35 2	QB 90.9 81.8 90.0 87.8 105.4



		2019 (13-3/15-4)	
	٨	IFC West Champions – NFC Champions	
		Kyle Shanahan, Coach	
W	31	at Tampa Bay (55,976), S–8	17
W	41	at Cincinnati (50,666), S-15	17
W	24	Pittsburgh (69,439), S-22	20
_	_	BYE, S-29	_
W	31	Cleveland (70,585), MON/0-7	3
W	20	at Los Angeles Rams (75,695), 0-13	7
W	9	at Washington (61,459), 0-20	0
W	51	Carolina (69,083), 0-27	13
W	28	at Arizona (60,986), THU /0-31	25
L	24	Seattle (71,404), MON/N-11	(OT) 27
W	36	Arizona (69,419), N-17	26
W	37	Green Bay (71,500), SUN/N-24	8
L	17	at Baltimore (71,029), D-1	20
W	48	at New Orleans (73,038), D-8	46
L	22	Atlanta (70,910), D-15	29
W	34	Los Angeles Rams (70,103), SAT/D-21	31
W	26	at Seattle (69,162), SUN/D-29	21
	479		310
		NFC DIVISIONAL ROUND - JAN. 11	
		(at San Francisco – Levi's Stadium)	
W	27	Minnesota (71,649)-SAT	10
		NFC CHAMPIONSHIP - JAN. 19	
w	37	(at San Francisco – Levi's Stadium) Green Bay (72,211)	20
VV	31	SUPER BOWL LIV - FEB. 2	20
		(at Miami Gardens – Hard Rock Stadium)	
L	20	at Kansas City (62,417)	31
		, , ,	

TEAM STATISTICS	49ers	Opp			
TOTAL FIRST DOWNS	336	285			
Rushing	110	105			
Passing	195	150			
Penalty	31	30			
TOTAL YARDS GAINED	6,097	4,509			
By Rushing	2,305	1,802			
By Passing	3,792	2,707			
TOTAL PLAYS FROM SCRIMMAGE	1,012	968			
Rushes	498	401			
Average Gain Per Rush	4.6	4.5			
NET YARDS PASSING	3,792	2,707			
Passes Attempted	478	519			
Passes Completed	331	318			
Percent Completed	69.2	61.3			
Had Intercepted	13	12			
Times Sacked	36	48			
Lost Attempting to Pass	237	367			
PUNTS	52	75			
Total Yardage of Punts	2,333	3,555			
Average Length	44.9	47.4			
KICKOFF RETURNS	20 4				
Total Yards Returned	409	1,046			
Average Length of Return	20.5 21.				
PENALTIES	105	116			
Yards Penalized	939	957			
FUMBLES	19	28			
Own Fumbles Recovered	9	13			
Opponents' Fumbles Recovered	15 30	10			
FIELD GOALS	30 39	17 20			
Field Goals Attempted TOTAL POINTS SCORED	39 479	20 310			
Touchdowns Scored	479 56	37			
Touchdowns Rushing	23	37 11			
Touchdowns Passing	23 28	23			
Touchdown Returns	20 5	23 3			
Extra Points	49	29			
Field Goals	30	17			
Safeties	0	17			
AVG. TIME OF POSSESSION	31:18	28:42			
SCORING TDS Ru Pa Int Fu		S Pts			
Gould, Robbie 0 0 0 0 0	0 0 41/42 23/31				
Mostert, Raheem 10 8 2 0 0	0 0 0/0 0/0	0 60			
Coleman, Tevin 7 6 1 0 0	0 0 0/0 0/0	0 42			
Samuel, Deebo 6 3 3 0 0	0 0 0/0 0/0	0 38			
Bourne, Kendrick 5 0 5 0 0	0 0 0/0 0/0	0 32			
Wilson Jr., Jeff 5 4 1 0 0	0 0 0/0 0/0	0 30			
Kittle, George 5 0 5 0 0	0 0 0/0 0/0	0 30			
Rookie Names in Italics	5 0 0,0 0/0	5 00			

McLaughlin, Chase Sanders, Emmanuel Breida, Matt Pettis, Dante Dwelley, Ross James Jr., Richie Reed Jr., D.J. Warner, Fred Witherspoon, Ahkello Buckner, DeForest Sherman, Richard Juszczyk, Kyle Goodwin, Marquise	7 11 23	Int Fu KO I 0 0 0 0 0 0 0 0 0 0 0 0 0 0 0 0 0 0 0 0 1 0 0 1 0 0 1 0 0 1 0 0 0 0 0 0 0 0 0 0 0 1 0 1	0 8/8 0 0/0 0 0 0 0/0 0 0 0/0 0 0 0 0/0 0 0 0 0	FG S Pts 7/8 0 29 0/0 0 18 0/0 0 12 0/0 0 12 0/0 0 6 0/0 0 6 0/0 0 6 0/0 0 6 0/0 0 6 0/0 0 6 0/0 0 6 0/0 0 6 0/0 0 6 0/0 0 6 0/0 0 6 0/0 0 6 0/0 0 6 0/0 0 6 0/0 0 6 0/0 0 6 0/0 0 7 0/0 0 6 0/0 0 7 0/0 0 7 0/0 0 7 0/0 0 7 0/0 0 7 0/0 0 7 0/0 0 7 0/0 0 7 0/0 0 7 0/0 0 7 0/0 0 7 0/0 0 7 0/0 0 7 0/0 0 7 0/0 0 7 0/0 0 7 0/0 0 7 0/0 0 7 0/0 0 7 0/0 0 7 0/0 0 7 0/0 0 7 0/0 0 7 0/0 0 7 0/0 0 7 0/0 0 7 0/0 0 7 0/0 0 7 0/0 0 7 0/0 0 7 0/0 0 7 0/0 0 7 0/0 0 7 0/0 0 7 0/0 0 7 0/0 0 7 0/0 0 7 0/0 0 7 0/0 0 7 0/0 0 7 0/0 0 7 0/0 0 7 0/0 0 7 0/0 0 7 0/0 0 7 0/0 0 7 0/0 0 7 0/0 0 7 0/0 0 7 0/0 0 7 0/0 0 7 0/0 0 7 0/0 0 7 0/0 0 7 0/0 0 7 0/0 0 7 0/0 0 7 0/0 0 7 0/0 0 7 0/0 0 7 0/0 0 7 0/0 0 7 0/0 0 7 0/0 0 7 0/0 0 7 0/0 0 7 0/0 0 7 0/0 0 7 0/0 0 7 0/0 0 7 0/0 0 7 0/0 0 7 0/0 0 7 0/0 0 7 0/0 0 7 0/0 0 7 0/0 0 7 0/0 0 7 0/0 0 7 0/0 0 7 0/0 0 7 0/0 0 7 0/0 0 7 0/0 0 7 0/0 0 7 0/0 0 7 0/0 0 7 0/0 0 7 0 7 0 7 0 7 0 7 0 7 0 7 0 7 0 7 0
RUSHING Mostert, Raheem Breida, Matt Coleman, Tevin Samuel, Deebo Wilson Jr., Jeff Garoppolo, Jimmy Kittle, George Goodwin, Marquise Juszczyk, Kyle James Jr., Richie Mullens, Nick 49ERS	No 137 123 137 14 27 46 5 1 3 2 3 498	Yds 772 623 544 159 105 62 22 15 7 -1 -3 2,305	5.6 5.1 4.0 11.4 3.9 1.3 4.4 15.0 2.3 -0.5 -1.0 4.6	Long 1D 411 8 831 1 481 6 31 3 25 4 11 1 1 18 0 0 15 0 0 0 0 0 0 0 0 0 0 0 0 0 0 0 0
OPPONENTS RECEIVING Kittle, George Samuel, Deebo Sanders, Emmanuel Bourne, Kendrick Coleman, Tevin Juszczyk, Kyle Breida, Matt Dwelley, Ross Mostert, Raheem Goodwin, Marquise Pettis, Dante James Jr., Richie Wilson Jr., Jeff Toilolo, Levine 49ERS OPPONENTS	No 85 57 36 30 21 20 19 15 14 12 11 6 3 2 331 318	1,802 Yds 1,053 802 502 358 180 239 120 91 180 186 109 165 34 10 4,029	4.5 Avg 12.4 14.1 13.9 11.9 8.6 12.0 6.3 6.1 12.9 15.5 9.9 27.5 11.3 5.0 12.2 9.7	40t 11 Long TD 61t 5 42t 3 75t 3 30 5 37 1 49 1 17 1 25 2 39t 2 38t 1 21t 2 57 1 25t 1 8 0 75t 28 88t 23
INTERCEPTIONS Sherman, Richard Williams, K'Waun Greenlaw, Dre Bosa, Nick Warner, Fred Witherspoon, Ahkello Moseley, Emmanuel Nzeocha, Mark Alexander, Kwon 49ERS OPPONENTS KICKOFF RETURNS James Jr., Richie	No 3 2 1 1 1 1 1 1 1 1 1 1 1 1 1 1 1 1 1 1	3,074 Yds 65 53 47 46 46 25 3 1 0 286 215 Yds 428	Avg 21.7 26.5 47.0 46.0 25.0 3.0 1.0 0.0 23.8 16.5 Avg 21.4	31 1 1 49 0 47 0 46 0 46t 1 25t 1 3 0 1 0 0 49 3 48 1 Long TD 81 0 0
Mostert, Raheem 49ERS OPPONENTS PUNT RETURNS James Jr., Richie 49ERS OPPONENTS PUNTING No Wishnowsky, Mitch 52 49ERS 52 OPPONENTS 75 PASSING Att Garoppolo, Jimmy 476 Sanders, Emmanuel 1	0 20 48 Ret 33 33 23 Yds 2,333 2,333 3,555 Comp 329	19 409 1,046 FC Yds 11 264 11 264 13 131 Avg Ne 44.9 41.6 47.4 42.3 Pct Yds 69.1 3,978 100.0 35	0.0 20.5 21.8 Avg 8.0 5.7 t TB I- 6 2 6 2 6 2 6 2 6 2 75t 25	-19 0 81 0 51 0 Long TD 32 0 25 0 20 Lg B 23 65 0 23 65 0 20 71 0 0 Int QB



		2020 (6-10)	
		Kyle Shanahan, Coach	
L	20	Arizona (), S-13	24
W	31	at New York Jets (), S-20	13
W	36	at New York Giants (), S-27	9
L	20	Philadelphia (), SUN /0-4	25
L	17	Miami (), 0-11	43
W	24	Los Angeles Rams (), SUN/0-18	16
W	33	at New England (), 0-25	6
L	27	at Seattle (), N-1	37
L	17	Green Bay (), THU /N-5	34
L	13	at New Orleans (5,979), N-15	27
_	_	BYE, N-22	_
W	23	at Los Angeles Rams (), N-29	20
L	24	Buffalo (), MON/D-7	34
L	15	Washington (), D-13	23
L	33	at Dallas (30,092), D-20	41
W	20	at Arizona (), D-26	12
L	23	Seattle (), J-3	26
	376		390

TEAM STATISTIC				49ers			0pp
TOTAL FIRST DOV	VNS			350			311
Rushing				101			102
Passing				217			176
Penalty				32			33
TOTAL YARDS GA	INED			5,922		5	,030
By Rushir	ng			1,889		1.	,703
By Passin	ıq			4,033		3	327
TOTAL PLÁYS FRO)M SCRIMMAGE			1,046			997
Rushes				437			430
Average (Gain Per Rush			4.3			4.0
NET YARDS PASS				4,033		3	327
Passes At	ttempted			570		-	537
Passes C				371			341
	Completed			65.1			63.5
Had Inter				17			12
Times Sa				39			30
	mpting to Pass			287			199
PUNTS	ilptilig to 1 doo			67			69
	lage of Punts			3,093		3	349
Average I				46.2		48.5	
KICKOFF RETURN				27			32
	ls Returned			520		795	
	Length of Return			19.3			24.8
PENALTIES	-engin or neturn			85			79
Yards Per	nalizad			731			709
FUMBLES	ializeu			20			22
	bles Recovered			6			14
	ts' Fumbles Reco	word		8			14
FIELD GOALS	is ruilibles necc	vereu		22			33
	ls Attempted			26			37
TOTAL POINTS SO				376			490
	vns Scored			45			490
	vns Rushing			19			12
	vns Passing			25			25
	vns Passing vn Returns			23 1			25 5
Extra Poir				38			37
Field Goa				22			33
	19			0			
Safeties	CCCCION			-		0	0
AVG. TIME OF POS	SOESSION			31:23		2	8:37
SCORING	The Ru Pa	Int F	ıı KO	Dir DAT	EG	c	Pte

SCORING	TDs	Ru	Pa	Int	Fu	ко	Pu	PAT	FG	s	Pts
Gould, Robbie	0	0	0	0	0	0	0	36/38	19/23	0	93
Wilson Jr., Jeff	10	7	3	0	0	0	0	0/0	0/0	0	60
Aiyuk, Brandon	7	2	5	0	0	0	0	0/0	0/0	0	42
Juszczyk, Kyle	6	2	4	0	0	0	0	0/0	0/0	0	36
McKinnon, Jerick	6	5	1	0	0	0	0	0/0	0/0	0	36
Reed, Jordan	4	0	4	0	0	0	0	0/0	0/0	0	24
Mostert, Raheem	3	2	1	0	0	0	0	0/0	0/0	0	18
Bourne, Kendrick	2	0	2	0	0	0	0	0/0	0/0	0	14
Kittle, George	2	0	2	0	0	0	0	0/0	0/0	0	12
Vizcaino, Tristan	0	0	0	0	0	0	0	2/2	3/3	0	11
Samuel, Deebo	1	0	1	0	0	0	0	0/0	0/0	0	6
Hasty, JaMycal	1	1	0	0	0	0	0	0/0	0/0	0	6
Kinlaw, Javon	1	0	0	1	0	0	0	0/0	0/0	0	6
Dwelley, Ross	1	0	1	0	0	0	0	0/0	0/0	0	6
James, Richie	1	0	1	0	0	0	0	0/0	0/0	0	6
49ERS	45	19	25	1	0	0	0	38/40	22/26	0	376
OPPONENTS	42	12	25	2	2	1	0	37/40	33/37	0	490
2_nt_conversions	Team	· 1.	_/	∩nno	nent	e 1	_2				

OPPONENTS	42	12	25	2	2	1	0
2-pt. conversions:	Team:	1-	-4,	Oppor	ents:	1-	-2

- 					
RUSHING Wilson Jr., Jeff Mostert, Raheem McKinnon, Jerick Hasty, JaMycal Aiyuk, Brandon Juszczyk, Kyle Coleman, Tevin Beathard, C.J. Samuel, Deebo Garoppolo, Jimmy Kittle, George Mullens, Nick Walter, Austin 49ERS OPPONENTS	No 126 104 81 39 6 17 28 6 8 10 2 9 1 437 430	Yds 600 521 319 148 77 64 53 28 26 25 17 8 3 1,889 1,703	Avg 4.8 5.0 3.9 3.8 12.8 3.8 1.9 4.7 3.3 2.5 8.5 0.9 3.0 4.3 4.0	Long 34 80t 55 20 38t 10 12 17 10 9 9 7 3 80t 61	7 2 5 1 2 2 0 0 0 0 0 0 0 0 19 12
RECEIVING Aiyuk, Brandon Bourne, Kendrick Kittle, George Samuel, Deebo McKinnon, Jerick Reed, Jordan James, Richie Dwelley, Ross Juszczyk, Kyle Mostert, Raheem Wilson Jr., Jeff Taylor, Trent Hasty, JaMycal Cracraft, River Coleman, Tevin Woerner, Charlie Walter, Austin Sanu, Mohammed 49ERS OPPONENTS	No 60 49 48 33 33 26 23 19 16 13 10 7 6 4 3 1 1 1 1 3 7 1 1 1 1 1 1 1 1 1 1 1 1 1	Yds 748 667 634 391 253 231 394 245 202 156 133 86 33 41 34 36 27 9 4,320 3,526	12.5 13.6 13.2 11.8 7.7 8.9 17.1 12.9 10.6 9.8 10.2 8.6 4.7 6.8 8.5 12.0 9.0 11.6 10.3	Long 49 49t 44t 35 26 26 47 36 41 76t 21t 29 16 12 18 18 27 9 76t 70	5 2 2 1 1 4 1 1 3 0 0 0 0 0 0 0 25 25
INTERCEPTIONS Taylor, Jamar Warner, Fred Verrett, Jason Moseley, Emmanuel Kinlaw, Javon Sherman, Richard Tartt, Jaquiski Witherspoon, Ahkello Al—Shaair, Azeez 49ERS OPPONENTS	No 2 2 2 1 1 1 1 1 1 1 1 1 1 1 1 1 1 1 1	Yds 8 3 0 51 27 18 16 0 123 293	Avg 4.0 1.5 0.0 51.0 27.0 18.0 16.0 0.0 0.0 10.3 17.2	Long 8 3 0 51 27t 18 16 0 0 51 76t	TD 0 0 0 0 1 0 0 0 0 1 0 0 0
KICKOFF RETURNS McKinnon, Jerick Walter, Austin James, Richie Hasty, JaMycal White, Kevin Dwelley, Ross Pettis, Dante 49ERS OPPONENTS	No 12 5 4 3 1 1 1 27 32	Yds 239 93 73 57 20 20 18 520	Avg 19.9 18.6 18.3 19.0 20.0 20.0 18.0 19.3 24.8	Long 30 34 21 21 20 20 18 34	TD 0 0 0 0 0 0 0 0 0 0 1
PUNT RETURNS Taylor, Trent James, Richie Cracraft, River Aiyuk, Brandon Pettis, Dante Webster, Ken 49ERS OPPONENTS	Ret 9 6 5 2 2 1 25 23	FC Yds 14 112 6 34 2 40 2 26 2 14 0 0 26 226 28 183	Avg 12.4 5.7 8.0 13.0 7.0 0.0 9.0 8.0	20 12 21 16 8 0 21 22	TD 0 0 0 0 0 0 0 0 0 0 0 0 0 0 0 0 0 0 0
PUNTING No Wishnowsky, Mitch 66 49ERS 67 OPPONENTS 69	Yds 3,093 3,093 3,349	Avg Ne 46.9 41. 46.2 41. 48.5 43.	6 6 6 6	1-20 Lg 25 60 25 60 23 68	1 1
PASSING Att Mullens, Nick 326 Garoppolo, Jimmy 140 Beathard, C.J. 104 49ERS 570 OPPONENTS 537	Comp 211 94 66 371 341	Pct Yds 64.7 2,437 67.1 1,096 63.5 787 65.1 4,320 63.5 3,526	LG 49 76t 49t 76t 70	TD Int 12 12 7 5	QB 84.1 92.4 105.7 90.1 88.6



49ERS RECORD VS. OPPONENTS

(National Football League - 1950-Present)

E		ARIZONA C	ARDINAL	S	Overall:	32–27	Ног	me: 18–13		Away: 14-1	14
<u>Date</u>	Win	Score	Location	<u>Date</u>	<u>Win</u>	<u>Score</u>	Location	<u>Date</u>	<u>Win</u>	Score	Location
11/18/51	Cardinals	27-21	SF*	10/1/00	49ers	27-20	SF	12/11/11	Cardinals	21-19	AZ
9/29/57	Cardinals	20-10	SF*	10/27/02	49ers	38-28	SF	10/29/12	49ers	24-3	AZ
11/25/62	49ers	24-17	SL	12/21/02	49ers	17–14	AZ	12/30/12	49ers	27-13	SF
9/27/64	Cardinals	23-13	SF	10/26/03	Cardinals	16-13 (OT)	AZ	10/13/13	49ers	32-20	SF
9/22/68	49ers	35-17	SF	12/7/03	49ers	50-14	SF	12/29/13	49ers	23-20	AZ
10/24/71	49ers	26-14	SL	10/10/04	49ers	31-28 (OT)	SF	9/21/14	Cardinals	23-14	AZ
10/6/74	Cardinals	34-9	SF	12/12/04	49ers	31-28 (OT)	AZ	12/28/14	49ers	20-17	SF
10/31/76	Cardinals	23-20 (OT)	SL	10/2/05	Cardinals	31-14	MC	9/27/15	Cardinals	47–7	AZ
11/12/78	Cardinals	16-10	SF	12/4/05	Cardinals	17-10	SF	11/29/15	Cardinals	19–13	SF
12/2/79	Cardinals	13-10	SL	9/10/06	Cardinals	34-27	AZ	10/6/16	Cardinals	33-21	SF
9/14/80	49ers	24-21 (OT)	SF	12/24/06	Cardinals	26-20	SF	11/13/16	Cardinals	23-20	AZ
11/21/82	49ers	31-20	SL	9/10/07	49ers	20-17	SF	10/1/17	Cardinals	18-15 (OT)	AZ
9/18/83	49ers	42-27	SL	11/25/07	49ers	37-31 (OT)	AZ	11/5/17	Cardinals	20-10	SF
11/9/86	49ers	43-17	SF	9/7/08	Cardinals	23–13	SF	10/7/18	Cardinals	28-18	SF
10/18/87	49ers	34-28	SF	11/10/08	Cardinals	29-24	AZ	10/28/18	Cardinals	18-15	AZ
11/6/88	Cardinals	24-23	Р	9/13/09	49ers	20-16	AZ	10/31/19	49ers	28-25	AZ
11/17/91	49ers	14-10	SF	12/14/09	49ers	24-9	SF	11/17/19	49ers	36-26	SF
11/1/92	Cardinals	24-14	Р	11/29/10	49ers	27-6	AZ	9/13/20	Cardinals	24-20	SF
10/24/93	49ers	28-14	SF	1/2/11	49ers	38-7	SF	12/26/20	49ers	20-12	AZ
9/27/99	49ers	24-10	AZ	11/20/11	49ers	23-7	SF				
*Chicago Card	dinals (SL) – S	čt. Louis (P) – I	Phoenix (/	AZ) – Arizona	(MC) – Mexico	City					

Record: At Levi's Stadium: (2–5) State Farm Stadium: (7–8) Points: At Levi's Stadium: (138–167) State Farm Stadium: (320–326)

		ATLANTA	FALCONS		Overall:	47-32-1	Ног	me: 28-12		Away: 19–2	20–1
<u>Date</u>	Win	<u>Score</u>	Location	<u>Date</u>	<u>Win</u>	Score	Location	<u>Date</u>	Win	<u>Score</u>	Location
10/16/66	49ers	44-7	Α	9/28/80	Falcons	20-17	SF	10/16/94	49ers	42-3	Α
9/24/67	49ers	38-7	SF	12/14/80	Falcons	35-10	Α	12/4/94	49ers	50-14	SF
12/10/67	49ers	34-28	Α	9/20/81	Falcons	34-17	Α	9/10/95	49ers	41-10	SF
9/29/68	49ers	28-13	SF	11/8/81	49ers	17–14	SF	12/24/95	Falcons	28-27	Α
12/15/68	49ers	14-12	Α	12/19/82	Falcons	17–7	SF	9/29/96	49ers	39-17	SF
9/21/69	Falcons	24-12	Α	9/25/83	49ers	24-20	SF	12/2/96	49ers	34-10	Α
10/19/69	Falcons	21-7	SF	11/20/83	Falcons	28-24	Α	9/21/97	49ers	34–7	SF
10/4/70	Falcons	21-0	Α	9/30/84	49ers	14–5	SF	10/19/97	49ers	35-28	Α
12/06/70	49ers	24-20	SF	12/2/84	49ers	35-17	Α	9/27/98	49ers	31-20	SF
9/19/71	Falcons	20-17	Α	9/15/85	49ers	35-16	SF	11/15/98	Falcons	31-19	Α
12/12/71	49ers	24-3	SF	10/6/85	49ers	38-17	Α	1/9/99 (d)	Falcons	20-18	Α
10/29/72	49ers	49-14	Α	10/19/86	Tie	10-10 (OT)	Α	12/12/99	49ers	26-7	SF
12/10/72	49ers	20-0	SF	11/23/86	49ers	20-0	SF	1/3/00	Falcons	34-29	Α
10/7/73	49ers	13-9	Α	10/11/87	49ers	25-17	Α	9/3/00	Falcons	36-28	Α
10/28/73	Falcons	17–3	SF	12/20/87	49ers	35–7	SF	11/19/00	49ers	16–6	SF
9/22/74	49ers	16-10	Α	9/18/88	Falcons	34-17	SF	9/9/01	49ers	16-13 (OT)	SF
11/24/74	49ers	27-0	SF	12/4/88	49ers	13-3	Α	10/14/01	49ers	37-31 (OT)	Α
10/12/75	Falcons	17–3	SF	11/12/89	49ers	45-3	SF	9/12/04	Falcons	21–19	SF
12/14/75	Falcons	31-9	Α	12/3/89	49ers	23-10	Α	11/4/07	Falcons	20-16	Α
10/23/76	49ers	15-0	SF	9/23/90	49ers	19-13	SF	10/11/09	Falcons	45-10	SF
11/14/76	Falcons	21-16	Α	10/14/90	49ers	45-35	Α	10/3/10	Falcons	16–14	Α
10/9/77	Falcons	7–0	SF	10/13/91	Falcons	39-34	SF	1/20/13 (c)	49ers	28-24	Α
11/6/77	49ers	10-3	Α	11/3/91	Falcons	17–14	Α	12/23/13	49ers	34-24	SF
10/22/78	Falcons	20-17	SF	10/18/92	49ers	56-17	SF	11/8/15	49ers	17–16	SF
11/5/78	Falcons	21-10	Α	11/9/92	49ers	41-3	Α	12/18/16	Falcons	41-13	Α
10/21/79	49ers	20-15	SF	9/19/93	49ers	37-30	SF	12/15/19	Falcons	29-22	SF
12/16/79	Falcons	31-21	Α	12/11/93	Falcons	27-24	Α				
(d) – NFC Div	isional Playoff	(c) -	- NFC Champions	ship Game							

597

Mercedes-Benz Stadium: (0-0)

Points: At Levi's Stadium: (39–45)

Mercedes-Benz Stadium: (0-0)

Record: At Levi's Stadium: (1-1)

(*) - State Farm Stadium (Arizona)

10/22/61

11/19/61

(c) - NFC Championship

Bears

49ers



 \times \times \times \times

Win Date Win Location **Date** Win **Date** Score Location **Score Score** Location 11/17/96 49ers 38 - 20SF 11/24/11 16 - 6В 12/1/19 Ravens 20 - 17В Ravens 11/30/03 44 - 6В 2/3/13 (s) 34 - 31NO Ravens Ravens 10/7/07 Ravens 9 - 7SF 10/18/15 49ers 25 - 20SF

Overall: 2-5

Home: 2-1

Away: 0-3

Neutral: 0-1

(s) - Super Bowl XLVII (NO) - Mercedes-Benz Superdome (New Orleans, LA)

BALTIMORE RAVENS

Points: At Levi's Stadium: (25-20) Record: At Levi's Stadium: (1-0) M&T Bank Stadium: (29-80) M&T Bank Stadium: (0-3)

BUFFALO BILLS Overall: 6-7 Home: 4-4 Away: 2-3 **Date** Win **Score** Location Date Win Score Location **Date** Win Score Location 9/24/72 27 - 2012/3/95 27 - 1710/7/12 49ers 45-3 Bills B 49ers SF SF 12/21/80 Bills 18 - 13SF 10/4/98 Bills 26 - 21В 10/16/16 Bills 45-16 В 12/11/83 49ers 23 - 10В 12/2/01 49ers 35 - 0SF 12/7/20 Bills 34 - 24SF* 12/17/89 49ers 21 - 10SF 12/26/04 Bills 41 - 7SF 9/13/92 Bills 34 - 31SF 11/30/08 49ers 10 - 3В

Record: At Levi's Stadium: (0-0) New Era Field: (2-2) Points: At Levi's Stadium: (0-0) New Era Field: (70-84)

CAROLINA PANTHERS Overall: 9-13 Home: 4-7 Away: 5-6 **Location** <u>Date</u> <u>Win</u> <u>Win</u> <u>Win</u> <u>Score</u> **Location** <u>Date</u> **Score Date** <u>Score</u>

Location 13-7 11/5/95 **Panthers** SF 10/17/99 31 - 29SF 10/24/10 **Panthers** 23 - 20C **Panthers** 12/10/95 49ers 31 - 10C* 12/18/99 **Panthers** 41-24 С 11/10/13 **Panthers** 10-9 SF C 38-22 SF 1/12/14 (d) C 9/22/96 **Panthers** 23 - 79/10/00 **Panthers** 49ers 23 - 1012/8/96 **Panthers** 30 - 24SF 10/22/00 **Panthers** 34-16 C 9/18/16 **Panthers** 46-27 C 34 - 21C SF 9/10/17 **Panthers** 23 - 3SF 9/29/97 49ers 10/7/01 49ers 24 - 14С 49ers 27 - 19SF 11/18/01 49ers 25-22 (OT) 10/27/19 49ers 51-13 SF 11/16/97 11/8/98 49ers 25 - 23SF 11/14/04 **Panthers** 37 - 27SF 12/6/98 49ers 31-28 (OT) C 12/2/07 **Panthers** 31-14 С

* Clemson, SC (d) - NFC Divisional Playoff

31 - 0

41 - 31

C

SF

(d) - NFC Divisional Playoff

Record: At Levi's Stadium: (1-1) Bank of America Stadium: (4-6) Points: At Levi's Stadium: (54-36) Bank of America Stadium: (221-279)

CHICAGO BEARS Overall: 34-32-1 Home: 22-14 Away: 12-18-1 <u>Date</u> <u>Win</u> **Location** Date Win **Score Location Date** <u>Win</u> **Location** Score Score 1/6/85 (c) 32 - 20SF 9/16/62 30 - 14SF SF 9/24/50 Rears Rears 49ers 23 - 034-27 11/19/50 17-0 C 10/14/62 C 10/13/85 26 - 10SF Bears 49ers Bears 10/21/51 Bears 13 - 7C 10/20/63 49ers 20 - 14SF 12/14/87 41 - 0SF 49ers 10/19/52 49ers 40-16 C 12/8/63 27-7 C 10 - 9C Bears 10/24/88 Bears SF 11/2/52 Bears 20 - 17SF 10/4/64 49ers 31-21 1/8/89 (c) 49ers 28-3 C С 10/18/53 49ers 35 - 28C 11/22/64 **Bears** 23-21 12/24/89 26 - 0SF 49ers SF SF 11/1/53 49ers 24-14 SF 9/19/65 49ers 52-24 12/23/91 49ers 52 - 14С 1/7/95 (d) SF 10/17/54 49ers 31 - 24C 12/12/65 **Bears** 61 - 2049ers 44-15 10/31/54 **Bears** 31 - 27SF 11/13/66 Tie 30-30 С 12/17/00 49ers 17 - 0SF 10/9/55 49ers 20 - 19C 12/11/66 49ers 41-14 SF 10/28/01 Bears 37-31 (OT) C 10/23/55 **Bears** 34-23 SF 12/3/67 **Bears** 28 - 14SF 9/7/03 49ers 49 - 7SF C C C 10/14/56 **Bears** 31 - 711/10/68 Bears 27 - 1910/31/04 **Bears** 23 - 13SF SF C 10/28/56 **Bears** 38 - 2112/6/69 49ers 42 - 2111/13/05 **Bears** 17 - 9C 37 - 16C 41-10 C 10/13/57 49ers 21 - 1711/8/70 49ers 10/29/06 **Bears** 10/27/57 49ers 21 - 17SF 10/17/71 49ers 13 - 0SF 11/12/09 49ers 10 - 6SF C C 32 - 7SF 10/12/58 Bears 28 - 611/19/72 49ers 34 - 2111/19/12 49ers 27 - 14SF 34 - 0C 28 - 20SF 10/26/58 Bears 11/17/74 49ers 9/14/14 Bears 49ers 20 - 17SF 49ers 31 - 3SF 12/6/15 26-20 (OT) C 10/25/59 11/16/75 49ers 14 - 3C 9/19/76 19-12 SF 12/4/16 26 - 6C 11/15/59 Bears Bears Bears SF 10/16/60 Bears 27 - 10C 9/10/78 **Bears** 16 - 1312/3/17 49ers 15-14 C 10/30/60 49ers 25 - 7SF 10/28/79 **Bears** 28-27 SF 12/23/18 Bears 14 - 9SF

Record: At Levi's Stadium: (0-2) Points: At Levi's Stadium: (29-42) Soldier Field: (5-7) Soldier Field: (218-225)

49ers

Bears

28 - 17

13 - 3

SF

С

9/13/81

11/27/83

Record: At Levi's Stadium: (0-2)



16/	C	INCINNAT	I BENGALS		Overall:	12–4	Home: 5	5–2	Away: 5-2	Neutr	al: 2–0
<u>Date</u>	<u>Win</u>	<u>Score</u>	Location	<u>Date</u>	<u>Win</u>	Score	Location	<u>Date</u>	Win	Score	Location
9/29/74	Bengals	21–3	SF	1/22/89	49ers (s)	20–16	M	12/15/07	49ers	20–13	SF
10/1/78	49ers	28-12	SF	12/9/90	49ers	20-17 (OT)	С	9/25/11	49ers	13-8	С
12/6/81	49ers	21-3	С	12/5/93	49ers	21-8	SF	12/20/15	Bengals	24-14	SF
1/24/82	49ers (s)	26-21	D	10/20/96	49ers	28-21	SF	9/15/19	49ers	41-17	С
11/4/84	49ers	23-17	SF	12/5/99	Bengals	44-30	С				
9/20/87	49ers	27-26	С	12/14/03	Bengals	41-38	С				
(s) – Super Bo	wl XVI & XXIII	(D)	– Pontiac Silverdo	ome (Pontiac, MI)	(M) — Joe	e Robbie Stadium	ı (Miami Garder	ns, FL)			

Record: At Levi's Stadium: (0-1) Paul Brown Stadium: (2-1) Points: At Levi's Stadium: (14-24) Paul Brown Stadium: (92-66)

		CLEVELAN	D BROWNS		Overall	: 8–12	Но	me: 6–5		Away: 2	<u>-</u> 7
<u>Date</u>	<u>Win</u>	<u>Score</u>	Location	<u>Date</u>	<u>Win</u>	Score	Location	<u>Date</u>	<u>Win</u>	<u>Score</u>	Location
11/12/50	Browns	34-14	С	9/27/70	49ers	34-31	SF	9/13/93	Browns	23-13	С
9/30/51	49ers	24-10	SF	12/1/74	Browns	7–0	С	9/21/03	Browns	13-12	SF
11/15/53	Browns	23-21	С	9/3/78	Browns	24-7	С	12/30/07	Browns	20-7	С
10/2/55	Browns	38-3	SF	11/15/81	Browns	15–12	SF	10/30/11	49ers	20-10	SF
11/29/59	49ers	21-20	С	11/11/84	49ers	41-7	С	12/13/15	Browns	24-10	С
12/15/62	Browns	13-10	SF	11/29/87	49ers	38-24	SF	10/7/19	49ers	31-3	SF
11/3/68	Browns	33–21	SF	10/28/90	49ers	20-17	SF				
Record: At Levi's Stadium: (1–0) FirstEnergy S			Energy Stadiu	um: (0-2) Points: At Levi's Stadium: (31-3)			FirstEnergy Stadium: (17–44)				

		DALLAS (COWBOYS		Overall:	17–19–1	Но	me: 9–10		Away: 8-	9–1
<u>Date</u>	Win	<u>Score</u>	Location	<u>Date</u>	<u>Win</u>	<u>Score</u>	Location	<u>Date</u>	<u>Win</u>	Score	Location
11/20/60	49ers	26-14	D	10/11/81	49ers	45-14	SF	11/2/97	49ers	17–10	SF
11/10/63	49ers	31-24	SF	1/10/82 (c)	49ers	28-27	SF	9/24/00	49ers	41-24	D
11/7/65	Cowboys	39-31	D	12/19/83	49ers	42-17	SF	12/30/01	Cowboys	27-21	D
12/16/67	49ers	24-16	SF	12/22/85	49ers	31-16	SF	12/8/02	49ers	31-27	D
11/27/69	Tie	24-24	D	10/15/89	49ers	31-14	D	9/25/05	Cowboys	34-31	SF
1/3/71 (c)	Cowboys	17-10	SF	11/11/90	49ers	24-6	D	11/23/08	Cowboys	35-22	D
1/2/72 (c)	Cowboys	14-3	D	1/17/93 (c)	Cowboys	30-20	SF	9/18/11	Cowboys	27-24 (OT)	SF
11/23/72	49ers	31-10	D	10/17/93	Cowboys	26-17	D	9/7/14	49ers	28-17	D
12/23/72 (d) Cowboys	30-28	SF	1/23/94 (c)	Cowboys	38-21	D	10/2/16	Cowboys	24-17	SF
11/10/74	Cowboys	20-14	D	11/13/94	49ers	21-14	SF	10/22/17	Cowboys	40-10	SF
12/12/77	Cowboys	42-35	SF	1/15/95 (c)	49ers	38-28	SF	12/20/20	Cowboys	41-33	D
9/9/79	Cowboys	21-13	SF	11/12/95	49ers	38-20	D				
10/12/80	Cowboys	59-14	D	11/10/96	Cowboys	20-17 (OT)	SF				
(c) – NFC Cha	mpionship	(d) -	– NFC Divisional F	Playoff							

	≈g3	DENVER B	RONCOS		Overall:	8–7	Home: 5–3	Awa	y: 2–4	Neutral:	: 1–0
Date 10/25/70 9/23/73 11/18/79 9/19/82 11/11/85	Win 49ers 49ers Broncos Broncos Broncos	Score 19-14 36-34 38-28 24-21 17-16	Location SF D SF D	Date 10/9/88 1/28/90 (s) 12/17/94 12/15/97 12/23/00	Win Broncos 49ers 49ers 49ers Broncos	Score 16–13 (0 ⁻¹ 55–10 42–19 34–17 38–9	Location T) SF NO SF SF D	<u>Date</u> 9/15/02 12/31/06 10/31/10 10/19/14 12/9/18	Win Broncos 49ers 49ers Broncos 49ers	Score 24–14 26–23 (OT) 24–16 42–17 20–14	Location SF D London D SF
(s) – Super Be	owl XXIV t Levi's Stad) – Superdome (N Empower Field	lew Orleans, LA)	1–1)	Points: A	t Levi's Stadiur	n: (20–14) E i	mpower Field	at Mile High: ((43–65)

AT&T Stadium: (1-1)

Points: At Levi's Stadium: (27–64)

AT&T Stadium: (61-58)



		DETROIT	LIONS		Overall	: 38–28–1	Но	me: 24–10	D – 1	Away: 1	4–18
Date	<u>Win</u>	Score	<u>Location</u>	<u>Date</u>	<u>Win</u>	Score	<u>Location</u>	<u>Date</u>	<u>Win</u>	Score	<u>Location</u>
10/8/50	Lions	24–7	D	10/1/61	49ers	49–0	D	9/6/81	Lions	24–17	Р
10/22/50	49ers	28–27	SF	11/5/61	Tie	20–20	SF	12/31/83	(d) 49ers	24–23	SF
12/2/51	49ers	20-10	D	9/23/62	Lions	45–24	D	9/2/84	49ers	30–27	P
12/16/51	49ers	21–17	SF	11/11/62	Lions	38–24	SF	10/20/85	Lions	23–21	Р
9/28/52	49ers	17–3	SF	10/6/63	Lions	26–3	D	10/2/88	49ers	20–13	SF
10/12/52	49ers	28–0	D	11/3/63	Lions	45–7	SF	10/20/91	49ers	35–3	SF
10/11/53	Lions	24-21	D	9/13/64	Lions	26-17	SF	12/28/92	49ers	24–6	SF
10/25/53	Lions	14-10	SF	12/13/64	Lions	24-7	D	12/19/93	49ers	55-17	Р
10/24/54	49ers	37-31	SF	11/14/65	49ers	27-21	D	10/9/94	49ers	27-14	Р
11/14/54	Lions	48-7	D	12/5/65	49ers	17–14	SF	9/25/95	Lions	27-24	Р
10/16/55	49ers	27-24	D	10/23/66	49ers	27-24	SF	12/23/96	49ers	24-14	SF
10/30/55	49ers	38-21	SF	11/24/66	49ers	41-14	D	12/14/98	49ers	35-13	SF
10/21/56	Lions	20-17	D	10/29/67	Lions	45-3	SF	11/4/01	49ers	21-13	SF
11/4/56	Lions	17-13	SF	10/27/68	49ers	14–7	D	10/5/03	49ers	24-17	SF
11/3/57	49ers	35-31	SF	11/2/69	Lions	26-14	SF	11/12/06	49ers	19-13	D
11/17/57	Lions	31-10	D	11/22/70	Lions	28-7	D	9/21/08	49ers	31-13	SF
12/22/57	(d) Lions	31-27	SF	12/19/71	49ers	31-27	SF	12/27/09	49ers	20-6	SF
11/2/58	49ers	24-21	SF	11/4/73	Lions	30-20	D	10/16/11	49ers	25-19	D
11/16/58	Lions	35-21	D	10/14/74	Lions	17-13	D	9/16/12	49ers	27-19	SF
10/18/59	49ers	34-13	D	11/2/75	Lions	28-17	SF	12/27/15	Lions	32-17	D
11/1/59	49ers	33-7	SF	10/23/77	49ers	28-7	SF	9/16/18	49ers	30-27	SF
10/9/60	49ers	14-10	D	12/17/78	Lions	33-14	Р				
11/6/60	Lions	24-0	SF	11/2/80	Lions	17–13	P				
(d) — NFC D	ivisional Playoff	(D)		P) – Pontiac							

Record: At Levi's Stadium: (1-0) Ford Field: (2-1) Points: At Levi's Stadium: (30-27) Ford Field: (61-64)

		GREEN BA	Y PACKERS		Overall:	32–37–1	Но	me: 20–13–1	ı	Away: 12	2–24
<u>Date</u>	Win	Score	Location	<u>Date</u>	<u>Win</u>	Score	Location	<u>Date</u>	Win	Score	Location
11/26/50	Packers	25-21	GB	11/24/63	Packers	28-10	М	10/14/96	Packers	23-20 (OT)	GB
12/10/50	49ers	30-14	SF	12/14/63	Packers	21-17	SF	1/4/97 (d)	Packers	35-14	GB
12/9/51	49ers	31-19	SF	10/11/64	Packers	24-14	M	1/11/98 (c)	Packers	23-10	SF
12/14/52	49ers	24-14	SF	11/15/64	49ers	24-14	SF	11/1/98	Packers	36-22	GB
11/22/53	49ers	37–7	M	10/10/65	Packers	27-10	GB	1/3/99 (w)	49ers	30-27	SF
12/6/53	49ers	48-14	SF	12/19/65	Tie	24-24	SF	11/29/99	Packers	20-3	SF
10/10/54	49ers	23-17	M	10/9/66	49ers	21-20	SF	10/15/00	Packers	31-28	GB
12/5/54	49ers	35-0	SF	12/4/66	Packers	20-7	M	1/13/02 (w)	Packers	25-15	GB
11/20/55	Packers	27-21	M	11/19/67	Packers	13-0	GB	12/15/02	Packers	20-14	SF
12/4/55	Packers	28-7	SF	12/1/68	49ers	27-20	SF	11/23/03	Packers	20-10	GB
11/18/56	49ers	17–16	GB	9/28/69	Packers	14–7	М	12/10/06	Packers	30-19	SF
12/8/56	49ers	38-20	SF	11/1/70	49ers	26-10	SF	11/22/09	Packers	30-24	GB
10/20/57	49ers	24-14	M	11/5/72	Packers	34-24	М	12/5/10	Packers	34-16	GB
12/15/57	49ers	27-20	SF	11/26/73	49ers	20-6	SF	9/9/12	49ers	30-22	GB
11/23/58	49ers	33-12	M	12/8/74	49ers	7–6	SF	1/12/13 (d)	49ers	45-31	SF
12/7/58	49ers	48-21	SF	9/12/76	49ers	26-14	GB	9/8/13	49ers	34-28	SF
10/11/59	Packers	21-20	GB	12/18/77	Packers	16–14	М	1/5/14 (w)	49ers	23-20	GB
12/13/59	Packers	36-14	SF	11/9/80	Packers	23-16	М	10/4/15	Packers	17–3	SF
10/23/60	Packers	41-14	M	10/18/81	49ers	13–3	М	10/15/18	Packers	33-30	GB
12/10/60	Packers	13-0	SF	10/26/86	49ers	31–17	М	11/24/19	49ers	37–8	SF
9/24/61	Packers	30-10	GB	12/6/87	49ers	23-12	GB	1/19/20 (c)	49ers	37-20	SF
12/10/61	49ers	22-21	SF	11/19/89	Packers	21–17	SF	11/5/20	Packers	34-17	SF
10/21/62	Packers	31–13	М	11/4/90	49ers	24-20	GB				
12/9/62	Packers	31-21	SF	1/6/96 (d)	Packers	27-17	SF				
(c) – NFC Cha	mpionship	(d) -	- NFC Divisional F	Playoff (1	w) – Wild Card	Game	(M) – Milwa	aukee (GB) -	– Green Bay		

Record: At Levi's Stadium: (2–2) Lambeau Field: (5–13) Points: At Levi's Stadium: (94–79) Lambeau Field: (345–446)

37		HOUSTON TEXANS Overall: 3–1 Houston Texans					Но	me: 2-0		Away: 1	–1
<u>Date</u>	Win	Score	<u>Location</u>	<u>Date</u>	<u>Win</u>	Score	Location	<u>Date</u>	<u>Win</u>	<u>Score</u>	<u>Location</u>
1/1/06	49ers	20-17 (OT)	SF	10/6/13	49ers	34-3	SF	12/10/17	49ers	26-16	Н
10/25/09	Texans	24-21	Н								

Record: At Levi's Stadium: (0-0) NRG Stadium: (1-1) Points: At Levi's Stadium: (0-0) NRG Stadium: (47-40)





Notion N												
11/28/55 49ers 30-27 8 12/18/60 49ers 30-47 5 5 97.568 Colls 47-14 5 17/28/60 49ers 47-14 47-14 47-14 47-14 47-14 47-14 47-14 47-14 47-14 47-14 47-14 47-14 47-14 47-14 47-14 47-14 47-14 47-14 47-14 47-14 47-14 47-14 47-14 47-14 47-14 47-14 47-14 47-14 47-14 47-14 47-14 47-14 47-14 47-14 47-14 47-14 47-14 47-14 47-14 47-14 47-14 47-14 47-14 47-14 47-14 47-14 47-14 47-14 47-14 47-14 47-14 47-14 47-14 47-14 47-14 47-14 47-14 47-14 47-14 47-14 47-14 47-14 47-14 47-14 47-14 47-14 47-14 47-14 47-14 47-14 47-14 47-14 47-14 47-14 47-14 47-14 47-14 47-14 47-14 47-14 47-14 47-14 47-14 47-14 47-14 47-14 47-14 47-14 47-14 47-14 47-14 47-14 47-14 47-14 47-14 47-14 47-14 47-14 47-14 47-14 47-14 47-14 47-14 47-14 47-14 47-14 47-14 47-14 47-14 47-14 47-14 47-14 47-14 47-14 47-14 47-14 47-14 47-14 47-14 47-14 47-14 47-14 47-14 47-14 47-14 47-14 47-14 47-14 47-14			INDIANAPO	DLIS COLTS		Overall: 1	18–26	Но	me: 11–11		Away: 7	–15
11/28/55 49ers 30-27 8 12/18/60 49ers 30-47 5 5 97.568 Colls 47-14 5 17/28/60 49ers 47-14 47-14 47-14 47-14 47-14 47-14 47-14 47-14 47-14 47-14 47-14 47-14 47-14 47-14 47-14 47-14 47-14 47-14 47-14 47-14 47-14 47-14 47-14 47-14 47-14 47-14 47-14 47-14 47-14 47-14 47-14 47-14 47-14 47-14 47-14 47-14 47-14 47-14 47-14 47-14 47-14 47-14 47-14 47-14 47-14 47-14 47-14 47-14 47-14 47-14 47-14 47-14 47-14 47-14 47-14 47-14 47-14 47-14 47-14 47-14 47-14 47-14 47-14 47-14 47-14 47-14 47-14 47-14 47-14 47-14 47-14 47-14 47-14 47-14 47-14 47-14 47-14 47-14 47-14 47-14 47-14 47-14 47-14 47-14 47-14 47-14 47-14 47-14 47-14 47-14 47-14 47-14 47-14 47-14 47-14 47-14 47-14 47-14 47-14 47-14 47-14 47-14 47-14 47-14 47-14 47-14 47-14 47-14 47-14 47-14 47-14 47-14 47-14 47-14 47-14 47-14 47-14 47-14 47-14 47-14 47-14 47-14 47-14 47-14 47-14 47-14 47-14 47-14 47-14	<u>Date</u>	Win	Score	Location	Date	<u>Win</u>	Score	Location	<u>Date</u>	Win	Score	Location
11/28/56 Colts		49ers			12/18/60	49ers		SF	9/15/68	Colts	27-10	
1211154 48ars 10-7 SF 1017162 48ars 21-13 8 111716763 48ars 22-17 SF		49ers			12/3/61					Colts		
11/27/55												
1211155 49818 35-24 SF 97.2783 Colts 20-14 SF 107.966 49818 33-14 SF 122756 49818 30-17 SF 1117.874 Colts 37-7 B 107.595 Colts 18-17 I I I I I I I I I												
12/256 49ers 20-17 B												
12/16/56 49ers 30-17 SF 111/84 Colts 37-7 B 10/15/95 Colts 27-21 B 11/28/94 Colts 14-3 SF 10/18/95 49ers 34-31 SF 10/18/95 49ers												SF
11/24/57 Colts 27-21 B												
128/67 49ers 17-13 5F 10/3/65 Colts 34-28 SF 10/3/65 Colts 34-14 SF 10/3/65 Colts 26-9 SF Colts 26-9 SF Colts 26-23 (0T) Colts												l er
11/30/58												or I
12/14/58 49ers 21-12 SF 9/25/68 Coits 36-14 B 11/1/09 Coits 18-14 I 11/22/59 Coits 45-14 B 11/26/67 Coits 30-14 SF 9/21/38 Coits 27-7 SF 12/5/59 Coits 41-7 B 10/81/7 Coits 26-23 (0T) I 11/27/60 After 30-22 B 11/26/67 Coits 26-9 SF I 10/81/7 Coits 26-23 (0T) I I 11/27/60 After 30-22 B 11/26/67 Coits 26-9 SF I 10/81/7 Coits 26-23 (0T) I I I I I I I I I												SE
11/22/99												
12/5/59												
Date Win Score Location Date Win Score Locatio		49ers	30-22		11/26/67	Colts					`	,
Date Win Score Location Date Win Score Locatio	(R) = Raltimo	re (I)	 Indiananolis 									
Date Win Score Location Date Da		.,				/\			()			
Date Win Score Location Date Win Score Locatio	Record: At	Levi's Stadi	um: (0–0)	Luca	s Oil Stadiur	n: (0–2)	Points:	At Levi's Stadiu	im: (0–0)	Luca	is Oil Stadium	: (37–44)
Second S	CO.	JA	ACKSONVIL	LE JAGUAR	s	Overall: 3	3–2	Но	me: 2–0		Away: 1	-2
Second S	Date	Win	Score	Location	Date	Win	Score	Location	Date	Win	Score	Location
12/18/05 Jaguars 10-9 J 10/27/13 49ers 42-10 London												
Neutral: 0-1	12/18/05	Jaguars	10-9	J	10/27/13	49ers	42-10	London				
Date Win Score Location Date Win Score Location Date Win Score Location 12/6/71 Chiefs 26-17 SF 9/11/94 Chiefs 24-17 KC 9/26/10 Chiefs 31-10 KC 10/5/75 49ers 20-3 KC 11/30/97 Chiefs 44-9 KC 10/5/14 49ers 22-17 SF 12/26/82 Aders 26-13 KC 11/12/00 49ers 21-7 SF 9/23/18 Chiefs 31-20 M Chiefs 44-9 KC 10/5/14 49ers 22-17 SF 42/26/82 Aders 26-13 KC 11/12/00 49ers 21-7 SF 9/23/18 Chiefs 38-27 KC 11/17/85 49ers 31-3 SF 11/10/02 49ers 17-13 SF 2/2/20 (s) Chiefs 31-20 M M 21/14/91 49ers 28-14 SF 10/17/06 Chiefs 41-0 KC M Arrowhead Stadium: (10-9 194) M M Arrowhead Stadium: (2-5) Points: At Levi's Stadium: (22-17) Arrowhead Stadium: (10-9 194) M Arrowhead Stadium: (10-9 194) M Arrowhead Stadium: (10-9 194) M Arrowhead Stadium: (10-9 11/13/88 Raiders 9-3 SF 10/8/06 49ers 34-20 SF 10/27/74 49ers 38-7 0 11/13/88 Raiders 9-3 SF 10/8/06 49ers 34-20 SF 11/47/9 Raiders 23-17 SF 10/8/00 Raiders 34-28 (0T) SF 12/7/14 Raiders 24-13 0 9/12/82 Alers 34-10 LA 11/3/02 49ers 34-20 (0T) SF 11/17/18 49ers 34-3 SF 11/13/02 49ers 34-20 SF 11/13/02 49ers 34-3 SF 11/13/03 Allegiant Stadium: (0-0) LOS ANGELES CHARGERS	Record: A	t Levi's Stad	ium: (1–0)	TIAA	Bank Field:	(0-2)	Points:	At Levi's Stadi	um: (44–33)	TIAA	Bank Field: (12–51)
Date Win Score Location Date Win Score Location Date Win Score Location 12/6/71 Chiefs 26-17 SF 9/11/94 Chiefs 24-17 KC 9/26/10 Chiefs 31-10 KC 10/5/75 49ers 20-3 KC 11/30/97 Chiefs 44-9 KC 10/5/14 49ers 22-17 SF 12/26/82 Aders 26-13 KC 11/12/00 49ers 21-7 SF 9/23/18 Chiefs 31-20 M Chiefs 44-9 KC 10/5/14 49ers 22-17 SF 42/26/82 Aders 26-13 KC 11/12/00 49ers 21-7 SF 9/23/18 Chiefs 38-27 KC 11/17/85 49ers 31-3 SF 11/10/02 49ers 17-13 SF 2/2/20 (s) Chiefs 31-20 M M 21/14/91 49ers 28-14 SF 10/17/06 Chiefs 41-0 KC M Arrowhead Stadium: (10-9 194) M M Arrowhead Stadium: (2-5) Points: At Levi's Stadium: (22-17) Arrowhead Stadium: (10-9 194) M Arrowhead Stadium: (10-9 194) M Arrowhead Stadium: (10-9 194) M Arrowhead Stadium: (10-9 11/13/88 Raiders 9-3 SF 10/8/06 49ers 34-20 SF 10/27/74 49ers 38-7 0 11/13/88 Raiders 9-3 SF 10/8/06 49ers 34-20 SF 11/47/9 Raiders 23-17 SF 10/8/00 Raiders 34-28 (0T) SF 12/7/14 Raiders 24-13 0 9/12/82 Alers 34-10 LA 11/3/02 49ers 34-20 (0T) SF 11/17/18 49ers 34-3 SF 11/13/02 49ers 34-20 SF 11/13/02 49ers 34-3 SF 11/13/03 Allegiant Stadium: (0-0) LOS ANGELES CHARGERS	الم		VANCAC CI	ITV CUIEEC		Overell, 7	7	Uemer E. 1	Λινισ		Noutra	J. O. 1
12/6/71			KANSAS GI	III UNIEFS		Overall: 7-	1	HUIIIE: 5-1	Awa	iy: 2–5	Neulla	II. U— I
10/5/75												
12/26/82 49ers 26-13 KC 11/12/00 49ers 21-7 SF 9/23/18 Chiefs 38-27 KC 11/17/18 49ers 31-3 SF 11/10/02 49ers 17-13 SF 2/2/20 (s) Chiefs 31-20 M 12/14/91 49ers 28-14 SF 10/1/06 Chiefs 41-0 KC KC (s) - Super Bowl LIV (M) - Hard Rock Stadium (Miami Gardens, FL) Record: At Levi's Stadium: (1-0) Arrowhead Stadium: (2-5) Points: At Levi's Stadium: (22-17) Arrowhead Stadium: (109-194) LAS VEGAS RAIDERS Dverall: 7-7 Home: 4-4 Away: 3-3												
11/17/85 49ers 31-3 SF 11/10/02 49ers 17-13 SF 2/2/20 (s) Chiefs 31-20 M												
12/14/91 49ers 28-14 SF 10/11/06 Chiefs 41-0 KC												
Record: At Levi's Stadium: (1-0) Arrowhead Stadium: (2-5) Points: At Levi's Stadium: (22-17) Arrowhead Stadium: (109-194)									<i>21212</i> 0 (S)	Cilleis	31-20	IVI
LAS VEGAS RAIDERS Detail: 7-7 Home: 4-4 Away: 3-3							41-0	NO				
LAS VEGAS RAIDERS Overall: 7-7 Home: 4-4 Away: 3-3					,	. ,	Dointo	At Louise Ctedi	um. (22, 17)	Arrough	and Ctadium	(100 104)
Date Win Score Location Date Win Score Location Date Win Score Location 12/20/70 49ers 38–7 0 11/13/88 Raiders 9–3 SF 10/8/06 49ers 34–20 SF 10/27/74 Raiders 35–24 SF 9/29/91 Raiders 12–6 LA 10/17/10 49ers 17–9 SF 11/4/79 Raiders 23–10 0 9/5/94 49ers 44–14 SF 12/7/14 Raiders 24–13 0 9/12/82 Raiders 23–17 SF 10/8/00 Raiders 34–28 (0T) SF 11/1/18 49ers 34–3 SF 9/22/85 49ers 34–10 LA 11/3/02 49ers 23–20 (0T) 0 11/1/18 49ers 34–3 SF 9/22/85 41 41 41 41 41 41 41 41 41 41 41 41 <th>necoru: A</th> <th>t Levi S Stau</th> <th>iuiii: (1–0)</th> <th>Arrowne</th> <th>au Stauluiii:</th> <th>(2-3)</th> <th>Politis:</th> <th>At Levi S Staul</th> <th>uiii: (22–17)</th> <th>AITOWIN</th> <th>au Staululli:</th> <th>(109–194)</th>	necoru: A	t Levi S Stau	iuiii: (1–0)	Arrowne	au Stauluiii:	(2-3)	Politis:	At Levi S Staul	uiii: (22–17)	AITOWIN	au Staululli:	(109–194)
12/20/70 49ers 38–7 0 11/13/88 Raiders 9–3 SF 10/8/06 49ers 34–20 SF 10/27/74 Raiders 35–24 SF 9/29/91 Raiders 12–6 LA 10/17/10 49ers 17–9 SF 11/4/79 Raiders 23–10 0 9/5/94 49ers 44–14 SF 12/7/14 Raiders 24–13 0 9/12/82 Raiders 23–17 SF 10/8/00 Raiders 34–28 (0T) SF 11/1/18 49ers 34–3 SF 9/22/85 49ers 34–10 LA 11/3/02 49ers 23–20 (0T) 0 11/1/18 49ers 34–3 SF (LA) – Los Angeles (O) – Oakland LOS ANGELES CHARGERS Overall: 7–8 Home: 3–3 Away: 3–5 Neutral: 1–0 Date Win Score Location Date Win Score Location May: 3–5			LAS VEGA	AS RAIDERS		Overall: 7	7–7	Но	me: 4–4		Away: 3	– 3
12/20/70 49ers 38–7 0 11/13/88 Raiders 9–3 SF 10/8/06 49ers 34–20 SF 10/27/74 Raiders 35–24 SF 9/29/91 Raiders 12–6 LA 10/17/10 49ers 17–9 SF 11/4/79 Raiders 23–10 0 9/5/94 49ers 44–14 SF 12/7/14 Raiders 24–13 0 9/12/82 Raiders 23–17 SF 10/8/00 Raiders 34–28 (0T) SF 11/1/18 49ers 34–3 SF 9/22/85 49ers 34–10 LA 11/3/02 49ers 23–20 (0T) 0 11/1/18 49ers 34–3 SF (LA) – Los Angeles (O) – Oakland LOS ANGELES CHARGERS Overall: 7–8 Home: 3–3 Away: 3–5 Neutral: 1–0 Date Win Score Location Date Win Score Location May: 3–5	<u>Date</u>	Win	Score	Location	<u>Date</u>	<u>Win</u>	Score	Location	<u>Date</u>	Win	Score	Location
10/27/74		49ers										
9/12/82 Raiders 23–17 SF 10/8/00 Raiders 34–28 (OT) SF 11/11/18 49ers 34–3 SF 9/22/85 49ers 34–10 LA 11/3/02 49ers 23–20 (OT) O Record: At Levi's Stadium: (1–0) Allegiant Stadium: (0–0) Points: At Levi's Stadium: 34–3) Allegiant Stadium: (0–0) LOS ANGELES CHARGERS Overall: 7–8 Home: 3–3 Away: 3–5 Neutral: 1–0 Date Win Score Location 9/17/72 49ers 34–3 SF 9/8/91 49ers 34–14 SF 11/17/02 Chargers 20–17 (OT) SD 12/5/76 Chargers 13–7 (OT) SD 12/11/94 49ers 38–15 SD 10/15/06 Chargers 48–19 SF 9/30/79 Chargers 31–9 SD 1/29/95 (s) 49ers 49–26 M 12/16/10 Chargers 34–7 SD 11/27/88 49ers 41–37 SF 11/23/97 49ers 17–10 SF 12/20/14 Chargers 38–35 (OT) SF 11/27/88 49ers 48–10 SD 12/3/00 49ers 45–17 SD 9/30/18 Chargers 29–27 LA (s) – Super Bowl XXIX (M) – Joe Robbie Stadium (Miami Gardens, FL) (LA) – Los Angeles (SD) – San Diego	10/27/74		35-24	SF	9/29/91	Raiders	12-6		10/17/10	49ers	17–9	SF
9/22/85 49ers 34–10 LA 11/3/02 49ers 23–20 (OT) 0 Record: At Levi's Stadium: (1-0) Allegiant Stadium: (0-0) Points: At Levi's Stadium: 34–3 Allegiant Stadium: (0-0)												
Record: At Levi's Stadium: (1-0) Allegiant Stadium: (0-0) Points: At Levi's Stadium: 34-3 Allegiant Stadium: (0-0)									11/1/18	49ers	34–3	SF
Record: At Levi's Stadium: (1-0) Allegiant Stadium: (0-0) Points: At Levi's Stadium: 34-3 Allegiant Stadium: (0-0)	9/22/85	49ers	34–10	LA	11/3/02	49ers	23–20	(OT) 0				
LOS ANGELES CHARGERS Dverall: 7-8 Home: 3-3 Away: 3-5 Neutral: 1-0	(LA) – Los An	geles (0,) – Oakland									
Date Win Score Location 9/17/72 49ers 34–3 SF 9/8/91 49ers 34–14 SF 11/17/02 Chargers 20–17 (0T) SD 12/5/76 Chargers 13–7 (0T) SD 12/11/94 49ers 38–15 SD 10/15/06 Chargers 48–19 SF 9/30/79 Chargers 31–9 SD 1/29/95 (s) 49ers 49–26 M 12/16/10 Chargers 34–7 SD 12/11/82 Chargers 41–37 SF 11/23/97 49ers 17–10 SF 12/20/14 Chargers 38–35 (0T) SF 11/27/88 49ers 48–10 SD 12/3/00 49ers 45–17 SD 9/30/18 Chargers 29–27 LA (s) – Super Bowl XXIX	Record: A	t Levi's Stad	ium: (1–0)	Alle	giant Stadiu	im: (0–0)	Points:	At Levi's Stadi	um: 34–3)	Alle	egiant Stadiur	n: (0–0)
9/17/72 49ers 34–3 SF 9/8/91 49ers 34–14 SF 11/17/02 Chargers 20–17 (OT) SD 12/5/76 Chargers 13–7 (OT) SD 12/11/94 49ers 38–15 SD 10/15/06 Chargers 48–19 SF 9/30/79 Chargers 31–9 SD 1/29/95 (s) 49ers 49–26 M 12/16/10 Chargers 34–7 SD 12/11/82 Chargers 41–37 SF 11/23/97 49ers 17–10 SF 12/20/14 Chargers 38–35 (OT) SF 11/27/88 49ers 48–10 SD 12/3/00 49ers 45–17 SD 9/30/18 Chargers 29–27 LA (s) - Super Bowl XXIX (M) - Joe Robbie Stadium (Miami Gardens, FL) (LA) - Los Angeles (SD) - San Diego		L	OS ANGELI	ES CHARGEF	RS	Overall: 7-8		Home: 3–3	Away	: 3–5	Neutral	: 1–0
9/17/72 49ers 34–3 SF 9/8/91 49ers 34–14 SF 11/17/02 Chargers 20–17 (OT) SD 12/5/76 Chargers 13–7 (OT) SD 12/11/94 49ers 38–15 SD 10/15/06 Chargers 48–19 SF 9/30/79 Chargers 31–9 SD 1/29/95 (s) 49ers 49–26 M 12/16/10 Chargers 34–7 SD 12/11/82 Chargers 41–37 SF 11/23/97 49ers 17–10 SF 12/20/14 Chargers 38–35 (OT) SF 11/27/88 49ers 48–10 SD 12/3/00 49ers 45–17 SD 9/30/18 Chargers 29–27 LA (s) - Super Bowl XXIX (M) - Joe Robbie Stadium (Miami Gardens, FL) (LA) - Los Angeles (SD) - San Diego	<u>Date</u>	Win	Score	Location	<u>Date</u>	<u>Win</u>	Score	Location	<u>Date</u>	Win	Score	Location
12/5/76 Chargers 13-7 (OT) SD 12/11/94 49ers 38-15 SD 10/15/06 Chargers 48-19 SF 9/30/79 Chargers 31-9 SD 1/29/95 (s) 49ers 49-26 M 12/16/10 Chargers 34-7 SD 12/11/82 Chargers 41-37 SF 11/23/97 49ers 17-10 SF 12/20/14 Chargers 38-35 (OT) SF 11/27/88 49ers 48-10 SD 12/3/00 49ers 45-17 SD 9/30/18 Chargers 29-27 LA (s) - Super Bowl XXIX (M) - Joe Robbie Stadium (Miami Gardens, FL) (LA) - Los Angeles (SD) - San Diego												
12/11/82 Chargers 41–37 SF 11/23/97 49ers 17–10 SF 12/20/14 Chargers 38–35 (OT) SF 11/27/88 49ers 48–10 SD 12/3/00 49ers 45–17 SD 9/30/18 Chargers 29–27 LA (s) – Super Bowl XXIX (M) – Joe Robbie Stadium (Miami Gardens, FL) (LA) – Los Angeles (SD) – San Diego		Chargers	13-7 (OT) SD	12/11/94	49ers	38-15		10/15/06	Chargers	48–19	
11/27/88 49ers 48–10 SD 12/3/00 49ers 45–17 SD 9/30/18 Chargers 29–27 LA (s) – Super Bowl XXIX (M) – Joe Robbie Stadium (Miami Gardens, FL) (LA) – Los Angeles (SD) – San Diego		•				• •				•		
(s) — Super Bowl XXIX (M) — Joe Robbie Stadium (Miami Gardens, FL) (LA) — Los Angeles (SD) — San Diego		•								•	,	,
							45–17	SD	9/30/18	Chargers	29–27	LA
Record: At Levi's Stadium: (0-1)SoFi Stadium: (0-0)Points: At Levi's Stadium: (35-38)SoFi Stadium: (0-0)	(s) – Super Bo	owl XXIX	(M)	– Joe Robbie Stad	dium (Miami Ga	ardens, FL)	(LA) -	- Los Angeles	(SD)	– San Diego		
	Record: A	t Levi's Stad	ium: (0-1)	SoF	i Stadium: ((0-0)	Points:	At Levi's Stadi	um: (35–38)	SoFi S	Stadium: (0-0)



4		LOS ANGE	LES RAMS		Overall	: 73–67–3	Hom	e: 36-34-2		Away: 37–33	3–1
ate	Win	Score	<u>Location</u>	<u>Date</u>	Win	Score	Location	<u>Date</u>	Win	<u>Score</u>	Location
0/1/50	Rams	35–14	SF	10/20/74	Rams	37–14	LA	10/12/97	49ers	15–12	SF
1/5/50	Rams	28-21	LA	11/4/74	Rams	15–13	SF	10/25/98	49ers	28–10	SL
0/28/51	49ers	44–17	SF	9/28/75	Rams	23–14	SF	12/27/98	49ers	38–19	SF
1/4/51	Rams	23–16	LA	11/9/75	49ers	24–23	LA	10/10/99	Rams	42–20	SL
1/23/52	Rams	35–9	LA	10/11/76	49ers	16–0	LA	11/21/99	Rams	23–7	SF
1/30/52	Rams	34-21	SF	11/21/76	Rams	23–3	SF	9/17/00	Rams	41–24	SL
0/4/53	49ers	31-30	SF	10/2/77	Rams	34–14	LA	10/29/00	Rams	34–24	SF
1/8/53	49ers	31–27	LA	11/20/77	Rams	23–10	SF	9/23/01	Rams	30–26	SF
0/3/54	Tie	24–24	LA	10/8/78	Rams	27–10	LA	12/9/01	Rams	27–14	SL
1/7/54	Rams	42-34	SF	11/19/78	Rams	31–28	SF	10/6/02	49ers	37–13	SF
/25/55	Rams	23–14	SF	9/16/79	Rams	27–24	LA	12/30/02	Rams	31–20	SL
1/6/55	Rams	27–14	LA	11/25/79	Rams	26–20	SF	9/14/03	Rams	27-24 (OT)	SL
0/7/56	49ers	33–30	SF	10/5/80	Rams	48–26	Α	11/2/03	49ers	30–10	SF
1/11/56	Rams	30–6	LA	10/19/80	Rams	31–17	SF	10/3/04	Rams	24–14	SF
0/6/57	49ers	23–20	SF	10/25/81	49ers	20–17	SF	12/5/04	Rams	16–6	SL
1/10/57	Rams	37–24	LA	11/22/81	49ers	33–31	Α	9/11/05	49ers	28–25	SF
0/5/58	Rams	33–3	SF	12/2/82	49ers	30–24	Α	12/24/05	49ers	24–20	SL
1/9/58	Rams	56–7	LA	1/2/83	Rams	21–20	SF	9/17/06	49ers	20-13	SF
0/4/59	49ers	34-0	SF	10/9/83	Rams	10–7	SF	11/26/06	Rams	20–17	SL
1/8/59	49ers	24–16	LA	10/23/83	49ers	45–35	Α	9/16/07	49ers	17–16	SL
0/2/60	49ers	13–9	SF	10/28/84	49ers	33-0	Α	11/18/07	Rams	13–9	SF
2/4/60	49ers	23–7	LA	12/14/84	49ers	19–16	SF	11/16/08	49ers	35–16	SF
0/8/61	49ers	35-0	SF	10/27/85	49ers	28-14	Α	12/21/08	49ers	17–16	SL
1/12/61	Rams	17–7	LA	12/9/85	Rams	27-20	SF	10/4/09	49ers	35-0	SF
0/27/62	Rams	28-14	SF	9/14/86	Rams	16–13	Α	1/3/10	49ers	28–6	SL
1/18/62	49ers	24-17	LA	12/19/86	49ers	24–14	SF	11/14/10	49ers	23-20 (OT)	SF
0/27/63	Rams	28-21	LA	11/1/87	49ers	31–10	Α	12/26/10	Rams	25-17	SL
2/1/63	Rams	21–17	SF	12/27/87	49ers	48-0	SF	12/4/11	49ers	26-0	SF
0/18/64	Rams	42-14	LA	10/16/88	49ers	24-21	Α	1/1/12	49ers	34–27	SL
2/6/64	49ers	28–7	SF	12/18/88	Rams	38-16	SF	11/11/12	Tie	24-24 (OT)	SF
0/17/65	49ers	45-21	LA	10/1/89	Rams	13–12	SF	12/2/12	Rams	16-13 (OT)	SL
1/21/65	49ers	30-27	SF	12/11/89	49ers	30-27	Α	9/26/13	49ers	35-11	SL
/30/66	Rams	34-3	LA	1/14/90 (c)	49ers	30-3	SF	12/1/13	49ers	23-13	SF
1/6/66	49ers	21–13	SF	11/25/90	Rams	28-17	SF	10/13/14	49ers	31–17	SL
0/8/67	49ers	27-24	LA	12/17/90	49ers	26-10	Α	11/2/14	Rams	13–10	SF
1/5/67	Rams	17–7	SF	9/22/91	49ers	27-10	SF	11/1/15	Rams	27–6	SL
0/6/68	Rams	24-10	LA	11/25/91	49ers	33-10	Α	1/3/16	49ers	19-16 (OT)	SF
1/17/68	Tie	20-20	SF	10/4/92	49ers	27-24	SF	9/12/16	49ers	28-0	SF
0/12/69	Rams	27-21	SF	11/22/92	49ers	27-10	Α	12/24/16	49ers	22-21	LA
1/9/69	Rams	41-30	LA	10/31/93	49ers	40-17	SF	9/21/17	Rams	41-39	SF
0/11/70	49ers	20-6	LA	11/28/93	49ers	35-10	Α	12/31/17	49ers	34-13	LA
1/29/70	Rams	30-13	SF	9/18/94	49ers	34-19	Α	10/21/18	Rams	39-10	SF
0/10/71	Rams	20-13	SF	11/20/94	49ers	31-27	SF	12/30/18	Rams	48-32	LA
1/21/71	Rams	17–6	LA	10/22/95	49ers	44-10	SLB	10/13/19	49ers	20-7	LA
0/8/72	Rams	31-7	LA	11/26/95	49ers	41-13	SF	12/21/19	49ers	34-31	SF
2/4/72	Rams	26-16	SF	9/8/96	49ers	34-0	SF	10/18/20	49ers	24-16	SF
/30/73	Rams	40-20	SF	10/6/96	49ers	28-11	SL	10/29/20	49ers	23-20	LA
1/18/73	Rams	31-13	LA	9/7/97	49ers	30-10	SL				
	ampionship Gai	me // //\	- Los Angeles	(A) – Anahein		(SL) – St. Louis		ch Memorial Stadiui	n		
- IVI U UIIA	принани ча	IIIO (LA)	LUS AHYCICS	(A) — Allailelli		(OL) — St. LOUIS	(OLD) — BUS	on momonai siaului			
ecord: A	t Levi's Stac	dium: (4–3)	SoFi Stadi	um: (1–0)		Points: At	Levi's Stadiu	ı m: (164–156)	SoFi S	tadium: (23-20)	

C									
<u>Score</u>	<u>Location</u>	<u>Date</u>	<u>Win</u>	Score	Location	<u>Date</u>	<u>Win</u>	Score	Location
21–13	M	9/28/86	49ers	31-16	М	12/14/08	Dolphins	14-9	M
19–15	SF	12/6/92	49ers	27-3	SF	12/9/12	49ers	27-13	SF
17–13	M	11/20/95	49ers	44-20	М	11/27/16	Dolphins	31-24	M
20-17	SF	12/16/01	49ers	21-0	SF	10/11/20	Dolphins	43-17	SF
38-16	ST	11/28/04	Dolphins	24-17	SF				
(ST)) – Stanford Stadiu	um (Stanford, CA))						
	21–13 19–15 17–13 20–17 38–16	3 21–13 M 3 19–15 SF 3 17–13 M 3 20–17 SF 38–16 ST	S 21–13 M 9/28/86 S 19–15 SF 12/6/92 S 17–13 M 11/20/95 S 20–17 SF 12/16/01 38–16 ST 11/28/04	S 21–13 M 9/28/86 49ers S 19–15 SF 12/6/92 49ers S 17–13 M 11/20/95 49ers S 20–17 SF 12/16/01 49ers	8 21-13 M 9/28/86 49ers 31-16 8 19-15 SF 12/6/92 49ers 27-3 8 17-13 M 11/20/95 49ers 44-20 8 20-17 SF 12/16/01 49ers 21-0 38-16 ST 11/28/04 Dolphins 24-17	8 21-13 M 9/28/86 49ers 31-16 M 8 19-15 SF 12/6/92 49ers 27-3 SF 8 17-13 M 11/20/95 49ers 44-20 M 8 20-17 SF 12/16/01 49ers 21-0 SF 38-16 ST 11/28/04 Dolphins 24-17 SF	8 21-13 M 9/28/86 49ers 31-16 M 12/14/08 8 19-15 SF 12/6/92 49ers 27-3 SF 12/9/12 8 17-13 M 11/20/95 49ers 44-20 M 11/27/16 8 20-17 SF 12/16/01 49ers 21-0 SF 10/11/20 38-16 ST 11/28/04 Dolphins 24-17 SF	8 21-13 M 9/28/86 49ers 31-16 M 12/14/08 Dolphins 8 19-15 SF 12/6/92 49ers 27-3 SF 12/9/12 49ers 8 17-13 M 11/20/95 49ers 44-20 M 11/27/16 Dolphins 8 20-17 SF 12/16/01 49ers 21-0 SF 10/11/20 Dolphins 38-16 ST 11/28/04 Dolphins 24-17 SF	8 21-13 M 9/28/86 49ers 31-16 M 12/14/08 Dolphins 14-9 8 19-15 SF 12/6/92 49ers 27-3 SF 12/9/12 49ers 27-13 8 17-13 M 11/20/95 49ers 44-20 M 11/27/16 Dolphins 31-24 8 20-17 SF 12/16/01 49ers 21-0 SF 10/11/20 Dolphins 43-17 38-16 ST 11/28/04 Dolphins 24-17 SF

Points: At Levi's Stadium: (17–43) Hard Rock Stadium: (77–65) **Record: At Levi's Stadium:** (0-1) Hard Rock Stadium: (1-2)





		MINNESOT	A VIKINGS		Overall:	24-23-1	Но	me: 15–8–1		Away: 9)–15
<u>Date</u>	<u>Win</u>	<u>Score</u>	Location	<u>Date</u>	<u>Win</u>	Score	Location	<u>Date</u>	<u>Win</u>	Score	Location
10/15/61	49ers	38-24	M	11/7/71	49ers	13-9	M	9/15/91	Vikings	17–14	M
11/26/61	49ers	38-28	SF	12/16/72	49ers	20-17	SF	12/13/92	49ers	20-17	M
9/30/62	49ers	21-7	SF	10/14/73	Vikings	17–13	SF	10/3/93	49ers	38-19	SF
12/2/62	49ers	35-12	M	9/21/75	Vikings	27-17	M	12/26/94	Vikings	21-14	M
9/15/63	Vikings	24-20	SF	11/29/76	49ers	20-16	SF	12/18/95	49ers	37-30	SF
9/29/63	Vikings	45-14	M	12/4/77	Vikings	28-27	M	12/7/97	49ers	28-17	SF
10/25/64	Vikings	27-22	SF	9/2/79	Vikings	28-22	M	1/3/98 (d)	49ers	38-22	SF
11/8/64	Vikings	24–7	M	9/8/83	49ers	48-17	M	10/24/99	Vikings	40-16	M
10/24/65	Vikings	42-41	SF	12/8/84	49ers	51-7	SF	9/28/03	Vikings	35–7	M
11/28/65	49ers	45-24	M	9/8/85	Vikings	28-21	M	11/5/06	49ers	9-3	SF
9/11/66	Tie	20-20	SF	10/12/86	Vikings	27-24 (OT)) SF	12/9/07	Vikings	27–7	SF
10/30/66	Vikings	28-3	M	1/9/88 (d)	Vikings	36-24	SF	9/27/09	Vikings	27-24	M
9/17/67	49ers	27-21	M	10/30/88	49ers	24-21	SF	9/23/12	Vikings	24-13	M
12/8/68	Vikings	30-20	SF	1/1/89 (d)	49ers	34-9	SF	9/14/15	49ers	20-3	SF
12/14/69	Vikings	10-7	M	1/6/90 (d)	49ers	41-13	SF	9/9/18	Vikings	24-16	M
12/27/70	(d) 49ers	17-14	М	12/30/90	49ers	20-17	M	1/11/20 (d)	49ers	27-10	SF
(d) – NFC Div	visional Playoff										
Record: A	t Levi's Stad	ium: (2–0)	U.S. Banl	k Stadium: (0-1	1)	Points: At	Levi's Stadiu	ı m: (47–13)	U.S. Bar	nk Stadium: (16–24)

*	NE	W ENGLA	ND PATRIOT	S	Overall:	9–5	Но	me: 4-2		Away: 5	i – 3
<u>Date</u>	Win	Score	Location	<u>Date</u>	<u>Win</u>	<u>Score</u>	Location	<u>Date</u>	<u>Win</u>	Score	Location
10/31/71	49ers	27-10	SF	10/22/89	49ers	37-20	S	10/5/08	Patriots	30-21	SF
10/26/75	Patriots	24-16	NE	10/11/92	49ers	24-12	NE	12/16/12	49ers	41-34	NE
11/30/80	49ers	21-17	SF	9/17/95	49ers	28-3	SF	11/20/16	Patriots	30-17	SF
10/2/83	49ers	33-13	NE	12/20/98	Patriots	24-21	NE	10/25/20	49ers	33-6	NE
12/14/86	49ers	29-24	NE	1/2/05	Patriots	21-7	NE				
(S) – Stanford	i, CA										

GS		NEW ORLEAN	IS SAINTS		Overall	49–27–2	Но	me: 23–12–	2	Away: 26	–15
Date	Win	Score	Location	<u>Date</u>	Win	Score	Location	<u>Date</u>	Win	Score	Location
10/22/67	49ers	27-13	SF	11/28/82	Saints	23-20	SF	10/29/95	Saints	11–7	SF
11/23/69	Saints	43-38	NO	10/16/83	49ers	32-13	NO	9/1/96	49ers	27-11	SF
10/18/70	Tie	20-20	SF	11/13/83	49ers	27-0	SF	11/3/96	49ers	24-17	NO
12/13/70	49ers	38-27	NO	09/16/84	49ers	30-20	SF	9/14/97	49ers	33-7	SF
9/26/71	49ers	38-20	NO	11/25/84	49ers	35-3	NO	10/26/97	49ers	23-0	NO
11/14/71	Saints	26-20	SF	9/29/85	Saints	20-17	SF	10/11/98	49ers	31-0	NO
10/1/72	49ers	37–2	NO	12/15/85	49ers	31-19	NO	11/22/98	49ers	31-20	SF
10/22/72	Tie	20-20	SF	9/21/86	49ers	26-17	SF	09/19/99	49ers	28-21	SF
10/21/73	49ers	40-0	SF	11/2/86	Saints	23-10	NO	11/14/99	Saints	24–6	NO
12/9/73	Saints	16-10	NO	10/25/87	49ers	24-22	NO	11/5/00	Saints	31–15	NO
9/15/73	49ers	17–13	NO	11/15/87	Saints	26-24	SF	12/10/00	Saints	31-27	SF
12/15/74	49ers	35-21	SF	9/4/88	49ers	34-33	NO	11/11/01	49ers	28-27	SF
10/19/75	49ers	35-21	SF	12/11/88	49ers	30-17	SF	1/6/02	49ers	38-0	NO
11/23/75	49ers	16–6	NO	10/8/89	49ers	24-20	NO	10/20/02	Saints	35-27	NO
10/17/76	49ers	33–3	SF	11/6/89	49ers	31–13	SF	9/19/04	Saints	30-27	NO
12/12/76	49ers	27–7	NO	9/10/90	49ers	13–12	NO	12/3/06	Saints	34-10	NO
11/13/77	49ers	10-7 (OT)	NO	12/23/90	Saints	13-10	SF	10/28/07	Saints	31–10	SF
11/27/77	49ers	20-17	SF	11/10/91	Saints	10-3	NO	9/28/08	Saints	31–17	NO
10/15/78	Saints	14–7	SF	12/1/91	49ers	38-24	SF	9/20/10	Saints	25-22	SF
12/3/78	Saints	24-13	NO	9/27/92	49ers	16-10	NO	1/14/12 (d)	49ers	36-32	SF
9/23/79	Saints	30-21	SF	11/15/92	49ers	21-20	SF	11/25/12	49ers	31-21	NO
11/11/79	Saints	31-20	NO	9/26/93	Saints	16–13	NO	11/17/13	Saints	23-20	NO
9/7/80	49ers	26-23	NO	11/22/93	49ers	42-7	SF	11/9/14	49ers	27-24 (OT)	NO
12/7/80	49ers	38-35 (OT)	SF	9/25/94	49ers	24-13	SF	11/6/16	Saints	41-23	SF
9/27/81	49ers	21-14	SF	11/28/94	49ers	35-14	NO	12/8/19	49ers	48-46	NO
12/20/81	49ers	21–17	NO	9/3/95	49ers	24-22	NO	11/15/20	Saints	27-13	NO
(d) – NFC Divi	isional Playoff	:									

Record: At Levi's Stadium: (0-1) Caesars Superdome: (21-13) Points: At Levi's Stadium: (23-41) Caesars Superdome: (784-675)



nu		NEW YOR	RK GIANTS		Overall:	21–21	Но	me: 12–10		Away: 9-	11
Data	Win			Data				<u> </u>	Win		
<u>Date</u> 11/9/52	<u>Win</u> Giants	<u>Score</u> 23–14	<u>Location</u> NY	<u>Date</u> 10/8/84	<u>Win</u> 49ers	<u>Score</u> 31–10	<u>Location</u> NY	<u>Date</u> 11/30/98	<u>Win</u> 49ers	<u>Score</u> 31–7	Location SF
9/30/56	Giants	23–14 38–21	SF		(d) 49ers	21-10	SF	9/5/02	49ers 49ers	31-7 16-13	NY
12/1/57	49ers	27–17	NY		(w) Giants	17-3	NY	1/5/03 (w)	49ers	39–38	SF
9/25/60	Giants	21–19	SF	12/1/86	Giants	21–17	SF	11/6/05	Giants	24–6	SF
11/17/63	Giants	48–14	NY	1/4/87 (d)		49–3	NY	10/21/07	Giants	33–15	NY
10/20/68	49ers	26–10	NY	10/5/87	49ers	41–21	NY	10/19/08	Giants	29–17	NY
10/15/72	Giants	23–17	SF	9/11/88	49ers	20–17	NY	11/13/11	49ers	27–20	SF
12/21/75	Giants	26-23	SF	11/27/89	49ers	34-24	SF	1/22/12 (c)	Giants	20-17 (OT)	
10/16/77	Giants	20-17	NY	12/3/90	49ers	7–3	SF	10/14/12	Giants	26–3	SF
9/24/78	Giants	27-10	NY	1/20/91 (d) Giants	15-13	SF	11/16/14	49ers	16-10	NY
10/14/79	Giants	32-16	NY	9/2/91	Giants	16-14	NY	10/11/15	Giants	30-27	NY
11/23/80	49ers	12-0	SF	9/6/92	49ers	31-14	NY	11/12/17	49ers	31-21	SF
11/29/81	49ers	17-10	SF	1/15/94 (d	l) 49ers	44-3	SF	11/12/18	Giants	27-23	SF
1/3/82 (d)	49ers	38-24	SF	10/1/95	49ers	20-6	SF	9/27/20	49ers	36-9	NY
(d) — NFC Divis	ional Playoff	(c)	- NFC Champions	ship Game	(w) – Wild Card	l Game					
Record: At	Levi's Stadi	ium: (1–1)	MetL	ife Stadium: (2	2–1)	Points:	At Levi's Stadi	um: (54–48)	Metl	_ife Stadium: (7	9–49)
						•					
JETS.		NEW YO	RK JETS		Overall:	11–3	Но	me: 4-2		Away: 7-	1
<u>Date</u>	Win	Score	Location	Date	Win	Score	Location	Date	Win	Score	Location

		NEW YU	RK JETS		Overall	: 11–3	Но	me: 4-2		Away: 7–	1
Date V	<u>Win</u>	Score	Location	<u>Date</u>	Win	Score	Location	<u>Date</u>	Win	Score	Location
11/28/71 4	49ers	24-21	NY	10/29/89	49ers	23-10	NY	12/7/08	49ers	24-14	SF
10/3/76 4	49ers	17–6	SF	9/20/92	49ers	31-14	NY	9/30/12	49ers	34-0	NY
9/21/80 4	49ers	32-27	NY	9/6/98	49ers	36-30 (OT)	SF	12/11/16	Jets	23-17 (OT)	SF
10/30/83 J	Jets	27-13	SF	10/1/01	49ers	19–17	NY	9/20/20	49ers	31–13	NY
12/7/86 4	49ers	24-10	SF	10/17/04	Jets	22-14	NY				

	7	PHILADELP	HIA EAGLE	S	Overall:	19–14–1	Но	me: 9–9		Away: 1	0–5–1
Date	Win	Score	Location	Date	Win	Score	Location	<u>Date</u>	Win	Score	Location
10/6/51	Eagles	21-14	Р	9/3/83	Eagles	22-17	SF	12/21/03	49ers	31-28 (0	T) P
9/27/51	49ers	31-21	SF	9/23/84	49ers	21-9	Р	9/18/05	Eagles	42–3	P
11/25/56	Tie	10-10	Р	11/3/85	49ers	24-13	SF	9/24/06	Eagles	38-24	SF
10/19/58	49ers	30-24	Р	9/24/89	49ers	38-28	Р	10/12/08	Eagles	40-26	SF
9/27/59	49ers	24-14	SF	10/27/91	49ers	23-7	Р	12/20/09	Eagles	27-13	Р
9/20/64	49ers	28-24	Р	11/29/92	49ers	20-14	SF	10/10/10	Eagles	27-24	SF
11/20/66	Eagles	35-34	SF	1/3/94	Eagles	37-34 (OT)) SF	10/2/11	49ers	24-23	Р
10/15/67	49ers	28-27	Р	10/2/94	Eagles	40–8	SF	9/28/14	49ers	26-21	SF
12/21/69	49ers	14-13	SF	12/29/96	(w) 49ers	14-0	SF	10/29/17	Eagles	33-10	Р
10/3/71	49ers	31-3	Р	11/10/97	49ers	24-12	Р	10/4/20	Eagles	25-20	SF
12/2/73	49ers	38-28	SF	12/22/01	49ers	13–3	SF		-		
11/30/75	Eagles	27-17	Р	11/25/02	Eagles	38-17	SF				
(w) – Wild Car	rd Game			-	· ·			-			
Record: A	t Levi's Stadi	ium: (1–1)	Line	coln Financia	l Field: (2-3)	Points: At	t Levi's Stadi	um: (46–46)	Lincoln	Financial Field	d: (81–153)

Stoolers	PI	TTSBURG	H STEELERS		Overall:	12–10	Но	me: 6–5		Away: 6	– 5
Date	Win	Score	Location	<u>Date</u>	<u>Win</u>	Score	Location	Date	Win	Score	Location
10/14/51	49ers	28-24	Р	9/19/77	Steelers	27-0	Р	11/7/99	Steelers	27-6	SF
12/7/52	Steelers	24-7	SF	11/27/78	Steelers	24-7	SF	11/17/03	49ers	30-14	SF
11/20/54	49ers	31-3	Р	11/1/81	49ers	17-14	Р	9/23/07	Steelers	37-16	Р
9/28/58	49ers	23-20	SF	10/14/84	Steelers	20-17	SF	12/19/11	49ers	20-3	SF
10/29/61	Steelers	20-10	Р	9/13/87	Steelers	30-17	Р	9/20/15	Steelers	43-18	Р
9/26/65	49ers	27-17	SF	10/21/90	49ers	27-7	SF	9/22/19	49ers	24-20	SF
11/24/68	49ers	45-28	Р	9/5/93	49ers	24-13	Р				
12/15/73	Steelers	37–14	SF	12/15/96	49ers	25–15	Р				
Record: /	At Levi's Stadiı	um: (1–0)	Heir	nz Field: (0-2)		Points:	At Levi's Stadi	um: (24–20)	Hein	z Field: (34–	80)



					•						
	SI	ATTLE	SEAHAWKS		Overall:	17–28		Home: 9-12		Away: 8	3–16
<u>Date</u>	<u>Win</u>	<u>Score</u>	Location	<u>Date</u>	<u>Win</u>	<u>Score</u>	Location	<u>Date</u>	<u>Win</u>	Score	Location
9/26/76	49ers	37–21	S	12/14/06	49ers	24–14	S	1/19/14 (c)	Seahawks	23–17	S
10/7/79	Seahawks	35–24	SF	9/30/07	Seahawks	23–3	SF	11/27/14	Seahawks	19–3	SF
11/25/85	49ers	19–6	SF	11/12/07	Seahawks	24-0	S	12/14/14	Seahawks	17–7	S
9/25/88	49ers	38-7	S	9/14/08	49ers	33–30 (0		10/22/15	Seahawks	20-3	SF
12/8/91	49ers	24–22	S	10/26/08	Seahawks	34–13	SF	11/22/15	Seahawks	29–13	S
12/21/97	Seahawks	38–9 28–21	S	9/20/09	49ers Seahawks	23–10	SF	9/25/16	Seahawks	37–18 25–23	S SF
10/14/02 12/1/02	49ers 49ers	28–21 31–24	S SF	12/6/09 9/12/10	Seanawks Seahawks	20–17 31–6	S S	1/1/17 9/17/17	Seahawks Seahawks	25–23 12–9	SF S
10/12/03	Seahawks	20–19	Sr S	12/12/10	49ers	31–6 40–21	SF	11/26/17	Seahawks	12–9 24–13	SF
12/27/03	Seahawks	24–17	SF	9/11/11	49ers	33–17	SF	12/2/18	Seahawks	43–16	S
9/26/04	Seahawks	34-0	S	12/24/11	49ers	19–17	S	12/16/18	49ers	26–23 (
11/7/04	Seahawks	42–27	SF	10/18/12	49ers	13–6	SF	11/11/19	Seahawks	27-24 (,
11/20/05	Seahawks	27–25	SF	12/23/12	Seahawks	42–13	S	12/29/19	49ers	26–21	S
12/11/05	Seahawks	41–3	S	9/15/13	Seahawks	29–3	S	11/1/20	Seahawks	37–27	S
11/19/06	49ers	20-14	SF	12/8/13	49ers	19–17	SF	1/3/21	Seahawks	26–23	SF*
(c) - NFC Chan	npionship Game	(*)) – State Farm Stad	dium (Arizona)							
Record: At	Levi's Stadiuı	m: (1–5)	L	umen Field: (5–1	5)	Points: /	At Levi's Stadi	ium: (92–138)	Lume	en Field: (2	98–542)
	TAM	ΙΡΔ ΚΔΥ	BUCCANEER	RS P	Overall:	18_7		Home: 12-3		Away: 6	<u>-4</u>
Date	<u>Win</u>	Score	<u>Location</u>	<u>Date</u>	<u>Win</u>	Score	<u>Location</u>	Date	<u>Win</u>	Score	Location
10/30/77	49ers	20–10	SF	11/18/90	49ers	31–7	SF	12/23/07	49ers	21–19	SF
12/10/78	49ers	6–3	SF	12/19/92	49ers	21–14	SF	11/21/10	Bucs	21-0	SF
12/9/79	49ers	23–7	SF	11/14/93	49ers	45–21	TB	10/9/11	49ers	48-3	SF
10/26/80	Bucs	24–23	SF	10/23/94	49ers	41–16	SF	12/15/13	49ers	33–14	TB
12/4/83	49ers	35–21	SF SF	8/31/97	Bucs	13–6	TB	10/23/16	Bucs	34–17	SF
11/18/84 9/7/86	49ers 49ers	24–17 31–7	SF TB	1/12/03 (d) 10/19/03	Bucs 49ers	31–6 24–7	TB SF	11/25/18 9/8/19	Bucs 49ers	27–9 31–17	TB TB
9/7/86	49ers 49ers	31- <i>1</i> 24-10	TB	10/19/03	49ers Bucs	24- <i>7</i> 35-3	SF TB	9/0/19	49618	31-17	ID
9/17/89	49ers 49ers	20–16	TB	10/30/05	49ers	35–3 15–10	SF				
(d) – NFC Divis		20-10	טו	10/30/03	43613	15-10	OI .	•			
					(0, 0)						(00 101)
Record: At	Levi's Stadiui	m: (0–1)	Raymo	ond James Stadii	u m: (2–3)	Points: A	At Levi's Stadi	ium: (17—34) Ra	aymond Jan	ıes Stadiuı	n: (82–124)
Record: At			<u> </u>	ond James Stadii			At Levi's Stadi		aymond Jan		
Record: At			Raymo SEE TITANS	ond James Stadi	Overall:		At Levi's Stadi	ium: (17–34) Ra		Away: 5	
			<u> </u>	ond James Stadio			At Levi's Stadi				
Date 11/15/70) TI	ENNESS	Location		Overall:	9–5		Home: 4–3		Away: 5	Location
Date 11/15/70 12/7/75) TI	ENNESS Score	SEE TITANS Location	<u>Date</u>	Overall:	9–5 <u>Score</u> 27–20 24–21	Location SF H	Home: 4–3	Win	Away: 5	5–2
Date 11/15/70 12/7/75 9/17/78	Win 49ers	Score 30–20 27–13 20–19	Location H SF H	<u>Date</u> 11/8/87 10/7/90 12/25/93	Overall: Win 49ers 49ers Oilers	9–5 Score 27–20 24–21 10–7	Location SF	Date 11/27/05 11/08/09 10/20/13	Win Titans	Score 33–22 34–27 31–17	Location T SF T
Date 11/15/70 12/7/75 9/17/78 12/13/81	Win 49ers Oilers	Score 30–20 27–13 20–19 28–6	Location H SF H SF	<u>Date</u> 11/8/87 10/7/90 12/25/93 10/27/96	Overall: Win 49ers 49ers Oilers 49ers	9-5 Score 27-20 24-21 10-7 10-9	Location SF H SF H	Home: 4–3 Date	Win Titans Titans	Away: 5 Score 33–22 34–27	Location T SF
Date 11/15/70 12/7/75 9/17/78 12/13/81 10/21/84	Win 49ers Oilers Oilers	Score 30–20 27–13 20–19	Location H SF H	<u>Date</u> 11/8/87 10/7/90 12/25/93	Overall: Win 49ers 49ers Oilers	9–5 Score 27–20 24–21 10–7	Location SF H SF	Date 11/27/05 11/08/09 10/20/13	Win Titans Titans 49ers	Score 33–22 34–27 31–17	Location T SF T
Date 11/15/70 12/7/75 9/17/78 12/13/81 10/21/84 (H) – Houston	Win 49ers Oilers Oilers 49ers 49ers	Score 30–20 27–13 20–19 28–6 34–21	Location H SF H SF	Date 11/8/87 10/7/90 12/25/93 10/27/96 10/3/99	Win 49ers 49ers Oilers 49ers 49ers	Score 27–20 24–21 10–7 10–9 24–22	Location SF H SF H SF	Date 11/27/05 11/08/09 10/20/13 12/17/17	Win Titans Titans 49ers 49ers	Score 33–22 34–27 31–17 25–23	Location T SF T SF
Date 11/15/70 12/7/75 9/17/78 12/13/81 10/21/84 (H) – Houston	Win 49ers Oilers Oilers 49ers	Score 30–20 27–13 20–19 28–6 34–21	Location H SF H SF	<u>Date</u> 11/8/87 10/7/90 12/25/93 10/27/96	Win 49ers 49ers Oilers 49ers 49ers	Score 27–20 24–21 10–7 10–9 24–22	Location SF H SF H	Date 11/27/05 11/08/09 10/20/13 12/17/17	Win Titans Titans 49ers 49ers	Score 33–22 34–27 31–17 25–23	Location T SF T
Date 11/15/70 12/7/75 9/17/78 12/13/81 10/21/84 (H) – Houston	Win 49ers Oilers Oilers 49ers 49ers Levi's Stadiun	Score 30-20 27-13 20-19 28-6 34-21 m: (1-0)	Location H SF H SF	Date 11/8/87 10/7/90 12/25/93 10/27/96 10/3/99 Nissan Stadium	Win 49ers 49ers Oilers 49ers 49ers : (1-1)	Score 27–20 24–21 10–7 10–9 24–22	Location SF H SF H SF	Date 11/27/05 11/08/09 10/20/13 12/17/17	Win Titans Titans 49ers 49ers	Score 33–22 34–27 31–17 25–23	Location T SF T SF
Date 11/15/70 12/7/75 9/17/78 12/13/81 10/21/84 (H) – Houston Record: At Date	Win 49ers Oilers Oilers 49ers 49ers 49ers Levi's Stadium	Score 30-20 27-13 20-19 28-6 34-21 m: (1-0) SHINGTO	Location H SF H SF H ON FOOTBALL Location	Date 11/8/87 10/7/90 12/25/93 10/27/96 10/3/99 Nissan Stadium	Win 49ers 49ers Oilers 49ers 49ers 1: (1-1) Overall: Win	9-5 Score 27-20 24-21 10-7 10-9 24-22 Points: A 21-12- Score	Location SF H SF H SF At Levi's Stadi	Home: 4–3 Date 11/27/05 11/08/09 10/20/13 12/17/17 Date Date	Win Titans Titans 49ers 49ers M Min	Score 33-22 34-27 31-17 25-23 lissan State Away: 9 Score	Location T SF T SF dium: (53–50) -8 Location
Date 11/15/70 12/7/75 9/17/78 12/13/81 10/21/84 (H) – Houston Record: At Date 11/16/52	Win 49ers Oilers Oilers 49ers 49ers 49ers Levi's Stadium Win 49ers	Score 30-20 27-13 20-19 28-6 34-21 m: (1-0) SHINGTO Score 23-17	Location H SF H SF H ON FOOTBALL Location W	Date 11/8/87 10/7/90 12/25/93 10/27/96 10/3/99 Nissan Stadium TEAM Date 1/8/84 (c)	Win 49ers 49ers Oilers 49ers 49ers 1: (1-1) Overall: Win Washington	9-5 Score 27-20 24-21 10-7 10-9 24-22 Points: A 21-12- Score 24-21	Location SF H SF H SF At Levi's Stadi	Home: 4–3 Date	Win Titans Titans 49ers 49ers M Min 49ers	Score 33-22 34-27 31-17 25-23 lissan Stac Away: 9 Score 20-10	Location T SF T SF dium: (53–50) Location SF
Date 11/15/70 12/7/75 9/17/78 12/13/81 10/21/84 (H) – Houston Record: At Date 11/16/52 9/26/54	Win 49ers Oilers Oilers 49ers 49ers 49ers Levi's Stadium Win 49ers 49ers	Score 30-20 27-13 20-19 28-6 34-21 m: (1-0) SHINGTO Score 23-17 41-7	Location H SF H SF H ON FOOTBALL Location W SF	Date 11/8/87 10/7/90 12/25/93 10/27/96 10/3/99 Nissan Stadium TEAM Date 1/8/84 (c) 9/10/84	Win 49ers 49ers Oilers 49ers 49ers : (1-1) Overall: Win Washington 49ers	9-5 Score 27-20 24-21 10-7 10-9 24-22 Points: A 21-12- Score 24-21 37-31	Location SF H SF H SF At Levi's Stadi Location W SF	Home: 4–3 Date 11/27/05 11/08/09 10/20/13 12/17/17 Date 12–4 Date 9/22/02 12/18/04	Win Titans Titans 49ers 49ers Min 49ers Win 49ers Washington	Score 33-22 34-27 31-17 25-23 lissan State Away: 9 Score 20-10 26-16	Location T SF T SF dium: (53–50) Location SF SF
Date 11/15/70 12/7/75 9/17/78 12/13/81 10/21/84 (H) – Houston Record: At Date 11/16/52 9/26/54 11/13/55	Win 49ers Oilers Oilers 49ers 49ers 49ers Levi's Stadium Win 49ers 49ers Washington	Score 30-20 27-13 20-19 28-6 34-21 m: (1-0) SHINGTO Score 23-17 41-7 7-0	Location H SF H SF H UN FOOTBALL Location W SF W	Date 11/8/87 10/7/90 12/25/93 10/27/96 10/3/99 Nissan Stadium TEAM Date 1/8/84 (c) 9/10/84 12/1/85	Win 49ers 49ers Oilers 49ers 49ers : (1-1) Overall: Win Washington 49ers 49ers	9-5 Score 27-20 24-21 10-7 10-9 24-22 Points: A 21-12- Score 24-21 37-31 35-8	Location SF H SF H SF At Levi's Stadi Location W SF W	Home: 4–3 Date 11/27/05 11/08/09 10/20/13 12/17/17 Date 9/22/02 12/18/04 10/23/05	Win Titans Titans 49ers 49ers Min 49ers Washington Washington	Score 33-22 34-27 31-17 25-23 Lissan State Away: 9 Score 20-10 26-16 52-17	Location T SF T SF dium: (53–50) Location SF SF W
Date 11/15/70 12/7/75 9/17/78 12/13/81 10/21/84 (H) – Houston Record: At Date 11/16/52 9/26/54 11/13/55 9/17/61	Win 49ers Oilers Oilers 49ers 49ers 49ers Levi's Stadium Win 49ers 49ers Washington 49ers	Score 30-20 27-13 20-19 28-6 34-21 m: (1-0) SHINGTO Score 23-17 41-7 7-0 35-3	Location H SF H SF H UN FOOTBALL Location W SF W SF	Date 11/8/87 10/7/90 12/25/93 10/27/96 10/3/99 Nissan Stadium TEAM Date 1/8/84 (c) 9/10/84 12/1/85 11/17/86	Win 49ers 49ers Oilers 49ers 49ers 1: (1-1) Overall: Win Washington 49ers 49ers Washington	9-5 Score 27-20 24-21 10-7 10-9 24-22 Points: A 21-12- Score 24-21 37-31 35-8 14-6	Location SF H SF H SF At Levi's Stadi Location W SF W W	Home: 4–3 Date 11/27/05 11/08/09 10/20/13 12/17/17 Date 9/22/02 12/18/04 10/23/05 12/28/08	Win Titans Titans 49ers 49ers Min 49ers Washington Washington 49ers	Score 33-22 34-27 31-17 25-23 Lissan State Away: 9 Score 20-10 26-16 52-17 27-24	Location T SF T SF dium: (53–50) -8 Location SF SF W SF
Date 11/15/70 12/7/75 9/17/78 12/13/81 10/21/84 (H) – Houston Record: At Date 11/16/52 9/26/54 11/13/55 9/17/61 11/12/67	Win 49ers Oilers Oilers 49ers 49ers 49ers Levi's Stadium Win 49ers 49ers Washington 49ers Washington	Score 30-20 27-13 20-19 28-6 34-21 m: (1-0) SHINGTO Score 23-17 41-7 7-0 35-3 31-28	Location H SF H SF H DN FOOTBALL Location W SF W SF	Date 11/8/87 10/7/90 12/25/93 10/27/96 10/3/99 Nissan Stadium TEAM Date 1/8/84 (c) 9/10/84 12/1/85 11/17/86 11/21/88	Win 49ers 49ers Oilers 49ers 49ers : (1-1) Overall: Win Washington 49ers 49ers Washington 49ers	9-5 Score 27-20 24-21 10-7 10-9 24-22 Points: A 21-12- Score 24-21 37-31 35-8 14-6 37-21	Location SF H SF H SF At Levi's Stadi Location W SF W W SF	Home: 4–3 Date	Win Titans Titans 49ers 49ers Win 49ers Washington Washington 49ers 49ers	Score 33-22 34-27 31-17 25-23 Lissan State Away: 9 Score 20-10 26-16 52-17 27-24 19-11	Location T SF T SF dium: (53–50) D-8 Location SF SF W SF W
Date 11/15/70 12/7/75 9/17/78 12/13/81 10/21/84 (H) – Houston Record: At Date 11/16/52 9/26/54 11/13/55 9/17/61 11/12/67 10/5/69	Win 49ers Oilers Oilers 49ers 49ers 49ers Levi's Stadium Win 49ers 49ers Washington 49ers Washington Tie	Score 30-20 27-13 20-19 28-6 34-21 m: (1-0) SHINGTO Score 23-17 41-7 7-0 35-3 31-28 17-17	Location H SF H SF H DN FOOTBALL Location W SF W SF W SF	Date 11/8/87 10/7/90 12/25/93 10/27/96 10/3/99 Nissan Stadium TEAM Date 1/8/84 (c) 9/10/84 12/1/85 11/17/86 11/21/88 9/16/90	Win 49ers 49ers Oilers 49ers 49ers : (1-1) Overall: Win Washington 49ers 49ers Washington 49ers 49ers 49ers	9-5 Score 27-20 24-21 10-7 10-9 24-22 Points: A 21-12- Score 24-21 37-31 35-8 14-6 37-21 26-13	Location SF H SF H SF At Levi's Stadi Location W SF W SF SF	Home: 4–3 Date	Win Titans Titans 49ers 49ers Win 49ers Washington Washington 49ers 49ers 49ers 49ers 49ers	Score 33-22 34-27 31-17 25-23 lissan Star Away: 9 Score 20-10 26-16 52-17 27-24 19-11 27-6	Location T SF T SF dium: (53–50) D-8 Location SF SF W SF W W
Date 11/15/70 12/7/75 9/17/78 12/13/81 10/21/84 (H) – Houston Record: At Date 11/16/52 9/26/54 11/13/55 9/17/61 11/12/67 10/5/69 9/20/70	Win 49ers Oilers Oilers 49ers 49ers 49ers Levi's Stadium Win 49ers 49ers Washington 49ers Washington Tie 49ers	Score 30-20 27-13 20-19 28-6 34-21 m: (1-0) SHINGTO Score 23-17 41-7 7-0 35-3 31-28 17-17 26-17	Location H SF H SF H DN FOOTBALL Location W SF W SF W SF SF	Date 11/8/87 10/7/90 12/25/93 10/27/96 10/3/99 Nissan Stadium TEAM Date 1/8/84 (c) 9/10/84 12/1/85 11/17/86 11/21/88 9/16/90 1/112/91 (d)	Win 49ers 49ers Oilers 49ers 49ers 1: (1-1) Overall: Win Washington 49ers 49ers Washington 49ers 49ers 49ers 49ers	9-5 Score 27-20 24-21 10-7 10-9 24-22 Points: A 21-12- Score 24-21 37-31 35-8 14-6 37-21 26-13 28-10	Location SF H SF H SF At Levi's Stadi Location W SF W W SF SF	Home: 4–3 Date	Win Titans Titans 49ers 49ers Win 49ers Washington Washington 49ers 49ers 49ers 49ers 49ers 49ers	Score 33-22 34-27 31-17 25-23 Lissan State Away: 9 Score 20-10 26-16 52-17 27-24 19-11 27-6 17-13	Location T SF T SF dium: (53–50) D-8 Location SF SF W SF W SF
Date 11/15/70 12/7/75 9/17/78 12/13/81 10/21/84 (H) – Houston Record: At Date 11/16/52 9/26/54 11/13/55 9/17/61 11/12/67 10/5/69 9/20/70 12/26/71 (d	Win 49ers Oilers Oilers 49ers 49ers 49ers Levi's Stadium Win 49ers 49ers Washington 49ers Washington Tie 49ers 49ers 11 49ers	Score 30-20 27-13 20-19 28-6 34-21 m: (1-0) SHINGTO Score 23-17 41-7 7-0 35-3 31-28 17-17 26-17 24-20	Location H SF H SF H DN FOOTBALL Location W SF W SF W SF SF SF	Date 11/8/87 10/7/90 12/25/93 10/27/96 10/3/99 Nissan Stadium TEAM Date 1/8/84 (c) 9/10/84 12/1/85 11/17/86 11/21/88 9/16/90 1/12/91 (d) 1/9/93 (d)	Win 49ers 49ers Oilers 49ers 49ers 2: (1-1) Overall: Win Washington 49ers	9-5 Score 27-20 24-21 10-7 10-9 24-22 Points: A 21-12- Score 24-21 37-31 35-8 14-6 37-21 26-13 28-10 20-13	Location SF H SF H SF At Levi's Stadi Location W SF W W SF SF SF	Home: 4–3 Date	Win Titans Titans 49ers 49ers Win 49ers Washington Washington 49ers 49ers 49ers 49ers 49ers Washington	Score 33-22 34-27 31-17 25-23 Lissan State Away: 9 Score 20-10 26-16 52-17 27-24 19-11 27-6 17-13 26-24	Location T SF T SF dium: (53–50) D-8 Location SF SF W SF W SF W SF W W SF
Date 11/15/70 12/7/75 9/17/78 12/13/81 10/21/84 (H) – Houston Record: At Date 11/16/52 9/26/54 11/13/55 9/17/61 11/12/67 10/5/69 9/20/70 12/26/71 (d) 11/11/73	Win 49ers Oilers Oilers 49ers 49ers 49ers Levi's Stadium Win 49ers 49ers Washington 49ers Washington Tie 49ers 49ers Washington Tie 49ers Washington Tie 49ers Washington	Score 30-20 27-13 20-19 28-6 34-21 m: (1-0) SHINGTO Score 23-17 41-7 7-0 35-3 31-28 17-17 26-17 24-20 33-9	Location H SF H SF H DN FOOTBALL Location W SF W SF W SF W SF W SF SF W	Date 11/8/87 10/7/90 12/25/93 10/27/96 10/3/99 Nissan Stadium TEAM Date 1/8/84 (c) 9/10/84 12/1/85 11/17/86 11/21/88 9/16/90 1/12/91 (d) 1/9/93 (d) 11/6/94	Win 49ers 49ers Oilers 49ers 49ers 2: (1-1) Overall: Win Washington 49ers	9-5 Score 27-20 24-21 10-7 10-9 24-22 Points: A 21-12- Score 24-21 37-31 35-8 14-6 37-21 26-13 28-10 20-13 37-22	Location SF H SF H SF At Levi's Stadi Location W SF W W SF SF SF SF SF	Home: 4–3 Date 11/27/05 11/08/09 10/20/13 12/17/17 ium: (25–23) Home: 12–4 Date 9/22/02 12/18/04 10/23/05 12/28/08 11/6/11 11/25/13 11/23/14 10/15/17 10/20/19	Win Titans Titans 49ers 49ers Win 49ers Washington Washington 49ers	Score 33-22 34-27 31-17 25-23 Lissan State Away: 9 Score 20-10 26-16 52-17 27-24 19-11 27-6 17-13 26-24 9-0	Location T SF T SF dium: (53–50) D-8 Location SF SF W SF W SF W W SF W W W
Date 11/15/70 12/7/75 9/17/78 12/13/81 10/21/84 (H) – Houston Record: At Date 11/16/52 9/26/54 11/13/55 9/17/61 11/12/67 10/5/69 9/20/70 12/26/71 (d 11/11/73 11/7/76	Win 49ers Oilers Oilers 49ers 49ers 49ers Levi's Stadium Win 49ers 49ers Washington 49ers Washington Tie 49ers Washington Tie 49ers Washington Washington Washington Washington Washington	Score 30-20 27-13 20-19 28-6 34-21 m: (1-0) SHINGTO Score 23-17 41-7 7-0 35-3 31-28 17-17 26-17 24-20 33-9 24-21	Location H SF H SF H DN FOOTBALL Location W SF W SF W SF W SF SF W SF	Date 11/8/87 10/7/90 12/25/93 10/27/96 10/3/99 Nissan Stadium TEAM Date 1/8/84 (c) 9/10/84 12/1/85 11/17/86 11/21/88 9/16/90 1/12/91 (d) 1/9/93 (d) 11/6/94 11/24/96	Win 49ers 49ers Oilers 49ers 49ers 20ilers 49ers 49ers 49ers Win Washington 49ers	9-5 Score 27-20 24-21 10-7 10-9 24-22 Points: A 21-12- Score 24-21 37-31 35-8 14-6 37-21 26-13 28-10 20-13 37-22 19-16 (0)	Location SF H SF H SF At Levi's Stadi Location W SF W W SF SF SF SF SF W T)	Home: 4–3 Date	Win Titans Titans 49ers 49ers Win 49ers Washington Washington 49ers 49ers 49ers 49ers 49ers Washington Washington Washington Washington Washington Washington Washington	Score 33-22 34-27 31-17 25-23 Lissan State Away: 9 Score 20-10 26-16 52-17 27-24 19-11 27-6 17-13 26-24 9-0	Location T SF T SF dium: (53–50) D-8 Location SF SF W SF W SF W SF W W SF
Date 11/15/70 12/7/75 9/17/78 12/13/81 10/21/84 (H) – Houston Record: At Date 11/16/52 9/26/54 11/13/55 9/17/61 11/12/67 10/5/69 9/20/70 12/26/71 (d 11/11/73 11/7/76 10/29/78	Win 49ers Oilers Oilers 49ers 49ers 49ers Levi's Stadiun Win 49ers 49ers Washington 49ers Washington Tie 49ers Washington Washington Washington Washington Washington Washington Washington	Score 30-20 27-13 20-19 28-6 34-21 m: (1-0) SHINGTO Score 23-17 41-7 7-0 35-3 31-28 17-17 26-17 24-20 33-9 24-21 38-20	Location H SF H SF H DN FOOTBALL Location W SF	Date 11/8/87 10/7/90 12/25/93 10/27/96 10/3/99 Nissan Stadium TEAM Date 1/8/84 (c) 9/10/84 12/1/85 11/17/86 11/21/88 9/16/90 1/12/91 (d) 1/9/93 (d) 11/6/94 11/24/96 9/14/98	Win 49ers 49ers Oilers 49ers 49ers 20ilers 49ers 49ers 49ers Win Washington 49ers	9-5 Score 27-20 24-21 10-7 10-9 24-22 Points: A 21-12- Score 24-21 37-31 35-8 14-6 37-21 26-13 28-10 20-13 37-22 19-16 (0' 45-10	Location SF H SF H SF At Levi's Stadi Location W SF W W SF SF SF SF W W W W W SF SF SF W W W W	Home: 4–3 Date 11/27/05 11/08/09 10/20/13 12/17/17 ium: (25–23) Home: 12–4 Date 9/22/02 12/18/04 10/23/05 12/28/08 11/6/11 11/25/13 11/23/14 10/15/17 10/20/19	Win Titans Titans 49ers 49ers Win 49ers Washington Washington 49ers	Score 33-22 34-27 31-17 25-23 Lissan State Away: 9 Score 20-10 26-16 52-17 27-24 19-11 27-6 17-13 26-24 9-0	Location T SF T SF dium: (53–50) D-8 Location SF SF W SF W SF W W SF W W W
Date 11/15/70 12/7/75 9/17/78 12/13/81 10/21/84 (H) – Houston Record: At Date 11/16/52 9/26/54 11/13/55 9/17/61 11/12/67 10/5/69 9/20/70 12/26/71 (d 11/11/73 11/7/76 10/29/78 10/4/81	Win 49ers Oilers Oilers 49ers 49ers 49ers 49ers Levi's Stadiun Win 49ers 49ers Washington 49ers Washington Tie 49ers Washington Washington Washington Washington Washington Washington Washington 49ers	Score 30-20 27-13 20-19 28-6 34-21 m: (1-0) SHINGTO Score 23-17 41-7 7-0 35-3 31-28 17-17 26-17 24-20 33-9 24-21 38-20 30-17	Location H SF H SF H DN FOOTBALL Location W SF W	Date 11/8/87 10/7/90 12/25/93 10/27/96 10/3/99 Nissan Stadium TEAM Date 1/8/84 (c) 9/10/84 12/1/85 11/17/86 11/21/88 9/16/90 1/12/91 (d) 1/9/93 (d) 11/6/94 11/24/96 9/14/98 12/26/99	Win 49ers 49ers Oilers 49ers 49ers 2: (1-1) Win Washington 49ers	9-5 Score 27-20 24-21 10-7 10-9 24-22 Points: A 21-12- Score 24-21 37-31 35-8 14-6 37-21 26-13 28-10 20-13 37-22 19-16 (0' 45-10 26-20 (0'	Location SF H SF H SF At Levi's Stadi Location W SF W W SF SF SF SF SF W T) W W T) SF	Home: 4–3 Date 11/27/05 11/08/09 10/20/13 12/17/17 ium: (25–23) Home: 12–4 Date 9/22/02 12/18/04 10/23/05 12/28/08 11/6/11 11/25/13 11/23/14 10/15/17 10/20/19	Win Titans Titans 49ers 49ers Win 49ers Washington Washington 49ers	Score 33-22 34-27 31-17 25-23 Lissan State Away: 9 Score 20-10 26-16 52-17 27-24 19-11 27-6 17-13 26-24 9-0	Location T SF T SF dium: (53–50) D-8 Location SF SF W SF W SF W W SF W W W
Date 11/15/70 12/7/75 9/17/78 12/13/81 10/21/84 (H) – Houston Record: At Date 11/16/52 9/26/54 11/13/55 9/17/61 11/12/67 10/5/69 9/20/70 12/26/71 (d 11/11/73 11/7/76 10/29/78 10/4/81	Win 49ers Oilers Oilers 49ers 49ers 49ers Levi's Stadiun Win 49ers 49ers Washington 49ers Washington Tie 49ers Washington Washington Washington Washington Washington Washington Washington	Score 30-20 27-13 20-19 28-6 34-21 m: (1-0) SHINGTO Score 23-17 41-7 7-0 35-3 31-28 17-17 26-17 24-20 33-9 24-21 38-20 30-17	Location H SF H SF H DN FOOTBALL Location W SF	Date 11/8/87 10/7/90 12/25/93 10/27/96 10/3/99 Nissan Stadium TEAM Date 1/8/84 (c) 9/10/84 12/1/85 11/17/86 11/21/88 9/16/90 1/12/91 (d) 1/9/93 (d) 11/6/94 11/24/96 9/14/98 12/26/99	Win 49ers 49ers Oilers 49ers 49ers 20ilers 49ers 49ers 49ers Win Washington 49ers	9-5 Score 27-20 24-21 10-7 10-9 24-22 Points: A 21-12- Score 24-21 37-31 35-8 14-6 37-21 26-13 28-10 20-13 37-22 19-16 (0' 45-10 26-20 (0'	Location SF H SF H SF At Levi's Stadi Location W SF W W SF SF SF SF SF W T) W W T) SF	Home: 4–3 Date 11/27/05 11/08/09 10/20/13 12/17/17 ium: (25–23) Home: 12–4 Date 9/22/02 12/18/04 10/23/05 12/28/08 11/6/11 11/25/13 11/23/14 10/15/17 10/20/19	Win Titans Titans 49ers 49ers Win 49ers Washington Washington 49ers	Score 33-22 34-27 31-17 25-23 Lissan State Away: 9 Score 20-10 26-16 52-17 27-24 19-11 27-6 17-13 26-24 9-0	Location T SF T SF dium: (53–50) D-8 Location SF SF W SF W SF W W SF W W W
Date 11/15/70 12/7/75 9/17/78 12/13/81 10/21/84 (H) – Houston Record: At Date 11/16/52 9/17/61 11/12/67 10/5/69 12/26/71 (d 11/11/73 11/17/6 10/29/78 110/4/81 10/4/81 1c) – NFC Chan	Win 49ers Oilers Oilers 49ers 49ers 49ers 49ers Levi's Stadiun Win 49ers 49ers Washington 49ers Washington Tie 49ers Washington Washington Washington Washington Washington Washington Washington 49ers	Score 30-20 27-13 20-19 28-6 34-21 m: (1-0) SHINGTO Score 23-17 41-7 7-0 35-3 31-28 17-17 24-20 33-9 24-21 38-20 30-17 (d)	Location H SF H SF H DN FOOTBALL Location W SF W	Date 11/8/87 10/7/90 12/25/93 10/27/96 10/3/99 Nissan Stadium TEAM Date 1/8/84 (c) 9/10/84 12/1/85 11/17/86 11/21/88 9/16/90 1/12/91 (d) 1/9/93 (d) 11/6/94 11/24/96 9/14/98 12/26/99	Win 49ers 49ers Oilers 49ers 49ers 1: (1-1) Win Washington 49ers	9-5 Score 27-20 24-21 10-7 10-9 24-22 Points: A 21-12- Score 24-21 37-31 35-8 14-6 37-21 26-13 28-10 20-13 37-22 19-16 (0' 45-10 26-20 (0' dium (Arizona	Location SF H SF H SF At Levi's Stadi Location W SF W W SF SF SF SF SF W T) W W T) SF	Home: 4–3 Date	Win Titans Titans 49ers 49ers Win 49ers Washington Washington 49ers	Score 33–22 34–27 31–17 25–23 lissan Stace Away: 9 Score 20–10 26–16 52–17 27–24 19–11 27–6 17–13 26–24 9–0 23–15	Location T SF T SF dium: (53–50) D-8 Location SF SF W SF W SF W W SF W W W



49ERS PRIMETIME GAMES

(NATIONAL FOOTBALL LEAGUE - 1970-PRESENT)

49ERS PRIMETIME RESULTS

 $\begin{array}{lll} \textbf{Prime Time} & 73-43 \ (home-44-23, road-29-20) \\ \textbf{Monday Nights} & 49-29 \ (home-28-14, road-21-15) \\ \textbf{Sunday Nights} & 17-15 \ (home-12-7, road-5-8) \\ \textbf{Thursday Nights} & 9-7 \ (home-4-5, road-5-2) \\ \textbf{Thanksgiving Day} & 2-2-1 \ (road-2-2-1) \\ \end{array}$

Friday Nights 2–
Saturday Nights 2–
Games After Monday 41Games After Monday Win
Games After Monday Loss 14-

2-0 (home - 2-0) 2-3 (home - 2-1, road - 0-2) 41-25 (home - 30-7, road - 11-18) 27-15 (home - 17-3, road - 10-12) 14-10 (home - 13-4, road - 1-6)

						49ERS ON MONDAY NIGHTS (Cont.)					
YEAR	DATE	49ERS ON MON OPPONENT	SCORE	W/L	ATTEND.	1973	Nov. 26	GB	NIGHTS (CONT 20-6	.) W	49,244
2020	Dec. 7	Buf.	34–24	L	ALILIU.	1973	Dec. 4	LA Rams	16–26	Ľ	60,175
2019	Oct. 7	Cle.	31–3	W	70,585	1971	Dec. 6	KC	17–26	Ĺ	45,306
	Nov. 11	Sea.	27-24 (OT)	L	71,404						,
2018	Oct. 15	at GB	33–30 ` ´	Ļ	77,642	VEAD	DATE	49ERS ON SUN	DAY NIGHTS	147.71	ATTEND
2016	Nov. 12 Sept. 12	NYG LA Rams	27–23 28–0	W	69,409 70,178	YEAR 2020	DATE Oct. 4	OPPONENT Phi.	SCORE 20–25	W/L L	ATTEND.
2015	Sept. 12 Sept. 14	Min.	20-3	W	70,778	2020	Oct. 18	LA Rams	20–25 24–16	W	
2014	Oct. 13	at StL	31–17	Ŵ	56,851	2019	Nov. 24	GB	37–8	Ŵ	71,500
2013	Nov. 25	at Was.	27–6	W	79,773		Nov. 24 Dec. 29	at Sea. at NYG	26–21	W	69,162 78,515
0010	Dec. 23	Atl.	34–24	W	69,732	2015	Oct. 11	at NYG	27-30	Ļ	78,515
2012	Oct. 29 Nov. 19	at Arz. Chi.	24–3 32–7	W W	62,810	2014	Oct. 19	at Den.	17–42	L	77,047 70,799
2011	Dec. 19	Pit.	32-7 20-3	W	69,732 69,732	2013	Sept. 14 Oct. 6	Chi. Hou.	20-28 34-3	W	70,799 69,732
2010	Sept. 20	NO NO	25–22	Ľ	69,732	2013	Sept. 15	at Sea.	3 4 –3 3–29	Ĭ	68,338
	Nov. 29	at Arz.	27–6	W	62,308	2012	Dec. 23	at Sea.	13-42	Ē	68,161
2009	Dec. 14	Arz.	24–9	W	69,732		Dec. 16	at NE	41-34	W	68,756
2008	Nov. 10	at Arz.	24–29	L W	64,519	0010	Sept. 16	Det.	27–19	W	69,732
2007	Sept. 10 Nov. 12	Arz. at Sea.	20-17 0-24	VV L	68,111 68,331	2010 2005	Oct. 10 Oct. 2	Phi. at Arz. (M.C.)	27-24 14-31	L	69,732 103,467
2003	Nov. 12 Nov. 17	Pit.	30–14	w	67,877	2003	Oct. 3	StL (W.O.)	14-24	ī	66,696
2002	Oct. 14	at Sea.	28-21	Ŵ	66,420		Oct. 31	at Chi.	13-23	Ĺ	62.054
	Nov. 25	Phi.	17-38	Ļ	67,919	2003	Oct. 12	at Sea.	19–20	L	66,437
0001	Dec. 30	at StL	21-30	L	66,118	2001	Oct. 7	Car.	24-14	W	66,944 67,252 68,329
2001 1999	0ct. 1 Sept. 27	at NYJ at Ari.	19–17 24–10	W W	78,722 72,100	1999	Dec. 2 Dec. 26	Buf. Was.	35-0 20-26 (OT)	W	67,252 68,320
1999	Nov. 29	GB	3–20	Ľ	68,304	1998	Nov. 22	NO	31–20	w	68 429
	Jan. 3,	at Atl.	29–34	Ē	57.980	1997	Dec. 21	at Sea.	9–38	Ë	68,429 66,253
1998	Sept. 14	at Was.	45–10	W	76.798	1996	Nov. 3	at NO	24–17	W	53,297
	Nov. 30	NYG	31–7	W	68,212 68,585	1995	Dec. 3	Buf.	27-17	W	53,297 65,568 62,774
1997	Dec. 14 Sept. 29	Det. at Car.	35–13	W W	68,585 70,972	1994 1993	Nov. 20	LA Rams	31–27 21–8	W	62,774 60,039
1997	Nov. 10	at Phi.	34–21 24–12	W	67,133	1993	Dec. 5 Sept. 27	Cin. at NO	16–10	W	68,591
	Dec. 15	Den.	34–17	W	68,461	1990	Nov. 11	at Dal.	24–6	Ŵ	62,966
1996	Oct. 14	at GB	20-23 (OT)	L	60,716	1988	Dec. 18	LA Rams	16–38	L	62 444
	Dec. 2 Dec. 23	at Atl.	34–10 ` ′	W	46,318	1987	Nov. 29	Cle. LA Rams	38-24	W	60,243 57,953
1995	Dec. 23 Sept. 25	Det. at Det.	24–14 24–27	W L	61,921 76,236	1982	Dec. 27 Dec. 19	LA Rams Atl.	48–0 7–17	W L	57,953
1995	Nov. 20	at Mia.	44–20	w	73,080	1902	Dec. 19	Au.	7-17	L	53,234
	Dec. 18	Min.	37–30	Ŵ	64,975			49ERS ON THUR	SDAY NIGHTS		
1994	Sept. 5 Nov. 28 Dec. 26	LA Raiders	44–14	W	68,032	YEAR	DATE	OPPONENT	SCORE	W/L	ATTEND.
	Nov. 28	at NO	35-14	W	61,304	2020	Nov. 5	GB	34–17	Ľ.	
1993	Dec. 26 Sept. 13	at Min. at Cle.	14–21 13–23	L	63,326 78,218	2019 2018	Oct. 31	at Arz. Oak.	28-25 34-3	W W	60,986 69,592
1993	Nov. 22	NO	42–7	w	66,500	2016	Nov. 1 Sept. 21	LA Rams	34–3 41–39	VV I	70,178
	Jan. 3	Phi.	34–37 (OT)	Ë	61,653	2016	Oct. 6	Arz.	33–21	Ĺ	70,178
1992	Nov. 9	at Atl.	41–3 ` ′	W	67,404	2015	Oct. 22	Sea.	20-3	L	70,799
1001	Dec. 28	Det.	24–6	W	55,907	2014	Nov. 27	Sea.	19–3	L	70,799
1991	Sept. 2 Nov. 25	at NYG at LA Rams	14–16 33–10	L W	76,319 61,881	2013	Sept. 26 Oct. 18	at StL Sea.	35–11 13–6	W	56,640
	Dec. 23	Chi.	52–14	W	60,419	2012 2011	Nov. 24	at Bal.	16–6	L VV	71 345
1990	Sept. 10	at NO	13–12	Ŵ	68,629	2010	Dec. 16	at SD	34–7	Ĺ	69,732 71,345 67,820 69,732
	Dec. 3	NYG at LA Rams	7–3	W	66.092	2009	Nov. 12	Chi.	10–6	W	69,732
1000	Dec. 17	at LA Rams	26-10	W	65,619	2006	Dec. 14	at Sea.	24-14	W	67,650
1989	Nov. 6 Nov. 27	NO NYG	31–13 34–24	W W	63,461	2002 1983	Sept. 5 Sept. 8	at NYG at Min.	16–13 48–17	W	78,748 58.167
	Dec. 11	at LA Rams	30–27	Ŵ	63,461 67,959 65,293 59,268	1982	Dec. 2	LA Rams	30-24	W	58,574
1988	Oct. 24	at Chi.	9–10	Ë	65,293	1002	D00. L	Billano	00 Z1	**	00,074
	Oct. 24 Nov. 21	Was.	37–21	W	59,268		49ERS 0	N THURSDAY THA			
1987	Oct. 5	at NYG	41–21	W	16,471 63,509	YEAR	DATE	OPPONENT	SCORE	W/L	ATTEND.
1986	Dec. 14 Nov. 17	Chi. at Was.	41–0 6–14	W	53,509 54,774	2014 2011	Nov. 27 Nov. 24	Sea. at Bal.	19–3 16–6	Ĺ	70,799 71,345
1900	Dec. 1	NYG	17–21	i i	59 777	1972	Nov. 23	at Dal.	31–10	Ŵ	65,214
1985	Nov. 11	at Den.	16–17	Ĺ	59,777 73,173	1072	1404. 20	ut bui.	01 10	**	00,214
	Nov. 25	Sea.	19–6	W	57,482 60,581			49ERS ON FRII	DAY NIGHTS		
1001	Dec. 9	LA Rams	20-27	L	60,581	YEAR	DATE	OPPONENT	SCORE	W/L	ATTEND.
1984	Sept. 10	Was. at NYG	37–31 31–10	W	59,707 76,112	1986 1984	Dec. 19 Dec. 14	LA Rams	24–14 19–16	W W	60,266 59,743
1983	Oct. 8 Dec. 19	Dal.	31–10 42–17	W	76,112 59,957	1904	Dec. 14	LA Rams	19-10	٧V	J9,14J
1978	Nov. 27	Pit.	7–24	Ľ	51,657			49ERS ON SATU	RDAY NIGHTS		
1977	Sept. 19	at Pit.	0-27	Ļ	51,657 48,046	YEAR	DATE	OPPONENT	SCORE	W/L	ATTEND.
1070	Dec. 12	Dal.	35–42	L	55,848	2019	Dec. 21	vs. LAR	34–31	W	70,103 70,699
1976	Oct. 11 Nov. 29	at LA Rams Min.	16-0 20-16	W W	55,848 84,483 56,775	2014 2007	Dec. 20 Dec. 13	vs. SD vs. Cin.	38-35 20-13	L W	/U,699 69 052
1974	Oct. 14	at Det.	13–17	L VV	45 199	1999	Dec. 13 Dec. 18	at Car.	20-13 24-41	VV L	68,053 62,373 64,688
1011	Nov. 4	LA Rams	13–15	Ĺ	45,199 57,526	1993	Dec. 10	at Atl.	24–41 24–27	Ĺ	64.688
					,		** * *	•	==	*	.,

Carter, Dexter

Washington, Vic



3 49E	K5	ML	INT	AY N	IGHT	21MPT1	66	AI	VLE	RECUE	тр ў
		RUS	HING YAR	DS		1	LO	NG INTE	RCEPTIO	N RETURNS	
NAME	ATT	YDS	OPP0	NENT	DATE	NAME		L	.G	OPPONENT	DATE
Hearst, Garrison	24	198	Det.		12/14/98	Bowman, NaVorro)	8	9t	Atl.	12/23/13
Hyde, Carlos	26	168	Min.		9/14/15	Hanks, Merton		6	7t	NO	11/22/93
Gore, Frank	25	167	Arz.		12/14/09	Parrish, Tony		6	60	at StL	12/30/02
Hearst, Garrison	20	166	NYG		11/30/98	Hanks, Merton		5	5t	Den.	12/15/97
Jackson, Wilbur	30	156	Min.		11/29/76	Woodall, Lee		5	55	Den.	12/15/97
Williams, Delvin	20	153	Min.		11/29/76						
Hearst, Garrison	28	141	at Car	r.	9/29/77			LONG	FIELD G	iOALS	
Hearst, Garrison	22	138	at Wa	S.	9/14/98	NAME		L	.G	OPPONENT	DATE
Westbrook, Brian	າ 23	136	at Arz		11/29/10	Dawson, Phil		5	54	at StL	10/13/14
Carter, Dexter	13	124	at LA	Rams	12/17/90	Gould, Robbie		5	53	vs. NYG	11/12/18
						Cofer, Mike			52	at NO	9/10/90
			IVING YAI			Cofer, Mike		5	52	Was.	11/21/88
NAME	NO	YDS		NENT	DATE	Dawson, Phil		4	19	Atl.	12/23/13
Rice, Jerry	14	289	Min.	_	12/18/95	Dawson, Phil		4	19	at Was.	11/25/13
Taylor, John	11	286	at LA		12/11/89	Cortez, Jose		4	19	at NYJ	10/1/01
Rice, Jerry	10	241	LA Ra		12/9/85	Wilkins, Jeff		4	19	Det.	12/23/96
Rice, Jerry	12	204	at Wa		11/17/86						
Rice, Jerry	11	181	at Det		9/25/95			LONG FI	JMBLE R	ETURNS	
Rice, Jerry	7	169	LA Ra	ıms	9/5/94	NAME		YD	S	OPPONENT	DATE
Owens, Terrell	13	166	Phi.		11/25/02	Griffin, Don		9	9t	Chi.	12/22/91
Owens, Terrell	8	155	Pit.		11/17/03	Young, Bryant		4	13	at Atl.	12/2/96
Rice, Jerry	8	149	at Mia		11/20/95	Greene, Kevin		4	0t	Den.	12/15/97
Rice, Jerry	6	143	at Atl.		1/3/00	Hanks, Merton			8t	at Phi.	11/10/97
Owens Terrell	5	140	NYG		11/30/98	,					
TOT	NI VADD	C EDOM C		E BUGUIDEO	ENUNO		LOI	NG RUNS	FROM S	CRIMMAGE	
				E - RUSH/REC		NAME		L	.G	OPPONENT	DATE
NAME	RUSH	REC	TOTAL		DATE	Breida, Matt		8	3t	Cle.	10/7/19
Rice, Jerry	10	289	299	Min.	12/18/95	Barlow, Kevan		7	8t	Pit.	11/17/03
Taylor, John	0	286	286	at LA Rams	12/11/89	Carter, Dexter		7	4t	at LA Rams	12/17/90
Rice, Jerry	14	241	255	LA Rams	12/9/85	Hearst, Garrison		7	0t	NYG	11/30/98
Rice, Jerry	9	204	213	at Was.	11/17/86	Phillips, Lawrence	е	6	8t	at Arz.	9/27/99
Hearst, Garrison	198	0	198	Det.	12/14/98	Jackson, Wilbur		6	64	at Det.	10/14/74
Rice, Jerry	23	169	192	LA Raiders	9/5/94						
Hyde, Carlos	168	14	182	Min.	9/14/15		L	ONG PA	SS COMI	PLETIONS	
Rice, Jerry	0	181	181	at Det.	9/25/95	NAME		L	.G	OPPONENT	DATE
		10	NG PUNT	c		J. Montana to J. 7	aylor	9	5t	at LA Rams	12/17/89
NAME		YDS	MU FUNT	OPPONENT	DATE	J. Montana to J. 1	aylor		2t	at LA Rams	12/17/89
Wishnowsky, M	itoh	65		Sea.	11/11/19	C. Kaepernick to	B. Lloyd	l 8	0t	at StL	10/13/14
• .	III				11/11/19	J. Montana to J. F	Rice	8	0t	Was.	11/21/88
Lee, Andy Lee, Andy		63 62		at Arz. Pit.	12/19/11	S. Young to T. Ow	ens	7	9t	NYG	11/30/98
Wilmsmeyer, Kla	110	61		at Cle.	9/13/93	S. Bono to J. Taylo	or	7	78	at LA Rams	11/25/91
Wishnowsky, M		60		Cle.	10/7/19	J. Montana to F. S	Solomor		7t	Dal.	12/19/83
	III	60		at Sea.	11/12/07	S. Young to J. Ric	e	7	3t	at NYG	9/2/91
Lee, Andy		58		at Was.	11/12/07						
Lee, Andy		50		at was.	11/23/13			MOST	PASSING	YARDS	
		LONG	PUNT RET	IIRNS		NAME	ATT	CMP	YDS	OPPONENT	DATE
NAME		YDS	ONI NEI	OPPONENT	DATE	Montana, Joe	42	30	458	at LA Rams	12/11/89
Taylor, John		95t		Was.	11/21/88	Montana, Joe	60	33	441	at Was.	11/17/86
McLemore, Dana		83t		Chi.	12/14/87	Young, Steve	49	30	425	Min.	12/18/95
McLemore, Dana		79t		at NYG	10/8/84	Grbac, Elvis	41	31	382	at Mia.	11/20/95
Carter, Dexter	4	79t 78t		Min.	12/18/95	Montana, Joe	40	24	381	Was.	9/10/84
Levy, Chuck		73t		at Phi.	12/16/95	Garcia, Jeff	34	26	373	at Atl.	1/3/00
McLemore, Dana	a	56t		Dal.	12/19/83	Young, Steve	44	27	348	at Det.	9/25/95
WICLEITIOIE, Dalla	1	301		Dai.	12/19/03	Kaepernick, Colin	36	22	343	at StL	10/13/14
		I UNG VI	CKOFF RE	THENS		Young, Steve	32	21	338	Chi.	12/23/91
NAME			OKUIT NE	OPPONENT	DATE	Montana, Joe	36	26	328	LA Rams	12/9/85
		LG 104t		at Arz.	11/10/08	Mullens, Nick	39	26	316	Buf.	12/7/20
Rossum, Allen	v	104t 65		at Arz. at NYJ	10/1/08	Young, Steve	32	19	308	LA Raiders	9/5/94
Sutherland, Vinny Tillman, Spencer	-	60		at NYJ NYG	10/1/01	Bono, Steve	33	18	306	at LA Rams	11/25/91
Carter Dexter		60 60		Phi	1/3/93	Young, Steve	32	21	303	at Was.	9/14/98

1/3/93

12/4/72

Phi.

LA Rams

60

57



LG

95t

83t

78t

73t

FC

TD

REC

BLKD

TD

LG

LG

104t

1,148

1,011

3,377



49ERS MONDAY NIGHT CAREER RECORDS

			SCORING						JNT RET			
NAME	R	P	RT 2PT		FG		NAME	G	NO	YDS	AVG	L
Rice, Jerry	2	30	- 1	_	_	194	Taylor, John	12	31	386	12.5	9
Cofer, Mike	-	_		52	18/32	106	McLemore, Dana	7	19	310	16.3	8
Wersching, Ray	-	_		32	13/17	71	Carter, Dexter	11	27	293	10.9	78
Owens, Terrell	_	11		_	_	66	Ginn Jr., Ted	4	11	132	12.0	4
Jones, Brent	_	10		_	_	60	Levy, Chuck	5	5	101	20.2	7
Taylor, John	_	9	1 –	_	_	60	McQuarters, R.W.	5	11	98	8.9	2
Young, Steve	9	_		_	_	54						
Wilkins, Jeff	_	_		14	11/11	47		TOTAL Y	ARDS FF	ROM SCR	IMMAG	GE
Gore, Frank	5	1		_	_	36	NAME		AL YARD			USH
Kirby, Terry	5	1		_	_	36	Rice, Jerry		3,46			86
,		•					Craig, Roger		1,47			817
		PAS	SING YARD	S			Hearst, Garrison		1,20			,055
NAME	G ATT	CMP			TD INT	LG	Taylor, John		1,15		٠,	5
	25 585	377		64.4	42 12		Gore, Frank		1,04			921
3,	18 600	357		59.5	33 15		Jones, Brent		1,01			0
Kaepernick, Colin	6 129	83		64.3	9 (Owens, Terrell		97			4
Smith, Alex	6 176	105	,	59.7	7 4		Watters, Ricky		68			498
Garcia, Jeff	6 143	94	,	65.7	7 2		vvalioro, mony		00	0		100
Grbac, Elvis	5 118	79	,	66.9	7 4				PUNTING	AVFRAG	F	
3.243, 2.113			020	00.0			NAME	G	NO	YDS		AVG
		RUS	HING YARD	S			Lee, Andy	12	54	2,554		7.3
NAME	G	ATT	YDS	AVG	LO	i TD	Pinoin, Bradley	4	16	718		4.9
Hearst, Garrison	10	199	1,055	5.3	70		Stanley, Chad	3	17	694		0.8
Gore, Frank	12	205	921	4.5	36		Thompson, Tommy		33	1,339		0.6
Craig, Roger	17	239	817	3.4	25		Wittum, Tom	7	42	1,689		0.2
Young, Steve	23	106	663	6.3	26		Wilmsmeyer, Klaus	8	22	882		0.1
Watters, Ricky	8	99	498	5.0	43		vviii i i i i i i i i i i i i i i i i i	U	~~	002		0.1
Tyler, Wendell	6	77	389	5.1	36			KIC	KOFF RE	TIIRN VA	RUS	
Jackson, Wilbur	6	99	357	3.6	64		NAME	G	NO	YD		AVG
Barlow, Kevan	5	42	333	7.9	78		Carter, Dexter	16	43	1,03		24.1
Williams, Delvin	5	72	304	4.2	30		Washington, Vic	3	8	220		28.3
williams, Down	3	12	304	7.2	00	, 0	Hofer, Paul	4	10	22		2.3
		RI	ECEPTIONS				Levy, Chuck	5	11	214		9.5
NAME	G	NO	YDS	AVG	L	G TD	Hicks, Maurice	2	8	19 ⁻		23.9
Rice, Jerry	38	211	3,377	16.0	80		Rossum, Allen	1	4	180		6.5
Craig, Roger	17	78	654	8.4	3:		Monroe, Carl	5	10	174		7.4
Owens, Terrell	15	70	971	13.9	79		Ginn Jr., Ted	4	7	168		24.0
Jones, Brent	22	66	846	12.8	4		Williams, Jimmy	2	8	16		20.3
Taylor, John	16	64	1,096	17.1	95		Flagler, Terrence	3	8	16		20.3
Stokes, J.J.	14	49	597	12.2	4		1 7 1	3	o 7	15		2.4
Rathman, Tom							Tillman, Spencer	3	1	15	. 2	.2.4
Hallillall, IUIII	13	40	343	8.6	2	1 0						
		INT	ERCEPTIONS	2								
NAME	G	NO	YDS	AVG	L	G TD						
Hanks, Merton	22	7	143	20.4								
Lott, Ronnie	4	5	63	12.6								
McDonald, Tim	21	4	46	11.5								
Griffin, Don	8	4	25	6.3								
Brown, Tarell	9	3	6	2.0		5 0						
Goldson, Dashon	7	3	24	8.0								
Williamson, Carlto		3	109	36.3								
vviillailiouli, Udilli		3	85	28.3								
Wright, Eric	3	2			// 5							



9ERS OFFENSIVE AND DEFENSIVE RANKINGS

		— OFFENSE —			— DEFENSE —	
Year	Total	Rush	Pass	Total	Rush	Pass
1970	321.6 (2)	112.9 (17)	208.8 (1)	283.7 (13)	128.5 (18)	155.2 (9)
1971	336.1 (3)	152.1 (9)	184.1 (4)	262.8 (6)	119.1 (9)	143.6 (7)
1972	310.8 (8)	115.4 (21)	195.4 (2)	287.6 (14)	131.9 (13)	155.6 (15)
1973	301.7 (8)	124.5 (21)	177.2 (4)	309.2 (20)	140.2 (10)	169.0 (22)
1974	284.9 (14)	141.5 (11)	143.4 (19)	283.1 (12)	145.2 (18)	137.9 (6)
1975	297.0 (16)	114.1 (25)	182.9 (5)	287.6 (10)	130.6 (9)	156.9 (11)
1976	291.8 (18)	174.8 (5)	117.0 (23)	254.4 (2)	127.6 (5)	126.9 (4)
1977	256.7 (22)	149.0 (10)	107.7 (25)	246.9 (3)	133.5 (12)	113.4 (4)
1978	252.9 (27)	130.7 (21)	122.3 (25)	314.0 (21)	147.8 (17)	166.2 (18)
1979	348.3 (6)	120.8 (20)	227.6 (3)	337.1 (20)	138.3 (15)	198.8 (24)
1980	332.5 (12)	108.9 (24)	223.6 (5)	373.1 (27)	138.6 (23)	234.4 (27)
1981	342.8 (13)	121.3 (19)	221.4 (7)	297.7 (2)	119.9 (12)	177.8 (3)
1982	360.2 (3)	82.2 (28)	278.0 (2)	337.2 (21)	133.2 (21)	204.0 (16)
1983	378.4 (4)	141.1 (8)	237.3 (5)	324.3 (10)	121.0 (9)	203.3 (15)
1984	397.9 (2)	154.1 (3)	243.8 (4)	323.5 (10)	112.2 (7)	211.3 (17)
1985	370.0 (2)	139.5 (10)	230.5 (5)	324.4 (14)	105.2 (7)	219.2 (21)
1986	380.1 (3)	124.1 (10)	256.0 (2)	305.0 (6)	97.2 (3)	207.8 (17)
1987	399.1 (1)	149.1 (1)	250.0 (2)	273.0 (1)	107.4 (5)	165.6 (1)
1988	368.8 (2)	157.7 (2)	211.1 (10)	285.9 (3)	99.2 (3)	186.7 (8)
1989	391.8 (1)	122.9 (10)	268.9 (2)	288.6 (4)	86.4 (3)	202.2 (11)
1990	368.4 (2)	107.4 (18)	261.1 (2)	267.1 (3)	78.6 (2)	188.4 (12)
1991	366.1 (3)	116.3 (11)	249.8 (2)	284.6 (6)	94.5 (5)	190.1 (11)
1992	387.2 (1)	144.7 (3)	242.5 (3)	299.2 (15)	88.6 (4)	210.6 (26)
1993	402.2 (1)	133.3 (3)	268.9 (2)	312.3 (15)	112.5 (16)	199.8 (16)
1994	378.8 (2)	118.6 (6)	260.2 (4)	302.4 (8)	83.6 (2)	218.8 (17)
1995	380.4 (2)	92.4 (23)	288.0 (1)	274.9 (1)	66.3 (1)	208.6 (11)
1996	344.1 (6)	115.4 (1Ó)	228.7 (7)	291.3 (7)	93.6 (5)	197.8 (11)
1997	319.5 (ÌŹ)	123.1 (8)	196.4 (ÌŚ)	250.8 (1)	85.4 (2)	165.4 (2)
1998	425.0 (1)	159.0 (1)	266.0 (2)	333.9 (23)	100.6 (9)	233.3 (29)
1999	336.3 (10)	130.9 (1)	205.3 (21)	355.4 (28)	101.2 (15)	254.2 (31)
2000	377.5 (4)	112.6 (18)	264.9 (4)	356.8 (29)	112.1 (16)	244.7 (29)
2001	355.6 (4)	140.3 (2)	215.3 (Ì4)	309.6 (13)	98.2 (9)	211.4 (19)
2002	356.3 (8)	140.3 (6)	216.1 (14)	322.4 (14)	103.2 (7)	219.1 (22)
2003	355.4 (5)	142.4 (5)	213.0 (10)	308.0 (13)	105.6 (9)	202.4 (17)
2004	286.6 (26)	90.6 (30)	196.0 (20)	342.6 (24)	124.7 (20)	217.9 (19)
2005	224.2 (32)	105.6 (17)	118.6 (32)	391.2 (32)	114.5 (18)	276.7 (32)
2006	303.8 (26)	135.8 (6)	168.0 (29)	344.2 (26)	121.0 (19)	223.2 (26)
2007	237.3 (32)	92.3 (27)	145.0 (32)	346.2 (25)	118.5 (22)	227.7 (22)
2008	311.1 (23)	99.9 (27)	211.2 (13)	326.0 (13)	106.8 (13t)	219.2 (20)
2009	290.8 (27)	100.0 (25)	190.8 (22)	326.4 (15)	97.0 (6)	229.4 (20)
2010	313.3 (24)	103.6 (19)	209.8 (18)	327.8 (13)	96.7 (6)	231.1 (24)
2011	310.9 (26)	127.8 (8)	183.1 (29)	308.2 (4)	77.3 (1)	230.9 (16)
2012	361.8 (11)	155.7 (4)	206.1 (23)	294.4 (3)	94.2 (4)	200.2 (4)
2013	323.8 (24)	137.6 (3)	186.2 (30)	316.9 (5)	95.9 (4)	221.0 (7)
2014	327.4 (20)	136.0 (4)	191.4 (30)	321.4 (5)	100.8 (7)	220.7 (5)
2015	303.8 (31)	96.5 (21)	207.3 (29)	387.4 (29)	126.3 (29)	261.2 (27)
2016 2017	308.1 (31)	126.2 (4)	181.9 (32) 245.3 (9)	406.4 (32)	165.9 (32) 116.3 (21t)	240.5 (14)
2017	349.2 (12)	103.9 (21)		351.6 (24)		235.3 (22)
2018	360.6 (16) 381.1 (4)	118.9 (13) 144.1 (2)	241.7 (15) 237.0 (13)	346.6 (13) 281.8 (2)	113.4 (14t) 112.6 (17)	233.3 (11) 169.2 (1)
2019	370.1 (4) 370.1 (15)	118.1 (15)	257.0 (13) 252.1 (12)	201.0 (2) 314.4 (5)	106.4 (7)	207.9 (4)
2020	370.1 (13)	110.1 (13)	232.1 (12)	314.4 (3)	100.4 (1)	201.9 (4)

OVERTIME GAM

(NATIONAL FOOTBALL LEAGUE - 1976-PRESENT)

October 31, 1976 - Cardinals 23, 49ers 20 (StL) December 5, 1976 - Chargers 13, 49ers 7 (SD) November 13, 1977 – 49ers 10, Saints 7 (NO) September 14, 1980 - 49ers 24, Cardinals 21 (SF) December 7, 1980 - 49ers 38, Saints 35 (SF) October 12, 1986 - Vikings 27, 49ers 24 (SF) October 19, 1986 - 49ers 10, Falcons 10 (ATL) October 9, 1988 - Broncos 16, 49ers 13 (SF) December 9, 1990 - 49ers 20, Bengals 17 (CIN) January 3, 1994 - Eagles 37, 49ers 34 (SF) October 14, 1996 - Packers 23, 49ers 20 (GB) November 10, 1996 - Cowboys 20, 49ers 17 (SF) November 24, 1996 - 49ers 19, Washington 16 (WAS) September 6, 1998 - 49ers 36, Jets 30 (SF) December 6, 1998 - 49ers 31, Panthers 28 (CAR) December 26, 1999 - Washington 26, 49ers 20 (SF)

October 8, 2000 - Raiders 34, 49ers 28 (SF) September 9, 2001 - 49ers 16, Falcons 13 (SF) October 14, 2001 - 49ers 37, Falcons 31 (ATL) October 28, 2001 - Bears 37, 49ers 31 (CHI) November 18, 2001 - 49ers 25, Panthers 22 (CAR) November 3, 2002 - 49ers 23, Raiders 20 (OAK) November 17, 2002 - Chargers 20, 49ers 17 (SD) September 14, 2003 - Rams 27, 49ers 24 (StL) October 26, 2003 - Cardinals 16, 49ers 13 (ARZ) December 21, 2003 - 49ers 31, Eagles 28 (PHI) October 10, 2004 - 49ers 31, Cardinals 28 (SF) December 12, 2004 - 49ers 31, Cardinals 28 (ARZ) January 1, 2006 – 49ers 20, Texans 17 (SF) December 31, 2006 - 49ers 26, Broncos 23 (DEN) November 25, 2007 - 49ers 37, Cardinals 31 (ARZ) September 14, 2008 - 49ers 33, Seahawks 30 (SEA)

November 14, 2010 - 49ers 23, Rams 20 (SF) September 18, 2011 - Cowboys 27, 49ers 24 (SF) January 22, 2012 - Giants 20, 49ers 17 (SF) (NFC-C) November 11, 2012 - 49ers 24, St. Louis 24 (SF) December 2, 2012 - Rams 16, 49ers 13 (StL) November 9, 2014 - 49ers 27, Saints 24 (NO) December 20, 2014 - Chargers 38, 49ers 35 (SF) December 6, 2015 - 49ers 26, Bears 20 (CHI) January 3, 2016 - 49ers 19, Rams 16 (SF) December 11, 2016 - Jets 23, 49ers 17 (SF) October 1, 2017 - Cardinals 18, 49ers 15 (ARZ) October 8, 2017 - Colts 26, 49ers 23 (IND) December 16, 2018 - 49ers 26, Seahawks 23 (SF) November 11, 2019 - Seahawks 27, 49ers 24 (SF)

49ERS OVERTIME RECORDS

Overall Record 23–21–2 (home – 9–11–1, road – 14–10–1)





49ERS OVERTIME GAME SUMMARIES

October 31, 1976 St. Louis 23, San Francisco 20

In the fourth quarter, St. Louis held a 14–13 lead after San Francisco missed an extra point on its previous scoring drive. San Francisco then took the lead 20–14 in the fourth when Delvin Williams scored his third touchdown of the day. With eight minutes left in the game, Cardinals quarterback Jim Hart connected with Mel Gray on a 77–yard touchdown pass for the 20–20 tie. The extra point was blocked and the two teams went into overtime. St. Louis won the overtime coin toss but was forced to punt. Tony Leonard fumbled the kick at the 43–yard line, which was recovered by the Cardinals. St. Louis then marched down field to set up Jim Bakken for the 21–yard field goal to lift the Cardinals to a 23–20 victory.

	1st	2nd	3rd	4th	OT.	Final
49ers	0	13	0	7	0	20
Cardinals	7	0	7	6	3	23

December 5, 1976 San Diego 13, San Francisco 7

The 49ers and Chargers played to a scoreless tie in the first half. The defensive struggle continued into the second half and the score remained 0-0 at the end of the third quarter. On San Diego's first possession of the fourth quarter, Dan Fouts guided them on a 16play, 80-yard scoring drive, capped by a Bo Matthews two-yard touchdown run. San Francisco answered on its next possession with a 64-yard scoring drive. Paul Hofer caught an eight-yard touchdown pass from Scott Bull to make the score 7-6. The extra point was blocked, but the Chargers Tom Graham was flagged for offsides. After the penalty was marked off, Steve Mike-Mayer connected to tie the game at seven with just over a minute left in regulation. San Diego won the overtime coin toss and elected to receive. The Chargers began their first possession on their own seven-yard line where Fouts guided them on a nine-play, 93-yard drive, which was capped by a Mercury Morris 13-yard touchdown run for the 13-7 win.

	1st	2nd	3rd	4th	OT.	Final
49ers	0	0	0	7	0	7
Chargers	0	0	0	7	6	13

November 13, 1977 San Francisco 10, New Orleans 7

The 49ers got their first ever overtime victory at New Orleans. The Saints got on the board early in the first quarter on an eight-yard run by Tony Galbreath. The Saints appeared to grab a commanding lead at the end of the first half when Richard Mauti returned a Tom Wittum punt 65 yards for a touchdown 10 seconds before halftime. But a New Orleans clipping penalty nullified the score. The 49ers tied it up in the third quarter with a five-yard romp by Delvin Williams. Neither team would score again in regulation and the game went to overtime knotted at seven. The Saints won the overtime coin toss, but were unable to move the ball, giving it back to the 49ers. San Francisco started from its own 41-yard line and moved the ball down to the Saints 16, where Ray Wersching connected on a 33-yard gamewinning field goal.

	1st	2nd	3rd	4th	OT	Final
49ers	0	0	7	0	3	10
Saints	7	0	0	0	0	7

September 14, 1980 San Francisco 24, St. Louis 21

San Francisco struck first on a 19-yard touchdown pass from Steve DeBerg to Paul Hofer in the second quarter. Cardinals quarterback Jim Hart quickly answered back with a 13-yard touchdown strike to Theotis Brown. The Cardinals pushed the lead to 14-7 with a Doug Marsh five-yard touchdown reception. After the 49ers tied the game at 14, St. Louis drove 75 yards in eight plays to take a 21-14 lead. With 1:51 left in regulation, the 49ers drove 80 yards and scored on a 26-yard touchdown run by Hofer, his second of the day. San Francisco won the overtime coin toss and took the ball 52 yards to the 16-yard line, where Ray Wersching kicked a 33-yard field goal for the 24-21 win.

	1st	2nd	3rd	4th	ОТ	Final
49ers	0	7	0	14	3	24
Cardinals	0	0	14	7	0	21

December 7, 1980

San Francisco 38, New Orleans 35

New Orleans jumped out to a 35-7 halftime lead behind touchdown passes of 33, 21 and 41 yards from Archie Manning. Less than five minutes into the third quarter, the 49ers went on an 88-yard, nine-play drive that culminated with a one-yard touchdown run by Joe Montana, Minutes later, Montana hooked up with Dwight Clark for a 71-yard touchdown pass to bring the 49ers within 14 points. After the San Francisco defense shut out New Orleans for the second straight quarter, they tied the game with 1:50 left in the fourth quarter with Lenvil Elliott's seven-yard touchdown jaunt, forcing overtime. New Orleans won the coin toss, but failed to pick up a first down on its first possession. San Francisco took the ball on its own 27 and marched 55 yards in 13 plays for the game-winning 36-yard field goal by Ray Wersching.

	1st	2nd	3rd	4th	OT	Final
49ers	0	7	14	14	3	38
Saints	14	21	0	0	0	35

October 12, 1986 Minnesota 27, San Francisco 24

With Joe Montana out, Jeff Kemp stepped in to lead San Francisco against a powerful Minnesota Vikings team. Minnesota struck first with a six-yard touchdown pass from Tommy Kramer to Anthony Carter. The 49ers answered back when Kemp hit Dwight Clark with a 45-yard strike to tie the game. With 1:14 left in the first quarter, the Vikings Issiac Holt recovered a blocked punt in the end zone for a 14-7 lead. San Francisco took a 17-14 lead into halftime after a 39-yard Ray Wersching field goal and a 34-yard touchdown pass from Kemp to Jerry Rice. After the Vikings stalled on their first drive of the third quarter, Kemp led the 49ers on a six-play, 53-yard drive that ended with a 17-yard touchdown reception by Rice. Minnesota answered back with a 26-yard field goal by Chuck Nelson to cut the 49ers lead to 24-17. With 6:37 remaining in the fourth quarter, Kramer hit Anthony Carter with a 35yard touchdown pass to tie the game. In overtime, Minnesota won the toss and went on a 58-yard drive. Nelson hit a 28-yard field goal for the 27-24 win.

	1st	2nd	3rd	4th	OT.	Final
49ers	7	10	7	0	0	24
Vikings	14	0	3	7	3	27

October 19, 1986 Atlanta 10, San Francisco 10

San Francisco visited Atlanta for a battle with the division rival Falcons and took an early 7-0 lead on a Roger Craig one-yard romp. The Falcons responded with a punishing 17-play, 44-yard drive that resulted in a 47-yard field goal by Mick Luckhurst. San Francisco maintained its lead in the second quarter with a 53yard, 13-play drive, which led to a 24-yard Ray Wersching field goal and a 10-3 lead. The defenses dominated the second half, holding the offenses scoreless for all of the third quarter and most of the fourth. With just over a minute remaining in regulation, the Falcons took advantage of great field position and scored on a 39-yard touchdown pass from Dave Archer to Sylvester Stamps to tie the game at 10. The Falcons won the overtime coin toss and elected to receive. After generating only one first down, the Falcons were forced to give up possession. The 49ers mirrored the Falcons on their first possession of overtime and punted with 6:42 remaining. Both teams had possession two more times in overtime, but could not produce a score as the game ended in a 10-10 tie.

	1st	2nd	3rd	4th	OT.	Final
49ers	7	3	0	0	0	10
Falcons	3	0	0	7	0	10

October 9, 1988 Denver 16, San Francisco 13

Two of the best teams in the NFL faced off in an inter conference battle as the Denver Broncos visited Candlestick Park. The 49ers started the scoring with a 37-yard Mike Cofer field goal with 4:52 remaining in the first quarter. The Broncos answered early in the second with a 27-yard field goal by Rich Karlis to knot the game at three. With San Francisco's second possession of the second quarter, Joe Montana opened up the offense and led the 49ers 95 yards and capped it off with a six-yard quarterback sneak for a 10-3 lead at halftime. The only scoring in the third quarter came on Karlis' 27-yard field goal with five minutes remaining, cutting the 49ers lead to 10-6. Cofer quickly answered with a 27-yard field goal with one minute on the clock in the third quarter for the 13-6 lead. After an injury, John Elway returned to hit Vance Johnson with an eight-yard touchdown pass. Neither team could score in the final minutes of regulation and headed into overtime. On San Francisco's first possession, Andre Townsend sacked Montana, injuring his ribs. Steve Young took over, and on his first play threw an interception to Mark Haynes ending the threat. After a fiveand-out drive by the Broncos, the 49ers took over on their own five-yard line. A second Young interception, deep in Broncos territory, helped set the stage for Karlis to connect on a 22-yard game-winning field goal. 4-4 0-4 0-4 446

	1st	2nd	3rd	4th	OT.	Final
49ers	3	7	3	0	0	13
Broncos	0	3	3	7	3	16



December 9, 1990 San Francisco 20, Cincinnati 17

A capacity crowd filled Riverfront Stadium as the San Francisco 49ers invaded Cincinnati for a late-season battle. On the Bengals first possession, Boomer Esiason drove his team 70 yards for the game's opening score, a two-yard touchdown pass to Craig Taylor. San Francisco answered back on its next possession when Tom Rathman capped off a 73-yard drive with a oneyard plunge into the end zone for the 7-7 tie. Cincinnati came out strong in the second half. The Bengals scored on a Jim Breech field goal to open the third and break the tie. San Francisco enjoyed its first lead of the game after Harry Sydney scored on a three-yard run. With just over two minutes elapsed in the fourth quarter, Ickey Woods dove in from one yard out to regain the lead for Cincinnati, 17-14. The 49ers next drive stalled and they would not regain possession until only 4:11 remained in regulation. On the first play, Joe Montana hit Jerry Rice for a 29-yard strike and guided the team down to the Cincinnati six-yard line. Mike Cofer hit a 23-yard field goal with just over a minute remaining to send the game into overtime. San Francisco won its first coin toss in five overtime games and wasted no time driving 75 yards in 11 plays to set up Cofer's 23-yard game-winning field goal and the 20-17 victory.

	1st	2nd	3rd	4th	OT	Final
49ers	7	0	7	3	3	20
Bengals	7	0	3	7	0	17

January 3, 1994 Philadelphia 37, San Francisco 34

Turnovers and an ill-timed penalty marred the 49ers first overtime game in four years. The Philadelphia Eagles struck early and often, first on a 34-yard Roger Ruzek field goal five minutes into the game. On San Francisco's first possession, Steve Young was hit and fumbled the ball, which was recovered by Byron Evans who returned it 30 yards for a touchdown and a 10-0 lead. With Bubby Brister at the helm, the Eagles drove 76 yards in the opening minutes of the second quarter and connected with Calvin Williams for a 13yard touchdown to push the lead to 17-3. Brister again guided Philadelphia to an eight-play, 64-yard touchdown scoring drive to take a commanding 21-point lead. The 49ers end zone drought ended with just less than two minutes remaining in the half when Young hit Jerry Rice for a three-yard touchdown that brought the score to 24-10 at halftime. San Francisco started the second half with a 60-vard kickoff return by Dexter Carter to give the 49ers the ball on Philadelphia's 38yard line. Capping off a punishing 38-yard, nine-play drive, Ricky Watters ran 11 yards for the score. After a Philadelphia punt, John Taylor caught a 38-yard touchdown pass to tie the game at 24. Philadelphia took advantage of a Young injury by intercepting a Steve Bono pass. The Eagles worked quickly, moving 69 yards in just two plays to take a 31-24 lead. San Francisco gave Philadelphia good field position again with a fumble on its own 40, allowing the Eagles to increase their lead to 10 with a Ruzek 32-yard field goal in the third quarter. Set up by a Don Griffin interception, Bono drove the 49ers 42 yards and scored on a one-yard keeper that closed the gap to 34-31. After a Philadelphia punt, the Niners drove down and tied the game on a Cofer 29-yard field goal with 15 seconds left in regulation. San Francisco won the overtime coin toss and elected to receive, but failed to score on two overtime possessions. On Philadelphia's second possession of overtime, they drove to San Francisco's 20-yard line. With four seconds showing on the clock, the Eagles set up for a 38-yard field goal. Ruzek missed the field goal wide

right, but Merton Hanks was flagged for roughing the kicker. After a 10–yard penalty, Ruzek hit a 28–yarder with no time left on the clock for the 37–34 win.

	1st	2nd	3rd	4th	OT	Final
49ers	3	7	14	10	0	34
Eagles	10	14	10	0	3	37

October 14, 1996 Green Bay 23, San Francisco 20

With Steve Young out with a groin injury, Elvis Grbac led San Francisco against Brett Favre and the Green Bay Packers. After an unsuccessful first possession, the Packers scored on a 30-yard field goal by Chris Jacke with just over five minutes remaining in the first guarter for the 3-0 lead. They took a 6-0 lead on another Jacke 25-yard field goal. On San Francisco's second possession of the second quarter, Grbac led a six-play, 36-yard drive that resulted in a Jeff Wilkins 48-yard field goal. After a three-and-out series by the Packers, Jerry Rice caught a seven-yard touchdown from Grbac for a 10-6 lead. Aided by a Dana Stubblefield interception, Rice and Grbac put the 49ers up 17-6 at the half with a 13-yard touchdown pass. Green Bay trimmed the lead to 17-14 when Favre hit Don Beebe for a 59-yard touchdown and followed it with a twopoint conversion toss to Edger Bennett. Chris Jacke hit a 35-vard field goal to tie the game at 17 with 3:24 left in regulation. San Francisco won the overtime coin toss but was forced to punt after going three-and-out. Green Bay received the ball on its own 44 and drove 21 yards to set up Jacke for a 53-yard field goal for the 23-20 victory.

	1st	2nd	3rd	4th	OT	Final
49ers	0	17	0	3	0	20
Packers	6	0	8	6	3	23

November 10, 1996 Dallas 20, San Francisco 17

The two most dominating teams in the NFL met in a mid-season battle for NFC supremacy as the Dallas Cowboys traveled to 3Com Park. The 49ers jumped out to a quick lead after a Jeff Wilkins 28-yard field goal. They extended their lead to 10-0 on a 29-yard touchdown strike from Steve Young to Iheanvi Uwaezuoke. Quiet for most of the first half, the Cowboys finally got on the board with a 72-yard scoring drive that ended on a Troy Aikman three-yard touchdown run, which cut the deficit to 10-7 at halftime. Defenses dominated in the third quarter with neither team allowing a score. Dallas ended the scoring drought with a Chris Boniol 26-yard field goal four seconds into the fourth quarter to tie the game at 10. With Young out in the second half after sustaining a concussion. Elvis Grbac led San Francisco on a nine-play, 68-yard scoring drive on its next possession. Terry Kirby capped it off with a 27yard touchdown run. After Fred Strickland intercepted a Grbac pass at the 49ers 15-yard line, Troy Aikman hit Eric Biornson for a six-vard touchdown pass, knotting the game at 17 and forcing overtime. The Cowboys won the overtime coin toss and wasted no time marching down the field. After 12 plays, Chris Boniol hit the game-winning 29-yard field goal for the 20-17 victory.

	1st	2nd	3rd	4th	OT.	Final
49ers	10	0	0	7	0	17
Cowboys	0	7	0	10	3	20

November 24, 1996 San Francisco 19, Washington 16

In the 49ers second overtime game in November, and third of the season, Washington hosted San Francisco for the first time in two years. In what would prove to be a game dominated by special teams, San Francisco struck first with a 20-yard field goal from Jeff Wilkins. Washington's Scott Blanton hit field goals from 19 and 48 yards out and Wilkins added another to knot the score at six going into halftime. The only score in the third guarter came on a Blanton field goal from 41 yards out to give Washington a 9-6 lead. San Francisco got on the board first in the fourth quarter with a Wilkins 44-yard field goal three minutes into the period. On the ensuing possession, Gus Ferotte drove Washington 78 vards, which culminated with a Jamie Asher 20yard touchdown reception. The 49ers tied the game with 1:57 remaining in regulation on a one-yard run by William Floyd, forcing overtime. San Francisco won the coin toss and promptly went on a 48-yard scoring drive that was capped by a 38-yard field goal by Wilkins for the 19-16 win.

	1st	2nd	3rd	4th	OT	Final
49ers	3	3	0	10	3	19
Washington	0	6	3	7	0	16

September 6, 1998 San Francisco 36, New York Jets 30

In the opening weekend of the 1998 season, fans were treated to one of the most exciting games and one of the most exciting plays in NFL history. After a fastpaced first half, the 49ers found themselves trailing 17-14 at halftime after Glen Foley hit Wayne Chrebet from six-yards out for the score with 32 seconds remaining in the second quarter. On its first possession in the second half, San Francisco evened the score at 17 with a 22-yard field goal by Wade Richey. On the following possession, Foley found Keyshawn Johnson for a 21-yard touchdown and a 24-17 lead. With just over three minutes remaining in the third quarter, Jerry Rice caught a 14-yard touchdown from Steve Young to bring the 49ers within one. The extra point was blocked and the score remained 24-23 heading into the fourth quarter. New York extended its lead to 27-23 after a John Hall 32-yard field goal. San Francisco took possession with 3:38 left in regulation and went on a 76yard, five-play drive that was capped by a 38-yard touchdown pass from Young to J.J. Stokes, giving the 49ers the lead 30-27 with just over one minute remaining in regulation. New York then drove the ball to the 49ers 13-vard line, where John Hall tied the game at 30 with just three seconds on the clock. Both New York and San Francisco went three-and-out on their first possessions of overtime. The Jets moved to midfield on their second possession before being forced to punt, pinning the 49ers on their own four-yard line. With 11:09 remaining in overtime, on San Francisco's first play of its second possession, Young gave the ball to Garrison Hearst, who ran right and broke six tackles on his way to a 96-yard, game-winning touchdown run and the 36-30 victory.

	1st	2nd	3rd	4th	OT.	Final
49ers	7	7	9	7	6	36
Jets	3	14	7	6	0	30



December 6, 1998 San Francisco 31, Carolina 28

San Francisco extended its winning streak to four games with an exciting, high-scoring match-up with the Carolina Panthers. After an explosive first half, the 49ers took a 21-7 lead going into halftime. San Francisco started the second half with a five-play drive, which covered 90 yards, including a Garrison Hearst 71-yard touchdown run. The drive gave the 49ers a commanding 28-7 lead. With just 52 seconds left in the third quarter, Steve Beuerlein connected with Anthony Johnson on a 38-yard touchdown pass to cut the deficit to 28-14. On their first possession of the fourth quarter, the Panthers drove 76 yards in five plays and scored on a Beuerlein-to-Raghib Ismail 40-yard touchdown pass. Minutes later, Carolina tied the game at 28 with a 10-yard run by Tshimanga Biakabutuka. Carolina won the overtime coin toss and elected to receive. The Panthers ran two unsuccessful plays, and Beuerlein fumbled on the third, giving San Francisco possession on Carolina's 30-vard line. The 49ers picked up 25 yards driving to the Panthers five, where Wade Richey hit a 23-yard field goal for the 31-28 win.

	1st	2nd	3rd	4th	OT.	Final
49ers	7	14	7	0	3	31
Carolina	7	0	7	14	0	28

December 26, 1999 Washington 26, San Francisco 20

Washington visited 3Com Park and battled the San Francisco 49ers to their second overtime game in the last three meetings. San Francisco struck first with an 80-yard drive in 13 plays, capped off with a Charlie Garner four-yard touchdown run and a 7-0 lead. Early in the second quarter, Washington answered back with an 80-yard drive of its own, ending with a Brad Johnson-to-Michael Westbrook 65-yard touchdown strike. With a pair of Wade Richev field goals, San Francisco went into halftime with a 13-7 lead. Washington cut the deficit to three after Brett Conway nailed a 47-yard field goal in the third quarter. The 49ers extended their lead to 20-10 with a 78-yard scoring drive that ended on a five-yard touchdown pass from Jeff Garcia to J.J. Stokes. At the beginning of the fourth quarter, Conway connected on a 34-yard field goal to bring Washington within seven. Washington then struck again with 3:30 left in the game when Brad Johnson plunged in from one-yard to tie the game at 20. San Francisco threatened with just over one minute to go, driving to the Washington 22-yard line before fumbling, which Washington recovered to force overtime. Washington won the overtime coin toss and promptly moved the ball to the San Francisco 33-yard line in three plays. On first down, Johnson hit Larry Centers for a 33-yard touchdown pass and the 26-20 win.

	1st	2nd	3rd	4th	OT	Final
49ers	7	6	7	0	0	20
Washington	0	7	3	10	6	26

October 8, 2000 Oakland 34, San Francisco 28

In a game for the ages, the 49ers fell in overtime to the visitors from across the Bay, the Oakland Raiders. The Raiders jumped out to the early 6–0 lead on two Sebastian Janikowski field goals. The 49ers answered back, scoring 14 unanswered points to close out the first half. The Raiders dominated the third quarter, holding onto the ball for more than 11 minutes and scoring two touchdowns. After another score by the Raiders to start the fourth, the 49ers started their comeback. After a Jeff Garcia—to—Terrell Owens scor—

ing toss and another score on a nine-yard touchdown run by Charlie Garner, San Francisco tied the game at 28. On their next possession, the Raiders drove down to San Francisco's 23-yard line, but on fourth-and-10, Janikowski missed a 41-yard field goal wide left. The 49ers, with a chance to win the game, took possession and moved the ball down to the Oakland 29-yard line. On fourth-and-one, the Raiders defense stiffened and stopped a leaping Charlie Garner for no gain. The Raiders took over on downs, but couldn't get their offense going and were forced to punt back to the 49ers, who ran out the clock and forced the game into overtime. The Raiders won the toss and marched down to the 49ers 25-yard line. Janikowski came on to attempt the game-winning field goal, but missed wide right, his second missed field goal of the day. The 49ers took over and drove all the way to the Raiders 11-yard line. On first down, Wade Richey attempted the game-winning field goal, but was blocked and possession went back to the Raiders. Following two pass completions and a pass interference call on the 49ers, the Raiders finally put the game away with a 31-yard scoring toss from Rich Gannon to Tim Brown for the win.

	1st	2nd	3rd	4th	OT	Final
49ers	0	14	0	14	0	28
Raiders	3	3	15	7	6	34

September 9, 2001 San Francisco 16, Atlanta 13

The 49ers began the 2001 regular season in an exciting fashion, defeating the visiting Atlanta Falcons 16–13 in overtime. The 49ers trailed by seven points at halftime and began the fourth quarter with a 10–point deficit. A J.J. Stokes touchdown reception narrowed the gap before Jose Cortez's field goal attempt tied the game at 13 with 11 seconds remaining in regulation. The 49ers won the coin toss in overtime and elected to receive. On the drive the 49ers faced a third—and—five when Jeff Garcia rifled a pass to Tai Streets, who raced 53 yards to the Falcons 23–yard line. Three plays later, Cortez nailed a 24–yard field goal to lift the 49ers to victory.

	1st	2nd	3rd	4th	01	Final
49ers	0	3	0	10	3	16
Falcons	7	3	3	0	0	13

October 14, 2001 San Francisco 37, Atlanta 31

The 49ers had their second overtime game of the 2001 season against the Falcons, sweeping Atlanta in the season series by winning 37-31. The 49ers rallied back from deficits of 20-7 at the half and 31-17 in the fourth guarter. The Falcons went up 14-0 early in the game. The 49ers put their first points of the game on the board in the second quarter when Jeff Garcia scored on a seven-yard run. The Falcons answered back with two field goals and went up 20-7 at halftime. Terrell Owens, who did not catch a pass in the first half. roared back to catch nine passes for 183 yards and a career-high three touchdowns. After a 49ers touchdown, at the hands of Kevan Barlow, and a touchdown by the Falcons, the 49ers were down 31-24 with just 2:22 remaining in the game. Garcia led the team on a 10-play, 72-yard drive when he hooked up with 0wens from 17 yards out to tie the game at 31 with just 21 seconds remaining. The 49ers won the toss in overtime and drove to the Falcons 14-yard line. A mishandled snap between Garcia and Dave Fiore, who was filling in at center for an injured Jeremy Newberry, was recovered by the Falcons and their offense took over. The 49ers defense rose to the challenge, forcing Atlanta into a three-and-out possession. After the punt, San Francisco began at its own 33-yard line. After picking up one first down, Garcia faced third-and-five when he connected with Owens, who raced 52 yards for his third touchdown and the 37-31 overtime victory.

	1st	2nd	3rd	4th	OT.	Final
49ers	0	7	10	14	6	37
Falcons	14	6	0	11	0	31

October 28, 2001 Chicago 37, San Francisco 31

The 49ers had their second consecutive overtime game and their third of the 2001 season as they dropped a 37-31 decision to the Chicago Bears. San Francisco went up early in the first quarter after Bryant Young forced a fumble, which Julian Peterson scooped up and returned 26 yards for the touchdown. The 49ers struck again when Jeff Garcia hooked up with Justin Swift for a one-yard touchdown and the 14-0 lead. The Bears answered back with a safety and a touchdown, making the score 14-9 at the half. In the third quarter, the 49ers struck first when Garrison Hearst scored his first touchdown since 12-14-98 on a 60vard bomb from Garcia. The Bears offense then took over and drove down to the 49ers 10-yard line where Zack Bronson intercepted a Shane Mathews pass and returned it a team-record 97 yards for the touchdown. After a Chicago touchdown and a 49ers field goal. the score was 31-16 early in the fourth quarter. The Bears then racked up 15 unanswered points on two touchdown drives to tie the game at 31 and send it into overtime. The 49ers won the coin toss and the offense took over. On the first play from scrimmage, Garcia was intercepted by Mike Brown, who raced 33 yards for the touchdown and the 37-31 victory for Chicago.

	1st	2nd	3rd	4th	OT.	Final
49ers	14	0	14	3	0	31
Bears	0	9	7	15	6	37

November 18, 2001 San Francisco 25, Carolina 22

In their fourth overtime game of the season, setting a new team record, the 49ers pulled out an exciting 25-22 victory over the Carolina Panthers. The game was a see-saw battle with each team going back and forth until the fourth quarter. The Panthers went ahead late in the fourth quarter after a Jeff Garcia interception. Wesley Walls scored on a 24-yard pass, but the twopoint conversion failed, leaving the Panthers with a slim 19-14 lead. On the next 49ers drive, Garcia was intercepted again, this time deep in 49ers territory. The San Francisco defense held Carolina to only a field goal and the 49ers were down 22-14 with just 1:52 remaining in the game. Garcia started the offense on its own 34yard line and began the two-minute drill. The 49ers moved down the field to the Panthers seven-yard line, where Garcia threw a fade route to Terrell Owens, who snatched it out of the air with one second remaining on the clock to cut the score to 22-20. Garcia then found Eric Johnson in the end zone for the two-point conversion to send the game into overtime. San Francisco won the coin toss and started its drive at its own 26-yard line. Garcia completed three-of-four passes for 27 yards, while Garrison Hearst rushed twice for 34 yards to bring the 49ers down to Carolina's nine-yard line. Jose Cortez came on for the game-winning field goal from 26 yards out, splitting the uprights to give the 49ers the 25-22 overtime victory.

	1st	2nd	3rd	4th	OT	Final
49ers	0	7	7	8	3	25
Panthers	7	3	3	9	0	22



November 3, 2002 San Francisco 23, Oakland 20

The 49ers visited the Oakland Raiders and turned in an exciting performance. Tied at 13 entering the fourth quarter, the game see-sawed back and forth before heading into overtime. San Francisco scored first in the fourth guarter when Jeff Garcia connected with Tai Streets for a three-yard touchdown to take the lead at 20-13. Oakland answered after the ensuing kickoff went out of bounds and the Raiders got the ball at their own 40-yard line. Oakland converted a crucial fourthand-three play to maintain possession and ended the drive with a 10-yard touchdown run by Charlie Garner with just over six minutes remaining. The 49ers then ate up the clock with an impressive 13-play drive into scoring position, where Jose Cortez missed a 27-yard field goal at the end of regulation to send the game into overtime. The 49ers won the toss and launched a 17-yard drive. It was there that Cortez lined up for the game-winning 23-yard field goal that sailed through the uprights.

	1st	2nd	3rd	4th	OT	Final
49ers	10	0	3	7	3	23
Raiders	7	6	0	7	0	20

November 17, 2002 San Diego 20, San Francisco 17

In their second overtime game in three weeks, the 49ers dropped a close one to the San Diego Chargers. San Francisco took the early lead, leading 17-7 at the start of the fourth quarter. However the Chargers reeled off 10 unanswered points in the final period to tie the game at 17 to send it into overtime. In overtime, the Chargers won the toss and returned the opening kickoff 39 yards. But the drive stalled there and San Diego was forced to punt. On the ensuing 49ers possession, the offense drove down the field to the San Diego 23vard line where Jose Cortez's game-winning field goal sailed wide right. The Chargers took over and promptly drive down the field in nine plays where Steve Christie nailed the 40-yard game-winning field goal.

	1st	2nd	3rd	4th	OT	Final
49ers	0	7	10	0	0	17
Chargers	7	0	0	10	3	20

September 14, 2003 St. Louis 27, San Francisco 24

In an early-season division battle, the St. Louis Rams prevailed over the 49ers in overtime in a back and forth battle. The Rams went ahead late in the fourth quarter, 24-17, with 3:20 remaining. Undaunted, Jeff Garcia calmly led his team down the field for the game-tying 13-yard touchdown pass to Terrell Owens with 19 seconds remaining in regulation. The 49ers recovered a fumble on the ensuing kickoff and had the ball at midfield. After an incomplete pass, Garcia connected with Cedrick Wilson on a 29-yard pass on second down with nine seconds remaining. Instead of falling to the ground and taking a timeout, Wilson kept running and was tackled as time ran out and the game headed into overtime. The Rams won the toss and received the kickoff, which they returned to their 48-yard line. After a one-yard run by Marshall Faulk, the 49ers were penalized 15 vards for a face mask penalty. Marc Bulger then completed two straight passes which brought St. Louis to the 49ers 10-yard line. Jeff Wilkins then came on and hit the winning 28-yard field goal.

	1st	2nd	3rd	4th	OT	Final
49ers	7	3	7	7	0	24
Rams	7	0	7	10	3	27

October 26, 2003 Arizona 16, San Francisco 13

In another division battle, the 49ers had their second overtime game of the season, this time at Arizona. The

field goal kicking was the story of this game as the 49ers missed both field goal attempts and made only 1-of-2 PATs and the Cardinals made only 3-of-6 field goal attempts. The Cardinals had the lead 13-6 in the fourth quarter when the 49ers tied the game on one of the most improbable touchdowns in team history. Jeff Garcia fumbled at the one-yard line and the ball was recovered by offensive lineman Kwame Harris, who scored his first career touchdown. The game was tied at 13 with 2:25 left to play. The Cardinals had another shot to get into scoring position, but were forced to punt and gave the 49ers one more shot for the victory with almost six minutes remaining in regulation. San Francisco then launched a drive that put the offense at the Arizona 16-yard line. But Owen Pochman missed the potential game-winning field goal, his second missed field goal of the day, this time from 35 yards out. This breathed new life into Arizona, who drove down to the San Francisco 32-yard line. With five seconds remaining in regulation, Tim Duncan attempted the gamewinning 50-yard field goal, which was short, and the game headed to overtime. In overtime, the Cardinals won the toss and drove down to the 49ers 22-yard line in eight plays. Duncan set up for another chance at a game-winning field goal, this one from 39 yards out. The kick sailed through the uprights and the Cardinals notched the 16-13 victory.

	1st	2nd	3rd	4th	OT	Final
49ers	6	0	0	7	0	13
Cardinals	7	3	3	3	3	16

December 21, 2003 San Francisco 31, Philadelphia 28

The 49ers recorded their first overtime win of the season and also their first road win of 2003 with a 31-28 victory over Philadelphia. The two teams traded points back and forth heading into the final quarter. The 49ers kicked a 25-yard field goal on the first play of the fourth guarter to cut Philadelphia's lead to 21-20. On San Francisco's next possession, Kevan Barlow ran for 26 of his career-high 154 total yards and scored from one-yard out to give the 49ers a 26-21 lead. The twopoint conversion attempt was successful and the 49ers had a seven-point lead with five minutes remaining in the game. The Eagles answered with a 10-play drive, adding seven points to tie the game on a Todd Pinkston touchdown grab with a little over a minute remaining in regulation. Philadelphia won the overtime coin toss and started its drive at its own 21-yard line. On the first play in the extra period, Tony Parrish, who notched an interception on the game's first drive, intercepted another pass and ran it back to the Eagles four-yard line. Todd Peterson then came out and nailed the 22-yard game-winning field goal.

	1st	2nd	3rd	4th	OT.	Final
49ers	7	7	3	11	3	31
Eagles	0	14	7	7	0	28

October 10, 2004 San Francisco 31, Arizona 28

QB Tim Rattay joined an elite group of quarterbacks who have led the 49ers to come from behind victories in a 31-28 overtime victory against the visiting Arizona Cardinals at Monster Park. Rattay coolly directed two late fourth-quarter scoring drives that sent the game into overtime after trailing by 16 points with 8:19 remaining. In overtime, Rattay again led the team downfield and buoyed by a roughing the passer penalty, put them into scoring position where K Todd Peterson banged home the game-winning 32-yard field goal. Rattay finished the game with a career-high 417 yards passing and a quarterback rating of 99.8. He was an impressive 14 of 20 for 115 yards and two touchdowns in the fourth quarter. He also broke QB Joe Montana's team record by completing 38 passes. Montana held the previous mark of 37. Rattay's favorite target on the day was TE Eric Johnson who hauled in a careerhigh 13 receptions for 162 yards and one touchdown. Johnson caught a six-yard touchdown from Rattay with 4:35 remaining in the game that pulled the 49ers within 10 points. Rattay ran in the two-point conversion and suddenly the 49ers were within eight points. Now they needed a stop and the defense was up to the task, forcing a Cardinals punt. Taking over at the 49ers 28-yard line, Rattay started off with a nine-yard pass to WR Curtis Conway, then scampered 15 more yards before hitting Conway on a 14-yard pass to get the 49ers to the Cardinals 23. From there Rattay found WR Brandon Lloyd in the corner of the end zone and the 49ers were within two points. Lloyd then slipped in front of the defender and caught Rattay's two-point offering sending the game into overtime. The 49ers won the overtime coin toss and never relinquished the ball. A roughing the passer penalty on Arizona's DT Darnell Dockett helped the 49ers cause and Rattay took advantage as he quickly moved the team into scoring position where Peterson knocked home the game-winner.

	1st	2nd	3rd	4th	OT	Final
49ers	0	6	6	16	3	31
Cardinals	0	14	0	14	0	28

December 12, 2004 San Francisco 31, Arizona 28

First-year RB Maurice Hicks earned the game ball after an inspiring 139-yard performance on 34 attempts. He and QB Ken Dorsey carried the 49ers to their second victory of the season, a 31-28 overtime victory in Arizona. San Francisco did have to work for the win, despite taking a 28-3 lead in the third quarter. The Cardinals staged a furious rally and almost answered the 49ers overtime win earlier in the season at Monster Park. But some key plays from the defense and the legs of Hicks proved the difference of the day. Hicks, making his first career NFL start, had four carries for 42 yards in overtime including a significant 17-yard gain that set-up K Todd Peterson's game-winning field goal. Facing 2nd and 3 from the Cardinals 30yard line, Hicks took the handoff from Dorsey, cut off the tackle to his right and raced downfield before he was knocked out of bounds at the 13. Dorsey finished the game completing 18 of 34 passes for 191 yards and three scores for a passer rating of 99.0. Starting for the injured QB Tim Rattay, Dorsey threw his first career touchdown to WR Brandon Lloyd for the first score of the day. He then connected twice with WR Cedrick Wilson for scores as Wilson led the receiving efforts with five receptions for 83 yards and two scores, including a 19-yard catch to keep the 49ers game-winning drive alive. Dorsey was sacked just once in his 34 passing attempts behind an offensive line that played its best game of the year.

	1st	2nd	3rd	4th	OT.	Final
49ers	7	14	7	0	3	31
Cardinals	0	3	7	18	0	28



January 1, 2006 San Francisco 20, Houston 17

The San Francisco 49ers rallied from a 10-0 first quarter deficit for a 20-17 overtime victory over the Houston Texans to close out the 2005 campaign with two consecutive wins for a 4-12 record. The 49ers dominated the line of scrimmage, gaining 182 yards on the ground and controlling the clock for 44:03. The 49ers used a combination of RB Frank Gore (108 yards) and RB Maurice Hicks (64 yards) to take control on the ground. S Mike Adams was the star of the game on defense after finishing with two interceptions, one that was returned for a touchdown and the other that led to the game-winning field goal in overtime. QB Alex Smith helped lead the 49ers to a touchdown at the end of the first half by converting a key third-and-13 situation with a 14-vard strike to WR Brandon Lloyd and then three plays later threw his first NFL touchdown pass when he rolled to his right and found Lloyd in the back of the end zone for a 14-yard score. The 49ers took the second half kick and went on a 14-play, 56-yard drive that ended with a 42-yard field goal by Nedney to tie the game at 10-10. Houston responded when Banks fired a 31-yard pass to WR Corey Bradford to get into San Francisco territory followed by a 25-yard touchdown pass to Bradford to retake the lead at 17-10. Adams, who made his first NFL start at cornerback, intercepted QB Tony Banks at the end of the third quarter and returned it 40 yards for a touchdown to tie the game at 17-17. Then in overtime, Banks went deep but Adams intercepted the pass and alertly lateraled to S Ben Emanuel, who ran 35 yards to the Houston 21yard line. After two short runs, PK Joe Nedney nailed a 33-yard field goal to give the 49ers the 20-17 victory.

	1st	2nd	3rd	4th	OT	Final
49ers	0	7	10	0	3	20
Texans	10	0	7	0	0	17

December 31, 2006 San Francisco 26, Denver 23

The San Francisco 49ers overcame a 13-0 deficit to pull out a 26-23 win over the Denver Broncos at Invesco Field at Mile High. The 49ers played the role of spoilers when the victory knocked the Broncos out of the playoffs. The 49ers come-from-behind win was led by three outstanding individual efforts: RB Frank Gore gained 153 rushing yards, PK Joe Nedney kicked four field goals along with the game winner in overtime, and CB Walt Harris snagged two interceptions, including a 28-yard touchdown return in the third quarter. WR Bryan Gilmore had two key plays in overtime to advance the 49ers into field goal range for the game winning kick. During the first half, strong 49ers goalline defense helped limit Denver to a pair of field goals on drives that were stopped when the Broncos were in first-and-goal situations. The 49ers defense again held Denver to a field goal in the third guarter when the Broncos had a first-and-goal inside the five-yard line. Denver went ahead 13-0 in the second quarter when CB Champ Bailey took a deflected theft 70 yards into the end zone. Nedney booted a 46-yard field goal to put the score at 13-3 in Denver's favor at the end of the half. San Francisco rallied in the second half, converting its first series into a 12-play, 76-yard touchdown drive. FB Moran Norris caught a short pass from Smith and weaved in and out of traffic for a 32-yard touchdown. The 49ers took the lead on the ensuing drive when Harris picked off QB Jay Cutler and went 28 yards untouched for a touchdown that gave the 49ers a 17-13 lead. Denver responded with a field goal on the next series, but the 49ers added two field goals in the

fourth quarter for a 23–16 advantage with 6:14 to play in regulation. Cutler completed a nine—yard touchdown pass to TE Tony Scheffler to tie the game at 23–23 and send it into overtime. Denver won the coin toss, but was forced to punt on two drives before a 12–yard return by PR Brandon Williams allowed the 49ers to start their game—winning drive at their own 39–yard line. Gilm—ore gained 20 yards on an end route and then caught a 14–yard pass from QB Alex Smith for a first down at the Denver 25–yard line. Two plays later, Nedney kicked a 36–yard field goal to give San Francisco the win.

	1st	2nd	3rd	4th	OT	Final
49ers	0	3	14	6	3	26
Broncos	3	10	3	7	0	23

November 25, 2007 San Francisco 37, Arizona 31

The San Francisco 49ers completed a series sweep of the Arizona Cardinals with a 37-31 overtime victory to snap an eight-game losing streak at the University of Phoenix Stadium. DE Ron Fields forced QB Kurt Warner to fumble on a sack in the end zone, and LB Tully Banta-Cain recovered the ball for a touchdown in overtime to seal the win. The play was set up after PK Neil Rackers missed a 32-yard field goal in overtime. Rackers was successful on a field goal from the San Francisco ninevard line, but the Cardinals were penalized for a delay of game penalty, moving the ball back to the 14-yard line where Rackers was wide to the left. A 59-yard punt by P Andy Lee followed by an Arizona penalty forced the Cardinals to begin their next drive at the three-yard line, setting up the 49ers defensive touchdown to get the win. RB Frank Gore went over the 100-yard mark for the first time in 2007, finishing with 116 yards and two touchdowns, including a 35-yard touchdown run with 1:25 to play to give the 49ers a 31-28 lead. Warner completed five passes on the ensuing drive to get Arizona to the one-yard line with six seconds to play. CB Donald Strickland broke up a pass in the end zone to force Arizona to settle for a 19-yard field goal as time expired in regulation. In overtime, Warner completed a short pass to WR Sean Morey, who raced down the sidelines for a 62-yard gain before LP Patrick Willis caught up with him to make a game-saving tackle at the 14-yard line. That set up Rackers game-winning field goal attempt. The 49ers had three first half turnovers with two CB Walt Harris interceptions and a strip by CB Nate Clements to lead to 14 points. San Francisco had a 17-7 lead and appeared to be in position to take a 17-14 halftime lead after Harris' second interception gave the 49ers a first down at their own 41-vard line. QB Trent Dilfer moved the team inside Arizona territory to the 37-yard line with 11 seconds to go to set up a field goal attempt. PK Joe Nedney attempted a 55-yard field goal that went wide, leaving six seconds on the board for the Cardinals. Warner completed a short pass to the sideline and then with two seconds left completed a 48-yard Hail Mary pass to WR Larry Fitzgerald for a touchdown and a 21-17 halftime lead. A 57-yard touchdown pass from Dilfer to WR Arnaz Battle in the third quarter pushed the 49ers back in front, 24-21, heading into the final quarter. Cardinals backup QB Tim Rattay completed a two-yard touchdown on a fourthdown play midway in the fourth quarter to take a 28-24 lead. Gore's 35-vard touchdown with 1:25 recaptured the lead for San Francisco, but Rackers last second field goal sent the game to overtime.

	1st	2nd	3rd	4th	OT.	Final
49ers	7	10	7	7	6	37
Cardinals	7	14	0	10	0	31

September 14, 2008 San Francisco 33, Seattle 30

The San Francisco 49ers overcame a 14-point first quarter deficit to win 33-30 in overtime after PK Joe Nedney nailed a 40-yard game-winning field goal. After closing the gap to 20-13 at halftime, the 49ers intercepted Seattle on the first two drives of the second quarter, including one that was returned for a touchdown. On the first series of the second half, CB Walt Harris tipped a QB Matt Hasselbeck pass that was picked off and returned 86 yards for a touchdown by LB Patrick Willis to tie the game at 20-20. On the next series, DE Ray McDonald tipped a pass that was intercepted by Harris at the Seattle 41-yard line to help set up the go-ahead touchdown. QB J.T. O'Sullivan completed back-to-back passes to WR Bryant Johnson to move the 49ers to the 22-yard line to help get into position for a two-yard touchdown run by RB Frank Gore to lift the 49ers in front, 27-20. Seattle responded with a 15-play, 74-yard drive that ended in a touchdown to tie the game at 27-27. After both teams exchanged field goals to get the score tied at 30-30, the 49ers forced Seattle to punt from its own 12-yard line and the 49ers began a drive at the Seattle 49-yard line with 1:09 to play in regulation. The team moved to the 23-yard line with three seconds to play to set up a game-winning field goal attempt. Nedney's 41-yard attempt sailed wide to the right to send the game to overtime. The 49ers won the toss and elected to receive. O'Sullivan completed a 33-yard pass to WR Isaac Bruce on third-and-seven and a five-yard pass to WR Arnaz Battle on a third-and-two situation to push the 49ers to the 23-yard line where Nedney connected on a 40-vard field goal to give San Francisco the win. O'Sullivan registered his first 300-yard game, finishing 20-of-32 for 321 yards with one touchdown. Bruce had his first 100-yard game as a member of the 49ers with 153 yards on four catches, including a 63-yard catch in the second guarter to help get the 49ers in position for O'Sullivan's three-yard touchdown pass to Johnson. Seattle jumped to a 14-0 first quarter after taking advantage of two miscues by the 49ers. LB Manny Lawson blocked a Seattle punt early in the game, however Seattle recovered the loose ball and converted it into a first down inside San Francisco territory on a drive that ended with a Seattle touchdown. On the next series, Seattle forced Gore to fumble deep in Seahawks territory on a play that resulted in a 10-vard touchdown return by DT Craig Terrill.

	1st	2nd	3rd	4th	OT	Final
49ers	3	10	14	3	3	33
Seahawks	14	6	0	10	0	30

November 14, 2010 San Francisco 23, St. Louis 20

The San Francisco 49ers Week 10 matchup would be a battle between NFC West foes as they hosted the division leading St. Louis Rams at Candlestick Park. With the chance to get back into the hunt for the NFC West and compile back-to-back wins for the first time this season, the 49ers would take a big step and put the game in the hands of former Heisman Trophy winner QB Troy Smith. Along with late game heroics that came down to the first overtime contest for the 49ers this season, the game proved to be a classic NFC West shootout. The Rams would also rely on a former Heisman Trophy winner in QB Sam Bradford to come in and test the 49ers at home. With two quarterbacks of storied pasts, the game turned out to be an offensive showcase as both teams would throw for a combined 607 yds., as well as 753 yds. of total offense.



All would come down to an overtime FG off the foot of K Joe Nedney, who connected on a 29-yd. game winning kick that gave the 49ers the 23-20 win. With St. Louis winning the toss and electing to receive, Bradford started things off, marching his team down the field. The drive ultimately would be halted, but not before a K Josh Brown's 42-yd. FG put the Rams on the board 3-0 to start the game. Coming off a bye and an extra week to prepare, the 49ers picked up right where they left off in London, as they were able to effectively spread the ball down the field, putting up 421 yds. of total offense. Smith proved to be a major part of the offensive onslaught as he completed 17 of 28 pass atts. for a career-high 356 yds. and 1 TD through the air. Smith's 356 yds. were the most by a 49ers QB since QB Tim Rattay threw for 417 yds. on 38 of 57 pass atts. vs. Arz. (10/10/04). From start to finish, the 49ers found ways to get the ball to multiple players throughout the offense as Smith connected with 5 different receivers who registered 60 yds. rec. or more. It marked the first time in franchise history that at least 5 receivers totaled 60 yds. rec. or more. Smith started the carousel of offensive production with a 32-yd. pass to TE Vernon Davis. On the very next offensive drive, Smith hooked up with WR Josh Morgan for a 65-yd. pass deep down the right side that brought him to the 1-yd. line, setting up a 1-yd. TD run by RB Frank Gore and giving the 49ers a 7-3 lead. The 49ers offense would continue to pour on the yards as they successfully moved the ball down field and allowed Nedney to connect on a 26yd. FG to put the home team up 10-3 with 12:04 left to go in the half. The Rams eventually would find their way into the end zone as QB Sam Bradford connected with WR Danny Amendola for a 5-yd. TD pass to tie the game at 10 a piece heading into halftime. The 49ers found themselves down heading into the 4th qtr. after Rams RB Steven Jackson scampered for a 13-yd. TD to bring the score to 10-17. With the home team down 13-17 late in the 4th qtr. the 49ers would once again turn to their quarterback. With 2:30 remaining on the clock, the 49ers faced a 3rd and 32 situation at the SF 47-yd. line. Smith then connected on back-to-back passes to Gore of 14 and 23 yds. to move the chains, before firing a 16-yd. TD strike to WR Michael Crabtree to give the 49ers the lead. Rams marched right back down the field and scored off of a 33-yd. FG by Brown, forcing overtime. After St. Louis won the toss, the 49ers defense made a crucial 3 and out stop, which included a 3rd down sack by DT Justin Smith that allowed the 49ers to get the ball back and set up the game winning FG.

	1st	2nd	3rd	4th	OT	Final
Rams	3	7	7	3	0	20
49ers	7	3	0	10	3	23

September 18, 2011 Dallas 27, San Francisco 24

San Francisco's regime led by Jim Harbaugh and his new but experienced staff, entered the historic rivalry match against the Dallas Cowboys with something to prove at Candlestick Park. The 49ers started off as they had hoped, scoring 2 first—half TDs and blanking America's Team, but big pass plays late in the game would ultimately cause the Niners to fall short as they were edged 27–24 in overtime. Dallas opened the 1st

atr. marching down the field, but came up short after a failed 21-yd. FG attempt by K Dan Bailey. After exchanging the next couple of possessions, QB Alex Smith led the Niners on a 68-yd. drive, capped off by a 1-yd. TD by RB Frank Gore in the 2nd qtr. The 49ers front seven played strong, swarming and stopping the run, allowing Smith and the Niners to regain possession to take a 14-0 lead. The 12-yd. throw from Smith marked the first TD of WR Kyle Williams' career and the team's first passing TD of 2011. QB Tony Romo and the Cowboys answered before the half on a 71-yd. drive, capped off by a 53-yd. TD slant to WR Miles Austin, making it a one score game heading into the half. Dallas lost its starting QB for a brief stretch in the 3rd qtr., when it appeared Romo's rib injury - occurring on the 3rd play of the game - had become too much of a hindrance. Backup QB Jon Kitna started the 3rd qtr. and threw a tying TD pass and 2 INTs in relief. Displaying good ball skills and awareness, CB Tramaine Brock came up with his 2nd INT of the season in as many weeks, reacting to a Kitna tipped pass and coming up with the turnover. Smith and the 49ers took advantage of the Cowboys turnover with a deep pass down the right sideline to TE Delanie Walker for 29 yds. and the go-ahead TD entering the 4th gtr. K David Akers connected on a 55-vd. FG, marking the longest FG in Candlestick Park history, and the Niners built up a 10-pt. cushion. The Cowboys charged back from the 24-14 deficit when Romo hit Austin for a leaping 25-yd. TD, and then directed a 10-play, 44-yd. drive in the final 4 minutes that ended with an overtime-forcing, 48-yd. field goal. After the Cowboys' defense forced a punt on the 49ers first OT drive, Romo found backup WR Jesse Holley in stride for a 77-vd, gain that set up 19-vd, game-winning FG.

	1st	2nd	3rd	4th	OT	Final
Cowboys	0	7	7	10	3	27
49ers	0	14	7	3	0	24

January 22, 2012 New York Giants 20, San Francisco 17 NFC Championship Game

When asked what his message was to his players after falling short to the New York Giants in the NFC Championship game, Harbaugh stated, "As Sir Andrew Barton said, 'Fight on my men, we're hurt but not slain. We'll lay down and bleed a while. Then we'll rise and fight again." Harbaugh, of course was referring to his team's blue-collar mentality after the Giants escaped rain-soaked Candlestick Park with a 20-17 overtime victory. "They stand toe-to-toe and fight every time they go out onto the field," added Harbaugh. "Be forever proud of our players and coaches the way they compete." Harbaugh got the Niners to the brink of the Super Bowl in his rookie year, taking over a 6-10 team and going 13-3 to win the NFC West. The extra minutes at Candlestick Park went in favor of the opponent in a year where most didn't expect a storybook season. The 49ers defense played stoically, recording six sacks on Giants QB Eli Manning, which ranked t-2nd for the most sacks in a postseason game in franchise history (6 - four times, last vs. Den. - 1/29/90). TE Vernon Davis gave the 49ers a 7-0 lead with 7:11 remaining in the 1st qtr. after running a pattern down the right sideline and outracing the secondary for a 73-yd. TD recept. from QB Alex Smith. On their ensuing drive, the Giants drove from their own 31 to the San Francisco 34-yd. line. On 3rd-and-1, Manning and the Giants failed to get a first down despite two opportunities. The Giants eventually evened the score on a 10-play, 69-yd. drive when TE Bear Pascoe caught Manning's short pass at the 6-yd. line and stepped into the end zone for the TD. The Giants added a FG with two seconds remaining in the 2nd qtr. to give them a 10-7 edge going into the locker room. Davis' second TD of the game, gave the lead back to the Niners at 14-10 with 5:18 remaining in the 3rd gtr. San Francisco's 3-play, 54-yd. TD drive was set up by a short pass to RB Frank Gore, who turned it into a 24-yd. gain. On the next play, Davis went in motion from right to left and caught a lofted pass to the end zone by Smith. The Giants took the lead back after the ball inadvertently glanced off WR Kyle Williams on a punt, giving the ball back to the Giants on the 49ers 29 yard line. Manning connected on a 17yard pass to WR Mario Manningham to give the Giants a 17-14 lead with 8:41 remaining. Williams' 40-yd. return on the ensuing kickoff enabled the 49ers to start their next possession at their own 45. On consecutive plays, Smith scrambled for 17 yds. and RB Kendall Hunter ran for 18 more, resulting in a K David Akers game-tying FG with 5:39 to go, 17-17. After both teams went 3-and-out on their first overtime possession, a Giants takeaway on a Williams fumble, forced by LB Jacquian Williams on a punt return, gave the Giants possession at their own 36 with 9:32 remaining. After converting one first down. K Lawrence Tynes sent the season-ending 31-yd. FG through the uprights.

	1st	2nd	3rd	4th	OT	Final
Giants	0	10	0	7	3	20
49ers	7	0	7	3	0	17

November 11, 2012

St. Louis 24, San Francisco 24

The 24–24 stalemate marked the 14th tie for the 49ers since joining the NFL in 1950 and first since 1986 [10-10 at Atl. (10/19)]. It also marked the 49ers first tie at Candlestick Park since 1972 [20-20 vs. NO (10/22)]. St. Louis got off to a fast start, scoring on a 36-yd. TD pass from QB Sam Bradford to WR Brian Quick. The Rams next possession went 7-plays, for 93-yds., ending with a 7-vd. TD run by RB Steven Jackson to make the score 14-0 at the end of the 1st qtr. The 49ers answered on their next possession, driving 78-yds. on 12-plays, capped off by QB Alex Smith's 14-yd. TD pass to WR Michael Crabtree. Crabtree's TD recept. came on 3rd-and-7, marking his 3rd TD on 3rd down this season, ranking t-3rd in the NFL. Crabtree has tallied a TD in each of his last 5 games against St. Louis. Following the TD drive, Smith left the game due to injury. The San Francisco defense stiffened following the offense's TD, forcing two consecutive threeand-outs and what would have been a third if not for P Johnny Hekker's 1st down completion on a Rams fake punt. Three plays after the fake punt, LB Aldon Smith ended the Rams drive and the 1st half with his first of 2.0 sacks in the game. Smith has recorded 9.5 sacks for the season and 23.5 for his career. Smith's 9.5 sacks ranks 3rd in the NFL and 1st in the NFC. The first possession for each team to start the 3rd qtr. resulted in no change on the scoreboard. With 8:43 remaining in the 3rd gtr., St. Louis began a 16-play drive that milked 8:25 off the clock and resulted in a 27-yd. FG by K Greg Zuerlein, stretching the lead to 17-7. On the



49ers next possession, Alex Smith's backup, QB Colin Kaepernick, led the Niners down the field, completing 5 of 5 pass attempts for 67-yds. Kaepernick finished the drive with a 7-yd. TD run, as he successfully dove inside the pylon with 8:48 remaining in the 4th qtr. On the ensuing kickoff, RB Isaiah Pead fumbled the ball at the St. Louis 28-yd. line. CB Tramaine Brock (1st career FF) forced the fumble, it was recovered by S Darcel McBath (1st career FR) and returned 8-yds. to the Rams 20-yd. line. The 49ers first play following the fumble resulted in a 20-yd. TD run by RB Frank Gore. Gore rushed for 97-yds. on 21 carries. The 20-yd. TD run marked his 5th TD of the season and 48th of his career. He finished the game trailing just RB Joe Perry (50) and RB Roger Craig (50) for the most rushing TDs in franchise history. The TD made the score 21-17 in San Francisco's favor with 8:29 left in the 4th qtr. The Rams answered the 49ers score with a score of their own, going 14-plays, for 81-yds. capped off by a 2-yd TD pass from Bradford to WR Austin Pettis. The long St. Louis drive left only 1:13 on the clock, as the 49ers trailed 24-21. Kaepernick engineered an 8-play, 63yd. drive under pressure, accounting for 54 yds. to set K David Akers up for a 33-yd. game-tying FG to force overtime. In the extra period, St. Louis won the toss and elected to receive. On the Rams first play, Amendola recorded an 80-yd. recept. down to the 49ers 2-yd. line, but an illegal formation penalty against the Rams erased the long catch and brought the ball back to the St. Louis 13-yd. line. A few plays later, San Francisco forced a Rams punt, setting up good field position for the 49ers offense. The 49ers drove down to the St. Louis 23-yd. line, to set Akers up for a 41-yd. FG attempt that was wide left. The Rams took the ball, drove to the San Francisco 40-yd. line and Zuerlein also missed the potential game-winning FG as neither team was able to score before the clock ran out, resulting in a tie.

	1st	2nd	3rd	4th	OT	Final
Rams	14	0	3	7	0	24
49ers	0	7	0	17	0	24

December 2, 2012 St. Louis 16, San Francisco 13

The 49ers and Rams had to play deep into overtime for the second time this season, as St. Louis outlasted San Francisco in a tough divisional matchup. Both defenses played well, resulting in only one scoring play during the 1st half. After forcing a Rams 3-and-out, the 49ers took over on their own 40-yd. line. On the first play of the drive, RB Frank Gore gained 23-yds. on the ground, putting the ball at the St. Louis 37-yd. line. The offensive line continued to open up holes for Gore, as he ran for 18 more vds. on 3 carries and capped off the drive with a 1-yd. TD run, making the score 7-0 with 3:01 remaining in the 1st qtr. After the San Francisco TD, the Rams offense was held to its second consecutive 3-and-out. With 2:31 remaining in the 2nd gtr., the 49ers defense recorded its third 3-and-out in four defensive series, with LB Aldon Smith forcing a long 3rd down after registering his 17.5 sack of the season. His 17.5 sacks ties the 49ers single-season franchise record (Fred Dean - 1983). Smith now has 31.5 career sacks, surpassing Hall of Fame DE Reggie White (31.0) for the most sacks by a player in their first two years in NFL history. On the 49ers second possession of the 3rd qtr., Kaepernick was flagged for intentional grounding in the end zone, which resulted in a safety making the score 7-2 with 4:36 left in the 3rd gtr. San Francisco answered with its next offensive possession, marching 94-yds. on 13 plays to setup K David Akers for a 23-yd. FG. WR Michael Crabtree caught 4 passes for 69 during the drive. For the game, Crabtree tallied 7 recepts. for 101 yds., marking his 2nd 100-yd. game of the season and 5th of his career. The Rams were unable to get on the scoreboard with their next offensive possession. but they did after recovering a fumble by Kaepernick on 3rd-and-3 and CB Janoris Jenkins returned the loose ball 2 yds. for a TD. QB Sam Bradford completed the 2-point conversion attempt to TE Lance Kendricks to knot the score at 10 apiece with 3:04 remaining in the 4th qtr. Kaepernick showed poise on the next possession, following the fumble, as he rushed for 50 yds. down to the St. Louis 14-yd. line. Kaepernick rushed for 84 yds. on 9 carries. His 84 yds. on the ground are the most by a 49ers quarterback since Steve Young rushed for 102-yds. vs. NO (12/23/90). Akers was able to put the 49ers up by 3 with a 33-yd. FG with 1:38 remaining. The Rams managed to drive 45 yds. on 7 plays to set Zuerlein up for a 53-yd. FG that sailed through the uprights as the clock expired to send the game into overtime. In overtime, it took 14:30 of 15 minutes to decide the outcome of the game, as Zuerlein made a 54-yd. FG to end the game with a final score of 16-13.

	1st	2nd	3rd	4th	OT	Final
49ers	7	0	0	6	0	13
Rams	0	0	2	11	3	16

November 9, 2014 San Francisco 27, New Orleans 24

A late-game sack and forced fumble by LB Ahmad Brooks setup a game-winning FG in overtime by K Phil Dawson, as the 49ers defeated the Saints, 27-24, at the Mercedes-Benz Superdome. On the opening drive of the game, QB Drew Brees' pass intended for WR Marques Colston was picked off by S Antoine Bethea and returned to the Saints' 19-yd. line. Three plays later, RB Frank Gore scored from four yards out to give the 49ers an early 7-0 lead. On the drive, Gore moved past RBs Eddie George and Tiki Barber for the 24th most rushing yds. in NFL history. A three-and-out by the Saints gave San Francisco the ball at its own 21yd. line. The 49ers offense pieced together a 13-play, 79-yd. drive that was capped off by a 9-yd. TD run by RB Carlos Hyde. With the 49ers leading 14-0, the Saints responded with a scoring drive of their own, as K Shayne Graham connected on a 40-yd. FG to make the score 14-3. Early in the 2nd gtr., Brees found WR Brandin Cooks for a 31-yd. TD pass to bring the score to 14-10. San Francisco's offense countered with a 15-yd. TD pass from QB Colin Kaepernick to WR Anquan Boldin to extend his streak of at least one TD pass to 16 consecutive games, the 2nd longest streak by a QB in franchise history. Boldin recorded 6 recepts. for 95 rec. yds. and 1 TD, and now has 635 recept. yds. this season, becoming one of 12 players in NFL history to register 12 seasons with 600-or-more rec. yds. Both teams exchanged punts before the Saints drove down to the 49ers 22-yd. line, where CB Chris Culliver picked of Brees' pass in the end zone to close the first half. On New Orleans' second drive of the 3rd qtr., Brees led the Saints offense on a 10-play, 64-yd. drive and found TE Jimmy Graham for an 11-yd. TD. With the 49ers leading 21-17 late in the game, Brees connected with Graham for the duo's 2nd TD of the game to give the Saints a 24-21 lead with 1:55 remaining. Unable to gain ground on its first three plays, San Francisco's

offense faced a critical 4th-and-10 on its own 22-yd. line. Kaepernick scrambled to his right and found WR Michael Crabtree on a 51-yd. reception. Three plays later, K Phil Dawson kicked the game-tying FG from 45 yds. out to send the game into overtime. After both teams failed to score points on their first drives, the Saints regained possession with 7:43 left in OT. On 2nd-and-15, Brooks sacked and stripped Brees and the fumble was recovered by LB Chris Borland. On the ensuing play, Dawson kicked a game-winning, 35-yd. FG to give the 49ers the victory on the road.

	1st	2nd	3rd	4th	OT	Final
49ers	14	7	0	3	3	27
Saints	3	7	7	7	0	24

December 20, 2014 San Diego 38, San Francisco 35

San Francisco fell to San Diego, 38-35, in overtime in a game that saw the 49ers rush for a franchise-record 355 yds. On the opening drive of the game, RB Frank Gore ripped off a 52-yd. TD to give the 49ers an early 7-0 lead. Two possessions later, CB Perrish Cox intercepted QB Philip Rivers' pass intended for WR Seyi Ajirotutu, which marked his team-leading fifth INT of the season. Soon after, QB Colin Kaepernick drove the offense 67 yds. on 10 plays before finding WR Bruce Ellington on an 8-yd. TD pass. On San Diego's very next drive, S Antoine Bethea intercepted Rivers' pass and returned it 49 yds. for a TD to extend San Francisco's lead to 21-0. It marked the longest INT return and the first TD of Bethea's career. The Chargers responded on their next drive, as Rivers led an 8-play, 73-yd. drive that was capped off by a 15-yd. TD pass to WR Eddie Royal. Up 21-7, the 49ers held the ball for the final possession of the first half. San Francisco converted a 3-and-1 from San Diego's 1-yd. line on a reverse to Ellington, who scored on a 1-yd. TD run. With the score, Ellington became the first 49er to record both a rushing TD and receiving TD in the same game since Gore vs. NO (9/20/10), and the first 49ers rookie to accomplish the feat since RB Amp Lee at Min. (12/13/92). On San Diego's third drive of the 3rd qtr., Rivers found TE Antonio Gates on a 1-yd. TD pass. Following a nullified 70-yd. TD pass to TE Vernon Davis on San Francisco's next drive, Kaepernick was sacked and stripped and the fumble was recovered by Corey Liuget in the end zone to cut the 49ers' lead to 28-21. Following the turnover, Kaepernick ran 90-yds. for a touchdown to give San Francisco a 35-21 lead. His run marked the secondlongest TD run by a QB in NFL history. In the 4th qtr., Rivers connected with Gates for a 21-yd. TD pass to cut the lead to 35-28. One drive later, Rivers orchestrated a late, 14-play, 80-yd. drive that was capped off by an 11-vd. TD pass to WR Malcolm Floyd to tie the game with 0:32 remaining in the game. The 49ers held the final possession of the game, but K Phil Dawson was unable to connect on a 60-yd. field goal to win the game. In overtime, the Chargers capitalized on a 49ers turnover and K Nick Novak kicked a game-winning 40yd. FG to lead San Diego past San Francisco, 38-35.

	1st	2nd	3rd	4th	OT	Final
Chargers	0	7	14	14	3	38
49ers	7	21	7	0	0	35



December 6, 2015 San Francisco 26, Chicago 20

In Week 13, San Francisco traveled to the Windy City where they defeated the Chicago Bears at Soldier Field in overtime, 26-20, QB Blaine Gabbert completed 18-of-32 atts. for 196 yds. and 1 TD, while adding a career-high 75 (12.5 avg.) rushing yds. and his first career rushing TD. WR Anguan Boldin recorded 5 recepts. for 37 yds. on the day, becoming the 18th player in NFL history to record 13,000-or-more rec. yds. in their career. The Bears jumped out to an early 6-0 lead in the first quarter, as K Robbie Gould connected on 40-yd. and 51-yd. FGs on Chicago's first two possessions. On the third Bears possession, 49ers DB Jimmie Ward stepped in front of a QB Jay Cutler pass and returned it 29-yds. for his first career INT and first career TD. It marked the first INT for a TD by the 49ers defense since 12/20/14 vs. SD (S Antoine Bethea - 49-yd. INT return). However, a blocked point after attempt kept the score at 6-6. Chicago would take a 13-6 lead on their next possession, as RB Matt Forte found the end zone on a 5-yd rush early in the second quarter. The 49ers were quick to respond, as Gabbert engineered a 16play, 81-yd. drive that took over eight minutes off the clock, and ended with a 1-yd. TD run from RB Shaun Draughn, his first TD as a member of the 49ers. It marked Draughn's 3rd career rushing TD and first since 11/1/12 at SD as a member of the Kansas City Chiefs. The game remained tied at 13 until midway through the fourth guarter, when Bears RB Ka'Deem Carey gave the home team the 20-13 advantage with a 4-yd. TD run. On the ensuing possession, Gabbert took over at his own 36-yd. line with 3:27 remaining in the game. On the 6-play drive, Gabbert rushed for 60 yds., including a career-long 44-yd. TD, the first of his career, to tie the game at 20-20. On the following kickoff, Chicago WR Deonte Thompson recorded a 74-vd. return. setting the Bears up with prime field position for the win. However, after running the game clock down to two seconds, Gould missed the 36-yd. FG wide left to send the game to overtime. After winning the coin toss and choosing to receive, the 49ers were forced to punt only to force the Bears to punt three plays later. On the first play of the second possession of overtime, Gabbert connected with WR Torrey Smith on a 71-yd. TD pass, his 3rd TD recept. of 70-or-more yds. this season, to give San Francisco the 26–20 road victory. According to Elias, Smith became the first 49ers player to register 3 rec. TDs of 70-or-more yds. in the same season since WR John Taylor accomplished the feat in 1989.

	1st	2nd	3rd	4th	OT.	Final
49ers	6	7	0	7	6	26
Bears	6	7	0	7	0	20

January 3, 2016 San Francisco 19, St. Louis 16

The San Francisco 49ers finished the 2015 season with a 19-16, overtime win over the St. Louis Rams at Levi's® Stadium. San Francisco registered their second overtime win of the season [26-20 at Chi. (12/6/15)], marking the first time the team has won two overtime games in the same season since 2004 [31-28 vs. Arz. (10/10/04); 31-28 at Arz. (12/12/04)]. The win marked the ninth-consecutive regular season home finale win by the 49ers, the longest winning streak in home finales in the NFL. The San Francisco offense amassed 458 net yds. of total offense (108 rushing, 350 passing), the most by the 49ers since 9/8/13 vs. GB (494 net yds. -90 rushing, 404 passing). QB Blaine Gabbert completed 28 of 44 atts., for a career-high 354 yds. and 1 TD. RB DuJuan Harris rushed for a team-high 67 yds. on 16 carries and also set career highs in recepts. (8) and rec. yds. (86). He became the first player to lead the team in both rushing and receiving yds. in the same game since RB Frank Gore vs. Sea. [16-131 rushing & 5-51 receiving (10/18/12)]. After the teams traded punts to open the game, Rams K Greg Zuerlein gave the road team a 3-0 lead midway through the first quarter with a 33-yd. FG. On the first play of the second quarter, Gabbert finished off a 7-play, 70-yd. drive with a 33yd. TD pass to WR Anguan Boldin, his 4th TD recept. of the season and 74th of his career. Boldin finished the game with 5 recepts. for 71 yds. and 1 TD. On the ensuing possession, the San Francisco defense held strong, forcing a Rams punt. However, St. Louis attempted a fake, but WR Bruce Ellington, deep for the punt return, ranged to his left and broke up the pass from Rams P Johnny Hekker in the end zone. Three plays later, Harris broke off a career-long 47-yd. run, setting up a 26yd. FG by K Phil Dawson. St. Louis would respond on their next possession, as Zuerlein connected on a 32yd. FG to make the score 10-6. After a 49ers turnover, Rams RB Tre Mason gave St. Louis a 13-10 lead with a 4-yd. TD run. Closing out the first half, Zuerlein converted from 44-yd. to give the Rams a 16-10 halftime advantage. Opening up the third guarter, Gabbert connected on a 44-yd. pass to Ellington to set up Dawson's second FG of the day, this time a 28-yd. conversion. On the following possession. Zuerlein would miss a 52-vd. FG to keep the score at 16–13. With less than five min– utes remaining, Dawson finished off a 12-play, 60-yd. drive with a 38-yd. FG to tie the game at 16 heading into overtime. Receiving the ball first, the 49ers were forced to punt on their opening possession. Taking over with the game on the line, St. Louis drove into 49ers territory to attempt a game-winning FG, but Zuerlein's 48-yd. FG att was blocked by CB Dontae Johnson. Looking to finish the season on a high note, Gabbert connected with WR Quinton Patton for 33-yds. to set up the game-winning 23-yd. FG by Dawson to give San Francisco the 19-16 overtime win. Dawson connected on all 4 FGAs on the day, giving him 386 career made FGs, ranking t-9th in NFL history. In tying his seasonhigh of 13 points scored. Dawson became the 16th player in NFL history to reach 1,600 career pts. [1,611].

	1st	2nd	3rd	4th	OT	Final
Rams	3	13	0	0	0	16
49ers	0	10	3	3	3	19

December 11, 2016 New York Jets 23, San Francisco 17

On a cloudy afternoon in Santa Clara, the 49ers fell to the New York Jets in overtime, 23-16. The 49ers offense rushed for a season-high 248 vds. on 27 atts. (9.2 avg.), with the 9.2 yds./carry avg. ranking as the 2nd-highest single-game avg. by the team in franchise history [24 atts. for 263 yds. (11.0 avg.) vs. Dallas Texans (10/26/52)]. RB Carlos Hyde registered a career-high 193 yds. on 17 atts. (11.4 avg.), his 2nd 100-yd. rushing game of the season and 3rd of his career. Hyde's 193 rushing yds. are the 6th-most in a single game in franchise history and his 11.4 yds./carry avg. are the 5th-highest in a single game in franchise history (min. 10 atts.). On the day, the 49ers defense recorded a season-high 6.0 sacks, the most since 11/25/13 at Was. (6.0 sacks) with DL DeForest Buckner sacking Jets QB Bryce Petty twice, marking his second career multi-sack game [2.0 sacks at Buf. (10/16/16)]. On the opening possession of the game, DB Jimmie Ward intercepted Petty and returned it 8-yds. deep in Jets territory, marking his 1st INT of the year and 2nd of his career. Capitalizing on the Ward takeaway, Hyde hauled in a 7-yd. TD pass from QB Colin Kaepernick on the 49ers first offensive play from scrimmage, his the 2nd receiving TD of the season and of his career. After forcing a Jets punt, RB Shaun Draughn finished off the 4-play, 81-yd. drive that was set up by a career-long 47-yd. run by Hyde with a 4-yd. TD run, his 2nd rushing TD of the year and 5th of his career to put the 49ers up 14-0. In the 1st Qtr., the 49ers offense amassed 193 total net yds. (98 rushing; 95 passing), the 4th-most by any team in the 1st Qtr. this season. In the opening frame, Kaepernick completed 7 of 7 atts. for 95 yds. and 1 TD with a perfect passer rating of 158.3, marking the 8th time in his career he has had a perfect passer rating in any quarter. In the second quarter, the teams traded field goals as San Francisco entered halftime with the 17-3 lead. In the 3rd Qtr., the Jets closed the gap to 17-6 with a 30-yd. FG from K Nick Folk. Midway through the 4th Qtr., Jets RB Bilal Powell found the end zone from 5-yds. out and QB Bryce Petty added the two-point conversion to make the score 17-14. With :43 seconds remaining, Folk converted a 50-yd. FG to send the game to overtime. After the 49ers couldn't convert on fourth down at the Jets 37-yd. line, Powell rushedleftfora19-yd.TDtogiveNewYorka23-17victory.

	1st	2nd	3rd	4th	OT.	Final
Jets	0	3	3	11	6	23
49ers	14	3	0	0	0	17



October 1, 2017 Arizona 18, San Francisco 15

In a back and forth NFC West battle, San Francisco fell to Arizona 18-15 in overtime at University of Phoenix Stadium, 49ers K Robbie Gould was perfect on the day. connecting on all 5 of his FGAs (49, 39, 47, 48, 23) and has now made each of his first 11 FGs on the season. Gould is the first 49ers kicker to make each of his first 11 FGs of a season since K Jose Cortez made 11 consecutive to begin the 2001 season. The Cardinals drove down the field on their first possession, but San Francisco made a big stop as LB Ray-Ray Armstrong intercepted Cardinals QB Carson Palmer in the end zone. The INT is the 2nd of Armstrong's career and his 1st since (9/12/16) vs LAR. Later in the 1st quarter Gould made a 49-yd. FG to give the 49ers an early 3-0 lead. Arizona K Phil Dawson made a 29-yd. FG to even the score at 3 apiece early in the 2nd quarter. Both kickers would continue to exchange FGs as Gould made a 39-vd. FG. and Dawson answered with a 43-vd. FG to even the score, 6-6, at halftime. San Franciso received the opening kick to start the 2nd half but had to settle for a 47-yd. FG by Gould to give the Niners a lead 9-6. On the Cardinals' next drive, DL DeForest Buckner sacked Cardinals QB Carson Palmer for a 7-yd. loss on 3rd down to force a a 50-yd. FG by Dawson, tying the game at 9-9. Buckner has now recorded a sack in back-to-back games when facing the Arizona Cardinals [1-9 sack (11/13/16)]. Gould then nailed in a 48-vd. FG to put San Francisco ahead 12-9 at the end of the 3rd quarter. Dawson would then make a 32yd. FG early in the 4th quarter to tie the game once more, 12-12. As the 49ers defense ramped up late in the game LB Ray-Ray Armstrong sacked Cardinals QB Carson Palmer for a 5-yd. loss and is the first 49ers player to record 1.0 sack and 1 INT in the same game since DB Jimmie Ward vs. NYJ (12/11/16). Two plays later DL Elvis Dumervil sacked Palmer for a 11-yd. loss, the 100th sack of his career. Dumervil is now the 32nd player to reach 100 career sacks since 1982 and currently has the third-most sacks among active players. Neither team would score again in the 4th quarter as the game would go to into overtime. San Francisco received the ball first and orchestrated a 17-play, 73vard drive resulting in a Robbie Gould 23-vd. FG to put the 49ers ahead 15-12. After some late-game heroics, Larry Fitzgerald caught a 19-yd. TD from Palmer with 38 seconds remaining to give Arizona the win, 18-15.

	1st	2nd	3rd	4th	OT	Final
49ers	3	3	6	0	3	15
Cardinals	0	6	3	3	6	18

October 8, 2017 Indianapolis 26. San Francisco 23

San Francisco fell on the road to the Indianapolis Colts in a closely contested overtime battle, 26-23, the 49ers' second consecutive overtime loss. To begin the game, Colts K Adam Vinatieri made a 52-yd. FG to put the Colts ahead 3-0. On the 49ers' next drive, K Robbie Gould made a 28-yd. FG to even the score at 3-3. With a minute to go in the first half Vinatieri connected on a 23-yd. FG to put Indianapolis ahead 6-3, but the Colts didn't hold a lead for long as the 49ers offense moved quickly down the field where Gould made a 43-yd. FG to even the score 6-6 going into the half. The Colts would score twice in the 3rd quarter as Vinatieri made a 38-yd. FG and RB Marlon Mack scored on a 22-yd. TD run to put Indianapolis ahead 16-6 going into the 4th. Gould would then make a 40-yd. FG, trimming the Colts lead to 16-9. On the Colts' ensuing possession, QB Jacoby Brissett ran for a 3-yd. TD to increase their lead to 23-9. The 49ers offense answered quickly as QB Brian Hoyer connected with WR Marquise Goodwin for 51–yds. Three plays later, Hoyer shoveled the ball to FB Kyle Juszczyk for a 6–yd. TD pass, his first of the season and the 6th TD recept. of his career. After forcing the Colts to punt, Hoyer led a 14–play, 89–yd. drive resulting in a 5–yd. TD pass to TE George Kittle on 4th down, tying the game 23–23 with :20 to force overtime. Indianapolis won the overtime coin toss and received the ball first, driving all the way to the SF 8 yd. line where LB Ray–Ray Armstrong intercepted Brissett and returned the INT 29–yds. San Francisco was unable to capitalize on the turnover and punted the ball back to Indianapolis. The Colts got into field goal range a few plays later and K Adam Vinatieri nailed a 51–yd. FG to give the home team a 26–23 victory.

	1st	2nd	3rd	4th	OT.	Final
49ers	3	3	0	17	0	23
Colts	3	3	10	7	3	26

December 16, 2018 San Francisco 26, Seattle 23

On a rainy day at Levi's Stadium, the 49ers defeated the Seattle Seahawks for the first time since 2013 in a hard-fought, overtime battle, 26-23. The game was a back and forth affair all afternoon and started with Seattle scoring the game's first points after QB Russell Wilson found WR Doug Baldwin for a 5-yd. TD pass, but K Sebastian Janikowski missed the extra point attempt thereafter. On the following play, the 49ers seized a 7-6 lead after rookie WR Richie James Jr. took the kickoff return 97 vards for a touchdown. James Jr.'s return marked the first time a member of the 49ers has registered a kickoff return for a TD since WR Ted Ginn Jr. took it 102 yards for a touchdown in 2011 [vs. Sea. (9/11/11)]. James Jr. also became first 49ers rookie to register a kickoff return for a TD since 1981 [RB Amos Lawrence - 92-yd. KR TD at LAR (11/22/81)]. The 49ers opened the scoring in the 2nd quarter with a 10-play, 98-yard touchdown drive that was completed with a 41-yd. TD pass from QB Nick Mullens to TE Garrett Celek. The scoring drive was the team's longest since 2002 when the 49ers capped off a 12-play, 99-yd. drive with a 6-yd. TD rush by RB Kevan Barlow at Sea. (10/14/02). With the score, the 49ers were able to extend their lead to 14-6. On the next possession, Wilson found Baldwin for another touchdown to bring the score to 14-13. Next, Mullens took the ball back and led the offense down the field to set up a 28-yd. FG from K Robbie Gould to extend the team's lead to 17-13 going into the half. After the teams traded punts to open the second half, Mullens again moved the 49ers offense within scoring range to set up a 33-yd. FG from Gould, pushing the San Francisco lead to 20-13. Seahawks RB Chris Carson kicked off a dramatic fourth quarter with a 1-yd. TD rush on 4th down to tie the game at 20 apiece. On the next possession, the 49ers offense provided room for a game-long, 45-yd. FG from Gould to take a 23-20 lead. Seattle then tied the game on the subsequent drive with a 48-yd. FG from Janikowski. In a tie game, late in the 4th quarter and 0T, the 49ers defense forced the Seahawks offense to punt on each of their final three possessions of the game. Seattle won the overtime coin toss and elected to receive, but the 49ers defense held their ground and forced a threeand-out, turning the ball back over to the offense at the 38-yd. line. The 49ers offense ran the ball effectively in their overtime drive and again moved the ball within range for Gould, who knocked in a 36-vd, FG, his fourth of the day, to clinch the victory over their division foe, 26-23. With 14 points on the day, Gould became the 23rd kicker in NFL history to register at least 1,500 points in their career. He has also registered 111 points this season, marking the first time he has scored 100-or-more points in consecutive seasons since he did so in six straight years with Chicago from 2006-11.

	1st	2nd	3rd	4th	OT.	Final
Seahawks	6	7	0	10	0	23
49ers	7	10	3	3	3	26

November 11, 2019 Seattle 27, San Francisco 24

The 49ers fell to the Seattle Seahawks 24-27 (OT) on ESPN's Monday Night Football. On the opening drive of the game, San Francisco got on the board as K Chase McLaughlin knocked in a 43-vd. FG to open the scoring, as the 49ers went up 3-0. On the following drive, DL D.J. Jones sacked Seahawks QB Russell Wilson on third down, forcing the Seahawks to punt, QB Jimmy Garoppolo led the 49ers down the field on their next possession, as the offense put together a 7-play, 83yd. drive, punctuated by a 10-yd. TD recept. by WR Kendrick Bourne to give the 49ers a 10-0 lead. The 49ers defense forced a second consecutive three-andout to regain possession. After the 49ers were forced to punt, 49ers LB Fred Warner registered his first career sack, as he brought down Wilson. The Seahawks got on the board in the 2nd Qtr. as DE Jadeveon Clowney recovered a Garoppolo fumble and returned it for a 10yd. TD to close the gap to 10-7. On the Seahawks ensuing possession, S Jaquiski Tartt forced and recovered a Seahawks WR D.K. Metcalf fumble at the 49ers 2-yd. line to prevent a scoring opportunity late in the 1st half. On the first drive of the 2nd half, CB K'Waun Williams forced a RB Rashaad Penny fumble, which was recovered by DL DeForest Buckner. Later in the 3rd Qtr., the Seahawks took the lead with a 3-yd. TD recept. by TE Jacob Hollister to make the score 14-10. On their next possession, Seattle added to the lead, as RB Chris Carson scored on a 1-yd. TD run, extending the lead to 21-10. In the 4th Qtr., DL Arik Armstead and Williams shared a sack, as they brought down Wilson. On the same play, Armstead forced Wilson to fumble, which was recovered by Seahawks G/T Germain Ifedi. Warner then stripped the ball from Ifedi, which was recovered by Buckner and returned 12 yds. for a TD. It marked Buckner's first career TD. Garoppolo connected with Bourne on the two-point conversion to close the gap to 21–18. After forcing another three—and—out, the 49ers continued the comeback as McLaughlin connected on a 39-yd. FG to tie the score at 21-21. Late in the 4th Qtr., the Seahawks took a 24-21 on a 46-yd. FG by K Jason Myers. With 1:45 left on the clock, the 49ers marched down the field, as McLaughlin connected on a 47-yd. FG to tie the score, 24-24, at the end regulation. The Seahawks began overtime with possession of the ball, as Wilson was sacked by Armstead for a 6-yd. loss. LB Dre Greenlaw intercepted a pass intended for Hollister, and returned it for 47-yds., his first career INT. Following possessions by both teams, Myers connected on a game-winning 42-yd. FG as time expired. 1ct 2nd 3rd

	ıst	Zna	3ra	4tn	UI	Finai
Seahawks	0	7	14	3	3	27
49ers	10	0	0	14	0	24



PRESEASON RESULTS (SINCE 1946)

				11100110				
	1946 (2–0)			1955 (5–1)			1962 (4–1)	
17	L.A. Dons (San Diego/10,000)-A-24	7	7	Washington (Kezar/27,237)-A-7	6	30	Minnesota (Seattle/22,500)-A-11	24
34	Chicago Rockets (Kezar/34,000)-S-1	14	60	Pittsburgh (Sacramento/23,496)-A-13	14	42	New York (Kezar/38,392)—A-19	10
			17	New York (Seattle/49,000)—A-20	28	27	Cleveland (Portland/27,161)-A-25	34
	1947 (0–1)		17	Cleveland (Kezar/41,604)–A–28	14	26	Dallas (Sacramento/20,000)-S-1	7
7	L.A. Dons (Kezar/19,000)–A–24	14	43 31	Chicago Cards (Kezar/33,579)–S–4 L.A. Rams (Los Angeles/65,633)–S–9	7 10	19	L.A. Rams (Los Angeles/39,569)–S–8	3
	1948 (2–0)						1963 (0–5)	
42	L.A. Dons (Pasadena/58,207)-A-18	24		1956 (3–3)		28	Minnesota (Portland/20,837)-A-10	43
42	Baltimore (Kezar/35,139)–A–22	14	28	Cleveland (Kezar/38,741)-A-19	17	22	St. Louis (Salt Lake City/19,038)-A-16	24
			20	Washington (Kezar/27,812)-A-26	0	7	Cleveland (Kezar/28,335)-A-25	24
	1949 (2–0–1)		14	Chicago Cards (Kezar/28,758)-S-2	13	24	Dallas (Bakersfield/9,927)-A-30	37
28	L.A. Dons (Los Angeles/81,272)-A-10	7	14	New York (Portland/28,448)—S—8	21	0	L.A. Rams (Los Angeles/34,405)-S-7	17
21	Buffalo (Kezar/28,084)-A-14	0	24	L.A. Rams (Los Angeles/57,688)—S—14	33		1004 (1 4)	
21	Cleveland (Cleveland/31,157)-A-19	21	14	Philadelphia (Sacramento/20,989)–S–23	21		1964 (1–4)	
				1957 (5–1)		26	Cleveland (Kezar/34,405)—A—9	7
	1950 (1–4)		24	New York (Kezar/33,673)—A–18	15	23 21	Dallas (Portland/24,679)–A–15 Minnesota (Salt Lake City/20,207)–A–22	34 24
12	Washington (Kezar/51,201)-A-20	31	24 27	Washington (Kezar/24,781)—A—25	21	14	Pittsburgh (Omaha/15,666)—A—29	16
10	Philadelphia (Kezar/17,000)–A–27	28	21	Cleveland (Kezar/32,840)—S—1	17	17	L.A. Rams (Los Angeles/39,569)–S–5	21
27	Baltimore (Baltimore/6,000)—A–30	14	27	Chicago Cards (Kezar/28,000)–S–7	21		E. I. Hamo (Ess / Ingelss es, ess)	
21	Chicago Cards (Chicago/29,207)—S—1	28	27	L.A. Rams (Los Angeles/75,172)—S—13	58		1965 (2–2–1)	
10	Pittsburgh (Pittsburgh/19,733)—S—10	13	17	Philadelphia (Kezar/21,817)–S–22	14	21	Cleveland (Kezar/22,000)-A-15	37
	1951 (4–1)					27	Dallas (Portland/24,837)—A—21	7
A.E.		1.4		1958 (3–3)		17	St. Louis (St. Louis/29,831)—A—27	17
45 7	Washington (Kezar/27,280)–A–19 Chicago Bears (Kezar/38,836)–A–26	14 24	10	New York (Kezar/25,657)-A-17	19	23	Pittsburgh (Providence/12,020)—S—4	9
<i>1</i> 24	Pittsburgh (Syracuse/18,000)—S—8	24 7	20	Washington (Portland/25,442)-A-23	19	14	L.A. Rams (Los Angeles/29,510)—S-11	34
20	Green Bay (Minneapolis/19,021)–S–12	0	55	Chicago Cards (Kezar/23,997)-A-31	31			
37	Chicago Cards (0maha/10,000)–S–23	17	21	Cleveland (Kezar/31,339)-S-7	16		1966 (0–5)	
	, ,		38	L.A. Rams (Los Angeles/62,546)-S-12	40	13	Dallas (Kezar/28,899)-A-7	24
	1952 (7–0)		28	Philadelphia (Kezar/33,398)–S–21	31	17	Cleveland (Kezar/27,867)-A-14	28
79	SF Broncos+ (Kezar/87,000)-A-10	0		1050 (0.4)		17	Pittsburgh (Portland/18,090)-A-20	34
35	Washington (Kezar/35,234)-A-17	0		1959 (2–4)		17	Atlanta (Columbia, S.C./21,780)—A–27	24
38	Chicago Cards (Kezar/34,109)-A-24	14	27	Washington (Kezar/21,201)—A—16	24	9	L.A. Rams (Los Angeles/39,879)–S–3	29
17	L.A. Rams (Los Angeles/67,799)-S-3	7	17	Green Bay (Kezar/18,916)—A—23	24		1007 (00)	
29	Pittsburgh (Pittsburgh/21,759)—S-7	14	17	Cleveland (Kezar/24,737)—A—30	14		1967 (2–3)	
35	Cleveland (Akron/30,199)-S13	31	24 14	Chicago Cards (Seattle/23,000)–S–5 L.A. Rams (Los Angeles/59,552)–S–12	27 48	42	Cleveland (Kezar/27,482)—A—13	14
76	San Jose Packers+ (SJ/6,839)-S-19	0	13	New York (Salt Lake City/18,496)—S—19	17	24 10	Dallas (Kezar/31,212)–A–20 New Orleans (Portland/23,348)–A–26	30
	1050 (0.0.4)		10	new term (earl Earle eng/ te, tee) e te		13	Oakland (Oakland/53,254)—S—3	24 10
	1953 (3–3–1)			1960 (3–3)		7	L.A. Rams (Los Angeles/53,822)—S—9	34
42	Fort Ord# (Sacramento/17,000)—A–15	7	16	Dallas (Seattle/22,000)-A-6	10	•	E.F. Hamo (E50 Fings100/00,022) 0 0	01
7	New York (Kezar/36,273)—A—23	20	31	Washington (Kezar/13,163)—A—14	7		1968 (1–5)	
7 10	Washington (Kezar/25,784)–A–30 L.A. Rams (Los Angeles/39,816)–S–3	0 35	45	Philadelphia (Kezar/17,667)—A–21	28	18	San Diego (San Diego/39,553)-A-3	30
31	Philadelphia (San Antonio/15,378)—S—7	28	24	Cleveland (Portland/25,898)-S-3	26	14	Dallas (Kezar/27,530)–A–11	16
14	Chicago Cards (Kezar/22,736)–S–13	14	17	L.A. Rams (Los Angeles/51,398)-S-9	28	17	Cleveland (Kezar/26,801)—A–18	31
21	New York (New York/22,551)—S—17	28	17	St. Louis (Kezar/13,021)–S–18	24	22	Denver (Denver/22,254)-A-23	6
	, ,					19	Oakland (Kezar/57,593)-S-1	26
	1954 (7–0)			1961 (3–2)		20	L.A. Rams (Los Angeles/48,143)-S-6	21
42	Fort Ord# (Kezar/19,779)-A-8	14	20	New York (Portland/24,084)—A-12	21			
43	New York (Kezar/29,296)-A-15	35	24	Cleveland (Kezar/38,759)—A—20	27		1969 (0–6)	
30	Washington (Sacramento/23,389)-A-21	7	14	Minnesota (Portland/27,044)—A—26	10	19	Cleveland (Seattle/32,219)-A-10	24
42	Chicago Cards (Kezar/24,559)-A-29	7	38	L.A. Rams (Los Angeles/42,558)—S—1	20	17	Dallas (Kezar/33,894)-A-17	20
38	Cleveland (Kezar/46,877)-S-5	21	24	Dallas (Sacramento/22,130)-S-9	7	15	Denver (Denver/33,161)—A—23	19
28	L.A. Rams (Los Angeles/84,572)-S-10	27				28	Oakland (Oakland/52,122)—A—31	42
37 # Serv	Pittsburgh (Tucson/16,000)–S–15 ice Team + Semi Pro Team	14				10	St. Louis (Kezar/32,506)—S—7	21
			I		ı	28	L.A. Rams (Anaheim/39,179)–S–13	31

8, 1971



	1970 (1–4)			1977 (1–5)			1986 (2–2)	
14	Cleveland (Tampa/41,851)-A-15	17	24	Seattle (Candlestick/38,024)–A–7	34	32	L.A. Raiders (Candlestick/61,834)–A–10	0
7	Miami (Miami/52,812)—A—22	17	13	San Diego (San Diego/26,620)—A–13	32	17	L.A. Rams (Anaheim/49,146)—A–18	31
23	Denver (Eugene/26,238)—A—29	7	23	L.A. Rams (Candlestick/44,898)–A–21	14	9	Denver (Denver/73,592)—A—23	14
17	Oakland (Kezar/55,521)-S-6	31	3	Houston (Houston/36,538)—A—29	17	21	Seattle (Candlestick/52,419)–A29	10
14	L.A. Rams (Los Angeles/55,430)-S-12	17	0	Oakland (Oakland/53,442)-S-3	33			
			0	Denver (Candlestick/36,441)-S-10	20		1987 (3–2)	
	1971 (3–2–1)					20	Kansas City (Canton/23,826)-A-8	7
38	Cleveland (Candlestick/40,000) X-A-8	24		1978 (1–3)		42	L.A. Raiders (Los Angeles/53,838)-A-15	16
17	Miami (Miami/57,008)-A-13	17	24	Dallas (Dallas/63,736)-A-5	41	3	Dallas (Candlestick/57,598)-A-22	13
28	San Diego (Candlestick/40,000)-A-22	17	6	Seattle (Candlestick/36,069)-A-12	20	17	San Diego (Candlestick/52,733)-A-27	3
33	Denver (Spokane/33,184)-A-28	17	14	Oakland (Candlestick/58,658)-A-20	31	10	Seattle (Seattle/59,653)-S-4	34
28	Oakland (Oakland/53,696)-S-4	34	24	Denver (Denver/73,559)—A-25	13			
20	L.A. Rams (Los Angeles/55,607)-S-9	23					1988 (3–2)	
	1000 (0.0)			1979 (1–3)		21	Miami (London, England/70,535)-J-31	27
	1972 (3–3)		13	San Diego (Candlestick/32,275)-A-4	10	24	L.A. Raiders (Candlestick/64,457)-A-6	10
10	New York Jets (Jacksonville/41,920)-A-5		10	Oakland (Oakland/53,503)-A-11	41	24	Denver (Denver/75,067)-A-13	34
20	Cleveland (Candlestick/49,767)-A-13	13	0	Denver (Candlestick/34,133)-A-18	21	34	San Diego (San Diego/39,044)-A-20	27
16	San Diego (San Diego/47,308)—A–19	17	20	Seattle (Seattle/59,941)-A-24	55	27	Seattle (Candlestick/53,357)-A-26	21
24	Denver (Candlestick/52,738)–A–27	27		1000 (0.4)			1222 (2. 2)	
34	Oakland (Candlestick/59,265)–S–3	21		1980 (3–1)			1989 (3–2)	
17	L.A. Rams (Los Angeles/60,807)-S-8	14	33	Oakland (Candlestick/55,585)-A-9	14	13		-16
	1072 (4.2)		17	San Diego (San Diego/48,836)-A-16	14	37	L.A. Raiders (Los Angeles/36,739)–A–12	7
00	1973 (4–3)	_	7	Seattle (Candlestick/41,841)—A–23	10	35	Denver (Candlestick/58,641)—A—19	17
20	New England (Canton/19,685)–J–28	7	31	Kansas City (Tucson/27,000)–A–30	21	17	San Diego (Candlestick/54,471)—A–23	14
27	Cleveland (Cleveland/65,707)—A–6	16		1001 (0. 0)		17	Seattle (Seattle/58,641)-S-1	28
14 19	New York Jets (Tampa/46,477)-A-11 San Diego (Candlestick/54,977)-A-19	34 7		1981 (2–2)			1000 (1 2)	
43	Denver (Candlestick/54,271)—A—19	7	27)–24	40	1990 (1–3)	00
17	Oakland (Oakland/53,612)—S—1	23	28	San Diego (Candlestick/41,667)—A–15	31	13	L.A. Raiders (Candlestick/59,677)—A–11	23
10	L.A. Rams (Los Angeles/57,687)—S—7	38	24 7	Seattle (Candlestick/37,563)–A–22	17	27 28	Denver (Denver/74,164)—A—20	24 29
10	Esta Hamo (Essertingoloss er ,eser) est	00	′	Oakland (Oakland/51,192)-A-29	21	10	San Diego (San Diego/49,289)–A–25 Seattle (Candlestick/54,269)–A–31	30
	1974 (0–6)			1982 (2–2)		10	Scattle (Gardiestick 54,209)—A—51	30
6	San Diego (San Diego/18,870)-A-3	20	14	L.A. Raiders (Candlestick/61,065)–A–14	17		1991 (5–0)	
20	Cleveland (Cleveland/24,008)—A–12	21	16	St. Louis (Candlestick/51,931)–A–21	13	24	L.A. Raiders (Los Angeles/45,365)–J–27	17
3	Denver (Candlestick/30,001)–A–18	10	9	San Diego (San Diego/48,697)–A–28	23	21	Chicago (Berlin, Germany/66,876)—A—3	7
7	Kansas City (Kansas City/46,548)-A-24	26	17	Seattle (Seattle/57,839)—S—3	13	24	Denver (Candlestick/54,170)–A–7	6
19	Oakland Raiders (Candlestick/52,538)-S-2	20	''	coatile (coatile, or, coo,		24	San Diego (Candlestick/53,453)–A–19	13
7	L.A. Rams (Candlestick/49,603)-S-8	17		1983 (1–3)		28	Seattle (Seattle/54,111)–A–23	16
			23)–26		, , ,	
	1975 (3–3)		17	New England (Candlestick/50,043)–A–14	·		1992 (5–0)	
17	Cleveland (Candlestick/45,560)-A-10	13	7	San Diego (San Diego/43,939)–A–20	24	13	Denver (Candlestick/50,435)-A-3	7
6	L.A. Rams (Los Angeles/58,230)-A-16	10	6	Seattle (Candlestick/47,074)–A–27	20	24	L.A. Raiders (Candlestick/49,068)–A–8	10
7	San Diego (San Diego/18,764)-A-21	20				17	Washington (London/61,722)-A-16	15
21	Oakland (Oakland/52,866)-A-30	40		1984 (2–2)		20	San Diego (San Diego/40,921)-A-21	14
44	Denver (Candlestick/45,686)-S-7	10	13	L.A. Raiders (Candlestick/61,361)-A-4	10	24	Seattle (Candlestick/52,822)-A-28	17
24	Green Bay (Green Bay/56,267)-S-13	3	20	Denver (Denver/70,211)—A—11	21			
			15	San Diego (San Diego/58,356)-A-18	35		1993 (4–1)	
	1976 (4–2)		17	Seattle (Candlestick/49,219)-A-24	7	21	Pittsburgh (Barcelona/45,330)-A-1	14
27	Seattle (Seattle/60,825)-A-1	20		·		27	L.A. Raiders (Stanford/68,011)-A-8	0
17	Denver (Candlestick/40,052)–A–8	7		1985 (3–1)		16	Denver (Denver/71,921)-A-16	13
21	Kansas City (Candlestick/39,745)–A–15	13	28	L.A. Raiders (Los Angeles/54,990)-A-10	21	0	Seattle (Seattle/51,086)-A-21	30
17	San Diego (Honolulu/36,364)—A—21	16	13	Denver (Candlestick/55,425)-A-19	20	30	San Diego (Candlestick/53,649)-A-28	14
9	Oakland (Candlestick/52,704)—A—29	14	25	San Diego (Candlestick/50,569)-A-24	10			
3	L.A. Rams (Los Angeles/55,256)—S—4	10	23	Seattle (Seattle/60,403)-A-30	21			
X First 8. 1971	49ers pro football game in Candlestick Park: Au	igust						



				IHL BAY				
	1994 (3–1)			2003 (3–1)			2013 (3–1)	
7	Arizona (Arizona/68,288)–A–5	17 2	24	at Kansas City (Kansas City/73,830)-A-9	6	6	Denver (Candlestick/69,732)-A-8	10
20	Denver (Candlestick/52,429)-A-12	3 1	4	Oakland (3Com/65,856)-A-14	10	15	at Kansas City (Kansas City/64,434)-A-16	13
30	San Diego (San Diego/45,674)-A-18	24 2	27	New Orleans (3Com/63,153)-A-23	12	34	Minnesota (Candlestick/69,732)-A-25	14
13	Seattle (Candlestick/54,004)-A-26	9	3	at San Diego (San Diego/49,676)-A-29	24	41	at San Diego (San Diego/55,386)–A–29	6
	1995 (3–2)			2004 (0–4)			2014 (2–2)	
7	Denver (Denver/71,182)-J-29	9 3	30	Oakland (Monster Park/63,854)-A-14	33	3	at Baltimore (Baltimore/70,529)-A-7	23
10	Denver (Tokyo, Japan/45,000)-A-6	24 1	13	at Chicago (Chicago/61,760)-A-21	20	0	Denver (Levi's Stadium/68,426) X-A-17	34
17	San Diego (San Diego/58,233)-A-13	6 1	0	at Minnesota (Minnesota/63,960)-A-27	23	21	San Diego (Levi's Stadium/68,011)-A-24	7
17	Carolina (3Com/51,185)-A-19		15	San Diego (Monster Park/60,034)–S–2	31	40	at Houston (Houston/71,408)–A–28	13
17	Seattle (3Com/53,280)-A-26	7		2005 (2–2)			2015 (2–2)	
	1996 (1–3)	2	21	Oakland (Monster Park/61,446)-A-13	13	10	at Houston (Houston/71,403)–A–15	23
17	Denver (3Com/48,577)-A-3		21	at Denver (Denver/70,794)–A–20	26	23	Dallas (Levi's Stadium/70,178)–A–23	6
16			16	Tennessee (Monster Park/56,856)–A–26	13	12	at Denver (Denver/76,149)–A–29	19
10	Jacksonville (Jacksonville/67,858)—A–18	<i>'</i>	24	at San Diego (San Diego/49,817)–S–1	28	14	San Diego (Levi's Stadium/70,178)–S–3	12
3	Seattle (Seattle/38,144)-A-23	20		3 (3 , ,			, ,	
	1007 (1.0)			2006 (2–2)			2016 (2–2)	
	1997 (1–3)		28	Chicago (Monster Park/67,572)-A-11	14	13	Houston (Levi's Stadium/70,178)-A-14	24
13	San Diego (San Diego/62,542)-A-2		7	at Oakland (Oakland/47,849)-A-20	23	31	at Denver (Denver/75,422)-A-20	24
21	Seattle (3Com/50,153)-A-9		7	at Dallas (Dallas/61,295)-A-26	17	10	Green Bay (Levi's Stadium/70,178)–A–26	21
20	Jacksonville (3Com/50,346)-A-18	28 2	23	San Diego (Monster Park/66,946)-S-1	14	31	at San Diego (San Diego/47,407)–S-1	21
17	Denver (Denver/69,874)—A-23	31		2007 (1–3)			2017 (2–2)	
	1998 (2–3)	1	13	Denver (Monster Park/66,764)—A—13	17	27	at Kansas City (Kansas City/66,706)—A–11	17
14	New England (3Com/46,374)-A-2		26	Oakland (Monster Park/68,107)—A–18	21	14	Denver (Levi's Stadium/62,283)—A–19	33
21	San Diego (San Diego/55,723)–A–8		28	at Chicago (Chicago/61,807)–A–25	31	31	at Minnesota (Minnesota/70,178)–A–27	32
24	Seattle (Vancouver, BC/45,202)—A–15*		13	at San Diego (San Diego/56,172)–A–30	16	23	LA Chargers (Levi's Stadium/63,671)—A—21	13
20	Miami (3Com/53,214)—A—23	21	0	at dan biogo (dan biogo/30,172)-A-30	10	20	EA Olidigoto (ECVI o olididilii/00,071)—A—01	10
20	Seattle (Seattle/57,014)—A–28	21		2008 (2–2)			2018 (1–3)	
	rican Bowl at Vancouver, B.C.		6	at Oakland (Oakland/52,609)–A–8	18	24	Dallas (Levi's Stadium/67,600)–A–9	21
	,		34	Green Bay (Candlestick/67,230)–A–16	6	13	at Houston (Houston/71,312)–A–18	16
	1999 (3–1)		37	at Chicago (Chicago/61,051)–A–21	30	17	,	23
31	San Diego (3Com/65,898)–A–12		17	San Diego (Candlestick/67,133)—A–29	20	21		23
24	Seattle (3Com/66,193)–A–19	23	,	oan biego (oandiestiewor, 199)-A-29	20	۷1	LA Ghargera (Levi a Stadium/05,045)—A—30	20
16	Oakland (Oakland/61,901)—A—30	8		2009 (3–1)			2019 (3–1)	
3	Denver (Denver/68,421)—S—3		17	Denver (Candlestick/61,533)–A–14	16	17	Dallas (Levi's Stadium/67,052)–A–10	9
•	20 (20		21	Oakland (Candlestick/61,907)–A–22	20	24	at Denver (Denver/72,679)—A–10	15
	2000 (1–4)		20	at Dallas (Arlington/72,171)–A–29	13	24 27	at Kansas City (Kansas City/73,027)–A–24	
0	New England (Canton/22,840)-J-31*		7	at San Diego (San Diego/59,049)–S–4	26	24	* '	27
20	San Diego (3Com/64,243)–A–5	23	,	at Sail Diego (Sail Diego/59,049)–5–4	20	24	LA Glialyers (Levi s Stadiulii/02,490)—A—29	21
33	Kansas City (Kansas City/76,682)–A–13	10		2010 (4–0)			49ers pro football game in Levi's Stadium: August	: 17,
33 21	Seattle (Seattle/68,579)—A–19	05	_			2014		
24		"	37	at Indianapolis (Indianapolis/65,644)—A–15				
	Denver (3Com/65,016)—A—25		15	Minnesota (Candlestick/69,732)–A–22	10			
пан (of Fame Game at Canton, OH		28	at Oakland (Oakland/42,248)-A-28	24			
	2001 /1 2)		7	San Diego (Candlestick/69,732)-S-2	14			
0.4	2001 (1–3)	05		2011 (2–2)				
24	San Diego (San Diego/45,155)—A—11	47	3	at New Orleans (New Orleans/72,578)-A-12	24			
20	Oakland (3Com/67,817)—A—19	00	17	Oakland (Candlestick/69,732)-A-20	3			
18 7	Seattle (3Com/63,887)–A–25 Denver (Denver/73,855)–A–31	0.5	7 20	Houston (Candlestick/69,732)–A–27 at San Diego (San Diego/54,082)–S–1	30 17			
					••			
7	2002 (2–3) Weekington (Oceka/26 110) A 2*	20		2012 (3–1)				
7	Washington (0saka/26,119)—A—3*	`	17	Minnesota (Candlestick/69,732)–A–10	6			
14		- I	9	at Houston (Houston/71,196)–A–18	20			
12	Denver (Denver/73,071)—A—19	. —	29	at Denver (Denver/75,122)-A-26	24			
10	Oakland (Oakland/40,120)—A—24		35	San Diego (Candlestick/69,732)-A-30	3			
27	San Diego (3Com/62,980)–A–28	3						

*American Bowl in Osaka, Japan



HOME/AWAY RECORDS

	HOME	RECORD —		_		ROAD RECORI		_
YEAR	W	<u>L</u> .	T PCT	YEAR	W	L	T	PCT
<u>1946</u> 1947		2	<u>.714</u> 1 .642	1946 1947	4	<u>3</u>	0 1	<u>.571</u> .642
1948			0 .857	1947	6	<u>2</u> 1	0	.857
1949	6		0 1.000	1949	3	3	0	.500
1950	3	-	.500	1950	0	6	0	.000
<u>1951</u> 1952	<u>5</u> 3	•	0 .833 0 .500	1951 1952	<u>2</u> 4	<u>3</u> 2	1 0	.416 .666
1953	<u> </u>		0 .833	1953	4	2	0	.666
1954	4		0 .666	1954	3	2	1	.583
1955 1056	2		0 .333 0 .500	1955	2 2	3	<u>0</u>	.333
<u>1956</u> 1957	<u>3</u> 5		0 .500 0 .833	1956 1957	3	3	0	.416 .500
1958	4	2	.666	1958	2	4	0	.333
1959	4		0 .666	1959	3	3	0	.500
<u>1960</u> 1961	<u>3</u> 5		<u>0.500</u> 1.785	1960 1961	<u>4</u> 2	<u>2</u> 5	0	<u>.666</u> .285
1962		•	0 .142	1962	5	2	0	.714
1963	2		0 .285	1963	0	7	0	.000
<u>1964</u> 1965	<u>3</u> 4	2	0 <u>.428</u> 1 .642	1964 1965	1 3	<u>6</u> 4	0	.142
1965 1966	4	2		1966	<u>3</u> 2	4	0 1	.428 .357
1967	3	4	0 .428	1967	4	3	Ö	.571
1968	3	3	1 .000	1968	4	3	0	.571
1969 1970	<u>3</u> 5	1	1 1000	1969 1970	15	<u>5</u> 2	1 0	.214 .714
1971	4		0 .571	1971	<u>5</u>	2	0	.714
1972	4	2	1 .642	1972	4	3	0	.571
<u>1973</u> 1974	<u>3</u> 3		0 .428 0 .428	1973 1974	<u>2</u> 3	<u> </u>	0	.28 <u>5</u> .428
1974 1975	2		0 .428 0 .285	1974	3	4	0	.428 .428
1976	4		0 .571	1976	4	3	0	.571
1977	3		0 .428	1977	2	5	0	.285
1978 1979	2		0 <u>.125</u> 0.125	1978 1979	0 0	<u>8</u> 8	0	.000
1980	4		0 .500	1980	2	6	0	.250
1981	7	•	0 .875	1981	6	2	0	.750
1982	0		0 .000	1982	3	1 2	0 0	.750
<u>1983</u> 1984	<u>4</u> 7		0 <u>.500</u> 0.875	1983 1984	<u>6</u> 8	0	0	.750 1.000
1985	5		0 .625	1985	5	3	0	.625
1986	6		0 .750	1986	4	3	11	.562
1987 1988	<u>6</u> 4	•	0 .857 0 .500	1987 1988		1 2	0 0	<u>.875</u> .750
1989	6		0 .750	1989	8	0	0	1.000
1990	6		0 .750	1990	8	0	0	1.000
1991	<u>7</u> 7	•	0 .875	1991	3 7	5	0	.375
1992 1993		•	0 <u>.875</u> 0.750	1992 1993	4	1 4	0 0	.87 <u>5</u> .500
1994	7		0 .875	1994	6	2	0	.750
1995	6		0 .750	1995	5	3	0	.625
1996 1997	<u>6</u> 8		0 .750 0 1.000	1996 1997	<u>6</u> 5	3	0	.750 .625
1998	8		0 1.000	1998	4	4	0	.500
1999	3		0 .375	1999	1	7	0	.125
2000	<u>4</u> 7		0 .500	2000	2	6	0	.250
2001 2002	<i>1</i> 5		0 .875 0 .625	2001 2002	<u>5</u> 5	3	0	.625 .625
2003	6	2	0 .750	2003	1	7	0	.125
2004	1		0 .125	2004	1	7	0	.125
2005 2006	<u>3</u> 4		0 .375 0 .500	2005 2006	<u>1</u> 3	<u>7</u> 5	0	.125 .375
2007	3		0 .375	2007	2	6	0	.250
2008	4		0 .500	2008	3	5	0	.375
2009 2010	<u>6</u> 5		0 .750 0 .625	2009 2010	2 1	<u>6</u> 7	0	.250 .125
<u>2010</u> 2011	<u>5</u> 7		0 .625 0 .875	2010	16	2	0	.750
2012	6	1	1 .813	2012	5	3	0	.625
2013	6		0 .750	2013	6	2	0	.750
2014 2015	<u>4</u> 4		0 .500 0 .500	2014 2015	4 1	<u>4</u> 7	0	.500 .125
2016	1		0 .125	2016	1	7	0	.125
2017	3		0 .375	2017	3	5	0	.375
2018 2019	<u>4</u> 6		0 .500 0 .750	2018 2019	0 7	<u>8</u> 1	0 0	.000 .875
2019 2020	<u>0</u>		0 .750 0 .125	2019		3	0	.625
TOTALS	325 2		9 .597		264	281	7	.485



NFC WEST STANDINGS - 1970-2020

1970	
* San Francisco	10-3-1
Los Angeles Rams	9-4-1
Atlanta	4-8-2
New Orleans	2-11-1
* San Francisco	9–5
Los Angeles Rams	8–5–1
Atlanta	7–6–1
New Orleans	4–8–2
* San Francisco	8-5-1
Atlanta	7-7
Los Angeles Rams	6-7-1
New Orleans	2-11-1
* Los Angeles Rams	12–2
Atlanta	9–5
New Orleans	5–9
San Francisco	5–9
* Los Angeles Rams	10–4
San Francisco	6–8
New Orleans	5–9
Atlanta	3–11
* Los Angeles Rams	12–2
San Francisco	5–9
Atlanta	4–10
New Orleans	2–12
* Los Angeles Rams	10-3-1
San Francisco	8-6
New Orleans	4-10
Atlanta	4-10
Seattle	2-12
* Los Angeles Rams	10–4
Atlanta	7–7
San Francisco	5–9
New Orleans	3–11
* Los Angeles Rams * Atlanta New Orleans San Francisco	12–4 9–7 7–9 2–14
* Los Angeles Rams	9–7
New Orleans	8–8
Atlanta	6–10
San Francisco	2–14
* Atlanta * Los Angeles Rams San Francisco New Orleans	12–4 11–5 6–10 1–15
* San Francisco	13–3
Atlanta	7–9
Los Angeles Rams	6–10
New Orleans	4–12
* Atlanta	5–4
New Orleans	4–5
San Francisco	3–6
Los Angeles Rams	2–7

		TATAL
	10	02
*	Con Francisco	
*	San Francisco Los Angeles Rai	10-6 ns 9-7
	New Orleans	8–8 7–9
	Atlanta	7–9
	10	0.4
*	Con Francisco	
*	San Francisco Los Angeles Rai	15–1 ns 10–6
	New Orleans	7–9
	Atlanta	4–12
	10	OF.
*	Los Angolos Por	
*	Los Angeles Rai San Francisco	ms 11–5 10–6
	New Orleans	5–11
	Atlanta	4–12
	19	98
*	San Francisco	10-5-1
*	Los Angeles Rai	ns 10–6
	Atlanta	7–8–1 7–9
	New Orleans	7–9
	19	87
*	San Francisco	
*	New Orleans	13–2 12–3
	Los Angeles	6–9
	Atlanta	3–12
	19	88
*	San Francisco	10–6
*	Los Angeles Rai	ns 10–6
	New Orleans	10–6
	Atlanta	5–11
	19	89
*		
*	Los Angeles Rai	14–2 ms 11–5
	New Orleans	9–7
	Atlanta	3–13
	19	90
*	San Francisco	14–2
*	New Orleans	8-8
	Los Angeles Rai Atlanta	ms 5–11 5–11
	Allanta	3-11
	19	
*	New Orleans	11-5
*	Atlanta San Francisco	10-6 10-6
	Los Angeles Rai	
	•	
	19	
*	San Francisco	14–2 12–4
	New Orleans Atlanta	12-4 6-10
	Los Angeles Rai	6-10 ms 6-10
*	19	
*	San Francisco New Orleans	10–6 8–8
	Atlanta	6–8 6–10
	Los Angeles Rai	ms 5-11
*	Con Francisco	
^	San Francisco New Orleans	13-3 7_0
	Atlanta	13–3 7–9 7–9
	Los Angeles Rai	ms 4–12
	10	05
*	Can Francisco	
*	San Francisco Atlanta	11–5 9–7
	St. Louis	7–9 7–9 7–9
	Carolina	7-9
	New Orleans	7-9

1996	
* Carolina	12-4
* San Francisco	12-4
St. Louis	6-10
Atlanta	3-13
New Orleans	3-13
* San Francisco	13–3
Atlanta	7–9
Carolina	7–9
New Orleans	6–10
St. Louis	5–11
* Atlanta	14-2
* San Francisco	12-4
New Orleans	6-10
Carolina	4-12
St. Louis	4-12
* St. Louis	13–3
Carolina	8–8
Atlanta	5–11
San Francisco	4–12
New Orleans	3–13
* St. Louis * New Orleans Carolina San Francisco Atlanta	10-6 10-6 7-9 6-10 4-12
* St. Louis * San Francisco New Orleans Atlanta Carolina	14–2 12–4 7–9 7–9 1–15
* San Francisco	10–6
St. Louis	7–9
Seattle	7–9
Arizona	5–11
* St. Louis	12-4
* Seattle	10-6
San Francisco	7-9
Arizona	4-12
* Seattle * St. Louis Arizona San Francisco	9–7 8–8 6–10 2–14
* Seattle	13–3
St. Louis	6–10
Arizona	5–11
San Francisco	4–12
* Seattle	9–7
St. Louis	8–8
San Francisco	7–9
Arizona	5–11
* Seattle Arizona San Francisco St. Louis	10–6 8–8 5–11 3–13

2008	
* Arizona San Francisco Seattle St. Louis	9–7 7–9 4–12 2–14
* Arizona	10.6
San Francisco Seattle St. Louis	10–6 8–8 5–11 1–15
* Seattle	7.0
St. Louis San Francisco Arizona	7–9 7–9 6–10 5–11
* Con Francisco	13–3
* San Francisco Arizona Seattle St. Louis	8–8 7–9 2–14
2012	
* San Francisco * Seattle St. Louis Arizona	11–4–1 11–5 7–8–1 5–11
* Seattle	13–3
* San Francisco Arizona St. Louis	12–4 10–6 7–9
* Seattle	12–4
* Arizona San Francisco St. Louis	12-4 11-5 8-8 6-10
* Arizona	13–3
* Seattle St. Louis San Francisco	10–6 7–9 5–11
* Seattle	10–5–1
Arizona Los Angeles Rams San Francisco	7–8–1 4–12 2–14
* Los Angolos Pame	11 5
* Los Angeles Rams Seattle Arizona San Francisco	11–5 9–7 8–8 6–10
* Los Angeles Rams	13–3
* Seattle San Francisco Arizona	10–6 4–12 3–13
* San Francisco	10.0
* Seattle Los Angeles Rams Arizona	13–3 11–5 9–7 5–10–1
* Seattle	12–4
* Los Angeles Rams Arizona San Francisco	10-6 8-8 6-10 * Playoff Team





SAN FRANCISCO 49ERS FOUNDER Anthony J. (Tony) Morabito [1910-1957]

Tony Morabito dedicated his life to bringing an idea to fruition that others thought preposterous the membership of the West Coast, in general, and San Francisco, in particular, in a nationwide professional football league.

Morabito was the sports pioneer of the West, bringing San Francisco its first major league professional team, the San Francisco 49ers, in a professional sports business that was dominated by the East Coast. Before World War II, Morabito was convinced the San Francisco Bay Area was ready for a

franchise in the National Football League. The Bay Area was a mecca for college football. Fans came in droves to Kezar Stadium to see the Wonder Teams of California-Berkeley and the Wow Boys of Stanford, led by Frankie Albert. St. Mary's, Santa Clara and the University of San Francisco were also area powerhouses that regularly defeated the University of Washington and Southern

California inside the walls of Kezar.

Morabito saw the rise of football in the area and presented a case to birth a professional football team in 1942 to National Football League officials, but he was quickly ushered out of the meeting room with firm politeness. In the spring of 1944, he took another crack, filing an application for an expansion team in the NFL. Morabito and some of his business associates went to Chicago to present their plan in front of League Commissioner, Elmer Layden. The NFL had no teams west of Chicago, and had no plans of changing their geographical structure. Morabito was again shunned.

He was then put in touch with Arch Ward, sports editor of The Chicago Tribune who was trying to organize a rival league, the All-America Football Conference. Morabito told Ward to count him in.

The new league's first meeting was held on June 6, 1944 in St. Louis, D-Day in Europe. Morabito agreed to form a San Francisco franchise in a league that would not begin operations until the end of the war.

It was the right time, and Morabito knew it.

A native of San Francisco, Morabito learned the game of football on vacant lots in the North Beach sector and had some success later as a halfback at St. Ignatius High School. He went on to play for the University of Santa Clara as a freshman in 1927 but his playing career was ended shortly after by a shoulder injury. He received his diploma in 1931 at the height of the Great Depression. He got a job driving a truck for \$80 a month while his father, an immigrant from Italy, had built up a flourishing ship's service business on the San Francisco waterfront, only to see it fold in the wake of the depression years.

As the country's economic state began to improve, so did Morabito's. By 1940, when he was 30 years old, he became a success in the lumber carrier business. The army turned him down for duty in 1942 because of partial deafness, which later forced him to wear a hearing aid.

By 1946, the San Francisco 49ers first year of operation, the Bay Area was in the middle of a postwar economic surge. Morabito's lumber yard was in huge demand as houses were springing up to shelter the fast-growing population that was migrating to California.

Morabito owned the new All-America Football Conference franchise with his partners in the Lumber Terminals of San Francisco – Allen E. Sorrell and E.J. Turre . – and his younger brother, Victor.

Sorell suggested the team be named "49ers" after the voyagers who had rushed the



49ers Founder, Tony Morabito

West for gold. It is the only name the team has ever been affiliated with and San Francisco is the only city in which it has resided. The original team logo depicted San Francisco's wild beginnings. It was a goldminer in boots and a lumberjack shirt, firing a pair of pistols. One shot just missed the miner's head. while the other missed his

foot. The logo was taken from a design seen on the side of railway freight cars.

With a charter, name and logo, the group recruited Lawrence "Buck" Shaw, Santa Clara's famous "Silver Fox," as the 49ers first head coach. The organization spent \$250,000 to get structured before the team even took their first snap. Morabito's approach was considered "first class," by most, and a financial risk by many.

But Morabito charged on, hand-picking an inaugural roster comprised of 32 players including Frankie Albert, Norm Standlee and Bruno Banducci, all from Stanford, and stars from Santa Clara, including Alyn Beals, an end who scored 46 pro touchdowns in four years. Other known players on the roster were Len Eshmont, Johnny "Johnny Strike" Strzykalski and Joe "The Toe" Ventrano.



Tony Morabito's widow, Josephine (left), and Victor Morabito's widow, Jane (right), kept control of the 49ers after their husbands' passing along with team president Lou Spadia (middle).

Morabito watched as his 49ers played their first game on August 24, 1946, a 17-7 exhibition win over the Los Angeles Dons at Balboa Park in San Diego. The 49ers first home game was played at Kezar Stadium on September 1, 1946, a 34-14 exhibition win over the Chicago Rockets in front of 45,000 fans made up of longshoremen, draymen, mechanics and waterfront workers.

The first regular season league game was on September 8, 1946 against the New York Yankees. The 49ers scored first, but lost 21-7 in a game that began in sunshine and ended in the famous Kezar fog.

The 49ers finished 9-5 in their first season under Shaw, and went on to have an 8-4-2 record in 1947, 12-2 finish in 1948 and 10-4 record, including a trip to the Championship Game, in their final season in the AAFC.

At the end of 1949, it was announced that the AAFC had run its course. San Francisco, Cleveland and Baltimore received NFL franchises and would begin play in the NFL in 1950. The merger was what Morabito had hoped for all along as he, his brother Victor and general manager Lou Spadia, continued to hold the reins.

The 49ers struggled during their first season among the NFL elite, finishing with a 3–9 record. The following year though, the 49ers went 7–4–1.

As the seasons went on, Morabito was the heart and soul of the organization, signing on greats like The Million Dollar Backfield: Joe "The Jet" Perry, Hugh "The King" McElhenny and John Henry Johnson. He also attracted some of the NFL's most renowned talents in R.C. Owens, Bob St. Clair, Leo Nomellini, John Brodie and Y.A. Tittle.

The players appreciated his honesty, and trusted his every move and word.

As the 1950's progressed, Morabito was warned by his doctors that a bad heart and the rigors of football were not a healthy combination. But Morabito wasn't going to let a health scare get in the way of his passion. "What the hell, if I'm going to die, I might as well die at a football game," he said.

On October 27, 1957, the 49ers hosted the Chicago Bears at Kezar. The 49ers entered the game with a 3-1 record behind the talents of Owens, Perry, Tittle, McElhenny, Billy Wilson, and others. The Bears had a 14-0 advantage in the first quarter before the 49ers scored to close the deficit at 14-7. Just as the 49ers lined up for the next kickoff, Morabito, who was sitting next to his wife, Josephine, and his brother, Victor, in the guest box, suddenly collapsed. The great heart that had been with the 49ers since the franchise's inception had failed.

Father Bill McGuire of St. James parish was summoned to the guest box and pronounced Morabito his final absolution. Morabito looked up at him and smiled.

"Thank you father," he said.

Those were his last words.

The 49ers were behind 17-7 in the third quarter when the team learned of Morabito's death. His players rallied and came back to defeat Chicago, 21–17. in an emotional last win for their owner. The 49ers finished the season with three straight victories and an 8-4 record, tying Detroit for the NFL Western Division title.

Victor, Tony's younger brother, kept the team in the family until 1964, when he too died of a heart attack. Both Victor and Tony's wives, Jane and Josephine, retained control of the 49ers with Lou Spadia as team president until 1977, when a new team owner, Edward DeBartolo Jr. of Youngstown, Ohio emerged to buy the

Morabito's conviction, passion and character birthed and kept an NFL franchise in San Francisco, and laid the sturdy foundation that enabled the 49ers to become one of the NFL's premier football powers over the past 60 years.



LEN ESHMONT AWARD

The Len Eshmont Award, the 49ers most prestigious annual honor, has been given each year to the 49ers player who best exemplifies the "inspirational and courageous play" of Len Eshmont. A member of the original 1946 49ers team, Eshmont coached at Navy and Virginia following his playing days with the 49ers. Eshmont died in 1957.

Listed below are the 49ers annual Len Eshmont Award winners since its inception in 1957:

moop.					
1957	QB Y.A. Tittle	1979	RB Paul Hofer	1999	DT Bryant Young
1958	FB Joe Perry	1980	DT Archie Reese	2000	DT Bryant Young
1959	HB J.D. Smith	1981	TE Charle Young	2001	RB Garrison Hearst
1960	S Dave Baker	1982	WR Dwight Clark	2002	S Tony Parrish
1961	DT Leo Nomellini	1983	RB/ST Bill Ring	2003	LB Julian Peterson
1962	DE Dan Colchico	1984	LB Keena Turner	2004	DT Bryant Young
1963	T Bob St. Clair	1985	FB Roger Craig	2005	DT Bryant Young
1964	DT Charlie Krueger	1986	QB Joe Montana	2006	DT Bryant Young
1965	QB John Brodie	1987	WR Jerry Rice	2007	DT Bryant Young
1966	HB John David Crow	1988	NT Michael Carter	2008	WR Isaac Bruce
1967	LB Dave Wilcox		RB Roger Craig	2009	TE Vernon Davis
1968	LB Matt Hazeltine	1989	QB Joe Montana	2010	LB Takeo Spikes
1969	CB Jimmy Johnson	1990	DE Kevin Fagan	2011	DT Justin Smith
1970	S Roosevelt Taylor		LB Charles Haley	2012	DT Justin Smith
1971	LB Ed Beard	1991	WR John Taylor	2013	LB NaVorro Bowman
1972	DE Tommy Hart	1992	QB Steve Young	2014	RB Frank Gore
1973	S Mel Phillips	1993	WR Jerry Rice	2015	WR Anquan Boldin
1974	T Len Rohde	1994	QB Steve Young	2016	QB Colin Kaepernick
1975	CB Jimmy Johnson	1995	FB William Floyd	2017	WR Marquise Goodwin
1976	DE Tommy Hart	1996	DT Bryant Young	2018	DL DeForest Buckner
1977	S Mel Phillips	1997	DT Dana Stubblefield	2019	TE George Kittle
1978	RB Paul Hofer	1998	DT Bryant Young	2020	LB Fred Warner

BILL WALSH AWARD

The Bill Walsh Award was established in 2004 in honor of San Francisco's Hall of Fame Head Coach. The award, which is voted on by the coaching staff, is given to the 49er who has best represented the standard of professional excellence established by Walsh. Walsh served as the team's head coach for 10 seasons from 1979-88. In that time, he compiled a record of 102-63-1 and led the team to three Super Bowls. He was twice named Coach of the Year (1981, 1984) and was later named Coach of the Decade for the 1980s.

2004	DE Bryant Young	2008	DE Justin Smith
2005	LB Derek Smith	2009	LB Patrick Willis
	K Joe Nedney	2010	RB Frank Gore
2006	RB Frank Gore	2011	LB Patrick Willis RB Frank Gore DT Justin Smith
	CB Walt Harris	2012	LB Aldon Smith WR Anquan Boldin S Antoine Bethea
2007	CB Nate Clements	2013	WR Anquan Boldin
	LB Patrick Willis	2014	S Antoine Bethea

2015	K Phil Dawson
2016	T Joe Staley
2017	FB Kyle Juszczyk
2018	TE George Kittle
2019	DL DeForest Buckner
2020	LB Fred Warner

ED BLOCK COURAGE AWARD

The Ed Block Courage Award is named after Ed Block, the former head athletic trainer of the Baltimore Colts of 23 years. Block was a pioneer in his profession and a respected humanitarian whose most passionate cause was helping children of abuse. The award is presented in his name each year to the player that exemplified a commitment to sportsmanship and courage. Ed Block Courage Award winners from each of the 32 NFL teams are honored at a banquet in Baltimore, MD, All proceeds from the event benefit the Ed Block Courage Award Foundation's Courage House National Support Network. Named after the NFL team in a respective NFL city, a Courage House is a facility that provides support and quality care for abused children and their families in that community. The 49ers dedicated their Courage House in October 2003 at the Ed

Edgewood House in San Francisco.				
1984	DB Ronnie Lott	1997	C/G Jesse Sapolu	20
1985	LB Keena Turner	1998	WR Jerry Rice	20
1986	QB Joe Montana	1999	DT Bryant Young	20
1987	WR Mike Wilson	2000	RB Garrison Hearst	20
1988	CB Eric Wright	2001	S Lance Shulters	20
1989	DB Chet Brooks	2002	S Tony Parrish	20
1990	WR Mike Sherrard	2003	C Jeremy Newberry	20
1991	DB Dave Waymer	2004	LB Jamie Winborn	20
1992	DB Eric Davis	2005	C Jeremy Newberry	20
1993	CB Don Griffin	2006	RB Frank Gore	20
1994	T Harris Barton	2007	C Eric Heitmann	20
1995	DE Dennis Brown	2008	LB Manny Lawson	
1996	FB William Floyd	2009	CB Shawntae Spencer	

2010 DT Justin Smith 2011 QB Alex Smith 2012 WR Kyle Williams 2013 C Jonathan Goodwin 2014 WR Kassim Osgood 2015 LB NaVorro Bowman 2016 DL Glenn Dorsey 2017 WR Marquise Goodwin 2018 CB Richard Sherman 2019 DL Solomon Thomas 2020 CB Jason Verrett

BOBB McKITTRICK AWARD

This award is given annually to the 49ers offensive lineman who best exemplifies the dedication, excellence and commitment of offensive line coach Bobb McKittrick, a five-time Super Bowl champion.

In 1999, the San Francisco 49ers, under the direction of Bill Walsh, established the Bobb McKittrick Award. The award is meant to honor those offensive linemen who have best represented the courage, intensity and sacrifice displayed by the late McKittrick during his 21 years of service with the 49ers. With the award established, McKittrick retroactively chose winners that he coached each season dating back to 1981.

"Bobb gave distinguished service to the organization since our renaissance in 1979," Walsh said. "He was a vital factor in five Super Bowl championships, the evolution of a dynasty and in the production of some of the finest offensive linemen in football. Offensive linemen don't receive the recognition they so richly deserve. This gives us a venue to honor their sacrifices and achievements."

1981	Keith Fahnhorst	1995	Kirk Scrafford	2008	Eric Heitmann
1983	John Ayers	1996	Jesse Sapolu	2009	David Baas
1984	Randy Cross	1997	Ray Brown	2010	David Baas
1985	Fred Quillan	1998	Chris Dalman	2011	Jonathan Goodwin
1986	Keith Fahnhorst	1999	Ray Brown	2012	Anthony Davis
1987	Bubba Paris	2000	Jeremy Newberry	2013	Alex Boone
1988	Steve Wallace	2001	Ray Brown	2014	Joe Staley
1989	Harris Barton	2002	Scott Gragg	2015	Joe Staley
1990	Guy McIntyre	2003	Jeremy Newberry	2016	Zane Beadles
1991	Jesse Sapolu	2004	Kyle Kosier	2017	Daniel Kilgore
1992	Guy McIntyre	2005	Jeremy Newberry	2018	Laken Tomlinson
1993	Harris Barton	2006	Eric Heitmann	2019	Mike Person
1994	Derrick Deese	2007	Eric Heitmann	2020	Laken Tomlinson



HAZELTINE AWARD

The Hazeltine Iron Man Award is named after linebacker/center Matt Hazeltine, a 14-year performer who played more seasons at linebacker than any other 49ers player. Known for his durability and dedication, Hazeltine passed away in 1987 from amyotrophic lateral sclerosis (ALS) and Bill Walsh established the award in his honor that year. The award is given annually to the most courageous and inspirational defensive player.

mopine	mopilational acicionio player.				
1987	LB Michael Walter	1999	DT Bryant Young	ı	
1988	LB Charles Haley	2000	LB Ken Norton Jr.		
1989	DB Ronnie Lott	2001	S Lance Schulters		
1990	DE Kevin Fagan	2002	S John Keith		
1991	LB Charles Haley	2003	LB Derek Smith		
1992	DE Pierce Holt	2004	LB Jeff Ulbrich		
1993	S Tim McDonald	2005	DE Bryant Young		
1994	CB Merton Hanks	2006	LB Brandon Moore		
1995	S Tim McDonald	2007	LB Jeff Ulbrich		
1996	CB Merton Hanks	2008	LB Takeo Spikes		
1997	LB Gary Plummer	2009	NT Aubrayo Franklin		
1998	S Tim McDonald	2010	DT Justin Smith		

2011	DT Justin Smith
2012	DT Ray McDonald
2013	DT Justin Smith
2014	DT Justin Smith
2015	DB Jimmie Ward
2016	S Antoine Bethea
2017	DL DeForest Buckner
2018	DL DeForest Buckner
2019	LB Kwon Alexander
2020	CB Jason Verrett

GARRY NIVER AWARD

The Garry Niver Award is presented annually by the San Francisco Chapter of the Pro Football Writers of America to a 49ers' player for his cooperation and professional style in helping the pro football writers do their jobs. The award is named after pro football writer, Garry Niver, who was a long-time beat writer who covered the 49ers for the San Mateo Times.

1993	C/G Jesse Sapolu	2003	QB Jeff Garcia	2012	RB Frank Gore
1994	S Tim McDonald	2004	LB Jeff Ulbrich	2013	S Donte Whitner
1995	QB Steve Young	2005	LB Julian Peterson	2014	RB Frank Gore
1996	T Steve Wallace	2006	DE Bryant Young	2015	WR Torrey Smith
1997	G Ray Brown	2007	RB Frank Gore	2016	S Antoine Bethea
1998	S Tim McDonald	2008	C Eric Heitmann	2017	WR Marquise Goodwin
1999	WR Jerry Rice	2009	QB Alex Smith	2018	T Joe Staley
2000	S Lance Schulters		QB Shaun Hill	2019	CB Richard Sherman
2001	QB Jeff Garcia	2010	LB Takeo Spikes	2020	T Trent Williams
2002	DT Dana Stubblefield	2011	S Donte Whitner		

THOMAS HERRION AWARD

49ers owners Denise and John York established the Thomas Herrion Memorial Award in 2005, which is presented each season to a rookie or first-year player that best represents the dream of Thomas Herrion. The award will go to a player, like Thomas, who has taken advantage of every opportunity, turned it into a positive situation and made their dream turn into a reality.

	•				,
2005	T Thomas Herrion	2011	CB Cory Nelms	2018	QB Nick Mullens
2006	T Harvey Dahl	2012	LB Michael Wilhoite	2019	LB Dre Greenlaw
2007	CB Tarell Brown	2013	S Eric Reid	2020	LB Demetrius Flannigan-Fowles
2008	WR Dominique Zeigler	2014	LB Chris Borland		
2009	FB Brit Miller	2015	S Jaquiski Tartt		
2010	RB Anthony Dixon	2016	DL DeForest Buckner		

2017 DB Adrian Colbert

DT Will Tukuafu

MAN OF THE YEAR AWARD

Established in 1970 and renamed in 1999 after the late Hall of Fame Chicago Bears running back, the Walter Payton Man of the Year award is given annually to the player who best exemplifies a commitment to philanthropy and community involvement. Each team nominates one player who has had a significant positive impact on his community and a winner is selected ahead of the Super Bowl.

	,				
2001	QB Jeff Garcia	2008	WR Isaac Bruce	2015	WR Anquan Boldin
2002	QB Jeff Garcia	2009	TE Vernon Davis	2016	WR Torrey Smith
2003	WR Terrell Owens	2010	LB Takeo Spikes	2017	P Bradley Pinion
2004	DE Bryant Young	2011	DT Justin Smith	2018	K Robbie Gould
2005	DE Bryant Young	2012	QB Alex Smith	2019	CB Richard Sherman
2006	QB Trent Dilfer	2013	TE Vernon Davis	2020	DL Arik Armstead
2007	CB Nate Clements	2014	WR Anquan Boldin		

10-YEAR CLUB

All 49ers players whose tenures reached the 10-year mark are recognized in the team's Santa Clara practice facility.

Player	Position	Years
Joe Perry	HB	1948-60, 63
Leo Nomellini	T	1950-63
Y.A. Tittle	QB	1951-60
Billy Wilson	E	1951-60
Bob St. Clair	T	1953-64
Matt Hazeltine	LB	1955-68
Bruce Bosley	C/G	1956-68
John Brodie	QB	1957-73
John Thomas	T	1958-67
Tommy Davis	K	1959-69
Charlie Krueger	DT	1959-73
Roland Lakes	DT	1959-73
Len Rohde	T	1960-74
Jimmy Johnson	DB	1961-76
Dave Wilcox	LB	1964-74
Mel Phillips	DB	1966-76
Frank Nunley	LB	1967-76
Woody Peoples	G	1968-77
Skip Vanderbundt	LB	1968-77
Tommy Hart	DE	1968-77
Cas Banaszek	T	1968-77
Cedrick Hardman	DE	1970-79
Willie Harper	LB	1973-83
Keith Fahnhorst	T	1974-87
John Ayers	G	1976-86
Randy Cross	G/C	1976-88
Ray Wersching	K	1977-87
Fred Quillan	С	1978-87
Dwaine Board	DE	1979-88
Joe Montana	QB	1979-92
Keena Turner	LB	1980-90
Mike Wilson	WR	1981-90
Ronnie Lott	CB	1981-90
Eric Wright	CB	1981-90
Jesse Sapolu	C/G	1983-97
Guy McIntyre	G	1984-93
Mike Walter	LB	1984-93
Jerry Rice	WR	1985-00
John Taylor	WR	1986-95
Steve Wallace	T	1986-96
Steve Young	QB	1987-99
Brent Jones	TE	1987-97
Harris Barton	T	1987-98
Derrick Deese	G/T	1992-03
Bryant Young	DT	1994-07
Jeff Ulbrich	LB	2000-09
Brian Jennings	LS/TE	2000-12
Andy Lee	Р	2004-14
Frank Gore	RB	2005-14
Vernon Davis	TE	2006–15
Joe Staley	Ť	2007–19
,		



SAN FRANCISCO 49ERS COMMUNITY/TEAM AWARDS

POP WARNER LITTLE SCHOLARS TEAM OF THE YEAR

In 2017, the 49ers were named the Pop Warner Little Scholars Team of the Year. Throughout the year, 49ers PREP presented by U.S. Bank provides youth from ages 7–18 with the opportunity to experience football through a multitude of diverse programs aimed at creating young, healthy leaders on and off the field. With grassroots efforts that include hosting the annual Levi's® Stadium High School Football Series, free youth flag football programs, and free youth football camps, 49ers PREP has increased participation steadily year over year across all programs in all nine Bay Area counties and beyond.



The 49ers have co-hosted the last 13 annual Football Camp for the Stars, designed especially for athletes with Down Syndrome who love football. Athletes go through drills led jointly by 49ers players and Valley Christian High School football players to learn the fundamentals of the game, resulting in an authentic football experience. Since the beginning of his tenure as 49ers head coach, Kyle Shanahan has participated in the camp and provided words of inspiration to the participants.

ESPN SPORTS HUMANITARIAN TEAM OF THE YEAR

After being recognized as a finalist for the third consecutive year, the San Francisco 49ers were awarded Sports Humanitarian Team of the Year Award in 2017, presented by ESPN. In addition to the team collectively donating over 2,952 hours of volunteer time to 412 community events in 2019 alone, the 49ers Foundation has donated nearly \$50 million to local nonprofits over almost 30 years and is at the forefront of two innovative and highly impactful programs that use the intersection between STEM and sport to improve educational opportunities for Bay Area youth.



First, the 49ers STEM Leadership Institute (SLI) was founded in 2014 in partnership with Chevron, the Silicon Valley Education Foundation and the Santa Clara Unified School District to provide educational opportunities for students interested in pursuing STEM related careers. Each year, a new class of 60 seventh grade students are selected from hundreds of applicants to embark on a six—year immersive experience in Science, Technology, Engineering, and Math. Second, the 49ers STEAM Education Program — which also opened in 2014, uses the game of football and Levi's Stadium to provide informal learning experiences for K–8 students through its program that teaches standards—aligned (Common Core and Next Generation Science) lessons using the STEAM principles of science, technology, engineering, art, and mathematics. Housed within the Denise DeBartolo York Education Center at Levi's Stadium, the program has reached over 300,000 Bay Area students and educators since inception — free of charge — with over 60 percent of students coming from Title I designated schools.

FL AWARD WINNERS

NFC DEFENSIVE PLAYER OF THE YEAR **NFL MOST VALUABLE PLAYER** 1970 QB John Brodie (AP, NEA, SN, PFW, FN and K.C. Committee of 101) LB Charles Haley (UPI and K.C. Committee 101) QB Joe Montana (NY Daily News) 1994 CB Deion Sanders (K.C. Committee 101) 1981 1982 WR Dwight Clark (SI) 1997 DT Dana Stubblefield (K.C. Committee 101) 1984 QB Joe Montana (Football News) **NFL ROOKIE OF THE YEAR** WR Jerry Rice (SI) WR Jerry Rice (PFWA, NEA, SI, FN and FD) 1986 HB Hugh McElhenny (UPI) 1952 1987 RB Roger Craig (NEA and S), QB Joe Montana (PFWA, AP, NEA, FN and S), QB Joe Montana (AP), WR Jerry Rice (S), QB Steve Young (PFWA, AP, NEA, FD and S) 2019 DL Nick Bosa (PFWA, SN) 1988 1989 **NFL DEFENSIVE ROOKIE OF THE YEAR** 1990 1970 CB Bruce Taylor (PFW) 1992 1993 DT Dana Stubblefield (AP) QB Steve Young (PFWA, AP and SI) 1994 DT Bryant Young (UPI) 1994 **NFC MOST VALUABLE PLAYER** 2007 LB Patrick Willis (AP) 2019 DL Nick Bosa (AP, PFWA, SI) 1989 QB Joe Montana (FN) **NFL MAN OF THE YEAR NFL PLAYER OF THE YEAR** 1989 Edward J. DeBartolo Jr. (FM) HB Hugh McElhenny (*SP*) FB Joe Perry (UPI) 1952 **WALTER PAYTON NFL MAN OF THE YEAR** 1954 FB Joe Perry (UPI) QB Y.A. Tittle (UPI) 1955 2015 WR Anguan Boldin 1957 **COACH OF THE YEAR** 1970 QB John Brodie (AP and FN) 1987 WR Jerry Rice (Maxwell Club and SM) 1959 Howard (Red) Hickey (DM) Bill Walsh (AP, SN and PFW) QB Joe Montana (SN, FD and Maxwell Club) 1989 1981 WR Jerry Rice (SN) QB Steve Young (SN and Maxwell Club) 1990 1989 George Seifert (FD) 1992 George Seifert (SM) 1990 1994 QB Steve Young (SM) 1994 George Seifert (SN) Jim Harbaugh (AP, PFW/PFWA, SN, SI and DMN) 2011 **NFC PLAYER OF THE YEAR** Kyle Shanahan (SN, Committee of 101) 2019 1970 QB John Brodie (UPI) **COORDINATOR OF THE YEAR** QB Steve Young (UPÍ) 1994 2019 Robert Saleh (SN) **NFL OFFENSIVE PLAYER OF THE YEAR EXECUTIVE OF THE YEAR** 1970 QB John Brodie (NEA and PFW) 1986 WR Jerry Rice (PFW) 1989 John McVay (SM) WR Jerry Rice (AP, *PFW* and *FD*) RB Roger Craig (AP) Carmen Policy (SN and PFW) Trent Baalke (PFW/PFWA) 1987 1994 1988 2011 1989 QB Joe Montana (AP and PFW) 2019 John Lynch (PFWA) QB Steve Young (AP and PFW) 1992 SUPER BOWL MOST VALUABLE PLAYER 1993 WR Jerry Rice (AP) 1981 QB Joe Montana (Super Bowl XVI) 1994 QB Steve Young (AP, PFW and CPFM) QB Joe Montana (Super Bowl XIX) 1984 **NFC OFFENSIVE PLAYER OF THE YEAR** WR Jerry Rice (Super Bowl XXIII) 1988 QB Joe Montana (Super Bowl XXIV) QB Steve Young (Super Bowl XXIX) WR Jerry Rice (K.C. Committee 101) 1986 1989 WR Jerry Rice (UPI and K.C. Committee 101) RB Roger Craig (UPI and K.C. Committee 101) 1987 1994 1988 **NFL COMEBACK PLAYER OF THE YEAR** 1989 QB Joe Montana (UPI and K.C. Committee 101) 1999 DT Bryant Young (AP) QB Steve Young (UPI, FN and K.C. Committee 101) 1992 RB Garrison Hearst (AP and PFWA) 2001 QB Steve Young (Kansas City Committee 101) 1994 2019 **QB Jimmy Garoppolo (SN) NFL DEFENSIVE PLAYER OF THE YEAR NFL MOST IMPROVED PLAYER** DE Fred Dean (UPI and K.C. Committee 101) 1981 2000 QB Jeff Garcia (PFW) CB Deion Sanders (AP and CPFM) 1994 TE George Kittle (PFWA) 2018 1995 FS Merton Hanks (FD) **MOST CARING ATHLETE** DT Dana Stubblefield (AP, PFW, FD, CPFN, NEA, K.C. Committee 101) 1997 PEPSI ROOKIE OF THE YEAR 2000 DT Bryant Young (USA Today) DT Junior Bryant (USA Today) **DL Nick Bosa** 2019

AP - Associated Press, CPNW - College and Pro Football Newsweekly, DMN - Dallas Morning News, DN - Detroit News, DP - Detroit Press, FD - Football Digest, FI - NFL Films, FN -Football News, K.C. Committee 101 - Kansas City Committee 101, PFD - Pro Football Digest, PFW - Pro Football Weekly, PFWA - Pro Football Writers of America, SI - Sports Illustrated, SN - Sporting News, UPI - United Press International

PLAYER OF THE MONTH

1986	OFFENSE WR Jerry Rice (Nov.)	DEFENSE	SPECIAL TEAMS	OFFENSE 2006	DEFENSE SPECIAL TEAMS
1988 1989	, , ,	LB Charles Haley (Oct.)		2007	CB Walt Harris (Nov.) LB Patrick Willis (Oct.)*
1989 1990 1991	QB Joe Montana (Nov.)	LB Charles Haley (Oct.)		2011	LB Patrick Willis (Dec.)* LB Aldon Smith (Oct.)* LB Aldon Smith (Dec.)* LB Aldon Smith (Dec.)* K David Akers (Dec.)
1990 1991 1992 1993 1994	QB Steve Young (Oct.) QB Steve Young (Oct.) QB Steve Young (Nov.) QB Steve Young (Nov.) QB Steve Young (Dec.)	LB Tim Harris (Dec.) CB Eric Davis (Oct.)		2012 2013 2014	LB Aldon Smith (Nov.) LB NaVorro Bowman (Dec.) LB Chris Borland (Nov.)*
1995 1997 1998 2001	- , ,	LB Ken Norton (Oct.) DT Dana Stubblefield (No	ov.)	2017 2018 2019	LB Reuben Foster (Nov.)* K Robbie Gould (Dec.) K Robbie Gould (Dec.) DL Nick Bosa (Oct.) K Robbie Gould (Dec.)
2001	QB Steve Young (Sept.) QB Jeff Garcia (Nov.)	DE Andre Carter (Dec.)*			DL Nick Bosa (Oct.)* LB Fred Warner (Nov.)

^{*} NFL Defensive Rookie of the Month





49ERS PLAYER OF THE WEEK

1004	OFFENSE	DEFENSE	SPECIAL TEAMS
1984 1985	QB Joe Montana (Week 8) RB Roger Craig (Week 2)	S Dwight Hicks (Week 16)	
	QB Joe Montana (Week 5) WR Jerry Rice (Week 14)		
1986	QB Joe Montana (Week 10)	S Ronnie Lott (Week 4)	
	WR Jerry Rice (Week 11) RB Roger Craig (Week 15)	S Ronnie Lott (Week 8)	
1987	WR Jerry Rice (Week 11)		
1988	QB Joe Montana (Week 12) RB Roger Craig (Week 2)	NT Michael Carter (Week 1)	
	QB Joe Montana (Week 4) RB Roger Craig (Week 7)	LB Michael Walter (Week 2) CB Eric Wright (Week 15)	
	WR Jerry Rice (Week 13)	- '	
1989	QB Joe Montana (Week 3) WR John Taylor (Week 14)	DE Pierce Holt (Week 12)	
1990	QB Joe Montana (Week 2)	LB Charles Haley (Week 5)	
	WR Jerry Rice (Week 3) QB Joe Montana (Week 6)		
1991	WR Jerry Rice (Week 6) QB Steve Bono (Week 14)		
	WR John Taylor (Week 15)		
1992	WR Jerry Rice (Week 7) WR Jerry Rice (Week 13)		
1993	RB Amp Lee (Week 15) WR Jerry Rice (Week 11)	S Merton Hanks (Week 12)	KR Dexter Carter (Week 5)
1994	WR Jerry Rice (Week 1)	CB Deion Sander's (Week 4)	K Doug Brien (Week 3)
	WR Jerry Rice (Week 12)	S Merton Hanks (Week 6) S Merton Hanks (Week 11)	KR/PR Dexter Carter (Week 10)
1995	QB Elvis Grbac (Week 12) WR Jerry Rice (Week 16)	S Merton Hanks (Week 3) (LB Ken Norton (Week 8)	K Jeff Wilkins (Week 12)
	with delity filee (week 10)	S Merton Hanks (Week 11)	
1996		S Tim McDonald (Week 13) DT Bryant Young (Week 6)	K Jeff Wilkins (Week 10)
		DE Chris Doleman (Week 9) DE Roy Barker (Week 10)	,
		DE Chris Doleman (Week 12)	
1997	RB Garrison Hearst (Week 5)	CB Rod Woodson (Week 3) DT Dana Stubblefield (Week 10)	
1000	DD Carriago Hagret (Magk 1)	DT Dana Stubblefield (Week 11)	
1998 1999	RB Garrison Hearst (Week 1)	DE Roy Barker (Week 8) DT Bryant Young (Week 14)	
2000	RB Charlie Garner (Week 4) WR Terrell Owens (Week 16)		
2001	QB Jeff Garcia (Week 9)	LB Andre Carter (Week 17)	K Jose Cortez (Week 1)
2002	RB Garrison Hearst (Week 11)	LB Jamie Winborn (Week 1)	KR/PR Jimmy Williams (Week 13)
		S Ronnie Heard (Week 8) LB Julian Peterson (Week 10)	
2002	DD Town, lookson (Mook 1)	S Tony Parrish (Week 14)	I/D Codrio Wilson (Mook 0)
2003	RB Terry Jackson (Week 1) QB Jeff Garcia (Week 14)	CB Ahmed Plummer (Week 5) S Tony Parrish (Week 16)	KR Cedric Wilson (Week 9)
2004 2005	QB Tim Rattay (Week 5)	DE Bryant Young (Week 1)	K Joe Nedney (Week 8)
2006	RB Frank Gore (Week 5)	LB Brandon Moore (Week 9)	1 000 Hodiloy (Wook o)
2007	RB Frank Gore (Week 11) RB Frank Gore (Week 12)	CB Walt Harris (Week 17)	
2008 2009	QB Shaun Hill (Week 11) RB Frank Gore (Week 2)		
	RB Frank Gore (Week 14)	100 111 1111111111111111111111111111111	MD T 10' 1 (M 1 1)
2011		LB Patrick Willis (Week 5)	WR Ted Ginn Jr. (Week 1) P Andy Lee (Week 15)
			K David Akers (Week 16) K David Akers (Week 17)
2012	QB Alex Smith (Week 8)	LB Patrick Willis (Week 4)	P Andy Lee (Week 7)
2013	QB Colin Kaepernick (Week 15) WR Anquan Boldin (Week 1)	LB Aldon Smith (Week 11) CB Tramaine Brock (Week 5)	P Andy Lee (Week 7)
	, , , ,	,	K Phil Dawson (Week 14) K Phil Dawson (Week 17)
2014		S Antoine Bethea (Week 4)	K Phil Dawson (Week 5)
2017		LB Chris Borland (Week 11)	K Robbie Gould (Week 13)
			K Robbie Gould (Week 15)
2018			K Robbie Gould (Week 2) P Bradley Pinion (Week 9)
2019	QB Jimmy Garoppolo (Week 14)	DL Nick Bosa (Week 5)	K Robbie Gould (Week 15) P Mitch Wishnowsky (Week 9)
	, ,	DL Nick Bosa (Week 8) LB Fred Warner (Week 12)	K Robbie Gould (Week 16)
2020		LB Fred Warner (Week 12)	K Robbie Gould (Week 12)





The San Francisco 49ers franchise is arguably one of the most fabled in sports history. With the multitude of memories that the team's history holds, a place to honor and capture these tremendous times and legendary figures only seems appropriate.

During the 2009 offseason, the San Francisco 49ers and the York family proudly introduced the creation of the Edward J. DeBartolo Sr. 49ers Hall of Fame, named in honor of the beloved patriarch of the storied franchise. The 49ers Hall of Fame was established to recognize players, administrators and coaches who have made exceptional contributions to the organization.

A week after the creation of the new 49ers Hall of Fame, team President & CEO Jed York announced the name of its inaugural inductee, his uncle, Edward J. DeBartolo Jr., known as "Mr. D" to most close to the 49ers family. He was then officially inducted during halftime of the team's home opener versus the Seattle Seahawks on September 20, 2009.

Being inducted into the 49ers Hall of Fame is no easy task, and the selection process reflects the level of honor which it bestows. As a prerequisite for induction, all 49ers Hall of Fame candidates must have displayed one or more of the following qualifications: outstanding production and performance on the field, key contributions to the team's success, and/or the embodiment of the spirit and essence of the San Francisco 49ers.

A number of players and coaches have already been recognized in various ways throughout the years for their contributions to the game of professional football and the 49ers organization. Accordingly, the franchise has automatically enshrined members of the 49ers family who have either had their jersey numbers already retired by the organization or have been selected to the Pro Football Hall of Fame in Canton, Ohio. These players include: John Brodie, Dwight Clark, Fred Dean, Jimmy Johnson, John Henry Johnson, Charlie Krueger, Ronnie Lott, Hugh McElhenny, Joe Montana, Leo Nomellini, Joe Perry, Bob St. Clair, Y.A. Tittle, Bill Walsh, Dave Wilcox and Steve Young.

During Alumni Weekend on October 11, 2009 against the Atlanta Falcons, the 49ers honored the automatic enshrinement of the above players during halftime of the game.

The 49ers organization will enshrine new members each season.

JOHN BRODIE

Quarterback, 1957-73 49ers Hall of Fame Inductee: 2009

Holds the team record with 17 years of service. Ranks second in team history with 31,548 passing yards and third with 214 touchdown passes. Guided the 49ers to back-to-back NFC Championship games in 1970 and 1971. Was named NFL Most Valuable Player in 1970. Born August 14, 1935 in San Francisco, CA.



DWIGHT CLARK


Wide Receiver, 1979-87

49ers Hall of Fame Inductee: 2009

Drafted by the 49ers in the 10th round (249th overall) of the 1979 NFL Draft, Clark spent his entire nine-year playing career with San Francisco (1979-87), appearing in 134 regular season games, the third-most among 49ers wide receivers, and registered 506 receptions for 6,750 yards (13.3 average) and 48 touchdowns. He also appeared in nine postseason contests, adding 48 receptions for 726 yards and three touchdowns while helping to bring the first two



Super Bowl championships to the 49ers organization.



ROGER CRAIG

Running Back, 1983-90

49ers Hall of Fame Inductee: 2011

A member of three Super Bowl Championship teams, Craig ranks third in franchise history with 7,064 rushing yards and first in career rushing attempts (1.686). He also ranks third in franchise history in receptions (508) and total touchdowns (66). Craig became the first running back in NFL history to register 1,000 rushing yards and 1,000 receiving yards in a single season (1,050 rushing yards and 1,016 receiving yards in 1985). He was also selected to the Pro Bowl four times. Born July 10, 1960 in Davenport, IA.



FRED DEAN


Defensive End, 1981-85 49ers Hall of Fame Inductee: 2009 **Pro Football Hall of Fame Inductee: 2008**



One of the first true pass-rushers in the game, Dean's revolutionary play made an immediate impact upon joining the 49ers in a 1981 mid-

season trade. Went on to help the 49ers win Super Bowl XVI and Super Bowl XIX. Recorded 93.5 sacks in career, including 40 sacks in five seasons with 49ers to rank 7th on team's all-time list. Posted career-high 17.5 sacks in 1983. Was

a four-time Pro Bowler (1979-81, 83) and All-Pro (1979-81, 83). Earned UPI's NFC Defensive Player of the Year (1981). Born February 24, 1952 in Arcadia, LA.



EDWARD J. DeBARTOLO JR.

Owner, 1977-2000 49ers Hall of Fame Inductee: 2009 **Pro Football Hall of Fame Inductee: 2016**



Widely regarded as one of the most successful owners in the history of pro sports after taking over the 49ers in 1977. In 23 years at the

helm, guided 49ers to a 22-11 postseason record and 13 division titles as San Francisco became first franchise in NFL history to win five Super Bowl Championships (1981, '84, '88, '89 and '94). The 49ers reached the playoffs on 16



occasions during DeBartolo's final 18 seasons as owner, posting a 207-72-1 regular season record. Born November 6, 1946 in Youngstown, OH.



CHARLES HALEY

Linebacker, 1986-91, '99 49ers Hall of Fame Inductee: 2015 Pro Football Hall of Fame Inductee: 2015



One of only a few players in NFL history to have won five Super Bowl Championships (XXIII, XXIV, XXVII, XXVIII, XXX). Originally drafted by the 49ers

in the fourth round (96th overall) of the 1986 NFL Draft from James Madison University, he played two stints for the 49ers, re-joining the team in the 1998 postseason following five seasons with the Dallas Cowboys. He appeared in a total of 106 regular sea-



son games (63 starts) with San Francisco. During his 12-year NFL career, Haley was a five-time Pro-Bowler (1988, 1990-91, 1994-95), two-time First-Team All-Pro (1991, 1994) and was twice named NFC Defensive Player of the Year (1990, 1994). He finished with 100.5 career sacks, registering 10-or-more sacks six times during his career. He also either led or shared the team lead for sacks in each season he played for San Francisco, including 12 sacks as a rookie and a career-high and NFC-leading 16 sacks in 1990. His 66.5 sacks as a 49er rank second in franchise history. He holds the Super Bowl record with 4.5 sacks and his 11 postseason sacks rank tied for fifth in NFL history. Born January 6, 1964 in Gladys, VA.

JIMMY JOHNSON

Cornerback, 1961-76 49ers Hall of Fame Inductee: 2009 Pro Football Hall of Fame Inductee: 1994



Starter on both offense and defense at UCLA. Began 49ers career as a defensive back, moved to offense, then stayed at DB in his third season.

Intercepted 47 passes for 615 yards, including five his rookie year. As a receiver in 1962 he caught 34 passes for 627 yards and four touchdowns. Recognized as one of the best man-to-man defenders in NFL history. Played in five Pro Bowls and twice won



the prestigious Len Eshmont Award selected by his teammates for inspirational play. Born March 31, 1938 in Dallas, TX.

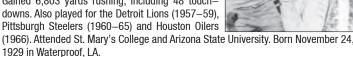
JOHN HENRY JOHNSON

Fullback, 1954-56 49ers Hall of Fame Inductee: 2009 Pro Football Hall of Fame Inductee: 1987



Was a member of what's been noted as the finest backfield in NFL history. The foursome known as "The Million Dollar Backfield" and "The Fabulous

Foursome" included three other Hall of Famers-QB Y.A. Tittle and RBs Joe Perry and Hugh McElhenny. Gained 6,803 yards rushing, including 48 touchdowns. Also played for the Detroit Lions (1957-59), Pittsburgh Steelers (1960-65) and Houston Oilers



CHARLIE KRUEGER

Defensive Tackle, 1959-73 49ers Hall of Fame Inductee: 2009

Two-time Pro Bowl defensive tackle (1960, 1964). Received All-Pro recognition in 1960, 1965 and 1966. Had jersey retired in 1974.




RONNIE LOTT

Defensive Back, 1981-90 49ers Hall of Fame Inductee: 2009 **Pro Football Hall of Fame Inductee: 2000**



Known as one of the most ferocious and feared players in NFL history. Played in 10 Pro Bowls and won four Super Bowl Cham-

pionships. Earned All-Pro honors at three different positions: cornerback, free safety and strong safety. Registered 1,161 career tackles, including five seasons with at least 100 tackles. Ranks tied for 6th in NFL history with 63



interceptions. Led the league in interceptions in 1986 and 1991 and returned five interceptions for touchdowns. Tied for the NFL record for postseason interceptions with nine. Named to the 75th Anniversary All-Time team, 1980's All-Decade team and Super Bowl Silver Anniversary team. Born May 8, 1959 in Albuquerque, NM.

HUGH McELHENNY

Halfback, 1952-60

49ers Hall of Fame Inductee: 2009 **Pro Football Hall of Fame Inductee: 1970**



One of only three players to gain over 11,000 yards carrying the ball. Scored 60 career touchdowns, 38 rushing, including a

42-yard touchdown run on his first pro play in preseason. In 1952 McElhenny had the longest punt return (94) and longest play from scrimmage (89). Scored two touchdowns in first Pro Bowl after his rookie year. Also played for Min-



nesota Vikings (1961-62), New York Giants (1963) and Detroit Lions (1964). Played college football at University of Washington. Born December 31, 1928 in Los Angeles, CA.

JOHN McVAY

San Francisco 49ers, 1979-2003 49ers Hall of Fame Inductee: 2013

His commitment and contributions to the 49ers help to form the rich traditions the team strives to carry on today. Played an integral role in the great success the franchise has achieved, helping to construct teams responsible for five Super Bowl victories, Joined the 49ers in 1979 as the team's Director of Player Personnel and went on to spend 21 seasons with the franchise. Among the many roles he filled throughout his tenure, served as Vice President and



General Manager from 1983–1994 before retiring in 1995. Rejoined the 49ers in 1999 and served as Vice President/Director of Football Operations through the 2003 season. Born January 5, 1931 in Bellaire, OH.



Joe Montana

Quarterback, 1979-92 49ers Hall of Fame Inductee: 2009 **Pro Football Hall of Fame Inductee: 2000**



Solidified his place in pro sports annals with numerous NFL re-HILLEFINE cords and a legendary reputation as a leader. Finished his career with

40.551 vards passing and 273 touchdowns. Ranks second in team history with a 92.3 career passer rating and 62.3 completion percentage. Led league in passing in 1987 and '89. Won back-to-back NFL MVP awards in 1989 and



'90. Named Sports Illustrated Sportsman-of-the-Year in 1990. Named Super Bowl MVP three times. Directed team to the playoffs 12 times and boasts a 95.6 passer rating in 23 postseason games. Holds NFL postseason record for touchdowns (45), while ranking second in 300-yard passing games (6), completions (460), attempts (734) and yards gained (5,772). Born June 11, 1956 in New Eagle, PA.

TONY AND VIC MORABITO

Founder/Owners, 1946-64

49ers Hall of Fame Inductee: 2010

Founder Tony Morabito (1946-1957) and Co-Owner Vic Morabito (1950-1964). The founding family and original owners of the San Francisco 49ers. Tony Morabito established the Bay Area's first major league professional sports franchise when the 49ers played their first season in 1946. The brothers from San Francisco transitioned the team from an upstart in the All-American Foot-



ball Conference to a major NFL franchise in 1950. Signed future Pro Football Hall of Famers Joe Perry, Hugh McElhenny, John Henry Johnson, Y.A. Tittle, Bob St. Clair, Leo Nomellini and Jimmy Johnson and also attracted the likes of R.C. Owens, John Brodie, Charlie Krueger, Billy Wilson and many other top talents during their tenure. After Tony's passing in 1957, Vic retained control of the organization until his own death in 1964. Throughout both the AAFC and the NFL, the 49ers went 128-110-6 during Tony and Vic Morabito's era (including a trip to the AAFC Championship Game in 1949 and the NFC playoffs in 1957) and became one of the NFL's premier franchises.

LEO NOMELLINI

Defensive Tackle, 1950-63 49ers Hall of Fame Inductee: 2009 Pro Football Hall of Fame Inductee: 1969



Was the first ever draft choice after the 49ers joined the NFL. Played every 49ers game for 14 seasons. Altogether, he played in 174 con-

secutive regular season games, including 10 trips to the Pro Bowl, and played in 266 contests. "The Lion" became one of the few to be named to an All-NFL team on both offense and defense. Retired at age 39. Played college ball at the University of Minnesota. Born June 19, 1924 in Lucca, Italy.



R.C. OWENS

Wide Receiver, 1957-61 49ers Hall of Fame Inductee: 2011

An eight-year NFL veteran, R.C. "Alley Oop" Owens spent his first five seasons as a member of the 49ers, totaling 177 receptions for 2,939 yards and 20 touchdowns with San Francisco. His most productive year came in 1961 when he started all 14 games, caught 55 passes for 1,032 yards and scored five touchdowns. A former college basketball star, Owens transferred his skills over to the football field and was notorious for out-leaping defensive backs for high



arching passes from QB Y.A. Tittle. Thus, the origin of the term "Alley Oop" was created, and later became more well-known from its use in basketball. A free agent in 1962, Owens went on to play with the Baltimore Colts and New York Giants, before retiring following the 1964 season. After his playing career ended, Owens spent more than two decades working for the 49ers. In that time, he held various positions for the team, including Director of Training Camp and Director of Alumni Relations. Born November 12, 1934 in Shreveport, LA.

TERRELL OWENS

Wide Receiver, 1996-2003 49ers Hall of Fame Inductee: 2019 **Pro Football Hall of Fame Inductee: 2018**



Originally selected by the 49ers in the third round (89th overall) of the 1996 NFL Draft out of the University of Tennessee at Chattanooga, Ow-

ens played in 121 games (107 starts) and registered 8,572 receiving yards and 81 touchdowns on 592 receptions, while also adding 21 rushing attempts for 162 yards and two touchdowns in his eight seasons with San Francisco (1996-03).



He started all nine postseason games in which he appeared with the organization and hauled in 39 receptions for 554 yards and four touchdowns. Ranks second in franchise history in receptions (592), receiving yards (8,572), receiving touchdowns (81), games with 100-or-more receiving yards (25) and 1,000yard seasons (five), trailing only Edward J. DeBarolo Sr. 49ers Hall of Famer and Pro Football Hall of Fame member Jerry Rice in each category. Attended University of Tennessee at Chattanooga. Born December 7, 1973 in Alexander City, AL.

JOE PERRY

Fullback, 1948-60, '63 Kicking Coach/Game Scout, 1968-69 49ers Hall of Fame Inductee: 2009 **Pro Football Hall of Fame Inductee: 1969**



Was first player in NFL history to gain 1,000 yards in two consecutive seasons. His 9,723 rushing yards, in the AAFC and NFL com-

bined, placed him second only to Jim Brown when he retired. Finished career with 12,505 combined yards. Nicknamed "The Jet" because of his quick starts. Also played for the Baltimore



Colts (1961-62), Attended Compton Junior College, Born January 22, 1927 in Stevens, AR.



TOM RATHMAN

Fullback, 1986-93

Running Backs/Assistant Tight Ends Coach. 1996

Running Backs Coach, 1997-2002, 2009-16 49ers Hall of Fame Inductee: 2017

Originally selected by the 49ers in the third round (56th overall) of the 1986 NFL Draft, in eight seasons with the club (1986-93), Rathman played in 115 games (91 starts) and rushed for 1,902 yards and 26 touchdowns on 516 carries, while adding 294 receptions for 2,490 yards and eight touchdowns. A member of two Super Bowl Championship teams (Super Bowl XXIII & XXIV), Rathman also appeared in 14 postseason games (10 starts) and rushed for 287 yards and four touchdowns on 64 attempts in addition to 38 receptions for 327 and one touchdown. Following his playing career, Rathman returned to the 49ers late in the 1996 season as the team's running backs/assistant tight ends coach. In 1997, he was named the team's running backs coach, a position he held for six seasons (1997-2002). After spending three seasons away from the organization, Rathman returned to the 49ers to coach the running backs in 2009, a position he held for eight seasons (2009-16). Born October 7, 1962 in Grand Island, NE.





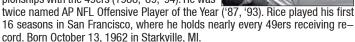
JERRY RICE

Wide Receiver, 1985-2000 49ers Hall of Fame Inductee: 2010 **Pro Football Hall of Fame Inductee: 2010**



Considered the best wide receiver in NFL history, Rice holds 14 regular season records and 10 postseason records. Among them, he is the all-

time leader in career receptions (1,549), receiving yards (22,895) and touchdown receptions (197). Rice, a 10-time All-Pro was selected to 13 Pro Bowls and won three Super Bowl championships with the 49ers (1988, '89, '94). He was



GEORGE SEIFERT

Secondary Coach, 1980-82 Defensive Coordinator, 1983-88 Head Coach, 1989-96 49ers Hall of Fame Inductee: 2014


Spent 17 seasons with the 49ers after joining the franchise in 1980 as the team's secondary coach before being promoted to head coach in 1989. In his eight seasons as head coach of the 49ers, Seifert produced a 98-30 regular season record (.766) and collected two Super Bowl victories. Seifert is one of three coaches in NFL history to win a Super Bowl during his rookie campaign. Born January 22, 1940 in San Francisco, CA.



GORDY SOLTAU

Wide Receiver, 1950-58 49ers Hall of Fame Inductee: 2012

Played both kicker and wide receiver for San Francisco, retiring as the franchise's all-time leading scorer with 644 points. Played all 9 NFL seasons with the 49ers, missing just 2 games from 1950-58. Led the 49ers in scoring each year and led the NFL in scoring in 1952 and 1953. Earned 3 Pro Bowl Selections from 1951-53. In 1951, ranked 2nd in the NFL with 59 receptions for 826 receiving yards. Soltau finished his career with 249 receptions for 3,487 yards



and 25 touchdowns. Converted 70-of-139 field goals for 303 points. Prior attending college in the Office of Strategic Services, an elite branch of the Navy, where he was one of the first combat divers during World War II. Played college ball at Minnesota. Born January 25, 1925 in Duluth, MN.

BOB ST. CLAIR

Tackle, 1953-64 49ers Hall of Fame Inductee: 2009 Pro Football Hall of Fame Inductee: 1990



Exceptional offensive lineman. Also played goal line defense and blocked 10 field goals in 1956. Once lost five teeth when blocking

a punt. Earned All-NFL honors three times and made five Pro Bowl appearances. Attended University of San Francisco and Tulsa. Born February 18, 1931 in San Francisco, CA.



JOHN TAYLOR

Wide Receiver, 1986-95 49ers Hall of Fame Inductee: 2021

Spent his entire 10-year career (1986-95) with the 49ers. Selected to the Pro Bowl in 1988 and 1989 and was a member of three Super Bowl Championship teams (Super Bowl XXIII, Super Bowl XXIV and Super Bowl XXIX). A member of the franchise's Ten-Year Club, Taylor was also the recipient of the team's Len Eshmont Award in 1991, Appeared in 121 games (102 starts) and finished his career with 347 receptions for 5,598 yards, and 43 touchdowns to go along



with 149 punt returns for 1,517 yards and two touchdowns. Attended Delaware State University. Born March 31, 1962 in Pennsauken, NJ.

Y.A. TITTLE

Quarterback, 1951-60 Offensive Consultant, 1965-69 49ers Hall of Fame Inductee: 2009 Pro Football Hall of Fame Inductee: 1971



Had 17 years of NFL experience, finishing his career with 33,070 passing yards and 281 touchdowns (39 rushing). Won NFL Most Valu-

able Player Award in 1961 and '63. Threw 33 touchdown passes and a career-high 3,224 yards in 1962. In '63 he threw 36 touchdowns, completing 60.2 percent of his passes. Also



played for the Baltimore Colts (1948-50) and the New York Giants (1961-64). Played college ball at Lousiana State University. Born October 24, 1926 in Marshall, TX.



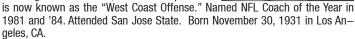
BILL WALSH

Head Coach, 1979-88 General Manager, 1979-82 General Manager/VP, 1999-2000 49ers Hall of Fame Inductee: 2009 Pro Football Hall of Fame Inductee: 1993



Led "The Team of the '80s" to three Super Bowl titles (XVI, XIX, XXIII) in 10 years. Compiled a .617 winning percentage with a 102-63-1 mark

that included 10 wins in 14 postseason games. Notorious for his reputation of being an outstanding offensive coach, Walsh developed what





Linebacker, 1964-74 49ers Hall of Fame Inductee: 2009 **Pro Football Hall of Fame Inductee: 2000**



Nicknamed "The Intimidator" by coaches and teammates for his tough, hard-nosed playing style. Considered to be one of the fin-

est outside linebackers to ever play the game. Earned seven Pro Bowl nominations and was a seven-time All-Pro selection. Was selected by his teammates as the Len Eshmont Award winner as the team's most inspirational and coura-



geous player in 1967. Had his best season as a professional in 1973, recording 104 tackles, 13 for loss, two interceptions, four forced fumbles and one fumble recovery. Born September 29, 1942 in Eugene, OR.

PATRICK WILLIS

Linebacker, 2007-14 49ers Hall of Fame Inductee: 2021

Spent all eight seasons of his NFL career with the 49ers. In addition to being named NFL Defensive Rookie of the Year in 2007, became the first player in 49ers history to be selected as an All-Pro in each of his first six seasons (First Team - 2007, 2009-12; Second Team - 2008). Named to the Pro Football Hall of Fame's 2010s All-Decade Team. A seven-time Pro Bowl selection, was also a two-time recipient of the Bill Walsh Award. Started all 112 games in which



he appeared and registered 1,225 tackles, 20.5 sacks, eight interceptions (returning two for touchdowns), 16 forced fumbles, five fumble recoveries and 53 passes defensed. Also started all eight playoff games and registered 84 tackles, 2.0 sacks, one interception, one fumble recovery and two passes defensed. Attended the University of Mississippi. Born January 25, 1985 in Bruceton, TN.

BRYANT YOUNG

Defensive Tackle, 1994-07 49ers Hall of Fame Inductee: 2020

Originally selected by San Francisco seventh overall in the 1994 NFL Draft, Young spent his entire 14-year career with the 49ers, starting all 208 games in which he appeared and registering 774 total tackles, 27 passes defensed, eight forced fumbles, six fumble recoveries and 89.5 sacks, which ranks first in franchise history since sacks became an official statistic in 1982. Young's 208 games played are tied for the third-most in franchise history and the



most among 49ers defensive linemen. He also started all 11 postseason games in which he appeared and notched 37 total tackles, six passes defensed, one forced fumble and 3.0 sacks. Young was a member of San Francisco's Super Bowl XXIX championship team. He earned the NFL Defensive Rookie of the Year in 1994 and was also a four-time All-Pro (1996, 1998-99, 2001) and Pro Bowl (1997, 2000, 2002-03) selection and named the NFL Comeback Player of the Year in 1999. Young was named the recipient of the Len Eshmont Award eight times (1996, 1998-00, 2004-07), the most in franchise history, and was also the recipient of the Bill Walsh Award in 2004 and the Ed Block Courage Award in 2005. Born January 27, 1972 in Chicago Heights, IL.

STEVE YOUNG

Quarterback, 1987-99 49ers Hall of Fame Inductee: 2009 **Pro Football Hall of Fame Inductee: 2005**



One of the greatest quarterbacks in NFL history, standing as the 3rd most accurate passer in league history and possessing an out-

standing 96.8 quarterback rating. Dominating arm strength and mobility yielded 232 regular season touchdown tosses and 4,239 rushing yards during his years at Tampa Bay (1985-86) and San Francisco (1987-99). Recorded 28, 300-vard passing games during his prolific ca-



reer. His 43 rushing touchdowns are the most by a quarterback in NFL history. Was a two-time NFL Most Valuable Player (1992 & 1994) and Super Bowl XXIX MVP. Earned 7 consecutive Pro Bowl nominations (1992-98) and was All-Pro (1992–94). His six touchdown passes in Super Bowl XXIX victory over San Diego stands as a Super Bowl record. Born October 11, 1961 in Salt Lake City, UT.



49ERS IN PRO FOOTBALL HALL OF FAME

POS	<u>PLAYER</u>	EARS ON 49ERS	YEAR INDUCTED	POS	<u>PLAYER</u>	YEARS ON 49ERS	YEAR INDUCTED
G/T	Larry Allen	2006-07	2013	QB	Joe Montana	1979-92	2000
WR	Isaac Bruce	2008-09	2020	WR	Randy Moss	2012	2018
DE	Fred Dean	1981-85	2008	DT	Leo Nomellini	1950-63	1969
Owner	Edward J. DeBartolo J	r. 1977–2000	2016	WR	Terrell Owens	1996-2003	2018
DE	Richard Dent	1994	2011	FB	Joe Perry	1946-60, '63	1969
LB	Chris Doleman	1996-98	2012	WR	Jerry Rice	1985-2000	2010
DB	Tony Dungy	1979	2016	CB	Deion Sanders	1994	2011
LB	Kevin Greene	1997	2016	RB	O.J. Simpson	1978-79	1985
LB	Charles Haley	1986-91, '99	2015	T	Bob St. Clair	1953-63	1990
WR	Bob Hayes	1975	2009	QB	Y.A. Tittle	1951-60	1971
LB	Rickey Jackson	1994-95	2010	Coach	Bill Walsh	1979-88	1993
CB	Jimmy Johnson	1961-76	1994	LB	Dave Wilcox	1964-74	2000
FB	John Henry Johnson	1954-56	1987	S	Rod Woodson	1997	2009
DB	Ronnie Lott	1981-90	2000	QB	Steve Young	1987-99	2005
HB	Hugh McElhenny	1952-60	1970				

49ERS RETIRED JERSEYS



QB Steve Young—Played for the 49ers from 1987–99 standing as the most accurate passer in league history with a 96.8 quarterback rating...Totaled 221 regular season touchdown passes and 3,581 rushing yards with the 49ers....His 43 rushing touchdowns are the most by a quarterback in NFL history...Was a two—time NFL Most Valuable Player (1992 & 1994) and Super Bowl XXIX MVP...Earned seven consecutive Pro Bowl nods (1992–98) and was All—Pro (1992–94). Inducted into Pro Football Hall of Fame in 2005...Had jersey retired in 2008.



QB John Brodie—Played for the 49ers from 1957–73...Holds the team record with 17 years of service...Ranks second in team history with 31,548 passing yards and third with 214 touchdown passes... Guided the 49ers to back—to—back NFC Championship games in 1970 and 1971...Was named NFL Most Valuable Player in 1970... Had jersey retired in 1973.



QB Joe Montana—Played for the 49ers from 1979–92...Led San Francisco to four Super Bowl Championships (1981, 1984, 1988, 1989)...Holds team records with 35,124 passing yards and 244 touchdown passes...Selected to eight Pro Bowls, including seven with the 49ers...Named NFL Most Valuable Player four times (1981, 1984, 1989, 1990) and Super Bowl MVP three times (XVI, XIX, XXIV)... Had jersey retired in 1997...Inducted into Pro Football Hall of Fame in 2000.



RB Joe Perry—Played 14 years in two stints for the 49ers from 1948–60 and 1963...Finished career as team's all-time leading rusher with 7,344 yards...Scored 351 points, including team-record 50 rushing touchdowns, during career...Led team in rushing eight seasons, including seven consecutive (1949–55)...Named NFL Player–of–the–Year by UPI in 1954 and 1955...Inducted into Pro Football Hall of Fame in 1969...Had jersey retired in 1971.



DB Jimmy Johnson—Played for the 49ers from 1961–76...Holds team record with 212 games played during career...Finished with 47 interceptions to rank second in team history...Selected to five Pro Bowls and named Len Eshmont Award winner twice...Played wide receiver in second season before becoming full—time defensive back in 1963...Named first—team All—Pro four times (1969, 1970, 1971, 1972)...Had jersey retired in 1977...Inducted into Pro Football Hall of Fame in 1994.



RB Hugh McElhenny—Played for the 49ers from 1952–60... Rushed for 4,288 yards on 877 carries and 35 touchdowns for San Francisco...Was named NFL Player of the Year and NFL Rookie of the Year in 1952...Selected to five Pro Bowls...Led team in rushing in 1956 and 1957...Inducted into Pro Football Hall of Fame in 1970... Had jersey retired in 1971.



S Ronnie Lott—Played for the 49ers from 1981–90...Played in 10 Pro Bowls and won four Super Bowl titles...Earned All–Pro honors at three different positions—cornerback, free safety and strong safety...Registered 1,161 career tackles, including five seasons with 100–or—more tackles...Ranks fifth in NFL history with 63 career interceptions...Holds NFL postseason record with nine interceptions in career...Inducted into Pro Football Hall of Fame in 2000...Had jersey retired in 2003.



DT Charlie Krueger—Played for the 49ers from 1959–73...Two—time Pro Bowl defensive tackle (1960, 1964)...Received All—Pro recognition in the years 1960, 1965 and 1966...Had jersey retired in 1974



T Leo Nomellini—Played for the 49ers from 1950–63...Did not miss a game during his 14–year career, playing in 174 consecutive regular season games...Selected to 10 Pro Bowls...Was first—ever NFL draft choice by 49ers...Was first—team All—Pro six times and second—team choice three times...Inducted into Pro Football Hall of Fame in 1969...Had jersey retired in 1971.



T Bob St. Clair—Played for the 49ers from 1953–63...Exceptional offensive lineman...Also played goal line defense and blocked 10 field goals in 1956...One of the tallest players in team history at 6–9...Named to Pro Bowl five times...Earned All—NFL honors three times in career...Local product, attended University of San Francisco and Polytechnic High in San Francisco...Inducted into Pro Football Hall of Fame in 1990...Had jersey retired in 2001.



WR Jerry Rice—Played for the 49ers from 1985–2000...Holds 14 regular season records and 10 postseason records...Among them, he is the all—time leader in career receptions (1,549), receiving yards (22,895) and touchdown receptions (197)....A 10—time All—Pro, was selected to 13 Pro Bowls and won three Super Bowl championships with the 49ers (1988, 1989, 1994)...Twice named AP NFL Offensive Player of the Year (1987, 1993)...Played his first 16 seasons in San Francisco, where he holds nearly every 49ers receiving record...Had jersey retired in 2010.



WR Dwight Clark—Played for the 49ers from 1979–87...Finished with 506 receptions for 6,750 yards and 48 touchdowns...Ranks fourth on 49ers all–time receptions list and third in receiving yards...Two–time Pro Bowler (1981, 1982) and first–team All–Pro in 1982 and 1983...Had jersey retired in 1988.

2009 (JAN. 31, 2010)

Vernon Davis, TF

Andy Lee, P

*# Patrick Willis, LB

Frank Gore, RB

Justin Smith, DT

Patrick Willis, LB

Justin Smith, DT

David Akers, K

Frank Gore, RB

Andv Lee. P

Joe Stalev, T

2010 (JAN. 30, 2011)

2011 (JAN. 29, 2012)

Dashon Goldson, S

Brian Jennings, LS

Carlos Rogers, CB

Justin Smith, DT

Patrick Willis, LB

2012 (JAN. 27, 2013)

NaVorro Bowman, LB

Ahmad Brooks, LB

Dashon Goldson, S

Frank Gore, RB

Mike Iupati, G

Aldon Smith, LB

Justin Smith, DT

Donte Whitner, S

Patrick Willis, LB

% 49ers did not participate

as the team advanced to

2013 (JAN. 26, 2014)

NaVorro Bowman, LB

Ahmad Brooks, LB

Vernon Davis, TE

Justin Śmith, DT

Patrick Willis, LB

Antoine Bethea, S

Mike Iupati, G

Joe Staley, T

Joe Staley, T

None

2014 (JAN. 25, 2015)

2015 (JAN. 31, 2016)

NaVorro Bowman, LB

2016 (JAN. 29, 2017)

2017 (JAN. 28, 2018)

Frank Gore, RB

Mike Iupati, G

Fric Reid, S.

Joe Staley, T

Joe Staley, T

Super Bowl XLVII



PRO BOWL 49ERS

1950 (JAN. 14, 1951)

Frank Albert, QB Visco Grgich, G Leo Nomellini, T Norm Standlee, FB John Strzykalski, HB

1951 (JAN. 12, 1952)

Jim Cason, HB Ray Collins, T Leo Nomellini, T

Gordy Soltau, E

1952 (JAN. 10, 1953) Ed Henke, E

Bill Johnson, C Hugh McElhenny, HB Leo Nomellini, T Joe Perry, FB Gordy Soltau, E

1953 (JAN. 17, 1954)

- Bill Johnson, C Hugh McElhenny, HB Art Milchalik, G
- Leo Nomellini, T
- Joe Perry, FB
- Gordy Soltau, E Y.A. Tittle, QB

1954 (JAN. 16, 1955)

- Bruno Banducci, G Al Carapella, T Jim Cason, HB
- John Henry Johnson, HB
- Joe Perry, FB
- Y.A. Tittle, QB
- *+Billy Wilson, E

1955 (JAN. 15, 1956)

Dick Moegle, HB Bob Toneff, T

Billy Wilson, E

1956 (JAN. 13, 1957)

- Hugh McElhenny, HB Leo Nomellini, T Bob St. Clair, T
- Billy Wilson, E

1957 (JAN. 12, 1958)

Mary Matuszak, LB

- *+ Hugh McElhenny, HB Leo Nomellini, T
- Y.A. Tittle, QB
- Billy Wilson, E

1958 (JAN. 11, 1959)

Hugh McElhenny, HB Jerry Mertens, HB Leo Nomellini, T

- Bob St. Clair, T
- Billy Wilson, E

1959 (JAN. 17, 1960)

Dave Baker, HB Leo Nomellini, T

- Bob St. Clair, T
- J.D. Smith, FB Billy Wilson, E Abe Woodson, DHB

1960 (JAN. 15, 1961)

- Bruce Bosley, G Charlie Krueger, DT Leo Nomellini, T
- Bob St. Clair, T Abe Woodson, DHB

+ MVP

1961 (JAN. 14, 1962)

- Ted Connolly, G
- Eddie Dove, DHB Leo Nomellini, T
- Bob St. Clair, T Abe Woodson, DHB

1962 (JAN. 13, 1963)

- Tommy Davis, K Matt Hazeltine, LB
- J.D. Smith, FB Abe Woodson, DHB

1963 (JAN. 12, 1964)

Tommy Davis, K Abe Woodson, DHB

1964 (JAN. 10, 1965)

Matt Hazeltine, LB Charlie Krueger, DT Dave Parks, E

1965 (JAN. 16, 1966)

- Bruce Bosley, C
- John Brodie, QB John David Crow, HB
- Dave Parks, E
- Walt Rock, T Ken Willard, FB

1966 (JAN. 22, 1967)

- Bruce Bosley, C Howard Mudd. G
- Dave Parks, E Walt Rock, T John Thomas, T Dave Wilcox, LB Ken Willard, FB

1967 (JAN. 21, 1968)

Bruce Bosley, C

Howard Mudd, G

- 1968 (JAN. 19, 1969) Kermit Alexander, CB
- Clifton McNeil, E Howard Mudd, G
- Dave Wilcox, LB Ken Willard, FB

1969 (JAN. 18, 1970)

Elmer Collett, G Jimmy Johnson, CB Gene Washington, WR

Dave Wilcox, LB Ken Willard, FB

1970 (JAN. 24, 1971)

- John Brodie, QB Jimmy Johnson, CB
- Len Rohde, T Gene Washington, WR

Dave Wilcox, LB 1971 (JAN. 23, 1972)

- Forrest Blue, C Cedrick Hardman, DE
- Jimmy Johnson, CB
- Ted Kwalick, TE
- Bruce Taylor, CB Gene Washington, WR
- Vic Washington, RB Dave Wilcox, LB

* Starter # Voted as starter but did not play

1972 (JAN. 21, 1973)

- Forrest Blue, C
- Jimmy Johnson, CB
- Ted Kwalick, TE Woody Peoples, G
- Gene Washington, WR Dave Wilcox, LB

1973 (JAN. 20, 1974)

- Forrest Blue, C
- Ted Kwalick, TE Woody Peoples, G
- Dave Wilcox, LB Tom Wittum, P

1974 (JAN. 20, 1975)

Forrest Blue, C Jimmy Johnson, CB

Tom Wittum, P

1975 (JAN. 26, 1976)

Cedrick Hardman, DE

1976 (JAN. 17, 1977)

- Cleveland Elam. DT
- Tommy Hart, DE Dave Washington, LB Delvin Williams, RB

1977 (JAN. 23, 1978)

Cleveland Elam, DT

1978 (JAN. 29, 1979)

None

1979 (JAN. 27, 1980)

None

1980 (FEB. 1, 1981)

None

1981 (JAN. 31, 1982)

- Dwight Clark, WR Randy Cross, G Fred Dean, DE
- Dwight Hicks, S Ronnie Lott, CB
- Joe Montana, QB

1982 (FEB. 6, 1983)

- Dwight Clark, WR
- Randy Cross, G Dwight Hicks, S Ronnie Lott. CB

1983 (JAN. 29, 1984)

Fred Dean, DE

Dwight Hicks, S Ronnie Lott, CB Joe Montana, QB

49ers Coaching Staff 1984 (JAN. 27, 1985)

- Randy Cross, G
- Keith Fahnhorst, T Dwight Hicks, S
- Ronnie Lott. CB
- Joe Montana, QB Fred Quillan, C Keena Turner, LB Wendell Tyler, RB Carlton Williamson, S

Eric Wright, CB 1985 (FEB. 2, 1986)

- Michael Carter, NT
- Roger Craig, FB *# Joe Montana, QB
- Fred Quillan, C Carlton Williamson, S
- *# Eric Wright, CB

1986 (FEB. 1, 1987)

- Ronnie Lott, S
- Jerry Rice, WR

1987 (FEB. 7, 1988)

- Michael Carter, NT Roger Craig, RB
- Ronnie Lott, S
- Joe Montana, QB

Jerry Rice, WR

- 1988 (JAN. 29, 1989) Michael Carter, NT Roger Craig, RB
- Charles Haley, LB-DE
- Ronnie Lott. S Jerry Rice, WR

John Taylor, WR

- 1989 (FEB. 4, 1990) Roger Craig, RB Ronnie Lott, S
- Guy McIntyre, G Joe Montana, QB

Jerry Rice, WR John Taylor, WR

- 1990 (FEB. 3, 1991)
- Charles Haley, LB-DE Ronnie Lott, S
- Guy McIntyre, G *# Joe Montana, QB
- Jerry Rice, WR 49ers Coaching Staff

- 1991 (FEB. 2, 1992) Charles Haley, LB-DE
- Guy McIntyre, G

Jerry Rice, WR

- 1992 (FEB. 7, 1993) Pierce Holt, DI
- Brent Jones, TE Guy McIntyre, G
- Jerry Rice, WR Steve Wallace, T Ricky Watters, RB

Steve Young, QB 49ers Coaching Staff

- 1993 (FEB. 6, 1994) Harris Barton, T
- Brent Jones, TE Tim McDonald, SS
- Guy McIntyre, G Jerry Rice, WR Jesse Sapolu, C Ricky Watters, RB Steve Young, QB

49ers Coaching Staff

- 1994 (FEB. 5, 1995) Merton Hanks, FS
- Brent Jones, TE Tim McDonald, SS
- Bart Oates, C
- Jerry Rice, WR Deion Sanders, CB Jesse Sapolu, G Dana Stubblefield, DT
- Ricky Watters, RB Steve Young, QB

1995 (FEB. 4, 1996)

- Eric Davis, CB
- Merton Hanks, FS Brent Jones, TE Tim McDonald, SS Ken Norton Jr., LB Bart Oates, C
- *+ Jerry Rice, WR
- Dana Stubblefield, DT Lee Woodall, LB

Steve Young, QB 1996 (FEB. 2, 1997)

- Merton Hanks, FS
- Jerry Rice, WR
- Bryant Young, DT Steve Young, QB

1997 (FEB. 1, 1998)

- Chris Doleman, DE
- Kevin Gogan, G Merton Hanks, FS
- Ken Norton, Jr., LB Dana Stubblefield, DT Lee Woodall, LB Steve Young, QB

1998 (FEB. 7. 1999)

- Garrison Hearst, RB
- Kevin Gogan, G
- Jerry Rice, WR Steve Young, QB Winfred Tubbs, LB

1999 (FEB. 6, 2000)

Lance Schulters, S Bryant Young, DT

2000 (FEB. 4, 2001)

Jeff Garcia, QB Charlie Garner, RB Terrell Owens, WR

2001 (FEB. 9, 2002)

- Ray Brown, G Jeff Garcia, QB Garrison Hearst, RB
- Jeremy Newberry, C Terrell Owens, WR

Bryant Young, DT

- 2002 (FEB. 2, 2003) Jeff Garcia, QB
- Jeremy Newberry, C Terrell Owens, WR

Julian Peterson, LB Ron Stone, G Bryant Young, DT

2003 (FEB. 8, 2004) Fred Beasley, FB Terrell Owens, WR

Julian Peterson, LB 2004 (FEB. 13, 2005)

Brian Jennings, need player

2005 (FEB. 12, 2006) None

2006 (FEB. 10, 2007) Frank Gore, RB Larry Allen, G

Walt Harris, CB 2007 (FEB. 10, 2008)

- Patrick Willis, LB Andy Lee, P
- 2008 (FEB. 8, 2009) Patrick Willis, LB

Kyle Juszczyk, FB Joe Staley, T 2018 (JAN. 27, 2019)

DeForest Buckner, DL Kyle Juszczyk, FB

George Kittle, TE

- 2019 (JAN. 26, 2020)
- Nick Bosa, DL
- Kyle Juszczyk, FB George Kittle, TE Richard Sherman, CB
- 2020 (JAN. 31, 2021) Kyle Juszczyk, FB
- Fred Warner, LB Trent Williams, T



ALL-PRO 49ERS

- 1946 Alyn Beals E (First Team UPI, AAFC), Bruno Banducci G (First Team UPI, NYN, AAFC), Frank Albert QB (First Team NYN), Norm Standlee F (Second Team UPI, NYN, AAFC), Garland Gregory G (Second Team NYN)
- 1947 Bruno Banducci G (First Team AP, NYN, CO, AAFC), Bob Bryant T (First Team CB), Alyn Beals E (Second Team CB, AAFC), John Woudenberg T (Second Team AP, AAFC), John Stryzykalski H (Second Team AAFC), Norm Standlee F (Second Team AAFC), Garland Gregory G (Second Team CB)
- 1948 Alyn Beals E (First Team UPI, NYN, AAFC), John Strzykalski H (First Team UPI, NYN, AAFC), John Woudenberg T (First Team NYN), Riley Matheson G (Second Team NYN, AAFC), Frank Albert QB (First Team SN, SP, NYN), Bruno Banducci G (Honorable Mention AP, SN)
- 1949 Alyn Beals E (First Team UPI, NYN, IN, AAFC) Visco Grgich G (First Team UPI, NYN, AAFC), Joe Perry B (First Team UPI, NYN, AAFC), Frank Albert QB (First Team AAFC), John Woudenberg T (Honorable Mention UPI), Bruno Banducci G (Honorable Mention UPI), Bill Johnson C (Honorable Mention UPI), Jim Cason H (First Team IN), Jim Strzykalski H (Honorable Mention UPI)
- 1950 John Strzykalski H (Second Team AP), Visco Grgich G (Honorable Mention AP, UPI), Frank Albert QB (Honorable Mention AP), Joe Perry F (Honorable Mention AP)
- 1951 Leo Nomellini T (First Team AP) Gordy Soltau E (Second Team UPI), Bruno Banducci G (Second Team AP, UPI), Joe Perry F (Honorable Mention AP)
- 1952 *1 Hugh McElhenny HB (First Team AP, UPI, NYN), Leo Nomellini DT (First Team AP, UPI, NYN), Gordy Soltau E (First Team AP, UPI, NYN), Bob Toneff T (Second Team AP, UPI, NYN), Bruno Banducci G (First Team NYN), Bill Johnson C (Second Team AP, NYN), Joe Perry RB (Honorable Mention AP, UPI), Ed Henke DE (Second Team UPI, NYN), Visco Grgich G (Honorable Mention UPI), Hardy Brown LB (Second Team NYN), Lowell Wagner DB (Second Team NYN), Jim Cason DB (Honorable Mention AP)
- 1953 Bruno Banducci G (First Team UPI), Hugh McElhenny HB (First Team AP, UPI, NYN), Leo Nomellini DT (First Team AP, UPI, NYN, PFD), Joe Perry FB (First Team AP, UPI, NYN, PFD), Gordy Soltau E (Second Team UPI), Bob St. Clair T (Second Team UPI), Bill Johnson C (Second Team UPI), Y.A. Tittle QB (Honorable Mention AP), Charley Powell DE (Honorable Mention), Art Michalik G (Second Team NYN), Hardy Brown LB (Honorable Mention AP, UPI)
- 1954 Bruno Banducci G (First Team AP, UPI, SN, NYN), Leo Nomellini DT (First Team AP, UPI, NYN), Joe Perry FB (First Team AP, UPI, SN, PFD), Billy Wilson E (Second Team AP, UPI, NYN), Bob St. Clair T (Second Team AP, UPI, NYN), Bill Johnson C (First Team NYN), Hugh McElhenny RB (Second Team AP, UPI, SN), John Henry Johnson RB (Second Team UPI, NYN), Bob Toneff DT (Honorable Mention UPI)
- 1955 Bob St. Clair T (First Team UPI, NEA), Bob Toneff DT (First Team AP, SN, NYN), Billy Wilson E (First Team UPI, NEA, SN, NYN), Bill Johnson C (Second Team NEA), Joe Perry RB (Honorable Mention AP), Hardy Brown LB (Honorable Mention AP), Rex Berry DB (Second Team NEA)
- 1956 Bob St. Clair T (First Team NEA), Billy Wilson E (Second Team AP, UPI, NEA), Hugh McElhenny RB (Second Team AP, UPI, NEA, NYN)
- 1957 Marv Matuszak LB (First Team AP, UPI, NEA), Leo Nomellini DT (First Team AP, UPI), *2 Y.A. Tittle QB (First Team AP, UPI, NYN), Billy Wilson E (First Team AP, UPI, NEA, NYN), Dickey Moegle RB (First Team NYN), Clyde Conner E (Second Team NYN), Hugh McElhenny RB (Second Team AP, NEA)
- 1958 Billy Wilson E (Second Team NEA, NYN, FW), Bob St. Clair T (Second Team AP, NEA, FW), Dickey Moegle RB (Second Team FW)
- 1959 Leo Nomellini DT (First Team AP, UPI, NEA, NYN, HE, DN), J.D. Smith RB (First Team UPI, DN), Abe Woodson CB (First Team AP, UPI), Billy Wilson E (Second Team NEA), Bob St. Clair T (Honorable Mention UPI), Bruce Bosley G (Second Team AP), Matt Hazeltine LB (Honorable Mention UPI), Dave Baker S (Honorable Mention UPI), Eddie Dove S (Honorable Mention UPI)
- 1960 Abe Woodson CB (First Team AP, NYN), R.C. Owens E (Second Team AP), Bob St. Clair T (First Team NEA), Bruce Bosley G (Second Team UPI, NEA, NYN), Charlie Krueger DE (Second Team AP), Leo Nomellini DT (Second Team AP, NYN), Matt Hazeltine LB (Honorable Mention UPI), Dave Baker S (Second Team AP, UPI, NEA, NYN, DN)
- 1961 Abe Woodson CB (First Team NYN), Bob St. Clair T (Second Team NEA), Bruce Bosley G (Second Team NEA), Leo Nomellini DT (Second Team NEA), Eddie Dove S (Second Team UPI), Hugh McElhenny RB (Honorable Mention NEA), J.D. Smith RB (Honorable Mention NEA), Dave Baker S (Honorable Mention NEA)
- 1962 Abe Woodson CB (First Team NEA, FN), Bob St. Clair T (Second Team AP), Leo Nomellini DT (Second Team UPI), Matt Hazeltine LB (Second Team AP, UPI, NEA), J.D. Smith RB (Honorable Mention UPI)
- 1963 Abe Woodson CB (First Team NEA), Bob St. Clair T (Second Team NEA), Matt Hazeltine LB (Honorable Mention AP, NEA)
- 1964 Matt Hazeltine LB (First Team CBS), Jimmy Johnson CB (Second Team NEA)
- 1965 Dave Parks SE (First Team AP, NEA, UPI, NYN, FN, DN), John Brodie QB (First Team FN, NEA), Bernie Casey E (Honorable Mention UPI), Len Rohde T (Honor—

- able Mention UPI), John Thomas T (Honorable Mention UPI), Ken Willard RB (Second Team AP, UPI, NEA), Clark Miller DE (Honorable Mention UPI), Charlie Krueger DT (Second Team AP), Matt Hazeltine LB (Honorable Mention UPI), Jimmy Johnson CB (Second Team AP, NEA)
- 1966 Dave Parks SE (First Team NEA, DN), John Thomas G (First Team AP, NEA), Bernie Casey E (Honorable Mention UPI), Howard Mudd G (Honorable Mention UPI), Bruce Bosley C (Second Team NYN, NEA), Ken Willard RB (Honorable Mention UPI), Charlie Krueger DT (Honorable Mention UPI), Dave Wilcox LB (Second Team UPI, NEA), Jimmy Johnson CB (Second Team AP, UPI)
- 1967 Howard Mudd G (First Team NEA), Dave Wilcox LB (First Team NEA)
- 1968 Clifton McNeil WR (First Team AP, PWA, NEA, UPI, NYN, FN, DN), Howard Mudd G (First Team AP, NEA, UPI, PF, NYN, FN, DN), Cas Banaszek T (Second Team FN), Ken Willard RB (Second Team UPI), Kermit Alexander CB (Second Team UPI, NYN, FN), Jimmy Johnson CB (Second Team NEA)
- 1969 Jimmy Johnson CB (First Team NEA), Len Rohde T (Second Team NEA), Dave Wilcox LB (Second Team UPI, NEA, SI)
- 1970 *3 John Brodie QB (First Team AP, NEA, PFWA, FN, PFW), Jimmy Johnson CB (First Team AP, NEA, PFWA, SI, PFW), Gene Washington WR (First Team AP, NEA, PFWA, FN, SI, PFW, DN), Dave Wilcox OLB (First Team NEA, Second Team UPI)
- 1971 Forrest Blue C (First Team AP, PFWA, FN, SI), Cedrick Hardman DE (First Team SI), Jimmy Johnson CB (First Team AP, NEA, PFWA, FN, SI, DN), Ted Kwalick TE (Second Team PFWA, NEA, FN), Gene Washington WR (Second Team PFWA, NEA, FN), Dave Wilcox OLB (First Team AP, NEA, PFWA), Bruce Taylor CB (Second Team FN)
- 1972 Forrest Blue C (First Team AP, PFWA, FN, SI, DN), Jimmy Johnson CB (First Team AP, NEA, PFWA, SI), Ted Kwalick TE (First Team AP, NEA, FN, DZ), Gene Washington (First Team AP, PFWA, DN), Dave Wilcox OLB (First Team AP, NEA, PFWA, SI), Cedrick Hardman DE (Second Team FN)
- 1973 Forrest Blue C (First Team AP, PFWA), Dave Wilcox OLB (First Team NEA, PFWA, FN). Ted Kwalick TE (First Team NYN)
- 1974 Forrest Blue C (Second Team FN)
- 1975 Cedrick Hardman DE (Second Team NEA)
- 1976 Tommy Hart DE (First Team NEA, PFWA, FN), Cleveland Elam DT (Second Team NEA)
- 1977 Cleveland Elam DT (First Team AP, NEA, PFWA, SI, NYN, CPW)
- 1978 None
- **1979** None
- 1980 Randy Cross G (Second Team NEA)
- 1981 Randy Cross G (First Team NEA, PFWA, FD), *4 Fred Dean DE (First Team AP, PFWA, SN, FD), Dwight Hicks S (First Team FD), Ronnie Lott CB (First Team AP, NEA, PFWA, SN, FD, SI), *5 Joe Montana QB (Second Team AP, NEA, FD), Jack Reynolds LB (Second Team FD), Ray Wersching K (Honorable Mention SI)
- 1982 *6 Dwight Clark WR (First Team AP, NEA, PFWA, FW, FD, SI), Keena Turner LB (Second Team NEA), Ronnie Lott CB (First Team FD)
- 1983 Keith Fahnhorst T (First Team NEA, CPNW, SI, USA), Ronnie Lott CB (First Team PFWA, FD), Joe Montana QB (Second Team NEA, CPNW), Fred Dean (First Team FI), Dwight Hicks FS (Second Team CPNW)
- 1984 Randy Cross G (Second Team AP, NEA, FD), Keith Fahnhorst T (First Team AP, NEA, PFWA, CPNW, SI, USA), *7 Joe Montana, QB (Second Team AP, NEA, CPNW, FD), Eric Wright, CB (Second Team AP), Fred Quillan C (Second Team CPNW), Ronnie Lott CB (Second Team FD), Keena Turner LB (Second Team CPNW), Dwight Hicks FS (Second Team CPNW)
- 1985 Michael Carter NT (Second Team AP, CPNW), Roger Craig FB (First Team CPNW), Randy Cross G (First Team NEA), Keith Fahnhorst T (Second Team NEA), Keena Turner LB (Second Team NEA), Eric Wright CB (First Team AP, NEA, SN, CPNW, FD, SI), Joe Montana QB (Second Team CPNW), Carlton Williamson SS (Second Team CPNW).
- 1986 Michael Carter NT (First Team NEA, USA), Randy Cross G (Second Team AP, NEA), Ronnie Lott S (First Team AP, NEA, PFWA, CPNW, FD, FI, USA), *8 Jerry Rice WR (First Team AP, NEA, PFWA, SN, CPNW, FD, SI, FI, USA).
- 1987 Michael Carter NT (First Team AP, NEA, PFWA, SN, CPNW, FD, FI), Ronnie Lott S (First Team AP, PFWA, SN, CPNW, FD, USA), Joe Montana QB (First Team AP, PFWA, FD, SI, FI, USA), *9 Jerry Rice WR (First Team AP, NEA, PFWA, SN, CPNW, FD, SI, FI, USA), Don Griffin CB (First Team CPNW), Jeff Fuller SS (Second Team CPNW)
- 1988 Michael Carter NT (First Team NEA, CPNW), *10 Roger Craig RB (First Team AP, PFWA, NEA, SN, CPNW, FD, SI, FI, USA), Ronnie Lott S (First Team NEA), *11 Jerry Rice WR (First Team AP, PFWA, SN, FD, USA), *12 John Taylor WR (First Team PFWA, SN, CPNW, FI), Harris Barton T (Honorable Mention AP), Randy Cross C (Honorable Mention AP), Joe Montana QB (Honorable Mention AP), Charles Haley OLB (First Team FI), Tim McKyer CB (First Team CPNW, USA)
- 1989 Mike Cofer K (First Team AP, NEA, CPNW, FD), Ronnie Lott S (First Team AP, PFWA, SI, USA), *13 Joe Montana QB (First Team AP, PFWA, NEA, SN, CPNW, SI, FD, FI, USA), Jerry Rice WR (First Team AP, PFWA, NEA, SN, CPNW, SI, FD, FI, USA), John Taylor (Second Team AP Kick Returner), Guy McIntyre G (First



ALL-PRO ERS (CONT.)

- Team CPNW, FD), Michael Walter ILB (Second Team NEA)
- *14 Charles Haley LB-DE (First Team AP, NEA, PFWA, SI, FD, FI, NA, USA), Ronnie Lott S (First Team AP, NEA, PFWA, SI, FD, USA), *15 Joe Montana QB 1990 -(First Team AP, NEA), *16 Jerry Rice WR (First Team AP, NEA, PFWA, CPNW, SI, SN, FD, FI, NA, USA), Brent Jones TE (Honorable Mention AP), Steve Wallace T (Honorable Mention AP), Guy McIntyre G (Second Team CPNW), Harris Barton T (Second Team NA), Jesse Sapolu C (Honorable Mention AP), Kevin Fagan DE (First Team NA), Pierce Holt DE (Second Team NA), Michael Carter NT (Honorable Mention AP), Matt Millen LB (Honorable Mention AP)
- Jerry Rice WR (First Team SN), Harris Barton T (First Team SI), Steve Wallace T (Second Team CPNW), Guy McIntyre G (Honorable Mention AP), Michael Carter NT (Honorable Mention AP), John Taylor KR (Honorable Mention AP)
- 1992 Harris Barton T (First Team AP, PFWA, SI, FD, USA), Pierce Holt DE (Second Team NEA, AP), Brent Jones TE (First Team NEA, CPNW), Guy McIntyre G (First Team CPNW, FI, USA), Jerry Rice WR (First Team AP, NEA, PFWA, CP, SI, SN, FD, FI, USA), Steve Wallace T (First Team PFWA, CPNW), *17 Steve Young (First Team AP, NEA, PFWA, CPNW, SI, SN, FD, FI), Ricky Watters RB (Honor– able Mention AP), Michael Carter DT (Honorable Mention AP), Jesse Sapolu C (Honorable Mention AP), Roy Foster G (First Team USA), George Seifert Coach (Second Team CPNW)
- Harris Barton T (First Team AP, PFWA, SN, CPNW, USA), Brent Jones TE (First Team USA), Tim McDonald S (First Team CPNW, FD), *18 Jerry Rice WR (First Team AP, PFWA, SN, CPNW, SI, FD, FI, USA), Steve Young QB (First Team AP, PFWA, CPNW, FD, FI), Steve Wallace T (First Team FD), Guy McIntyre G (First Team FD, FI), Jesse Sapolu C (Honorable Mention AP), Dana Stubblefield DT (Honorable Mention AP), Merton Hanks FS (First Team SI)
- 1994 Merton Hanks FS (First Team SN, CPNW, USA, SI, FD, USA), Brent Jones TE (Second Team AP), Jerry Rice WR (First Team AP, PFWA, SN, CPNW, SI, FD, FI, USA), Deion Sanders CB (First Team AP, PFWA, CPNW, SN, SI, FD, FI, USA), *19 Steve Young QB (First Team AP, PFWA, SN, CPNW, SI, FD, FI, USA), Dana Stubblefield DT (First Team FI, USA), Ken Norton Jr. MLB (Honorable Mention AP), Steve Wallace T (Honorable Mention AP), Jesse Sapolu G (Honorable Mention AP), Bart Oates C (Honorable Mention AP), Tim McDonald SS (Second
- Merton Hanks FS (First Team AP, PFWA, SN, CPNW, FD, FI, USA, SI), Ken Norton Jr. LB (First Team AP, PFWA, CPNW, FD, FI), Eric Davis CB (First Team AP, PFWA, CPNW), Jerry Rice WR (First Team AP, PFWA, SN, CPNW, FD, FI, USA, SI), Brent Jones TE (Honorable Mention AP), Harris Barton T (Honorable Mention AP), Jesse Sapolu G (Honorable Mention AP), Tim McDonald SS (Second Team AP, CPNW, FD), Kirk Scrafford G (Honorable Mention AP), Bart Oates C (Honorable Mention AP), Steve Young QB (Second Team AP), Dana Stubblefield DT (First Team CPNW, Fl), Bryant Young DT (Honorable Mention AP), Gary Plummer LB (Honorable Mention AP), Lee Woodall LB (Second Team CPNW, FD)
- Jerry Rice WR (First Team AP, CPNW, PFWA, SN, FD, FI, USA), Jesse Sapolu C 1996 (Second Team CPNW), Roy Barker DE (Honorable Mention AP), Bryant Young DT (First Team AP, PFWA, SN, CPNW, FD, SI, FI, USA), Dana Stubblefield DT (Second Team CPNW), Ken Norton Jr. MLB (First Team SI), Marquez Pope CB (Honorable Mention AP), Merton Hanks FS (First Team AP, USA, CPNW), Tim McDonald SS (Honorable Mention AP), Jeff Wilkins K (Honorable Mention AP)
- *20 Dana Stubblefield DT (First Team AP, SI, PFWA, PFW, FI, CPNW, SN, SI, FD) Merton Hanks FS (First Team CPNW, FD), Chris Doleman DE (Second Team CPNW), Bryant Young DT (Second Team CPNW), Steve Young QB (Second Team CPNW, FD), Kevin Gogan G (First Team FI)
- Kevin Gogan G (First Team CPFW), Merton Hanks FS (First Team USA), Garrison 1998 — Hearst RB (Second Team CPFW, FN), Terrell Owens WR (Second Team FN), Bryant Young DT (First Team SN), Steve Young QB (First Team SN)
- Bryant Young DT (Second Team AP, CPFN, FD)
- Terrell Owens WR (First Team AP), Ray Brown G (Second Team CPNW)
- 2001 Terrell Owens WR (First Team AP, PFW, FD, CPNW, SN), Ray Brown G (Second Team AP, FD, CPNW), Scott Gragg T (Second Team FD), Bryant Young DT (First Team CPNW, Second Team AP, FD)
- 2002 -Fred Beasley FB (First Team SI, FD, Second Team AP), Derrick Deese T (First Team SI, Second Team FD), Jeremy Newberry C (First Team PFW), Terrell Owens WR (First Team AP, SI, PFW, FD, SN), Tony Parrish S (First Team SI, FD), Julian Peterson LB (First Team CPNW, Second Team AP, FD), Ron Stone G (First Team PFW, FD)
- Fred Beasley FB (First Team FD, Second Team AP), Tony Parrish S (First Team PFW, Second Team AP), Julian Peterson LB (First Team AP, SI, PFW, FD, SN), Ron Stone G (Second Team FD)
- 2004 None
- 2005 — None
- *Frank Gore RB (Second Team AP, First Team USA, All-NFC PFWA), Walt Harris CB (AII-NFC PFWA)
- *Patrick Willis LB (First Team AP, SN, SI, PFWA, All-Rookie PFWA), Andy Lee P 2007 -(First Team AP, PFWA), Michael Robinson RB (First Team SI – special teams)

- 2008 Patrick Willis LB (Second Team AP)
- *Patrick Willis LB (First Team AP, SN, SI, PFWA, PFW), Andy Lee P (Second 2009 -Team AP)
- 2010 Patrick Willis LB (First Team AP)
- 2011 David Akers K (First Team AP, SI, DMN), NaVorro Bowman LB (First Team AP), Andy Lee P (First Team AP, SI, DMN, SN, PFW/PFWA), Carlos Rogers CB (Second Team AP), Justin Smith DT (First Team AP @ DT, Second Team AP @ DE, SI, DMN, PFW/PFWA), Joe Staley T (Second Team AP), Patrick Willis LB (First Team AP. SN. PFW/PFWA)
- 2012 NaVorro Bowman LB (First Team AP), Ahmad Brooks LB (Second Team AP, SI), Anthony Davis T (SI), Dashon Goldson S (First Team AP, SI), Mike lupati G (First Team AP, SI, PFW/PFWA), Andy Lee P (First Team AP, PFW/PFWA), Aldon Smith LB (First Team AP, PFW/PFWA), Justin Smith DT (Second Team AP @ DT and DE), Joe Staley T (Second Team AP), Patrick Willis LB (First Team AP, PFW/PFWA)
- NaVorro Bowman LB (First Team AP), Ahmad Brooks LB (Second Team AP) Vernon Davis TE (Second Team AP), Justin Smith DT (Second Team AP), Joe Staley T (Second Team AP)
- 2014 -None
- NaVorro Bowman LB (First Team AP) 2015 -
- 2016 -- None
- 2017 Reuben Foster LB (All-Rookie PFWA)
- Richie James Jr. (All-NFC PFWA, All-Rookie ESPN), George Kittle LB (Second Team AP, All-NFC PFWA), Mike McGlinchey T (All-Rookie PFWA, All-Rookie ESPN)
- 2019 - Nick Bosa (All-Rookie PFWA) Dre Greenlaw (All-Rookie PFWA), George Kittle TE (First Team AP, All-NFL PFWA, All-NFC PFWA), DeForest Buckner DL (Second Team AP, All-NFC PFWA), Richard Sherman CB (Second Team AP)
- 2020 - Fred Warner (First Team AP)
- *1 (1952) McElhenny was named UPI "Rookie of the Year" and Sport Magazine's "Player of the Year."
- (1957) Tittle was named UPI's "Player of the Year."
- *3 (1970) Brodie was consensus NFL "Player of the Year" and consensus NFL "Offensive Player of the Year."
- *4 (1981) Dean was named NFLPA's NFL "Defensive Lineman of the Year."
- *5 (1981) Montana was named MVP of Super Bowl XVI.
- *6 (1982) Clark was named Sports Illustrated's NFL "Player of the Year."
- *7 (1984) Montana was named MVP of Super Bowl XIX.
- *8 (1986) Rice was named Sports Illustrated's NFL "Player of the Year." He was also named NFL "Offensive Player of the Year."
- *9 (1987) Rice was consensus NFL "Player of the Year" and consensus NFL "Offensive Player of the Year.'
- *10 (1988) Craig was named UPI NFC "Offensive Player of the Year," AP's NFL "Offensive Player of the Year," and Sports Illustrated's NFL "Player of the Year."
- (1988) Rice was named MVP of Super Bowl XXIII. *11
- *12 (1988) Taylor was named NFLPA's NFC "Special Teams Player of the Year."
- *13 (1989) Montana was named MVP of Super Bowl XXIV, consensus NFL "Player of the Year," and consensus NFL "Offensive Player of the Year."
- *14 (1990) Haley was named UPI NFC "Defensive Player of the Year."
- *15 (1990) Montana was named AP's NFL MVP, and Male Athlete of the Year. He was also named "Sportsman of the Year" by Sports Illustrated.
- *16 (1990) Rice was named Sports Illustrated's NFL "Player of the Year."
- *17 (1992) Young was consensus NFL "Player of the Year" and consensus NFL "Offensive Player of the Year."
- *18 (1993) Rice was AP's "Offensive Player of the Year" and NEA's "Offensive Player of the Year."
- *19 (1994) Young was consensus NFL "Player of the Year."
- (1997) Stubblefield was NFL "Defensive Player of the Year." *20
- (2006) Gore was named PFWA's "Most Improved Player." *21
- (2007) Willis was named AP's and PFWA's "Defensive Rookie of the Year." *22
- (2009) Willis was named "Linebacker of the Year" by the NFL Alumni.

AAFC - All-America Football Conference, AP - Associated Press, CBS - CBS-TV, CO -Coaches All Pro Team, CPNW - College and Pro Football Newsweekly, CPFN - College and Pro Football Weekly, DMN - Dallas Morning News, DN - Detroit News, DP - Detroit Press, ESPN - ESPN Writers, - Football Digest, FI - NFL Films, FN - Football News, FW - Pro News Football Weekly, HE - Hearst All-Pro, HF - Pro Football Hall of Fame, IN -International News Service, NA - The National, NEA - Newspaper Enterprise Association, NYN - New York News, PFD - Pro Football Digest, PFI - Pro Football Illustrated, PFW - Pro Football Weekly, PFWA - Pro Football Writers of America, SI - Sports Illustrated, SN -Sporting News, SP - Sport Magazine, UPI - United Press International, USA - USA Today



DE HISTORY **9ERS TR**

1950

HB Emil Sitko from LA Rams for HB Glenn Davis.

E Gordy Soltau from Cle. for 1951 No. 4 draft choice.

DB Howie Livingston from Was. for undisclosed considerations.

HB J.R. Boone from Chi. for 1953 No. 6 draft choice.

1953

E Bob Van Doren from Cle. for 1954 No. 8 draft choice.

HB Fred Bruney from Cle. for 1954 No. 10 draft choice.

1954

HB John Henry Johnson from Pit. for HB Ed Pullerton.

HB John Williams from Was. for T Ray Collins.

QB Arnie Galiffa from NYG for DE Bob Van Doren.

1955

C Ed Beatty from LA Rams for HB Jim Cason, G Nick Feher, and 1956 No. 5 draft choice.

E Ted Vaught from Phi. for undisclosed future draft choice.

1956

T Bob Cross from LA Rams for 1957 No. 3 draft choice.

1957

HB Bill Stits from Det. for HB John Henry Johnson and a 1958 No. 7 draft choice.

LB Mary Matuszak from Pit. for QB Earl Morrall and G Mike Sandusky.

HB Val Joe Walker from Det. for 1958 No. 15 draft choice.

1960

LB Jerry Wilson from Phi. for G John Wittenborn.

1961 No. 1a draft choice (HB Jimmy Johnson) from Pit. for DB Dick Moegle.

1961 No. 1b draft choice (QB Billy Kilmer) from Bal. for TE Dee Mackey.

1961

G/LB Lou Cordileone from New York Giants for QB Y.A. Tittle.

DB Elbert Kimbrough from LA Rams for DE Lou Cordileone.

C John Mellekus from Chi. for 1963 No. 4 draft choice.

HB Bobby Gaiters from NYG for E Aaron Thomas.

1963

1965 No. 1 draft choice (DB George Donnelly) from Cle. for Cleveland signing free agent G Ted Connolly.

LB Mike Dowdle from Dal, for HB Jim Ridlon.

T Roy Williams from Min. for 1965 No. 8 draft choice.

1964

C Frank Morze from Cle. for 1965 No. 6 draft choice.

1965

HB John David Crow from StL for HB Abe Woodson.

DE Dan LaRose from Bal. for 1966 No. 7 draft choice.

1967

1967 No. 1 draft choice (QB Steve Spurrier) from Atl. for FL Bernie Casey, G Jim Wilson, and T Jim Norton.

1968

LB Harold Hays from Dal. for 1969 No. 3 draft choice.

DE Kevin Hardy from NO Saints as compensation for Saints' signing E Dave Parks.

1968 No. 1 draft choice (TE Ted Kwalick) - see Dave Parks above.

WR Clifton McNeil from Cle. for 1969 No. 2 draft choice.

1969

G Randy Beisler from Phi. for QB George

DB Roosevelt Taylor from Chi. for G Howard Mudd.

KR Noland Smith from KC Chiefs for 1970 No. 3 draft choice.

1970

PK Bruce Gossett from LA Rams for HB Kermit Alexander and 1970 No. 2 draft choice.

1972

DE Rolf Krueger from StL for 1973 No. 2 draft choice and 1974 No. 3 draft choice.

1973

RB Randy Jackson from Buf. for DT Earl Edwards.

WR Danny Abramowicz from NO for 1974 No. 4 & 5 draft choices.

1974

TE Tom Mitchell from Bal, for returned Colts' 1975 No. 3 draft choice and 1976 No. 4 draft choice.

T Bob Penchion from Buf. for 1975 No. 7 draft choice.

WR Robert West from KC for 1975 No. 6 draft choice.

QB Norm Snead from NYG for 1975 No. 3 draft choice and 1976 No. 4 draft choice.

1976 No. 1 draft choice (choice traded to Patriots for QB Jim Plunkett) from Hou. for RB Vic Washington.

1975

WR Bob Hayes from Dal. for 1976 No. 3 draft choice.

LB Dave Washington from Buf. for 1977 No. 5 draft choice.

CB Nate Allen from KC for G Randy Beiser and Saints 1976 No. 3 choice.

1976

WR Willie McGee and LB Bruce Elia from TB for QB Steve Spurrier.

QB Jim Plunkett from NE for QB Tom Owens, 1976 & '77 No. 1 choices, 1976 Houston's No. 1 choice, and 1977 No. 1 choice.

G Steve Lawson from Min. for DB Windlan

QB Marty Domres from Bal. for 1978 No. 5 draft choice.

TE Jim Obradovich from NYG for 1977 No. 8 draft choice.

WR Jim Lash from Min. for RB Sammy Johnson.

1977

LB Ed Bradley from Sea. for DT Bill Sandifer.

DT Ed Galigher from NYJ for 1977 No. 3 draft choice.

TE Paul Seal from NO for G John Watson.

1978

RB O.J. Simpson from Buf. for 1979 No. 1 draft choice, 1978 & '79 No. 2 draft choices, 1978 No. 3 draft choice, and 1979 No. 4 draft choice.

WR Larry Jones from Was. for TE Tom Mitchell and 1978 No. 8 draft choice.

WR Freddie Solomon and S Vern Roberson from Mia. for RB Delvin Williams.

FB Greg Boykin from NO for DB Ralph McGill.

LB Joe Harris from Was. for 1978 Vikings No. 6 draft choice.

G Steve Knutson from GB for 1979 No. 8 draft choice.

S Chuck Crist from NO for LB Skip Vanderbundt.

S Bob Jury and 1979 Cowboys No. 3 draft choice (QB Joe Montana) from Sea. for 1979 No. 3 draft choice.

1979

CB Melvin Morgan from Cin. for 1980 No. 7 draft choice.

RB Mike Hogan from Phi. for 1981 No. 7 draft choice.

S Tim Gray from KC for 1980 No. 9 draft choice.

S Tony Dungy from Pit. for 1980 No. 10 draft choice.

CB Charles Cornelius from Mia, for 1980 No. 11 draft choice.

RB Lenvil Elliott from Cin. for the first right to waived players.

DB Scott Perry from Cin. for 1981 No. 9 draft choice.

DB Ray Rhodes and WR Jimmy Robinson from NYG for S Tony Dungy and FB Mike Hogan.

TE Charle Young from LA Rams for 1980 No. 3 draft choice and 1983 unconditional No. 4 draft choice.

LB Thomas Henderson from Dal. for 1981 No. 4 draft choice.

DT Jim Krahl from Bal, for 1981 No. 10 draft choice.

1981

QB Guy Benjamin from NO for 1982 No. 6 draft choice.

G/T Dan Audick from SD for 1982 No. 3 draft choice

FB Johnny Davis from TB for RB/WR James Owens

RB Amos Lawrence from SD for 1984 No. 4 draft choice.

DE Fred Dean from SD 1983 No. 2 draft choice and option to exchange 1983 No. 1 draft choices.



49ERS TRADE HISTORY (CONT.)

1982

TE Russ Francis from NE for 1982 No. 1 & No. 4 draft choices.

LB Bob Horn from SD for 1983 No. 8 draft choice.

T Lindsey Mason from LA Raiders for 1983 Raiders No. 5 draft choice acquired for DE Cedrick Hardman in 1980.

1983

RB Wendell Tyler from LA Rams for 1983 No. 2 draft choice and 1983 Broncos No. 4 draft choice.

QB Matt Cavanaugh from NE for 1984 No. 7 draft choice.

P Tom Orosz from Mia. for 1984 Bears No. 12 draft choice.

1984

DT Louie Kelcher from SD for 1984 No. 8 and No. 12 draft choices and 1985 conditional No. 9 draft choice.

DT Manu Tuiasosopo from Sea. for 1984 Buccaneers No. 4 draft choice and 1985 No. 10 49ers' draft choice.

CB Mario Clark from Buf. for 1985 No. 4 draft choice.

DT Gary Johnson from SD for 1986 No. 5 and No. 11 draft choices.

1985

1985 No. 1 draft choice (WR Jerry Rice) from NE for 1985 No. 1, 2, and 3 draft choices.

LB Fulton Kuykendall from Atl. for DE/DT Lawrence Pillers.

C Jim Leonard from TB for 1986 No. 12 draft choice.

CB Tory Nixon from Was. for 1986 No. 6 draft choice.

1986

QB Jeff Kemp from LA Rams for 1986 Lions No. 3 draft choice.

RB Joe Cribbs from Buf. for 1987 No. 3 and 1988 No. 5 draft choices.

1986 No. 2 draft choice (DE Larry Roberts) from Det. for 1986 Bills No. 2 draft choice.

1986 No. 3a draft choice (FB Tom Rath—man) from Buf. for 1986 Cowboys No. 1 draft choice and 1986 49ers No. 10 draft choice.

1986 No. 3b draft choice (CB Tim McKy-er) from Phi. for QB Matt Cavanaugh.

1986 No. 4a draft choice (LB Charles Haley) from Cle. for 1986 Lions No. 3a draft choice.

1986 No. 4b draft choice (T Steve Wallace) from Was. for 1986 Lions No. 3b draft choice.

1986 No. 6 draft choice (FS Don Griffin) from NYJ for T Billy Shields.

1987

LB Keith Browner from TB for 1988 No. 6 draft choice.

QB Steve Young from TB for 1987 No. 2 and 4 draft choices.

1988

WR Wes Chandler from NO for C Fred Quillan.

1991

LB Tim Harris from GB for 1992 No. 2 draft choice and 1993 No. 2 draft choice.

1992

1993 No. 2 draft choice and 1994 No. 3 draft choice from Dal. for DE Charles Haley.

1993

1993 No. 1 draft choice from KC for QB Joe Montana and S David Whitmore.

1993 No. 1 draft choice (DE Dana Stubblefield) from NO for 1993 Chiefs No. 1 draft choice.

1994 No. 1 draft choice (choice trade to Rams for 1994 Falcons No. 1 draft choice) from SD for 1993 Raiders' No. 2 draft choice.

1994

1994 No. 1a draft choice (DT Bryant Young) from Atl. via Ind. and LA Rams for 1994 Chargers No. 1 draft choice, 1994 49ers No. 2 draft choice and 1994 Eagles No. 3 draft choice.

1994 No. 1b draft choice (FB William Floyd) from Dal. for 1994 No. 1 and 7 draft choices.

1995

1995 No. 1 draft choice (WR J.J. Stokes) from Atl. via Cle. for 1995 No. 1 and No. 3 draft choices, 1995 Chiefs No. 4 draft choice and 1996 No. 1 draft choice.

CB Marquez Pope from StL for 1995 No. 2 draft choice.

1996

RB Terry Kirby from Mia. for 1997 No. 4 draft choice.

1998

LB Anthony Peterson from Chi. for 1998 No. 7 draft choice.

T Jamie Brown from Den. for 1999 No. 2 draft choice.

1998 No. 7 draft choice (WR Ryan Thelwell) from Pit. via Atl. for 1999 No. 6 draft choice.

1999

DE Roy Barker and TE Irv Smith to Cle. for past considerations.

QB Ty Detmer and 1999 No. 4 draft pick to Cle. for 1999 No. 4 and No. 5 draft picks.

G Kevin Gogan to Mia. for 1999 No. 5 draft pick.

QB Jim Druckenmiller to Mia. for 2000 No. 7 and 2001 No. 7.

CB Craig Newsome from GB for 2000 No. 5 draft choice.

1999 No. 1 draft choice (DT Reggie McGrew) from Mia. for 1999 No. 1 and No. 5 draft choices.

1999 No. 4a draft choice (CB Anthony Parker) from Cle. for FB Marc Edwards.

1999 No. 4b draft choice (CB Pierson Prioleau) and No. 6 draft choice (WR Tai Streets) from Ind. for 1999 No. 4 draft choice.

2000

2000 No. 1 draft choice (3) to Was. for two 2000 No. 1 draft choices (12) and (24) (Ahmed Plummer) and No. 4 draft choice.

2000 No. 1 draft choice (12) to NYJ for 2000 No. 1 (16) (Julian Peterson) and No. 2 (48) (Jason Webster) draft choices.

2000 No. 3 draft choice (Jeff Ulbrich) from Sea. for 2000 No. 4 and No. 7 draft choices.

2000 No. 4 draft choice (98) to GB for 2000 No. 4 (108) (John Keith) and No. 5 (132) draft choices.

2000 No. 5 draft choice (John Milem) from Chi. for 2000 No. 6 and No. 7 draft choices.

2000 No. 7 draft choice (Tim Rattay) from NE for 2001 No. 6 draft choice.

CB R.W. McQuarters to Chi. for 2001 conditional draft pick.

2001

2001 No. 1 (9), No. 3 (82) and No. 7 (222) draft choices to Sea. for No. 1 (7) (Andre Carter) and No. 6 (191) (Menson Holloway).

2001 No. 2 2001 (41), No. 3 (71) and No. 4 (105) draft choices to GB for 2001 No. 2 (47) (Jamie Winborn), No. 3 (80 & 82) (Kevan Barlow), No. 6 (179) (Rashad Holman) and No. 7 (222) draft choices.

2002

2002 No. 2 (61) draft choice to Buf. for 2002 No. 3 (69) (Saleem Rasheed) and No. 4 (102) draft choices (Jeff Chandler).

QB Cade McNown from Mia. for 2003 No. 7 conditional draft choice.

2004

WR Terrell Owens to Bal. for 2004 No. 2 (51) draft choice.

2004 No. 2 (51) draft choice to Bal. for DT Brandon Whiting (via Philadelphia).

2004 No. 1 (16) draft choice to Phi. for 2004 No. 1 (28) and No. 2 (58) draft choices (Shawntae Spencer).

2004 No. 1 (28) draft choice to Car. for 2004 No. 1 (31) (Rashaun Woods) and No. 4 (127) draft choices (Richard Seigler).

2004 No. 4 (112) and No. 5 (147) draft choices to Chi. for 2004 No. 4 (104) draft choice (Isaac Sopoaga).

2004 No. 6 (179) draft choice to GB for 2004 No. 6 (188) (Andy Lee) and No. 7 (226) draft choices (Christian Ferrara).

2005

2005 No. 4 (102) and No. 6 draft choices (175) to Phi. for 2005 No. 3 draft choice (94) (Adam Snyder).

LB John Engelberger to Den. for CB Willie Middlebrooks.

LB Jamie Winborn to Jac. for 2006 No. 7 (236) draft choice.

QB Tim Rattay to TB for 2006 No. 6 (192) draft choice.

2006

WR Brandon Lloyd to Was. for 2006 No. 3 (84) draft choice.

WR Rashaun Woods to SD for CB Sammy Davis.

2006 No. 2 (37) and No. 3 (68) draft choices to Den. in exchange for No. 1 (22) (Manny Lawson) draft choice from Den

2006 No. 7 (213 & 236) to Jax. for No. 6 (197) draft choice (Melvin Oliver).

QB Ken Dorsey and a 2007 No. 7 (213) draft choice to Cle. for QB Trent Dilfer.

QB Cody Pickett to Hou. for a 2007 conditional draft choice.

CB Mike Rumph to Was. for WR Taylor Jacobs.

RB Kevan Barlow to NYJ for 2007 No. 4 (124) draft choice.



49ERS TRADE HISTORY (CONT.)

2007

2007 No. 4 (110) and 2008 No. 1 draft choices to NE in exchange for No. 1 (28) draft choice (Joe Staley).

2007 No. 4 (124) draft choice to Sea. in exchange for WR Darrell Jackson.

2007 No. 2 (42) and No. 4 (126) draft choices to Ind. in exchange for 2008 No. 1 draft choice.

2009

2009 No. 2 (43) and 2009 No. 4 (111) draft choices to Car. in exchange for 2010 No. 1 draft choice.

2010

QB Shaun Hill to Det. in exchange for 2011 No. 7 draft choice.

2010 No. 5 (145) draft choice to Mia. in exchange for WR Ted Ginn Jr.

2010 No. 1 (13) and 2010 No. 4 (113) draft choices to Den. in exchange for 2010 No. 1 (11) draft choice (Anthony Davis).

2010 No. 3 (79) draft choice to SD in exchange for 2010 No. 3 (91) (NaVorro Bowman), 2010 No. 6 (173) (Anthony Dixon) and 2011 No. 4 draft choices.

WR Isaac Bruce to StL.

DT Kentwan Balmer to Sea. in exchange for 2011 No. 6 draft choice.

2011

2011 No. 2 (45), No. 4 (108) and No. 5 (141) draft choices to Den. in exchange for 2011 No. 2 (36) draft choice (Colin Kaepernick).

2011 No. 3 (76) to Jax. in exchange for 2011 No. 3 (80) (Chris Culliver) and 2011 No. 6 (182) (Ronald Johnson).

2011 No. 6 (174) and 2011 No. 7 (231) to GB in exchange for 2011 No. 5 (163) (Daniel Kilgore) draft choice.

S Taylor Mays to Cin. in exchange for a conditional 2013 No. 7.

2012

2012 No. 3 (92) to Ind. in exchange for 2012 No. 4 (97) (traded to Mia.) and 2013 No. 5 (157) (Quinton Dial) draft choices.

2012 No. 4 (97, from Ind.) to Mia. in exchange for 2012 No. 4 (103) (traded to Car.), 2012 No. 6 (196, from NO) (traded to Det.) and 2013 No. 6 (180) (Nick Moody) draft choices.

2012 No. 4 (103, from Mia.) to Car. in exchange for 2012 No. 6 (180) (Trenton Robinson) and 2013 No. 3 (74) (traded to Dal.) draft choices.

2012 No. 4 (125) and 2012 No. 6 (196, from NO via Mia.) draft choices to Det. in exchange for 2012 No. 4 (117) (Joe Looney) draft choice.

S Colin Jones to Car. in exchange for 2014 No. 7 (243) (Kaleb Ramsey).

2013

QB Alex Smith to KC in exchange for 2013 No. 2 (34) and 2014 No. 2 (56) (traded to Den.) draft choices.

2013 No. 6 (199) draft choice to Bal. in exchange for WR Anquan Boldin.

2013 No. 5 (164) draft choice and 2013 No. 7 (227, from Cin.) to Cle. in exchange for QB Colt McCoy and 2013 No. 6 (173) (traded to GB) draft choice.

2013 No. 1 (31) and No. 3 (74, from Car.) draft choices to Dal. in exchange for 2013 No.1 (18) (Eric Reid) draft choice.

2013 No. 2 (34) draft choice to Ten. in exchange for 2013 No. 2 (40) (Cornellius "Tank" Carradine), No. 7 (216) (traded to GB) and 2014 No. 3 (77) (Chris Borland) draft choices.

2013 No. 2 (61) and No. 6 (173) draft choices to GB in exchange for 2013 No. 2 (55) (Vance McDonald).

2013 No. 3 (93) and No. 6 (216) draft choices to GB in exchange for 2013 No. 3 (88) (Corey Lemonier) draft choice.

WR A.J. Jenkins to KC in exchange for WR Jon Baldwin.

LB Parys Haralson to NO in exchange for 2014 No. 7 (242) (traded to Den.) draft choice.

LB Cam Johnson to Ind. in exchange for 2015 No. 7 (246) (traded to Dal.) draft choice.

2014

2014 No. 6 (205) and conditional 2015 No. 6 draft choices to Jax. in exchange for QB Blaine Gabbert.

2015 No. 7 (232) draft choice to Mia. in exchange for T Jonathan Martin.

2015 No. 4 (113) draft choice to Buf. in exchange for WR Stevie Johnson.

2014 No. 2 (56, from KC) and 2014 No. 7 (242, from NO) draft choices to Den. in exchange for 2014 No. 2 (63) (traded to Mia.), No. 5 (171) (traded to Mia.) and 2015 No. 4 (126) (Mike Davis) draft choices.

2014 No. 2 (63, from Den.) and 2014 No. 5 (171, from Den.) draft choices to Mia. in exchange for 2014 No. 2 (57) (Carlos Hyde) draft choice.

2014 No. 2 (61) draft choice to Jax. in exchange for 2014 No. 3 (70) (Marcus Martin) and No. 5 (150) (Aaron Lynch) draft choices.

2014 No. 3 (94) draft choice to Cle. in exchange for 2014 No. 4 (106) (Bruce Ellington) and No. 6 (180) (Kenneth Acker) draft choices.

2015

2015 No. 1 (15) draft choice to SD in exchange for 2015 No. 1 (17) (Arik Armstead), No. 4 (117) (Blake Bell) and 2016 No. 5 (142) (Ronald Blair III) draft choices.

2015 No. 5 (151) draft choice to Ind. in exchange for 2015 No. 5 (165) (Bradley Pinion) and No. 7 (244) (Trent Brown) draft choices.

2015 No. 7 (246, from Ind.) draft choice to Dal. in exchange for 2016 No. 6 (178) (traded to KC) draft choice.

P Andy Lee to Cle. in exchange for 2017 No. 7 (219) (traded to Min.) draft choice.

TE Asante Cleveland to NE in exchange for OL Jordan Devey.

TE Derek Carrier and 2017 No. 7 (220) draft choice to Was. in exchange for 2017 No. 5 (161) (traded to Ind.) draft choice.

A conditional 2017 draft choice to Bal. in exchange for C Nick Easton.

C Nick Easton and 2016 No. 6 (180) draft choice to Min. in exchange for LB Gerald Hodges.

TE Vernon Davis and 2016 No. 7 (228) draft choice to Den. in exchange for 2016 No. 6 (207) (Jeff Driskel) and 2017 No. 6 (202) (Pita Taumoepenu) draft choices.

2016

2016 No. 2 (37), No. 4 (105) and No. 6 (178) draft choices to KC in exchange for 2016 No. 1 (28) (Joshua Garnett) and 2016 No. 7 (117) (Prince Charles Iworah) draft choices.

CB Kenneth Acker to KC in exchange for 2018 No. 7 (240) (Richie James) draft choice.

G Brandon Thomas to Det. in exchange for WR Jeremy Kerley.

2019 No. 7 (216) to KC in exchange for WR Rod Streater and 2019 No. 7 (243).

2017

2017 No. 6 (186) draft choice to Bal. in exchange for OL Jeremy Zuttah and 2017 No. 6 (198) draft choice.

2017 No. 1 (2) draft choice to Chi. in exchange for 2017 No. 1 (3) (Solomon Thomas), No. 3 (67) (traded to NO), No. 4 (111) (traded to Sea.) and 2018 No. 3 (70) (Fred Warner) draft choices.

2018 No. 4 (109) draft choice to Den. in exchange for RB Kapri Bibbs and 2017 No. 5 (177) (Trent Taylor).

2017 No. 2 (34) and No. 4 (111, from Chi.) draft choices to Sea. in exchange for 2017 No. 1 (31) (Reuben Foster) draft choice.

2017 No. 3 (67, from Chi.) draft choice to NO in exchange for 2017 No. 7 (229) (Adrian Colbert) and 2018 No. 2 (59) (traded to Was) draft choices.

2017 No. 4 (109) and No. 7 (219, from Cle.) draft choices to Min. in exchange for 2017 No. 3 (104) (C.J. Beathard) draft choice.

2017 No. 4 (143) and No. 5 (161, from Was.) draft choices to Ind. in exchange for 2017 No. 4 (121) (Joe Williams) draft choice.

TE Vance McDonald and 2018 No. 5 (148) draft choice to Pit. in exchange for 2018 No. 4 (128) (Kentavius Street) draft choice.

2019 No. 5 (142) to Det. in exchange for OL Laken Tomlinson.

2018 No. 2 (43) draft choice in exchange for QB Jimmy Garoppolo.

CB Rashard Robinson to NYJ in exchange for 2018 No. 5 (143) (traded to NE) draft choice.



49ERS TRADE HISTORY (CONT.)

2018

C Daniel Kilgore and 2018 No. 7 (227) draft choice to Mia. in exchange for 2018 No. 7 (223) (Jullian Taylor) draft choice.

2018 No. 2 (59, from NO) and No. 3 (74) draft choices to Was. in exchange for 2018 No. 2 (44) (Dante Pettis) draft choice.

OL Trent Brown and 2018 No. 5 (143, from NYJ) draft choice to NE in exchange for 2018 No. 3 (95) (Tarvarius Moore) draft choice.

LB Eli Harold to Det. in exchange for 2020 No. 7 (217) (Jauan Jennings) draft choice.

2019 No. 7 (243, from KC) draft choice to Cle. in exchange for T Shon Coleman.

2019

2020 No. 2 (63) draft choice to KC in exchange for DL Dee Ford.

2019 No. 4 (104) draft choice to Cin. in exchange for 2019 No. 4 (110) (Mitch Wishnowsky), No. 6 (183) (Justin Skule) and No. 6 (198) (Tim Harris) draft choices.

LB Dekoda Watson and 2019 No. 6 (212) draft choice to Den. in exchange for 2019 No. 5 (148) (Dre Greenlaw) draft choice.

2020 No. 3 (95) and No. 4 (137) draft choices to Den. in exchange for WR Emmanuel Sanders and 2020 No. 5 (156, traded to Was.).

2020

DL DeForest Buckner to Ind. in exchange for 2020 No. 1 (13, traded to TB) draft choice

2020 No. 1 (13, from Ind.) and No. 7 (245) draft choices to TB in exchange for 2020 No. 1 (14) (Javon Kinlaw) and No. 4 (117, traded to Min.) draft choices.

2020 No. 1 (31), No. 4 (117, from TB) and No. 5 (176) draft choices to Min. in exchange for 2020 No. 1 (25) (Brandon Aiyuk) draft choice.

2020 No. 5 (156, from TB) and 2021 No. 3 (74) draft choices to Was. in exchange for T Trent Williams.

RB Matt Breida to Mia. in exchange for 2020 No. 5 (153) (Colton McKivitz) draft choice.

WR Marquise Goodwin, 2020 No. 6 (210) and 2021 No. 7 (240) draft choices to Phi. in exchange for 2020 No. 6 (190) (Charlie Woerner) draft choice.

2022 No. 6 draft choice to NYJ in exchange for DL Jordan Willis and 2021 No. 7 (230, traded to LV).

LB Kwon Alexander to NO in exchange for 2021 No. 5 (172) (Deommodore Lenoir) draft choice and LB Kiko Alonso. 2021 No. 1 (12), 2022 No. 1, 2023 No. 1 and 2022 special compensatory No. 3 draft choices to Mia. in exchange for 2021 No. 1 (3) (Trey Lance) draft choice.

2021 No. 2 (43) and 2021 No. 7 (230, from NYJ) draft choices to LV in exchange for 2021 No. 2 (48) (Aaron Banks) and 2021 No. 4 (121, traded to LAR) draft choices.

2021 No. 4 (117) and 2021 No. 4 (121, from LV) draft choices to LAR in exchange for 2021 No. 3 (88) (Trey Sermon) draft choice.



ALL-TIME ALPHABETICAL ROSTER

Last	First	Position	College	Years	Jersey #	Last	First	Position	College	Years	Jersey #
			Α			Barlow	Kevan	RB	Pittsburgh	2001-05	32
Abramowicz	Danny	WR	Xavier	1973–74	46	Barnes	Larry	FB	Colorado State	1957	35
Acker	Kenneth	CB	SMU	2014–15	20, 24	Barnes	Pat	QB	California	1999	10
Adams	Anthony	DT	Penn State	2003-06	91	Barnes	Tim	0L	Missouri	2017	61
Adams	Mike	S	Delaware	2004-06	20	Barnett	Oliver	DL	Kentucky	1995	72, 77
Adams	Phillip	CB	South Carolina St.	2010	35	Barrett	Alex	DL	San Diego State	2020	64
Ahanotu	Chidi	DE	California	2003	72	Barrett	Jean	T	Tulsa	1973-80	77
Aiyuk	Brandon	ı WR	Arizona State	2020-*	11	Bartolo	Steve Harris	RB	Colorado State North Carolina	1988 1987–98	41 79
Akers	David	K	Louisville	2011-12	2	Barton Barton	Harris Kirk	T T	Ohio State	2008	79 77
Al-Shaair	Azeez	LB	Florida Atlantic	2019-*	51	Bassi	Dick	G	Santa Clara	1946–47	35, 36
Albert	Frank	QB	Stanford	1946–52	13, 63	Battle	Arnaz	WR	Notre Dame	2003-09	83
Aldridge	Ben	HB	Oklahoma State	1952	38	Beach	Sanjay	WR	Colorado State	1991, 93	83, 86
Aldridge	Jerry	RB	Angelo State	1980	47	Beadles	Zane	G	Utah	2016–17	68
Alexander	Kermit	HB/DB	UCLA	1963–69	39	Beals	Alyn	Ë	Santa Clara	1946–51	53
Allexander	Kwon	LB	LSU	2019–20	56	Beard	Ed	LB	Tennessee	1965–72	50
Allen	Brian	CB	Utah	2020	48	Beasley	Fred	FB	Auburn	1998-05	40
Allen	Josh	OL CD	Louisiana-Monroe	2016	62	Beasley	Terry	WR	Auburn	1972, 74–75	83, 88
Allen Allen	Nate	CB G	Texas Southern Sonoma State	1975 2006–07	27 71	Beathard	C.J.	QB	lowa	2017-20	3
	Larry Kiko	LB		2006–07	7 i 56	Beatty	Ed	С	Mississippi	1955-56	54
Alonso	Otis	WR	Oregon Sacramento State	2020	18	Beeson	Terry	LB	Kansas	1982	63
Amey Anderson	Busta	TE	South Carolina	2005	48	Beisler	Randy	G/T	Indiana	1969-74	65
Anderson	Dres	WR	Utah	2015	17	Belk	Bill	DE	Maryland State	1968-74	72
Anderson	Gary	K	Syracuse	1997	1	Bell	Blake	TE	Oklahoma	2015-16	84
Anderson	Margues		UCLA	2005	25	Bell	Shonn	TE	Clinch Valley	1999	82
Anderson	Terry	WR	Bethune–Cookman	1980	20	Bellore	Nick	LB	Central Michigan	2015–16	50
Anderson	Tim	S	Ohio State	1975	26	Belser	Ceaser	LB	Arkansas AM&N	1974	50
Andrus	Shane	K	Murray State	2009, '10	9	Bender	Jacob	T	Nicholls State	2008	77
Anelli	Mark	TE	Wisconsin	2002-03	85	Benefield	Daved	LB	Cal State Northridge	1996	99
Ansah	Ezekiel	DL	BYU	2020	94	Benjamin	Guy .	QB	Stanford	1981–83	7
Anthony	Cornelius	s LB	Texas A&M	2002-03	57	Benjamin	Travis	WR	Miami	2020-*	17
Arenas	Joe	HB	Omaha	1951-57	22, 82	Bentz	Roman	T	Tulane	1948	46
Armour	Justin	WR	Stanford	1997 (P)	82	Bergstrom	Tony	0L	Utah	2020	62
Armstead	Arik	DL	Oregon	2015-*	91	Berry	Rex	DB	BYU	1951–56	23, 83
Armstrong	Ray-Ray	/ LB	Miami (Fla.)	2015-17	54	Bethea	Antoine	S	Howard	2014–16	41
Asmus	Jim	Р	Hawaii	1987	9	Bethel–Thompson Bettiga	Mike	QB WR	Sacramento State Humboldt State	2013 1973	5 80
Asomugha	Nnamdi	CB	California	2013	28	Beverly	Ed	WR	Arizona State	1973	81
Atkins	Baraka	DT	Miami	2009	76	Bishop	Desmon		California	2014	44
Atkins	Bill	HB	Auburn	1958–59	29	Black	Stan	DB	Mississippi State	1977	26
Atkins	Dave	RB	UTEP	1973	28	Blackmore	Richard	CB	Mississippi State	1983	44
Atkins	James	DT	Virginia Union	2004	75	Blades	Al	S	Miami (Fla.)	2001	45
Audick	Dan	T/G	Hawaii	1981–82	61	Blair III	Ronald	DL	Appalachian State	2016–20	98
Austin	Tavon	WR	West Virginia	2020	5	Blevins	Tony	S	Kansas	1998	22
Ayers	John	G	West Texas State	1976–86	68	Blount	Ed	QB	Washington State	1987	10
			D			Blue	Forrest	С	Auburn	1968-74	75
			В			BlyDre'	CB No	rth Carolir	a2009	31	
Baas	David	G	Michigan	2005-10	64	Board	Dwaine	DE	North Carolina A&T	1979-88	76
Babb	Gene	FB	Austin	1957–58	32	Boatswain	Harry	T	New Haven	1991-94	65
Babcock	Harry	E	Georgia	1953–55	88	Bogan	Dontavia		South Florida	2011	9
Bahnsen	Ken	FB	North Texas State	1953	27	Bolden Jr.	Victor	WR	Oregon State	2017–18	17
Bahr	Matt	K	Penn State	1981	10	Boldin	Anquan	WR	Florida State	2013–15	81
Bajema	Billy	TE	Oklahoma State	2005-08	47	Bollinger	Brian	G	North Carolina	1992–94	71, 77
Baker	Dave	DB	Oklahoma	1959–61	25	Bonham	Shane	DT	Tennessee	1998–99	78
Baker	Jason	Р	lowa	2001-02	7	Bono	Steve	QB	UCLA	1989–93	13
Baker	Wayne	DT	BYU San Diago	1975	78 06	Boone	Alex	G/T	Ohio State	2010–15	75
Bakhtiari Balatti	Eric Ed	LB	San Diego Oakland High (Calif.)	2012	96 57	Boone	J.R.	HB	Tulsa	1952	24
Baldassin	Eu Mike	E LB	Washington	1946–48 1977–78	57 41, 52	Borland	Chris	LB	Wisconsin	2014	50
Baldassin	Mike	LB	Washington	1977–78		Bosa	Nick	DL O/O	Ohio State	2019-*	97
Balducci	Alex	OL	Oregon	2016	41, 52 75	Bosley	Bruce	C/G	West Virginia	1956–68	77
Baldwin	Jon	WR	Pittsburgh	2013	84	Bourne	Kendrick Matt	WR WR	Eastern Washington California	2017–20 1981	10, 84 81
Baldwin	Randy	RB	Mississippi	1995	21	Bouza Bowles	Todd	S	Temple	1901	22
Ball	Marcus	S	Memphis	2016	46	Bowman	NaVorro	S LB	Penn State	2010–17	53
Balmer	Kentwan		North Carolina	2008-09	96	Boyd	Elmo	WR	Eastern Kentucky	1978	84
Banaszek	Cas	T	Northwestern	1967–77	79	Boyd Boyd	Greg	DE	San Diego State	1976	98
Banducci	Bruno	Ġ	Stanford	1946–54	33, 63	Boyett	Lon	TE	Cal State Northridge	1904	82
Banta-Cain	Tully	LB	California	2007-08	95	Boykin	Greg	FB	Northwestern	1978	33
Barber	Mike	WR	Marshall	1989	86	Bradford	Carl	LB	Arizona State	2016	45
Barker	Roy	DE	North Carolina	1996–98	92	Bradley	Ed	LB	Wake Forest	1977–78	54
	,					,					٠.







						THE BAY					
Last	First	Position	College	Years	Jersey #	Last	First	Position	College	Years	Jersey #
Bragonier	Dennis	S	Stanford	1974	27	Carr	David	QB	Fresno State	2010	5
Brandes	John	TE	Cameron	1993	85	Carr	Earl	RB	Florida	1978	31
Brandon	Michael	DE	Florida	1995–96	78	Carr	Eddie	HB	Olney High (Pa.)	1947–49	85
Bregel	Jeff	G	USC	1987-89	65	Carr	Paul	LB	Houston	1955-58	57
Breida	Matt	RB	Georgia Southern	2017-19	22	Carradine	Tank	DT	Florida State	2013-17	95
Brendel	Jake	0L	UCLA	2020-*	64	Carrier	Derek	TE	Beloit	2013-14	46
Brien	Doug	K	California	1994–95	4	Carswell	Brandon		USC	2013	84
Briggs	Diyral	LB	Bowling Green	2009, '10	50	Carter	Andre	DE	California	2001–05	96
Bristor	John	S	Waynesburg	1979	29	Carter	Dexter	RB	Florida State	1990–94, 95–	
Britt	Charlie	HB	Georgia	1964	16 75	Carter	Michael	NT	SMU Santa Olana	1984–92	95
Brock Brock	Clyde Tramaine	T e CB	Utah State Belhaven	1963 2010–16	75 26	Casanega Casey	Ken Bernie	HB E	Santa Clara Bowling Green	1946, 1948 1961–66	83 30
Brockhaus	Jeff	K	Missouri	1987	5	Casey	Jim	DB	LSU	1948–52, '54	43, 93
Brodie	John	QB	Stanford	1957–73	12	Cassara	Frank	FB	St. Mary's	1954	32
Brohm	Jeff	QB	Louisville	1996–97	11	Cathcart	Sam	HB	Santa Barbara State	1949–50, '52	
Bronson	Zack	S	McNeese State	1997-03	31	Cathcart	Royal	НВ	Santa Barbara State	1950	94
Brooks	Ahmad	LB	Virginia	2008-16	55	Cavanaugh	Matt	QB	Pittsburgh	1983-85	6
Brooks	Chet	DB	Texas A&M	1988-90	31	Celek	Garrett	TE	Michigan State	2012-19	81, 88
Brown	Dennis	DE	Washington	1990–96	96	Ceresino	Gordy	LB	Stanford	1979	58
Brown	Gary	T	Georgia Tech	1998	61	Cerne	Joe	С	Northwestern	1965–67	56
Brown	Hardy	LB	Tulsa	1951–55	33, 73	Chandler	Jeff	K	Florida	2002-03	3
Brown	Jamie	T	Florida A&M	1998	72	Chandler	Wes	WR	Florida	1988	81
Brown Brown	Pete	C RB	Georgia Tech	1953–54 1987	56 22	Chapple	Jack	LB RB	Stanford	1965 1986–87	58 23
Brown	Ray Ray	G	South Carolina Arkansas State	1907	65	Cherry Childs	Tony Jason	no T	Oregon North Dakota	1900-07	23 76
Brown	Tarell	CB	Texas	2007–13	25	Choma	John	G/C	Virginia	1981–83	60, 78
Brown	Tony	DT	Memphis	2004-05	92	Churchman	Ricky	S	Texas	1980–81	33
Brown	Trent	0L	Florida	2015–17	77	Clark	Bryan	QB	Michigan State	1982–83	15
Browner	Keith	LB	USC	1987	59	Clark	Don	G	USC	1948–49	31
Bruce	Arland	WR/KR	Minnesota	2003	19	Clark	Dwight	WR	Clemson	1979-87	87
Bruce	Gail	Ε	Washington	1948-51	54, 88	Clark	Greg	TE	Stanford	1997-01	85
Bruce	Isaac	WR	Memphis	2008-09	88	Clark	Mario	CB	Oregon	1984	29
Bruer	Bob	TE	Mankato State	1979–80	82	Clark	Mike	DE	Florida	1982	90
Brumfield	Jackson		Southern Mississippi		80, 86	Clark	Monte	T	USC	1959–61	63
Bruney	Fred	HB	Ohio State	1953, 1956	45	Claybrooks	DeVone	DT	East Carolina	2003	93
Brunskill Pryant	Daniel Antonio	OL WR	San Diego State	2019–* 2006	60 81	Clayton Clement	Thomas	RB T	Kansas State	2008-* 2005	33 67
Bryant Bryant	Bob	T	Pittsburgh Texas Tech	1946–49	42	Clements	Anthony Nate	CB	Louisiana-Lafayette Ohio State	2005	22
Bryant	Junior	DT	Notre Dame	1940-49	90	Cleveland	Asante	TE	Miami (Fla.)	2014	45
Buckey	Jeff	T.	Stanford	1999	71	Cline	Tony	DE	Miami (Fla.)	1976–77	82
Buckley	Curtis	S	East Texas State	1996–98	28	Cline	Tony	TE	Stanford	1999	84
Buckner	Brentson	ı DT	Clemson	1998-00	99	Cloherty	Colin	TE	Brown	20010	83
Buckner	DeForest		Oregon	2016-19	99	Cochran	Mark	T	Baylor	1987	66, 76
Bull	Scott	QB	Arkansas	1976–78	19	Coffee	Glen	RB	Alabama	2009	29
Bungarda	Ken	T	Missouri	1980	64, 72	Cofer	Mike	K	North Carolina State	1988–93	6
Bunz	Dan	LB	Long Beach State	1978-84	57	Cohen	Joe Adrian	DT	Florida	2007	67
Burbridge Burke	Aaron Don	WR LB	Michigan State USC	2016–18 1950–54	13 32, 38, 66,	Colbert Colchico	Adrian Dan	DB E	Miami (Fla.) San Jose State	2017–18 1960–67	27, 38 86
68, 73	DOII	LD	030	1930-34	32, 30, 00,	Cole	Matt	WR	McKendree	2020	17
Burke	Vern	Е	Oregon State	1965	84	Coleman	Shon	T	Auburn	2018-*	78
Burns	Mike	DB	USC	1977	28	Coleman	Tevin	RB	Indiana	2019–20	26
Burt	Jim	NT	Miami (Fla.)	1989-91	64	Collett	Elmer	G	San Francisco State	1967-72	66
Bush	Reggie	RB	USC	2015	23	Collie	Bruce	T/G	Texas-Arlington	1985-89, '92	69
Bush	Steve	TE	Arizona State	2004-05	44	Collier	Floyd	T	San Jose State	1948	48
Butler	John	S	Principia	1987	26	Collier	Tim	CB	East Texas State	1982–84	47
Byham	Nate	TE	Pittsburgh	2010–11	82	Collins	Glen	DE	Mississippi State	1987	79
						Collins	Greg	LB	Notre Dame	1975	55
			C			Collins Comeaux	Ray Darren	T LB	LSU Arizona State	1950–52 1987	43, 72
Cadet	Travaris	RB	Appalachian State	2015	32	Compton	Tom	0L	South Dakota	2020– *	56, 59 66
Caldwell	Mike	WR	California	1995–96	13, 17, 81	Condo	Jon	LS	Maryland	2019	59
Caldwell	Ravin	LB	Arkansas	1993 (P)	54	Conklin	Cary	QB	Washington	1995	6
Calhoun	Mike	DT	Notre Dame	1980	60	Conlee	Gerry	C	St. Mary's	1946–47	22
Caliguire	Dean	C	Pittsburgh	1991	64	Connell	Mike	Р	Cincinnati	1978	10
Calvelli Campbell	Tony Carter	C LB	Stanford Weber State	1949 1970	31 51	Conner	Clyde	Е	Pacific	1956-63	86, 88
Campbell	Marion	T	Georgia	1970	76	Connolly	Ted	G	Santa Clara-Tulsa	1954, 56–62	64, 65
Campora	Don	† T	Pacific	1954–55	41, 76	Conway	Curtis	WR	USC	2004	89
Canley	Sheldon	RB	San Jose State	1991–92	20	Cook	Chris	CB	Virginia	2014	22
Carapella	Al	T	Miami (Fla.)	1951–55	45, 75	Cook	Toi Dill	DB	Stanford	1994	41 76
Carmazzi	Giovanni		Hofstra	2000-01	19	Cooke	Bill Adrian	DE TE	UMass (Amherst)	1976	76 40
Carolan	Brett	TE	Washington State	1994-95	86	Cooper Cooper	Adrian Bill	TE FB	Oklahoma Muskingum	1996 1961–64	49 34, 35
Carpenter	Dwaine	S	North Carolina A&T	2003-05	35	Cooper	Chris	DT	Nebraska–Omaha	2004–05	34, 35 93
Carpenter	John	T	Michigan	1949	40	Госорог	0.1110	51	.1051a5ha omana	_001 00	00





Last	First	Position	College	Years	Jersey #	Last	First	Position	College	Years	Jersey #
Cooper	Deke	S	Notre Dame	2006	35	DeSimone	Rick	TE	Cal State Northridge	1978	87
Cooper	Earl	FB/TE	Rice	1980–85	49, 89	Detmer	Ty	QB	BYU	1998	11
Cooper	George	LB	Michigan State	1987	52	Devey	Jordan	0L	Memphis	2015	65
Cooper	Josh	DE	Mississippi	2004-05	76	Dial	Quinton	DT	Alabama	2013-16	71
Cooper	Xavier	DL	Washington State	2017	96	Dilfer	Trent	QB	Fresno State	2006-07	12
Cordileone	Lou	G–LB	Clemson	1961	74	Dixon	Al	TE	Iowa State	1984	84
Cornelius	Charles	DB	Bethune-Cookman	1979-80	28	Dixon	Anthony	RB	Mississippi State	2010–13	24
Cortez Costa	Jose Dave	K T/G	Oregon State Wisconsin	2001–02, '0 2001	05 1, 6 76	Dobbs Dodge	Demarcu Dedrick	S TE/DT S	Georgia Florida State	2011–14 1994–96	96,83 33
Costanzo	Blake	LB	Lafayette	2011	70 51	Doleman	Chris	DE	Pittsburgh	1996–98	56
Courtney	Matt	S	Idaho State	1987	45	Doman	Brandon	QB	BYU	2002, 04	11
Cousineau	Tom	LB	Ohio State	1986-87	57, 59	Domres	Marty	QB	Columbia	1976	14, 16
Cowlings	Al	DE	USC	1979	79	Donahue	Mitch	LB	Wyoming	1991–92	54
Cox	Greg	S	San Jose State	1988, 90–9		Donnelly	George	DB	Illinois	1965–67	20
Cox	James	G	Stanford	1948	32	Donohue	Leon	T	San Jose State	1962–64	72
Cox Coyle	Perrish Brock	CB LB	Oklahoma State Montana	2012–14 2017–18	20 50	Dorsey Dorsey	Glenn Ken	DL QB	LSU Miami (Fla.)	2013–16 2003–05	90 7
Crabtree	Michael	WR	Texas Tech	2009–14	15	Douglas	Marques		Howard	2005-07	94
Craig	Roger	RB	Nebraska	1983–90	33	Douzable	Leger	DL	UCLA	2017	92
Crawford	Derrick	WR	Memphis State	1986	83	Dove	Eddie	DB	Colorado	1959-63	44
Cracraft	River	WR	Washington State	2020-*	86	Dow	Harley	G	San Jose State	1950	40
Crecion	Gabe	TE	UCLA	2004	47	Dowdle	Mike	LB	Texas	1963–66	53
Cribbs	Joe	RB	Auburn	1986–87	28	Downing	Walt	C/G	Michigan	1978–83	62
Crist Cromartie	Chuck Marcus	DB CB	Penn State Wisconsin	1978 2014–16	24 47, 20	Downs Draft	Bob Chris	G LB	USC Stanford	1951 1999	32 57
Cross	Bob	T	Kilgore J.C.	1956–57	47, 20 78	Drake	Joe	NT	Arizona	1987	61
Cross	Randy	G/C	UCLA	1976–88	51, 62	Drakeford	Tyronne	DB	Virginia Tech	1994–97, 2001	
Crow	John Dav		Texas A&M	1965–68	44	Draughn	Shaun	RB	North Carolina	2015–16	24
Crowe	Paul	HB	St. Mary's	1948	92	Dray	Jim	TE	Stanford	2016	49
Crowell	Otis	T	Hardin-Simmons	1947	45	Dressel	Chris	TE	Stanford	1987, 92	47, 88
Cullity	Dave	T	Utah	1989	68	Druckenmiller		QB	Virginia Tech	1997–98	14
Culliver	Chris	CB	South Carolina	2011–14	29	DuBose	Doug	RB	Nebraska	1987–88	25
Cundiff Cunningham	Billy Doug	K RB	Drake Mississippi	2012 1967–73	6 42	Duckett Dugan	Damane Fred	DT, T E	East Carolina Dayton	2006–08 1958–59	63, 95 87
Cunningham	Jermaine		Florida	2013	50	Dugan Dumervil	Elvis	LB	Louisville	2017	58
Curtis	Kevin	S	Texas Tech	2002	30	Duncan	Maury	QB	San Francisco State	1954–55	12
Cyprien	Johnatha		Florida International	2020	32	Dungy	,	DB	Minnesota	1979	27
				2020	3Z	Dungy	Tony	סט	wiiiiiicoua	1979	21
				2020	32	Dupree	Terrence	TE	Duke	2000	84
			D	2020	32	Dupree Durdan	Terrence Don	TE HB	Duke Oregon State	2000 1946–47	84 93
Daft	Kevin	QB		2001	17	Dupree Durdan Durham	Terrence Don Darius	TE HB WR	Duke Oregon State San Diego State	2000 1946–47 1983	84 93 84
Daft Dahl			D		17 43	Dupree Durdan Durham Durrette	Terrence Don Darius Michael	TE HB WR G	Duke Oregon State San Diego State West Virginia	2000 1946–47 1983 1986–87	84 93 84 64
Dahl Dahl	Kevin Craig Harvey	QB S T	D UC Davis North Dakota State Nevada	2001 2013–14 2005–06	17 43 76	Dupree Durdan Durham	Terrence Don Darius	TE HB WR	Duke Oregon State San Diego State	2000 1946–47 1983	84 93 84
Dahl Dahl Dahms	Kevin Craig Harvey Tom	QB S T T	D UC Davis North Dakota State Nevada San Diego State	2001 2013–14 2005–06 1957	17 43 76 70	Dupree Durdan Durham Durrette	Terrence Don Darius Michael	TE HB WR G	Duke Oregon State San Diego State West Virginia San Diego	2000 1946–47 1983 1986–87	84 93 84 64
Dahl Dahl Dahms Dalman	Kevin Craig Harvey Tom Chris	QB S T T C/G	D UC Davis North Dakota State Nevada San Diego State Stanford	2001 2013–14 2005–06 1957 1993–00	17 43 76 70 50, 67	Dupree Durdan Durham Durrette Dwelley	Terrence Don Darius Michael Ross	TE HB WR G TE	Duke Oregon State San Diego State West Virginia San Diego	2000 1946–47 1983 1986–87 2018– *	84 93 84 64 82
Dahl Dahl Dahms Dalman Daniels	Kevin Craig Harvey Tom Chris B.J.	QB S T T C/G QB	D UC Davis North Dakota State Nevada San Diego State Stanford South Florida	2001 2013–14 2005–06 1957 1993–00 2013	17 43 76 70 50, 67 5	Dupree Durdan Durham Durrette Dwelley Easley	Terrence Don Darius Michael Ross Walt	TE HB WR G TE	Duke Oregon State San Diego State West Virginia San Diego E West Virginia	2000 1946–47 1983 1986–87 2018–*	84 93 84 64 82
Dahl Dahl Dahms Dalman Daniels Daniels	Kevin Craig Harvey Tom Chris B.J. Darrion	QB S T T C/G QB DL	D UC Davis North Dakota State Nevada San Diego State Stanford South Florida Nebraska	2001 2013–14 2005–06 1957 1993–00 2013 2020– *	17 43 76 70 50, 67 5	Dupree Durdan Durham Durrette Dwelley Easley Easton	Terrence Don Darius Michael Ross Walt Nick	TE HB WR G TE	Duke Oregon State San Diego State West Virginia San Diego E West Virginia Harvard	2000 1946–47 1983 1986–87 2018–* 1981–82 2015	84 93 84 64 82 31 69
Dahl Dahl Dahms Dalman Daniels	Kevin Craig Harvey Tom Chris B.J.	QB S T T C/G QB DL RB	D UC Davis North Dakota State Nevada San Diego State Stanford South Florida	2001 2013–14 2005–06 1957 1993–00 2013 2020–* 1968	17 43 76 70 50, 67 5 65 33, 34	Dupree Durdan Durham Durrette Dwelley Easley	Terrence Don Darius Michael Ross Walt	TE HB WR G TE	Duke Oregon State San Diego State West Virginia San Diego E West Virginia	2000 1946–47 1983 1986–87 2018–*	84 93 84 64 82
Dahl Dahl Dahms Dalman Daniels Daniels Daniels	Kevin Craig Harvey Tom Chris B.J. Darrion Clem	QB S T T C/G QB DL	D UC Davis North Dakota State Nevada San Diego State Stanford South Florida Nebraska Prairie View	2001 2013–14 2005–06 1957 1993–00 2013 2020– *	17 43 76 70 50, 67 5 65 33, 34 29	Dupree Durdan Durham Durrette Dwelley Easley Easton Edwards	Terrence Don Darius Michael Ross Walt Nick Braylon	TE HB WR G TE FB C WR S DT	Duke Oregon State San Diego State West Virginia San Diego E West Virginia Harvard Michigan	2000 1946–47 1983 1986–87 2018–* 1981–82 2015 2011 2020 1969–72	84 93 84 64 82 31 69 17 38 74
Dahl Dahl Dahms Dalman Daniels Daniels Daniels Daughtery Davis Davis	Kevin Craig Harvey Tom Chris B.J. Darrion Clem Bob Anthony Chris	QB S T T C/G QB DL RB HB T CB	D UC Davis North Dakota State Nevada San Diego State Stanford South Florida Nebraska Prairie View Tulsa Rutgers Auburn	2001 2013–14 2005–06 1957 1993–00 2013 2020–* 1968 1966–67 2010–14, 2015–16	17 43 76 70 50, 67 5 65 33, 34 29 016 76 43	Dupree Durdan Durham Durrette Dwelley Easley Easton Edwards Edwards Edwards Edwards Edwards	Terrence Don Darius Michael Ross Walt Nick Braylon Chris Earl Marc	TE HB WR G TE FB C WR S DT RB	Duke Oregon State San Diego State West Virginia San Diego E West Virginia Harvard Michigan Idaho Wichita State Notre Dame	2000 1946–47 1983 1986–87 2018–* 1981–82 2015 2011 2020 1969–72 1997–98	84 93 84 64 82 31 69 17 38 74
Dahl Dahl Dahms Dalman Daniels Daniels Daniels Daughtery Davis Davis Davis	Kevin Craig Harvey Tom Chris B.J. Darrion Clem Bob Anthony Chris Eric	QB S T T C/G QB DL RB HB T CB	D UC Davis North Dakota State Nevada San Diego State Stanford South Florida Nebraska Prairie View Tulsa Rutgers Auburn Jacksonville State	2001 2013–14 2005–06 1957 1993–00 2013 2020–* 1968 1966–67 2010–14, 2015–16 1990–95	17 43 76 70 50, 67 5 65 33, 34 29 016 76 43 25	Dupree Durdan Durham Durrette Dwelley Easley Easton Edwards	Terrence Don Darius Michael Ross Walt Nick Braylon Chris Earl Marc Clevelan	TE HB WR G TE FB C WR S DT RB d DE	Duke Oregon State San Diego State West Virginia San Diego E West Virginia Harvard Michigan Idaho Wichita State Notre Dame Tennessee State	2000 1946–47 1983 1986–87 2018–* 1981–82 2015 2011 2020 1969–72 1997–98 1975–78	84 93 84 64 82 31 69 17 38 74 44 72
Dahl Dahl Dahms Dalman Daniels Daniels Daniels Daughtery Davis Davis Davis Davis Davis	Kevin Craig Harvey Tom Chris B.J. Darrion Clem Bob Anthony Chris Eric Jerome	QB S T T C/G QB DL RB HB T CB DB	D UC Davis North Dakota State Nevada San Diego State Stanford South Florida Nebraska Prairie View Tulsa Rutgers Auburn Jacksonville State Minnesota	2001 2013–14 2005–06 1957 1993–00 2013 2020–* 1968 1966–67 2010–14, 2015–16 1990–95 2002–04	17 43 76 70 50, 67 5 65 33, 34 29 016 76 43 25 75, 76, 92	Dupree Durdan Durham Durrette Dwelley Easley Easton Edwards Edwards Edwards Edwards Edwards Elam Elam	Terrence Don Darius Michael Ross Walt Nick Braylon Chris Earl Marc Clevelan Shane	TE HB WR G TE FB C WR S DT RB d DE LB	Duke Oregon State San Diego State West Virginia San Diego E West Virginia Harvard Michigan Idaho Wichita State Notre Dame Tennessee State Mississippi	2000 1946–47 1983 1986–87 2018–* 1981–82 2015 2011 2020 1969–72 1997–98 1975–78 2001	84 93 84 64 82 31 69 17 38 74 44 72 59
Dahl Dahl Dahms Dalman Daniels Daniels Daniels Daughtery Davis Davis Davis Davis Davis Davis Davis	Kevin Craig Harvey Tom Chris B.J. Darrion Clem Bob Anthony Chris Eric Jerome Johnny	QB S T T C/G QB DL RB HB T CB DB T/DE FB	D UC Davis North Dakota State Nevada San Diego State Stanford South Florida Nebraska Prairie View Tulsa Rutgers Auburn Jacksonville State Minnesota Alabama	2001 2013–14 2005–06 1957 1993–00 2013 2020–* 1968 1966–67 2010–14, 2015–16 1990–95 2002–04 1981	17 43 76 70 50, 67 5 65 33, 34 29 016 76 43 25 75, 76, 92 38	Dupree Durdan Durham Durrette Dwelley Easley Easton Edwards Edwards Edwards Edwards Edwards Elam Elam Elia	Terrence Don Darius Michael Ross Walt Nick Braylon Chris Earl Marc Clevelan Shane Bruce	TE HB WR G TE FB C WR S DT RB d DE LB LB	Duke Oregon State San Diego State West Virginia San Diego E West Virginia Harvard Michigan Idaho Wichita State Notre Dame Tennessee State Mississippi Ohio State	2000 1946–47 1983 1986–87 2018–* 1981–82 2015 2011 2020 1969–72 1997–98 1975–78 2001 1976–78	84 93 84 64 82 31 69 17 38 74 44 72 59 51,55
Dahl Dahl Dahms Dalman Daniels Daniels Daniels Davis	Kevin Craig Harvey Tom Chris B.J. Darrion Clem Bob Anthony Chris Eric Jerome Johnny Kyle	QB S T T C/G QB DL RB HB T CB DB T/DE FB	D UC Davis North Dakota State Nevada San Diego State Stanford South Florida Nebraska Prairie View Tulsa Rutgers Auburn Jacksonville State Minnesota Alabama Oklahoma	2001 2013–14 2005–06 1957 1993–00 2013 2020–* 1968 1966–67 2010–14, 2015–16 1990–95 2002–04 1981	17 43 76 70 50, 67 5 65 33, 34 29 016 76 43 25 75, 76, 92 38 64	Dupree Durdan Durham Durrette Dwelley Easley Easton Edwards Edwards Edwards Edwards Edwards Elam Elam	Terrence Don Darius Michael Ross Walt Nick Braylon Chris Earl Marc Clevelan Shane	TE HB WR G TE FB C WR S DT RB d DE LB	Duke Oregon State San Diego State West Virginia San Diego E West Virginia Harvard Michigan Idaho Wichita State Notre Dame Tennessee State Mississippi Ohio State South Carolina	2000 1946–47 1983 1986–87 2018–* 1981–82 2015 2011 2020 1969–72 1997–98 1975–78 2001	84 93 84 64 82 31 69 17 38 74 44 72 59
Dahl Dahl Dahms Dalman Daniels Daniels Daniels Daughtery Davis Davis Davis Davis Davis Davis Davis	Kevin Craig Harvey Tom Chris B.J. Darrion Clem Bob Anthony Chris Eric Jerome Johnny	QB S T T C/G QB DL RB HB T CB DB T/DE FB	D UC Davis North Dakota State Nevada San Diego State Stanford South Florida Nebraska Prairie View Tulsa Rutgers Auburn Jacksonville State Minnesota Alabama	2001 2013–14 2005–06 1957 1993–00 2013 2020–* 1968 1966–67 2010–14, 2015–16 1990–95 2002–04 1981	17 43 76 70 50, 67 5 65 33, 34 29 016 76 43 25 75, 76, 92 38	Dupree Durdan Durham Durrette Dwelley Easley Easton Edwards Edwards Edwards Edwards Elam Elam Elia Ellington	Terrence Don Darius Michael Ross Walt Nick Braylon Chris Earl Marc Clevelan Shane Bruce Bruce	TE HB WR G TE FB C WR S DT RB d DE LB LB WR	Duke Oregon State San Diego State West Virginia San Diego E West Virginia Harvard Michigan Idaho Wichita State Notre Dame Tennessee State Mississippi Ohio State	2000 1946–47 1983 1986–87 2018–* 1981–82 2015 2011 2020 1969–72 1997–98 1975–78 2001 1976–78 2014–16	84 93 84 64 82 31 69 17 38 74 44 72 59 51,55 10
Dahl Dahl Dahms Dalman Daniels Daniels Daniels Davis	Kevin Craig Harvey Tom Chris B.J. Darrion Clem Bob Anthony Chris Eric Jerome Johnny Kyle Leonard	QB S T T C/G QB DL RB HB T CB DB T/DE FB C G RB	D UC Davis North Dakota State Nevada San Diego State Stanford South Florida Nebraska Prairie View Tulsa Rutgers Auburn Jacksonville State Minnesota Alabama Oklahoma Texas South Carolina Ball State	2001 2013–14 2005–06 1957 1993–00 2013 2020–* 1968 1966–67 2010–14, 2015–16 1990–95 2002–04 1981 1978 2012 2015–16 2009	17 43 76 70 50,67 5 65 33,34 29 016 76 43 25 75,76,92 38 64 68 22 7	Dupree Durdan Durham Durrette Dwelley Easley Easton Edwards Edwards Edwards Edwards Elam Eliam Elia Ellington Elliott Elliott Ellison	Terrence Don Darius Michael Ross Walt Nick Braylon Chris Earl Marc Clevelan Shane Bruce Bruce Charles Lenvil Atiyyah	TE HB WR G TE FB C WR S DT RB DE LB WR T RB DE/DT	Duke Oregon State San Diego State West Virginia San Diego E West Virginia Harvard Michigan Idaho Wichita State Notre Dame Tennessee State Mississippi Ohio State South Carolina Oregon N.E. Missouri State Missouri	2000 1946–47 1983 1986–87 2018–* 1981–82 2015 2011 2020 1969–72 1997–98 1975–78 2001 1976–78 2014–16 1948 1979–81 2007	84 93 84 64 82 31 69 17 38 74 44 72 59 51, 55 10 46 35 78
Dahl Dahl Dahms Dalman Daniels Daniels Daniels Davis	Kevin Craig Harvey Tom Chris B.J. Darrion Clem Bob Anthony Chris Eric Jerome Johnny Kyle Leonard Mike Nate Sammy	QB S T C/G QB DL RB HB T CB DB T/DE FB C G RB QB CB	D UC Davis North Dakota State Nevada San Diego State Stanford South Florida Nebraska Prairie View Tulsa Rutgers Auburn Jacksonville State Minnesota Alabama Oklahoma Texas South Carolina Ball State Texas A&M	2001 2013–14 2005–06 1957 1993–00 2013 2020–* 1968 1966–67 2010–14, 2015–16 1990–95 2002–04 1981 1978 2012 2015–16 2009 2006	17 43 76 70 50,67 5 65 33,34 29 016 76 43 25 75,76,92 38 64 68 22 7	Dupree Durdan Durham Durrette Dwelley Easley Easton Edwards Edwards Edwards Edwards Elam Elia Ellington Elliott Elliott Ellison Ellison	Terrence Don Darius Michael Ross Walt Nick Braylon Chris Earl Marc Clevelan Shane Bruce Charles Lenvil Atiyyah Riki	TE HB WR G TE FB C WR S DT RB DE LB LB WR T RB DE/DT LB	Duke Oregon State San Diego State West Virginia San Diego E West Virginia Harvard Michigan Idaho Wichita State Notre Dame Tennessee State Mississippi Ohio State South Carolina Oregon N.E. Missouri State Missouri USC	2000 1946–47 1983 1986–87 2018–* 1981–82 2015 2011 2020 1969–72 1997–98 1975–78 2001 1976–78 2014–16 1948 1979–81 2007 1983–89	84 93 84 64 82 31 69 17 38 74 44 72 59 51, 55 10 46 35 78 50, 69
Dahl Dahl Dahms Dalman Daniels Daniels Daniels Davis	Kevin Craig Harvey Tom Chris B.J. Darrion Clem Bob Anthony Chris Eric Jerome Johnny Kyle Leonard Mike Nate Sammy Tommy	QB S T T C/G QB DL RB HB T CB DB T/DE FB C G RB QB CB K	UC Davis North Dakota State Nevada San Diego State Stanford South Florida Nebraska Prairie View Tulsa Rutgers Auburn Jacksonville State Minnesota Alabama Oklahoma Texas South Carolina Ball State Texas A&M LSU	2001 2013–14 2005–06 1957 1993–00 2013 2020–* 1968 1966–67 2010–14, 2015–16 1990–95 2002–04 1981 1978 2012 2015–16 2009 2006 1959–69	17 43 76 70 50,67 5 65 33,34 29 016 76 43 25 75,76,92 38 64 68 22 7	Dupree Durdan Durham Durrette Dwelley Easley Easton Edwards Edwards Edwards Edwards Elam Elia Ellington Elliott Elliott Ellison Ellison Elston	Terrence Don Darius Michael Ross Walt Nick Braylon Chris Earl Marc Clevelan Shane Bruce Charles Lenvil Atiyyah Riki Art	TE HB WR G TE FB C WR S DT RB d DE LB LB WR T RB DE/DT LB C	Duke Oregon State San Diego State West Virginia San Diego E West Virginia Harvard Michigan Idaho Wichita State Notre Dame Tennessee State Mississippi Ohio State South Carolina Oregon N.E. Missouri State Missouri USC South Carolina	2000 1946–47 1983 1986–87 2018–* 1981–82 2015 2011 2020 1969–72 1997–98 1975–78 2001 1976–78 2014–16 1948 1979–81 2007 1983–89 1946–48	84 93 84 64 82 31 69 17 38 74 44 72 59 51, 55 10 46 35 78 50, 69 21, 36
Dahl Dahl Dahms Dalman Daniels Daniels Daniels Davis	Kevin Craig Harvey Tom Chris B.J. Darrion Clem Bob Anthony Chris Eric Jerome Johnny Kyle Leonard Mike Nate Sammy Tommy Vernon	QB S T C/G QB DL RB HB T CB DB T/DE FB C G RB QB CB K TE	UC Davis North Dakota State Nevada San Diego State Stanford South Florida Nebraska Prairie View Tulsa Rutgers Auburn Jacksonville State Minnesota Alabama Oklahoma Texas South Carolina Ball State Texas A&M LSU Maryland	2001 2013–14 2005–06 1957 1993–00 2013 2020–* 1968 1966–67 2010–14, 20 2015–16 1990–95 2002–04 1981 1978 2012 2015–16 2009 2006 1959–69 2006–15	17 43 76 70 50,67 5 65 33,34 29 016 76 43 25 75,76,92 38 64 68 22 7 31 36 85	Dupree Durdan Durham Durrette Dwelley Easley Easton Edwards Edwards Edwards Edwards Elam Elia Ellington Elliott Ellison Ellison Elston Enanuel	Terrence Don Darius Michael Ross Walt Nick Braylon Chris Earl Marc Clevelan Shane Bruce Charles Lenvil Atiyyah Riki Art Ben	TE HB WR G TE FB C WR S DT RB d DE LB LB WR T RB DE/DT LB C S	Duke Oregon State San Diego State West Virginia San Diego E West Virginia Harvard Michigan Idaho Wichita State Notre Dame Tennessee State Mississippi Ohio State South Carolina Oregon N.E. Missouri State Missouri USC South Carolina UCLA	2000 1946–47 1983 1986–87 2018–* 1981–82 2015 2011 2020 1969–72 1997–98 1975–78 2001 1976–78 2014–16 1948 1979–81 2007 1983–89 1946–48 2005	84 93 84 64 82 31 69 17 38 74 44 72 59 51, 55 10 46 35 78 50, 69 21, 36 38
Dahl Dahl Dahms Dalman Daniels Daniels Daniels Davis	Kevin Craig Harvey Tom Chris B.J. Darrion Clem Bob Anthony Chris Eric Jerome Johnny Kyle Leonard Mike Nate Sammy Tommy Vernon Phil	QB S T C/G QB DL RB HB T CB DB T/DE FB C G RB QB CB K TE K	UC Davis North Dakota State Nevada San Diego State Stanford South Florida Nebraska Prairie View Tulsa Rutgers Auburn Jacksonville State Minnesota Alabama Oklahoma Texas South Carolina Ball State Texas A&M LSU Maryland Texas	2001 2013–14 2005–06 1957 1993–00 2013 2020–* 1968 1966–67 2010–14, 20 2015–16 1990–95 2002–04 1981 1978 2012 2015–16 2009 2006 1959–69 2006–15 2013–16	17 43 76 70 50,67 5 65 33,34 29 016 76 43 25 75,76,92 38 64 68 22 7 31 36 85	Dupree Durdan Durham Durrette Dwelley Easley Easton Edwards Edwards Edwards Edwards Elam Elam Elia Ellington Elliott Ellison Ellison Elston Emanuel Enderle	Terrence Don Darius Michael Ross Walt Nick Braylon Chris Earl Marc Clevelan Shane Bruce Bruce Charles Lenvil Atiyyah Riki Art Ben Dick	TE HB WR G TE FB C WR S DT RB d DE LB LB WR T RB DE/DT LB C S G	Duke Oregon State San Diego State West Virginia San Diego E West Virginia Harvard Michigan Idaho Wichita State Notre Dame Tennessee State Mississippi Ohio State South Carolina Oregon N.E. Missouri State Missouri USC South Carolina UCLA Minnesota	2000 1946–47 1983 1986–87 2018–* 1981–82 2015 2011 2020 1969–72 1997–98 1975–78 2001 1976–78 2014–16 1948 1979–81 2007 1983–89 1946–48 2005 1976	84 93 84 64 82 31 69 17 38 74 44 72 59 51, 55 10 46 35 78 50, 69 21, 36 38 63
Dahl Dahl Dahms Dalman Daniels Daniels Daniels Davis	Kevin Craig Harvey Tom Chris B.J. Darrion Clem Bob Anthony Chris Eric Jerome Johnny Kyle Leonard Mike Nate Sammy Tommy Vernon Phil Sheldon	QB S T C/G QB DL RB HB T CB DB T/DE FB C G RB QB CB K TE K DL	D UC Davis North Dakota State Nevada San Diego State Stanford South Florida Nebraska Prairie View Tulsa Rutgers Auburn Jacksonville State Minnesota Alabama Oklahoma Texas South Carolina Ball State Texas A&M LSU Maryland Texas Notre Dame	2001 2013–14 2005–06 1957 1993–00 2013 2020–* 1968 1966–67 2010–14, 20 2015–16 1990–95 2002–04 1981 1978 2012 2015–16 2009 2006 1959–69 2006–15 2013–16 2017–19	17 43 76 70 50,67 5 65 33,34 29 016 76 43 25 75,76,92 38 64 68 22 7 31 36 85 9	Dupree Durdan Durham Durrette Dwelley Easley Easton Edwards Edwards Edwards Edwards Elam Elam Elia Ellington Elliott Ellison Ellison Elston Emanuel Enderle Endriss	Terrence Don Darius Michael Ross Walt Nick Braylon Chris Earl Marc Clevelan Shane Bruce Bruce Bruce Lenvil Atiyyah Riki Art Ben Dick Al	TE HB WR G TE FB C WR S DT RB d DE LB LB LB C S G G E	Duke Oregon State San Diego State West Virginia San Diego E West Virginia Harvard Michigan Idaho Wichita State Notre Dame Tennessee State Mississippi Ohio State South Carolina Oregon N.E. Missouri State Missouri USC South Carolina UCLA Minnesota San Francisco State	2000 1946–47 1983 1986–87 2018–* 1981–82 2015 2011 2020 1969–72 1997–98 1975–78 2001 1976–78 2014–16 1948 1979–81 2007 1983–89 1946–48 2005 1976 1952	84 93 84 64 82 31 69 17 38 74 44 72 59 51,55 10 46 35 78 50,69 21,36 38 63 85
Dahl Dahl Dahms Dalman Daniels Daniels Daniels Davis	Kevin Craig Harvey Tom Chris B.J. Darrion Clem Bob Anthony Chris Eric Jerome Johnny Kyle Leonard Mike Nate Sammy Tommy Vernon Phil Sheldon Matthew	QB S T C/G QB DL RB HB T CB DB T/DE FB C G RB QB CB K TE K DL RB	UC Davis North Dakota State Nevada San Diego State Stanford South Florida Nebraska Prairie View Tulsa Rutgers Auburn Jacksonville State Minnesota Alabama Oklahoma Texas South Carolina Ball State Texas A&M LSU Maryland Texas	2001 2013–14 2005–06 1957 1993–00 2013 2020–* 1968 1966–67 2010–14, 20 2015–16 1990–95 2002–04 1981 1978 2012 2015–16 2009 2006 1959–69 2006–15 2013–16 2017–19	17 43 76 70 50,67 5 65 33,34 29 016 76 43 25 75,76,92 38 64 68 22 7 31 36 85 9	Dupree Durdan Durham Durrette Dwelley Easley Easton Edwards Edwards Edwards Edwards Elam Elam Elia Ellington Elliott Ellison Ellison Elston Emanuel Enderle	Terrence Don Darius Michael Ross Walt Nick Braylon Chris Earl Marc Clevelan Shane Bruce Bruce Charles Lenvil Atiyyah Riki Art Ben Dick	TE HB WR G TE FB C WR S DT RB d DE LB LB WR T RB DE/DT LB C S G	Duke Oregon State San Diego State West Virginia San Diego E West Virginia Harvard Michigan Idaho Wichita State Notre Dame Tennessee State Mississippi Ohio State South Carolina Oregon N.E. Missouri State Missouri USC South Carolina UCLA Minnesota San Francisco State Virginia Tech	2000 1946–47 1983 1986–87 2018–* 1981–82 2015 2011 2020 1969–72 1997–98 1975–78 2001 1976–78 2014–16 1948 1979–81 2007 1983–89 1946–48 2005 1976 1952 2000–04	84 93 84 64 82 31 69 17 38 74 44 72 59 51,55 10 46 35 78 50,69 21,36 38 63 85 95
Dahl Dahl Dahms Dalman Daniels Daniels Daniels Davis	Kevin Craig Harvey Tom Chris B.J. Darrion Clem Bob Anthony Chris Eric Jerome Johnny Kyle Leonard Mike Nate Sammy Tommy Vernon Phil Sheldon	QB S T C/G QB DL RB HB T CB DB T/DE FB C G RB QB CB K TE K DL	D UC Davis North Dakota State Nevada San Diego State Stanford South Florida Nebraska Prairie View Tulsa Rutgers Auburn Jacksonville State Minnesota Alabama Oklahoma Texas South Carolina Ball State Texas A&M LSU Maryland Texas Notre Dame North Carolina State	2001 2013–14 2005–06 1957 1993–00 2013 2020–* 1968 1966–67 2010–14, 20 2015–16 1990–95 2002–04 1981 1978 2012 2015–16 2009 2006 1959–69 2006–15 2013–16 2017–19 2018	17 43 76 70 50,67 5 65 33,34 29 016 76 43 25 75,76,92 38 64 68 22 7 31 36 85 9	Dupree Durdan Durham Durrette Dwelley Easley Easton Edwards Edwards Edwards Edwards Elam Elam Elia Ellington Elliott Ellison Ellison Enderle Endriss Engelberger	Terrence Don Darius Michael Ross Walt Nick Braylon Chris Earl Marc Clevelan Shane Bruce Bruce Bruce Lenvil Atiyyah Riki Art Ben Dick Al John	TE HB WR G TE FB C WR S DT RB d DE LB LB LB C S G E DE	Duke Oregon State San Diego State West Virginia San Diego E West Virginia Harvard Michigan Idaho Wichita State Notre Dame Tennessee State Mississippi Ohio State South Carolina Oregon N.E. Missouri State Missouri USC South Carolina UCLA Minnesota San Francisco State	2000 1946–47 1983 1986–87 2018–* 1981–82 2015 2011 2020 1969–72 1997–98 1975–78 2001 1976–78 2014–16 1948 1979–81 2007 1983–89 1946–48 2005 1976 1952	84 93 84 64 82 31 69 17 38 74 44 72 59 51,55 10 46 35 78 50,69 21,36 38 63 85
Dahl Dahl Dahms Dalman Daniels Daniels Daniels Daniels Davis	Kevin Craig Harvey Tom Chris B.J. Darrion Clem Bob Anthony Chris Eric Jerome Johnny Kyle Leonard Mike Nate Sammy Tommy Vernon Phil Sheldon Matthew Floyd Fred Kevin	QB S T C/G QB DL RB HB T CB DB T/DE FB C G RB QB CB K TE K DL RB LB DE LB	UC Davis North Dakota State Nevada San Diego State Stanford South Florida Nebraska Prairie View Tulsa Rutgers Auburn Jacksonville State Minnesota Alabama Oklahoma Texas South Carolina Ball State Texas A&M LSU Maryland Texas Notre Dame North Carolina State Florida Louisiana Tech Texas Christian	2001 2013–14 2005–06 1957 1993–00 2013 2020–* 1968 1966–67 2010–14, 21 2015–16 1990–95 2002–04 1981 1978 2012 2015–16 2009 2006 1959–69 2006–15 2013–16 2017–19 2018 1963–64 1981–85 1987	17 43 76 70 50,67 5 65 33,34 29 016 76 43 25 75,76,92 38 64 68 22 7 31 36 85 9 96 43 50,57,82 74 57	Dupree Durdan Durham Durrette Dwelley Easley Easton Edwards Edwards Edwards Edwards Elam Elam Elia Ellington Elliott Ellison Elston Emanuel Enderle Endriss Engelberger Ervins Eshmont Estes	Terrence Don Darius Michael Ross Walt Nick Braylon Chris Earl Marc Clevelan Shane Bruce Bruce Bruce Stane Bruce Bruce Bruce Atiyyah Riki Art Ben Dick Al John Ricky Len Patrick	TE HB WR G TE FB C WR S DT RB d DE LB LB LB C S G E DE RB HB T	Duke Oregon State San Diego State West Virginia San Diego E West Virginia Harvard Michigan Idaho Wichita State Notre Dame Tennessee State Mississippi Ohio State South Carolina Oregon N.E. Missouri State Missouri USC South Carolina UCLA Minnesota San Francisco State Virginia Tech USC Fordham Virginia	2000 1946–47 1983 1986–87 2018–* 1981–82 2015 2011 2020 1969–72 1997–98 1975–78 2001 1976–78 2014–16 1948 1979–81 2007 1983–89 1946–48 2005 1976 1952 2000–04 1995 1946–49 2005–07	84 93 84 64 82 31 69 17 38 74 44 72 59 51, 55 10 46 35 78 50, 69 21, 36 38 63 85 95 32 81 78, 88
Dahl Dahl Dahms Dalman Daniels Daniels Daniels Daniels Davis	Kevin Craig Harvey Tom Chris B.J. Darrion Clem Bob Anthony Chris Eric Jerome Johnny Kyle Leonard Mike Nate Sammy Tommy Vernon Phil Sheldon Matthew Floyd Fred Kevin Steve	QB S T C/G QB DL RB HB T CB DB T/DE FB C G RB QB CB K TE K DL RB DE LB QB	D UC Davis North Dakota State Nevada San Diego State Stanford South Florida Nebraska Prairie View Tulsa Rutgers Auburn Jacksonville State Minnesota Alabama Oklahoma Texas South Carolina Ball State Texas A&M LSU Maryland Texas Notre Dame North Carolina State Florida Louisiana Tech Texas Christian San Jose State	2001 2013–14 2005–06 1957 1993–00 2013 2020–* 1968 1966–67 2010–14, 2l 2015–16 1990–95 2002–04 1981 1978 2012 2015–16 2009 2006 1959–69 2006–15 2013–16 2017–19 2018 1963–64 1981–85 1987 1977–80	17 43 76 70 50,67 5 65 33,34 29 016 76 43 25 75,76,92 38 64 68 22 7 31 36 85 9 96 43 50,57,82 74 57	Dupree Durdan Durham Durrette Dwelley Easley Easton Edwards Edwards Edwards Edwards Elam Elam Elia Ellington Elliott Ellison Elston Emanuel Enderle Endriss Engelberger Ervins Eshmont Estes Etcheverry	Terrence Don Darius Michael Ross Walt Nick Braylon Chris Earl Marc Clevelan Shane Bruce Bruce Charles Lenvil Atiyyah Riki Art Ben Dick Al John Ricky Len Patrick Sam	TE HB WR G TE FB C WR S DT RB d DE LB LB LB C S G E DE RB HB T QB	Duke Oregon State San Diego State West Virginia San Diego E West Virginia Harvard Michigan Idaho Wichita State Notre Dame Tennessee State Mississippi Ohio State South Carolina Oregon N.E. Missouri State Missouri USC South Carolina UCLA Minnesota San Francisco State Virginia Tech USC Fordham Virginia Denver	2000 1946–47 1983 1986–87 2018–* 1981–82 2015 2011 2020 1969–72 1997–98 1975–78 2001 1976–78 2014–16 1948 1979–81 2007 1983–89 1946–48 2005 1976 1952 2000–04 1995 1946–49 2005–07 1963	84 93 84 64 82 31 69 17 38 74 44 72 59 51, 55 10 46 35 78 50, 69 21, 36 38 63 85 95 32 81 78, 88 14
Dahl Dahl Dahms Dalman Daniels Daniels Daniels Daughtery Davis	Kevin Craig Harvey Tom Chris B.J. Darrion Clem Bob Anthony Chris Eric Johnny Kyle Leonard Mike Nate Sammy Tommy Vernon Phil Sheldon Matthew Floyd Fred Kevin Steve Alex	QB S T C/G QB DL RB HB T CB DB T/DE FB C G RB QB CB K TE K DL RB LB DE LB QB FB	D UC Davis North Dakota State Nevada San Diego State Stanford South Florida Nebraska Prairie View Tulsa Rutgers Auburn Jacksonville State Minnesota Alabama Oklahoma Texas South Carolina Ball State Texas A&M LSU Maryland Texas Notre Dame North Carolina State Florida Louisiana Tech Texas Christian San Jose State Stanford	2001 2013–14 2005–06 1957 1993–00 2013 2020–* 1968 1966–67 2010–14, 2015–16 1990–95 2002–04 1981 1978 2012 2015–16 2009 2006 1959–69 2006–15 2013–16 2017–19 2018 1963–64 1987 1987 1977–80 2013	17 43 76 70 50,67 5 65 33,34 29 016 76 43 25 75,76,92 38 64 68 22 7 31 36 85 9 96 43 50,57,82 74 57	Dupree Durdan Durham Durrette Dwelley Easley Easton Edwards Edwards Edwards Elam Elia Ellington Elliott Ellison Ellison Eston Emanuel Enderle Endriss Engelberger Ervins Eshmont Estes Etcheverry Etienne	Terrence Don Darius Michael Ross Walt Nick Braylon Chris Earl Marc Clevelan Shane Bruce Bruce Charles Lenvil Atiyyah Riki Art Ben Dick Al John Ricky Len Patrick Sam LeRoy	TE HB WR G TE FB C WR S DT RB DE/DT LB C S G E DE RB HB T QB LB LB	Duke Oregon State San Diego State West Virginia San Diego E West Virginia Harvard Michigan Idaho Wichita State Notre Dame Tennessee State Mississippi Ohio State South Carolina Oregon N.E. Missouri State Missouri USC South Carolina UCLA Minnesota San Francisco State Virginia Tech USC Fordham Virginia Denver Nebraska	2000 1946–47 1983 1986–87 2018–* 1981–82 2015 2011 2020 1969–72 1997–98 1975–78 2001 1976–78 2004–16 1948 1979–81 2007 1983–89 1946–48 2005 1976 1952 2000–04 1995 1946–49 2005–07 1963 1990	84 93 84 64 82 31 69 17 38 74 44 72 59 51, 55 10 46 35 78 50, 69 21, 36 38 63 85 95 32 81 78, 88 14 50
Dahl Dahl Dahms Dalman Daniels Daniels Daniels Daughtery Davis	Kevin Craig Harvey Tom Chris B.J. Darrion Clem Bob Anthony Chris Eric Johnny Kyle Leonard Mike Nate Sammy Tommy Vernon Phil Sheldon Matthew Floyd Fred Kevin Steve Alex Derrick	QB S T C/G QB DL RB HB T CB DB T/DE FB C G RB QB CB K TE K DL RB LB DE LB QB FB G/T	UC Davis North Dakota State Nevada San Diego State Stanford South Florida Nebraska Prairie View Tulsa Rutgers Auburn Jacksonville State Minnesota Alabama Oklahoma Texas South Carolina Ball State Texas A&M LSU Maryland Texas Notre Dame North Carolina State Florida Louisiana Tech Texas Christian San Jose State Stanford USC	2001 2013–14 2005–06 1957 1993–00 2013 2020–* 1968 1966–67 2010–14, 2015–16 1990–95 2002–04 1981 1978 2012 2015–16 2009 2006 1959–69 2006–15 2013–16 2017–19 2018 1963–64 1987 1977–80 2013 1992–03	17 43 76 70 50,67 5 65 33,34 29 016 76 43 25 75,76,92 38 64 68 22 7 31 36 85 9 96 43 50,57,82 74 57 17 44 63	Dupree Durdan Durham Durrette Dwelley Easley Easton Edwards Edwards Edwards Elam Elia Ellington Elliott Ellison Ellison Eston Emanuel Enderle Endriss Engelberger Ervins Eshmont Estes Etcheverry Etienne Evans	Terrence Don Darius Michael Ross Walt Nick Braylon Chris Earl Marc Clevelan Shane Bruce Bruce Charles Lenvil Atiyyah Riki Art Ben Dick Al John Ricky Len Patrick Sam LeRoy Demetric	TE HB WR G TE FB C WR S DT RB DE/DT LB C S G E DE RB HB T QB LB LB C S G E D C C C C C C C C C C C C C C C C C C	Duke Oregon State San Diego State West Virginia San Diego E West Virginia Harvard Michigan Idaho Wichita State Notre Dame Tennessee State Mississippi Ohio State South Carolina Oregon N.E. Missouri State Missouri USC South Carolina UCLA Minnesota San Francisco State Virginia Tech USC Fordham Virginia Denver Nebraska Georgia	2000 1946–47 1983 1986–87 2018–* 1981–82 2015 2011 2020 1969–72 1997–98 1975–78 2001 1976–78 2001 1976–78 2014–16 1948 1979–81 2007 1983–89 1946–48 2005 1976 1952 2000–04 1995 1946–49 2005–07 1963 1990 2009–10	84 93 84 64 82 31 69 17 38 74 44 72 59 51, 55 10 46 35 78 50, 69 21, 36 38 63 85 95 32 81 78, 88 14 50 93
Dahl Dahl Dahms Dalman Daniels Daniels Daniels Daughtery Davis Dav	Kevin Craig Harvey Tom Chris B.J. Darrion Clem Bob Anthony Chris Eric Jerome Johnny Kyle Leonard Mike Nate Sammy Tommy Vernon Phil Sheldon Matthew Floyd Fred Kevin Steve Alex Derrick Ryan	QB S T C/G QB DL RB HB T CB DB T/DE FB C G RB QB CB K TE K DL RB DE LB QB FB G/T DL	UC Davis North Dakota State Nevada San Diego State Stanford South Florida Nebraska Prairie View Tulsa Rutgers Auburn Jacksonville State Minnesota Alabama Oklahoma Texas South Carolina Ball State Texas A&M LSU Maryland Texas Notre Dame North Carolina State Florida Louisiana Tech Texas Christian San Jose State Stanford USC Towson	2001 2013–14 2005–06 1957 1993–00 2013 2020–* 1968 1966–67 2010–14, 2015–16 1990–95 2002–04 1981 1978 2012 2015–16 2009 2006 1959–69 2006–15 2013–16 2017–19 2018 1963–64 1981–85 1987 1977–80 2013 1992–03 2018	17 43 76 70 50,67 5 65 33,34 29 016 76 43 25 75,76,92 38 64 68 22 7 31 36 85 9 96 43 50,57,82 74 57 17 44 63 92	Dupree Durdan Durham Durrette Dwelley Easley Easton Edwards Edwards Edwards Elam Elia Ellington Elliott Ellison Ellison Elston Emanuel Enderle Endriss Engelberger Ervins Eshmont Estes Etcheverry Etienne Evans Evans	Terrence Don Darius Michael Ross Michael Ross Walt Nick Braylon Chris Earl Marc Clevelan Shane Bruce Charles Lenvil Atiyyah Riki Art Ben Dick Al John Ricky Len Patrick Sam LeRoy Demetrick Ray	TE HB WR G TE FB C WR S DT RB LB WR T RB DE/DT LB C S G E E RB HB T QB LB C G C C C C C C C C C C C C C C C C C	Duke Oregon State San Diego State West Virginia San Diego E West Virginia Harvard Michigan Idaho Wichita State Notre Dame Tennessee State Mississippi Ohio State South Carolina Oregon N.E. Missouri State Missouri USC South Carolina UCLA Minnesota San Francisco State Virginia Tech USC Fordham Virginia Denver Nebraska Georgia Texas Western	2000 1946–47 1983 1986–87 2018–* 1981–82 2015 2011 2020 1969–72 1997–98 1975–78 2001 1976–78 2014–16 1948 1979–81 2007 1983–89 1946–48 2005 1976 1952 2000–04 1995 1946–49 2005–07 1963 1990 2009–10 1949–50	84 93 84 64 82 31 69 17 38 74 44 72 59 51, 55 10 46 35 78 50, 69 21, 36 38 63 85 95 32 81 78, 88 14 50 93 38, 46
Dahl Dahl Dahms Dalman Daniels Daniels Daniels Daughtery Davis Dav	Kevin Craig Harvey Tom Chris B.J. Darrion Clem Bob Anthony Chris Eric Jerome Johnny Kyle Leonard Mike Nate Sammy Tommy Vernon Phil Sheldon Matthew Floyd Fred Kevin Steve Alex Derrick Ryan Keith	QB S T C/G QB DL RB HB T CB DB T/DE FB C G RB QB CB K TE K DL RB DE LB QB G/T DL LB	UC Davis North Dakota State Nevada San Diego State Stanford South Florida Nebraska Prairie View Tulsa Rutgers Auburn Jacksonville State Minnesota Alabama Oklahoma Texas South Carolina Ball State Texas A&M LSU Maryland Texas Notre Dame North Carolina State Florida Louisiana Tech Texas Christian San Jose State Stanford USC Towson Tennessee	2001 2013–14 2005–06 1957 1993–00 2013 2020–* 1968 1966–67 2010–14, 20 2015–16 1990–95 2002–04 1981 1978 2012 2015–16 2009 2006 1959–69 2006–15 2013–16 2017–19 2018 1963–64 1981–85 1987 1977–80 2013 1992–03 2018 1989–93	17 43 76 70 50,67 5 65 33,34 29 016 76 43 25 75,76,92 38 64 68 22 7 31 36 85 9 96 43 50,57,82 74 57 17 44 63 92 59	Dupree Durdan Durham Durrette Dwelley Easley Easton Edwards Edwards Edwards Edwards Elam Ellia Ellington Elliott Ellison Elston Enderle Endriss Engelberger Ervins Eshmont Estes Etcheverry Etienne Evans Evans Evansen	Terrence Don Darius Michael Ross Michael Ross Walt Nick Braylon Chris Earl Marc Clevelan Shane Bruce Charles Lenvil Atiyyah Riki Art Ben Dick Al John Ricky Len Patrick Sam LeRoy Demetrick Ray Paul	TE HB WR G TE FB C WR S DT RB LB WT RB DE/DT LB C S G E E RB HB T QB LB C G G G	Duke Oregon State San Diego State West Virginia San Diego E West Virginia Harvard Michigan Idaho Wichita State Notre Dame Tennessee State Mississippi Ohio State South Carolina Oregon N.E. Missouri State Missouri USC South Carolina UCLA Minnesota San Francisco State Virginia Tech USC Fordham Virginia Denver Nebraska Georgia Texas Western Oregon State	2000 1946–47 1983 1986–87 2018–* 1981–82 2015 2011 2020 1969–72 1997–98 1975–78 2001 1976–78 2014–16 1948 1979–81 2007 1983–89 1946–48 2005 1976 1952 2000–04 1995 1946–49 2005–07 1963 1990 2009–10 1949–50 1948	84 93 84 64 82 31 69 17 38 74 44 72 59 51, 55 10 46 35 78 50, 69 21, 36 38 63 85 95 32 81 78, 88 14 50 93 38, 46 36 36 36 36 37 38 48 48 48 48 48 48 48 48 48 4
Dahl Dahl Dahms Dalman Daniels Daniels Daniels Daughtery Davis Dav	Kevin Craig Harvey Tom Chris B.J. Darrion Clem Bob Anthony Chris Eric Jerome Johnny Kyle Leonard Mike Nate Sammy Tommy Vernon Phil Sheldon Matthew Floyd Fred Kevin Steve Alex Derrick Ryan	QB S T C/G QB DL RB HB T CB DB T/DE FB C G RB QB CB K TE K DL RB DE LB QB FB G/T DL	UC Davis North Dakota State Nevada San Diego State Stanford South Florida Nebraska Prairie View Tulsa Rutgers Auburn Jacksonville State Minnesota Alabama Oklahoma Texas South Carolina Ball State Texas A&M LSU Maryland Texas Notre Dame North Carolina State Florida Louisiana Tech Texas Christian San Jose State Stanford USC Towson	2001 2013–14 2005–06 1957 1993–00 2013 2020–* 1968 1966–67 2010–14, 2015–16 1990–95 2002–04 1981 1978 2012 2015–16 2009 2006 1959–69 2006–15 2013–16 2017–19 2018 1963–64 1981–85 1987 1977–80 2013 1992–03 2018	17 43 76 70 50,67 5 65 33,34 29 016 76 43 25 75,76,92 38 64 68 22 7 31 36 85 9 96 43 50,57,82 74 57 17 44 63 92	Dupree Durdan Durham Durrette Dwelley Easley Easton Edwards Edwards Edwards Elam Elia Ellington Elliott Ellison Ellison Elston Emanuel Enderle Endriss Engelberger Ervins Eshmont Estes Etcheverry Etienne Evans Evans	Terrence Don Darius Michael Ross Michael Ross Walt Nick Braylon Chris Earl Marc Clevelan Shane Bruce Charles Lenvil Atiyyah Riki Art Ben Dick Al John Ricky Len Patrick Sam LeRoy Demetrick Ray	TE HB WR G TE FB C WR S DT RB LB WR T RB DE/DT LB C S G E E RB HB T QB LB C G C C C C C C C C C C C C C C C C C	Duke Oregon State San Diego State West Virginia San Diego E West Virginia Harvard Michigan Idaho Wichita State Notre Dame Tennessee State Mississippi Ohio State South Carolina Oregon N.E. Missouri State Missouri USC South Carolina UCLA Minnesota San Francisco State Virginia Tech USC Fordham Virginia Denver Nebraska Georgia Texas Western	2000 1946–47 1983 1986–87 2018–* 1981–82 2015 2011 2020 1969–72 1997–98 1975–78 2001 1976–78 2014–16 1948 1979–81 2007 1983–89 1946–48 2005 1976 1952 2000–04 1995 1946–49 2005–07 1963 1990 2009–10 1949–50	84 93 84 64 82 31 69 17 38 74 44 72 59 51, 55 10 46 35 78 50, 69 21, 36 38 63 85 95 32 81 78, 88 14 50 93 38, 46

Last	First	Position	9-	Years	Jersey #
			F		
Fagan	Kevin	DE	Miami (Fla.)	1987–93	75
Fahnhorst	Jim	LB	Minnesota	1984–90	55
Fahnhorst	Keith	T	Minnesota	1974–87	71, 89
Fann	Chad	TE	Florida A&M	1997–99	86
Farrell	Dillon	G/C	New Mexico	2014	56
Faryniarz	Brett	LB	San Diego State	1993	57
aylor	John	S	Santa Clara	1987	19, 47
Feher	Nick	G	Georgia	1951–54	37, 67
Ferrari	Ron	LB	Illinois	1982–86	54
Ferrell	Bob	RB	UCLA	1976–80	38
Fields	Ronald	DT	Mississippi State	2005-08	93, 95
Fiore	Dave	T	Hofstra	1996, 98–02	72, 74
Fisk	Bill	Е	USC	1946–47	56
Flagler	Terrence		Clemson	1987–89	32
Flanigan	Jim	DT	Notre Dame	2002	75
Flannigan-Fowl	es Demetri i	us LB	Arizona	2020-*	45
Fleck	P.J.	WR	Northern Illinois	2004-05	10
Fleming	Darius	LB	Notre Dame	2012-13	58
Flores	Mike	DE	Louisville	1995	92
Floyd	William	FB	Florida State	1994-97	40
Flynn	JP	0L	Montana State	2018	60
Fonoti	Fouimalo	G	Michigan State	2014	62
Ford	Dee	DL	Auburn	2019-*	55
oreman	Jay	LB	Nebraska	2006	51
orrest	Ed	C	Santa Clara	1946–47	24, 34
Foster	DeShaun	_	UCLA	2008	29
Foster	Reuben	LB	Alabama	2017–18	56
Foster	Roy	G	USC	1991–93	67
ountaine	Jamal	DE	Washington	1995	52, 56
Franceschi	Pete	HB	San Francisco	1946	82
Francis	Phil	RB	Stanford	1979–80	48
Francis	Russ	TE	Oregon	1982–87	81
Frank	John	ΤΈ	Ohio State	1984–88	86
Franklin	Aubrayo	DT	Tennessee	2007–10	92
Franz	_	G	San Jose State	1987	63
	Tracy				
Freitas	Jesse	QB	Santa Clara	1946	62
Fuller	Cameron		New Mexico State	2014	40
Fuller	Jeff	S/LB	Texas A&M	1984–89	49
Fuller	John	DB	Lamar Tech	1968–72	23, 30
-usco	Brandon	0L	Slippery Rock	2017	63
			G		
Gabbert	Blaine	QB	Missouri	2014-16	2
Gagliano	Bob	QB	Utah State	1986–87	11
Gaiters	Bob	HB	New Mexico State	1962-63	35
Galiffa	Arnie	QB	Army	1954	16
Galigher	Ed	DT	UCLA	1977–79	75
Garcia	Jeff	QB	San Jose State	1999-03	5
Garçon	Pierre	WR	Mount Union	2017-18	15
Gardner	Andrew	0L	Georgia Tech	2016	62
Garland	Ben	0L	Air Force	2019-20	63
Garlin	Don	HB	USC	1949–50	88
Garner	Charlie	RB	Tennessee	1999-00	25
Garnett	Joshua	G	Stanford	2016–18	65
Garnett	Scott	NT	Washington	1985	92
Garoppolo	Jimmy	QB	Eastern Illinois	2017-*	10
Garrett	Len	TE	New Mexico Highlands		82
Garvin	Terence	LB	West Virginia	2018	57
aarviii Gash	Thane	S	East Tennessee State		31
aasii Gaskins	Kendall	RB	Richmond	2015	30
aaskiris Gavric	Momcilo				30 17
	Fred		Belgrade	1969	
Gehrke		HB	Utah Stanford	1950	81
Gervais	Rick	S	Stanford	1981–83	24
Gibson	Thaddeu		Ohio State	2010	59
Gilbert	Jimmie	LB	Colorado	2017	47
Gilbert	Lewis	TE	Florida	1980	82
Gilliam	Garry	0L	Penn State	2017–18	76
Gilmore	Bryan	WR	Midwestern State	2006-07	81, 84
Ginn Jr.	Ted	WR	Ohio State	2010-12	19
Givens	Kevin	DL	Penn State	2019-*	90
Givens	Reggie	LB	Penn State	1998-99	59
	00				

		THE BAY					
Years	Jersey #	Last	First	Position	College	Years	Jersey #
		Gladney	Tony	WR	UNLV	1987	17, 86
1987–93	75	Glover	Clyde	DE	Fresno State	1987	93
1984–90	55	Goad	Paul	FB	Abilene Christian	1956	36
1974–87	71, 89	Gogan	Kevin	G	Washington	1997–98	66
1997-99	86	Goldson Gonsoulin	Dashon	S DB	Washington	2007–12	38 35
2014	56	Gonzaga	Austin John	Т	Baylor Mt. Diablo High (Calif.	1967 \ 1956_50	33 76
1993	57	Gooden	Tavares	LB	Miami	2011–12	56
1987 1951–54	19, 47 37, 67	Goodspeed	Dan	T/G	Kent State	2001	72
1982–86	54	Goodwin	Jonathar		Michigan	2011-13	59
1976–80	38	Goodwin	Marquise		Texas	2017–19	11
2005-08	93, 95	Gordon	Steve	С	California	1998	59, 64
1996, 98–02	72, 74	Gore Goss	Frank Antonio	RB LB	Miami (Fla.) North Carolina	2005–14 1989, 91–95	21 98
1946–47	56	Gossett	Bruce	K	Richmond	1970–74	30
1987–89 2002	32 75	Gould	Robbie	K	Penn State	2017-*	9
2020 –*	45	Gragg	Scott	T	Montana	2000-04	78
2004-05	10	Grant	Alan	CB	Stanford	1992	24, 26
2012-13	58	Grant	Larry	LB	Ohio State	2011–12	54 50
1995	92	Grasu Gray	Hroniss Tim	OL DB	Oregon Texas A&M	2020 1979	50 30
1994–97	40	Grbac	Elvis	QB	Michigan	1993–96	18
2018 2014	60 62	Green	Jacob	DE	Texas A&M	1992	76
2014 2019 –*	55	Green	Roderick	DE/LB	Central Missouri St.	2006-08	54
2006	51	Greene	Kevin	LB	Auburn	1997	91
1946–47	24, 34	Greenlaw	Dre	LB	Arkansas	2019-*	57
2008	29	Greenlee Greer	Fritz Terry	LB WR	Arizona Alabama State	1969 1987–89	59 29, 82, 83
2017–18	56	Gregory	Garland	G	Louisiana Tech	1946–47	32
1991–93	67	Grgich	Visco	G	Santa Clara	1946–52	34, 38, 47, 64
1995 1946	52, 56 82	Griffin	Don	CB	Middle Tennessee St.	1986-93	29
1979–80	48	Gutierrez	Brock	С	Central Michigan	2003-04	52
1982–87	81						
1984–88	86				Н		
2007–10	92	Hadley	Ron	LB	Washington	1987–88	54
1987	63	Haggans	Clark	LB	Colorado State	2012	51
1046	62		Charles	LD			
1946 2014	62 40	Haley	Charles Chad	LB WB	James Madison	1986-91, 98-	-99 94, 95
1946 2014 1984–89	62 40 49		Charles Chad Dana	LB WR S	James Madison Air Force		
2014	40	Haley Hall	Chad	WR	James Madison	1986–91, 98- 2012	-99 94, 95 14
2014 1984–89	40 49	Haley Hall Hall Hall Hall	Chad Dana Darryl Forrest	WR S S HB	James Madison Air Force Washington Washington San Francisco	1986–91, 98- 2012 1992–94 1995 1948	-99 94, 95 14 28 43 88
2014 1984–89 1968–72	40 49 23, 30	Haley Hall Hall Hall Hall Hall	Chad Dana Darryl Forrest Leon	WR S S HB CB	James Madison Air Force Washington Washington San Francisco Michigan	1986–91, 98- 2012 1992–94 1995 1948 2017	-99 94, 95 14 28 43 88 20
2014 1984–89 1968–72 2017	40 49 23, 30 63	Haley Hall Hall Hall Hall Hall	Chad Dana Darryl Forrest Leon Parker	WR S S HB CB	James Madison Air Force Washington Washington San Francisco Michigan Mississippi	1986–91, 98- 2012 1992–94 1995 1948 2017 1946	-99 94, 95 14 28 43 88 20 64, 84
2014 1984–89 1968–72 2017	40 49 23, 30 63	Haley Hall Hall Hall Hall Hall Hall	Chad Dana Darryl Forrest Leon Parker Rhett	WR S S HB CB HB DT	James Madison Air Force Washington Washington San Francisco Michigan Mississippi California	1986-91, 98- 2012 1992-94 1995 1948 2017 1946 1994	-99 94, 95 14 28 43 88 20 64, 84 91
2014 1984–89 1968–72 2017 2014–16 1986–87	40 49 23, 30 63	Haley Hall Hall Hall Hall Hall Hall Hall	Chad Dana Darryl Forrest Leon Parker Rhett Travis	WR S S HB CB HB DT DE	James Madison Air Force Washington Washington San Francisco Michigan Mississippi California BYU	1986-91, 98- 2012 1992-94 1995 1948 2017 1946 1994 2005	-99 94, 95 14 28 43 88 20 64, 84 91
2014 1984–89 1968–72 2017 2014–16 1986–87 1962–63	40 49 23, 30 63 2 11 35	Haley Hall Hall Hall Hall Hall Hall	Chad Dana Darryl Forrest Leon Parker Rhett	WR S S HB CB HB DT	James Madison Air Force Washington Washington San Francisco Michigan Mississippi California	1986-91, 98- 2012 1992-94 1995 1948 2017 1946 1994	-99 94, 95 14 28 43 88 20 64, 84 91
2014 1984–89 1968–72 2017 2014–16 1986–87 1962–63 1954	40 49 23, 30 63 2 11 35 16	Haley Hall Hall Hall Hall Hall Hall Hall Hal	Chad Dana Darryl Forrest Leon Parker Rhett Travis Windlan Je'ron Jewel	WR S S HB CB HB DT DE DB TE RB	James Madison Air Force Washington Washington San Francisco Michigan Mississippi California BYU S. Arizona State Louisiana—Monroe Southern Illinois	1986-91, 98- 2012 1992-94 1995 1948 2017 1946 1994 2005 1972-75 2015-16 2012	-99 94, 95 14 28 43 88 20 64, 84 91 92 43 85 33
2014 1984–89 1968–72 2017 2014–16 1986–87 1962–63	40 49 23, 30 63 2 11 35	Haley Hall Hall Hall Hall Hall Hall Hall Hal	Chad Dana Darryl Forrest Leon Parker Rhett Travis Windlan Je'ron Jewel Derrick	WR S S HB CB HB DT DE DB TE RB	James Madison Air Force Washington Washington San Francisco Michigan Mississippi California BYU S. Arizona State Louisiana—Monroe Southern Illinois Clemson	1986-91, 98- 2012 1992-94 1995 1948 2017 1946 1994 2005 1972-75 2015-16 2012 2004-05	-99 94, 95 14 28 43 88 20 64, 84 91 92 43 85 33 88
2014 1984–89 1968–72 2017 2014–16 1986–87 1962–63 1954 1977–79 1999–03 2017–18	40 49 23, 30 63 2 11 35 16 75 5	Haley Hall Hall Hall Hall Hall Hall Hall Hal	Chad Dana Darryl Forrest Leon Parker Rhett Travis Windlan Je'ron Jewel Derrick Dick	WR S S HB CB HB DT DE DB TE RB WR C	James Madison Air Force Washington Washington San Francisco Michigan Mississippi California BYU S. Arizona State Louisiana—Monroe Southern Illinois Clemson Fresno State	1986-91, 98- 2012 1992-94 1995 1948 2017 1946 1994 2005 1972-75 2015-16 2012 2004-05 1947	-99 94, 95 14 28 43 88 20 64, 84 91 92 43 85 33 88 26
2014 1984–89 1968–72 2017 2014–16 1986–87 1962–63 1954 1977–79 1999–03 2017–18 2016	40 49 23, 30 63 2 11 35 16 75 5 15 62	Haley Hall Hall Hall Hall Hall Hall Hall Hal	Chad Dana Darryl Forrest Leon Parker Rhett Travis Windlan Je'ron Jewel Derrick Dick Merton	WR S S HB CB HB DT DE DB TE RB WR C CB	James Madison Air Force Washington Washington San Francisco Michigan Mississippi California BYU S. Arizona State Louisiana—Monroe Southern Illinois Clemson Fresno State lowa	1986-91, 98- 2012 1992-94 1995 1948 2017 1946 1994 2005 1972-75 2015-16 2012 2004-05 1947 1991-98	-99 94, 95 14 28 43 88 20 64, 84 91 92 43 85 33 88 26 36
2014 1984–89 1968–72 2017 2014–16 1986–87 1962–63 1954 1977–79 1999–03 2017–18 2016 2019–20	40 49 23, 30 63 2 11 35 16 75 5 15 62 63	Haley Hall Hall Hall Hall Hall Hall Hall Hal	Chad Dana Darryl Forrest Leon Parker Rhett Travis Windlan Je'ron Jewel Derrick Dick	WR S S HB CB HB DT DE DB TE RB WR C	James Madison Air Force Washington Washington San Francisco Michigan Mississippi California BYU S. Arizona State Louisiana—Monroe Southern Illinois Clemson Fresno State	1986-91, 98- 2012 1992-94 1995 1948 2017 1946 1994 2005 1972-75 2015-16 2012 2004-05 1947	-99 94, 95 14 28 43 88 20 64, 84 91 92 43 85 33 88 26
2014 1984–89 1968–72 2017 2014–16 1986–87 1962–63 1954 1977–79 1999–03 2017–18 2016 2019–20 1949–50	40 49 23, 30 63 2 11 35 16 75 5 15 62 63 88	Haley Hall Hall Hall Hall Hall Hall Hall Hal	Chad Dana Darryl Forrest Leon Parker Rhett Travis Windlan Je'ron Jewel Derrick Dick Merton Chris Tim Joselio	WR S S HB CB HB DT DE DB TE RB WR C CB WR	James Madison Air Force Washington Washington San Francisco Michigan Mississippi California BYU S. Arizona State Louisiana—Monroe Southern Illinois Clemson Fresno State lowa Tennessee	1986-91, 98- 2012 1992-94 1995 1948 2017 1946 1994 2005 1972-75 2015-16 2012 2004-05 1947 1991-98 2008	-99 94, 95 14 28 43 88 20 64, 84 91 92 43 85 33 88 26 36 15 77 27
2014 1984–89 1968–72 2017 2014–16 1986–87 1962–63 1954 1977–79 1999–03 2017–18 2016 2019–20 1949–50 1999–00	40 49 23, 30 63 2 11 35 16 75 5 15 62 63 88 25	Haley Hall Hall Hall Hall Hall Hall Hall Hal	Chad Dana Darryl Forrest Leon Parker Rhett Travis Windlan Je'ron Jewel Derrick Dick Merton Chris Tim Joselio Bob	S S HB CB HB DT DE DB TE RB WR C CB WR G DB G	James Madison Air Force Washington Washington San Francisco Michigan Mississippi California BYU S. Arizona State Louisiana—Monroe Southern Illinois Clemson Fresno State lowa Tennessee BYU Texas Tech Kansas	1986-91, 98- 2012 1992-94 1995 1948 2017 1946 1994 2005 1972-75 2015-16 2012 2004-05 1947 1991-98 2008 1995-98 2004-05 1954-55	-99 94, 95 14 28 43 88 20 64, 84 91 92 43 85 33 88 26 36 15 77 27 69
2014 1984–89 1968–72 2017 2014–16 1986–87 1962–63 1954 1977–79 1999–03 2017–18 2016 2019–20 1949–50	40 49 23, 30 63 2 11 35 16 75 5 15 62 63 88	Haley Hall Hall Hall Hall Hall Hall Hall Hal	Chad Dana Darryl Forrest Leon Parker Rhett Travis Windlan Je'ron Jewel Derrick Dick Merton Chris Tim Joselio Bob Parys	S S HB CB HB DT DE DB TE RB WR C CB WR G DB G LB	James Madison Air Force Washington Washington San Francisco Michigan Mississippi California BYU S. Arizona State Louisiana—Monroe Southern Illinois Clemson Fresno State lowa Tennessee BYU Texas Tech Kansas Tennessee	1986-91, 98- 2012 1992-94 1995 1948 2017 1946 1994 2005 1972-75 2015-16 2012 2004-05 1947 1991-98 2008 1995-98 2004-05 1954-55 2006-12	-99 94, 95 14 28 43 88 20 64, 84 91 92 43 85 33 88 26 36 15 77 27 69 98
2014 1984–89 1968–72 2017 2014–16 1986–87 1962–63 1954 1977–79 1999–03 2017–18 2016 2019–20 1949–50 1999–00 2016–18 1985 2017–*	40 49 23, 30 63 2 11 35 16 75 5 15 62 63 88 25 65 92 10	Haley Hall Hall Hall Hall Hall Hall Hall Hal	Chad Dana Darryl Forrest Leon Parker Rhett Travis Windlan Je'ron Jewel Derrick Dick Merton Chris Tim Joselio Bob Parys Cedrick	S S HB CB HB DT DE DB TE RB WR C CB WR G DB G LB	James Madison Air Force Washington Washington San Francisco Michigan Mississippi California BYU S. Arizona State Louisiana—Monroe Southern Illinois Clemson Fresno State lowa Tennessee BYU Texas Tech Kansas Tennessee North Texas State	1986-91, 98- 2012 1992-94 1995 1948 2017 1946 1994 2005 1972-75 2015-16 2012 2004-05 1947 1991-98 2008 1995-98 2004-05 1954-55 2006-12 1970-79	-99 94, 95 14 28 43 88 20 64, 84 91 92 43 85 33 88 26 36 15 77 27 69 98 86
2014 1984–89 1968–72 2017 2014–16 1986–87 1962–63 1954 1977–79 1999–03 2017–18 2016 2019–20 1949–50 1999–00 2016–18 1985 2017–*	40 49 23, 30 63 2 11 35 16 75 5 15 62 63 88 25 65 92 10 82	Haley Hall Hall Hall Hall Hall Hall Hall Hal	Chad Dana Darryl Forrest Leon Parker Rhett Travis Windlan Je'ron Jewel Derrick Dick Merton Chris Tim Joselio Bob Parys Cedrick Adrian	S S HB CB HB DT DE DB TE RB WR C CB WR G DB G LB DE CB	James Madison Air Force Washington Washington San Francisco Michigan Mississippi California BYU S. Arizona State Louisiana—Monroe Southern Illinois Clemson Fresno State lowa Tennessee BYU Texas Tech Kansas Tennessee North Texas State Northwestern State	1986-91, 98- 2012 1992-94 1995 1948 2017 1946 1994 2005 1972-75 2015-16 2012 2004-05 1947 1991-98 2008 1995-98 2004-05 1954-55 2006-12 1970-79 1993-94	-99 94, 95 14 28 43 88 20 64, 84 91 92 43 85 33 88 26 36 15 77 27 69 98 86 45
2014 1984–89 1968–72 2017 2014–16 1986–87 1962–63 1954 1977–79 1999–03 2017–18 2016 2019–20 1949–50 1999–00 2016–18 1985 2017–* Is 1975 2018	40 49 23, 30 63 2 11 35 16 75 5 15 62 63 88 25 65 92 10 82 57	Haley Hall Hall Hall Hall Hall Hall Hall Hal	Chad Dana Darryl Forrest Leon Parker Rhett Travis Windlan Je'ron Jewel Derrick Dick Merton Chris Tim Joselio Bob Parys Cedrick	S S HB CB HB DT DE DB TE RB WR C CB WR G DB G LB	James Madison Air Force Washington Washington San Francisco Michigan Mississippi California BYU S. Arizona State Louisiana—Monroe Southern Illinois Clemson Fresno State lowa Tennessee BYU Texas Tech Kansas Tennessee North Texas State	1986-91, 98- 2012 1992-94 1995 1948 2017 1946 1994 2005 1972-75 2015-16 2012 2004-05 1947 1991-98 2008 1995-98 2004-05 1954-55 2006-12 1970-79	-99 94, 95 14 28 43 88 20 64, 84 91 92 43 85 33 88 26 36 15 77 27 69 98 86
2014 1984–89 1968–72 2017 2014–16 1986–87 1962–63 1954 1977–79 1999–03 2017–18 2016 2019–20 1949–50 1999–00 2016–18 1985 2017–* Is 1975 2018 ie 1992	40 49 23, 30 63 2 11 35 16 75 5 15 62 63 88 25 65 92 10 82 57 31	Haley Hall Hall Hall Hall Hall Hall Hall Hal	Chad Dana Darryl Forrest Leon Parker Rhett Travis Windlan Je'ron Jewel Derrick Dick Merton Chris Tim Joselio Bob Parys Cedrick Adrian Andre	S S HB CB HB DT DE DB TE RB WR C CB WR G DE CB FB	James Madison Air Force Washington Washington San Francisco Michigan Mississippi California BYU S. Arizona State Louisiana—Monroe Southern Illinois Clemson Fresno State lowa Tennessee BYU Texas Tech Kansas Tennessee North Texas State Northwestern State St. Mary's	1986-91, 98- 2012 1992-94 1995 1948 2017 1946 1994 2005 1972-75 2015-16 2012 2004-05 1947 1991-98 2008 1995-98 2004-05 1954-55 2006-12 1970-79 1993-94 1987	-99 94, 95 14 28 43 88 20 64, 84 91 92 43 85 33 88 26 36 15 77 27 69 98 86 45 47
2014 1984–89 1968–72 2017 2014–16 1986–87 1962–63 1954 1977–79 1999–03 2017–18 2016 2019–20 1949–50 1999–00 2016–18 1985 2017–* Is 1975 2018 ie 1992 2015	40 49 23, 30 63 2 11 35 16 75 5 15 62 63 88 25 65 92 10 82 57	Haley Hall Hall Hall Hall Hall Hall Hall Hal	Chad Dana Darryl Forrest Leon Parker Rhett Travis Windlan Je'ron Jewel Derrick Dick Merton Chris Tim Joselio Bob Parys Cedrick Adrian Andre Carroll Edgar Kevin	S S HB CB HB DT DE DB TE RB WR C B B DE CB FB HB DT DE DB TE TB DB TB DE CB TB TB DE CB TB	James Madison Air Force Washington Washington San Francisco Michigan Mississippi California BYU S. Arizona State Louisiana—Monroe Southern Illinois Clemson Fresno State lowa Tennessee BYU Texas Tech Kansas Tennessee North Texas State Northwestern State St. Mary's Colorado Jackson State Notre Dame	1986-91, 98- 2012 1992-94 1995 1948 2017 1946 1994 2005 1972-75 2015-16 2012 2004-05 1947 1991-98 2008 1995-98 2004-05 1954-55 2006-12 1970-79 1993-94 1987 1955 1973 1968	-99 94, 95 14 28 43 88 20 64, 84 91 92 43 85 33 88 26 36 15 77 27 69 98 86 45 47 27 63 68, 86
2014 1984–89 1968–72 2017 2014–16 1986–87 1962–63 1954 1977–79 1999–03 2017–18 2016 2019–20 1949–50 1999–00 2016–18 1985 2017–* Is 1975 2018 ie 1992	40 49 23, 30 63 2 11 35 16 75 5 15 62 63 88 25 65 92 10 82 57 31 30	Haley Hall Hall Hall Hall Hall Hall Hall Hal	Chad Dana Darryl Forrest Leon Parker Rhett Travis Windlan Je'ron Jewel Derrick Dick Merton Chris Tim Joselio Bob Parys Cedrick Adrian Andre Carroll Edgar Kevin Lem	S S HB CB HB DT DE DB TE RB WR C B B DE CB FB HB G DT HB	James Madison Air Force Washington Washington San Francisco Michigan Mississippi California BYU S. Arizona State Louisiana—Monroe Southern Illinois Clemson Fresno State Iowa Tennessee BYU Texas Tech Kansas Tennessee North Texas State Northwestern State St. Mary's Colorado Jackson State Notre Dame Emporia State	1986-91, 98- 2012 1992-94 1995 1948 2017 1946 1994 2005 1972-75 2015-16 2012 2004-05 1947 1991-98 2008 1995-98 2004-05 1954-55 2006-12 1970-79 1993-94 1987 1955 1973 1968 1955	-99 94, 95 14 28 43 88 20 64, 84 91 92 43 85 33 88 26 36 15 77 27 69 98 86 45 47 27 63 68, 86 32
2014 1984–89 1968–72 2017 2014–16 1986–87 1962–63 1954 1977–79 1999–03 2017–18 2016 2019–20 1949–50 1999–00 2016–18 1985 2017–* is 1975 2018 ie 1992 2015 1969	40 49 23, 30 63 2 11 35 16 75 5 15 62 63 88 25 65 92 10 82 57 31 30 17 81 24	Haley Hall Hall Hall Hall Hall Hall Hall Hal	Chad Dana Darryl Forrest Leon Parker Rhett Travis Windlan Je'ron Jewel Derrick Dick Merton Chris Tim Joselio Bob Parys Cedrick Adrian Andre Carroll Edgar Kevin Lem Derrick	S S HB CB HB DT DE DB TE RB WR G DB G LB CB FB HB G DT HB RB/KR	James Madison Air Force Washington Washington San Francisco Michigan Mississippi California BYU S. Arizona State Louisiana—Monroe Southern Illinois Clemson Fresno State Iowa Tennessee BYU Texas Tech Kansas Tennessee North Texas State Northwestern State St. Mary's Colorado Jackson State Notre Dame Emporia State Cornell	1986-91, 98- 2012 1992-94 1995 1948 2017 1946 1994 2005 1972-75 2015-16 2012 2004-05 1947 1991-98 2008 1995-98 2004-05 1954-55 2006-12 1970-79 1993-94 1987 1955 1973 1968 1955 1984-86	-99 94, 95 14 28 43 88 20 64, 84 91 92 43 85 33 88 26 36 15 77 27 69 98 86 45 47 27 63 68, 86 32 24
2014 1984–89 1968–72 2017 2014–16 1986–87 1962–63 1954 1977–79 1999–03 2017–18 2016 2019–20 1949–50 1999–00 2016–18 1985 2017–* Is 1975 2018 e 1992 2015 1969 1950 1981–83 2010	40 49 23, 30 63 2 11 35 16 75 5 15 62 63 88 25 65 92 10 82 57 31 30 17 81 24 59	Haley Hall Hall Hall Hall Hall Hall Hall Hal	Chad Dana Darryl Forrest Leon Parker Rhett Travis Windlan Je'ron Jewel Derrick Dick Merton Chris Tim Joselio Bob Parys Cedrick Adrian Andre Carroll Edgar Kevin Lem Derrick Eli	S S HB CB HB DT DE DB TE RB WR C CB WR G DB CB FB HB G DT HB RB/KR LB	James Madison Air Force Washington Washington San Francisco Michigan Mississippi California BYU S. Arizona State Louisiana—Monroe Southern Illinois Clemson Fresno State lowa Tennessee BYU Texas Tech Kansas Tennessee North Texas State Northwestern State St. Mary's Colorado Jackson State Notre Dame Emporia State Cornell Virginia	1986-91, 98- 2012 1992-94 1995 1948 2017 1946 1994 2005 1972-75 2015-16 2012 2004-05 1947 1991-98 2008 1995-98 2004-05 1954-55 2006-12 1970-79 1993-94 1987 1955 1973 1968 1955 1984-86 2015-17	-99 94, 95 14 28 43 88 20 64, 84 91 92 43 85 33 88 26 36 15 77 27 69 98 86 45 47 27 63 68, 86 32 24 57, 58
2014 1984–89 1968–72 2017 2014–16 1986–87 1962–63 1954 1977–79 1999–03 2017–18 2016 2019–20 1949–50 1999–00 2016–18 1985 2017–* Is 1975 2018 e 1992 2015 1969 1950 1981–83 2010 2017	40 49 23, 30 63 2 11 35 16 75 5 15 62 63 88 25 65 92 10 82 57 31 30 17 81 24 59 47	Haley Hall Hall Hall Hall Hall Hall Hall Hal	Chad Dana Darryl Forrest Leon Parker Rhett Travis Windlan Je'ron Jewel Derrick Dick Merton Chris Tim Joselio Bob Parys Cedrick Adrian Andre Carroll Edgar Kevin Lem Derrick	S S HB CB HB DT DE DB TE RB WR G DB G LB CB FB HB G DT HB RB/KR	James Madison Air Force Washington Washington San Francisco Michigan Mississippi California BYU S. Arizona State Louisiana—Monroe Southern Illinois Clemson Fresno State Iowa Tennessee BYU Texas Tech Kansas Tennessee North Texas State Northwestern State St. Mary's Colorado Jackson State Notre Dame Emporia State Cornell	1986-91, 98- 2012 1992-94 1995 1948 2017 1946 1994 2005 1972-75 2015-16 2012 2004-05 1947 1991-98 2008 1995-98 2004-05 1954-55 2006-12 1970-79 1993-94 1987 1955 1973 1968 1955 1984-86	-99 94, 95 14 28 43 88 20 64, 84 91 92 43 85 33 88 26 36 15 77 27 69 98 86 45 47 27 63 68, 86 32 24
2014 1984–89 1968–72 2017 2014–16 1986–87 1962–63 1954 1977–79 1999–03 2017–18 2016 2019–20 1949–50 1999–00 2016–18 1985 2017–* Is 1975 2018 e 1992 2015 1969 1950 1981–83 2010 2017 1980	40 49 23, 30 63 2 11 35 16 75 5 15 62 63 88 25 65 92 10 82 57 31 30 17 81 24 59 47 82	Haley Hall Hall Hall Hall Hall Hall Hall Hal	Chad Dana Darryl Forrest Leon Parker Rhett Travis Windlan Je'ron Jewel Derrick Dick Merton Chris Tim Joselio Bob Parys Cedrick Adrian Andre Carroll Edgar Kevin Lem Derrick Eli Chris	S S HB CB HB DT DE B TE RB WR C CB WR G DB G LB DT HB RB/KR LB WR	James Madison Air Force Washington Washington San Francisco Michigan Mississippi California BYU S. Arizona State Louisiana—Monroe Southern Illinois Clemson Fresno State lowa Tennessee BYU Texas Tech Kansas Tennessee North Texas State Northwestern State St. Mary's Colorado Jackson State Notre Dame Emporia State Cornell Virginia California	1986-91, 98- 2012 1992-94 1995 1948 2017 1946 1994 2005 1972-75 2015-16 2012 2004-05 1947 1991-98 2008 1995-98 2004-05 1954-55 2006-12 1970-79 1993-94 1987 1955 1973 1968 1955 1984-86 2015-17 2016	-99 94, 95 14 28 43 88 20 64, 84 91 92 43 85 33 88 26 36 15 77 27 69 98 86 45 47 27 63 68, 86 32 24 57, 58 14
2014 1984–89 1968–72 2017 2014–16 1986–87 1962–63 1954 1977–79 1999–03 2017–18 2016 2019–20 1949–50 1999–00 2016–18 1985 2017–* Is 1975 2018 e 1992 2015 1969 1950 1981–83 2010 2017 1980 2017–18	40 49 23, 30 63 2 11 35 16 75 5 15 62 63 88 25 65 92 10 82 57 31 30 17 81 24 59 47 82 76	Haley Hall Hall Hall Hall Hall Hall Hall Hal	Chad Dana Darryl Forrest Leon Parker Rhett Travis Windlan Je'ron Jewel Derrick Dick Merton Chris Tim Joselio Bob Parys Cedrick Adrian Andre Carroll Edgar Kevin Lem Derrick Eli Chris Chris Willie DuJuan	S S HB CB HB DT DE B TE B WR C CB WR G DB CB FB HB G DT HB RB/KR LB RB	James Madison Air Force Washington Washington San Francisco Michigan Mississippi California BYU S. Arizona State Louisiana—Monroe Southern Illinois Clemson Fresno State lowa Tennessee BYU Texas Tech Kansas Tennessee North Texas State Northwestern State St. Mary's Colorado Jackson State Notre Dame Emporia State Cornell Virginia California Kansas State Nebraska Troy	1986-91, 98- 2012 1992-94 1995 1948 2017 1946 1994 2005 1972-75 2015-16 2012 2004-05 1947 1991-98 2008 1995-98 2004-05 1954-55 2006-12 1970-79 1993-94 1987 1955 1973 1968 1955 1973 1968 2015-17 2016 2013 1973-83 2015-16	-99 94, 95 14 28 43 88 20 64, 84 91 92 43 85 33 88 26 36 15 77 27 69 98 86 45 47 27 63 68, 86 32 24 57, 58 14 13 59 32
2014 1984–89 1968–72 2017 2014–16 1986–87 1962–63 1954 1977–79 1999–03 2017–18 2016 2019–20 1949–50 1999–00 2016–18 1985 2017–* Is 1975 2018 e 1992 2015 1969 1950 1981–83 2010 2017 1980	40 49 23, 30 63 2 11 35 16 75 5 15 62 63 88 25 65 92 10 82 57 31 30 17 81 24 59 47 82	Haley Hall Hall Hall Hall Hall Hall Hall Hal	Chad Dana Darryl Forrest Leon Parker Rhett Travis Windlan Je'ron Jewel Derrick Dick Merton Chris Tim Joselio Bob Parys Cedrick Adrian Andre Carroll Edgar Kevin Lem Derrick Eli Chris Chris Willie DuJuan Joe	S S HB CB HB DT DE DB TE RB WC CB WR G DB CB FB HB G DT HB RB/KR WR LB RB LB	James Madison Air Force Washington Washington San Francisco Michigan Mississippi California BYU S. Arizona State Louisiana—Monroe Southern Illinois Clemson Fresno State lowa Tennessee BYU Texas Tech Kansas Tennessee North Texas State Northwestern State St. Mary's Colorado Jackson State Notre Dame Emporia State Cornell Virginia California Kansas State Nebraska Troy Georgia Tech	1986-91, 98- 2012 1992-94 1995 1948 2017 1946 1994 2005 1972-75 2015-16 2012 2004-05 1947 1991-98 2008 1995-98 2004-05 1954-55 2006-12 1970-79 1993-94 1987 1955 1973 1968 1955 1973 1968 2015-17 2016 2013 1973-83 2015-16 1978	-99 94, 95 14 28 43 88 20 64, 84 91 92 43 85 33 88 26 36 15 77 27 69 98 86 45 47 27 63 68, 86 32 24 57, 58 14 13 59 32 50
2014 1984–89 1968–72 2017 2014–16 1986–87 1962–63 1954 1977–79 1999–03 2017–18 2016 2019–20 1949–50 1999–00 2016–18 1985 2017–* Is 1975 2018 e 1992 2015 1969 1950 1981–83 2010 2017–18 2006–07	40 49 23, 30 63 2 11 35 16 75 5 15 62 63 88 25 65 92 10 82 57 31 30 17 81 24 59 47 82 76 81, 84	Haley Hall Hall Hall Hall Hall Hall Hall Hal	Chad Dana Darryl Forrest Leon Parker Rhett Travis Windlan Je'ron Jewel Derrick Dick Merton Chris Tim Joselio Bob Parys Cedrick Adrian Andre Carroll Edgar Kevin Lem Derrick Eli Chris Chris Willie DuJuan Joe Kwame	S S HB CB HB T DE DB TE RB WC CB WR G DE CB FB HB G T HB KR LB WR LB RB LB T	James Madison Air Force Washington Washington San Francisco Michigan Mississippi California BYU S. Arizona State Louisiana—Monroe Southern Illinois Clemson Fresno State lowa Tennessee BYU Texas Tech Kansas Tennessee North Texas State Northwestern State St. Mary's Colorado Jackson State Norte Dame Emporia State Cornell Virginia California Kansas State Nebraska Troy Georgia Tech Stanford	1986-91, 98- 2012 1992-94 1995 1948 2017 1946 1994 2005 1972-75 2015-16 2012 2004-05 1947 1991-98 2008 1995-98 2004-05 1954-55 2006-12 1970-79 1993-94 1987 19955 1973 1968 1955 1973 1968 1955 1973 1968 1955 1973 1968 1955 1973 1968 1955 1973 1968 1955 1973 1968 1955 1973 1968 1955 1973 1968 1955 1973 1968 1955 1973 1968 1955 1973 1968 1955 1973 1968 1955 1973 1968 1955 1973 1968 1955 1973 1968 1955 1973 1968 1955 1973 1968 1955 1973 1968 1955 1973 1968 1955 1973 1968 1955 1973 1968 1973 1973 1973 1973 1973 1973 1973 1973	-99 94, 95 14 28 43 88 20 64, 84 91 92 43 85 33 88 26 36 15 77 27 69 98 86 45 47 27 63 68, 86 32 24 57, 58 14 13 59 32 50 77
2014 1984–89 1968–72 2017 2014–16 1986–87 1962–63 1954 1977–79 1999–03 2017–18 2016 2019–20 1949–50 1999–00 2016–18 1985 2017–* Is 1975 2018 e 1992 2015 1969 1950 1981–83 2017 1980 2017–18 2006–07 2010–12	40 49 23, 30 63 2 11 35 16 75 5 15 62 63 88 25 65 92 10 82 57 31 30 17 81 24 59 47 82 76 81, 84 19	Haley Hall Hall Hall Hall Hall Hall Hall Hal	Chad Dana Darryl Forrest Leon Parker Rhett Travis Windlan Je'ron Jewel Derrick Dick Merton Chris Tim Joselio Bob Parys Cedrick Adrian Andre Carroll Edgar Kevin Lem Derrick Eli Chris Chris Willie DuJuan Joe	S S HB CB HB DT DE DB TE RB WC CB WR G DB CB FB HB G DT HB RB/KR WR LB RB LB	James Madison Air Force Washington Washington San Francisco Michigan Mississippi California BYU S. Arizona State Louisiana—Monroe Southern Illinois Clemson Fresno State lowa Tennessee BYU Texas Tech Kansas Tennessee North Texas State Northwestern State St. Mary's Colorado Jackson State Notre Dame Emporia State Cornell Virginia California Kansas State Nebraska Troy Georgia Tech	1986-91, 98- 2012 1992-94 1995 1948 2017 1946 1994 2005 1972-75 2015-16 2012 2004-05 1947 1991-98 2008 1995-98 2004-05 1954-55 2006-12 1970-79 1993-94 1987 1955 1973 1968 1955 1973 1968 2015-17 2016 2013 1973-83 2015-16 1978	-99 94, 95 14 28 43 88 20 64, 84 91 92 43 85 33 88 26 36 15 77 27 69 98 86 45 47 27 63 68, 86 32 24 57, 58 14 13 59 32 50



Years

1978, '80

2011-15

2019-*

2014-17

1970-73

2003-04

1995-96

2010-14

2016-17

1966-67

1989-92

1994-95

1999-05

1974-79

2006-07

2012-14

2009-12

2000 - 12

2005-08

2012-16

1999-00

1948-56

1979-80

1966-67

2001-06

1984-85

1991-93

1954-56

1961-76

1975-76

1969-70

1964-65

1974-76

1987-97

2016-17

1951-52, 54-58

 $\times \times \times \times$

Jersey #

65,66

14, 17

59,95

55, 85

23, 53

84,88





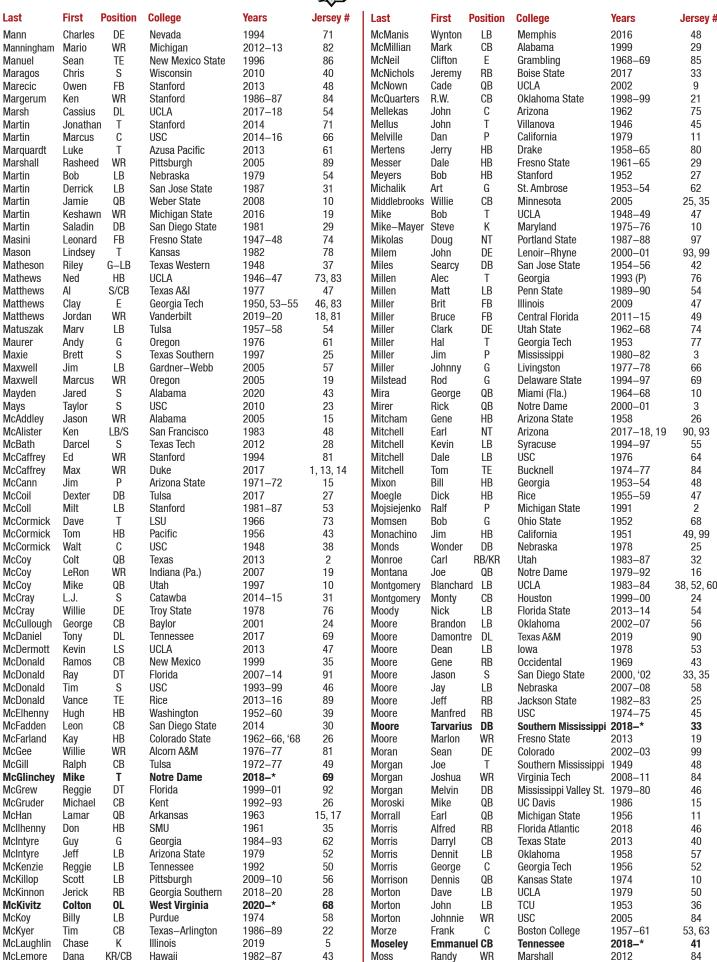




						INL DAI					
Last	First	Position	College	Years	Jersey #	Last	First	Position	College	Years	Jersey #
Jones	D.J.	DL	Mississippi	2017-*	93	Langham	Antonio	CB	Alabama	1998	43
Jones	Datone	DL	UCLA	2017	96	LaRose	Dan	DE	Missouri	1965	87
Jones	Don	DB	Arkansas State	2017	20, 36	Larson	Bill	TE	Colorado State	1975	85
Jones	Larry	WR	N.E. Missouri State	1978	21, 87	Lash	Jim	WR	Northwestern	1976–77	87
Jones	Terry	TE	Alabama	2005	49	Latimer	Al	CB	Clemson	1980	29
Jordan	Darin	LB	Northeastern	1991–94	90	Lattimore	Marcus	RB	South Carolina	2013–14	38
Jordan	Dion	DL	Oregon	2020	96	Lauderdale	Andrew	0L	New Hampshire	2019	64
Jordan	James	WR TE	Louisiana Tech	2002-05	18, 46	Laughlin	Bud	FB RB	Kansas	1955	36
Jorden	Tim	LB	Indiana	1995 2010	48 58	Lawrence Lawson	Amos Manny	кв LB	North Carolina North Carolina St.	1981–82 2006–10	20 99
Joseph Judie	Alex Ed	LB	Temple Northern Arizona	1982–83	50 50	Lawson	Steve	G	Kansas	1976	61, 65
Jury	Bob	S	Pittsburgh	1902-03	26	LeCount	Terry	WR	Florida	1978	80
Juszczyk	Kyle	FB	Harvard	2017 –*	44	Ledford	Dwayne	T	East Carolina	1999, 2003–0	
ouozozyk	ityio		nui vui u	2017		Ledyard	Hal	QB	Tenn.—Chattanooga	1953	12
			K			Lee	Amp	RB	Florida State	1992–93	22
l/a an amai al c	Oalin	ΔD		0011 10	7	Lee	Andy	Р	Pittsburgh	2004–14	4
Kaepernick	Colin	QB	Nevada	2011–16	7 66	Lee	Dwight	RB	Michigan State	1968	49
Kammerer Katnik	Carlton Norm	LB C	Pacific USC	1961–62 2005	63	Lee	Elijah	LB	Kansas State	2017-19	47
Keasey	Zak	FB	Princeton	2003	45	Lee	Kevin	WR	Alabama	1996	17
Keeble	Jerry	LB	Minnesota	1987	98	Lee	Mark	CB	Washington	1991	27
Keever	Carl	LB	Boise State	1987	41	Legette	Tyrone	CB	Nebraska	1998	45
Keith	John	S	Furman	2000-03	28	Legree	Lance	DT	Notre Dame	2006	92
Kelcher	Louie	NT	SMU	1984	94	Lelie	Ashley	WR	Hawaii	2007	18
Kelly	Gorden	LB	Georgia	1960–61	83	Lemonier	Corey	LB	Auburn	2013–15	96
Kelly	Todd	DE	Tennessee	1993–94	58	Leonard	Anthony	DB	Virginia Union	1976–78	42
Kelm	Larry	LB	Texas A&M	1993	52	Leonard	Jim	C	Santa Clara	1985	63
Kemp	Jeff	QB	Dartmouth	1986	9	Leonhardt	Brian	TE	Bemidji State	2015	46
Keneley	Matt	DT	USC	1999	75	Leopold Leverette	Bobby Otis	LB DE	Notre Dame	1980–83 2004	45, 52 93
Kennedy	Allan	T	Washington State	1981-84	66	Leverette	Chuck	RB	Ala.—Birmingham Arizona	2004 1997–98	93 32
Kennedy	Sam	LB	San Jose State	1988	57	Lewis	Eddie	DB	Kansas	1976–79	22
Kenney	Charles	G	San Francisco	1947	38	Lewis	Gary	FB	Arizona State	1964–69	22
Kerley	Jeremy	WR	Texas Christian	2016	17	Lewis	Jonas	RB	San Diego State	2000-01	43
Kilgore	Daniel	G	Appalachian State	2011–17	67	Lewis	Keith	S	Oregon	2004-08	28
Kilgore	Jon	Р	Auburn	1969	15	Lewis	Kevin	DB	Northwestern Louisiar		45
Killens	Terry Cedric	LB DT	Penn State	2001, 2002 2000	52, 56 71	Lewis	Michael	SS	Colorado	2007-10	32
Killings Kilmer	Billy	QB	Carson Newman UCLA	1961–62, 64-		Lewis	Michael	WR	Grace King (La.) High	2007	84
Kimbrough	Elbert	HB	Northwestern	1961–62, 64-	-00 17 45	Lewis	Ron	WR	Florida State	1990-92	83
Kinlaw	Javon	DT	South Carolina	2020-*	99	Lewis	Thad	QB	Duke	2016	9
Kirby	Terry	RB	Virginia	1996–98	41	Lilly	Kevin	NT	Tulsa	1988–89	92
Kirk	Randy	LB	San Diego State	1996–99	57, 58	Lillywhite	Verl	HB	USC	1948–51	71, 81
Kirschke	Travis	DT	UCLA	2003	90	Lincoln	Alex	LB	Auburn	2001-02	57
Kirtman	David	FB	USC	2008	35	Lind	Mike	FB	Notre Dame	1963–64	38
Kittle	George	TE	lowa	2017-*	85	Lindstrom Lisbon	Chris Don	DT HB	Boston College	1983 1963–64	78
Knafelc	Gary	Е	Colorado	1963	84	Liter	Greg	DE	Bowling Green lowa State	1903-04	42 77
Knutson	Steve	G/T	USC	1978	60	Livingston	Howie	HB	Fullerton J.C.	1950	24, 94
Kolodziej	Ross	DT	Wisconsin	2002-03	92	Lloyd	Brandon		Illinois	2003–05, 14	84, 85
Kopay	Dave	НВ	Washington	1964–67	43	Lockett	J.W.	RB	Central (Okla.) State	1961	35
Korff	Mark	LB	Florida	1987	90	Logan	Marc	RB	Kentucky	1992–94	43
Kosier	Kyle	T	Arizona State	2002-04	69, 72	Long	Tim	C	Memphis State	1987	68
Kovach	Jim	LB	Kentucky	1985	57 CF	Looney	Jim	LB	Purdue	1981	50
Kraemer	Eldred	G DT	Pittsburgh Texas Tech	1955 1980	65 90	Looney	Joe	G	Wake Forest	2012-14	66, 78
Krahl	Jim Kont	TE	Minnesota	1966	90 89	Lopasky	Bill	G	West Virginia	1961	57
Kramer Kristick	Kent Keaton	LB	Oregon State	2010	69 57	Lott	Ronnie	CB	USC	1981-90	42
Krueger	Charles	DT	Texas A&M	1959–73	70	Loville	Derek	RB	Oregon	1994–96	20
Krueger	Rolf	DE	Texas A&M	1972–74	70 78	Loyd	Alex	Ε	Oklahoma State	1950	59
Kugler	Pete	DT	Penn State	1981–83, 86–		Luna	Bob	HB	Alabama	1955	49
Kuykendall	Fulton	LB	UCLA	1985	59	Lyles	Lenny	HB	Louisville	1959–60	26
Kuzman	John	T	Fordham	1946	46	Lynch	Aaron	LB	South Florida	2014–17	59
Kwalick	Ted	ΤΈ	Penn State	1969–74	82	Lynch	Ben	С	California	1999–02	60
Kyle	Jason	LB	Arizona State	2000	57	Lynn	Anthony	RB	Texas Tech	1995–96	29
Kyles	Troy	WR	Howard	1992	85				M		
			L			Mabin	Greg	DB	lowa	2017–18	26, 30
LaDounty	Mott	DE	_	1002 02	02	MacAfee	Ken	TE	Notre Dame	1978–79	81
LaBounty	Matt	DE	Oregon	1992–93	93 54	Macauley	John	0L	Stanford	1984	67
LaBoy LaFleur	Travis Bill	LB P	Hawaii Nebraska	2010 2002–03	54 4	Mackey	Dee	TE	East Texas State	1960	87
Larieur Lakes	Roland	DT	Wichita State	2002-03 1961-70	4 60	Maderos	George	HB	Chico State	1955–56	40
Land	Fred	T	LSU	1961-70	45	Magac	Mike	G	Missouri	1960-64	62
Land	Mel	DE	Michigan State	1980	60	Magnuson	Erik	0L	Michigan	2017–18	62
Landry	Michael		Southern	2003	93	Maloney	Norm	E	Purdue	1948–49	59
_analy	monuol	<i>D</i> L	Samon	_000		Manley	Joe	LB	Mississippi State	1953	54



 \times \times \times \times







		× × —				
Moten	Last	First P	osition	College	Years	Jersey #
Mudicat	Mostert	Raheem	RB	Purdue	2017-*	31
Mulphy		,				•
Murphy Numbry Louis VR Rob C/G On Onit State 2003-05 68 Musgrave Bill OR Oregon 1991-94 14 Myers Chip E N.W. Oklahoma 1967 46 2003-05 68 Musgrave Bill OR Oregon 1991-94 14 Myers Chip E N.W. Oklahoma 1967 46 Nacua Nacua Randy LB Signam Young Randy LB Signam Young Signam Young Signam Young Signam Young Signam Young 2006-07 55 Neal Randy LB Virginia 1998 52 Nedney Joe K San Jose State 2005-10 6 Nebenniah Renaldo WR Maryland 1982-84 83 Nebson Bob LB Nebraska 1979 66 Nebenson Bob LB Nebraska 1979 66 Newsom Donavin LB Missouri 2017 48 Newsom Onoavin LB Missouri 2017 48 Newsom Craig CB Arizona State 1991 69 Newberry Jeremy C California 1998-06 62 Newsom Onoavin LB Missouri 2017 48 Newsome Craig CB Arizona State 1999 27 Nicholas Calvin WR Grambling 1988 88 Nichols Mark LB Colorado State 1998 88 88 Nichols Mark LB Colorado State 19978 58 Nixon Tory CB San Diego State 1985-88 20, 31 Norberg Hank E Stanford 1946-47 55 Nordquist Mark G Pacific 1976 68 Norris Mark G Pacific 1976 68 Norris Mark G Pacific 1976 68 Norris Mark B Washington 1965-66 75 Nordquist Mark LB Wishington 1965-66 75 Nordquist Mark LB Wishington 1965-66 75 Nordquist Mark LB Wishington 1965-66 75 Nordon Bay HB San Jose State 1960-61 23 Nunley Frank LB Michigan 1967-76 57 Nordon Bay HB San Jose State 1994-00 51 Norton Ray HB San Jose State 1995-28 83 Brian RB Penn State 1995 26 Nordon Ricky DB USC 1978-75 89 USC 1976-77 89 USC 1978-75 11 40 USC 1976-77 89 USC 1976-77 89 USC 1976-77 89 USC 1978-75 11 40 USC 1976-77 89 USC 1976-77 89 USC 1976-77 89 USC 19						
Murghy Rob C/G Ohio State 2003—05 68			-			•
Musgrave						
Nacua Kai S Brigham Young 2020 -* 43						
Nacua Kai S Brigham Young 2020-* 43 Navies Hannibal LB Colorado 2006-07 55 Nedney Joe K San Jose State 2005-10 6 Nehemiah Renaldo WR Maryland 1982-84 83 Nelson Bob LB Nebraska 1979 66 Nelson Kyle TEXLS New Mextoo State 2014-20 86 Newslerry Jeremy C California 1998-06 62 Newslome Craig G Arizona State 1991 69 Newsom Craig G Arizona State 1999 27 Nicholas Calvin WR Grambling 1988 88 Nicholas Calvin WR Grambling 1988 88 Nicholas Jan T Michigan State 1978 58 Nix Jack E USC 1950 58 <td>Myers</td> <td>Chip</td> <td>E</td> <td>N.W. Oklahoma</td> <td>1967</td> <td>46</td>	Myers	Chip	E	N.W. Oklahoma	1967	46
Nacua Kai S Brigham Young 2020-* 43 Navies Hannibal LB Colorado 2006-07 55 Nedney Joe K San Jose State 2005-10 6 Nehemiah Renaldo WR Maryland 1982-84 83 Nelson Bob LB Nebraska 1979 66 Nelson Kyle TEXLS New Mextoo State 2014-20 86 Newslerry Jeremy C California 1998-06 62 Newslome Craig G Arizona State 1991 69 Newsom Craig G Arizona State 1999 27 Nicholas Calvin WR Grambling 1988 88 Nicholas Calvin WR Grambling 1988 88 Nicholas Jan T Michigan State 1978 58 Nix Jack E USC 1950 58 <th></th> <th></th> <th></th> <th>N</th> <th></th> <th></th>				N		
Navies	Nacua	Kai	S		2020-*	43
Nednemiah Renaldo WR Maryland 1982—84 83 Nelson Bob LB Nebraska 1979 66 66 Nelson Kyle TE/LS New Mexico State 2014—20 86 Newille Tom G Fresno State 1991 69 Newberry Jeremy C California 1998—06 62 Newsom Donavin LB Missouri 2017 48 Newsom Craig CB Arizona State 1999 27 Nicholas Calvin WR Grambling 1988 88 Nichols Calvin WR Grambling 1988 88 Nichols Mark LB Colorado State 1978 58 Nichols Jim T Michigan State 1981 67 Nix Jack E USC 1950 58 Nixon Tory CB San Diego State 1985—88 20, 31 Norberg Hank E Stanford 1946—47 55 Shorton Jim T Mishigan State 1985—63 42, 73 Norberg Hank E Stanford 1946—47 55 Shorton Jim T Washington 1965—66 75 Norton Ray HB San Jose State 1960—61 23 Nunley Frank LB Wyoming 2017—20 46, 53 Neccha Mark LB Wisconsin 1952 83 Neccha Mark LB Wisconsin 1952 83 Neccha Mark LB Wyoming 2017—20 46, 53 Neccha Mark LB Wisconsin 1952 83 Neccha Mark LB Wisconsin 1952 83 Neccha Mark LB Wisconsin 1954 Neccha Necch				•		
Nehemiah Renaldo Nehemiah Nelson Bob LB Nebraska 1979 66	Neal	Randy	LB	Virginia	1998	52
Nelson Rob	•					
Nelson Kyle TE/LS New Mexico State 2014–20 86 Newlille Tom G Fresno State 1991 69 69 69 Newborny Jeremy C California 1998–66 62 Newsom Donavin LB Missouri 2017 48 Newsome Craig CB Arizona State 1999 27 74 74 74 74 74 74 74				,		
Newille						
Newsorn		,				
Newsome Craig CB	Newberry	Jeremy	С	California	1998-06	62
Nicholas						
Nichols		0				
Nicholson				0		
Nix Jack E USC 1950 58 Nixon Tory CB San Diego State 1985–88 20, 31 Normellini Leo T Minnesota 1950–63 42, 73 Norberg Hank E Stanford 1946–47 55 Nordour Mark G Pacific 1976 68 Norris Moran FB Kansas 2006–07, 09–11 40, 44 Norton Jim T Washington 1965–66 75 Norton Jr. Ken LB UCLA 1994–00 51 Norton Ray HB San Jose State 1960–61 23 Nunley Frank LB Wichigan 1967–76 57 Nzeocha Mark LB Wyoming 2017–20 46, 53 ***O'Donahue Pat E Wisconsin 1952 83 O'Neal Brian RB Penn State 1995 26						
Nomellini	Nix	Jack	Е	•	1950	58
Norberg		•		O .		
Nordquist Mark G Pacific 1976 68 Norris Moran FB Kansas 2006–07, 09–11 40, 44 Norton Jim T Washington 1965–66 75 Norton Jr. Ken LB UCLA 1994–00 51 Norton Ray HB San Jose State 1960–61 23 Nunley Frank LB Michigan 1967–76 57 Nzeocha Mark LB Wyoming 2017–20 46, 53 Washington 46, 53 Wyoming 2017–20 46, 53 Wyoming 2008 14 Wyoming 2017–20 46, 53 Wyoming 2017–20 2018, 54 Wyoming 2017–20 201, 54 Wyoming 2017–20 201, 54 Wyoming 2017–20 2018						·
Norris	0		_			
Norton Jim T						
Norton Ray HB San Jose State 1960-61 23 Nunley Frank LB Michigan 1967-76 57 Nzeocha Mark LB Wyoming 2017-20 46, 53						
Nunley	Norton Jr.	Ken			1994-00	
Nzeocha Mark LB Wyoming 2017–20 46, 53		,				
O'Donahue Pat E Wisconsin 1952 83 O'Neal Brian RB Penn State 1995 26 O'Sullivan J.T. QB UC Davis 2008 14 Oates Bart C BYU 1994–95 66 Obradovich Jim TE USC 1978 42 Odom Ricky DB USC 1978 42 Okeafor Chike DE Purdue 1999–02 91 Okoye Lawrence DL No College 2013 98 Olerich Dave E San Francisco 1967–68,72–73 84 Oliver Melvin DE LSU 2006–07 96 Olson Drew QB UCLA 2007 7 7 Olssen Lance T Purdue 1968–69 73 13 19 1968–69 73 10 19 1968–69 73 14<	•					
O'Donahue Pat E Wisconsin 1952 83 O'Neal Brian RB Penn State 1995 26 O'Sullivan J.T. QB UC Davis 2008 14 Oates Bart C BYU 1994—95 66 Obradovich Jim TE USC 1976—77 89 Odom Ricky DB USC 1978 42 Okeafor Chike DE Purdue 1999—02 91 Okoye Lawrence DL No College 2013 98 Olerich Dave E San Francisco 1967—68, 72—73 84 Oliver Melvin DE LSU 2006—07 96 Olson Drew QB UCLA 2007 7 Olson Drew QB UCLA 2007 7 Orsoz Tom P Ohio State 1988—69 73 Orsoz <t< td=""><td>NZGOCIIA</td><td>IVIAIN</td><td>LD</td><td>wyoning</td><td>2017-20</td><td>40, 55</td></t<>	NZGOCIIA	IVIAIN	LD	wyoning	2017-20	40, 55
O'Neal Brian RB Penn State 1995 26 O'Sullivan J.T. QB UC Davis 2008 14 Oates Bart C BYU 1994–95 66 Obradovich Jim TE USC 1976–77 89 Odom Ricky DB USC 1978 42 Okeafor Chike DE Purdue 1999–02 91 Okoye Lawrence DL No College 2013 98 Olerich Dave E San Francisco 1967–68, 72–73 84 Oliver Melvin DE LSU 2006–07 96 Olson Drew QB UCLA 2007 7 Olson Drew QB UCLA 2007 7 Olson Drew QB UCLA 2007 7 Olson Drew QB Hore Dame 2018 57 Orosz Tom						
O'Sullivan J.T. QB UC Davis 2008 14 Oates Bart C BYU 1994–95 66 Obradovich Jim TE USC 1976–77 89 Odom Ricky DB USC 1978 42 Okeafor Chike DE Purdue 1999–02 91 Okoye Lawrence DL No College 2013 98 Olerich Dave E San Francisco 1967–68, 72–73 84 Oliver Melvin DE LSU 2006–07 96 Olson Drew QB UCLA 2007 7 Olson Drew QB UCLA 2007 7 Olssen Lance T Purdue 1968–69 73 Onwalu James LB Notre Dame 2018 57 Orosz Tom P Ohio State 1983 3, 19 Osborne <						
Oates Bart C BYU 1994–95 66 Obradovich Jim TE USC 1976–77 89 Odom Ricky DB USC 1978 42 Okeafor Chike DE Purdue 1999–02 91 Okoye Lawrence DL No College 2013 98 Olerich Dave E San Francisco 1967–68, 72–73 84 Oliver Melvin DE LSU 2006–07 96 Olson Drew QB UCLA 2007 7 Olson Drew QB UCLA 2007 7 Olssen Lance T Purdue 1968–69 73 Onwalu James LB Notre Dame 2018 57 Orosz Tom P Ohio State 1983 3, 19 Osborne Clancy LB Arizona State 1959–60 33 Osgood				Wisconsin		
Obradovich Jim TE USC 1976—77 89 Odom Ricky DB USC 1978 42 Okeafor Chike DE Purdue 1999—02 91 Okoye Lawrence DL No College 2013 98 Olerich Dave E San Francisco 1967—68, 72—73 84 Oliver Melvin DE LSU 2006—07 96 Olson Drew QB UCLA 2007 7 Olson Drew QB UCLA 2007 7 Olssen Lance T Purdue 1968—69 73 Onwualu James LB Notre Dame 2018 57 Orosz Tom P Ohio State 1983 3, 19 Osborne Clancy LB Arizona State 1959—60 33 Osgood Kassim WR San Diego State 2013—14 14 <t< td=""><td>O'Neal</td><td>Brian</td><td>RB</td><td>Wisconsin Penn State</td><td>1995</td><td>26</td></t<>	O'Neal	Brian	RB	Wisconsin Penn State	1995	26
Okeafor Chike DE Purdue 1999-02 91 Okoye Lawrence DL No College 2013 98 Olerich Dave E San Francisco 1967-68, 72-73 84 Oliver Melvin DE LSU 2006-07 96 Olson Drew QB UCLA 2007 7 Olson Drew QB UCLA 2008 73 Onwalu James LB Notre Dame 2018 57 Orosz Tom P Ohio State 1983 3, 19 Osborne Clancy LB Arizona State 1959-60 33 Osgood Kassim WR San Diego State 2013-14 14 Osika	O'Neal O'Sullivan	Brian J.T.	RB QB	Wisconsin Penn State UC Davis	1995 2008	26 14
Okoye Lawrence DL No College 2013 98 Olerich Dave E San Francisco 1967–68, 72–73 84 Oliver Melvin DE LSU 2006–07 96 Olson Drew QB UCLA 2007 7 Olson Drew QB UCLA 2007 7 Olson Drew QB UCLA 2007 7 Olson Lance T Purdue 1968–69 73 Onwal James LB Notre Dame 2018 57 Orosz Tom P Ohio State 1983 3, 19 Osborne Clancy LB Arizona State 1959–60 33 Osgood Kassim WR San Diego State 2013–14 14 Ostrowski Phil G Penn State 1998–00 69 Owen Tom QB Wichita State 1974–75 14	O'Neal O'Sullivan Oates	Brian J.T. Bart	RB QB C	Wisconsin Penn State UC Davis BYU	1995 2008 1994–95	26 14 66
Olerich Dave E San Francisco 1967-68, 72-73 84 Oliver Melvin DE LSU 2006-07 96 Olson Drew QB UCLA 2007 7 Olson Drew QB UCLA 2007 7 Olson Drew QB UCLA 2007 7 Olssen Lance T Purdue 1968-69 73 Onwualu James LB Notre Dame 2018 57 Orosz Tom P Ohio State 1983 3, 19 Osborne Clancy LB Arizona State 1959-60 33 Osgood Kassim WR San Diego State 2013-14 14 Osirowski Phil G Penn State 1998-00 69 Owen Tom QB Wichita State 1974-75 14 Owens R.C. HB College of Idaho 1957-61 27 <t< td=""><td>O'Neal O'Sullivan Oates Obradovich Odom</td><td>Brian J.T. Bart Jim Ricky</td><td>RB QB C TE DB</td><td>Wisconsin Penn State UC Davis BYU USC USC</td><td>1995 2008 1994–95 1976–77 1978</td><td>26 14 66 89 42</td></t<>	O'Neal O'Sullivan Oates Obradovich Odom	Brian J.T. Bart Jim Ricky	RB QB C TE DB	Wisconsin Penn State UC Davis BYU USC USC	1995 2008 1994–95 1976–77 1978	26 14 66 89 42
Oliver Melvin DE LSU 2006-07 96 Olson Drew QB UCLA 2007 7 Olssen Lance T Purdue 1968-69 73 Onwualu James LB Notre Dame 2018 57 Orosz Tom P Ohio State 1983 3, 19 Osborne Clancy LB Arizona State 1959-60 33 Osgood Kassim WR San Diego State 2013-14 14 Osika Craig G/C Indiana 2002 71 Ostrowski Phil G Penn State 1998-00 69 Owen Tom QB Wichita State 1974-75 14 Owens James WR UCLA 1979-80 20, 89 Owens R.C. HB College of Idaho 1957-61 27 Owens Terrell WR TennChattanooga 1996-03 81	O'Neal O'Sullivan Oates Obradovich Odom Okeafor	Brian J.T. Bart Jim Ricky Chike	RB QB C TE DB DE	Wisconsin Penn State UC Davis BYU USC USC Purdue	1995 2008 1994–95 1976–77 1978 1999–02	26 14 66 89 42 91
Olson Drew QB UCLA 2007 7 Olssen Lance T Purdue 1968–69 73 Onwualu James LB Notre Dame 2018 57 Orosz Tom P Ohio State 1983 3, 19 Osborne Clancy LB Arizona State 1959–60 33 Osgood Kassim WR San Diego State 2013–14 14 Osika Craig G/C Indiana 2002 71 Ostrowski Phil G Penn State 1998–00 69 Owen Tom QB Wichita State 1974–75 14 Owens James WR UCLA 1979–80 20, 89 Owens R.C. HB College of Idaho 1957–61 27 Owens Terrell WR Tenn.—Chattanooga 1996–03 81 Pace Jim HB Michigan 1955–58 <t< td=""><td>O'Neal O'Sullivan Oates Obradovich Odom Okeafor Okoye</td><td>Brian J.T. Bart Jim Ricky Chike Lawrence</td><td>RB QB C TE DB DE DL</td><td>Wisconsin Penn State UC Davis BYU USC USC Purdue No College</td><td>1995 2008 1994–95 1976–77 1978 1999–02 2013</td><td>26 14 66 89 42 91 98</td></t<>	O'Neal O'Sullivan Oates Obradovich Odom Okeafor Okoye	Brian J.T. Bart Jim Ricky Chike Lawrence	RB QB C TE DB DE DL	Wisconsin Penn State UC Davis BYU USC USC Purdue No College	1995 2008 1994–95 1976–77 1978 1999–02 2013	26 14 66 89 42 91 98
Onwualu James LB Notre Dame 2018 57 Orosz Tom P Ohio State 1983 3, 19 Osborne Clancy LB Arizona State 1959–60 33 Osgood Kassim WR San Diego State 2013–14 14 Osika Craig G/C Indiana 2002 71 Ostrowski Phil G Penn State 1998–00 69 Owen Tom QB Wichita State 1974–75 14 Owens James WR UCLA 1979–80 20, 89 Owens R.C. HB College of Idaho 1957–61 27 Owens Terrell WR TennChattanooga 1996–03 81 Pace Jim HB Michigan 1958 43 Palatella Lou G Pittsburgh 1955–58 68 Palmer Jesse QB Florida 2005	O'Neal O'Sullivan Oates Obradovich Odom Okeafor Okoye Olerich	Brian J.T. Bart Jim Ricky Chike Lawrence Dave	RB QB C TE DB DE DL E	Wisconsin Penn State UC Davis BYU USC USC Purdue No College San Francisco	1995 2008 1994–95 1976–77 1978 1999–02 2013 1967–68,	26 14 66 89 42 91 98 72–73 84
Orosz Tom Osborne P Ohio State 1983 3, 19 Osborne Clancy LB Arizona State 1959–60 33 Osgood Kassim WR San Diego State 2013–14 14 Osika Craig G/C Indiana 2002 71 Ostrowski Phil G Penn State 1998–00 69 Owen Tom QB Wichita State 1974–75 14 Owens James WR UCLA 1979–80 20, 89 Owens R.C. HB College of Idaho 1957–61 27 Owens Terrell WR Tenn.—Chattanooga 1996–03 81 Pace Jim HB Michigan 1955–58 68 Palmer Jesse QB Florida 2005 2 Paris Bubba T Michigan 1982–90 77 Parker Don G Virginia 1967 63	O'Neal O'Sullivan Oates Obradovich Odom Okeafor Okoye Olerich Oliver	Brian J.T. Bart Jim Ricky Chike Lawrence Dave Melvin	RB QB C TE DB DE DL E DE	Wisconsin Penn State UC Davis BYU USC USC Purdue No College San Francisco LSU	1995 2008 1994–95 1976–77 1978 1999–02 2013 1967–68, 2006–07	26 14 66 89 42 91 98 72–73 84 96 7
Osborne Clancy LB Arizona State 1959-60 33 Osgood Kassim WR San Diego State 2013-14 14 Osika Craig G/C Indiana 2002 71 Ostrowski Phil G Penn State 1998-00 69 Owen Tom QB Wichita State 1974-75 14 Owens James WR UCLA 1979-80 20, 89 Owens R.C. HB College of Idaho 1957-61 27 Owens Terrell WR TennChattanooga 1996-03 81 Pace Jim HB Michigan 1955-58 68 Palmer Jesse QB Florida 2005 2 Paris Bubba T Michigan 1982-90 77 Parker Anthony CB Weber State 1999-02 21, 86 Parker Don G Virginia 1967	O'Neal O'Sullivan Oates Obradovich Odom Okeafor Okoye Olerich Oliver Olson Olssen	Brian J.T. Bart Jim Ricky Chike Lawrence Dave Melvin Drew Lance	RB QB C TE DB DE DL E DL QB T	Wisconsin Penn State UC Davis BYU USC USC Purdue No College San Francisco LSU UCLA Purdue	1995 2008 1994–95 1976–77 1978 1999–02 2013 1967–68, 2006–07 2007 1968–69	26 14 66 89 42 91 98 72–73 84 96 7
Osgood Kassim WR San Diego State 2013–14 14 Osika Craig G/C Indiana 2002 71 Ostrowski Phil G Penn State 1998–00 69 Owen Tom QB Wichita State 1974–75 14 Owens James WR UCLA 1979–80 20, 89 Owens R.C. HB College of Idaho 1957–61 27 Owens Terrell WR TennChattanooga 1996–03 81 P Pace Jim HB Michigan 1958 43 Palatella Lou G Pittsburgh 1955–58 68 Palmer Jesse QB Florida 2005 2 Paris Bubba T Michigan 1982–90 77 Parker Anthony CB Weber State 1999–02 21, 86 Parker Don G	O'Neal O'Sullivan Oates Obradovich Odom Okeafor Okoye Olerich Oliver Olson Olssen Onwualu	Brian J.T. Bart Jim Ricky Chike Lawrence Dave Melvin Drew Lance James	RB QB C TE DB DE DL E DE QB T LB	Wisconsin Penn State UC Davis BYU USC USC Purdue No College San Francisco LSU UCLA Purdue Notre Dame	1995 2008 1994–95 1976–77 1978 1999–02 2013 1967–68, 2006–07 2007 1968–69 2018	26 14 66 89 42 91 98 72–73 84 96 7 73 57
Ostrowski Phil G Penn State 1998-00 69 Owen Tom QB Wichita State 1974-75 14 Owens James WR UCLA 1979-80 20, 89 Owens R.C. HB College of Idaho 1957-61 27 Owens Terrell WR TennChattanooga 1996-03 81 Pace Jim HB Michigan 1958 43 Palatella Lou G Pittsburgh 1955-58 68 Palmer Jesse QB Florida 2005 2 Paris Bubba T Michigan 1982-90 77 Parker Anthony CB Weber State 1999-02 21,86 Parker Don G Virginia 1967 63 Parks Dave E Texas Tech 1964-67 81 Parks Limbo G Arkansas 1987 66,72<	O'Neal O'Sullivan Oates Obradovich Odom Okeafor Okoye Olerich Oliver Olson Olssen Onwualu Orosz	Brian J.T. Bart Jim Ricky Chike Lawrence Dave Melvin Drew Lance James Tom	RB QB C TE DB DE DL E DE QB T LB	Wisconsin Penn State UC Davis BYU USC USC Purdue No College San Francisco LSU UCLA Purdue Notre Dame Ohio State	1995 2008 1994–95 1976–77 1978 1999–02 2013 1967–68, 2006–07 2007 1968–69 2018 1983	26 14 66 89 42 91 98 72–73 84 96 7 73 57 3, 19
Owen Tom Owens QB James Wichita State 1974–75 14 Owens James WR UCLA 1979–80 20, 89 Owens R.C. HB College of Idaho 1957–61 27 Owens Terrell WR Tenn.—Chattanooga 1996–03 81 Pace Jim HB Michigan 1958 43 Palatella Lou G Pittsburgh 1955–58 68 Palmer Jesse QB Florida 2005 2 Paris Bubba T Michigan 1982–90 77 Parker Anthony CB Weber State 1999–02 21,86 Parker Don G Virginia 1967 63 Parks Dave E Texas Tech 1964–67 81 Parks Limbo G Arkansas 1987 66,72 Parrish James T Temple 1993 <td< td=""><td>O'Neal O'Sullivan Oates Obradovich Odom Okeafor Okoye Olerich Oliver Olson Olssen Onwualu Orosz Osborne</td><td>Brian J.T. Bart Jim Ricky Chike Lawrence Dave Melvin Drew Lance James Tom Clancy</td><td>RB QB C TE DB DE DL E DE QB T LB P LB</td><td>Wisconsin Penn State UC Davis BYU USC USC Purdue No College San Francisco LSU UCLA Purdue Notre Dame Ohio State Arizona State</td><td>1995 2008 1994–95 1976–77 1978 1999–02 2013 1967–68, 2006–07 2007 1968–69 2018 1983 1959–60</td><td>26 14 66 89 42 91 98 72–73 84 96 7 73 57 3, 19 33</td></td<>	O'Neal O'Sullivan Oates Obradovich Odom Okeafor Okoye Olerich Oliver Olson Olssen Onwualu Orosz Osborne	Brian J.T. Bart Jim Ricky Chike Lawrence Dave Melvin Drew Lance James Tom Clancy	RB QB C TE DB DE DL E DE QB T LB P LB	Wisconsin Penn State UC Davis BYU USC USC Purdue No College San Francisco LSU UCLA Purdue Notre Dame Ohio State Arizona State	1995 2008 1994–95 1976–77 1978 1999–02 2013 1967–68, 2006–07 2007 1968–69 2018 1983 1959–60	26 14 66 89 42 91 98 72–73 84 96 7 73 57 3, 19 33
Owens James WR UCLA 1979–80 20, 89 Owens R.C. HB College of Idaho 1957–61 27 Owens Terrell WR Tenn.—Chattanooga 1996–03 81 P Pace Jim HB Michigan 1958 43 Palatella Lou G Pittsburgh 1955–58 68 Palmer Jesse QB Florida 2005 2 Paris Bubba T Michigan 1982–90 77 Parker Anthony CB Weber State 1999–02 21,86 Parker Don G Virginia 1967 63 Parks Dave E Texas Tech 1964–67 81 Parks Limbo G Arkansas 1987 66,72 Parrish James T Temple 1993 77 Parrish Tony S Washington <td>O'Neal O'Sullivan Oates Obradovich Odom Okeafor Okoye Olerich Oliver Olson Olssen Onwualu Orosz Osborne Osgood Osika</td> <td>Brian J.T. Bart Jim Ricky Chike Lawrence Dave Melvin Drew Lance James Tom Clancy Kassim Craig</td> <td>RB QB C TE DB DE DL E DE QB T LB P LB WR G/C</td> <td>Wisconsin Penn State UC Davis BYU USC USC Purdue No College San Francisco LSU UCLA Purdue Notre Dame Ohio State Arizona State San Diego State Indiana</td> <td>1995 2008 1994–95 1976–77 1978 1999–02 2013 1967–68, 2006–07 2007 2018 1988–69 2018 1983 1959–60 2013–14</td> <td>26 14 66 89 42 91 98 72–73 84 96 7 73 57 3, 19 33 14 71</td>	O'Neal O'Sullivan Oates Obradovich Odom Okeafor Okoye Olerich Oliver Olson Olssen Onwualu Orosz Osborne Osgood Osika	Brian J.T. Bart Jim Ricky Chike Lawrence Dave Melvin Drew Lance James Tom Clancy Kassim Craig	RB QB C TE DB DE DL E DE QB T LB P LB WR G/C	Wisconsin Penn State UC Davis BYU USC USC Purdue No College San Francisco LSU UCLA Purdue Notre Dame Ohio State Arizona State San Diego State Indiana	1995 2008 1994–95 1976–77 1978 1999–02 2013 1967–68, 2006–07 2007 2018 1988–69 2018 1983 1959–60 2013–14	26 14 66 89 42 91 98 72–73 84 96 7 73 57 3, 19 33 14 71
Owens R.C. HB College of Idaho 1957-61 27 Owens Terrell WR TennChattanooga 1996-03 81 P Pace Jim HB Michigan 1958 43 Palatella Lou G Pittsburgh 1955-58 68 Palmer Jesse QB Florida 2005 2 Paris Bubba T Michigan 1982-90 77 Parker Anthony CB Weber State 1999-02 21,86 Parker Don G Virginia 1967 63 Parks Dave E Texas Tech 1964-67 81 Parks Limbo G Arkansas 1987 66,72 Parrish James T Temple 1993 77 Parrish Tony S Washington 2002-06 33	O'Neal O'Sullivan Oates Obradovich Odom Okeafor Okoye Olerich Oliver Olson Olssen Onwualu Orosz Osborne Osgood Osika Ostrowski	Brian J.T. Bart Jim Ricky Chike Lawrence Dave Melvin Drew Lance James Tom Clancy Kassim Craig Phil	RB QB C TE DB DE DL E DE QB T LB P LB WR G/C G	Wisconsin Penn State UC Davis BYU USC USC Purdue No College San Francisco LSU UCLA Purdue Notre Dame Ohio State Arizona State San Diego State Indiana Penn State	1995 2008 1994–95 1976–77 1978 1999–02 2013 1967–68, 2006–07 2007 1968–69 2018 1983 1959–60 2013–14 2002	26 14 66 89 42 91 98 72–73 84 96 7 73 57 3, 19 33 14 71 69
Owens Terrell WR Tenn.—Chattanooga 1996—03 81 Pace Jim HB Michigan 1958 43 Palatella Lou G Pittsburgh 1955—58 68 Palmer Jesse QB Florida 2005 2 Paris Bubba T Michigan 1982—90 77 Parker Anthony CB Weber State 1999—02 21,86 Parker Don G Virginia 1967 63 Parks Dave E Texas Tech 1964—67 81 Parks Limbo G Arkansas 1987 66,72 Parrish James T Temple 1993 77 Parrish Tony S Washington 2002—06 33	O'Neal O'Sullivan Oates Obradovich Odom Okeafor Okoye Olerich Oliver Olson Olssen Onwualu Orosz Osborne Osgood Osika Ostrowski Owen	Brian J.T. Bart Jim Ricky Chike Lawrence Dave Melvin Drew Lance James Tom Clancy Kassim Craig Phil Tom	RB QB C TE DB DE DL E DE QB T LB WR G/C G	Wisconsin Penn State UC Davis BYU USC USC Purdue No College San Francisco LSU UCLA Purdue Notre Dame Ohio State Arizona State San Diego State Indiana Penn State Wichita State	1995 2008 1994–95 1976–77 1978 1999–02 2013 1967–68, 2006–07 2007 1968–69 2018 1983 1959–60 2013–14 2002 1998–00 1974–75	26 14 66 89 42 91 98 72–73 84 96 7 73 57 3, 19 33 14 71 69 14
Pace Jim HB Michigan 1958 43 Palatella Lou G Pittsburgh 1955–58 68 Palmer Jesse QB Florida 2005 2 Paris Bubba T Michigan 1982–90 77 Parker Anthony CB Weber State 1999–02 21,86 Parker Don G Virginia 1967 63 Parks Dave E Texas Tech 1964–67 81 Parks Limbo G Arkansas 1987 66,72 Parrish James T Temple 1993 77 Parrish Tony S Washington 2002–06 33	O'Neal O'Sullivan Oates Obradovich Odom Okeafor Okoye Olerich Oliver Olson Olssen Onwualu Orosz Osborne Osgood Osika Ostrowski Owen	Brian J.T. Bart Jim Ricky Chike Lawrence Dave Melvin Drew Lance James Tom Clancy Kassim Craig Phil Tom James	RB QB C TE DB DE DL E DE QB T LB WR G/C G QB WR	Wisconsin Penn State UC Davis BYU USC USC Purdue No College San Francisco LSU UCLA Purdue Notre Dame Ohio State Arizona State San Diego State Indiana Penn State Wichita State UCLA	1995 2008 1994–95 1976–77 1978 1999–02 2013 1967–68, 2006–07 2007 1968–69 2018 1983 1959–60 2013–14 2002 1998–00 1974–75 1979–80	26 14 66 89 42 91 98 72–73 84 96 7 73 57 3, 19 33 14 71 69 14 20, 89
Pace Jim HB Michigan 1958 43 Palatella Lou G Pittsburgh 1955–58 68 Palmer Jesse QB Florida 2005 2 Paris Bubba T Michigan 1982–90 77 Parker Anthony CB Weber State 1999–02 21,86 Parker Don G Virginia 1967 63 Parks Dave E Texas Tech 1964–67 81 Parks Limbo G Arkansas 1987 66,72 Parrish James T Temple 1993 77 Parrish Tony S Washington 2002–06 33	O'Neal O'Sullivan Oates Obradovich Odom Okeafor Okoye Olerich Oliver Olson Olssen Onwualu Orosz Osborne Osgood Osika Ostrowski Owen Owens	Brian J.T. Bart Jim Ricky Chike Lawrence Dave Melvin Drew Lance James Tom Clancy Kassim Craig Phil Tom James R.C.	RB QB C TE DB DE DL E DE QB T LB P LB WR G/C G QB WR HB	Wisconsin Penn State UC Davis BYU USC USC Purdue No College San Francisco LSU UCLA Purdue Notre Dame Ohio State Arizona State San Diego State Indiana Penn State Wichita State UCLA College of Idaho	1995 2008 1994–95 1976–77 1978 1999–02 2013 1967–68, 2006–07 2007 1968–69 2018 1983 1959–60 2013–14 2002 1998–00 1974–75 1979–80 1957–61	26 14 66 89 42 91 98 72–73 84 96 7 73 57 3, 19 33 14 71 69 14 20, 89 27
Palatella Lou G Pittsburgh 1955–58 68 Palmer Jesse QB Florida 2005 2 Paris Bubba T Michigan 1982–90 77 Parker Anthony CB Weber State 1999–02 21, 86 Parker Don G Virginia 1967 63 Parks Dave E Texas Tech 1964–67 81 Parks Limbo G Arkansas 1987 66, 72 Parrish James T Temple 1993 77 Parrish Tony S Washington 2002–06 33	O'Neal O'Sullivan Oates Obradovich Odom Okeafor Okoye Olerich Oliver Olson Olssen Onwualu Orosz Osborne Osgood Osika Ostrowski Owen Owens	Brian J.T. Bart Jim Ricky Chike Lawrence Dave Melvin Drew Lance James Tom Clancy Kassim Craig Phil Tom James R.C.	RB QB C TE DB DE DL E DE QB T LB P LB WR G/C G QB WR HB	Wisconsin Penn State UC Davis BYU USC USC Purdue No College San Francisco LSU UCLA Purdue Notre Dame Ohio State Arizona State San Diego State Indiana Penn State Wichita State UCLA College of Idaho Tenn.—Chattanooga	1995 2008 1994–95 1976–77 1978 1999–02 2013 1967–68, 2006–07 2007 1968–69 2018 1983 1959–60 2013–14 2002 1998–00 1974–75 1979–80 1957–61	26 14 66 89 42 91 98 72–73 84 96 7 73 57 3, 19 33 14 71 69 14 20, 89 27
Palmer Jesse QB Florida 2005 2 Paris Bubba T Michigan 1982–90 77 Parker Anthony CB Weber State 1999–02 21,86 Parker Don G Virginia 1967 63 Parks Dave E Texas Tech 1964–67 81 Parks Limbo G Arkansas 1987 66,72 Parrish James T Temple 1993 77 Parrish Tony S Washington 2002–06 33	O'Neal O'Sullivan Oates Obradovich Odom Okeafor Okoye Olerich Oliver Olson Olssen Onwualu Orosz Osborne Osgood Osika Ostrowski Owen Owens Owens Owens	Brian J.T. Bart Jim Ricky Chike Lawrence Dave Melvin Drew Lance James Tom Clancy Kassim Craig Phil Tom James R.C. Terrell	RB QB C TE DB DE DL E DE QB T LB WR G/C G QB WR HB	Wisconsin Penn State UC Davis BYU USC USC Purdue No College San Francisco LSU UCLA Purdue Notre Dame Ohio State Arizona State San Diego State Indiana Penn State Wichita State UCLA College of Idaho Tenn.—Chattanooga	1995 2008 1994–95 1976–77 1978 1999–02 2013 1967–68, 2006–07 2007 1968–69 2018 1959–60 2013–14 2002 1998–00 1974–75 1979–80 1957–61 1996–03	26 14 66 89 42 91 98 72–73 84 96 7 73 57 3, 19 33 14 71 69 14 20, 89 27 81
Parker Anthony CB Weber State 1999-02 21,86 Parker Don G Virginia 1967 63 Parks Dave E Texas Tech 1964-67 81 Parks Limbo G Arkansas 1987 66,72 Parrish James T Temple 1993 77 Parrish Tony S Washington 2002-06 33	O'Neal O'Sullivan Oates Obradovich Odom Okeafor Okoye Olerich Oliver Olson Olssen Onwualu Orosz Osborne Osgood Osika Ostrowski Owen Owens Owens Owens	Brian J.T. Bart Jim Ricky Chike Lawrence Dave Melvin Drew Lance James Tom Clancy Kassim Craig Phil Tom James R.C. Terrell	RB QB C TE DB DE DL E DE QB T LB P LB WR G/C G QB WR HB WR	Wisconsin Penn State UC Davis BYU USC USC Purdue No College San Francisco LSU UCLA Purdue Notre Dame Ohio State Arizona State San Diego State Indiana Penn State Wichita State UCLA College of Idaho Tenn.—Chattanooga	1995 2008 1994–95 1976–77 1978 1999–02 2013 1967–68, 2006–07 2007 1968–69 2018 1959–60 2013–14 2002 1998–00 1974–75 1979–80 1957–61 1996–03	26 14 66 89 42 91 98 72–73 84 96 7 73 57 3, 19 33 14 71 69 14 20, 89 27 81
Parker Don G Virginia 1967 63 Parks Dave E Texas Tech 1964–67 81 Parks Limbo G Arkansas 1987 66,72 Parrish James T Temple 1993 77 Parrish Tony S Washington 2002–06 33	O'Neal O'Sullivan Oates Obradovich Odom Okeafor Okoye Olerich Oliver Olson Olssen Onwualu Orosz Osborne Osgood Osika Ostrowski Owen Owens Owens Owens	Brian J.T. Bart Jim Ricky Chike Lawrence Dave Melvin Drew Lance James Tom Clancy Kassim Craig Phil Tom James R.C. Terrell Jim Lou	RB QB C TE DB DE DL E DE QB T LB P LB WR G/C G QB WR HB WR	Wisconsin Penn State UC Davis BYU USC USC Purdue No College San Francisco LSU UCLA Purdue Notre Dame Ohio State Arizona State San Diego State Indiana Penn State Wichita State UCLA College of Idaho Tenn.—Chattanooga	1995 2008 1994–95 1976–77 1978 1999–02 2013 1967–68, 2006–07 2007 1968–69 2018 1983 1959–60 2013–14 2002 1998–00 1974–75 1979–80 1957–61 1996–03	26 14 66 89 42 91 98 72–73 84 96 7 73 57 3, 19 33 14 71 69 14 20, 89 27 81
Parks Dave E Texas Tech 1964–67 81 Parks Limbo G Arkansas 1987 66,72 Parrish James T Temple 1993 77 Parrish Tony S Washington 2002–06 33	O'Neal O'Sullivan Oates Obradovich Odom Okeafor Okoye Olerich Oliver Olson Olssen Onwualu Orosz Osborne Osgood Osika Ostrowski Owen Owens Owens Owens Owens	Brian J.T. Bart Jim Ricky Chike Lawrence Dave Melvin Drew Lance James Tom Clancy Kassim Craig Phil Tom James R.C. Terrell Jim Lou Jesse Bubba	RB QB C TE DB DE DL E DE QB T LB P LB WR G/C G QB WR HB WR HB G G T	Wisconsin Penn State UC Davis BYU USC USC Purdue No College San Francisco LSU UCLA Purdue Notre Dame Ohio State Arizona State San Diego State Indiana Penn State Wichita State UCLA College of Idaho Tenn.—Chattanooga	1995 2008 1994–95 1976–77 1978 1999–02 2013 1967–68, 2006–07 2007 1968–69 2018 1983 1959–60 2013–14 2002 1998–00 1974–75 1979–80 1957–61 1996–03	26 14 66 89 42 91 98 72–73 84 96 7 73 57 3, 19 33 14 71 69 14 20, 89 27 81
Parks Limbo G Arkansas 1987 66,72 Parrish James T Temple 1993 77 Parrish Tony S Washington 2002–06 33	O'Neal O'Sullivan Oates Obradovich Odom Okeafor Okoye Olerich Oliver Olson Olssen Onwualu Orosz Osborne Osgood Osika Ostrowski Owen Owens Owens Owens Owens Pace Palatella Palmer Paris Parker	Brian J.T. Bart Jim Ricky Chike Lawrence Dave Melvin Drew Lance James Tom Clancy Kassim Craig Phil Tom James R.C. Terrell Jim Lou Jesse Bubba Anthony	RB QB C TE DB DE DL E DE QB T LB P LB WR G/C G QB WR HB WR HB G CB	Wisconsin Penn State UC Davis BYU USC USC Purdue No College San Francisco LSU UCLA Purdue Notre Dame Ohio State Arizona State San Diego State Indiana Penn State Wichita State UCLA College of Idaho Tenn.—Chattanooga P Michigan Pittsburgh Florida Michigan Weber State	1995 2008 1994–95 1976–77 1978 1999–02 2013 1967–68,; 2006–07 2007 1968–69 2013 1983 1959–60 2013–14 2002 1998–00 1974–75 1979–80 1957–61 1996–03	26 14 66 89 42 91 98 72–73 84 96 7 73 57 3, 19 33 14 71 69 14 20, 89 27 81
Parrish James T Temple 1993 77 Parrish Tony S Washington 2002–06 33	O'Neal O'Sullivan Oates Obradovich Odom Okeafor Okoye Olerich Oliver Olson Olssen Onwualu Orosz Osborne Osgood Osika Ostrowski Owen Owens Owens Owens Owens Pace Palatella Palmer Paris Parker	Brian J.T. Bart Jim Ricky Chike Lawrence Dave Melvin Drew Lance James Tom Clancy Kassim Craig Phil Tom James R.C. Terrell Jim Lou Jesse Bubba Anthony Don	RB QB C TE DB DE DL E DE QB T LB P LB WR G/C G QB WR HB WR HB G G G G G G G G G G G G G G G G G G	Wisconsin Penn State UC Davis BYU USC USC Purdue No College San Francisco LSU UCLA Purdue Notre Dame Ohio State Arizona State Indiana Penn State Wichita State UCLA College of Idaho Tenn.—Chattanooga P Michigan Pittsburgh Florida Michigan Weber State Virginia	1995 2008 1994–95 1976–77 1978 1999–02 2013 1967–68, 2006–07 2007 1968–69 2018 1983 1959–60 2013–14 2002 1998–00 1974–75 1979–80 1957–61 1996–03	26 14 66 89 42 91 98 72–73 84 96 7 73 57 3, 19 33 14 71 69 14 20, 89 27 81
	O'Neal O'Sullivan Oates Obradovich Odom Okeafor Okoye Olerich Oliver Olson Olssen Onwualu Orosz Osborne Osgood Osika Ostrowski Owen Owens Owens Owens Owens Pace Palatella Palmer Paris Parker Parks	Brian J.T. Bart Jim Ricky Chike Lawrence Dave Melvin Drew Lance James Tom Clancy Kassim Craig Phil Tom James R.C. Terrell Jim Lou Jesse Bubba Anthony Don Dave	RB QB C TE DB DE DL E DE QB T LB P LB WR G/C G QB WR HB WR CB G E	Wisconsin Penn State UC Davis BYU USC USC Purdue No College San Francisco LSU UCLA Purdue Notre Dame Ohio State Arizona State San Diego State Indiana Penn State Wichita State UCLA College of Idaho Tenn.—Chattanooga P Michigan Pittsburgh Florida Michigan Weber State Virginia Texas Tech	1995 2008 1994–95 1976–77 1978 1999–02 2013 1967–68, 2006–07 2007 1968–69 2013–14 2002 1998–00 1974–75 1979–80 1957–61 1996–03	26 14 66 89 42 91 98 72–73 84 96 7 73 57 3, 19 33 14 71 69 14 20, 89 27 81
Parsons Earle HB USU 1946–47 84, 94	O'Neal O'Sullivan Oates Obradovich Odom Okeafor Okoye Olerich Oliver Olson Olssen Onwualu Orosz Osborne Osgood Osika Ostrowski Owen Owens Owens Owens Pace Palatella Palmer Paris Parker Parks Parks	Brian J.T. Bart Jim Ricky Chike Lawrence Dave Melvin Drew Lance James Tom Clancy Kassim Craig Phil Tom James R.C. Terrell Jim Lou Jesse Bubba Anthony Don Dave Limbo James	RB QB C TE DB DE DE DE DE DE DE DE DE DE DE DE DE DE	Wisconsin Penn State UC Davis BYU USC USC Purdue No College San Francisco LSU UCLA Purdue Notre Dame Ohio State Arizona State San Diego State Indiana Penn State Wichita State UCLA College of Idaho Tenn.—Chattanooga P Michigan Pittsburgh Florida Michigan Weber State Virginia Texas Tech Arkansas Temple	1995 2008 1994–95 1976–77 1978 1999–02 2013 1967–68, 2006–07 2007 2018 1983 1959–60 2013–14 2002 1998–00 1974–75 1979–80 1957–61 1996–03	26 14 66 89 42 91 98 72–73 84 96 7 73 57 3, 19 33 14 71 69 14 20, 89 27 81 43 68 2 77 21, 86 63 81 66, 72 77
	O'Neal O'Sullivan Oates Obradovich Odom Okeafor Okoye Olerich Oliver Olson Olssen Onwualu Orosz Osborne Osgood Osika Ostrowski Owen Owens Owens Owens Pace Palatella Palmer Paris Parker Parks Parks Parrish Parrish	Brian J.T. Bart Jim Ricky Chike Lawrence Dave Melvin Drew Lance James Tom Clancy Kassim Craig Phil Tom James R.C. Terrell Jim Lou Jesse Bubba Anthony Don Dave Limbo James Tony	RB QB C TE DB DE DE DE DE DE DE DE DE DE DE DE DE DE	Wisconsin Penn State UC Davis BYU USC USC Purdue No College San Francisco LSU UCLA Purdue Notre Dame Ohio State Arizona State San Diego State Indiana Penn State Wichita State UCLA College of Idaho Tenn.—Chattanooga P Michigan Pittsburgh Florida Michigan Weber State Virginia Texas Tech Arkansas Temple Washington	1995 2008 1994–95 1976–77 1978 1999–02 2013 1967–68, 2006–07 2007 2018 1983 1959–60 2013–14 2002 1998–00 1974–75 1979–80 1957–61 1996–03	26 14 66 89 42 91 98 72–73 84 96 7 73 57 3, 19 33 14 71 69 14 20, 89 27 81 43 68 2 77 21, 86 63 81 66, 72 77 33

Last	First P	osition	College	Years	Jersey #
Pashos	Tony	T	Illinois	2009-*	77
Patera	Dennis	K	BYU	1968	14
Patrick	Chris	T	Nebraska	2009-10	61
Patterson	Reno	DE	Bethune-Cookman	1987	92
Patton	Quinton	WR	Louisiana Tech	2013–16	11
Patton	Ricky	RB	Jackson State	1980–82	32, 42
Paulsen	Logan	TE	UCLA	2017	82
Pavlich	Chuck	G	Muskegon High (MI)	1946	37
Paye	John	QB	Stanford	1988	15
Pears	Erik	G/T	Colorado State	2015	71
Peelle	Justin	TE	Oregon	2011	81
Peets	Brian	TE	Pacific	1981	82
Penchion	Bob	T	Alcorn A&M	1974–75	66
Pepper	Taybor	LS	Michigan State	2020-*	46
Peoples	Woody	G	Grambling	1968–77	69
Perry	Joe	FB	Compton J.C.	1948–60, '63	34, 74
Perry Person	Scott	S G	Williams	1980	32
	Mike	C/G	Montana State	2011, 2018–19	67
Peters Peterson	Scott Anthony	LB	Arizona State Notre Dame	2004 1994–95, 98–9	
Peterson	Julian	LB	Michigan State		98 98
Peterson	Todd	K	Georgia	2000–05 2003–04	2
Pettis	Dante	WR	Washington	2018–20	18
Phillips	Lawrence	RB	Nebraska	1999	33
Phillips	Mel	DB	North Carolina A&T	1966–77	32
Pickett	Cody	QB	Washington	2004–05	3
Pillers	Lawrence	DE	Alcorn A&M	1980–84	65
Pine	Ed	LB	Utah	1962–64	54
Pinion	Bradley	P	Clemson	2015–18	5
Pleasant	Anthony	DE .	Tennessee State	2000	94
Plummer	Ahmed	CB	Ohio State	2000-05	29
Plummer	Bruce	CB	Mississippi State	1990	28
Plummer	Gary	LB	California	1994–97	50
Plunkett	Jim	QB	Stanford	1976-77	14, 16
Pochman	Owen	K	BYU	2003	11
Poindexter	Shawn	WR	Arizona	2019	1
Pollack	Frank	T/G	Northern Arizona	1990-91, 94-9	7 72, 75
Pollard	Darryl	CB	Weber State	1987-91	26, 36
Ponder	Christian	QB	Florida State	2016	15
Poole	Bob	Е	Clemson	1964–65	82
Pope	Marquez	CB	Fresno State	1995–98	23
Popson	Ted	TE	Portland State	1994–96	85
Posey	Jeff	DE	Southern Mississippi		96
Powell	Charley	E	San Diego High (Calif.)	1952–53, 55–	57 87
Powell	Tyvis	DB	Ohio State	2017–18	30, 45
Powers	Jim	HB	USC	1950–53	15, 62
Preston	Roell	KR	Mississippi	1999	15
Price	Daryl	DE	Colorado	1996–97	71, 91, 96
Prioleau	Pierson	DB	Virginia Tech	1999-00	23 4
Prokop	Joe	P	Cal Poly–Pomona	1991	
	Horold		Orogon	1040	
Puddy	Harold	T	Oregon	1948	46
Puki	Craig	LB	Tennessee	1980-81	46 54
Puki Purcell	Craig Mike	LB NT	Tennessee Wyoming	1980–81 2014–16	46 54 64
Puki	Craig	LB	Tennessee	1980-81	46 54
Puki Purcell	Craig Mike	LB NT	Tennessee Wyoming Oregon	1980–81 2014–16	46 54 64
Puki Purcell Putzier	Craig Mike Rollin	LB NT NT	Tennessee Wyoming Oregon	1980–81 2014–16 1989	46 54 64 64, 76
Puki Purcell Putzier Quillan	Craig Mike Rollin Fred	LB NT NT	Tennessee Wyoming Oregon Q Oregon	1980–81 2014–16 1989 1978–87	46 54 64 64, 76
Puki Purcell Putzier	Craig Mike Rollin	LB NT NT	Tennessee Wyoming Oregon	1980–81 2014–16 1989	46 54 64 64, 76
Puki Purcell Putzier Quillan	Craig Mike Rollin Fred	LB NT NT	Tennessee Wyoming Oregon Q Oregon	1980–81 2014–16 1989 1978–87	46 54 64 64, 76
Puki Purcell Putzier Quillan	Craig Mike Rollin Fred	LB NT NT	Tennessee Wyoming Oregon Q Oregon Tyler J.C.	1980–81 2014–16 1989 1978–87	46 54 64 64, 76
Puki Purcell Putzier Quillan Quilter	Craig Mike Rollin Fred Chuck	LB NT NT C T	Tennessee Wyoming Oregon Q Oregon Tyler J.C.	1980–81 2014–16 1989 1978–87 1949	46 54 64 64, 76 56 45
Puki Purcell Putzier Quillan Quilter Rachal Raines Ramson	Craig Mike Rollin Fred Chuck	LB NT NT C T G G DT TE	Tennessee Wyoming Oregon Q Oregon Tyler J.C. R USC Alabama Washington State	1980–81 2014–16 1989 1978–87 1949 2008–11	46 54 64 64, 76 56 45
Puki Purcell Putzier Quillan Quilter Rachal Raines Ramson Randle	Craig Mike Rollin Fred Chuck Chilo Mike Eason Sonny	LB NT NT C T G DT TE E	Tennessee Wyoming Oregon Q Oregon Tyler J.C. R USC Alabama Washington State Virginia	1980–81 2014–16 1989 1978–87 1949 2008–11 1974 1979–83 1967	46 54 64 64, 76 56 45 62 63 80 83
Puki Purcell Putzier Quillan Quilter Rachal Raines Ramson Randle Randolph	Craig Mike Rollin Fred Chuck Chilo Mike Eason Sonny Alvin	LB NT NT C C T G DT TE E DB	Tennessee Wyoming Oregon Q Oregon Tyler J.C. R USC Alabama Washington State Virginia Iowa	1980–81 2014–16 1989 1978–87 1949 2008–11 1974 1979–83 1967 1966–70, '74	46 54 64 64, 76 56 45 62 63 80 83 27
Puki Purcell Putzier Quillan Quilter Rachal Raines Ramson Randle Randolph Rasheed	Craig Mike Rollin Fred Chuck Chilo Mike Eason Sonny Alvin Saleem	LB NT NT C T G DT TE E DB LB	Tennessee Wyoming Oregon Q Oregon Tyler J.C. R USC Alabama Washington State Virginia Iowa Alabama	1980–81 2014–16 1989 1978–87 1949 2008–11 1974 1979–83 1967 1966–70, '74 2002–05	46 54 64 64, 76 56 45 62 63 80 83 27 51
Puki Purcell Putzier Quillan Quilter Rachal Raines Ramson Randle Randolph Rasheed Rasley	Craig Mike Rollin Fred Chuck Chilo Mike Eason Sonny Alvin Saleem Rocky	LB NT NT C T G DT TE E DB LB G	Tennessee Wyoming Oregon Q Oregon Tyler J.C. R USC Alabama Washington State Virginia Iowa Alabama Oregon State	1980–81 2014–16 1989 1978–87 1949 2008–11 1974 1979–83 1967 1966–70, '74 2002–05 1976	46 54 64 64, 76 56 45 62 63 80 83 27 51 63
Puki Purcell Putzier Quillan Quilter Rachal Raines Ramson Randle Randolph Rasheed Rasley Rathman	Craig Mike Rollin Fred Chuck Chilo Mike Eason Sonny Alvin Saleem Rocky Tom	LB NT NT C T G G DT TE E DB LB G FB	Tennessee Wyoming Oregon Q Oregon Tyler J.C. R USC Alabama Washington State Virginia Iowa Alabama Oregon State Nebraska	1980-81 2014-16 1989 1978-87 1949 2008-11 1974 1979-83 1967 1966-70, '74 2002-05 1976 1986-93	46 54 64 64, 76 56 45 62 63 80 83 27 51 63 44
Puki Purcell Putzier Quillan Quilter Rachal Raines Ramson Randle Randolph Rasheed Rasley Rathman Rattay	Craig Mike Rollin Fred Chuck Chilo Mike Eason Sonny Alvin Saleem Rocky Tom Tim	LB NT NT C T G DT TE E DB LB G FB QB	Tennessee Wyoming Oregon Q Oregon Tyler J.C. R USC Alabama Washington State Virginia Iowa Alabama Oregon State Nebraska Louisiana Tech	1980-81 2014-16 1989 1978-87 1949 2008-11 1974 1979-83 1967 1966-70, '74 2002-05 1976 1986-93 2000-05	46 54 64 64, 76 56 45 62 63 80 83 27 51 63 44 13
Puki Purcell Putzier Quillan Quilter Rachal Raines Ramson Randle Randolph Rasheed Rasley Rathman Rattay Ray	Craig Mike Rollin Fred Chuck Chilo Mike Eason Sonny Alvin Saleem Rocky Tom Tim Ricky	LB NT NT C T G G DT TE E DB LB G FB QB	Tennessee Wyoming Oregon Q Oregon Tyler J.C. R USC Alabama Washington State Virginia Iowa Alabama Oregon State Nebraska Louisiana Tech Sacramento State	1980-81 2014-16 1989 1978-87 1949 2008-11 1974 1979-83 1967 1966-70, '74 2002-05 1976 1986-93 2000-05 2001	46 54 64 64, 76 56 45 62 63 80 83 27 51 63 44 13 18
Puki Purcell Putzier Quillan Quilter Rachal Raines Ramson Randle Randolph Rasheed Rasley Rathman Rattay Ray Reach	Craig Mike Rollin Fred Chuck Chilo Mike Eason Sonny Alvin Saleem Rocky Tom Tim Ricky Kevin	LB NT NT C T G G DT TE E DB LB G FB QB QB G	Tennessee Wyoming Oregon Q Oregon Tyler J.C. R USC Alabama Washington State Virginia lowa Alabama Oregon State Nebraska Louisiana Tech Sacramento State Utah	1980-81 2014-16 1989 1978-87 1949 2008-11 1974 1979-83 1967 1966-70, '74 2002-05 1976 1986-93 2000-05 2001 1987	46 54 64 64, 76 56 45 62 63 80 83 27 51 63 44 13 18 65
Puki Purcell Putzier Quillan Quilter Rachal Raines Ramson Randle Randolph Rasheed Rasley Rathman Rattay Ray	Craig Mike Rollin Fred Chuck Chilo Mike Eason Sonny Alvin Saleem Rocky Tom Tim Ricky	LB NT NT C T G G DT TE E DB LB G FB QB	Tennessee Wyoming Oregon Q Oregon Tyler J.C. R USC Alabama Washington State Virginia Iowa Alabama Oregon State Nebraska Louisiana Tech Sacramento State	1980-81 2014-16 1989 1978-87 1949 2008-11 1974 1979-83 1967 1966-70, '74 2002-05 1976 1986-93 2000-05 2001	46 54 64 64, 76 56 45 62 63 80 83 27 51 63 44 13 18





						Inchai					
Last	First	Position	College	Years	Jersey #	Last	First	Position	College	Years	Jersey #
Reed Jr.	D.J.	DB	Kansas State	2018-19	32	Sapolu	Jesse	C/G	Hawaii	1983–97	61
Reed 31.	Jeff	K	North Carolina	2010-19	3	Sardisco	Tony	G	Tulane	1965–97	65
Reed	Joe	QB	Mississippi State	1972–74	13, 19	Satterfield	Alf	T	Vanderbilt	1947	48
Reed	Jordan	TE	Florida	2020	81	Saunders	John	DB	Toledo	1947 1974–75	33
Reed	Rayshun	CB	Troy State	2004-05	31	Savage	Tom	QB	Pittsburgh	2018	14
Reese	Albert	DT	Grambling	1997–98	31 71	Savaye Sayler	Jace	QБ DE		2016	77
Reese	Archie	DE	Clemson	1997-96	71 78	Schabarum	Pete	HB	Michigan State California		44, 88
										1951, 53–54	
Reid	Bill	C	Stanford	1975	54	Schiechl	John	С	Santa Clara	1947	24
Reid	Eric	S	LSU	2013–17	35	Schlecht	John	DT	Minnesota	2001-02	93
Remington	Bill	С	Washington State	1946	23	Schmidt	Henry	T	USC-Trinity (Tex.)	1959–60	74
Renfro	Dick	FB	Washington State	1946	73	Schmitt	Ricky	K	Shepherd	2009	2
Reynolds	Jack	LB	Tennessee	1981–84	64	Schreiber	Larry	RB	Tennessee Tech	1971–75	35
Reynolds	Ross	0L	lowa	2020	76	Schulters	Lance	S	Hofstra	1998–01	30
Rhodes	Bruce	DB	San Francisco State	1976	23	Schwantz	Jim	LB	Purdue	1997	52
Rhodes	Ray	CB	Tulsa	1980	26	Scoggins	Eric	LB	USC	1982	63
Rice	Jerry	WR	Mississippi Valley St.	1985–00	80	Scotti	Ben	HB	Maryland	1964	28, 48
Richard	Kris	S	USC	2005	35	Scrafford	Kirk	0L	Montana	1995–98	76
Richardson	Mike	CB	Arizona State	1989	27	Seabron	Thomas	LB	Michigan	1979-80	53
Richburg	Weston	C/G	Colorado State	2018-20	58	Seal	Paul	TE	Michigan	1977-79	85
Richey	Wade	K	LSU	1998-00	7	Seigler	Richard	LB	Oregon State	2004-05	54
Richie	David	DT	Washington	1998-99	93, 94	Serwanga	Wasswa	CB	UCLA	1999	43
Ridgle	Elston	DE	Nevada	1987	96	Setzer	Bobby	DE	Boise State	2001-02	90
Ridlon	Jim	HB	Syracuse	1957-62	42	Seymour	Ryan	G	Vanderbilt	2013	62
Riley	Preston	WR	Memphis State	1970–72	85	Sharkey	Ed	Ğ	Duke/Nevada	1955–56	63
Ring	Bill	RB	BYU	1981–86	30	Shaw	Charles	G	Oklahoma State	1950	31
Rivera	Steve	WR	California	1976–77	80	Shaw	Josh	DT	Michigan State	2002	93
Roberson	Vern	DB	Grambling	1978	49	Shell	Todd	LB	BYU	1984–87	90
Roberts	C.R.	FB	USC	1959–62	28, 32	Shelley	Jo Natha		Mississippi	1904-07	30
Roberts	Larry	DE	Alabama	1939-02	20, 32 91	Shepherd	JaCorey	CB	Kansas	2016	38
	,							OL			
Robertson	Jamal	RB	Ohio Northern	2002-04	25	Shepley	Dakoda	LB	British Columbia	2020	61
Robinson	Aldrick	WR	Southern Methodist	2017	19	Sheriff	Stan		Cal Poly-SLO	1956–57	50
Robinson	Jimmy	WR	Georgia Tech	1980	85	Sherman	Richard	CB	Stanford	2018–20	25
Robinson	Michael	RB	Penn State	2006-09	24	Sherrard	Mike	WR	UCLA	1989–92	88
Robinson	Rashard	CB	LSU	2016–17	33	Shields	Billy	Ţ	Georgia Tech	1984	67
Robinson	Trenton	S	Michigan State	2012	30	Shoener	Hal	E	lowa	1948-50	52
Robinson	Tyree	S	Oregon	2018	49	Shumann	Mike	WR	Florida State	1978–79, '81	84
Robnett	Ed	HB	Texas Tech	1947	71	Shumon	Ron	LB	Wichita State	1979	50
Roby	Reggie	Р	lowa	1998	4	Sieminski	Charlie	T	Penn State	1963–65	65
Rock	Walter	T	Maryland	1963–67	67	Siglar	Ricky	G/T	San Jose State	1990	63
Rodgers	Del	RB	Utah	1987–88	25, 35, 46	Silas	Sam	DE	Southern Illinois	1969–70	78
Rogers	Carlos	CB	Auburn	2011-13	22	Silberman	lan	0L	Boston College	2015	62
Rogers	Doug	DE	Stanford	1986	65	Simonton	Ken	RB	Oklahoma State	2004	30
Rogers	Eric	WR	California Lutheran	2016	3	Simpson	Jerome	WR	Coastal Carolina	2015	14
Rohde	Len	T	Utah State	1960-74	76	Simpson	Mike	DB	Houston	1970-73	38
Roman	Mark	S	LSU	2006-*	26	Simpson	0.J.	RB	USC	1978-79	32
Romanowski	Bill	LB	Boston College	1988-93	53	Sims	Barry	T	Utah	2008-10	65
Rosen	Josh	QB	UCLA	2020-*	2	Singleton	Nate	WR	Grambling	1993-96	88
Roskie	Ken	FB	South Carolina	1946	- 74	Singleton	Ron	T	Grambling	1977–80	67
Rossum	Allen	KR/PR	Notre Dame	2008-09	20	Sitko	Emil	HB	Notre Dame	1950	82
Rubke	Karl	С	USC	1957–60, 62–		Skaugstad	Daryle	DT	California	1983	78
Rubio	Angel	DT	Southeast Missouri St.		91	Skelton	John	QB	Fordham	2013	18
Rucka	Leo	C	Rice	1956	50	Skov	Shayne	LB	Stanford	2015–16	56
Rudolph	Joe	G	Wisconsin	1997	60	Skule	Justin	OL.	Vanderbilt	2019-*	67
Ruhman	Chris	Ť	Texas A&M	1998	71	Skuta	Dan	LB	Grand Valley State	2013–14	51
Rumph	Mike	CB	Miami (Fla.)	2002–05	24	Slaughter	T.J.	LB		2006	52
	Max	Р	South Carolina	1984–88	4	Smelter	DeAndre	WR	Georgia Tech	2016	18
Runager Ruskusky				1904-00	52		Fred	NT	Boston College	1990	76
,	Roy	E	St. Mary's			Smerlas			· ·		
Russell	Damien	S	Virginia Tech	1993	38	Smiley	Justin	G	Alabama	2004-07	65
Ryan	Sean	TE	Boston College	2008	81	Smith	Aldon	LB	Missouri	2011–14	99
						Smith	Alex	QB	Utah	2005–12	11
			S			Smith	Alfonso	RB	Kentucky	2014	38
Sabuco	Tino	С	San Francisco	1949	24	Smith	Artie	DL	Louisiana Tech	1993–94	95
Sagely	Floyd	Ē	Arkansas	1954–56	89	Smith	Charles	E	Abilene Christian	1956	80
Salata	Paul	Ē	USC	1949–50	55	Smith	Corey	DE	North Carolina State	2004-05	58, 71
Salmon	Mike	DB	USC	1996	30	Smith	Derek	LB	Arizona State	2001-07	50
Samuel	Deebo	WR	South Carolina	2019-*	19	Smith	Ernie	HB	Compton J.C.	1955–56	42
Sanborn	Garrison	LS	Florida State	2019-	89	Smith	Frankie	CB	Baylor	1996–97	27, 29
Sanders	Deion	DB	Florida State	1994	21	Smith	George	С	California	1947	23, 25
Sanders	Emmanue		Southern Methodist	2019	21 17	Smith	Irv	TE	Notre Dame	1998	82
Sandifer	Bill	DT	UCLA	2019 1974–76	60	Smith	J.D.	HB	North Carolina A&T	1956-64	24
						Smith	Jerry	G	Wisconsin	1952-53	69
Sandifer	Dan	HB	LSU San Diago Stato	1950	81 7	Smith	Justin	DT	Missouri	2008-14	94
Santos	Todd	QB	San Diego State	1988	7	Smith	Kaden	TE	Stanford	2019	89
Sanu	Mohame	u WK	Rutgers	2020	14	Smith	Keith	CB	McNeese State	2009	20
			2021 MF	רוע כויי	DF G	1 CA	N ED 4		`∩		
			/U// I// E			\	FK/	1/11/1/14	U 4MEK)		







						THE BAY			
Last	First	Position	College	Years	Jersey #	Last	First	Position	College
Smith	Malcolm	LB	USC	2017-18	51	Tautolo	Terry	LB	UCLA
Smith	Noland	RB	Tennessee State	1969	1	Taylor	Brian	S	Oregon
Smith	Paul	RB	UTEP	2000-02	27	Taylor	Bruce	CB	Boston
Smith	Reggie	CB	Oklahoma	2008-11	30	Taylor	Curtis	S	LSU
Smith	Steve	E	Michigan	1966–67	86	Taylor	John	WR	Delawa
Smith	Torrey	WR	Maryland	2015–16	82	Taylor	Jamar	CB	Boise S
Smith	Trent	TE	Oklahoma	2005	48	Taylor	Jullian	DL	Temple
Smith	Troy	QB	Ohio State	2010	1	Taylor	Roosevel		Grambl
Snead	Norman	QB	Wake Forest	1974–75	16	Taylor	Trent	WR	Louisia
Sniadecki	Jim	LB	Indiana	1969–73	58	Teresa	Tony	HB	San Jos
Snyder	Adam	T/G	Oregon	2005–11, '13		Theus	John	0L	Georgia
Solomon	Freddie	WR	Tampa	1978-85	88	Thomas	Aaron	E	Oregon
Soltau	Gordy	E NT	Minnesota	1950–58	51, 82	Thomas	Brandon	G LB	Clemso
Sopoaga Sparks	Isaac Dave	G	Hawaii South Carolina	2004–12 1951	90 39, 68	Thomas Thomas	Chase Chris	WR	Stanfor Cal Poly
Sparks Spence	Julian	HB	Sam Houston	1957	40	Thomas	Chuck	C	Oklahoi
Spencer	Shawnta		Pittsburgh	2004–11	36	Thomas	Edward	LB	Georgia
Spikes	Takeo	LB	Auburn	2004-11	50 51	Thomas	Jimmy	RB	Texas-
Spillman	C.J.	S	Marshall	2010–13	27	Thomas	John	T	Pacific
Spurlock	Micheal	WR	Mississippi	2009	18	Thomas	Lynn	DB	Pittsbur
Spurrier	Steve	QB	Florida	1967–75	11	Thomas	Mark	DE	North C
St. Clair	Bob	T	San Francisco-Tulsa		79	Thomas	Pierre	RB	Illinois
Staley	Joe	Ť	Central Michigan	2007–19	74	Thomas	Solomon		Stanfor
Standifer	Bob	NT	Tenn.–Chattanooga	1987	79	Thompson	Chris	WR	Florida
Standlee	Norm	FB	Stanford	1946–52	32, 72	Thompson	Dylan	QB	South C
Stanley	Chad	Р	Stephen F. Austin	1999-00	4	Thompson	Tommy	Р	Oregon
Stanley	Matt	FB	UCLA	2004	44	Thornburg	Jeremy	S	Norther
Steitz	Nick	G	Oregon	2006	74	Thornton	Bruce	CB	Georgia
Stenstrom	Steve	QB	Stanford	1999	18	Thornton	Rupe	G	Santa C
Stephenson	Milford	G/T	Kansas State	2001-02	64	Threadgill	Bruce	S	Mississ
Steptoe	Jack	WR	Utah	1978	87	Tidwell	Billy	HB	Texas A
Stevens	Mark	QB	Utah	1987	7	Tillman	Spencer	HB	Oklahor
Stewart	Daleroy	DT	Southern Mississippi		64	Tiller	Andrew	G	Syracus
Stewart	Quincy	LB	Louisiana Tech	2001-02	54	Times	Kenny	DT	Souther
Stickles	Monty	E	Notre Dame	1960–67	85	Titchenal	Bob	E	San Jos
Stidham	Howard	LB DB	Tennessee Tech	1977	58	Tittle	Y.A.	QB	LSU
Stits Stokes	Bill J.J.	WR	UCLA UCLA	1957–58 1995–02	20 83	Tobin Toilolo	Matt	OL TE	lowa
	Tom	Wh LB	Texas	1995–02	86	Tolzien	Levine Scott	QB	Stanfor Wiscon
Stone	Ron	G	Boston College	2002–03	65	Tomlinson	Laken	QB OL	Duke
Stover	Jeff	DE	Oregon	1982–88	72	Toneff	Bob	T	Notre D
Streater	Rod	WR	Temple	2016	81	Toran	Najee	0L	UCLA
Street	Kentaviu		North Carolina State		95	Torretta	Gino	QB	Miami (
Streets	Tai	WR	Michigan	1999–03	89	Torrey	Andre	LB	Arizona
Strickland	Bishop	FB	South Carolina	1951	75	Trimble	Wayne	DB	Alabam
Strickland	Donald	CB	Colorado	2006-08	30	Tubbs	Jerry	LB	Oklahor
Strong	Frank	LB	USC	2002	58	Tubbs	Winfred	LB	Texas
Strong	Jim	RB	Houston	1970	28	Tucker	B.J.	CB	Wiscon
Stroth	Vince	T	BYU	1985	60	Tucker	Bill	RB	Tennes
Strzykalski	John	HB	Marquette	1946-52	45	Tuiasosopo	Manu	DT	UCLA
Stubblefield	Dana	DT	Kansas	1993–97, 200		Tukuafu	Will	DT/FB	Oregon
Stubbs	Daniel	DE	Miami (Fla.)	1988-89	96	Turner	Keena	LB	Purdue
Stuckey	Jim	DE	Clemson	1980-85	79	Turner	Odessa	WR	Northwe
Stupar	Nate	LB	Penn State	2013	56	Tyler	Wendell	RB	UCLA
Sullivan	Bob	HB	Holy Cross	1948	94	l			
Sullivan	John	S	California	1987	43				U
Sunseri	Vinnie	S	Alabama	2016	40	Ulbrich	Jeff	LB	Hawaii
Susoeff	Nick	E	Washington State	1946–49	58	Ulmer	Artie	LB	Valdost
Sutherland	Vinny	KR/HB	Purdue	2001, '02 (P)	14, 25, 85	Uwaezuoke	Iheanyi	WR	Californ
Sutro	John	T	San Jose State	1962	68 25		,		
Suttle	Jason Brett	CB WR	Wisconsin	2001 2011	35 18				V
Swain Swift	Justin	WK TE	San Diego State Kansas State	2000-02	18 88	Valoaga	Jeremiah	n DL	UNLV
	Wayne	DB	Georgia	1965–67	oo 23	Van Doren	Bob	E	USC
		FB	Kansas	1987–91	23 24	Vanderbundt		LB	Oregon
Swinford	Harry			.007 01	4-1	Varajon	Mike	FB	Toledo
Swinford	Harry					,			
Swinford	Harry		T			Vardell	Tommy	RB	Stanfor
Swinford Sydney		0	T West Chaster	1000 04	0.4	Vardell Vaughan	Tommy Ruben	RB DT	Stanfor Colorad
Swinford Sydney Tamm	Ralph	G	West Chester	1992–94	64	I			
Swinford Sydney Tamm Tanner	Ralph Hamp	T	West Chester Georgia	1951	46, 77	Vaughan	Ruben	DT	Colorad
Swinford Sydney Tamm Tanner Tanner	Ralph Hamp Phillip	T RB	West Chester Georgia Middle Tennessee State	1951 2014	46, 77 48	Vaughan Vaughn	Ruben Vickiel	DT S E S	Colorad Arkansa
Swint Swinford Sydney Tamm Tanner Tanner Tartt Taumoepenu	Ralph Hamp Phillip Jaquiski	T RB	West Chester Georgia	1951	46, 77	Vaughan Vaughn Vaught	Ruben Vickiel Ted	DT S E	Colorad Arkansa TCU

Last	First P	osition	College	Years	Jersey #
Tautolo	Terry	LB	UCLA	1980-81	50
Taylor	Brian	S	Oregon State	1993	47
Taylor	Bruce	CB	Boston	1970–77	44
Taylor	Curtis	S	LSU	2009–10	28
Taylor	John	WR	Delaware State	1986–95	82
Taylor	Jamar	CB	Boise State	2020	47
Taylor	Jullian	DL	Temple	2018–20	77
Taylor	Roosevelt	S	Grambling	1969–71	25
Taylor Teresa	Trent Tony	WR HB	Louisiana Tech San Jose State	2017–20 1958	15, 81 26
Theus	John	OL	Georgia	2016–17	71
Thomas	Aaron	E	Oregon State	1961	89
Thomas	Brandon	G	Clemson	2015	60
Thomas	Chase	LB	Stanford	2014	58
Thomas	Chris	WR	Cal Poly-SLO	1995	89
Thomas	Chuck	С	Oklahoma	1987-92	60
Thomas	Edward	LB	Georgia Southern	2000	52
Thomas	Jimmy	RB	Texas-Arlington	1969–73	24
Thomas	John	T	Pacific	1958–67	78
Thomas	Lynn	DB	Pittsburgh	1981–82	28
Thomas	Mark	DE	North Carolina State	1992–95	72
Thomas	Pierre	RB DL	Illinois Stanford	2015	32 94
Thomas Thompson	Solomon Chris	WR	Stanford Florida	2017–20 2020	94 2
Thompson	Dylan	QB	South Carolina	2015	13
Thompson	Tommy	P	Oregon	1995–98	3
Thornburg	Jeremy	S	Northern Arizona	2005	45
Thornton	Bruce	CB	Georgia	2005	26
Thornton	Rupe	G	Santa Clara	1946–47	35, 46
Threadgill	Bruce	S	Mississippi State	1978	23
Tidwell	Billy	HB	Texas A&M	1954	24
Tillman	Spencer	HB	Oklahoma	1989–91	23
Tiller	Andrew	G	Syracuse	2014–16	61
Times	Kenny	DT	Southern	1980	60
Titchenal	Bob	E	San Jose State	1946	51
Tittle	Y.A.	QB OL	LSU	1951–60	14, 64
Tobin Toilolo	Matt Levine	TE	lowa Stanford	2018 2019	64 83
Tolzien	Scott	QB	Wisconsin	2019	3
Tomlinson	Laken	OL.	Duke	2017-*	75
Toneff	Bob	T	Notre Dame	1952, 54–59	62, 74
Toran	Najee	0L	UCLA	2018	66
Torretta	Gino	QB	Miami (Fla.)	1996	13
Torrey	Andre	LB	Arizona	2006	55
Trimble	Wayne	DB	Alabama	1967	24
Tubbs	Jerry	LB	Oklahoma	1958–59	50
Tubbs	Winfred	LB	Texas	1998-00	55
Tucker Tucker	B.J. Bill	CB RB	Wisconsin Tennessee A&I	2005–07 1967–70	22, 30 45
Tuiasosopo	Manu	DT	UCLA	1984–86	45 78
Tukuafu		DT/FB	Oregon	2010–13, '13–	
Turner	Keena	LB	Purdue	1980–90	58
Turner	Odessa	WR	Northwestern Louisian		86
Tyler	Wendell	RB	UCLA	1983–86	26
			U		
Ulbrich	Jeff	LB	Hawaii	2000-09	53
Ulmer	Artie	LB	Valdosta State	2000	50
Uwaezuoke	Iheanyi	WR	California	1996–98	89
			V		
			V	0010	
Valoaga	Jeremiah	DL	UNLV	2019	92
Van Doren	Bob Skin	E I R	USC Oragon State	1953	89 52
Vanderbundt Varajon	Skip Mike	LB FB	Oregon State Toledo	1968–77 1987	52 48
Vardell	Tommy	RB	Stanford	1996, '99	46 44
Varuen Vaughan	Ruben	DT	Colorado	1979	72
Vaughan	Vickiel	S	Arkansas	2006	32
Vaught	Ted	Ē	TCU	1953	89
Ventrone	Bubba	S	Villanova	2013, 2014	41, 23
Veris	Garin	DE	Stanford	1992	93
Verrett	Jason	CB	TCU	2019–*	27, 22, 2





Last	First	Position	College	Years	Jersey #
Vetrano	Joe	HB	Southern Mississippi	1946_49	82
Vincent	Ted	DT	Wichita State	1979–80	66, 75
Visger	George	DT	Colorado	1980	63
Vollenweider		FB	Miami (Fla.)	1962–63	33
VolionWoldor	OIIII	1.5	witarii (i ia.)	1002 00	00
			W		
Wagner	Lowell	НВ	USC	1949–53, '55	42, 92
Walker	Aaron	TE	Florida	2003–05	42, 92
Walker	Adam	RB	Pittsburgh	1992–95	27
Walker	Darnell	CB	Oklahoma	1997–99	38
Walker	Delanie	TE	Central Missouri	2006–12	46
Walker	Derek	DT	Illinois	2009	78
Walker	Elliott	RB	Pittsburgh	1978	35
Walker	Joe	LB	Oregon	2020	59
Walker	Val Joe	HB	SMU	1957	44
Wallace	Bev	QB	Compton J.C.	1947-49	64
Wallace	Cody	C	Texas A&M	2008-09	59
Wallace	Steve	T	Auburn	1986-96	74
Walls	Wesley	TE	Mississippi	1989-93	89
Walter	Austin	RB	Rice	2020	48
Walter	Mike	LB	Oregon	1984-93	99
Ward	Chad	G	Washington	2001	68
Ward	Jimmie	DB	Northern Illinois	2014-*	1, 20, 25
Ware	Kevin	TE	Washington	2004	47
Warner	Fred	LB	BYU	2018-*	48, 54
Warren	Terrance	WR	Hampton	1995	19
Washington	Dave	LB	Alcorn A&M	1975–77	50
Washington	Gene	WR	Stanford	1969–77	18
Washington	Marvin	DE	ldaho	1997, 99	95
Washington	Ted	NT/DE	Louisville	1991–93	97
Washington	Tim	CB	Fresno State	1982	46
Washington	Vic	RB	Wyoming	1971–73	22
Waters	Bob	QB	Presbyterian	1960–64	11
Watson	Dekoda	LB T	Florida State	2017–18	97 67
Watson	John	r RB	Oklahoma Notre Dame	1971–76	67 32
Watters Waymer	Ricky Dave	DB	Notre Dame	1991–94 1990–91	32 43
Weaver	Jed	TE	Oregon	2003	88
Webb	Jimmy	DT	Mississippi State	1975–80	74
Webster	Jason	CB	Texas A&M	2000-03	36
Webster	Ken	CB	Mississippi	2020-*	35, 40
Weinke	Chris	QB	Florida State	2007	17
Wells	Mike	TE	San Diego State	1987	40
Wells	Ray	LB	Arizona	2004-05	59
Wersching	Ray	K	California	1977-87	14
Wesley	Joe	LB	LSU	1999	56
West	Robert	WR	San Diego State	1974	85
Westbrook	Brian	RB	Villanova	2010	20
White	Bob	HB	Stanford	1951–52	25, 85
White	DeAndrev		Alabama	2015	18
White	Kevin	WR	West Virginia	2020	14
Whiting	Brandon	DE	California	2004	94
Whitmore	David	S	Stephen F. Austin	1991–92	41
Whitner	Donte	S	Ohio State	2011–13	31
Wick	Cole	TE	Incarnate Word	2018	89
Wilcox	Dave	LB	Oregon Ohio State	1964–74	64 57
Wilhelm Wilhoite	Matt Michael	LB LB	Washburn	2009 2012–16	57 57
Wilkerson	Jerry	DE	Oregon State	1980	60, 66
Wilkins	David	LB	Eastern Kentucky	1900	66
Wilkins	Gabe	DE	Gardner–Webb	1998–99	98
Wilkins	Jeff	K	Youngstown State	1995–96	14
Wilks	Greg	LB	Montana State	1987	99
Willard	Ken	FB	North Carolina	1965–73	40
Williams	Alfred	DE	Colorado	1995	91
Williams	Andrew	DE	Miami (Fla.)	2003-05	94, 99
Williams	Brandon	WR	Wisconsin	2006-07	17, 81
Williams	Chad	S	Southern Mississippi		25
Williams Jr.	Darrell	0L	Western Kentucky	2017	78
Williams	Dave	RB	Colorado	1977–78	30
Williams	Delvin	RB	Kansas	1974-77	24
Williams	Gerard	DB	Langston	1979-80	29
Williams	Herb	CB	Southern	1980	23

	THE BAY				~ ~	~ ~ ~
L	Last	First	Position	College	Years	Jersey #
1	Williams	Howie	НВ	Howard	1963	28
	Williams	lan	NT	Notre Dame	2011–16	93
	Williams	James	LB	Mississippi State	1997–98	27
1	Williams	James	DB	Fresno State	1996	53
	Williams	Jamie	TE	Nebraska	1989–93	81
	Williams	Jimmy	CB	Vanderbilt	2001–04	23
	Williams	Joe	RB	Utah	2017	32
	Williams Williams	John Joel	HB C	USC Texas	1954 1948	25 22
	Williams	Kevin	WR/KR	Miami (Fla.)	2000	82
	Williams	K'Waun	CB	Pittsburgh	2017 –*	24
	Williams	Kyle	WR	Arizona State	2010–13	10
'	Williams	Madieu	S	Maryland	2011	20
	Williams	Melvin	DE	Kansas State	2004	71
	Williams	Michael	CB	UCLA	1995	45
	Williams	Newton	RB	Arizona State	1982	45
	Williams Williams	Renauld Robert	LB CB	Hofstra North Carolina	2005–06 1999	59 24
	Williams	Roy	T	Pacific	1963–64	66
	Williams	Trent	Ť	Oklahoma	2020-*	71
'	Williams	Vince	FB	Oregon	1982-83	40
	Williamson	Carlton	S	Pittsburgh	1981-88	27
	Willig	Matt	T	USC	2000-02	77
	Willis	Jamal	RB	BYU	1995–96	24
	Willis Wilmsmeyer	Patrick Klaus	LB P	Mississippi Louisville	2007–14 1992–94	52 10
	Wilson	Billy	É	San Jose State	1951–60	52, 84
	Wilson	Cedrick	WR	Tennessee	2001-04	84
'	Wilson Jr.	Jeff	RB	North Texas	2018-*	30, 41
	Wilson	Jerry	LB	Auburn	1960	82
	Wilson	Jim	G	Georgia	1965–66	63
	Wilson Wilson	Karl Mike	DL WR	LSU Washington State	1993 1981–90	77 85
	Wilson	Trov	DE	Pittsburg State	1993–94, 2001	
	Winborn	Jamie	LB	Vanderbilt	2001–05	55
'	Windsor	Bob	Е	Kentucky	1967-71	89
	Winston	Lloyd	FB	USC	1962–63	32
	Wishnowsky		P	Utah Ct. Lavia	2019 –*	6
	Wismann Witcher	Pete Dick	LB E	St. Louis UCLA	1949–52, 54 1966–73	22, 52 34, 88
		Ahkello	CB	Colorado	2017–20	23
	Wittenborn	John	G	Southeast Missouri	1958–60	66
	Wittum	Tom	Р	Northern Illinois	1973–77	13
	Woerner	Charlie	TE	Georgia	2020-*	89
	Woitt Wondolowski	John	DB WR	Mississippi State Eastern Montana	1968–69 1969	48 33
	Woodall	Lee	LB	West Chester	1994–99	53 54
	Woods	Don	RB	New Mexico	1980	47
'	Woods	Rashaun	WR	Oklahoma State	2004-05	81
	Woodson	Rod	CB	Purdue	1997	26
	Woodson	Abe	DB	Illinois	1958–64	40
	Woudenberg	John Tonv	T G	Denver New Mexico State	1946–49 2005–10	41
	Wragge Wright	Eric	CB	UNLV	2013	69 30
	Wright	Eric	CB	Missouri	1981–90	21
'	Wright	Shareece		USC	2015	24
'	Wynn	DeShawr	n RB	Florida	2010	29
				Υ		
	Yonamine	Wally	НВ	Farrington High (HI.)	1947	94
	Young	Sam	T	Notre Dame	2019	65
1		Steve	QB	BYU	1987–99	8
	Young			USC	1980–82	86
'	Young	Charle	TE		1004 07	07
	Young Young	Bryant	DT	Notre Dame	1994–07 1955	97 77
	Young Young Youngelman			Notre Dame Alabama	1955	97 77 58
	Young Young	Bryant Sid	DT T	Notre Dame Alabama Kentucky		77
	Young Young Youngelman Yowarsky	Bryant Sid Walt	DT T C	Notre Dame Alabama Kentucky	1955 1958	77 58
	Young Young Youngelman	Bryant Sid	DT T C	Notre Dame Alabama Kentucky	1955	77
	Young Young Youngelman Yowarsky Zamlynski Zeigler Zelenka	Bryant Sid Walt Zigmond Dominiqu Joe	DT T C HB e WR LS	Notre Dame Alabama Kentucky Z Villanova Baylor Wake Forest	1955 1958 1946 2008, 2010 1999	77 58 71 17 52
	Young Young Youngelman Yowarsky Zamlynski Zeigler	Bryant Sid Walt Zigmond Dominiqu	DT T C	Notre Dame Alabama Kentucky Z Villanova Baylor	1955 1958 1946 2008, 2010	77 58 71 17



ALL-TIME PRACTICE SQUAD ROSTER SINCE 1993

		Α		
Last	First	Position	College	Years
Adams	Mike	FS	Delaware	2004
Adams	Tyrell	LB	West Georgia	2018
Alcorn	Zac	TE	Black Hills State	2007
Alfieri	Joey	LB	Stanford	2019
Allen	Bosley	WR	North Carolina	2003
Allen	Brian	CB	Utah	2020
Allen	Brian	RB	Stanford	2005
Amichia	Kofi	0L	South Florida	2019
Amundson	Allan	RB	Oregon	2003
Anderson	Dres	WR	Utah	2016
Anderson	Morris	WR	Baylor	1999
Anelli	Mark	TE	Wisconsin	2002
Archibald	Ben	T	Brigham Young	2003
Armstrong	Antonio	DE	Texas A&M	1995

		В		
Last	First	Position	College	Years
Bakhtiari	Eric	LB	San Diego	2008, 2010
Balducci	Alex	0L	Oregon	2016
Ball	Marcus	S	Memphis	2016
Barrett	Alex	DL	San Diego State	2019–20
Barton	Kirk	T	Ohio State	2009
Bateman	Eric	Ţ	Brigham Young	1998
Beeler	Chase	С	Stanford	2011
Bell	Shonn	ΤE	Virginia-Wise	2000
Bergstrom	Tony	0L	Utah	2020
Bethel-Thompson		QB	Sacramento State	2013, 2015
Bing	Darnell	OLB	USC	2007
Birdine	Larry	DE	Oklahoma	2008
Blades	Al	DB	Miami	2001
Blevins	Tony	FS	Kansas	1998
Boddy-Calhoun	Briean	CB	Minnesota	2020
Bolden Jr.	Victor	WR	Oregon State	2018
Boone	Alex	T	Ohio State	2009
Boulware	Ben	LB	Clemson	2017
Bradford	Mark	WR DB	Stanford	2008
Bradley	Mario Darrick	WR WR	USC	1997 1995
Branch	C.J.	WR WR	Hawaii	2006
Brewer		OLB	Wyoming	2006
Briggs Bristol	Diyral Mark	T	Bowling Green Mansfield	2009
Brock	Tramaine	CB	Belhaven	2010
Brown	Darwin	CB	Texas Tech	1999
Brown	Jarrett	QB	West Virginia	2010
Browning	Alfonzo	WR	Kentucky	1994–95
Bruce	Arland	WR	Minnesota	2003
Bryant	Junior	DT	Notre Dame	1994
Burbridge	Aaron	WR	Michigan State	2018
Burnett	Bryce	TE	San Jose State	1994
Burnett	Martail	DE	Utah	2009
Butler	Carson	TĒ	Michigan	2009
Bykowski	Carter	Ť	Iowa State	2013–14
,				

		C		
Last	First	Position	College	Years
Caldwell	Mike	WR	California	1994–95
Campbell	DiAndre	WR	Washington	2015-16
Carr	William	DT	Michigan	2000
Carrier	Derek	TE	Beloit	2013
Carter	DeAndre	WR	Sacramento State	2017
Carter	Dwight	WR	Hawaii	2000
Carter	Eric	DB	Knoxville	1996
Casey	Chance	CB	Baylor	2014
Caulcrick	Jehuu	RB	Michigan State	2010
Childers	Jamie	TE	Coastal Carolina	2015
Childress	0.J.	LB	Clemson	2000
Chubb	Brandon	LB	Wake Forest	2016
Clayton	Carey	С	Texas-El Paso	2001
Clayton	Thomas	RB	Kansas State	2007-08
Cleveland	Asante	TE	Miami	2014
Cloherty	Colin	TE	Brown	2010
Cloman	Scott	WR	Southern U.	2002-03
Coatney	Josiah	DL	Mississippi	2020
Coleman	Herbert	DE	Trinity, III.	1995
Collins	Dobson	WR	Gardner-Webb	2009
Conway	Cody	0L	Syracuse	2020
Players Currently	on the 49ers	s Roster in Ital	lics	

			TITOE IC	
Cooper Cooper Cooper Cracraft Crecion Cromartie Cunningham Curry Cyprien	Fahn Josh Roger <i>River</i> Gabe Marcus Alonzo Markus Johnathan	OL DE LB WR TE CB G CB	Mississippi Mississippi Montana State <i>Washington State</i> UCLA Wisconsin Iowa Michigan Florida International	2016 2004 2005 2020 2004 2014–15 2003–04 2007 2020
		D		
Last Dahl <i>Daniels</i>	First Harvey <i>Darrion</i>	Position G <i>DL</i>	College Nevada <i>Nebraska</i>	Years 2005, 2007 <i>2020</i>

		ע		
Last	First	Position	College	Years
Dahl	Harvey	G	Nevada	2005, 2007
Daniels	Darrion	DL	Nebraska	2020
Davis	Bruce	OLB	UCLA	2010, 2012
Davis	Chris	CB	Auburn	2015
Davis	Ennis	DT	USC	2001
Davis	Jerome	T	Minnesota	2002-03
Davis	Nate	QB	Ball State	2010
Davison	Jerone	RB	Arizona State	1995
Dayes	Matthew	RB	North Carolina State	2018
Delaire	Ryan	DL	Towson	2018
DiLauro	Christian	0L	Illinois	2018
Dildine	Steve	LB	Washington State	2007
Divens	Lamar	DL	Tennessee State	2012
Doman	Brandon	QB	Brigham Young	2004
Draft	Chris	OLB	Stanford	1999
Duckett	Damane	DT	East Carolina	2006–07
Dunbar Jr.	Steven	WR	Houston	2018
Dwelley	Ross	TE	San Diego	2018

t e e				
Last	First	Position	College	Years
Edwards	Chris	S	ldaho	2020
Eiland	Deandre	S	South Carolina	2005
Ellison	Atiyyah	DT	Missouri	2008
Elmore	Ricky	LB	Arizona	2011
Emanuel	Ben	S	UCLA	2005
Estrada	Sean	T	Pennsylvania	2007
			•	

· · · · · · · · · · · · · · · · · · ·				
Last	First	Position	College	Years
Farris	Jimmy	WR	Montana	2001
Feugill	John	T	Maryland	2002
Fields	Chafie	WR	Penn State	2000
Finke	Chris	WR	Notre Dame	2020
Finley	Joe Jon	TE	Oklahoma	2008-09
Flannigan-Fowles	Demetrius	LB	Arizona	2019
Fleck	P.J.	WR	Northern Illinois	2004
Flynn	JP	0L	Montana State	2017
Folkerts	Brian	С	Washburn	2015
Fountaine	Jamal	DE	Washington	1994
Frazier	Mose	WR	Memphis	2016
Fullington	John	T	Washington State	2014
Fuller	Cameron	CB	New Mexico State	2014
Fulton	Xavier	T	Illinois	2010

u u				
Last	First	Position	College	Years
Gaskins	Kendall	RB	Richmond	2014-15
Gentry	Josh	LB	Indianapolis	2000
Givens	Kevin	DL	Penn Sṫate	2019
Golditch	Zack	0L	Colorado State	2018
Grant	Bakari	WR	California-Davis	2010
Grant	Curtis	LB	Ohio State	2016
Grant	Larry	LB	Ohio State	2008
Grasu	Hroniss	0L	Oregon	2020
Grieb	Mike	TE	UCLA	1999
Griffith	Jonas	LB	Indiana State	2020
Grimble	Xavier	TE	USC	2014

Last	First	Position	College	Years
Hairston	Jason	LB	California-Davis	1995
Hall	Chad	WR	Air Force	2012
Hall	Daeshon	DL	Texas A&M	2018, 2020
Hall	Derek	T	Stanford	2011
Hall	Lamont	TE	Clemson	1999



Hamdan	Gibran	QB	Indiana	2006
Hamm	Je'Ron	ŤĔ	Louisiana-Monroe	2016
Hampton	Jewel	ŔB	Southern Illinois	2013
Hannon	Chris	WR	Tennessee	2008
Hanson	Joselio	CB	Texas Tech	2003
Harden	Michael	CB	Missouri	2005
Harper	Chris	WR	California	2016
Harrell	Chase	TE	Arkansas	2020
Harris	DuJuan	ŔB	Troy	2016
Harris	Marcell	S	Florida	2019
Harris	Mark	WR	Stanford	1996
Harris Jr.	Tim	CB	Virginia	2020
Hastings	Joe	WR	Washburn	2011
Hasty	JaMycal	RB	Baylor	2020
Hawkins	Donald	Ť	Texas	2015
Hawkinson	Tanner	Ť	Kansas	2015
Hayne	Jarryd	кB	No College	2015
Heard	Ronnie	S	Mississippi	2000
Helm	Daniel	TE	Duke	2019–20
Henry	Malik	WR	West Georgia	2019
Henry Jr.	Willie	DL	Michigan	2020
Herold	Zac	TE	Nebraska-Omaha	2007
Herrion	Thomas	G	Utah	2007
Herring	Adam	WR	Cal Poly–SLO	2004
Hicks	Maurice	RB	North Carolina A&T	2003
Hikutini	Cole	TE	Louisville	2004 2017
Hill	Kahlil	WR	lowa	2003
Hoffman–Ellis	Alex	WH LB		2012
Hollinan-Ellis Hokit		LB FB	Washington State	2012 2020
Hokit Holden	<i>Josh</i> Will	OL FB	<i>Fresno State</i> Vanderbilt	2020 2019
		DE		
Holloway	Menson		Texas—El Paso	2001
Holmes	Louis	DE G	Arizona	2008 2000
Hopson	Tyrone	и Т	Eastern Kentucky	
Howell	Nick	-	USC	2010
Hunt Hunter	Cameron Brice	OL WR	Oregon Georgia	2017 1996
nunter	DIICE	WN	Georgia	1990
Last	First	Position	College	Years
	FIISL	Position	conege	
	locon	ΓD	Mootorn Illinoia	
Isom	Jasen	FB	Western Illinois	2002-03
Isom Ivlow	John	RB	Colorado State	1994
Isom Ivlow Iworah	John Prince Char	RB les CB	Colorado State Western Kentucky	1994 2016
Isom Ivlow	John	RB	Colorado State	1994
Isom Ivlow Iworah	John Prince Char	RB les CB LB	Colorado State Western Kentucky	1994 2016
Isom Ivlow Iworah Iwuchukwu	John Prince Char Bobby	RB les CB LB	Colorado State Western Kentucky Purdue	1994 2016 2006
Isom Ivlow Iworah Iwuchukwu Last	John Prince Char Bobby First	RB les CB LB Position	Colorado State Western Kentucky Purdue	1994 2016 2006 Years
Isom Ivlow Iworah Iwuchukwu Last Jacobs	John Prince Char Bobby First Chuck	RB LB LB J Position WR	Colorado State Western Kentucky Purdue College Utah State	1994 2016 2006 Years 2013
Isom Ivlow Iworah Iwuchukwu Last Jacobs Jackson	John Prince Char Bobby First Chuck Asa	RB LB CB LB J Position WR CB	Colorado State Western Kentucky Purdue College Utah State Cal Poly	1994 2016 2006 Years 2013 2017
Isom Ivlow Iworah Iwuchukwu Last Jacobs Jackson Jarrett	John Prince Char Bobby First Chuck Asa Craig	RB les CB LB Position WR CB P	Colorado State Western Kentucky Purdue College Utah State Cal Poly Michigan State	1994 2016 2006 Years 2013 2017 2002
Isom Ivlow Iworah Iwuchukwu Last Jacobs Jackson Jarrett Jennings	John Prince Char Bobby First Chuck Asa Craig Jauan	RB LB CB LB Position WR CB P WR	Colorado State Western Kentucky Purdue College Utah State Cal Poly Michigan State Tennessee	1994 2016 2006 Years 2013 2017 2002 2020
Isom Ivlow Iworah Iwuchukwu Last Jacobs Jackson Jarrett Jennings Jensen	John Prince Char Bobby First Chuck Asa Craig Jauan Erik	Position WR CB P WR TE	Colorado State Western Kentucky Purdue College Utah State Cal Poly Michigan State Tennessee lowa	1994 2016 2006 Years 2013 2017 2002 2020 2004
Isom Ivlow Iworah Iwuchukwu Last Jacobs Jackson Jarrett Jennings Jensen Jerod-Eddie	John Prince Char Bobby First Chuck Asa Craig Jauan Erik Tony	RB LB CB LB Position WR CB P WR TE DT	Colorado State Western Kentucky Purdue College Utah State Cal Poly Michigan State Tennessee Iowa Texas A&M	1994 2016 2006 Years 2013 2017 2002 2002 2004 2012
Isom Ivlow Iworah Iwuchukwu Last Jacobs Jackson Jarrett Jennings Jensen Jerod-Eddie Johnson	John Prince Char Bobby First Chuck Asa Craig Jauan Erik Tony Cam	Position WR CB P WR TE DT LB	Colorado State Western Kentucky Purdue College Utah State Cal Poly Michigan State Tennessee lowa Texas A&M Virginia	1994 2016 2006 Years 2013 2017 2002 <i>2020</i> 2004 2012 2012
Isom Ivlow Iworah Iwuchukwu Last Jacobs Jackson Jarrett Jennings Jensen Jerod-Eddie Johnson	John Prince Char Bobby First Chuck Asa Craig Jauan Erik Tony Cam Dontae	Position WR CB P WR TE DT LB CB	Colorado State Western Kentucky Purdue College Utah State Cal Poly Michigan State Tennessee Iowa Texas A&M Virginia North Carolina State	1994 2016 2006 Years 2013 2017 2002 2020 2004 2012 2012 2020
Isom Ivlow Iworah Iwuchukwu Last Jacobs Jackson Jarrett Jennings Jensen Jerod-Eddie Johnson Johnson	John Prince Char Bobby First Chuck Asa Craig Jauan Erik Tony Cam Dontae lan	Position WR CB P WR TE DT LB CB RB	Colorado State Western Kentucky Purdue College Utah State Cal Poly Michigan State Tennessee Iowa Texas A&M Virginia North Carolina State Boise State	1994 2016 2006 Years 2013 2017 2002 2020 2004 2012 2012 2020 2011
Isom Ivlow Iworah Iwuchukwu Last Jacobs Jackson Jarrett Jennings Jensen Jerod-Eddie Johnson Johnson Johnson	John Prince Char Bobby First Chuck Asa Craig Jauan Erik Tony Cam Dontae lan Josh	Position WR CB P WR TE DT LB CB RB QB	Colorado State Western Kentucky Purdue College Utah State Cal Poly Michigan State Tennessee lowa Texas A&M Virginia North Carolina State Boise State San Diego	1994 2016 2006 Years 2013 2017 2002 2020 2004 2012 2012 2020 2011 2020
Isom Ivlow Iworah Iwuchukwu Last Jacobs Jackson Jarrett Jennings Jensen Jerod—Eddie Johnson Johnson Johnson Johnson Johnson Johnson Johnson Johnson	John Prince Char Bobby First Chuck Asa Craig Jauan Erik Tony Cam Dontae lan Josh Colin	Position WR CB P WR TE DT LB CB RB QB FS	Colorado State Western Kentucky Purdue College Utah State Cal Poly Michigan State Tennessee Iowa Texas A&M Virginia North Carolina State Boise State San Diego Texas Christian	1994 2016 2006 Years 2013 2017 2002 2020 2004 2012 2012 2020 2011 2020 2011
Isom Ivlow Iworah Iwuchukwu Last Jacobs Jackson Jarrett Jennings Jensen Jerod-Eddie Johnson Johnson Johnson Johnson Johnson Johnson Jones Jones	John Prince Char Bobby First Chuck Asa Craig Jauan Erik Tony Cam Dontae lan Josh Colin Jarnor	Position WR CB P WR TE DT LB CB RB QB FS DB	Colorado State Western Kentucky Purdue College Utah State Cal Poly Michigan State Tennessee Iowa Texas A&M Virginia North Carolina State Boise State San Diego Texas Christian Iowa State	1994 2016 2006 Years 2013 2017 2002 2020 2004 2012 2012 2020 2011 2020 2011 2020
Isom Ivlow Iworah Iwuchukwu Last Jacobs Jackson Jarrett Jennings Jerod-Eddie Johnson Johnson Johnson Johnson Johnson Jones Jones Jones Jones	John Prince Char Bobby First Chuck Asa Craig Jauan Erik Tony Cam Dontae lan Josh Colin Jarnor Jim	Position WR CB P WR TE DT LB CB RB QB FS DB G	Colorado State Western Kentucky Purdue College Utah State Cal Poly Michigan State Tennessee Iowa Texas A&M Virginia North Carolina State Boise State San Diego Texas Christian Iowa State Notre Dame	1994 2016 2006 Years 2013 2017 2002 2020 2004 2012 2012 2020 2011 2020 2011 2017 2005
Isom Ivlow Ivlow Iworah Iwuchukwu Last Jacobs Jackson Jarrett Jennings Jensen Jerod-Eddie Johnson Johnson Johnson Johnson Johnson Jones Jones Jones Jones Jones Jones Jones	John Prince Char Bobby First Chuck Asa Craig Jauan Erik Tony Cam Dontae lan Josh Colin Jarnor Jim Jaryd	Position WR CB P WR TE DT LB CB RB QB FS DB G OL	Colorado State Western Kentucky Purdue College Utah State Cal Poly Michigan State Tennessee Iowa Texas A&M Virginia North Carolina State Boise State San Diego Texas Christian Iowa State Notre Dame Pittsburgh	1994 2016 2006 Years 2013 2017 2002 2020 2004 2012 2012 2020 2011 2020 2011 2020 2017 2005 2019
Isom Ivlow Iworah Iwuchukwu Last Jacobs Jackson Jarrett Jennings Jensen Jerod-Eddie Johnson Johnson Johnson Johnson Jones	John Prince Char Bobby First Chuck Asa Craig Jauan Erik Tony Cam Dontae Ian Josh Colin Jarnor Jim Jaryd Dion	Position WR CB P WR TE DT LB CB RB QB FS DB G OL DL	Colorado State Western Kentucky Purdue College Utah State Cal Poly Michigan State Tennessee Iowa Texas A&M Virginia North Carolina State Boise State San Diego Texas Christian Iowa State Notre Dame Pittsburgh Oregon	1994 2016 2006 Years 2013 2017 2002 2020 2004 2012 2012 2020 2011 2020 2011 2017 2005 2019 2020
Isom Ivlow Iworah Iwuchukwu Last Jacobs Jackson Jarrett Jennings Jensen Jerod-Eddie Johnson Johnson Johnson Johnson Jones Jon	John Prince Char Bobby First Chuck Asa Craig Jauan Erik Tony Cam Dontae lan Josh Colin Jarnor Jim Jaryd Dion James	Position WR CB P WR TE DT LB CB RB QB FS DB G OL DL WR	Colorado State Western Kentucky Purdue College Utah State Cal Poly Michigan State Tennessee Iowa Texas A&M Virginia North Carolina State San Diego Texas Christian Iowa State Notre Dame Pittsburgh Oregon Louisiana Tech	1994 2016 2006 Years 2013 2017 2002 2020 2004 2012 2020 2011 2020 2011 2017 2020 2017 2005 2019 2020 2020 2020
Isom Ivlow Iworah Iwuchukwu Last Jacobs Jackson Jarrett Jennings Jensen Jerod-Eddie Johnson Johnson Johnson Johnson Jones Jones Jones Jones Jones Jones Jones Jones Jordan Jordan Josue	John Prince Char Bobby First Chuck Asa Craig Jauan Erik Tony Cam Dontae lan Josh Colin Jarnor Jim Jaryd Dion James Steve	Position WR CB P WR TE DT LB CB RB QB FS DB G OL DL WR LB	Colorado State Western Kentucky Purdue College Utah State Cal Poly Michigan State Tennessee Iowa Texas A&M Virginia North Carolina State Boise State San Diego Texas Christian Iowa State Notre Dame Pittsburgh Oregon Louisiana Tech Carson—Newman	1994 2016 2006 Years 2013 2017 2002 2020 2004 2012 2020 2011 2020 2011 2017 2020 2011 2017 2020 2019 2020 2002
Isom Ivlow Iworah Iwuchukwu Last Jacobs Jackson Jarrett Jennings Jensen Jerod-Eddie Johnson Johnson Johnson Johnson Jones Jon	John Prince Char Bobby First Chuck Asa Craig Jauan Erik Tony Cam Dontae lan Josh Colin Jarnor Jim Jaryd Dion James	Position WR CB P WR TE DT LB CB RB QB FS DB G OL DL WR	Colorado State Western Kentucky Purdue College Utah State Cal Poly Michigan State Tennessee Iowa Texas A&M Virginia North Carolina State San Diego Texas Christian Iowa State Notre Dame Pittsburgh Oregon Louisiana Tech	1994 2016 2006 Years 2013 2017 2002 2020 2004 2012 2020 2011 2020 2011 2017 2020 2017 2005 2019 2020 2020 2020
Isom Ivlow Iworah Iwuchukwu Last Jacobs Jackson Jarrett Jennings Jensen Jerod-Eddie Johnson Johnson Johnson Johnson Jones Jones Jones Jones Jones Jones Jones Jones Jordan Jordan Josue	John Prince Char Bobby First Chuck Asa Craig Jauan Erik Tony Cam Dontae lan Josh Colin Jarnor Jim Jaryd Dion James Steve	Position WR CB P WR TE DT LB CB RB QB FS DB G OL DL WR LB WR	Colorado State Western Kentucky Purdue College Utah State Cal Poly Michigan State Tennessee Iowa Texas A&M Virginia North Carolina State Boise State San Diego Texas Christian Iowa State Notre Dame Pittsburgh Oregon Louisiana Tech Carson—Newman	1994 2016 2006 Years 2013 2017 2002 2020 2004 2012 2020 2011 2020 2011 2017 2020 2011 2017 2020 2019 2020 2002
Isom Ivlow Iworah Iwuchukwu Last Jacobs Jackson Jarrett Jennings Jensen Jerod-Eddie Johnson Johnson Johnson Johnson Jones Jones Jones Jones Jones Jones Jones Jones Jordan Jordan Jordan Josue Jurovich	John Prince Char Bobby First Chuck Asa Craig Jauan Erik Tony Cam Dontae lan Josh Colin Jarnor Jim Jaryd Dion James Steve Kevin	Position WR CB P WR TE DT LB CB RB QB FS DB G OL DL WR LB WR	Colorado State Western Kentucky Purdue College Utah State Cal Poly Michigan State Tennessee Iowa Texas A&M Virginia North Carolina State Boise State San Diego Texas Christian Iowa State Notre Dame Pittsburgh Oregon Louisiana Tech Carson—Newman San Jose State	1994 2016 2006 Years 2013 2017 2002 2020 2004 2012 2020 2011 2020 2011 2017 2005 2019 2020 2002–03 2004 2010
Isom Ivlow Ivlow Iworah Iwuchukwu Last Jacobs Jackson Jarrett Jennings Jerod-Eddie Johnson Johnson Johnson Johnson Johnson Jones Jones Jones Jones Jones Jones Jordan Jordan Josue Jurovich	John Prince Char Bobby First Chuck Asa Craig Jauan Erik Tony Cam Dontae lan Josh Colin Jarnor Jim Jaryd Dion James Steve Kevin	Position WR CB P WR TE DT LB CB RB QB FS DB G OL DL WR LB WR K Position	Colorado State Western Kentucky Purdue College Utah State Cal Poly Michigan State Tennessee Iowa Texas A&M Virginia North Carolina State Boise State San Diego Texas Christian Iowa State Notre Dame Pittsburgh Oregon Louisiana Tech Carson—Newman San Jose State	1994 2016 2006 Years 2013 2017 2002 2020 2014 2012 2012 2020 2011 2020 2011 2017 2005 2019 2020 2002–03 2004 2010
Isom Ivlow Ivlow Iworah Iwuchukwu Last Jacobs Jackson Jarrett Jennings Jensen Jerod-Eddie Johnson Johnson Johnson Johnson Johnson Jones Jones Jones Jones Jones Jones Jones Jordan Jordan Jordan Josue Jurovich	John Prince Char Bobby First Chuck Asa Craig Jauan Erik Tony Cam Dontae Ian Josh Colin Jarnor Jim Jaryd Dion James Steve Kevin	Position WR CB P WR TE DT LB CB RB QB GCB OL DL WR LB WR LB WR K Position G	Colorado State Western Kentucky Purdue College Utah State Cal Poly Michigan State Tennessee Iowa Texas A&M Virginia North Carolina State Boise State San Diego Texas Christian Iowa State Notre Dame Pittsburgh Oregon Louisiana Tech Carson—Newman San Jose State College USC	1994 2016 2006 Years 2013 2017 2002 2020 2004 2012 2012 2020 2011 2020 2011 2017 2005 2019 2020 2002—03 2004 2010
Isom Ivlow Iworah Iwuchukwu Last Jacobs Jackson Jarrett Jennings Jensen Jerod-Eddie Johnson Johnson Johnson Johnson Johnson Jones Jones Jones Jones Jones Jordan Jordan Josue Jurovich Last Katnik Keasey	John Prince Char Bobby First Chuck Asa Craig Jauan Erik Tony Cam Dontae Ian Josh Colin Jarnor Jim Jaryd Dion Jaryd Dion James Steve Kevin First Norm Zak	Position WR CB P WR TE DT LB CB RB QB FS DB G OL DL WR LB WR K Position G FB	Colorado State Western Kentucky Purdue College Utah State Cal Poly Michigan State Tennessee lowa Texas A&M Virginia North Carolina State Boise State San Diego Texas Christian lowa State Notre Dame Pittsburgh Oregon Louisiana Tech Carson—Newman San Jose State College USC Princeton	1994 2016 2006 Years 2013 2017 2002 2020 2004 2012 2012 2020 2011 2020 2011 2017 2005 2019 2020 2002–03 2004 2010
Isom Ivlow Ivlow Iworah Iwuchukwu Last Jacobs Jackson Jarrett Jennings Jensen Jerod-Eddie Johnson Johnson Johnson Johnson Johnson Jones Jones Jones Jones Jones Jones Jones Jones Last Katnik Keasey Keith	John Prince Char Bobby First Chuck Asa Craig Jauan Erik Tony Cam Dontae lan Josh Colin Jarnor Jim Jaryd Dion James Steve Kevin First Norm Zak John	RB RB LB Position WR CB P WR TE DT LB CB RB QB FS DB G OL DL WR LB WR LB WR K Position G FB S	Colorado State Western Kentucky Purdue College Utah State Cal Poly Michigan State Tennessee Iowa Texas A&M Virginia North Carolina State Boise State San Diego Texas Christian Iowa State Notre Dame Pittsburgh Oregon Louisiana Tech Carson—Newman San Jose State College USC Princeton Furman	1994 2016 2006 Years 2013 2017 2002 2020 2004 2012 2012 2020 2011 2020 2011 2020 2017 2005 2019 2020 2002–03 2004 2010
Isom Ivlow Ivlow Ivorah Iwuchukwu Last Jacobs Jackson Jarrett Jennings Jensen Jerod-Eddie Johnson Johnson Johnson Johnson Johnson Jones Jones Jones Jones Jones Jones Jordan Josue Jurovich Last Katnik Keasey Keith Kelly	John Prince Char Bobby First Chuck Asa Craig Jauan Erik Tony Cam Dontae lan Josh Colin Jarnor Jim Jaryd Dion James Steve Kevin First Norm Zak John Colin	RB RB RB LB Position WR CB P WR TE DT LB CB RB QB FS DB G OL DL WR LB WR LB WR CB CCB CCB CCB CCB CCB CCB CCB CCB CC	Colorado State Western Kentucky Purdue College Utah State Cal Poly Michigan State Tennessee Iowa Texas A&M Virginia North Carolina State Boise State San Diego Texas Christian Iowa State Notre Dame Pittsburgh Oregon Louisiana Tech Carson—Newman San Jose State College USC Princeton Furman Oregon State	1994 2016 2006 Years 2013 2017 2002 2020 2004 2012 2012 2020 2011 2020 2011 2017 2020 2011 2017 2020 2019 2020 2004 2010 Years 2005 2005 2005–07 2002–03 20016
Isom Ivlow Ivlow Iworah Iwuchukwu Last Jacobs Jackson Jarrett Jennings Jensen Jerod-Eddie Johnson Johnson Johnson Johnson Johnson Jones Jones Jones Jones Jones Jurovich Last Katnik Keasey Keith Kelly	John Prince Char Bobby First Chuck Asa Craig Jauan Erik Tony Cam Dontae lan Josh Colin Jarnor Jim Jaryd Dion James Steve Kevin First Norm Zak John Colin Jermaine	RB RB RB LB Position WR CB P WR TE DT LB CB RB QB FS DB G OL DL WR LB WR LB WR K Position G FB S OL CB	Colorado State Western Kentucky Purdue College Utah State Cal Poly Michigan State Tennessee lowa Texas A&M Virginia North Carolina State Boise State San Diego Texas Christian lowa State Notre Dame Pittsburgh Oregon Louisiana Tech Carson—Newman San Jose State College USC Princeton Furman Oregon State San Jose State	1994 2016 2006 Years 2013 2017 2002 2020 2014 2012 2012 2020 2011 2020 2011 2017 2005 2019 2020 2002–03 2004 2010 Years 2005 2005–07 2002–03 20016 2019
Isom Ivlow Ivlow Iworah Iwuchukwu Last Jacobs Jackson Jarrett Jennings Jensen Jensen Jensen Johnson Johnson Johnson Johnson Johnson Johnson Johnson Johnson Jones Jones Jones Jones Jones Last Katnik Keasey Keith Kelly Kelly Keneley	John Prince Char Bobby First Chuck Asa Craig Jauan Erik Tony Cam Dontae lan Josh Colin Jarnor Jim Jaryd Dion James Steve Kevin First Norm Zak John Colin Jermaine Matt	RB RB RB LB Position WR CB P WR TE DT LB CB RB QB FS DB G OL DL WR LB WR LB WR K Position G FB S OL CB CB FS OL DL CB	Colorado State Western Kentucky Purdue College Utah State Cal Poly Michigan State Tennessee lowa Texas A&M Virginia North Carolina State Boise State San Diego Texas Christian lowa State Notre Dame Pittsburgh Oregon Louisiana Tech Carson—Newman San Jose State College USC Princeton Furman Oregon State San Jose State USC	1994 2016 2006 Years 2013 2017 2002 2020 2004 2012 2012 2020 2011 2020 2011 2017 2005 2019 2020 2002–03 2004 2010 Years 2005 2005–2005 2005–2019 2020–203 2005–2019 2020–203 2005–2019 2020–203 20016 2019 1999–00
Isom Ivlow Ivlow Iworah Iwuchukwu Last Jacobs Jackson Jarrett Jennings Jensen Jerod-Eddie Johnson Johnson Johnson Johnson Johnson Jones Jones Jones Jones Jones Jordan Jordan Jordan Josue Jurovich Last Katnik Keasey Keith Kelly Keneley Kobdish	John Prince Char Bobby First Chuck Asa Craig Jauan Erik Tony Cam Dontae Ian Josh Colin Jarnor Jim Jaryd Dion James Steve Kevin First Norm Zak John Colin Jermaine Matt Josh	RB RB RB LB Position WR CB P WR TE DT LB CB RB QB FS DB G OL DL WR LB WR CB FS DB CG OL DL T T T	Colorado State Western Kentucky Purdue College Utah State Cal Poly Michigan State Tennessee lowa Texas A&M Virginia North Carolina State Boise State San Diego Texas Christian lowa State Notre Dame Pittsburgh Oregon Louisiana Tech Carson—Newman San Jose State College USC Princeton Furman Oregon State San Jose State San Jose State USC Fresno State	1994 2016 2006 Years 2013 2017 2002 2020 2004 2012 2012 2020 2011 2020 2011 2017 2005 2019 2020 2002—03 2004 2010 Years 2005 2005-07 2005-07 2006-2019 2019 2019 2019
Isom Ivlow Ivlow Iworah Iwuchukwu Last Jacobs Jacobs Jackson Jarrett Jennings Jensen Jerod-Eddie Johnson Johnson Johnson Johnson Johnson Jones Jones Jones Jones Jordan Jordan Jordan Josue Jurovich Last Katnik Keasey Keith Kelly Kelly Keneley Kobdish Kopa	John Prince Char Bobby First Chuck Asa Craig Jauan Erik Tony Cam Dontae Ian Josh Colin Jarnor Jim Jaryd Dion James Steve Kevin First Norm Zak John Colin Jermaine Matt Josh Matt	RB RB RB LB Position WR CB P WR TE DT LB CB RB QB FS DB G OL DL WR LB WR LB WR CB TS CB TS CB TS TS CB TS TS TS TS TT T	College Utah State Cal Poly Michigan State Tennessee lowa Texas A&M Virginia North Carolina State San Diego Texas Christian lowa State Notre Dame Pittsburgh Oregon Louisiana Tech Carson—Newman San Jose State College USC Princeton Furman Oregon State San Jose State San Jose State San State College USC Princeton Furman Oregon State San Jose State USC Fresno State Stanford	1994 2016 2006 Years 2013 2017 2002 2020 2004 2012 2012 2020 2011 2020 2011 2017 2005 2019 2020 2002—03 2004 2010 Years 2005 2005–07 2005–07 2005–07 2016 2019 1999–00 1999
Isom Ivlow Iworah Iwuchukwu Last Jacobs Jacobs Jackson Jarrett Jennings Jensen Jerod-Eddie Johnson Johnson Johnson Johnson Jones Jones Jones Jones Jones Jones Last Katnik Keasey Keith Kelly Kelly Kelly Keneley Kobdish Kopa Kristick	John Prince Char Bobby First Chuck Asa Craig Jauan Erik Tony Cam Dontae lan Josh Colin Jarnor Jim Jaryd Dion James Steve Kevin First Norm Zak John Colin Jermaine Matt Josh Matt Keaton	RB RB RB LB Position WR CB P WR TE DT LB CB RB QB FS DB G OL DL WR LB WR LB WR TE TE T LB T LB LB T LB LB T LB LB LB T LB	College Utah State Cal Poly Michigan State Tennessee lowa Texas A&M Virginia North Carolina State San Diego Texas Christian lowa State Notre Dame Pittsburgh Oregon Louisiana Tech Carson—Newman San Jose State College USC Princeton Furman Oregon State San Jose State San Jose State San Christian Carson—Newman San Jose State USC Fresno State Stanford Oregon State	1994 2016 2006 Years 2013 2017 2002 2020 2004 2012 2012 2020 2011 2020 2011 2020 2019 2020 2002–03 2004 2010 Years 2005 2005–07 2005–07 2005–07 20016 2019 1999–00 1999 2010 2010
Isom Ivlow Ivlow Iworah Iwuchukwu Last Jacobs Jacobs Jackson Jarrett Jennings Jensen Jerod-Eddie Johnson Johnson Johnson Johnson Johnson Jones Jones Jones Jones Jordan Jordan Josue Jurovich Last Katnik Keasey Keith Kelly Kelly Kelly Keneley Kobdish Kopa	John Prince Char Bobby First Chuck Asa Craig Jauan Erik Tony Cam Dontae Ian Josh Colin Jarnor Jim Jaryd Dion James Steve Kevin First Norm Zak John Colin Jermaine Matt Josh Matt	RB RB RB LB Position WR CB P WR TE DT LB CB RB QB FS DB G OL DL WR LB WR LB WR CB TS CB TS CB TS TS CB TS TS TS TS TT T	College Utah State Cal Poly Michigan State Tennessee lowa Texas A&M Virginia North Carolina State San Diego Texas Christian lowa State Notre Dame Pittsburgh Oregon Louisiana Tech Carson—Newman San Jose State College USC Princeton Furman Oregon State San Jose State San Jose State San State College USC Princeton Furman Oregon State San Jose State USC Fresno State Stanford	1994 2016 2006 Years 2013 2017 2002 2020 2004 2012 2012 2020 2011 2020 2011 2017 2005 2019 2020 2002—03 2004 2010 Years 2005 2005–07 2005–07 2005–07 2016 2019 1999–00 1999
Isom Ivlow Iworah Iwuchukwu Last Jacobs Jacobs Jackson Jarrett Jennings Jensen Jerod-Eddie Johnson Johnson Johnson Johnson Jones Jones Jones Jones Jones Jones Last Katnik Keasey Keith Kelly Kelly Kelly Keneley Kobdish Kopa Kristick	John Prince Char Bobby First Chuck Asa Craig Jauan Erik Tony Cam Dontae lan Josh Colin Jarnor Jim Jaryd Dion James Steve Kevin First Norm Zak John Colin Jermaine Matt Josh Matt Keaton	Position WR CB P WR TE DT LB CB RB QB FS DB G OL DL WR LB WR LB WR K Position G FB S OL CB DT T T LB LS	College Utah State Cal Poly Michigan State Tennessee lowa Texas A&M Virginia North Carolina State San Diego Texas Christian lowa State Notre Dame Pittsburgh Oregon Louisiana Tech Carson—Newman San Jose State College USC Princeton Furman Oregon State San Jose State San Jose State San Christian Carson—Newman San Jose State USC Fresno State Stanford Oregon State	1994 2016 2006 Years 2013 2017 2002 2020 2004 2012 2012 2020 2011 2020 2011 2020 2019 2020 2002–03 2004 2010 Years 2005 2005–07 2005–07 2005–07 20016 2019 1999–00 1999 2010 2010
Isom Ivlow Ivlow Iworah Iwuchukwu Last Jacobs Jackson Jarrett Jennings Jensen Jerod-Eddie Johnson Johnson Johnson Johnson Johnson Johnson Johnson Johnson Johes Jones Jones Jones Jones Jordan Jordan Jordan Jordan Jordan Josue Jurovich Last Katnik Keasey Keith Kelly Kelly Kelly Keneley Kobdish Kopa Kristick Kuehl	John Prince Char Bobby First Chuck Asa Craig Jauan Erik Tony Cam Dontae Ian Josh Colin Jarnor Jim Jaryd Dion James Steve Kevin First Norm Zak John Colin Jermaine Matt Josh Matt Keaton Ryan	RB RB RB LB Position WR CB P WR TE DT LB CB RB QB FS DB G OL DL WR LB WR LB WR K Position G FB S OL CB DT T T LB LS LS	College Utah State Cal Poly Michigan State Tennessee Iowa Texas A&M Virginia North Carolina State Boise State San Diego Texas Christian Iowa State Notre Dame Pittsburgh Oregon Louisiana Tech Carson—Newman San Jose State College USC Princeton Furman Oregon State San Jose State USC Fresno State Stanford Oregon State Virginia	1994 2016 2006 Years 2013 2017 2002 2020 2004 2012 2012 2020 2011 2017 2005 2019 2020 2002–03 2004 2010 Years 2005 2005–07 2002–03 2006 2019 1999–00 1999 2010 2010 2010 2010
Isom Ivlow Ivlow Iworah Iwuchukwu Last Jacobs Jackson Jarrett Jennings Jensen Jensen Jensen Johnson Johnson Johnson Johnson Johnson Johnson Johnson Jones Jones Jones Jones Jurovich Last Katnik Keasey Keith Kelly Kelly Kelly Keneley Kobdish Kopa Kristick Kuehl	John Prince Char Bobby First Chuck Asa Craig Jauan Erik Tony Cam Dontae lan Josh Colin Jarnor Jim Jaryd Dion James Steve Kevin First Norm Zak John Colin Jermaine Matt Josh Matt Keaton Ryan	RB RB RB LB Position WR CB P WR TE DT LB CB RB QB FS DB G OL DL WR LB WR CB FS DB CG T T T LB LB CB	College Utah State Cal Poly Michigan State Tennessee Iowa Texas A&M Virginia North Carolina State Boise State San Diego Texas Christian Iowa State Notre Dame Pittsburgh Oregon Louisiana Tech Carson—Newman San Jose State College USC Princeton Furman Oregon State San Jose State USC Fresno State Stanford Oregon State Virginia	1994 2016 2006 Years 2013 2017 2002 2020 2004 2012 2012 2020 2011 2020 2011 2020 2017 2005 2019 2020 2002–03 2004 2010 Years 2005 2019 2020 2010 2010 2010 2010 2010 2010
Isom Ivlow Ivlow Iworah Iwuchukwu Last Jacobs Jackson Jarrett Jennings Jerod-Eddie Johnson Johnson Johnson Johnson Johnson Johnson Jones Jones Jones Jones Jordan Jordan Jordan Josue Jurovich Last Katnik Keasey Keith Kelly Kelly Keneley Kobdish Kopa Kristick Kuehl	John Prince Char Bobby First Chuck Asa Craig Jauan Erik Tony Cam Dontae lan Josh Colin Jarnor Jim Jaryd Dion James Steve Kevin First Norm Zak John Colin Jermaine Matt Josh Matt Keaton Ryan First Marc Dennis	RB RB RB LB Position WR CB P WR TE DT LB CB RB QB FS DB G OL DL WR LB WR FS DB G OL DL T T T LB LS CB P CB	College Utah State Cal Poly Michigan State Tennessee lowa Texas A&M Virginia North Carolina State San Diego Texas Christian lowa State Notre Dame Pittsburgh Oregon Louisiana Tech Carson—Newman San Jose State San Jose State College USC Princeton Furman Oregon State San Jose State Virginia College USC College USC College USC College USC College USC College USC College VISC College Montana Penn State	1994 2016 2006 Years 2013 2017 2002 2020 2004 2012 2012 2020 2011 2020 2011 2017 2005 2019 2020 2002–03 2004 2010 Years 2005 2019 2020 2010 2010 2010 2010 2010 2010

×	THE BAY			×	××××
	Landry Lattimore Lauderdale Ledford Lee Lee LeGree Leonhardt Lewis Lewis Lewis Liggins Lockett Lockett Lockombo Long Lucas	Michael Keon Andrew Dwayne Austin Elijah Mark Brian Jermaine Jonas Lance Jeremy Aaron Ricardo Boseko Lance Marcus	DE RB OL C DE LB DB TE WR RB WR DL WR LB WR LB WR	Southern U. Maryland New Hampshire East Carolina Stanford Kansas State Appalachian State Bemidji State Western Michigan San Diego State East Carolina Mississippi Kansas State Fort Valley State Oregon Mississippi State Missouri	2003-04 2009 2017 1999 2002-03 2019 2011 2015 2003 2000 2014 2017 2002 2012 2017 2010 2018
			M		
	Last Mabin Malveaux Manuel Maragos Martin Masifilo Matthews Matthews Mayden Maxwell McCaffrey McCoil McFadden McFadden McFadden McFadden McManis McNichols Miller Mincey Miranda Mitchell Moore More More More More More More Mor	First Greg Kelly Sam Chris Chris Matthew John Jordan Jared Marcus Max Dexter Leon Tarvarus Pat Kevin Wynton Jeremy Brit Jeremy Paul Khalif Jason Darryl Emmanuel Raheem Parnell Nick Pace	Position CB CB CB LB DB T DT WR WR WR WR DB CB CB CB DB CB CB DB T T DT WR T DB CB CB CB CB T T DT T T DT T T T T T T T T T T T T	College Iowa Arizona New Mexico State Wisconsin Central Florida Stanford San Diego Vanderbilt Alabama Oregon Duke Tulsa San Diego State Florida State Cal Poly—SLO Washington State Memphis Boise State Illinois Florida Central Florida East Carolina San Diego State Texas State Texas State Texas State Texnessee Purdue Oklahoma Southern Mississippi Northwestern State	Years 2017—18 1998 1996 2010 2014 2012 2011 2020 2005—06 2018 2018 2018 2018 2018 2017 2009 2006 2009 2000 2009 2000 2013 2018 2016 2020 2017—18 2017
	Last	First	Position	College	Years
	<i>Nacua</i> Neary	<i>Kai</i> Aaron	<i>S</i> 0L	Brigham Young Eastern Washington	<i>2020</i> 2020
	Nelms	Cory	DB	Miami Northwestern	2011
	Netter Newberry	Al Jared	G LB	Stanford	2012–13 2006
	Noble Nwachukwu	Brandon Noble	DT DL	Penn State West Virginia	1997–98 2017
	INWaciiukwu	Noble	DL	west virginia	2017
			0		
	Last Okoye	First Lawrence	Position DL	College No College	Years 2014
	Olivo	Brock	FB	Missouri	1998
	Olson Omameh	Drew Patrick	QB G	UCLA Michigan	2007 2013
	Omon	Xavier	RB	Northwest Missouri St.	2010-11
	Onwualu	James	LB	Notre Dame	2018
			Р		
	Last	First	Position	College	Years
	Palmer Parks	Nathan Nathan	WR C	Northern Illinois Stanford	2012 2001
	Pay	Garry	Ċ	Brigham Young	1994
1	Peters	Scott	С	Arizona State	2004
	Pitts Poindexter	Stephen Shawn	RB WR	Penn State Arizona	1996 2020
П	Pope	Ryan	0L	San Diego State	2019
	Posey Powell	Jeff Tvvis	OLB DB	Southern Mississippi Ohio State	1997 2017–18
	Price	Norman	0L	Southern Mississippi	2016
	Provost	Tim	T	San Jose State	2004
_	Purcell	Mike	NT	Wyoming	2013–14
	MA2	+KVNUU	SCU VOEE) <u>(</u>	





××××	< ×			
		R		·
Last	First	Position	College	Years
Rabb	Jerard	WR	Boise State	2007
Rabe	Russel	DE	Minnesota-Duluth	2006
Radovich	Drew	T	USC	2009
Ramsey	Kaleb	DT	Boston College	2015
Reed	D'Aundre	LB	Arizona	2013
Reed	Rayshun	DB	Troy	2004
Reed	Trovon	DB	Auburn	2017
Reese	Albert	DT	Grambling	1996–97
Reese	Marcus	LB	UCLA	2003
Renteria	D.J.	DT	New Mexico	2004
Reuland	Konrad	ΤE	Stanford	2011
Reynolds	Ross	G	lowa	2019
Richie	David	DT	Washington	1998
Rodgers	Cory	WR	Texas Christian	2006
Roland	Justin	LB	Kansas State	2008
Rubio	Angel	DE	S.E. Missouri	1998
Rush	Marcus	LB	Michigan State	2015–16
Rutherford	Reynard	RB	California	1996–97
		S		
Last	First	Position	College	Years
Salmon	Mike	DB	USC	1996
Sam	Christian	LB	Arizona State	2019
Sanders	Darryl	DE	Virginia	2002
Scaccia	Fabrizio	K	No College	2010
Scharff	Scott	DE	Stanford	2005
		D.I.	T H Ot - t -	0040

Last	First	Position	College	Years
Salmon	Mike	DB	USC	1996
Sam	Christian	LB	Arizona State	2019
Sanders	Darryl	DE	Virginia	2002
Scaccia	Fabrizio	K	No College	2010
Scharff	Scott	DE	Stanford	2005
Scott	Niles	DL	Frostburg State	2018
Sebetic	Kyle	CB	Dayton	2015
Serwanga	Wasswa	CB	UCLA	1999
Shaw	Josh	DT	Michigan State	2003
Shearer	Curtis	WR	San Diego State	1996–97
Sheets	Kory	RB	Purdue	2009
Shepley	Dakoda	OL	British Columbia	2020
Shuler	Adam	DL	Florida	2020
Simmons	Monte	LB	Kent State	2011
Simonton	Ken	RB	Oregon State	2004
Skov	Shayne	LB	Stanford	2014, 2016
Smallwood	Jordan	WR	Oklahoma	2018
Smelter	DeAndre	WR	Georgia Tech	2016-17
Smith	Garrison	NT	Georgia	2014-15
Smith	Harrison	DB	California	2006
Smith	Jonathan	RB	Washington State	2004
Smith	Ray	DL	Boston College	2019
Smith	Trent	TE	Oklahoma	2005
Smith	Tyrone	DB	Baylor	1996, 1998
Smith	Tyson	LB	Iowa State	2007
Snyder	Kevin	LB	Rutgers	2015
Sobieski	Ben	G	lowa	2005
Stanley	Matt	FB	UCLA	2004
Stanley	Ronald	LB	Michigan State	2005
Steele	Ben	TE	Mesa State	2002
Stephens	Frank	WR	Northern Colorado	2018
Stephenson	Milford	T	Kansas State	2001
Stewart	Carl	RB	Auburn	2008
Stribling	Channing	CB	Michigan	2017
Strickland	Vernon	LB	Georgia Tech	1998
Suisham	Shaun	K	Bowling Green	2006
Sunseri	Vinnie	S	Alabama	2016
Swaggert	Brent	Ţ	Montana State	2004
Swanson	Dax	CB	Sam Houston State	2013
Swanson	Pete	G	Stanford	1999
Sweet	William	<u>O</u> L	North Carolina	2020
Swift	Justin	TE	Kansas State	1999

	I				
Last	First	Position	College	Years	
Tabor	Teez	CB	Florida	2019	
Taumoepeau	Charlie	TE	Portland State	2020	
Taumoepenu	Pita	LB	Utah	2018	
Taylor	Curtis	S	LSU	2012	
Taylor	Jamar	CB	Boise State	2020	
Taylor	Kelvin	RB	Florida	2016	

Taylor Kerry Tenner Jason Thieneman Jacob Thomas Chase Thomas Duke Thomas Edward Thomas Michael Thompson Chris Thompson Dylan Thornton Bruce Thornton Carlos Tiller Andrew Toledo Joe Toliver Antoine Toran Najee Treaudo Ahmad Tucker B.J. Tukuafu Will Tuzilli Andrew	WR DT S LB CB OLB S WR QB CB DE G T WR OL CB CB CB CB	Arizona State Villanova Purdue Stanford Texas Georgia Southern Stanford Florida South Carolina Georgia Alcorn State Syracuse Washington Bethune—Cookman UCLA Southern U. Wisconsin Oregon Rutgers	2011 1999 2019 2014 2016 2000 2012–13 2015 2005 1997 2014–15 2008 2002 2018 2005 2005–06 2010 2015
-------------------------------------------------------------------------------------------------------------------------------------------------------------------------------------------------------------------------------------------------------------------------	-------------------------------------------------------	---------------------------------------------------------------------------------------------------------------------------------------------------------------------------------------------------	-------------------------------------------------------------------------------------------------------------------------------------------------------

 \times \times \times \times

		U		
Last	First	Position	College	Years
Ulmer	Artie	OLB	Valdosta State	2000
		V		
Last	First	Position	College	Years
Valoaga	Jeremiah	DL	UNLV	2019
Van Dyk	Mitchell	0L	Portland State	2016
		W		
Last	First	Position	College	Years
Walker	Joe	LB	Oregon	2020
Wallace	Larry	WR	USC	1994
Walter	Austin	RB	Rice	2020
Washington	Mark	LB	Texas State	2007
Washington	Tavares	Ť	Florida	2006-07
Wesley	Joe	LB	LSU	1999
White	Kevin	WR	West Virginia	2020
Whitehead	Jermaine	S	Auburn	2020
		CB		2013
Whitley	Eddie		Virginia Tech	
Wick	Cole	ŢĘ	Incarnate Word	2017
Wiggins	Kenny	Ţ	Fresno State	2012
Wilder	Sam	Ţ	Colorado	2005-06
Wilhoite	Michael	LB	Washburn	2011–12
Williams	Brad	C	Notre Dame	2001
Williams Jr.	Darrell	0L	Western Kentucky	2017
Williams	Isaiah	OL	Akron	2020
Williams Jr.	Terrell	S	Houston	2018
Williams	Jimmy	CB	Vanderbilt	2001
Williams	Michael	DB	UCLA	1995
Williams	Renauld	LB	Hofstra	2005-06
Wilson Jr.	Jeff	RB	North Texas	2018–19
Wishom	Jerron	DB	Louisiana Tech	2006
Wright	Rodney	WR	Fresno State	2009
Wright–Fair	Shaumbe	RB	Washington State	1994
Wylie	Devon	WR	Fresno Štate	2013
Wýnn	DeShawn	RB	Florida	2010
		Υ		
Last	First	Position	College	Years
Yates	Max	LB	Marshall	2004

Players Currently on the 49ers Roster in Italics

First Dominique Doug

Position WR TE

College Baylor Mississippi

Years 2007–09 2004

Last Zeigler Zeigler



ALL-TIME ROOKIE FREE

loo'	Finet	1994 Position	College	Veere
L ast Barber	First Rudy	Position G	College Miami	Years 1994
Carolan	Brett	ΤĔ	Washington State	1994–95
		1005		
Last	First	1995 Position	College	Years
Willis	Jamal	RB	Brigham Young	1995
			<u> </u>	
		1996		· ·
L ast Benefield	First Daved	Position LB	College Cal State-Northridg	Years le 1996
Fiore	Daved	G	Hofstra	1998–2002
Harris	Mark	WR	Stanford	1996–99
		1997		
Last	First	Position	College	Years
Bradford	Vince	LB	Arkansas	1997
Bronson	Zack	FS	McNeese State	1997–2003
		1998		
Last	First	Position	College	Years
Blevins	Tony	FS	Kansas	1998
Hobgood–Chittick Richey	Nate Wade	DT K	North Carolina LSU	2000 1998–2000
попоу	Waac	IX.		1330 2000
		1999		
Last Dorobor	First	Position	College	Years
Dercher Garcia	Dan Jeff	T QB	Kansas San Jose State	1999–2000 1999–2003
_edford	Dwayne	Ċ	East Carolina	2000, 2003
Stanley	Chad	Р	Stephen F. Austin	1999–2000
Nesley Zelenka	Joe Joe	LB LS	LSU Wake Forest	1999 1999
		2000		
L ast Dunlap	First London	Position DE	College Texas Christian	Years 2000
Dupree	Terrence	TE	Duke	2000
leard	Ronnie	SS	Mississippi	2000-04
Killings Lewis	Cedric Jonas	DT RB	Carson–Newman San Diego State	2000 2000–01
Thomas	Edward	OLB	Georgia Southern	2000
		2001		
Last	First	2001 Position	College	Years
Baker	Jason	P	lowa	2001-02
Blades	Al	DB	Miami	2001
Costa Elam	Dave Shane	G OLB	Wisconsin Mississippi	2001 2001
McCurley	Jeff	C	Pittsburgh	2001
Ray	Ricky	QB	Sacramento State	2001
Schlecht Stephenson	John Milford	DT T	Minnesota Kansas State	2001 2001
Stewart	Quincy	ILB	Louisiana Tech	2001–02
		- 0000		
locati	Fire+	2002	Cellers	Vacan
L ast Moore	First Brandon	Position ILB	College Oklahoma	Years 2002–07
Osika	Craig	G	Indiana	2002
Robertson	Jamal	RB	Ohio Northern	2002-04
Strong	Frank	OLB	USC	2002
		2003		
		2003		
	First	Position	College	Years
	First Dwaine		College North Carolina A&T	Years 2003–05
		Position FS		
Last Carpenter	Dwaine	Position FS 2004	North Carolina A&T	2003–05
Carpenter Last Adams	Dwaine First Mike	Position FS 2004 Position FS	North Carolina A&T College Delaware	2003–05 Years 2004–06
Carpenter Last Adams Cooper	Dwaine First Mike Josh	Position FS 2004 Position FS DE	North Carolina A&T College Delaware Mississippi	2003–05 Years 2004–06 2004
Carpenter Last Adams Cooper Fleck	First Mike Josh P.J.	Position FS 2004 Position FS DE WR	North Carolina A&T College Delaware Mississippi Northern Illinois	2003–05 Years 2004–06 2004 2004
Carpenter Last Adams Cooper	Dwaine First Mike Josh	Position FS 2004 Position FS DE WR DB	North Carolina A&T College Delaware Mississippi	2003–05 Years 2004–06 2004
Carpenter Last Adams Cooper Fleck Reed	First Mike Josh P.J. Rayshun	Position FS 2004 Position FS DE WR DB	College Delaware Mississippi Northern Illinois Troy	Years 2004–06 2004 2004 2004 2004
Last Adams Cooper Fleck Reed	First Mike Josh P.J. Rayshun	Position FS 2004 Position FS DE WR DB 2005 Position	College Delaware Mississippi Northern Illinois Troy	Years 2004–06 2004 2004 2004 2004
Carpenter Last Adams Cooper Fleck Reed	First Mike Josh P.J. Rayshun	Position FS 2004 Position FS DE WR DB	College Delaware Mississippi Northern Illinois Troy	Years 2004–06 2004 2004 2004 2004

CENT;	9 T U	MAK	LE RUS	IER
		2009		
Last Miller Briggs Walker	First Brit Diyral Derek	Position FB OLB DE	College Illinois Bowling Green Illinois	Years 2009 2009 2009
		2010		
Last Brock Joseph Kristick Maragos Tukuafu	First Tramaine Alex Keaton Chris Will	Position CB LB LB DB DE	College Belhaven Temple Oregon State Wisconsin Oregon	Years 2010-16 2010 2010 2010 2010-13
		2011		V.
Last Bogan Dobbs Hastings Tolzien Williams	First Dontavia Demarcus Joe Scott lan	Position WR DE WR QB NT	College South Florida Georgia Washburn Wisconsin Notre Dame	Years 2011 2011–14 2011 2011–12 2011–16
		2012		
Last Celek Hampton Jerod–Eddie	First Garrett Jewel Tony	Position TE RB DT	College Michigan State Southern Illinois Texas A&M	Years 2012–19 2012–13 2012–16
		2013		
Last McDermott Morris	First Kevin Darryl	Position LS CB	College UCLA Texas State	Years 2013 2013
Local	FineA	2014	Oallana	Veene
Last Cleveland Farrell McCray	First Asante Dillon L.J.	Position TE G/C S	College Miami New Mexico Catawba	Years 2014 2014 2014–15
		2015		
Last Easton Hayne White	First Nick Jarryd DeAndrew	Position C RB WR	College Harvard No College Alabama	Years 2015 2015 2015
		2017		
Last Bolden Jr. Bourne Breida Hikutini Jerome Mabin Magnuson Williams Jr.	First Victor Kendrick Matt Cole Lorenzo Greg Erik Darrell	Position WR WR RB TE DB DB OL OL	College Oregon State Eastern Washington Georgia Southern Louisville Saint Francis (PA) lowa Michigan Western Kentuck	2017-18 2017-18
		2018		
Last Dwelley Igwebuike Toran Wilson Jr.	First Ross Godwin Najee Jeff	Position TE DB OL RB	College San Diego Northwestern UCLA North Texas	Years 2018–Current 2018 2018 2018 2018–Current
Lact	Eirot	2019	Collogo	Vacra
Last Al-Shaair Givens Helm McLaughlin	First Azeez Kevin Daniel Chase	Position LB DL TE K	College Florida Atlantic Penn State Duke Illinois	Years 2019–Current 2019–Current 2019–20 2019
		2020	0.11	
Last Daniels Hasty	First Darrion JaMycal	Position DL RB	College Nebraska Baylor	Years 2020–Current 2020–Current

*Players acquired by the 49ers that were undrafted rookie free agents and appeared on the 53-man roster during their respective rookie season.



49ERS STARTERS

		1950	RT	42	Leo Nomellini	FB	34	Joe Perry			1955	RE	84	Billy Wilson
044				43	Ray Collins			•	066			QB	14	Y.A. Tittle
Offe			RE	54	Gail Bruce	Defe	nce		Offe			-,-	11	Earl Morrall
LE	51	Gordy Soltau				LE		Clay Matthews	LE	82	Gordy Soltau	LUD		
	52	Hal Shoener	LLB	72	Norm Standlee	LE	83	Clay Matthews		27	Carroll Hardy	LHB	39	Hugh McElhenny
	59	Alex Loyd		62	Jim Powers		87	Charlie Powell	LT	73	Leo Nomellini		47	Dicky Moegle
LT	41	Don Campora	MLB	73	Hardy Brown		89	Bob Van Doren	LG	64	Doug Hogland	RHB	22	Joe Arenas
	40	Harley Dow	RLB	22	Pete Wismann	LT	73	Leo Nomellini		65	Eldred Kraemer		35	John H. Johnson
LG	37	Homer Hobbs		81	Verl Lillywhite	MG	62	Art Michalik	С	53	Bill Johnson		85	Bill Jessup
Lu	42	Leo Nomellini		38	Don Burke	RT	75	Al Carapella	RG	68	Lou Palatella	FB	34	Joe Perry
0			LW	62	Jim Powers	RE	87	Charlie Powell	nu				35	John H. Johnson
C	23	Bill Johnson		83	Rex Berry		89	Bob Van Doren	БТ	63	Ed Sharkey	Defe	nse	
RG	33	Bruno Banducci	RW	92	Lowell Wagner	LLB	36	John Morton	RT	79	Bob St.Clair	LE	77	Bruce Bosley
	31	Charles Shaw	S	93	Jim Cason		66	Don Burke	RE	84	Billy Wilson	LT	73	Leo Nomellini
RT	46	Clay Matthews	J	33	Jiii Odsoii	MLB	33		QB	14	Y.A. Tittle	RT	72	Bill Herchman
	43	Ray Collins						Hardy Brown	LHB	22	Joe Arenas	nı		
RE	53	Alyn Beals			1952	RLB	54	Jack Manley		35	John H. Johnson	55	74	Bob Toneff
QB	63	Frank Albert	Offer	ıse		LH	23	Rex Berry		47	Dicky Moegle	RE	87	Charlie Powell
LHB	83	Sam Cathcart	LE	82	Gordy Soltau	RH	42	Lowell Wagner		39	Hugh McElhenny		75	Ed Henke
	93	Jim Cason		85	Bill Jessup		22	Joe Arenas	RHB	39	Hugh McElhenny	LLB	50	Stan Sheriff
	82	Emil Sitko		24	J.R. Boone	S	45	Fred Bruney	111111111111111111111111111111111111111	27	Carroll Hardy		64	Ed Sharkey
RHB	91		1.		Bob Toneff		15	Jim Powers		22	Joe Arenas		50	Leo Rucka
		John Strzykalski	LT	62					-D			MLB	54	Ed Beatty
FB	74	Joe Perry	LG	69	Jerry Smith			1954	FB	34	Joe Perry	5	76	John Gonzaga
	72	Norm Standlee		67	Nick Feher			1904		32	Lem Harkey		87	Charlie Powell
Defe	nse		С	53	Bill Johnson	Offer	ıse		Defe				65	Tony Sardisco
LE	52	Hal Shoener		52	Pete Wismann	LE	82	Gordy Soltau	LE	83	Clay Matthews	חוח		
LT	42	Leo Nomellini	RG	63	Bruno Banducci		85	Bill Jessup	LT	74	Bob Toneff	RLB	55	Matt Hazeltine
MG	34	Visco Grgich	RT	73	Leo Nomellini	LT	64	Doug Hogland		75	Al Carapella		52	George Morris
RT	43	Ray Collins	RE	84	Billy Wilson	LG	67	Nick Feher	MG	75	Al Carapella	LW	40	George Maderos
RE	54	Gail Bruce	QB	13	Frank Albert	C	53	Bill Johnson		69	Bob Hantla		57	Paul Carr
LLB	71	Verl Lillywhite	QD	14	Y.A. Tittle	١	56	Pete Brown		86	Tom Stolhandske		23	Rex Berry
MLB	22	Pete Wismann	LUD		Joe Arenas	DC.			RT	76	Marion Campbell	RW	57	Paul Carr
		Norm Standlee	LHB	22		RG	63	Bruno Banducci			•		42	Ernie Smith
RLB	72			24	J.R. Boone		65	Ted Connolly	RE	87	Charlie Powell	LS	23	Rex Berry
	73	Don Burke		82	Gordy Soltau	RT	79	Bob St.Clair		86	Tom Stolhandske		27	Bob Holladay
LW	83	Sam Cathcart	RHB	39	Hugh McElhenny	RE	84	Billy Wilson	LLB	55	Matt Hazeltine	RS	47	Dicky Moegle
RW	92	Lowell Wagner	FB	34	Joe Perry	QB	14	Y.A. Tittle		54	Ed Beatty	กง		
S	62	Jim Powers	Defe	nse			43	Jim Cason		33	Hardy Brown		45	Fred Bruney
			LE	89	Ed Henke	LHB	35	John H. Johnson	RLB	33	Hardy Brown			
		1951	LT	73	Leo Nomellini		22	Joe Arenas		69	Bob Hantla			1957
		1331	MG	68	Bob Momsen	RHB	39	Hugh McElhenny	LW	40	George Maderos	Offer	ISE	
Offe	ıse		IVIC	64	Visco Grgich	טוווו	85	Bill Jessup		57	Paul Carr	LE	88	Clyde Conner
LE	51	Gordy Soltau	пт		•	ГD	34	Joe Perry		35	John H. Johnson	LL		
	53	Alyn Beals	RT	75	Al Carapella	FB		Jue Perry	DW				82	Gordy Soltau
LT	43	Ray Collins	RE	83	Pat O'Donahue	Defe			RW	49	Bob Luna		39	Hugh McElhenny
	42	Leo Nomellini		87	Charlie Powell	LE	83	Clay Matthews		35	John H. Johnson	LT	78	Bob Cross
LG	37	Nick Feher	LLB	15	Jim Powers	LT	73	Leo Nomellini	LS	23	Rex Berry	LG	68	Lou Palatella
	38	Don Burke	MLB	33	Hardy Brown	MG	75	Al Carapella	RS	47	Dicky Moegle		77	Bruce Bosley
С	23	Bill Johnson	RLB	68	Don Burke		62	Art Michalik		49	Bob Luna	С	53	Frank Morze
RG	33	Bruno Banducci	LW	23	Rex Berry		69	Bob Hantla		42	Ernie Smith	RG	64	Ted Connolly
			RW	42	Lowell Wagner	RT	76	Marion Campbell					68	Lou Palatella
RT	42	Leo Nomellini	S	43	Jim Cason		75	Al Carapella			1956		77	Bruce Bosley
	43	Ray Collins	_	28	Sam Cathcart	RE	86	Jackson Brumfield			1500	RT	79	Bob St.Clair
RE	58	Billy Wilson		20	oum oumourt	LLB	33	Hardy Brown	Offe			""	70	Tom Dahms
	53	Alyn Beals			1050	LLD	48	,	LE	82	Gordy Soltau		76	
QB	63	Frank Albert			1953			Billy Mixon		86	Clyde Conner	DE		John Gonzaga
	64	Y.A. Tittle	Offer	ıse			56	Pete Brown	LT	78	Bob Cross	RE	84	Billy Wilson
LHB	81	Verl Lillywhite	LE	82	Gordy Soltau	RLB	74	Bob Toneff		75	Ed Henke		82	Gordy Soltau
RHB	91	John Strzykalski	LT	64	Doug Hogland		48	Billy Mixon	LG	74	Bob Toneff	QB	14	Y.A. Tittle
10	88	Pete Schabarum		77	Hal Miller		66	Don Burke		64	Ed Sharkey		12	John Brodie
FB	74	Joe Perry	10			LW	23	Rex Berry		64	Ted Connolly	LHB	39	Hugh McElhenny
טו		•	LG	69	Jerry Smith		44	Pete Schabarum			,		34	Joe Perry
P - 1	72	Norm Standlee	C	53	Bill Johnson		85	Bill Jessup		68	Lou Palatella	RHB	27	R.C. Owens
Defe			RG	63	Bruno Banducci	RW	22	Joe Arenas	С	53	Bill Johnson	FB	32	Gene Babb
LE	47	Ed Henke	RT	79	Bob St.Clair		44	Pete Schabarum		52	George Morris		34	Joe Perry
LT	43	Ray Collins	RE	84	Billy Wilson	16			RG	75	Ed Henke			•
	42	Leo Nomellini	QB	14	Y.A. Tittle	LS	25	John Williams		74	Bob Toneff	Dafe	35	Larry Barnes
MG	34	Visco Grgich		15	Jim Powers	RS	43	Jim Cason		64	Ted Connolly	Defe		Ed Hawler
	45	Al Carapella	LHB	22	Joe Arenas		22	Joe Arenas		68	Lou Palatella	LE	75	Ed Henke
	32	Bob Downs	RHB	39	Hugh McElhenny				RT	79	Bob St.Clair	LT	73	Leo Nomellini
	_			23	-5				L	-				

 $\times \times \times \times$



LH

RH

LS

RS

LE

LT

LG

С

RG

RT

RE

QB

LHB

FΒ

LE

LT

RT

RE

LLB

RLB

LH

FAITHFUL $\times \times \times \times$ RT 80 Jerry Mertens 70 Charlie Krueger (13) 42 Don Lisbon (2) 40 Abe Woodson RE 74 Clark Miller (11) FB 38 Mike Lind (10) 22 25 75 John Mellekus (1) Dave Baker Gary Lewis (3) Jim Ridlon LLB **Defense** 42 54 Ed Pine (12) Eddie Dove MLB Dan Colchico (11) 44 78 John Thomas (7) LE 86 Karl Rubke (3) 66 Carlton Kammerer (7) 52 RLB Matt Hazeltine (14) LT 70 Charlie Krueger (14) 55 1961 LH Jerry Mertens (10) RT 60 Roland Lakes (14) **Offense** RE 74 Elbert Kimbrough (3) Clark Miller (12) 89 Aaron Thomas (6) RH 64 Dave Wilcox (9) Abe Woodson (14) LLB 88 Clyde Conner (5) LS 45 Elbert Kimbrough (6) 54 Ed Pine (4) 78 John Thomas (14) 42 Jim Ridlon (6) MLB 53 Mike Dowdle (14) 77 Bruce Bosley (14) 80 Jerry Mertens (2) **RLB** 55 Matt Hazeltine (14) 53 Frank Morze (14) RS 44 Eddie Dove (10) LH 37 Jim Johnson (14) 64 Ted Connolly (14) 29 Dale Messer (4) RH 40 Abe Woodson (7) 79 Bob St.Clair (12) 48 Ben Scotti (7) 76 Len Rohde (2) LS 45 Elbert Kimbrough (13) 1963 Monty Stickles (14) 85 39 Kermit Alexander (1) 12 John Brodie (14) **Offense** RS 39 Kermit Alexander (12) 24 J.D. Smith (12) LE 88 Clyde Conner (9) 40 Abe Woodson (2) 37 Jimmy Johnson (2) 1965 RHB 27 R.C. Owens (13) 30 Bernie Casey (2) C.R. Roberts.(10) LT Offense 32 76 Len Rohde (14) **Defense** LG 78 John Thomas (12) LE 81 Dave Parks (14) 86 Dan Colchico (14) 77 Bruce Bosley (2) LT 76 Len Rohde (14) 73 Leo Nomellini (14) С 77 Bruce Bosley (7) LG 78 John Thomas (14) 63 Monte Clark (8) 52 Karl Rubke (7) C 77 Bruce Bosley (14) RG RG 70 Charlie Krueger (5) 72 Leon Donohue (14) 68 Howard Mudd (14) RT RT 70 Charlie Krueger (9) 79 Bob St.Clair (14) 67 Walter Rock (14) RE Monty Stickles (14) 60 Roland Lakes (5) RE 85 Monty Stickles (8) 85 John Brodie (13) 83 Gordon Kelley (14) 84 Gary Knafelc (6) QB 12 Clancy Osborne (5) QB Lamar McHan (9) George Mira (1) 33 17 10 MLB John Brodie (3) LHB Bob Harrison (10) John David Crow (13) 54 12 44 66 Carlton Kammerer (4) Bobby Waters (2) RHB 30 Bernie Casey (14) 11 55 Matt Hazeltine (14) LHB 42 Don Lisbon (8) FB 40 Ken Willard (14) 80 Jerry Mertens (10) Llovd Winston (3) **Defense** Abe Woodson (4) **4**0 (10)LE 52 Karl Rubke (11) 7) 3) LT 70 Charlie Krueger (14) ı (7) RT Roland Lakes (13) (14)RE 74 Clark Miller (14) l) LLB 64 Dave Wilcox (14) ger (7) MLB 53 Mike Dowdle (11) ni (6) s (13) 50 Ed Beard (3) RLB 14) 55 Matt Hazeltine (8) 58 Jack Chapple (6) 9) LH (13)37 Jim Johnson (14) (5)RH 80 Jerry Mertens (13) ne (13) 8) nder (11) 39 Kermit Alexander (1) 6) LS 45 n (13) Elbert Kimbrough (14) 4) RS 39 Kermit Alexander (9) ugh (11) 3) 20 George Donnelly (5) (11) nder (3) 1) 1966 (3)**Offense** LE 81 Dave Parks (14) (9)14) LT 76 Len Rohde (14) LG John Thomas (14) 4) 78 4) s (14) С 77 Bruce Bosley (14) RG 68 Howard Mudd (14) (14)RT ue (14) 67 Walter Rock (14) (14)RE (1) 85 Monty Stickles (14) r (1) es (14) QB 12 John Brodie (13) George Mira (1) 1) (12)10 ΗВ John David Crow (14) (2)า (7) 44 (7)FB 40 Ken Willard (14) 4) FL 30 Bernie Casey (13)

^ ^	` ^	~ ~
RT	72	Bill Herchman
RE	74	Bob Toneff
LLB	55	Matt Hazeltine
	54	Marv Matuszak
	50	Stan Sheriff
MLB	54	Marv Matuszak
	52	Karl Rubke
RLB	87	Charlie Powell
	55	Matt Hazeltine
LW	24	J.D. Smith
	57	Paul Carr
RW	20	Bill Stits
LS	40	Bob Holladay
	42	Jim Ridlon
	44	Val Joe Walker
RS	47	Dicky Moegle
	44	Val Joe Walker
		1958
Offen	se	

Clyde Conner

John Gonzaga

Bruce Bosley

Lou Palatella

Walt Yowarsky

Frank Morze

Karl Rubke

Lou Palatella

Ted Connolly

Bob St.Clair

Billy Wilson

Gordy Soltau

Fred Dugan

John Brodie

R.C. Owens

Joe Perry

Ed Henke

Karl Rubke

Bob Toneff

Jerry Tubbs

Leo Nomellini

Dennit Morris

Bill Herchman

Marv Matuszak

John Wittenborn

Matt Hazeltine

Jerry Mertens

Bill Stits

Jim Ridlon

Bill Atkins

Bill Atkins

Dicky Moegle

RE 70

LLB 83

MLB

RLB

33

54

75

55

75

Hugh McElhenny

Y.A. Tittle

John Wittenborn

Bob Cross

LE 88

LT

LG 77

C

RG 64

RT

RE 84

QB 12

LHB 39

RHB

Defense

FB 34

LE

LT

MG 52

RT 72

RE 74

LLB 54

RLB 55

LH 80

RH 20

LS 42

RS 29

78

76

68

58

53

52

68

66

79

82

87

14

27

75

73

57

50

66

29

47

42

	87	Fred Dugan
	24	J.D. Smith
FB	34	Joe Perry
	28	C.R. Roberts
Defe	ıse	
LE	75	Ed Henke
LT	73	Leo Nomellini
RT	63	Monte Clark
	74	Henry Schmidt
	72	Bill Herchman
RE	70	Charlie Kruege
LLB	33	Clancy Osborne
	52	Karl Rubke
MLB	50	Jerry Tubbs
RLB	55	Matt Hazeltine
LH	80	Jerry Mertens
RH	40	Abe Woodson
LS	25	Dave Baker
RS	44	Eddie Dove

John Wittenborn

Frank Morze

Karl Rubke

Ted Connolly

Bob St.Clair

Billy Wilson

John Brodie

J.D. Smith

R.C. Owens

Hugh McElhenny

Hugh McElhenny

Y.A. Tittle

66

53

52

64

14

12

24

39

27

C

RG

RT 79

RE 84

QB

LHB

RHB 39

		1960
Offer	ıse	
LE	88	Clyde Conner
LT	78	John Thomas
	63	Monte Clark
LG	77	Bruce Bosley
С	53	Frank Morze
	52	Karl Rubke
RG	62	Mike Magac
	64	Ted Connolly
RT	79	Bob St.Clair
	76	Len Rohde
RE	85	Monty Stickles
	87	Dee Mackey
QB	12	John Brodie
	14	Y.A. Tittle
LHB	39	Hugh McElhenny
	24	J.D. Smith
RHB	27	R.C. Owens
	39	Hugh McElhenny
FB	24	J.D. Smith
	28	C.R. Roberts
Defe		
LE	86	Dan Colchico
	63	Monte Clark
LT	73	Leo Nomellini
	74	Henry Schmidt
RT	63	Monte Clark
	53	Frank Morze

	40	Abe Woodson (4)
RH	40	Abe Woodson (7)
	37	Jimmy Johnson (7)
LS	25	Dave Baker (14)
RS	44	Eddie Dove (14)
		1962
Offer	ıse	
LE	88	Clyde Conner (9)
	85	Monty Stickles (5)
LT	60	Roland Lakes (8)
	78	John Thomas (6)
LG	62	Mike Magac (14)
С	77	Bruce Bosley (9)
	52	Karl Rubke (5)
RG	64	Ted Connolly (11)
	72	Leon Donohue (3)
RT	79	Bob St.Clair (7)
	76	Len Rohde (5)
RE	85	Monty Stickles (9)
	30	Bernie Casey (5)
QB	12	John Brodie (14)
LHB	17	Billy Kilmer (10)
	24	J.D. Smith (1)
	35	Bobby Gaiters (1)
	33	Jim Vollenweider (1)
	88	Clyde Conner (1)
RHB	37	Jimmy Johnson (7)
	30	Bernie Casey (6)
FB	24	J.D. Smith (13)
Defe		
LE	86	Dan Colchico (14)
LT	73	Leo Nomellini (14)

		32	Lioya Willston (
ı	RHB	30	Bernie Casey (1
ı	FB	24	J.D. Smith (13)
ı	Defe	ıse	
ı	LE	86	Dan Colchico (1
ı	LT	70	Charlie Krueger
ı		73	Leo Nomellini (6
ı	RT	60	Roland Lakes (1
ı	RE	74	Clark Miller (14)
ı	LLB	54	Ed Pine (14)
ı	MLB	53	Mike Dowdle (1
ı	RLB	55	Matt Hazeltine (
ı	LH	39	Kermit Alexande
ı	RH	40	Abe Woodson (1
ı	LS	45	Elbert Kimbrougl
ı	RS	37	Jim Johnson (1
ı		39	Kermit Alexande
ı			
l			1964
1	~~		
ı	Offen	ISE	
	LE	1 se 81	Dave Parks (14)
			Dave Parks (14) Len Rohde (14)
	LE	81	Dave Parks (14) Len Rohde (14) John Thomas (1
	LE LT	81 76	Len Rohde (14)
	LE LT LG	81 76 78	Len Rohde (14) John Thomas (1
	LE LT LG C	81 76 78 77	Len Rohde (14) John Thomas (1 Bruce Bosley (1
	LE LT LG C RG	81 76 78 77 72	Len Rohde (14) John Thomas (1 Bruce Bosley (1 Leon Donohue (
	LE LT LG C RG RT	81 76 78 77 72 67	Len Rohde (14) John Thomas (1 Bruce Bosley (1 Leon Donohue (Walter Rock (14
	LE LT LG C RG RT RE	81 76 78 77 72 67 85	Len Rohde (14) John Thomas (1 Bruce Bosley (1 Leon Donohue (Walter Rock (14 Monty Stickles John Brodie (12
	LE LT LG C RG RT RE	81 76 78 77 72 67 85 12	Len Rohde (14) John Thomas (1 Bruce Bosley (1 Leon Donohue (Walter Rock (14 Monty Stickles John Brodie (12 George Mira (2)
	LE LT LG C RG RT RE QB	81 76 78 77 72 67 85 12 10	Len Rohde (14) John Thomas (1 Bruce Bosley (1 Leon Donohue (Walter Rock (14 Monty Stickles John Brodie (12
	LE LT LG C RG RT RE QB	81 76 78 77 72 67 85 12 10 30	Len Rohde (14) John Thomas (1 Bruce Bosley (1 Leon Donohue (Walter Rock (14 Monty Stickles John Brodie (12 George Mira (2) Bernie Casey (7
	LE LT LG C RG RT RE QB	81 76 78 77 72 67 85 12 10 30 42	Len Rohde (14) John Thomas (1 Bruce Bosley (1 Leon Donohue (Walter Rock (14 Monty Stickles John Brodie (12 George Mira (2) Bernie Casey (7 Don Lisbon (4) Billy Kilmer (3)
	LE LT LG C RG RT RE QB	81 76 78 77 72 67 85 12 10 30 42 17	Len Rohde (14) John Thomas (1 Bruce Bosley (1 Leon Donohue (Walter Rock (14 Monty Stickles John Brodie (12 George Mira (2) Bernie Casey (7 Don Lisbon (4)

Jim	Ridlon
10	159

Offe	nse
I F	88

Clyde Conner 87 Fred Dugan 27 R.C. Owens 47 Dicky Moegle LT 78 John Thomas 76 John Gonzaga LG 77 **Bruce Bosley**



Defense

75

Jim Norton (11)

Stan Hindman (3)

LE

(6)

Charlie Krueger

Clancy Osborne

Gordon Kelley

Bob Harrison

Matt Hazeltine

Ed Henke

Fd Henke





××	× × × —					7/	× FALTE BAY						- x x x x x
I.T. 70		Loo	07	AL: D. L.L. (4.4)	ارم		_	Lon	4.0	1.1. B. II. (0)	Lee	0.4	T 1111 1 11 (10)
LT 70	0 ()	SS	27	Alvin Randolph (14)	LG	65	Randy Beisler (14)	QB	12	John Brodie (6)	TE	84	Tom Mitchell (12)
RT 60	()	FS	30	Johnny Fuller (10)	C	75 co	Forrest Blue (14)		11	Steve Spurier (5)	WR	88	Terry Beasley (6)
RE 74	` '		32	Mel Phillips (3)	RG	69	Woody Peoples (14)	DD	19	Joe Reed (3)		20	Mike Holmes (4)
LLB 64 MLB 50	(,			1000	RT TE	79 82	Cas Banaszek (14) Ted Kwalick (14)	RB RB	22 40	Vic Washington (13) Ken Willard (9)	QB	22 16	Bob Hayes (3) Norm Snead (7)
RLB 55	` '			1969	WR	18	Gene Washington (14)	ND	35	Larry Schreiber (4)	ЦD	11	Steve Spurrier (6)
LH 37	` '	Offer			QB	12	John Brodie (14)	Defe		Larry Schileber (4)		14	Tom Owen (1)
RH 39	` '	LE	18	Gene Washington (14)	RB	40	Ken Willard (14)	LE	53	Tommy Hart (14)	RB	24	Delvin Williams (12)
LS 45	` '	LT	76	Len Rohde (14)	RB	22	Vic Washington (13)	LT	70	Charlie Krueger (14)	RB	35	Larry Schreiber (14)
RS 20		LG	66	Elmer Collett (14)	Defe		vio viaomingion (10)	RT	56	Bob Hoskins (13)	Defe		Early Comoider (11)
27		C	75	Forrest Blue (14)	LE	53	Tommy Hart (14)	RE	86	Cedrick Hardman (11)	LE	53	Tommy Hart (14)
	1 ()	RG	69	Woody Peoples (14)	LT	70	Charlie Krueger (10)		72	Bill Belk (3)	LT	60	Bill Sandifer (12)
	1967	RT RE	79	Cas Banaszek (14)		80	Stan Hindman (4)	LLB	64	Dave Wilcox (14)	RT	56	Bob Hoskins (14)
Offense		QB	89 11	Bob Windsor (14) Steve Spurrier (8)	RT	74	Earl Edwards (14)	MLB	58	Jim Sniadecki (11)	RE	86	Cedrick Hardman (14)
LE 81	Dave Parks (9)	מט	12	John Brodie (6)	RE	86	Cedrick Hardman (13)		57	Frank Nunley (3)	LLB	52	Skip Vanderbundt (14)
83	• •	RB	40	Ken Willard (13)	LLB	64	Dave Wilcox (14)	RLB	59	Willie Harper (11)	MLB	57	Frank Nunley (14)
LT 76	, ,	RB	42	Doug Cunningham (13)	MLB	57	Frank Nunley (14)		52	Skip Vanderbundt (3)	RLB	50	Dave Washington (14)
LG 66		FL	88	Dick Witcher (7)	RLB	52	Skip Vanderbundt (14)	LCB	37	Jim Johnson (13)	LCB	37	Jim Johnson (14)
78	()	-	85	Clifton McNeil (7)	LCB	37	Jim Johnson (14)	RCB	44	Bruce Taylor (11)	RCB	44	Bruce Taylor (11)
C 77		Defe		(.)	RCB	44	Bruce Taylor (14)		49	Ralph McGill (3)	SS	32	Mel Phillips (8)
RG 68	, ,	LE	80	Stan Hindman (10)	SS	32	Mel Phillips (11)	SS	32	Mel Phillips (14)		43	Windlan Hall (3)
RT 67			74	Earl Edwards (4)	F0	23	Johnny Fuller (3)	FS	38	Mike Simpson (7)	FS	49	Ralph McGill (9)
RE 85	Monty Stickles (8)	LT	70	Charlie Krueger (14)	FS	25	Roosevelt Taylor (11)		43	Windlan Hall (5)		43	WindIn Hall (5)
89		RT	60	Roland Lakes (14)			4070			4074			1070
QB 12	\ /	RE	72	Bill Belk (12)			1972			1974			1976
11	,	LLB	64	Dave Wilcox (14)	Offer	ıse		Offer	ıse		Offer	ıse	
10	0 ()	MLB		Frank Nunley (10)	WR	18	Gene Washington (14)	WR	18	Gene Washington (14)	WR	18	Gene Washington (14)
HB 44	' '		50	Ed Beard (4)	LT	76	Len Rohde (14)	LT	76	Len Rohde (14)	LT	77	Jean Barrett (14)
FB 40	()	RLB	52	Skip Vanderbundt (12)	LG	65	Randy Beisler (14)	LG	67	John Watson (12)	LG	65	Steve Lawson (13)
FL 88		LH	37	Jim Johnson (14)	C	75	Forrest Blue (14)	C	75	Forrest Blue (12)	С	62	Randy Cross (12)
83 Def erres	, ,	RH	39	Kermit Alexander (12)	RG RT	69	Woody Peoples (14)	RG	69	Woody Peoples (9)	DC.	67	John Watson (4)
Defense		SS	27	Alvin Randolph (11)	IKI	79	Cas Banaszek (13)	l	65	Randy Beisler (2)	RG	61	Andy Maurer (8)
		ГC				00	` '	l	77	Ioon Parrett (2)		67	
LE 80	Stan Hindman (13)	FS	32	Mel Phillips (9)	TE	82 85	Ted Kwalick (14)	DT	77 70	Jean Barrett (2)	DT	67 70	John Watson (6)
LE 80 LT 70	Stan Hindman (13) Charlie Krueger (14)	FS				85	Ted Kwalick (14) Preston Riley (9)	RT TE	79	Cas Banaszek (14)	RT	79	John Watson (6) Cas Banaszek (8)
LE 80 LT 70 RT 60	Stan Hindman (13) Charlie Krueger (14) Roland Lakes (13)	FS	32	Mel Phillips (9) Roosevelt Taylor (5)	TE WR	85 88	Ted Kwalick (14) Preston Riley (9) Dick Witcher (5)	TE	79 84	Cas Banaszek (14) Tom Mitchell (13)		79 71	John Watson (6) Cas Banaszek (8) Keith Fahnhorst (6)
LE 80 LT 70 RT 60 RE 74	Stan Hindman (13) Charlie Krueger (14) Roland Lakes (13) Clark Miller (13)		32 25	Mel Phillips (9)	TE	85 88 11	Ted Kwalick (14) Preston Riley (9) Dick Witcher (5) Steve Spurrier (11)	TE WR	79 84 46	Cas Banaszek (14) Tom Mitchell (13) Dan Abramowicz (14)	TE	79 71 84	John Watson (6) Cas Banaszek (8) Keith Fahnhorst (6) Tom Mitchell (14)
LE 80 LT 70 RT 60	O Stan Hindman (13) Charlie Krueger (14) Roland Lakes (13) Clark Miller (13) Dave Wilcox (14)	Offer	32 25 nse	Mel Phillips (9) Roosevelt Taylor (5)	TE WR QB	85 88 11 12	Ted Kwalick (14) Preston Riley (9) Dick Witcher (5) Steve Spurrier (11) John Brodie (3)	TE	79 84	Cas Banaszek (14) Tom Mitchell (13) Dan Abramowicz (14) Tom Owen (7)		79 71	John Watson (6) Cas Banaszek (8) Keith Fahnhorst (6) Tom Mitchell (14) Jim Lash (7)
LE 80 LT 70 RT 60 RE 74 LLB 64	O Stan Hindman (13) O Charlie Krueger (14) O Roland Lakes (13) Clark Miller (13) Dave Wilcox (14) O Ed Beard (14)		32 25 nse 88	Mel Phillips (9) Roosevelt Taylor (5) 1970 Dick Witcher (10)	TE WR	85 88 11	Ted Kwalick (14) Preston Riley (9) Dick Witcher (5) Steve Spurrier (11)	TE WR	79 84 46 14	Cas Banaszek (14) Tom Mitchell (13) Dan Abramowicz (14)	TE	79 71 84 87	John Watson (6) Cas Banaszek (8) Keith Fahnhorst (6) Tom Mitchell (14)
LE 80 LT 70 RT 60 RE 74 LLB 64 MLB 50	O Stan Hindman (13) O Charlie Krueger (14) O Roland Lakes (13) Clark Miller (13) Dave Wilcox (14) O Ed Beard (14) Matt Hazeltine (12)	Offe WR	32 25 nse 88 85	Mel Phillips (9) Roosevelt Taylor (5) 1970 Dick Witcher (10) Preston Riley (4)	TE WR QB RB RB	85 88 11 12 22 40 35	Ted Kwalick (14) Preston Riley (9) Dick Witcher (5) Steve Spurrier (11) John Brodie (3) Vic Washington (13)	TE WR QB	79 84 46 14 19 10 16	Cas Banaszek (14) Tom Mitchell (13) Dan Abramowicz (14) Tom Owen (7) Joe Reed (4) Dennis Morrison (2) Norm Snead (1)	TE WR QB	79 71 84 87 81	John Watson (6) Cas Banaszek (8) Keith Fahnhorst (6) Tom Mitchell (14) Jim Lash (7) Willie McGee (6)
LE 80 LT 70 RT 60 RE 74 LLB 64 MLB 50 RLB 55	O Stan Hindman (13) O Charlie Krueger (14) O Roland Lakes (13) Clark Miller (13) Dave Wilcox (14) O Ed Beard (14) Matt Hazeltine (12) Jim Johnson (11) Kermit Alexander (13)	Offer WR LT	32 25 nse 88 85 76	Mel Phillips (9) Roosevelt Taylor (5) 1970 Dick Witcher (10) Preston Riley (4) Len Rohde (14)	TE WR QB RB	85 88 11 12 22 40 35	Ted Kwalick (14) Preston Riley (9) Dick Witcher (5) Steve Spurrier (11) John Brodie (3) Vic Washington (13) Ken Willard (11)	TE WR	79 84 46 14 19	Cas Banaszek (14) Tom Mitchell (13) Dan Abramowicz (14) Tom Owen (7) Joe Reed (4) Dennis Morrison (2)	TE WR	79 71 84 87 81 16	John Watson (6) Cas Banaszek (8) Keith Fahnhorst (6) Tom Mitchell (14) Jim Lash (7) Willie McGee (6) Jim Plunkett (12)
LE 80 LT 70 RT 60 RE 74 LLB 64 MLB 50 RLB 55 LH 37	Stan Hindman (13) Charlie Krueger (14) Roland Lakes (13) Clark Miller (13) Dave Wilcox (14) Ed Beard (14) Matt Hazeltine (12) Jim Johnson (11) Kermit Alexander (13)	Offer WR LT LG	32 25 nse 88 85 76 65	Mel Phillips (9) Roosevelt Taylor (5) 1970 Dick Witcher (10) Preston Riley (4) Len Rohde (14) Randy Beisler (12)	TE WR QB RB RB Defe l LE	85 88 11 12 22 40 35	Ted Kwalick (14) Preston Riley (9) Dick Witcher (5) Steve Spurrier (11) John Brodie (3) Vic Washington (13) Ken Willard (11)	TE WR QB	79 84 46 14 19 10 16	Cas Banaszek (14) Tom Mitchell (13) Dan Abramowicz (14) Tom Owen (7) Joe Reed (4) Dennis Morrison (2) Norm Snead (1)	TE WR QB	79 71 84 87 81 16 19	John Watson (6) Cas Banaszek (8) Keith Fahnhorst (6) Tom Mitchell (14) Jim Lash (7) Willie McGee (6) Jim Plunkett (12) Scott Bull (2)
LE 80 LT 70 RT 60 RE 74 LLB 64 MLB 50 RLB 55 LH 37 RH 39 SS 45 FS 35	Stan Hindman (13) Charlie Krueger (14) Roland Lakes (13) Clark Miller (13) Dave Wilcox (14) Ed Beard (14) Matt Hazeltine (12) Jim Johnson (11) Kermit Alexander (13) Goose Gonsoulin (7)	Offei WR LT LG C	32 25 nse 88 85 76 65 75	Mel Phillips (9) Roosevelt Taylor (5) 1970 Dick Witcher (10) Preston Riley (4) Len Rohde (14) Randy Beisler (12) Forrest Blue (14)	TE WR QB RB RB Defe	85 88 11 12 22 40 35 nse 53 70	Ted Kwalick (14) Preston Riley (9) Dick Witcher (5) Steve Spurrier (11) John Brodie (3) Vic Washington (13) Ken Willard (11) Larry Schreiber (3) Tommy Hart (14) Charlie Krueger (14)	TE WR QB RB RB Defe	79 84 46 14 19 10 16 40 35	Cas Banaszek (14) Tom Mitchell (13) Dan Abramowicz (14) Tom Owen (7) Joe Reed (4) Dennis Morrison (2) Norm Snead (1) Wilbur Jackson (12) Larry Schreiber (13)	TE WR QB RB	79 71 84 87 81 16 19 24 40 nse	John Watson (6) Cas Banaszek (8) Keith Fahnhorst (6) Tom Mitchell (14) Jim Lash (7) Willie McGee (6) Jim Plunkett (12) Scott Bull (2) Delvin Williams (14) Wilbur Jackson (14)
LE 80 LT 70 RT 60 RE 74 LLB 64 MLB 50 RLB 55 LH 37 RH 39 SS 45	Stan Hindman (13) Charlie Krueger (14) Roland Lakes (13) Clark Miller (13) Dave Wilcox (14) Ed Beard (14) Matt Hazeltine (12) Jim Johnson (11) Kermit Alexander (13) Goose Gonsoulin (7)	Offer WR LT LG C	32 25 nse 88 85 76 65	Mel Phillips (9) Roosevelt Taylor (5) 1970 Dick Witcher (10) Preston Riley (4) Len Rohde (14) Randy Beisler (12) Forrest Blue (14) Woody Peoples (14)	TE WR QB RB RB Defe	85 88 11 12 22 40 35 nse 53 70 74	Ted Kwalick (14) Preston Riley (9) Dick Witcher (5) Steve Spurrier (11) John Brodie (3) Vic Washington (13) Ken Willard (11) Larry Schreiber (3) Tommy Hart (14) Charlie Krueger (14) Earl Edwards (12)	TE WR QB RB RB Defe l LE	79 84 46 14 19 10 16 40 35 nse 53	Cas Banaszek (14) Tom Mitchell (13) Dan Abramowicz (14) Tom Owen (7) Joe Reed (4) Dennis Morrison (2) Norm Snead (1) Wilbur Jackson (12) Larry Schreiber (13) Tommy Hart (14)	TE WR QB RB RB Defe LE	79 71 84 87 81 16 19 24 40 nse 53	John Watson (6) Cas Banaszek (8) Keith Fahnhorst (6) Tom Mitchell (14) Jim Lash (7) Willie McGee (6) Jim Plunkett (12) Scott Bull (2) Delvin Williams (14) Wilbur Jackson (14)
LE 80 LT 70 RT 60 RE 74 LLB 64 MLB 50 RLB 55 LH 37 RH 39 SS 45 FS 35	Stan Hindman (13) Charlie Krueger (14) Roland Lakes (13) Clark Miller (13) Dave Wilcox (14) Ed Beard (14) Matt Hazeltine (12) Jim Johnson (11) Kermit Alexander (13) Goose Gonsoulin (7) George Donnelly (6)	Offei WR LT LG C RG RT	32 25 nse 88 85 76 65 75 69	Mel Phillips (9) Roosevelt Taylor (5) 1970 Dick Witcher (10) Preston Riley (4) Len Rohde (14) Randy Beisler (12) Forrest Blue (14)	TE WR QB RB RB Defe LE LT RT RE	85 88 11 12 22 40 35 nse 53 70 74 86	Ted Kwalick (14) Preston Riley (9) Dick Witcher (5) Steve Spurrier (11) John Brodie (3) Vic Washington (13) Ken Willard (11) Larry Schreiber (3) Tommy Hart (14) Charlie Krueger (14) Earl Edwards (12) Cedrick Hardman (12)	TE WR QB RB RB Defer LE LT	79 84 46 14 19 10 16 40 35 nse 53 72	Cas Banaszek (14) Tom Mitchell (13) Dan Abramowicz (14) Tom Owen (7) Joe Reed (4) Dennis Morrison (2) Norm Snead (1) Wilbur Jackson (12) Larry Schreiber (13) Tommy Hart (14) Bill Belk (13)	TE WR QB RB RB Defe LE LT	79 71 84 87 81 16 19 24 40 nse 53 74	John Watson (6) Cas Banaszek (8) Keith Fahnhorst (6) Tom Mitchell (14) Jim Lash (7) Willie McGee (6) Jim Plunkett (12) Scott Bull (2) Delvin Williams (14) Wilbur Jackson (14) Tommy Hart (14) Jimmy Webb (14)
LE 80 LT 70 RT 60 RE 74 LLB 64 MLB 50 RLB 55 LH 37 RH 39 SS 45 FS 35	Stan Hindman (13) Charlie Krueger (14) Roland Lakes (13) Clark Miller (13) Dave Wilcox (14) Ed Beard (14) Matt Hazeltine (12) Jim Johnson (11) Kermit Alexander (13) Goose Gonsoulin (7)	Offer WR LT LG C	32 25 nse 88 85 76 65 75 69 79	Mel Phillips (9) Roosevelt Taylor (5) 1970 Dick Witcher (10) Preston Riley (4) Len Rohde (14) Randy Beisler (12) Forrest Blue (14) Woody Peoples (14) Cas Banaszek (12)	TE WR QB RB RB Defe LE LT RT RE LLB	85 88 11 12 22 40 35 nse 53 70 74 86 64	Ted Kwalick (14) Preston Riley (9) Dick Witcher (5) Steve Spurrier (11) John Brodie (3) Vic Washington (13) Ken Willard (11) Larry Schreiber (3) Tommy Hart (14) Charlie Krueger (14) Earl Edwards (12) Cedrick Hardman (12) Dave Wilcox (14)	TE WR QB RB RB Defer LE LT RT	79 84 46 14 19 10 16 40 35 nse 53 72 56	Cas Banaszek (14) Tom Mitchell (13) Dan Abramowicz (14) Tom Owen (7) Joe Reed (4) Dennis Morrison (2) Norm Snead (1) Wilbur Jackson (12) Larry Schreiber (13) Tommy Hart (14) Bill Belk (13) Bob Hoskins (14)	TE WR QB RB RB Defe LE LT RT	79 71 84 87 81 16 19 24 40 nse 53 74 72	John Watson (6) Cas Banaszek (8) Keith Fahnhorst (6) Tom Mitchell (14) Jim Lash (7) Willie McGee (6) Jim Plunkett (12) Scott Bull (2) Delvin Williams (14) Wilbur Jackson (14) Tommy Hart (14) Jimmy Webb (14) Cleveland Elam (14)
LE 80 LT 70 RT 60 RE 74 LLB 64 MLB 50 RLB 55 LH 37 RH 39 SS 45 FS 35	Stan Hindman (13) Charlie Krueger (14) Roland Lakes (13) Clark Miller (13) Dave Wilcox (14) Ed Beard (14) Matt Hazeltine (12) Jim Johnson (11) Kermit Alexander (13) Goose Gonsoulin (7) George Donnelly (6)	Offer WR LT LG C RG RT TE	32 25 18e 88 85 76 65 75 69 79 89	Mel Phillips (9) Roosevelt Taylor (5) 1970 Dick Witcher (10) Preston Riley (4) Len Rohde (14) Randy Beisler (12) Forrest Blue (14) Woody Peoples (14) Cas Banaszek (12) Bob Windsor (14)	TE WR QB RB RB Defe LE LT RT RE	85 88 11 12 22 40 35 nse 53 70 74 86 64 57	Ted Kwalick (14) Preston Riley (9) Dick Witcher (5) Steve Spurrier (11) John Brodie (3) Vic Washington (13) Ken Willard (11) Larry Schreiber (3) Tommy Hart (14) Charlie Krueger (14) Earl Edwards (12) Cedrick Hardman (12) Dave Wilcox (14) Frank Nunley (9)	TE WR QB RB RB Defe I LE LT RT RE	79 84 46 14 19 10 16 40 35 nse 53 72 56 86	Cas Banaszek (14) Tom Mitchell (13) Dan Abramowicz (14) Tom Owen (7) Joe Reed (4) Dennis Morrison (2) Norm Snead (1) Wilbur Jackson (12) Larry Schreiber (13) Tommy Hart (14) Bill Belk (13) Bob Hoskins (14) Cedrick Hardman (14)	TE WR QB RB RB Defe LE LT RT RE	79 71 84 87 81 16 19 24 40 nse 53 74 72 86	John Watson (6) Cas Banaszek (8) Keith Fahnhorst (6) Tom Mitchell (14) Jim Lash (7) Willie McGee (6) Jim Plunkett (12) Scott Bull (2) Delvin Williams (14) Wilbur Jackson (14) Tommy Hart (14) Jimmy Webb (14) Cleveland Elam (14) Cedrick Hardman (11)
LE 80 LT 70 RT 60 RE 74 LLB 64 MLB 50 RLB 55 LH 37 RH 39 SS 45 FS 35 20 Offense LE 88	Stan Hindman (13) Charlie Krueger (14) Roland Lakes (13) Clark Miller (13) Dave Wilcox (14) Matt Hazeltine (12) Jim Johnson (11) Kermit Alexander (13) Goose Gonsoulin (7) George Donnelly (6) 1968 Dick Witcher (14)	Offer WR LT LG C RG RT TE WR QB RB	32 25 nse 88 85 76 65 75 69 79 89 18 12 40	Mel Phillips (9) Roosevelt Taylor (5) 1970 Dick Witcher (10) Preston Riley (4) Len Rohde (14) Randy Beisler (12) Forrest Blue (14) Woody Peoples (14) Cas Banaszek (12) Bob Windsor (14) Gene Washington (13) John Brodie (14) Ken Willard (14)	TE WR QB RB RB Defe LE LT RT RE LLB MLB	85 88 11 12 22 40 35 nse 53 70 74 86 64 57 50	Ted Kwalick (14) Preston Riley (9) Dick Witcher (5) Steve Spurrier (11) John Brodie (3) Vic Washington (13) Ken Willard (11) Larry Schreiber (3) Tommy Hart (14) Charlie Krueger (14) Earl Edwards (12) Cedrick Hardman (12) Dave Wilcox (14) Frank Nunley (9) Ed Beard (5)	TE WR QB RB RB Defer LE LT RT	79 84 46 14 19 10 16 40 35 mse 53 72 56 86 64	Cas Banaszek (14) Tom Mitchell (13) Dan Abramowicz (14) Tom Owen (7) Joe Reed (4) Dennis Morrison (2) Norm Snead (1) Wilbur Jackson (12) Larry Schreiber (13) Tommy Hart (14) Bill Belk (13) Bob Hoskins (14) Cedrick Hardman (14) Dave Wilcox (11)	TE WR QB RB Defe LE LT RT RE LLB	79 71 84 87 81 16 19 24 40 nse 53 74 72 86 52	John Watson (6) Cas Banaszek (8) Keith Fahnhorst (6) Tom Mitchell (14) Jim Lash (7) Willie McGee (6) Jim Plunkett (12) Scott Bull (2) Delvin Williams (14) Wilbur Jackson (14) Tommy Hart (14) Jimmy Webb (14) Cleveland Elam (14) Cedrick Hardman (11) Skip Vanderbundt (14)
LE 80 LT 70 RT 60 RE 74 LLB 64 MLB 50 RLB 55 LH 37 RH 39 SS 45 FS 35 20 Offense LE 88 LT 76	Stan Hindman (13) Charlie Krueger (14) Roland Lakes (13) Clark Miller (13) Dave Wilcox (14) Ed Beard (14) Matt Hazeltine (12) Jim Johnson (11) Kermit Alexander (13) Goose Gonsoulin (7) George Donnelly (6) 1968 Dick Witcher (14) Len Rohde (14)	Offee WR LT LG C RG RT TE WR QB RB RB	32 25 nse 88 85 76 65 75 69 79 89 18 12 40 42	Mel Phillips (9) Roosevelt Taylor (5) 1970 Dick Witcher (10) Preston Riley (4) Len Rohde (14) Randy Beisler (12) Forrest Blue (14) Woody Peoples (14) Cas Banaszek (12) Bob Windsor (14) Gene Washington (13) John Brodie (14)	TE WR QB RB RB Defe	85 88 11 12 22 40 35 nse 53 70 74 86 64 57 50 52	Ted Kwalick (14) Preston Riley (9) Dick Witcher (5) Steve Spurrier (11) John Brodie (3) Vic Washington (13) Ken Willard (11) Larry Schreiber (3) Tommy Hart (14) Charlie Krueger (14) Earl Edwards (12) Cedrick Hardman (12) Dave Wilcox (14) Frank Nunley (9) Ed Beard (5) Skip Vanderbundt (14)	RB RB Defer LE LT RT RE LLB	79 84 46 14 19 10 16 40 35 nse 53 72 56 86 64 52	Cas Banaszek (14) Tom Mitchell (13) Dan Abramowicz (14) Tom Owen (7) Joe Reed (4) Dennis Morrison (2) Norm Snead (1) Wilbur Jackson (12) Larry Schreiber (13) Tommy Hart (14) Bill Belk (13) Bob Hoskins (14) Cedrick Hardman (14) Dave Wilcox (11) Skip Vanderbundt (3)	TE WR QB RB RB Defe LE LT RT RE LLB MLB	79 71 84 87 81 16 19 24 40 nse 53 74 72 86 52 57	John Watson (6) Cas Banaszek (8) Keith Fahnhorst (6) Tom Mitchell (14) Jim Lash (7) Willie McGee (6) Jim Plunkett (12) Scott Bull (2) Delvin Williams (14) Wilbur Jackson (14) Tommy Hart (14) Jimmy Webb (14) Cleveland Elam (14) Cedrick Hardman (11) Skip Vanderbundt (14) Frank Nunley (12)
LE 80 LT 70 RT 60 RE 74 LLB 64 MLB 55 LH 37 RH 39 SS 45 FS 35 20 Offense LE 88 LT 76 LG 66	Stan Hindman (13) Charlie Krueger (14) Roland Lakes (13) Clark Miller (13) Clark Miller (13) Clark Miller (14) Matt Hazeltine (12) Jim Johnson (11) Clark Kimbrough (13) Clark Miller (16) Matt Hazeltine (12) Matt Hazeltine (12) Matt Hazeltine (12) Matt Hazeltine (13) Clark Miller (13) Clark Miller (14) Clark Miller (13) Clark Miller (14) Clark Miller (14) Clark Miller (14) Clark Miller (14) Clark Miller (13) Clark Miller (14) Clark Miller (13) Clark Miller (13) Clark Miller (14) Clark Miller (14) Clark Miller (13) Clark Miller (14) Clark Miller (14) Clark Miller (13) Clark Miller (14) Clark Miller (14) Clark Miller (14) Clark Miller (13) Clark Miller (14) Clark Miller (15) Clark Miller (15) Clark Miller (16) Clark Miller (1	Offee WR LT LG C RG RT TE WR QB RB RB	32 25 88 85 76 65 75 69 79 89 18 12 40 42 nse	Mel Phillips (9) Roosevelt Taylor (5) 1970 Dick Witcher (10) Preston Riley (4) Len Rohde (14) Randy Beisler (12) Forrest Blue (14) Woody Peoples (14) Cas Banaszek (12) Bob Windsor (14) Gene Washington (13) John Brodie (14) Ken Willard (14) Doug Cunningham (12)	TE WR QB RB RB Defector RT RE LLB MLB LCB	85 88 11 12 22 40 35 nse 53 70 74 86 64 57 50 52 37	Ted Kwalick (14) Preston Riley (9) Dick Witcher (5) Steve Spurrier (11) John Brodie (3) Vic Washington (13) Ken Willard (11) Larry Schreiber (3) Tommy Hart (14) Charlie Krueger (14) Earl Edwards (12) Cedrick Hardman (12) Dave Wilcox (14) Frank Nunley (9) Ed Beard (5) Skip Vanderbundt (14) Jim Johnson (14)	RB RB Defer LE LT RT RE LLB	79 84 46 14 19 10 16 40 35 nse 53 72 56 86 64 52 57	Cas Banaszek (14) Tom Mitchell (13) Dan Abramowicz (14) Tom Owen (7) Joe Reed (4) Dennis Morrison (2) Norm Snead (1) Wilbur Jackson (12) Larry Schreiber (13) Tommy Hart (14) Bill Belk (13) Bob Hoskins (14) Cedrick Hardman (14) Dave Wilcox (11) Skip Vanderbundt (3) Frank Nunley (13)	TE WR QB RB RB Defe LE LT RT RE LLB MLB RLB	79 71 84 87 81 16 19 24 40 nse 53 74 72 86 52 57 50	John Watson (6) Cas Banaszek (8) Keith Fahnhorst (6) Tom Mitchell (14) Jim Lash (7) Willie McGee (6) Jim Plunkett (12) Scott Bull (2) Delvin Williams (14) Wilbur Jackson (14) Tommy Hart (14) Jimmy Webb (14) Cleveland Elam (14) Cedrick Hardman (11) Skip Vanderbundt (14) Frank Nunley (12) Dave Washington (14)
LE 80 LT 70 RT 60 RE 74 LLB 64 MLB 50 RLB 55 LH 37 RH 39 SS 45 FS 35 20 Offense LE 88 LT 76 LG 66 C 77	Stan Hindman (13) Charlie Krueger (14) Roland Lakes (13) Clark Miller (13) Clark Miller (13) Clark Miller (14) Matt Hazeltine (12) Jim Johnson (11) Clark Kimbrough (13) Clark Miller (14) Clark Miller (13) Clark Miller (13) Clark Miller (14) Clark Miller (14) Clark Miller (13) Clark Miller (14) Clark Miller (14) Clark Miller (14) Clark Miller (13) Clark Miller (14) Clark Miller (14) Clark Miller (13) Clark Miller (14) Clark Miller (15) Clark Miller (15) Clark Miller (16) Clark	Offee WR LT LG C RG RT TE WR QB RB RB RB	32 25 88 88 85 76 65 75 69 79 89 18 12 40 42 nse 53	Mel Phillips (9) Roosevelt Taylor (5) 1970 Dick Witcher (10) Preston Riley (4) Len Rohde (14) Randy Beisler (12) Forrest Blue (14) Woody Peoples (14) Cas Banaszek (12) Bob Windsor (14) Gene Washington (13) John Brodie (14) Ken Willard (14) Doug Cunningham (12)	TE WR QB RB RB PE LE LT RT RE LLB MLB RCB RCB	85 88 11 12 22 40 35 nse 53 70 74 86 64 57 50 52 37 44	Ted Kwalick (14) Preston Riley (9) Dick Witcher (5) Steve Spurrier (11) John Brodie (3) Vic Washington (13) Ken Willard (11) Larry Schreiber (3) Tommy Hart (14) Charlie Krueger (14) Earl Edwards (12) Cedrick Hardman (12) Dave Wilcox (14) Frank Nunley (9) Ed Beard (5) Skip Vanderbundt (14) Jim Johnson (14) Bruce Taylor (14)	RB RB Defei LE LT RT RE LLB	79 84 46 14 19 10 16 40 35 nse 53 72 56 64 52 57 59	Cas Banaszek (14) Tom Mitchell (13) Dan Abramowicz (14) Tom Owen (7) Joe Reed (4) Dennis Morrison (2) Norm Snead (1) Wilbur Jackson (12) Larry Schreiber (13) Tommy Hart (14) Bill Belk (13) Bob Hoskins (14) Cedrick Hardman (14) Dave Wilcox (11) Skip Vanderbundt (3) Frank Nunley (13) Willie Harper (14)	TE WR QB RB RB Defe LE LT RT RE LLB MLB RLB LCB	79 71 84 87 81 16 19 24 40 nse 53 74 72 86 52 57 50 37	John Watson (6) Cas Banaszek (8) Keith Fahnhorst (6) Tom Mitchell (14) Jim Lash (7) Willie McGee (6) Jim Plunkett (12) Scott Bull (2) Delvin Williams (14) Wilbur Jackson (14) Tommy Hart (14) Jimmy Webb (14) Cleveland Elam (14) Cedrick Hardman (11) Skip Vanderbundt (14) Frank Nunley (12) Dave Washington (14) Jim Johnson (13)
LE 80 LT 70 RT 60 RE 74 LLB 64 MLB 55 LH 37 RH 39 SS 45 FS 35 20 Offense LE 88 LT 76 LG 66 C 77 RG 68	Stan Hindman (13) Charlie Krueger (14) Roland Lakes (13) Clark Miller (13) Clark Miller (13) Clark Miller (14) Matt Hazeltine (12) Jim Johnson (11) Clark Kimbrough (13) Clark Miller (14) Clark Miller (13) Clark Miller (14) Clark Miller (13) Clark Miller (14) Clark Miller (14) Clark Miller (13) Clark Miller (13) Clark Miller (14) Clark Miller (14) Clark Miller (13) Clark Miller (14) Clark Miller (15) Clark Miller (14) Clark Miller (15) Clark	Offee WR LT LG C RG RT TE WR QB RB RB RB Defe	32 25 1se 88 85 76 65 75 69 79 18 12 40 42 153 70	Mel Phillips (9) Roosevelt Taylor (5) 1970 Dick Witcher (10) Preston Riley (4) Len Rohde (14) Randy Beisler (12) Forrest Blue (14) Woody Peoples (14) Cas Banaszek (12) Bob Windsor (14) Gene Washington (13) John Brodie (14) Ken Willard (14) Doug Cunningham (12) Tommy Hart (14) Charlie Krueger (14)	TE WR QB RB RB Defel LE LT RT RE LLB MLB RLB LCB RCB SS	85 88 11 12 22 40 35 nse 53 70 74 86 64 57 50 52 37 44 32	Ted Kwalick (14) Preston Riley (9) Dick Witcher (5) Steve Spurrier (11) John Brodie (3) Vic Washington (13) Ken Willard (11) Larry Schreiber (3) Tommy Hart (14) Charlie Krueger (14) Earl Edwards (12) Cedrick Hardman (12) Dave Wilcox (14) Frank Nunley (9) Ed Beard (5) Skip Vanderbundt (14) Jim Johnson (14) Bruce Taylor (14) Mel Phillips (14)	RB RB Defel LE LT RT RE LLB	79 84 46 14 19 10 16 40 35 72 56 86 64 52 57 59 37	Cas Banaszek (14) Tom Mitchell (13) Dan Abramowicz (14) Tom Owen (7) Joe Reed (4) Dennis Morrison (2) Norm Snead (1) Wilbur Jackson (12) Larry Schreiber (13) Tommy Hart (14) Bill Belk (13) Bob Hoskins (14) Cedrick Hardman (14) Dave Wilcox (11) Skip Vanderbundt (3) Frank Nunley (13) Willie Harper (14) Jim Johnson (13)	TE WR QB RB RB Defe LE LT RT RE LLB MLB RLB LCB RCB	79 71 84 87 81 16 19 24 40 nse 53 74 72 86 52 57 50 37	John Watson (6) Cas Banaszek (8) Keith Fahnhorst (6) Tom Mitchell (14) Jim Lash (7) Willie McGee (6) Jim Plunkett (12) Scott Bull (2) Delvin Williams (14) Wilbur Jackson (14) Tommy Hart (14) Jimmy Webb (14) Cleveland Elam (14) Cedrick Hardman (11) Skip Vanderbundt (14) Frank Nunley (12) Dave Washington (14) Jim Johnson (13) Bruce Taylor (13)
LE 80 LT 70 RT 60 RE 74 LLB 64 MLB 55 LH 37 RH 39 SS 45 FS 35 20 Offense LE 88 LT 76 LG 66 C 77 RG 68 RT 79	Stan Hindman (13) Charlie Krueger (14) Roland Lakes (13) Clark Miller (13) Clark Miller (13) Clark Miller (14) Matt Hazeltine (12) Jim Johnson (11) Clark Kimbrough (13) Goose Gonsoulin (7) George Donnelly (6) 1968 Dick Witcher (14) Cen Rohde (14) Cas Banaszek (14)	Offee WR LT LG C RG RT TE WR QB RB RB RB Defe LE LT RT	32 25 1se 88 85 76 65 75 69 79 18 12 40 42 nse 53 70 60	Mel Phillips (9) Roosevelt Taylor (5) 1970 Dick Witcher (10) Preston Riley (4) Len Rohde (14) Randy Beisler (12) Forrest Blue (14) Woody Peoples (14) Cas Banaszek (12) Bob Windsor (14) Gene Washington (13) John Brodie (14) Ken Willard (14) Doug Cunningham (12) Tommy Hart (14) Charlie Krueger (14) Roland Lakes (14)	TE WR QB RB RB PE LE LT RT RE LLB MLB RCB RCB	85 88 11 12 22 40 35 nse 53 70 74 86 64 57 50 52 37 44	Ted Kwalick (14) Preston Riley (9) Dick Witcher (5) Steve Spurrier (11) John Brodie (3) Vic Washington (13) Ken Willard (11) Larry Schreiber (3) Tommy Hart (14) Charlie Krueger (14) Earl Edwards (12) Cedrick Hardman (12) Dave Wilcox (14) Frank Nunley (9) Ed Beard (5) Skip Vanderbundt (14) Jim Johnson (14) Bruce Taylor (14) Mel Phillips (14) Mike Simpson (9)	RB RB Defei LE LT RT RE LLB	79 84 46 14 19 10 16 40 35 72 56 86 64 52 57 59 37 44	Cas Banaszek (14) Tom Mitchell (13) Dan Abramowicz (14) Tom Owen (7) Joe Reed (4) Dennis Morrison (2) Norm Snead (1) Wilbur Jackson (12) Larry Schreiber (13) Tommy Hart (14) Bill Belk (13) Bob Hoskins (14) Cedrick Hardman (14) Dave Wilcox (11) Skip Vanderbundt (3) Frank Nunley (13) Willie Harper (14) Jim Johnson (13) Bruce Taylor (8)	TE WR QB RB RB Defe LE LT RT RE LLB MLB RLB LCB	79 71 84 87 81 16 19 24 40 nse 53 74 72 86 52 57 50 37	John Watson (6) Cas Banaszek (8) Keith Fahnhorst (6) Tom Mitchell (14) Jim Lash (7) Willie McGee (6) Jim Plunkett (12) Scott Bull (2) Delvin Williams (14) Wilbur Jackson (14) Tommy Hart (14) Jimmy Webb (14) Cleveland Elam (14) Cedrick Hardman (11) Skip Vanderbundt (14) Frank Nunley (12) Dave Washington (14) Jim Johnson (13) Bruce Taylor (13) Mel Phillips (13)
LE 80 LT 70 RT 60 RE 74 LLB 64 MLB 55 LH 37 RH 39 SS 45 FS 35 20 Offense LE 88 LT 76 LG 66 C 77 RG 68 RT 79 RE 44	Stan Hindman (13) Charlie Krueger (14) Roland Lakes (13) Clark Miller (13) Dave Wilcox (14) Ed Beard (14) Matt Hazeltine (12) Jim Johnson (11) Kermit Alexander (13) Elbert Kimbrough (13) Goose Gonsoulin (7) George Donnelly (6) 1968 Dick Witcher (14) Len Rohde (14) Elmer Collett (14) Fuce Bosley (14) Howard Mudd (14) Cas Banaszek (14) John David Crow (14)	Offee WR LT LG C RG RT TE WR QB RB RB RB Defe	32 25 88 85 76 65 75 69 79 89 18 12 40 42 40 42 nse 53 70 60 72	Mel Phillips (9) Roosevelt Taylor (5) 1970 Dick Witcher (10) Preston Riley (4) Len Rohde (14) Randy Beisler (12) Forrest Blue (14) Woody Peoples (14) Cas Banaszek (12) Bob Windsor (14) Gene Washington (13) John Brodie (14) Ken Willard (14) Doug Cunningham (12) Tommy Hart (14) Charlie Krueger (14) Roland Lakes (14) Bill Belk (10)	TE WR QB RB RB Defel LE LT RT RE LLB MLB RLB LCB RCB SS	85 88 11 12 22 40 35 nse 53 70 74 86 64 57 50 52 37 44 32 38	Ted Kwalick (14) Preston Riley (9) Dick Witcher (5) Steve Spurrier (11) John Brodie (3) Vic Washington (13) Ken Willard (11) Larry Schreiber (3) Tommy Hart (14) Charlie Krueger (14) Earl Edwards (12) Cedrick Hardman (12) Dave Wilcox (14) Frank Nunley (9) Ed Beard (5) Skip Vanderbundt (14) Jim Johnson (14) Bruce Taylor (14) Mel Phillips (14)	RB RB Defel LE LT RT RE LLB	79 84 46 14 19 10 16 40 35 72 56 86 64 52 57 59 37	Cas Banaszek (14) Tom Mitchell (13) Dan Abramowicz (14) Tom Owen (7) Joe Reed (4) Dennis Morrison (2) Norm Snead (1) Wilbur Jackson (12) Larry Schreiber (13) Tommy Hart (14) Bill Belk (13) Bob Hoskins (14) Cedrick Hardman (14) Dave Wilcox (11) Skip Vanderbundt (3) Frank Nunley (13) Willie Harper (14) Jim Johnson (13)	TE WR QB RB RB Defe LE LT RT RE LLB MLB RLB RCB SS	79 71 84 87 81 16 19 24 40 nse 53 74 72 86 52 57 50 37 44 32	John Watson (6) Cas Banaszek (8) Keith Fahnhorst (6) Tom Mitchell (14) Jim Lash (7) Willie McGee (6) Jim Plunkett (12) Scott Bull (2) Delvin Williams (14) Wilbur Jackson (14) Tommy Hart (14) Jimmy Webb (14) Cleveland Elam (14) Cedrick Hardman (11) Skip Vanderbundt (14) Frank Nunley (12) Dave Washington (14) Jim Johnson (13) Bruce Taylor (13)
LE 80 LT 70 RT 60 RE 74 LLB 64 MLB 55 LH 37 RH 39 SS 45 FS 35 20 Offense LE 88 LT 76 LG 66 C 77 RG 68 RT 79 RE 44 QB 12	Stan Hindman (13) Charlie Krueger (14) Roland Lakes (13) Clark Miller (13) Clark Miller (13) Clark Miller (14) Ed Beard (14) Matt Hazeltine (12) Jim Johnson (11) Clark Miller (13) Elbert Kimbrough (13) Goose Gonsoulin (7) George Donnelly (6) 1968 Dick Witcher (14) Len Rohde (14) Elmer Collett (14) Fruce Bosley (14) Howard Mudd (14) Cas Banaszek (14) John David Crow (14)	Offer WR LT LG C RG RT TE WR QB RB RB RB Defe LE LT RT RE	32 25 88 85 76 65 75 69 79 89 18 12 40 42 40 42 nse 53 70 60 72 86	Mel Phillips (9) Roosevelt Taylor (5) 1970 Dick Witcher (10) Preston Riley (4) Len Rohde (14) Randy Beisler (12) Forrest Blue (14) Woody Peoples (14) Cas Banaszek (12) Bob Windsor (14) Gene Washington (13) John Brodie (14) Ken Willard (14) Doug Cunningham (12) Tommy Hart (14) Charlie Krueger (14) Roland Lakes (14) Bill Belk (10) Cedrick Hardman (4)	TE WR QB RB RB Defel LE LT RT RE LLB MLB RLB LCB RCB SS	85 88 11 12 22 40 35 nse 53 70 74 86 64 57 50 52 37 44 32 38	Ted Kwalick (14) Preston Riley (9) Dick Witcher (5) Steve Spurrier (11) John Brodie (3) Vic Washington (13) Ken Willard (11) Larry Schreiber (3) Tommy Hart (14) Charlie Krueger (14) Earl Edwards (12) Cedrick Hardman (12) Dave Wilcox (14) Frank Nunley (9) Ed Beard (5) Skip Vanderbundt (14) Jim Johnson (14) Bruce Taylor (14) Mel Phillips (14) Mike Simpson (9) Johnny Fuller (5)	RB RB Defel LE LT RT RE LLB MLB RCB	79 84 46 14 19 10 16 40 35 72 56 86 64 52 57 59 37 44	Cas Banaszek (14) Tom Mitchell (13) Dan Abramowicz (14) Tom Owen (7) Joe Reed (4) Dennis Morrison (2) Norm Snead (1) Wilbur Jackson (12) Larry Schreiber (13) Tommy Hart (14) Bill Belk (13) Bob Hoskins (14) Cedrick Hardman (14) Dave Wilcox (11) Skip Vanderbundt (3) Frank Nunley (13) Willie Harper (14) Jim Johnson (13) Bruce Taylor (8) Ralph McGill (6)	TE WR QB RB RB Defe LE LT RT RE LLB MLB RLB RCB SS	79 71 84 87 81 16 19 24 40 nse 53 74 72 86 52 57 50 37 44 32 49	John Watson (6) Cas Banaszek (8) Keith Fahnhorst (6) Tom Mitchell (14) Jim Lash (7) Willie McGee (6) Jim Plunkett (12) Scott Bull (2) Delvin Williams (14) Wilbur Jackson (14) Tommy Hart (14) Jimmy Webb (14) Cleveland Elam (14) Cedrick Hardman (11) Skip Vanderbundt (14) Frank Nunley (12) Dave Washington (14) Jim Johnson (13) Bruce Taylor (13) Mel Phillips (13) Ralph McGill (10)
LE 80 LT 70 RT 60 RE 74 LLB 64 MLB 55 LH 37 RH 39 SS 45 FS 35 C 77 RG 66 RT 79 RE 44 QB 12 RB 40	Stan Hindman (13) Charlie Krueger (14) Roland Lakes (13) Clark Miller (13) Dave Wilcox (14) Ed Beard (14) Matt Hazeltine (12) Jim Johnson (11) Kermit Alexander (13) Elbert Kimbrough (13) Goose Gonsoulin (7) George Donnelly (6) 1968 Dick Witcher (14) Len Rohde (14) Elmer Collett (14) Fuce Bosley (14) Howard Mudd (14) Cas Banaszek (14) John David Crow (14) Ken Willard (14)	Offer WR LT LG C RG RT TE WR QB RB RB RB Defe LE LT RT RE	32 25 88 85 76 65 75 69 79 89 18 12 40 42 nse 53 70 60 72 86 64	Mel Phillips (9) Roosevelt Taylor (5) 1970 Dick Witcher (10) Preston Riley (4) Len Rohde (14) Randy Beisler (12) Forrest Blue (14) Woody Peoples (14) Cas Banaszek (12) Bob Windsor (14) Gene Washington (13) John Brodie (14) Ken Willard (14) Doug Cunningham (12) Tommy Hart (14) Charlie Krueger (14) Roland Lakes (14) Bill Belk (10) Cedrick Hardman (4) Dave Wilcox (14)	TE WR QB RB RB LE LI RT RE LLB MLB RCB SS FS	85 88 11 12 22 40 35 nse 53 70 74 86 64 57 50 52 37 44 32 38 23	Ted Kwalick (14) Preston Riley (9) Dick Witcher (5) Steve Spurrier (11) John Brodie (3) Vic Washington (13) Ken Willard (11) Larry Schreiber (3) Tommy Hart (14) Charlie Krueger (14) Earl Edwards (12) Cedrick Hardman (12) Dave Wilcox (14) Frank Nunley (9) Ed Beard (5) Skip Vanderbundt (14) Jim Johnson (14) Bruce Taylor (14) Mel Phillips (14) Mike Simpson (9)	RB RB Defel LE LT RT RE LLB MLB RCB	79 84 46 14 19 10 16 40 35 72 56 86 64 52 57 59 37 44 49 32	Cas Banaszek (14) Tom Mitchell (13) Dan Abramowicz (14) Tom Owen (7) Joe Reed (4) Dennis Morrison (2) Norm Snead (1) Wilbur Jackson (12) Larry Schreiber (13) Tommy Hart (14) Bill Belk (13) Bob Hoskins (14) Cedrick Hardman (14) Dave Wilcox (11) Skip Vanderbundt (3) Frank Nunley (13) Willie Harper (14) Jim Johnson (13) Bruce Taylor (8) Ralph McGill (6) Mel Phillips (6)	TE WR QB RB RB Defe LE LT RT RE LLB MLB RLB RCB SS	79 71 84 87 81 16 19 24 40 nse 53 74 72 86 52 57 50 37 44 32 49	John Watson (6) Cas Banaszek (8) Keith Fahnhorst (6) Tom Mitchell (14) Jim Lash (7) Willie McGee (6) Jim Plunkett (12) Scott Bull (2) Delvin Williams (14) Wilbur Jackson (14) Tommy Hart (14) Jimmy Webb (14) Cleveland Elam (14) Cedrick Hardman (11) Skip Vanderbundt (14) Frank Nunley (12) Dave Washington (14) Jim Johnson (13) Bruce Taylor (13) Mel Phillips (13) Ralph McGill (10)
LE 80 LT 70 RT 60 RE 74 LLB 64 MLB 55 LH 37 RH 39 SS 45 FS 35 C 77 RG 66 RT 79 RE 44 QB 12 RB 40 RB 22	Stan Hindman (13) Charlie Krueger (14) Roland Lakes (13) Clark Miller (13) Clark Miller (13) Clark Miller (14) Matt Hazeltine (12) Jim Johnson (11) Clark Miller (13) Elbert Kimbrough (13) Goose Gonsoulin (7) George Donnelly (6) 1968 Dick Witcher (14) Elmer Collett (14) Fuce Bosley (14) Howard Mudd (14) Cas Banaszek (14) John David Crow (14) Charlie Millerd (14) Ken Willard (14) Gary Lewis (14)	Offer WR LT LG C RG RT TE WR QB RB RB RB Defe LE LT RT RE LLB MLB	32 25 88 85 76 65 75 69 79 89 18 12 40 42 nse 53 70 60 72 86 64 57	Mel Phillips (9) Roosevelt Taylor (5) 1970 Dick Witcher (10) Preston Riley (4) Len Rohde (14) Randy Beisler (12) Forrest Blue (14) Woody Peoples (14) Cas Banaszek (12) Bob Windsor (14) Gene Washington (13) John Brodie (14) Ken Willard (14) Doug Cunningham (12) Tommy Hart (14) Charlie Krueger (14) Roland Lakes (14) Bill Belk (10) Cedrick Hardman (4) Dave Wilcox (14) Frank Nunley (14)	TE WR QB RB RB LE LI RT RE LLB MLB RCB SS FS Offer	85 88 11 12 22 40 35 nse 53 70 74 86 64 57 50 52 37 44 32 38 23	Ted Kwalick (14) Preston Riley (9) Dick Witcher (5) Steve Spurrier (11) John Brodie (3) Vic Washington (13) Ken Willard (11) Larry Schreiber (3) Tommy Hart (14) Charlie Krueger (14) Earl Edwards (12) Cedrick Hardman (12) Dave Wilcox (14) Frank Nunley (9) Ed Beard (5) Skip Vanderbundt (14) Jim Johnson (14) Bruce Taylor (14) Mike Simpson (9) Johnny Fuller (5)	RB RB Defel LE LT RT RE LLB RLB RCB RCB	79 84 46 14 19 10 16 40 35 72 56 86 64 52 57 59 37 44 49 32 43	Cas Banaszek (14) Tom Mitchell (13) Dan Abramowicz (14) Tom Owen (7) Joe Reed (4) Dennis Morrison (2) Norm Snead (1) Wilbur Jackson (12) Larry Schreiber (13) Tommy Hart (14) Bill Belk (13) Bob Hoskins (14) Cedrick Hardman (14) Dave Wilcox (11) Skip Vanderbundt (3) Frank Nunley (13) Willie Harper (14) Jim Johnson (13) Bruce Taylor (8) Ralph McGill (6) Mel Phillips (6) Windlan Hall (6)	TE WR QB RB RB Defe LE LT RT RE LLB RCB SS FS	79 71 84 87 81 16 19 24 40 nse 53 74 72 86 52 57 50 37 44 32 49 23	John Watson (6) Cas Banaszek (8) Keith Fahnhorst (6) Tom Mitchell (14) Jim Lash (7) Willie McGee (6) Jim Plunkett (12) Scott Bull (2) Delvin Williams (14) Wilbur Jackson (14) Tommy Hart (14) Jimmy Webb (14) Cleveland Elam (14) Cedrick Hardman (11) Skip Vanderbundt (14) Frank Nunley (12) Dave Washington (14) Jim Johnson (13) Bruce Taylor (13) Mel Phillips (13) Ralph McGill (10) Bruce Rhodes (3)
LE 80 LT 70 RT 60 RE 74 LLB 64 MLB 55 LH 37 RH 39 SS 45 FS 35 C 77 RG 66 RT 76 RE 44 QB 12 RB 40 RB 22 FL 85	Stan Hindman (13) Charlie Krueger (14) Roland Lakes (13) Clark Miller (13) Clark Miller (13) Clark Miller (14) Matt Hazeltine (12) Jim Johnson (11) Cermit Alexander (13) Cloose Gonsoulin (7) George Donnelly (6) 1968 Dick Witcher (14) Len Rohde (14) Clark Miller (14) Cas Banaszek (14) John David Crow (14) Cary Lewis (14) Clifton McNeil (14)	Offer WR LT LG C RG RT TE WR QB RB RB RB Defe LE LT RT RE LLB MLB RLB	32 25 88 85 76 65 75 69 79 89 18 12 40 42 nse 53 70 60 72 86 64 57 52	Mel Phillips (9) Roosevelt Taylor (5) 1970 Dick Witcher (10) Preston Riley (4) Len Rohde (14) Randy Beisler (12) Forrest Blue (14) Woody Peoples (14) Cas Banaszek (12) Bob Windsor (14) Gene Washington (13) John Brodie (14) Ken Willard (14) Doug Cunningham (12) Tommy Hart (14) Charlie Krueger (14) Roland Lakes (14) Bill Belk (10) Cedrick Hardman (4) Dave Wilcox (14) Frank Nunley (14) Skip Vanderbundt (12)	TE WR QB RB RB LE LI RT RE LLB MLB RCB SS FS	85 88 11 12 22 40 35 nse 53 70 74 86 64 57 50 52 37 44 32 38 23	Ted Kwalick (14) Preston Riley (9) Dick Witcher (5) Steve Spurrier (11) John Brodie (3) Vic Washington (13) Ken Willard (11) Larry Schreiber (3) Tommy Hart (14) Charlie Krueger (14) Earl Edwards (12) Cedrick Hardman (12) Dave Wilcox (14) Frank Nunley (9) Ed Beard (5) Skip Vanderbundt (14) Jim Johnson (14) Bruce Taylor (14) Mel Phillips (14) Mike Simpson (9) Johnny Fuller (5)	RB RB Defel LE LT RT RE LLB RLB RCB RCB	79 84 46 14 19 10 16 40 35 72 56 64 52 57 59 37 44 49 32 43	Cas Banaszek (14) Tom Mitchell (13) Dan Abramowicz (14) Tom Owen (7) Joe Reed (4) Dennis Morrison (2) Norm Snead (1) Wilbur Jackson (12) Larry Schreiber (13) Tommy Hart (14) Bill Belk (13) Bob Hoskins (14) Cedrick Hardman (14) Dave Wilcox (11) Skip Vanderbundt (3) Frank Nunley (13) Willie Harper (14) Jim Johnson (13) Bruce Taylor (8) Ralph McGill (6) Mel Phillips (6) Windlan Hall (6)	TE WR QB RB RB Defe LE LIT RT RE LLB MLB RLB LCB SS FS Offer	79 71 84 87 81 16 19 24 40 nse 53 74 72 86 52 57 50 37 44 32 49 23	John Watson (6) Cas Banaszek (8) Keith Fahnhorst (6) Tom Mitchell (14) Jim Lash (7) Willie McGee (6) Jim Plunkett (12) Scott Bull (2) Delvin Williams (14) Wilbur Jackson (14) Tommy Hart (14) Jimmy Webb (14) Cleveland Elam (14) Cedrick Hardman (11) Skip Vanderbundt (14) Frank Nunley (12) Dave Washington (14) Jim Johnson (13) Bruce Taylor (13) Mel Phillips (13) Ralph McGill (10) Bruce Rhodes (3)
LE 80 LT 70 RT 60 RE 74 LLB 64 MLB 55 LH 37 RH 39 SS 45 FS 35 C 77 RG 66 RT 79 RE 44 QB 12 RB 40 RB 22 FL 85 Defense	Stan Hindman (13) Charlie Krueger (14) Roland Lakes (13) Clark Miller (13) Dave Wilcox (14) Ed Beard (14) Matt Hazeltine (12) Jim Johnson (11) Kermit Alexander (13) Elbert Kimbrough (13) Goose Gonsoulin (7) George Donnelly (6) 1968 Dick Witcher (14) Elmer Collett (14) Fuce Bosley (14) Howard Mudd (14) Cas Banaszek (14) John David Crow (14) John Brodie (14) Ken Willard (14) Gary Lewis (14)	Offer WR LT LG C RG RT TE WR QB RB RB RB Defe LE LT RT RE LLB MLB RLB LCB	32 25 88 85 76 65 75 69 79 89 18 12 40 42 nse 53 70 60 72 86 64 57 52 37	Mel Phillips (9) Roosevelt Taylor (5) 1970 Dick Witcher (10) Preston Riley (4) Len Rohde (14) Randy Beisler (12) Forrest Blue (14) Woody Peoples (14) Cas Banaszek (12) Bob Windsor (14) Gene Washington (13) John Brodie (14) Ken Willard (14) Doug Cunningham (12) Tommy Hart (14) Charlie Krueger (14) Roland Lakes (14) Bill Belk (10) Cedrick Hardman (4) Dave Wilcox (14) Frank Nunley (14) Skip Vanderbundt (12) Jim Johnson (14)	TE WR QB RB RB RB LE LI RT RE LLB MLB RCB SS FS Offer WR	85 88 11 12 22 40 35 nse 53 70 74 86 64 57 50 52 37 44 32 38 23	Ted Kwalick (14) Preston Riley (9) Dick Witcher (5) Steve Spurrier (11) John Brodie (3) Vic Washington (13) Ken Willard (11) Larry Schreiber (3) Tommy Hart (14) Charlie Krueger (14) Earl Edwards (12) Cedrick Hardman (12) Dave Wilcox (14) Frank Nunley (9) Ed Beard (5) Skip Vanderbundt (14) Jim Johnson (14) Bruce Taylor (14) Mike Simpson (9) Johnny Fuller (5) 1973 Dan Abramowicz (11) John Isenbarger (3)	RB RB Defel LE LT RT RE LLB RLB RCB RCB	79 84 46 14 19 10 16 40 35 72 56 64 52 57 59 37 44 49 32 43	Cas Banaszek (14) Tom Mitchell (13) Dan Abramowicz (14) Tom Owen (7) Joe Reed (4) Dennis Morrison (2) Norm Snead (1) Wilbur Jackson (12) Larry Schreiber (13) Tommy Hart (14) Bill Belk (13) Bob Hoskins (14) Cedrick Hardman (14) Dave Wilcox (11) Skip Vanderbundt (3) Frank Nunley (13) Willie Harper (14) Jim Johnson (13) Bruce Taylor (8) Ralph McGill (6) Mel Phillips (6) Windlan Hall (6)	TE WR QB RB RB Defe LE LT RT RE LLB MLB RLB LCB RSS FS Offeet WR	79 71 84 87 81 16 19 24 40 nse 53 74 72 86 52 57 50 37 44 32 49 23	John Watson (6) Cas Banaszek (8) Keith Fahnhorst (6) Tom Mitchell (14) Jim Lash (7) Willie McGee (6) Jim Plunkett (12) Scott Bull (2) Delvin Williams (14) Wilbur Jackson (14) Tommy Hart (14) Jimmy Webb (14) Cleveland Elam (14) Cedrick Hardman (11) Skip Vanderbundt (14) Frank Nunley (12) Dave Washington (14) Jim Johnson (13) Bruce Taylor (13) Mel Phillips (13) Ralph McGill (10) Bruce Rhodes (3)
LE 80 LT 70 RT 60 RE 74 LLB 64 MLB 55 LH 37 RH 39 SS 45 FS 35 C 77 RG 66 RT 76 RE 44 QB 12 RB 40 RB 22 FL 85 Defense LE 80	Stan Hindman (13) Charlie Krueger (14) Roland Lakes (13) Clark Miller (13) Dave Wilcox (14) Ed Beard (14) Matt Hazeltine (12) Jim Johnson (11) Clark Miller (13) Elbert Kimbrough (13) Goose Gonsoulin (7) George Donnelly (6) 1968 Dick Witcher (14) Len Rohde (14) Elmer Collett (14) Fuce Bosley (14) Howard Mudd (14) Cas Banaszek (14) John David Crow (14) John Brodie (14) Ken Willard (14) Gary Lewis (14) Stan Hindman (14)	Offer WR LT LG C RG RT TE WR QB RB RB RB Defe LE LT RT RE LLB MLB RLB LCB RCB	32 25 88 85 76 65 75 69 79 89 18 12 40 42 nse 53 70 60 72 86 64 57 52 37 44	Mel Phillips (9) Roosevelt Taylor (5) 1970 Dick Witcher (10) Preston Riley (4) Len Rohde (14) Randy Beisler (12) Forrest Blue (14) Woody Peoples (14) Cas Banaszek (12) Bob Windsor (14) Gene Washington (13) John Brodie (14) Ken Willard (14) Doug Cunningham (12) Tommy Hart (14) Charlie Krueger (14) Roland Lakes (14) Bill Belk (10) Cedrick Hardman (4) Dave Wilcox (14) Frank Nunley (14) Skip Vanderbundt (12) Jim Johnson (14) Bruce Taylor (13)	TE WR QB RB RB LE LI RT RE LLB MLB RCB SS FS Offer	85 88 11 12 22 40 35 nse 53 70 74 86 64 57 50 52 37 44 32 38 23	Ted Kwalick (14) Preston Riley (9) Dick Witcher (5) Steve Spurrier (11) John Brodie (3) Vic Washington (13) Ken Willard (11) Larry Schreiber (3) Tommy Hart (14) Charlie Krueger (14) Earl Edwards (12) Cedrick Hardman (12) Dave Wilcox (14) Frank Nunley (9) Ed Beard (5) Skip Vanderbundt (14) Jim Johnson (14) Bruce Taylor (14) Mel Phillips (14) Mike Simpson (9) Johnny Fuller (5) 1973 Dan Abramowicz (11) John Isenbarger (3) Len Rohde (14)	RB RB Defel LE LT RT RE LLB RLB RCB RCB	79 84 46 14 19 10 16 40 35 nse 53 72 56 64 52 57 59 37 44 49 32 43 20	Cas Banaszek (14) Tom Mitchell (13) Dan Abramowicz (14) Tom Owen (7) Joe Reed (4) Dennis Morrison (2) Norm Snead (1) Wilbur Jackson (12) Larry Schreiber (13) Tommy Hart (14) Bill Belk (13) Bob Hoskins (14) Cedrick Hardman (14) Dave Wilcox (11) Skip Vanderbundt (3) Frank Nunley (13) Willie Harper (14) Jim Johnson (13) Bruce Taylor (8) Ralph McGill (6) Mel Phillips (6) Windlan Hall (6) Windlan Hall (6) Mike Holmes (6)	TE WR QB RB RB Defe LE LLT RT RE LLB MLB RCB SS FS Offer WR LT	79 71 84 87 81 16 19 24 40 nse 53 74 72 86 52 57 50 37 44 32 49 23	John Watson (6) Cas Banaszek (8) Keith Fahnhorst (6) Tom Mitchell (14) Jim Lash (7) Willie McGee (6) Jim Plunkett (12) Scott Bull (2) Delvin Williams (14) Wilbur Jackson (14) Tommy Hart (14) Jimmy Webb (14) Cleveland Elam (14) Cedrick Hardman (11) Skip Vanderbundt (14) Frank Nunley (12) Dave Washington (14) Jim Johnson (13) Bruce Taylor (13) Mel Phillips (13) Ralph McGill (10) Bruce Rhodes (3)
LE 80 LT 70 RT 60 RE 74 LLB 64 MLB 55 LH 37 RH 39 SS 45 FS 35 C 77 RG 66 RT 76 RE 44 QB 12 RB 40 RB 22 FL 85 Defense LE 80	Stan Hindman (13) Charlie Krueger (14) Roland Lakes (13) Clark Miller (13) Dave Wilcox (14) Ed Beard (14) Matt Hazeltine (12) Jim Johnson (11) Kermit Alexander (13) Elbert Kimbrough (13) Goose Gonsoulin (7) George Donnelly (6) 1968 Dick Witcher (14) Elmer Collett (14) Fuce Bosley (14) Howard Mudd (14) Cas Banaszek (14) John David Crow (14) John Brodie (14) Ken Willard (14) Gary Lewis (14) Stan Hindman (14) Charlie Krueger (14)	Offer WR LT LG C RG RT TE WR QB RB RB RB Defe LE LT RT RE LLB MLB RLB LCB	32 25 88 85 76 65 75 69 79 89 18 12 40 42 nse 53 70 60 72 86 64 57 52 37	Mel Phillips (9) Roosevelt Taylor (5) 1970 Dick Witcher (10) Preston Riley (4) Len Rohde (14) Randy Beisler (12) Forrest Blue (14) Woody Peoples (14) Cas Banaszek (12) Bob Windsor (14) Gene Washington (13) John Brodie (14) Ken Willard (14) Doug Cunningham (12) Tommy Hart (14) Charlie Krueger (14) Roland Lakes (14) Bill Belk (10) Cedrick Hardman (4) Dave Wilcox (14) Frank Nunley (14) Skip Vanderbundt (12) Jim Johnson (14)	TE WR QB RB RB Defee LE LT RT RE LLB MLB RCB RCB SS FS Offer WR LT	85 88 11 12 22 40 35 nse 53 70 74 86 64 57 50 52 37 44 32 38 23	Ted Kwalick (14) Preston Riley (9) Dick Witcher (5) Steve Spurrier (11) John Brodie (3) Vic Washington (13) Ken Willard (11) Larry Schreiber (3) Tommy Hart (14) Charlie Krueger (14) Earl Edwards (12) Cedrick Hardman (12) Dave Wilcox (14) Frank Nunley (9) Ed Beard (5) Skip Vanderbundt (14) Jim Johnson (14) Bruce Taylor (14) Mike Simpson (9) Johnny Fuller (5) 1973 Dan Abramowicz (11) John Isenbarger (3)	RB RB Defel LE IT RT RE LLB MLB RCB SS FS	79 84 46 14 19 10 16 40 35 72 56 86 64 52 57 59 37 44 49 32 43 20	Cas Banaszek (14) Tom Mitchell (13) Dan Abramowicz (14) Tom Owen (7) Joe Reed (4) Dennis Morrison (2) Norm Snead (1) Wilbur Jackson (12) Larry Schreiber (13) Tommy Hart (14) Bill Belk (13) Bob Hoskins (14) Cedrick Hardman (14) Dave Wilcox (11) Skip Vanderbundt (3) Frank Nunley (13) Willie Harper (14) Jim Johnson (13) Bruce Taylor (8) Ralph McGill (6) Mel Phillips (6) Windlan Hall (6) Windlan Hall (6) Mike Holmes (6)	TE WR QB RB RB Defe LE LT RT RE LLB MLB RLB LCB RSS FS Offee WR	79 71 84 87 81 16 19 24 40 nse 53 74 72 86 52 57 50 37 44 32 49 23	John Watson (6) Cas Banaszek (8) Keith Fahnhorst (6) Tom Mitchell (14) Jim Lash (7) Willie McGee (6) Jim Plunkett (12) Scott Bull (2) Delvin Williams (14) Wilbur Jackson (14) Tommy Hart (14) Jimmy Webb (14) Cleveland Elam (14) Cedrick Hardman (11) Skip Vanderbundt (14) Frank Nunley (12) Dave Washington (14) Jim Johnson (13) Bruce Taylor (13) Mel Phillips (13) Ralph McGill (10) Bruce Rhodes (3)
LE 80 LT 70 RT 60 RE 74 LLB 64 MLB 55 LH 37 RH 39 SS 45 FS 35 C 77 RG 66 RT 76 RE 44 QB 12 RB 40 RB 22 FL 85 Defense LE 80 LT 70	Stan Hindman (13) Charlie Krueger (14) Roland Lakes (13) Clark Miller (13) Dave Wilcox (14) Ed Beard (14) Matt Hazeltine (12) Jim Johnson (11) Clark Miller (13) Elbert Kimbrough (13) Goose Gonsoulin (7) George Donnelly (6) 1968 Dick Witcher (14) Elmer Collett (14) Fuce Bosley (14) Howard Mudd (14) Cas Banaszek (14) John David Crow (14) John Brodie (14) Ken Willard (14) Cary Lewis (14) Clifton McNeil (14) Stan Hindman (14) Charlie Krueger (14) Roland Lakes (14)	Offee WR LT LG C RG RT TE WR QB RB RB Defe LE LT RT RE	32 25 88 85 76 65 75 69 79 89 18 12 40 42 40 42 86 64 57 52 37 44 32	Mel Phillips (9) Roosevelt Taylor (5) 1970 Dick Witcher (10) Preston Riley (4) Len Rohde (14) Randy Beisler (12) Forrest Blue (14) Woody Peoples (14) Cas Banaszek (12) Bob Windsor (14) Gene Washington (13) John Brodie (14) Ken Willard (14) Doug Cunningham (12) Tommy Hart (14) Charlie Krueger (14) Roland Lakes (14) Bill Belk (10) Cedrick Hardman (4) Dave Wilcox (14) Frank Nunley (14) Skip Vanderbundt (12) Jim Johnson (14) Bruce Taylor (13) Mel Phillips (14)	TE WR QB RB RB Defee LE LT RT RE LLB MLB RCB RCB SS FS Offer WR LT	85 88 11 12 22 40 35 nse 53 70 74 86 64 57 50 52 37 44 32 38 23	Ted Kwalick (14) Preston Riley (9) Dick Witcher (5) Steve Spurrier (11) John Brodie (3) Vic Washington (13) Ken Willard (11) Larry Schreiber (3) Tommy Hart (14) Charlie Krueger (14) Earl Edwards (12) Cedrick Hardman (12) Dave Wilcox (14) Frank Nunley (9) Ed Beard (5) Skip Vanderbundt (14) Jim Johnson (14) Bruce Taylor (14) Mike Simpson (9) Johnny Fuller (5) 1973 Dan Abramowicz (11) John Isenbarger (3) Len Rohde (14) John Watson (7)	RB RB Defel LE LT RT RE LLB MLB RCB SS FS	79 84 46 14 19 10 16 40 35 nse 53 72 56 64 52 57 59 37 44 49 32 43 20	Cas Banaszek (14) Tom Mitchell (13) Dan Abramowicz (14) Tom Owen (7) Joe Reed (4) Dennis Morrison (2) Norm Snead (1) Wilbur Jackson (12) Larry Schreiber (13) Tommy Hart (14) Bill Belk (13) Bob Hoskins (14) Cedrick Hardman (14) Dave Wilcox (11) Skip Vanderbundt (3) Frank Nunley (13) Willie Harper (14) Jim Johnson (13) Bruce Taylor (8) Ralph McGill (6) Mel Phillips (6) Windlan Hall (6) Windlan Hall (6) Mike Holmes (6)	TE WR QB RB RB Defe LE LIT RT RE LLB MLB RLB RCB SS FS Offee WR LT LG	79 71 84 87 81 16 19 24 40 nse 53 74 72 86 52 57 50 37 444 32 49 23	John Watson (6) Cas Banaszek (8) Keith Fahnhorst (6) Tom Mitchell (14) Jim Lash (7) Willie McGee (6) Jim Plunkett (12) Scott Bull (2) Delvin Williams (14) Wilbur Jackson (14) Tommy Hart (14) Jimmy Webb (14) Cleveland Elam (14) Cedrick Hardman (11) Skip Vanderbundt (14) Frank Nunley (12) Dave Washington (14) Jim Johnson (13) Bruce Taylor (13) Mel Phillips (13) Ralph McGill (10) Bruce Rhodes (3) 1977 Gene Washington (14) Jean Barrett (14) Steve Lawson (13)
LE 80 LT 70 RT 60 RE 74 LLB 64 MLB 55 LH 37 RH 39 SS 45 FS 35 C 77 RG 66 RT 79 RE 44 QB 12 RB 40 RB 22 FL 85 Defense LE 80 LT 70 RT 60	Stan Hindman (13) Charlie Krueger (14) Roland Lakes (13) Clark Miller (13) Dave Wilcox (14) Ed Beard (14) Matt Hazeltine (12) Jim Johnson (11) Kermit Alexander (13) Elbert Kimbrough (13) Goose Gonsoulin (7) George Donnelly (6) 1968 Dick Witcher (14) Elmer Collett (14) Fuce Bosley (14) Howard Mudd (14) Cas Banaszek (14) John David Crow (14) John Brodie (14) Ken Willard (14) Cary Lewis (14) Clifton McNeil (14) Charlie Krueger (14) Roland Lakes (14) Clark Miller (14)	Offee WR LT LG C RG RT TE WR QB RB RB Defe LE LT RT RE	32 25 88 85 76 65 75 69 79 89 18 12 40 42 40 42 86 64 57 52 37 44 32	Mel Phillips (9) Roosevelt Taylor (5) 1970 Dick Witcher (10) Preston Riley (4) Len Rohde (14) Randy Beisler (12) Forrest Blue (14) Woody Peoples (14) Cas Banaszek (12) Bob Windsor (14) Gene Washington (13) John Brodie (14) Ken Willard (14) Doug Cunningham (12) Tommy Hart (14) Charlie Krueger (14) Roland Lakes (14) Bill Belk (10) Cedrick Hardman (4) Dave Wilcox (14) Frank Nunley (14) Skip Vanderbundt (12) Jim Johnson (14) Bruce Taylor (13) Mel Phillips (14) Windlan Hall (14)	TE WR QB RB RB Pefer LE LT RT RE LLB MLB RCB SS FS Offer WR LT LG	85 88 11 12 22 40 35 nse 53 70 74 86 64 57 50 52 37 44 32 38 23 see 46 17 76 67 65	Ted Kwalick (14) Preston Riley (9) Dick Witcher (5) Steve Spurrier (11) John Brodie (3) Vic Washington (13) Ken Willard (11) Larry Schreiber (3) Tommy Hart (14) Charlie Krueger (14) Earl Edwards (12) Cedrick Hardman (12) Dave Wilcox (14) Frank Nunley (9) Ed Beard (5) Skip Vanderbundt (14) Jim Johnson (14) Bruce Taylor (14) Mel Phillips (14) Mike Simpson (9) Johnny Fuller (5) 1973 Dan Abramowicz (11) John Isenbarger (3) Len Rohde (14) John Watson (7) Randy Beisler (7) Forrest Blue (14) Woody Peoples (14)	RB RB Defel LE LT RT RE LLB MLB RCB SS FS	79 84 46 14 19 10 16 40 35 72 56 86 64 52 57 59 37 44 49 32 43 20	Cas Banaszek (14) Tom Mitchell (13) Dan Abramowicz (14) Tom Owen (7) Joe Reed (4) Dennis Morrison (2) Norm Snead (1) Wilbur Jackson (12) Larry Schreiber (13) Tommy Hart (14) Bill Belk (13) Bob Hoskins (14) Cedrick Hardman (14) Dave Wilcox (11) Skip Vanderbundt (3) Frank Nunley (13) Willie Harper (14) Jim Johnson (13) Bruce Taylor (8) Ralph McGill (6) Mel Phillips (6) Windlan Hall (6) Windlan Hall (6) Mike Holmes (6)	TE WR QB RB RB Defe LE LIT RT RE LLB MLB RCB SS FS Offee WR LT LG C	79 71 84 87 81 16 19 24 40 nse 53 74 72 86 52 57 50 37 444 32 49 23	John Watson (6) Cas Banaszek (8) Keith Fahnhorst (6) Tom Mitchell (14) Jim Lash (7) Willie McGee (6) Jim Plunkett (12) Scott Bull (2) Delvin Williams (14) Wilbur Jackson (14) Tommy Hart (14) Jimmy Webb (14) Cleveland Elam (14) Cedrick Hardman (11) Skip Vanderbundt (14) Frank Nunley (12) Dave Washington (14) Jim Johnson (13) Bruce Taylor (13) Mel Phillips (13) Ralph McGill (10) Bruce Rhodes (3) 1977 Gene Washington (14) Jean Barrett (14) Steve Lawson (13) Randy Cross (14)
LE 80 LT 70 RT 60 RE 74 LLB 64 MLB 55 LH 37 RH 39 SS 45 FS 35 C 77 RG 66 RT 76 RE 44 QB 12 RB 40 RB 22 FL 85 Defense LE 80 LT 70 RT 60 RE 74	Stan Hindman (13) Charlie Krueger (14) Roland Lakes (13) Clark Miller (13) Dave Wilcox (14) Ed Beard (14) Matt Hazeltine (12) Jim Johnson (11) Kermit Alexander (13) Elbert Kimbrough (13) Goose Gonsoulin (7) George Donnelly (6) 1968 Dick Witcher (14) Len Rohde (14) Elmer Collett (14) Fuce Bosley (14) Howard Mudd (14) Cas Banaszek (14) John David Crow (14) Cas Willard (14) Ken Willard (14) Clifton McNeil (14) Stan Hindman (14) Charlie Krueger (14) Roland Lakes (14) Clark Miller (14) Clark Miller (14) Clark Miller (14) Dave Wilcox (14)	Offee WR LT LG C RG RT TE WR QB RB RB Defe LE LT RT RE	32 25 nse 88 85 76 65 79 89 81 12 40 42 53 70 60 72 86 64 57 52 37 44 32 43	Mel Phillips (9) Roosevelt Taylor (5) 1970 Dick Witcher (10) Preston Riley (4) Len Rohde (14) Randy Beisler (12) Forrest Blue (14) Woody Peoples (14) Cas Banaszek (12) Bob Windsor (14) Gene Washington (13) John Brodie (14) Ken Willard (14) Doug Cunningham (12) Tommy Hart (14) Charlie Krueger (14) Roland Lakes (14) Bill Belk (10) Cedrick Hardman (4) Dave Wilcox (14) Frank Nunley (14) Skip Vanderbundt (12) Jim Johnson (14) Bruce Taylor (13) Mel Phillips (14)	TE WR QB RB RB RB LE LI RT RE LLB MLB RCB SS FS Offer WR LT LG C	85 88 11 12 22 40 35 nse 53 70 74 86 64 57 50 52 37 44 32 38 23 see 46 17 76 67 65 75	Ted Kwalick (14) Preston Riley (9) Dick Witcher (5) Steve Spurrier (11) John Brodie (3) Vic Washington (13) Ken Willard (11) Larry Schreiber (3) Tommy Hart (14) Charlie Krueger (14) Earl Edwards (12) Cedrick Hardman (12) Dave Wilcox (14) Frank Nunley (9) Ed Beard (5) Skip Vanderbundt (14) Jim Johnson (14) Bruce Taylor (14) Mike Simpson (9) Johnny Fuller (5) 1973 Dan Abramowicz (11) John Isenbarger (3) Len Rohde (14) John Watson (7) Randy Beisler (7) Forrest Blue (14)	RB RB Defel LLT RT RE LLB MLB RCB SS FS	79 84 46 14 19 10 16 40 35 72 56 86 64 52 57 59 37 44 49 32 43 43 20	Cas Banaszek (14) Tom Mitchell (13) Dan Abramowicz (14) Tom Owen (7) Joe Reed (4) Dennis Morrison (2) Norm Snead (1) Wilbur Jackson (12) Larry Schreiber (13) Tommy Hart (14) Bill Belk (13) Bob Hoskins (14) Cedrick Hardman (14) Dave Wilcox (11) Skip Vanderbundt (3) Frank Nunley (13) Willie Harper (14) Jim Johnson (13) Bruce Taylor (8) Ralph McGill (6) Mel Phillips (6) Windlan Hall (6) Windlan Hall (6) Mike Holmes (6) 1975 Gene Washington (14) John Watson (12)	TE WR QB RB RB Defe LE LI RT RE LLB MLB RCB SS FS Offee WR LT LG C RG	79 71 84 87 81 16 19 24 40 nse 53 74 72 86 52 57 50 37 444 32 49 23	John Watson (6) Cas Banaszek (8) Keith Fahnhorst (6) Tom Mitchell (14) Jim Lash (7) Willie McGee (6) Jim Plunkett (12) Scott Bull (2) Delvin Williams (14) Wilbur Jackson (14) Tommy Hart (14) Jimmy Webb (14) Cleveland Elam (14) Cedrick Hardman (11) Skip Vanderbundt (14) Frank Nunley (12) Dave Washington (14) Jim Johnson (13) Bruce Taylor (13) Mel Phillips (13) Ralph McGill (10) Bruce Rhodes (3) 1977 Gene Washington (14) Jean Barrett (14) Steve Lawson (13) Randy Cross (14) Woody Peoples (14)

82 Ted Kwalick (14)

John Watson (5)

WR 18 Gene Washington (13) RT

67

TE

WR 88 Dick Witcher (14)

76 Len Rohde (14)

LT

Matt Hazeltine (14)

Kermit Alexander (14)

Jim Johnson (14)

RLB 55

37

39

LH

RH

Bill Reid (13)

79 Cas Banaszek (14)

Woody Peoples (14)

54

RG 69

WR

QB

RB

83

16

Kenny Harrison (10)

Jim Plunkett (14)

40 Wilbur Jackson (14)

С





								THE BAY					
RB	24	Delvin Williams (14)	I	16	Joe Montana (1)		•	es 11, 12, 14, 15)			1982		1984
Defe	nse	,	RB	32	0.J. Simpson (8)	LE	79	Jim Stuckey (4)	Offer	100		Offense	
LE	53	Tommy Hart (14)		36	Paul Hofer (7)	NT	78	Archie Reese (4)	WR	87	Dwight Clark (8)	WR 87	Dwight Clark (15)
LT	74	Jimmy Webb (13)	RB	40	Wilbur Jackson (15)	RE	65	Lawrence Pillers (4)	LT	78	Lindsey Mason (8)	LT 77	• • • • • • • • • • • • • • • • • • • •
RT	72	Cleveland Elam (14)	Defe	nse		LOLB	59	Willie Harper (2)	LG	68	John Ayers (8)	LG 68	` '
RE	86	Cedrick Hardman (14)	LE	78	Archie Reese (16)		58	Keena Turner (2)	C	56	Fred Quillan (9)	C 56	, ,
LLB	52	Skip Vanderbundt (9)	LT	75	Ted Vincent (15)	LILB	57	Dan Bunz (4)	RG	51	Randy Cross (8)	RG 51	` '
	59	Willie Harper (5)	RT	74	Jimmy Webb (15)	RILB	50	Terry Tautolo (3)	RT	71	Keith Fahnhorst (9	RT 71	Keith Fahnhorst (15)
MLB	55	Bruce Elia (7)	RE	86	Cedrick Hardman (11)		55	Scott Hilton (1)	TE	86	Charle Young (8)	TE 89	
	52	Skip Vanderbundt (5)		76	Dwaine Board (5)	ROLE	52	Bobby Leopold (3)	WR	88	Freddie Solomon (6)	81	1 ()
	54	Ed Bradley (2)	LLB	55	Scott Hilton (6)		50	Terry Tautolo (1)	QB	16	Joe Montana (9)	WR 88	` '
RLB	50	Dave Washington (10)		52	Jeff McIntyre (3)	LCB	26	Ray Rhodes (3)	RB	25	Jeff Moore (4)	QB 16	` '
	59	Willie Harper (4)		54	Bob Martin (2)		28	Charles Cornelius (1)	1.12	30	Bill Ring (1)	6	Matt Cavanaugh (1)
LCB	42	Anthony Leonard (13)		50	Ron Shumon (2)	RCB	44	Charles Johnson (4)	RB	49	Earl Cooper (5)	RB 26	
RCB	44	Bruce Taylor (14)	MLB		Dan Bunz (12)	SS	33	Ricky Churchman (4)		30	Bill Ring (2)	RB 33	
SS	32	Mel Phillips (14)	RLB	59	Willie Harper (16)	FS	22	Dwight Hicks (4)	Defe		3()	Defense	0 0 1 7
FS	49	Ralph McGill (13)	LCB	28	Charles Cornelius (14)				LE	79	Jim Stuckey (7)	LE 79	
			RCB	29	Gerard Williams (14)			1981		65	Lawrence Pillers (2)	65	
		1978	SS	30	Tim Gray (15)	Offer	ıse		NT	67	Pete Kugler (4)	NT 78	` '
Offer	ıse		FS	27	Tony Dungy (7)	WR	87	Dwight Clark (16)		75	John Harty (4)	RE 76	
WR	84	Elmo Boyd (7)		46	Melvin Morgan (5)	LT	61	Dan Audick (16)		65	Lawrence Pillers (1)	LOLB 57	
	83	Kenny Harrison (6)		22	Dwight Hicks (4)	LG	68	John Ayers (16)	RE	75	John Harty (3)	LILB 50	, ,
	80	Terry LeCount (3)				С	56	Fred Quillan (16)		65	Lawrence Pillers (2)	RILB 64	, ,
LT	67	Ron Singleton (8)			1980	RG	51	Randy Cross (16)		76	Dwaine Board (1)	ROLB 58	
	68	John Ayers (8)	Offer	nse		RT	71	Keith Fahnhorst (16)		79	Jim Stuckey (1)	LCB 42	
LG	65	Ernie Hughes (11)	WR	87	Dwight Clark (12)	TE	86	Charle Young (16)		67	Pete Kugler (1)	29	Mario Clark (6)
	68	John Ayers (4)	LT	67	Ron Singleton (15)	WR	88	Freddie Solomon (15)		72	Jeff Stover (1)	22	P Dwight Hicks (1)
С	51	Randy Cross (9)	LG	68	John Ayers (16)	QB	16	Joe Montana (16)	LOLB		Willie Harper (5)	49	()
	56	Fred Quillan (7)	С	56	Fred Quillan (16)	RB	32	Ricky Patton (16)		53	Milt McColl (2)	RCB 21	0 ()
RG	62	Walt Downing (14)	RG	51	Randy Cross (16)	RB	49	Earl Cooper (11)	LILB	64	Jack Reynolds (8)	42	
RT	71	Keith Fahnhorst (15)	RT	71	Keith Fahnhorst (16)		38	Johnny Davis (4)	RILB		Bob Horn (6)	SS 27	
TE	81	Ken MacAfee (13)	TE	86	Charle Young (15)	Defe				57	Dan Bunz (2)	FS 22	• ,
WR	88	Freddie Solomon (14)	WR	88	Freddie Solomon (12)			gnment—(14 games)		64	Jack Reynolds (1)	42	Ronnie Lott (1)
QB	17	Steve DeBerg (11)		89	James Owens (4)	LE	79	Jim Stuckey (13)	ROLE	1.58	Keena Turner (9)		
עט	17	- · ·			, ,			- , ,			, ,		
	19	Scott Bull (5)	QB	17	Steve DeBerg (9)	NT	78	Archie Reese (13)	LCB	42	Ronnie Lott (9)		1985
RB	19 32	Scott Bull (5) 0.J. Simpson (10)		17 16	Steve DeBerg (9) Joe Montana (7)	NT RE	78 76	Archie Reese (13) Dwaine Board (11)	LCB RCB	42 21	Ronnie Lott (9) Eric Wright (7)	Offense	1985
RB	19 32 36	Scott Bull (5) O.J. Simpson (10) Paul Hofer (6)	QB RB	17 16 36	Steve DeBerg (9) Joe Montana (7) Paul Hofer (6)	NT RE LOLB	78 76 59	Archie Reese (13) Dwaine Board (11) Willie Harper (13)	LCB RCB SS	42 21 27	Ronnie Lott (9) Eric Wright (7) Carlton Williamson (8)	Offense WR 87	
	19 32 36 33	Scott Bull (5) O.J. Simpson (10) Paul Hofer (6) Greg Boykin (8)		17 16 36 47	Steve DeBerg (9) Joe Montana (7) Paul Hofer (6) Don Woods (5)	NT RE	78 76 59 57	Archie Reese (13) Dwaine Board (11) Willie Harper (13) Dan Bunz (8)	LCB RCB	42 21	Ronnie Lott (9) Eric Wright (7)	1	Dwight Clark (14)
RB RB	19 32 36 33 38	Scott Bull (5) O.J. Simpson (10) Paul Hofer (6)	RB	17 16 36 47 35	Steve DeBerg (9) Joe Montana (7) Paul Hofer (6) Don Woods (5) Lenvil Elliott (3)	NT RE LOLB LILB	78 76 59 57 64	Archie Reese (13) Dwaine Board (11) Willie Harper (13) Dan Bunz (8) Jack Reynolds (4)	LCB RCB SS	42 21 27	Ronnie Lott (9) Eric Wright (7) Carlton Williamson (8) Dwight Hicks (9)	WR 87 LT 77 LG 68	' Dwight Clark (14) ' Bubba Paris (16)
RB RB Defe	19 32 36 33 38 nse	Scott Bull (5) O.J. Simpson (10) Paul Hofer (6) Greg Boykin (8) Bob Ferrell (8)	RB RB	17 16 36 47 35 49	Steve DeBerg (9) Joe Montana (7) Paul Hofer (6) Don Woods (5)	NT RE LOLB	78 76 59 57 64 64	Archie Reese (13) Dwaine Board (11) Willie Harper (13) Dan Bunz (8) Jack Reynolds (4) Jack Reynolds (9)	LCB RCB SS	42 21 27	Ronnie Lott (9) Eric Wright (7) Carlton Williamson (8)	WR 87 LT 77 LG 68 C 56	Dwight Clark (14) Bubba Paris (16) John Ayers (16) Fred Quillan (16)
RB RB	19 32 36 33 38 nse 78	Scott Bull (5) O.J. Simpson (10) Paul Hofer (6) Greg Boykin (8) Bob Ferrell (8) Archie Reese (12)	RB	17 16 36 47 35 49 nse	Steve DeBerg (9) Joe Montana (7) Paul Hofer (6) Don Woods (5) Lenvil Elliott (3) Earl Cooper (16)	NT RE LOLB LILB RILB	78 76 59 57 64 64 54	Archie Reese (13) Dwaine Board (11) Willie Harper (13) Dan Bunz (8) Jack Reynolds (4) Jack Reynolds (9) Craig Puki (4)	LCB RCB SS FS	42 21 27 22	Ronnie Lott (9) Eric Wright (7) Carlton Williamson (8) Dwight Hicks (9)	WR 87 LT 77 LG 68 C 56 RG 51	Dwight Clark (14) Bubba Paris (16) John Ayers (16) Fred Quillan (16) Randy Cross (14)
RB RB Defe	19 32 36 33 38 nse 78 72	Scott Bull (5) O.J. Simpson (10) Paul Hofer (6) Greg Boykin (8) Bob Ferrell (8) Archie Reese (12) Cleveland Elam (4)	RB RB Defe	17 16 36 47 35 49 nse 4 -	Steve DeBerg (9) Joe Montana (7) Paul Hofer (6) Don Woods (5) Lenvil Elliott (3) Earl Cooper (16) - 3 alignment—	NT RE LOLB LILB RILB	78 76 59 57 64 64 54 58	Archie Reese (13) Dwaine Board (11) Willie Harper (13) Dan Bunz (8) Jack Reynolds (4) Jack Reynolds (9) Craig Puki (4) Keena Turner (13)	LCB RCB SS FS Offer WR	42 21 27 22 22 1se 87	Ronnie Lott (9) Eric Wright (7) Carlton Williamson (8) Dwight Hicks (9) 1983 Dwight Clark (12)	WR 87 LT 77 LG 68 C 56 RG 51 RT 71	Dwight Clark (14) Bubba Paris (16) John Ayers (16) Fred Quillan (16) Randy Cross (14) Keith Fahnhorst (16)
RB RB Defe	19 32 36 33 38 nse 78 72 74	Scott Bull (5) O.J. Simpson (10) Paul Hofer (6) Greg Boykin (8) Bob Ferrell (8) Archie Reese (12) Cleveland Elam (4) Jimmy Webb (16)	RB RB Defe	17 16 36 47 35 49 nse 4 -	Steve DeBerg (9) Joe Montana (7) Paul Hofer (6) Don Woods (5) Lenvil Elliott (3) Earl Cooper (16) - 3 alignment— ees 1 – 10, 13, 16)	NT RE LOLB LILB RILB ROLE LCB	78 76 59 57 64 64 54 58 42	Archie Reese (13) Dwaine Board (11) Willie Harper (13) Dan Bunz (8) Jack Reynolds (4) Jack Reynolds (9) Craig Puki (4) Keena Turner (13) Ronnie Lott (13)	LCB RCB SS FS Offer WR LT	42 21 27 22 22 1se 87 77	Ronnie Lott (9) Eric Wright (7) Carlton Williamson (8) Dwight Hicks (9) 1983 Dwight Clark (12) Bubba Paris (16)	WR 87 LT 77 LG 68 C 56 RG 51 RT 71 TE 81	Dwight Clark (14) Bubba Paris (16) John Ayers (16) Fred Quillan (16) Randy Cross (14) Keith Fahnhorst (16) Russ Francis (15)
RB RB Defel LE LT RT	19 32 36 33 38 nse 78 72 74 75	Scott Bull (5) O.J. Simpson (10) Paul Hofer (6) Greg Boykin (8) Bob Ferrell (8) Archie Reese (12) Cleveland Elam (4) Jimmy Webb (16) Ed Galigher (15)	RB RB Defe	17 16 36 47 35 49 nse 4 - (<i>Gam</i>	Steve DeBerg (9) Joe Montana (7) Paul Hofer (6) Don Woods (5) Lenvil Elliott (3) Earl Cooper (16) - 3 alignment— es 1 - 10, 13, 16) Jimmy Webb (5)	NT RE LOLB LILB RILB ROLE LCB RCB	78 76 59 57 64 64 54 8 58 42 21	Archie Reese (13) Dwaine Board (11) Willie Harper (13) Dan Bunz (8) Jack Reynolds (4) Jack Reynolds (9) Craig Puki (4) Keena Turner (13) Ronnie Lott (13) Eric Wright (13)	LCB RCB SS FS Offer WR LT LG	42 21 27 22 22 see 87 77 68	Ronnie Lott (9) Eric Wright (7) Carlton Williamson (8) Dwight Hicks (9) 1983 Dwight Clark (12) Bubba Paris (16) John Ayers (16)	WR 87 LT 77 LG 68 C 56 RG 51 RT 71 TE 81 WR 88	7 Dwight Clark (14) 8 Bubba Paris (16) 9 John Ayers (16) 9 Fred Quillan (16) 9 Randy Cross (14) 9 Keith Fahnhorst (16) 9 Russ Francis (15) 9 Freddie Solomon (12)
RB RB Defe	19 32 36 33 38 nse 78 72 74 75 86	Scott Bull (5) O.J. Simpson (10) Paul Hofer (6) Greg Boykin (8) Bob Ferrell (8) Archie Reese (12) Cleveland Elam (4) Jimmy Webb (16) Ed Galigher (15) Cedrick Hardman (16)	RB RB Defe	17 16 36 47 35 49 nse 4 - (<i>Gam</i> 74 79	Steve DeBerg (9) Joe Montana (7) Paul Hofer (6) Don Woods (5) Lenvil Elliott (3) Earl Cooper (16) - 3 alignment— ees 1 - 10, 13, 16) Jimmy Webb (5) Jim Stuckey (5)	NT RE LOLB LILB RILB ROLE LCB RCB SS	78 76 59 57 64 64 54 54 21 27	Archie Reese (13) Dwaine Board (11) Willie Harper (13) Dan Bunz (8) Jack Reynolds (4) Jack Reynolds (9) Craig Puki (4) Keena Turner (13) Ronnie Lott (13) Eric Wright (13) Carlton Williamson (13)	LCB RCB SS FS Offer WR LT LG C	42 21 27 22 22 see 87 77 68 56	Ronnie Lott (9) Eric Wright (7) Carlton Williamson (8) Dwight Hicks (9) 1983 Dwight Clark (12) Bubba Paris (16) John Ayers (16) Fred Quillan (15)	WR 87 LT 77 LG 68 C 56 RG 51 RT 71 TE 81 WR 88	7 Dwight Clark (14) 8 Bubba Paris (16) 9 John Ayers (16) 9 Fred Quillan (16) 9 Randy Cross (14) 9 Keith Fahnhorst (16) 9 Russ Francis (15) 9 Freddie Solomon (12) 9 Jerry Rice (4)
RB RB Defer LE LT RT RE LLB	19 32 36 33 38 nse 78 72 74 75 86 50	Scott Bull (5) O.J. Simpson (10) Paul Hofer (6) Greg Boykin (8) Bob Ferrell (8) Archie Reese (12) Cleveland Elam (4) Jimmy Webb (16) Ed Galigher (15) Cedrick Hardman (16) Joe Harris (16)	RB Defe	17 16 36 47 35 49 nse 4 - (<i>Gam</i> 74 79 65	Steve DeBerg (9) Joe Montana (7) Paul Hofer (6) Don Woods (5) Lenvil Elliott (3) Earl Cooper (16) - 3 alignment— ees 1 - 10, 13, 16) Jimmy Webb (5) Jim Stuckey (5) Lawrence Pillers (2)	NT RE LOLB LILB RILB ROLE LCB RCB SS FS	78 76 59 57 64 64 54 8 58 42 21 27	Archie Reese (13) Dwaine Board (11) Willie Harper (13) Dan Bunz (8) Jack Reynolds (4) Jack Reynolds (9) Craig Puki (4) Keena Turner (13) Ronnie Lott (13) Eric Wright (13)	LCB RCB SS FS Offer WR LT LG C RG	42 21 27 22 1se 87 77 68 56 51	Ronnie Lott (9) Eric Wright (7) Carlton Williamson (8) Dwight Hicks (9) 1983 Dwight Clark (12) Bubba Paris (16) John Ayers (16) Fred Quillan (15) Randy Cross (15)	WR 87 LT 77 LG 68 C 56 RG 51 RT 71 TE 81 WR 88 80 QB 16	7 Dwight Clark (14) 8 Bubba Paris (16) 9 John Ayers (16) 9 Fred Quillan (16) 9 Randy Cross (14) 9 Keith Fahnhorst (16) 9 Russ Francis (15) 9 Freddie Solomon (12) 9 Jerry Rice (4) 9 Joe Montana (15)
RB RB Defer LE LT RT RE LLB MLB	19 32 36 33 38 nse 78 72 74 75 86 50 57	Scott Bull (5) O.J. Simpson (10) Paul Hofer (6) Greg Boykin (8) Bob Ferrell (8) Archie Reese (12) Cleveland Elam (4) Jimmy Webb (16) Ed Galigher (15) Cedrick Hardman (16) Joe Harris (16) Dan Bunz (16)	RB RB Defe	17 16 36 47 35 49 nse 4 - (Gam 74 79 65 78	Steve DeBerg (9) Joe Montana (7) Paul Hofer (6) Don Woods (5) Lenvil Elliott (3) Earl Cooper (16) - 3 alignment— ees 1 - 10, 13, 16) Jimmy Webb (5) Jim Stuckey (5)	RE LOLB LILB ROLE LCB RCB SS FS Defe	78 76 59 57 64 64 54 8 58 42 21 27 22 nse	Archie Reese (13) Dwaine Board (11) Willie Harper (13) Dan Bunz (8) Jack Reynolds (4) Jack Reynolds (9) Craig Puki (4) Keena Turner (13) Ronnie Lott (13) Eric Wright (13) Carlton Williamson (13) Dwight Hicks (13)	LCB RCB SS FS Offer WR LT LG C RG RT	42 21 27 22 22 1se 87 77 68 56 51 71	Ronnie Lott (9) Eric Wright (7) Carlton Williamson (8) Dwight Hicks (9) 1983 Dwight Clark (12) Bubba Paris (16) John Ayers (16) Fred Quillan (15) Randy Cross (15) Keith Fahnhorst (16)	WR 87 LT 77 LG 68 C 56 RG 51 RT 71 TE 81 WR 88 80 QB 16	7 Dwight Clark (14) 8 Bubba Paris (16) 8 John Ayers (16) 6 Fred Quillan (16) Randy Cross (14) Keith Fahnhorst (16) Russ Francis (15) 8 Freddie Solomon (12) 9 Jerry Rice (4) 1 Joe Montana (15) Matt Cavanaugh (1)
RB RB Defer LE LT RT RE LLB	19 32 36 33 38 nse 78 72 74 75 86 50	Scott Bull (5) O.J. Simpson (10) Paul Hofer (6) Greg Boykin (8) Bob Ferrell (8) Archie Reese (12) Cleveland Elam (4) Jimmy Webb (16) Ed Galigher (15) Cedrick Hardman (16) Joe Harris (16)	RB Defe	17 16 36 47 35 49 nse 4 - (<i>Gam</i> 74 79 65	Steve DeBerg (9) Joe Montana (7) Paul Hofer (6) Don Woods (5) Lenvil Elliott (3) Earl Cooper (16) - 3 alignment— ees 1 – 10, 13, 16) Jimmy Webb (5) Jim Stuckey (5) Lawrence Pillers (2) Archie Reese (12)	RE LOLB LILB ROLE LCB RCB SS FS Defe	78 76 59 57 64 64 54 8 58 42 21 27 22 nse	Archie Reese (13) Dwaine Board (11) Willie Harper (13) Dan Bunz (8) Jack Reynolds (4) Jack Reynolds (9) Craig Puki (4) Keena Turner (13) Ronnie Lott (13) Eric Wright (13) Carlton Williamson (13)	LCB RCB SS FS Offer WR LT LG C RG RT TE	42 21 27 22 22 87 77 68 56 51 71 81	Ronnie Lott (9) Eric Wright (7) Carlton Williamson (8) Dwight Hicks (9) 1983 Dwight Clark (12) Bubba Paris (16) John Ayers (16) Fred Quillan (15) Randy Cross (15) Keith Fahnhorst (16) Russ Francis (14)	WR 87 LT 77 LG 68 C 56 RG 51 TE 81 WR 88 80 QB 16 6	7 Dwight Clark (14) 8 Bubba Paris (16) 8 John Ayers (16) 6 Fred Quillan (16) Randy Cross (14) Keith Fahnhorst (16) Russ Francis (15) 8 Freddie Solomon (12) 9 Jerry Rice (4) 1 Joe Montana (15) Matt Cavanaugh (1) 1 Wendell Tyler (13)
RB RB Defect LE LT RT RE LLB MLB RLB	19 32 36 33 38 nse 78 72 74 75 86 50 57 54	Scott Bull (5) O.J. Simpson (10) Paul Hofer (6) Greg Boykin (8) Bob Ferrell (8) Archie Reese (12) Cleveland Elam (4) Jimmy Webb (16) Ed Galigher (15) Cedrick Hardman (16) Joe Harris (16) Dan Bunz (16) Ed Bradley (15)	RB RB Defe	17 16 36 47 35 49 nse 4 - (<i>Gam</i> 74 79 65 78	Steve DeBerg (9) Joe Montana (7) Paul Hofer (6) Don Woods (5) Lenvil Elliott (3) Earl Cooper (16) - 3 alignment— ees 1 – 10, 13, 16) Jimmy Webb (5) Jim Stuckey (5) Lawrence Pillers (2) Archie Reese (12) Ted Vincent (10)	RE LOLB LILB ROLE LCB RCB SS FS Defer 4 - 3	78 76 59 57 64 64 54 58 42 21 27 22 nse	Archie Reese (13) Dwaine Board (11) Willie Harper (13) Dan Bunz (8) Jack Reynolds (4) Jack Reynolds (9) Craig Puki (4) Keena Turner (13) Ronnie Lott (13) Eric Wright (13) Carlton Williamson (13) Dwight Hicks (13)	LCB RCB SS FS Offer WR LT LG C RG RT TE WR	42 21 27 22 nse 87 77 68 56 51 71 81 88	Ronnie Lott (9) Eric Wright (7) Carlton Williamson (8) Dwight Hicks (9) 1983 Dwight Clark (12) Bubba Paris (16) John Ayers (16) Fred Quillan (15) Randy Cross (15) Keith Fahnhorst (16) Russ Francis (14) Freddie Solomon (11)	WR 87 LT 77 LG 68 C 56 RG 51 TE 81 WR 88 80 QB 16 6 RB 26 RB 33	7 Dwight Clark (14) 8 Bubba Paris (16) 8 John Ayers (16) 6 Fred Quillan (16) Randy Cross (14) Keith Fahnhorst (16) Russ Francis (15) 8 Freddie Solomon (12) 9 Jerry Rice (4) 9 Joe Montana (15) Matt Cavanaugh (1) 9 Wendell Tyler (13) 9 Roger Craig (15)
RB RB Defect LE LT RT RE LLB MLB RLB	19 32 36 33 38 nse 78 72 74 75 86 50 57 54 42	Scott Bull (5) O.J. Simpson (10) Paul Hofer (6) Greg Boykin (8) Bob Ferrell (8) Archie Reese (12) Cleveland Elam (4) Jimmy Webb (16) Ed Galigher (15) Cedrick Hardman (16) Joe Harris (16) Dan Bunz (16) Ed Bradley (15) Anthony Leonard (10)	RB RB Defe LE LT RT	17 16 36 47 35 49 nse 4- (<i>Gam</i> 74 79 65 78 75 65	Steve DeBerg (9) Joe Montana (7) Paul Hofer (6) Don Woods (5) Lenvil Elliott (3) Earl Cooper (16) - 3 alignment— es 1 - 10, 13, 16) Jimmy Webb (5) Jim Stuckey (5) Lawrence Pillers (2) Archie Reese (12) Ted Vincent (10) Lawrence Pillers (2) Jimmy Webb (6) Dwaine Board (3)	RILB ROLE LCB RCB SS FS Defe 4 - 3 LE	78 76 59 57 64 64 54 8 58 42 21 27 22 nse 8 align	Archie Reese (13) Dwaine Board (11) Willie Harper (13) Dan Bunz (8) Jack Reynolds (4) Jack Reynolds (9) Craig Puki (4) Keena Turner (13) Ronnie Lott (13) Eric Wright (13) Carlton Williamson (13) Dwight Hicks (13) mment—(Games 10, 16) Jim Stuckey (3) Archie Reese (3) Lawrence Pillers (2)	LCB RCB SS FS Offer WR LT LG C RG RT TE WR QB	42 21 27 22 22 88 87 77 68 56 51 71 81 88 16	Ronnie Lott (9) Eric Wright (7) Carlton Williamson (8) Dwight Hicks (9) 1983 Dwight Clark (12) Bubba Paris (16) John Ayers (16) Fred Quillan (15) Randy Cross (15) Keith Fahnhorst (16) Russ Francis (14) Freddie Solomon (11) Joe Montana (16)	WR 87 LT 77 LG 68 C 56 RG 51 RT 71 TE 81 WR 88 80 QB 16 RB 26 RB 33 Defense	Dwight Clark (14) Bubba Paris (16) John Ayers (16) Fred Quillan (16) Randy Cross (14) Keith Fahnhorst (16) Russ Francis (15) Freddie Solomon (12) Jerry Rice (4) Joe Montana (15) Matt Cavanaugh (1) Wendell Tyler (13) Roger Craig (15)
RB Defer LE LT RT RE LLB MLB RLB LCB	19 32 36 33 38 nse 78 72 74 75 86 50 57 54 42 49	Scott Bull (5) O.J. Simpson (10) Paul Hofer (6) Greg Boykin (8) Bob Ferrell (8) Archie Reese (12) Cleveland Elam (4) Jimmy Webb (16) Ed Galigher (15) Cedrick Hardman (16) Joe Harris (16) Dan Bunz (16) Ed Bradley (15) Anthony Leonard (10) Vern Roberson (4)	RB RB Defe LE LT RT	17 16 36 47 35 49 nse 4- (Gam 74 79 65 78 75 65 74 76	Steve DeBerg (9) Joe Montana (7) Paul Hofer (6) Don Woods (5) Lenvil Elliott (3) Earl Cooper (16) - 3 alignment— es 1 - 10, 13, 16) Jimmy Webb (5) Jim Stuckey (5) Lawrence Pillers (2) Archie Reese (12) Ted Vincent (10) Lawrence Pillers (2) Jimmy Webb (6)	NT RE LOLB LILB RILB ROLE LCB RCB SS FS Defe 4 – 3 LE LT RT	78 76 59 57 64 64 54 8 8 42 21 27 22 nse 8 align 79	Archie Reese (13) Dwaine Board (11) Willie Harper (13) Dan Bunz (8) Jack Reynolds (4) Jack Reynolds (9) Craig Puki (4) Keena Turner (13) Ronnie Lott (13) Eric Wright (13) Carlton Williamson (13) Dwight Hicks (13) **ment—(Games 10, 16) Jim Stuckey (3) Archie Reese (3) Lawrence Pillers (2) Dwaine Board (1)	LCB RCB SS FS Offer WR LT LG C RG RT TE WR QB RB	42 21 27 22 ISSE 87 77 68 56 51 71 81 88 16 26	Ronnie Lott (9) Eric Wright (7) Carlton Williamson (8) Dwight Hicks (9) 1983 Dwight Clark (12) Bubba Paris (16) John Ayers (16) Fred Quillan (15) Randy Cross (15) Keith Fahnhorst (16) Russ Francis (14) Freddie Solomon (11) Joe Montana (16) Wendell Tyler (15)	WR 87 LT 77 LG 68 C 56 RG 51 RT 71 TE 81 WR 88 CQB 16 RB 26 RB 33 Defense LE 72	Dwight Clark (14) Bubba Paris (16) John Ayers (16) Fred Quillan (16) Randy Cross (14) Keith Fahnhorst (16) Russ Francis (15) Freddie Solomon (12) Jerry Rice (4) Joe Montana (15) Matt Cavanaugh (1) Wendell Tyler (13) Roger Craig (15)
RB RB Defect LE LT RT RE LLB MLB RLB LCB RCB SS	19 32 36 33 38 nse 78 72 74 75 86 50 57 54 42 49 22	Scott Bull (5) O.J. Simpson (10) Paul Hofer (6) Greg Boykin (8) Bob Ferrell (8) Archie Reese (12) Cleveland Elam (4) Jimmy Webb (16) Ed Galigher (15) Cedrick Hardman (16) Joe Harris (16) Dan Bunz (16) Ed Bradley (15) Anthony Leonard (10) Vern Roberson (4) Eddie Lewis (16) Chuck Crist (9) Bob Jury (7)	RB RB Defe LE LT RT	17 16 36 47 35 49 nse 4- (<i>Gam</i> 74 79 65 78 75 65 74 76 65 59	Steve DeBerg (9) Joe Montana (7) Paul Hofer (6) Don Woods (5) Lenvil Elliott (3) Earl Cooper (16) - 3 alignment— es 1 - 10, 13, 16) Jimmy Webb (5) Jim Stuckey (5) Lawrence Pillers (2) Archie Reese (12) Ted Vincent (10) Lawrence Pillers (2) Jimmy Webb (6) Dwaine Board (3) Lawrence Pillers (2) Willie Harper (9)	NT RE LOLB LILB ROLE LCB RCB SS FS Defe 4 – 3 LE LT RT	78 76 76 59 57 64 64 54 58 42 21 27 22 nse 8 aligr 79 78 65 76 74	Archie Reese (13) Dwaine Board (11) Willie Harper (13) Dan Bunz (8) Jack Reynolds (4) Jack Reynolds (9) Craig Puki (4) Keena Turner (13) Ronnie Lott (13) Eric Wright (13) Carlton Williamson (13) Dwight Hicks (13) mment—(Games 10, 16) Jim Stuckey (3) Archie Reese (3) Lawrence Pillers (2) Dwaine Board (1) Jimmy Webb (3)	LCB RCB SS FS Offer WR LT LG C RG RT TE WR QB	42 21 27 22 ISE 87 77 68 56 51 71 81 88 16 26 33	Ronnie Lott (9) Eric Wright (7) Carlton Williamson (8) Dwight Hicks (9) 1983 Dwight Clark (12) Bubba Paris (16) John Ayers (16) Fred Quillan (15) Randy Cross (15) Keith Fahnhorst (16) Russ Francis (14) Freddie Solomon (11) Joe Montana (16) Wendell Tyler (15) Roger Craig (12)	WR 87 LT 77 LG 68 C 56 RG 51 RT 71 TE 81 WR 88 QB 16 RB 26 RB 33 Defeuse LE 72	Dwight Clark (14) Bubba Paris (16) John Ayers (16) Fred Quillan (16) Randy Cross (14) Keith Fahnhorst (16) Russ Francis (15) Freddie Solomon (12) Jerry Rice (4) Joe Montana (15) Matt Cavanaugh (1) Wendell Tyler (13) Roger Craig (15) Jeff Stover (11)
RB RB Defect LE LT RT RE LLB MLB RLB LCB	19 32 36 33 38 nse 78 72 74 75 86 50 57 54 42 49 22 24	Scott Bull (5) O.J. Simpson (10) Paul Hofer (6) Greg Boykin (8) Bob Ferrell (8) Archie Reese (12) Cleveland Elam (4) Jimmy Webb (16) Ed Galigher (15) Cedrick Hardman (16) Joe Harris (16) Dan Bunz (16) Ed Bradley (15) Anthony Leonard (10) Vern Roberson (4) Eddie Lewis (16) Chuck Crist (9)	RB Defe LE LT RT RE	17 16 36 47 35 49 nse 4- (Gam 74 79 65 78 75 65 74 76	Steve DeBerg (9) Joe Montana (7) Paul Hofer (6) Don Woods (5) Lenvil Elliott (3) Earl Cooper (16) - 3 alignment— es 1 - 10, 13, 16) Jimmy Webb (5) Jim Stuckey (5) Lawrence Pillers (2) Archie Reese (12) Ted Vincent (10) Lawrence Pillers (2) Jimmy Webb (6) Dwaine Board (3) Lawrence Pillers (2)	NT RE LOLB LILB RILB ROLE LCB RCB SS FS Defe 4 – 3 LE LT RT	78 76 59 57 64 64 54 58 42 21 27 22 nse 8 aligr 79 78 65 76	Archie Reese (13) Dwaine Board (11) Willie Harper (13) Dan Bunz (8) Jack Reynolds (4) Jack Reynolds (9) Craig Puki (4) Keena Turner (13) Ronnie Lott (13) Eric Wright (13) Carlton Williamson (13) Dwight Hicks (13) mment—(Games 10, 16) Jim Stuckey (3) Archie Reese (3) Lawrence Pillers (2) Dwaine Board (1) Jimmy Webb (3) Jack Reynolds (2)	LCB RCB SS FS Offer WR LT LG C RG RT TE WR QB RB RB	42 21 27 22 Ise 87 77 68 56 51 71 81 88 16 26 33 30	Ronnie Lott (9) Eric Wright (7) Carlton Williamson (8) Dwight Hicks (9) 1983 Dwight Clark (12) Bubba Paris (16) John Ayers (16) Fred Quillan (15) Randy Cross (15) Keith Fahnhorst (16) Russ Francis (14) Freddie Solomon (11) Joe Montana (16) Wendell Tyler (15)	WR 87 LT 77 LG 68 C 56 RG 51 RT 71 TE 81 WR 88 QB 16 RB 26 RB 33 Defense LE 72 NT 95	Dwight Clark (14) Bubba Paris (16) John Ayers (16) Fred Quillan (16) Randy Cross (14) Keith Fahnhorst (16) Russ Francis (15) Freddie Solomon (12) Jerry Rice (4) Joe Montana (15) Matt Cavanaugh (1) Wendell Tyler (13) Roger Craig (15) Jeff Stover (11) John Harty (4) Michael Carter (9)
RB RB Defect LE LT RT RE LLB MLB RLB LCB RCB SS	19 32 36 33 38 nse 78 72 74 75 86 50 57 54 42 49 22 24 26	Scott Bull (5) O.J. Simpson (10) Paul Hofer (6) Greg Boykin (8) Bob Ferrell (8) Archie Reese (12) Cleveland Elam (4) Jimmy Webb (16) Ed Galigher (15) Cedrick Hardman (16) Joe Harris (16) Dan Bunz (16) Ed Bradley (15) Anthony Leonard (10) Vern Roberson (4) Eddie Lewis (16) Chuck Crist (9) Bob Jury (7)	RB Defe LE LT RT RE	17 16 36 47 35 49 nse 4- (Gam 74 79 65 78 75 65 74 76 65 59 58	Steve DeBerg (9) Joe Montana (7) Paul Hofer (6) Don Woods (5) Lenvil Elliott (3) Earl Cooper (16) - 3 alignment— es 1 - 10, 13, 16) Jimmy Webb (5) Jim Stuckey (5) Lawrence Pillers (2) Archie Reese (12) Ted Vincent (10) Lawrence Pillers (2) Jimmy Webb (6) Dwaine Board (3) Lawrence Pillers (2) Willie Harper (9)	NT RE LOLB LILB ROLE LCB RCB SS FS Defe 4 – 3 LE LT RT	78 76 76 59 57 64 64 54 58 42 21 27 22 nse 8 aligr 79 78 65 76 74	Archie Reese (13) Dwaine Board (11) Willie Harper (13) Dan Bunz (8) Jack Reynolds (4) Jack Reynolds (9) Craig Puki (4) Keena Turner (13) Ronnie Lott (13) Eric Wright (13) Carlton Williamson (13) Dwight Hicks (13) **ment—(Games 10, 16) Jim Stuckey (3) Archie Reese (3) Lawrence Pillers (2) Dwaine Board (1) Jimmy Webb (3) Jack Reynolds (2) Willie Harper (1)	LCB RCB SS FS Offer WR LT LG C RG RT TE WR QB RB RB	42 21 27 22 Ise 87 77 68 56 51 71 81 88 16 26 33 30 nse	Ronnie Lott (9) Eric Wright (7) Carlton Williamson (8) Dwight Hicks (9) 1983 Dwight Clark (12) Bubba Paris (16) John Ayers (16) Fred Quillan (15) Randy Cross (15) Keith Fahnhorst (16) Russ Francis (14) Freddie Solomon (11) Joe Montana (16) Wendell Tyler (15) Roger Craig (12) Bill Ring (4)	WR 87 LT 77 LG 68 C 56 RG 51 RT 71 TE 81 WR 88 QB 16 RB 26 RB 33 Defeuse LE 72 NT 95	Dwight Clark (14) Bubba Paris (16) John Ayers (16) Fred Quillan (16) Randy Cross (14) Keith Fahnhorst (16) Russ Francis (15) Freddie Solomon (12) Jerry Rice (4) Joe Montana (15) Matt Cavanaugh (1) Wendell Tyler (13) Roger Craig (15) Jeff Stover (11) John Harty (4) Michael Carter (9) Manu Tuiasosopo (7)
RB RB Defect LE LT RT RE LLB MLB RLB LCB RCB SS	19 32 36 33 38 nse 78 72 74 75 86 50 57 54 42 49 22 24 26 49	Scott Bull (5) O.J. Simpson (10) Paul Hofer (6) Greg Boykin (8) Bob Ferrell (8) Archie Reese (12) Cleveland Elam (4) Jimmy Webb (16) Ed Galigher (15) Cedrick Hardman (16) Joe Harris (16) Dan Bunz (16) Ed Bradley (15) Anthony Leonard (10) Vern Roberson (4) Eddie Lewis (16) Chuck Crist (9) Bob Jury (7) Vern Roberson (9)	RB RB Defe LE LT RT RE LLB	17 16 36 47 35 49 nse 4 - (Gam 74 79 65 78 75 65 74 76 65 59 58 55	Steve DeBerg (9) Joe Montana (7) Paul Hofer (6) Don Woods (5) Lenvil Elliott (3) Earl Cooper (16) - 3 alignment— ees 1 - 10, 13, 16) Jimmy Webb (5) Jim Stuckey (5) Lawrence Pillers (2) Archie Reese (12) Ted Vincent (10) Lawrence Pillers (2) Jimmy Webb (6) Dwaine Board (3) Lawrence Pillers (2) Willie Harper (9) Keena Turner (2) Scott Hilton (6) Dan Bunz (6)	NT RE LOLB LILB ROLE LCB RCB SS FS Defe 4 – 3 LE LT RT	78 76 59 57 64 64 54 3 58 42 21 27 22 nse 65 76 74 64 59	Archie Reese (13) Dwaine Board (11) Willie Harper (13) Dan Bunz (8) Jack Reynolds (4) Jack Reynolds (9) Craig Puki (4) Keena Turner (13) Ronnie Lott (13) Eric Wright (13) Carlton Williamson (13) Dwight Hicks (13) mment—(Games 10, 16) Jim Stuckey (3) Archie Reese (3) Lawrence Pillers (2) Dwaine Board (1) Jimmy Webb (3) Jack Reynolds (2) Willie Harper (1) Craig Puki (1)	LCB RCB SS FS Offer WR LT LG C RG RT TE WR QB RB RB RB	42 21 27 22 Inse 87 77 68 56 51 71 81 88 16 26 33 30 Inse 65	Ronnie Lott (9) Eric Wright (7) Carlton Williamson (8) Dwight Hicks (9) 1983 Dwight Clark (12) Bubba Paris (16) John Ayers (16) Fred Quillan (15) Randy Cross (15) Keith Fahnhorst (16) Russ Francis (14) Freddie Solomon (11) Joe Montana (16) Wendell Tyler (15) Roger Craig (12) Bill Ring (4) Lawrence Pillers (13)	WR 87 LT 77 LG 68 C 56 RG 51 RT 71 TE 81 WR 88 QB 16 RB 26 RB 33 Defeuse LE 72 NT 95 RE 76	Dwight Clark (14) Bubba Paris (16) John Ayers (16) Fred Quillan (16) Randy Cross (14) Keith Fahnhorst (16) Russ Francis (15) Freddie Solomon (12) Jerry Rice (4) Joe Montana (15) Matt Cavanaugh (1) Wendell Tyler (13) Roger Craig (15) Jeff Stover (11) John Harty (4) Michael Carter (9) Manu Tuiasosopo (7) Dwaine Board (16)
RB RB Defect LE LT RT RE LLB MLB RLB LCB RCB SS	19 32 36 33 38 nse 78 72 74 75 86 50 57 54 42 49 22 24 26 49	Scott Bull (5) O.J. Simpson (10) Paul Hofer (6) Greg Boykin (8) Bob Ferrell (8) Archie Reese (12) Cleveland Elam (4) Jimmy Webb (16) Ed Galigher (15) Cedrick Hardman (16) Joe Harris (16) Dan Bunz (16) Ed Bradley (15) Anthony Leonard (10) Vern Roberson (4) Eddie Lewis (16) Chuck Crist (9) Bob Jury (7) Vern Roberson (9)	RB RB Defe LE LT RT RE LLB MLB RLB	17 16 36 47 35 49 nse 4- (Gam 74 79 65 78 75 65 74 76 65 59 58 55 57	Steve DeBerg (9) Joe Montana (7) Paul Hofer (6) Don Woods (5) Lenvil Elliott (3) Earl Cooper (16) - 3 alignment— les 1 - 10, 13, 16) Jimmy Webb (5) Jim Stuckey (5) Lawrence Pillers (2) Archie Reese (12) Ted Vincent (10) Lawrence Pillers (2) Jimmy Webb (6) Dwaine Board (3) Lawrence Pillers (2) Willie Harper (9) Keena Turner (2) Scott Hilton (6) Dan Bunz (6) Bobby Leopold (12)	NT RE LOLB LILB ROLE LCB RCB RCB SS FS Defee 4 – 3 LE LT RT	78 76 59 57 64 64 54 3 58 42 21 27 22 nse 8 align 79 78 65 76 74 64 59 54	Archie Reese (13) Dwaine Board (11) Willie Harper (13) Dan Bunz (8) Jack Reynolds (4) Jack Reynolds (9) Craig Puki (4) Keena Turner (13) Ronnie Lott (13) Eric Wright (13) Carlton Williamson (13) Dwight Hicks (13) mment—(Games 10, 16) Jim Stuckey (3) Archie Reese (3) Lawrence Pillers (2) Dwaine Board (1) Jimmy Webb (3) Jack Reynolds (2) Willie Harper (1) Craig Puki (1) Bobby Leopold (1)	LCB RCB SS FS Offer WR LT LG C RG RT TE WR QB RB RB RB	42 21 27 22 87 77 68 56 51 71 81 88 16 26 33 30 nse 65 67	Ronnie Lott (9) Eric Wright (7) Carlton Williamson (8) Dwight Hicks (9) 1983 Dwight Clark (12) Bubba Paris (16) John Ayers (16) Fred Quillan (15) Randy Cross (15) Keith Fahnhorst (16) Russ Francis (14) Freddie Solomon (11) Joe Montana (16) Wendell Tyler (15) Roger Craig (12) Bill Ring (4) Lawrence Pillers (13) Pete Kugler (16)	WR 87 LT 77 LG 68 C 56 RG 51 RT 71 TE 81 WR 88 QB 16 RB 26 RB 33 Defense LE 72 NT 95 RE 76 LOLB 90	Dwight Clark (14) Bubba Paris (16) John Ayers (16) Fred Quillan (16) Randy Cross (14) Keith Fahnhorst (16) Russ Francis (15) Freddie Solomon (12) Jerry Rice (4) Joe Montana (15) Matt Cavanaugh (1) Wendell Tyler (13) Roger Craig (15) Jeff Stover (11) John Harty (4) Michael Carter (9) Manu Tuiasosopo (7) Dwaine Board (16) Todd Shell (12)
RB RB Defel LE LT RT RE LLB MLB RCB SS FS	19 32 36 33 38 nse 78 72 74 75 86 50 57 54 42 49 22 24 26 49 24	Scott Bull (5) O.J. Simpson (10) Paul Hofer (6) Greg Boykin (8) Bob Ferrell (8) Archie Reese (12) Cleveland Elam (4) Jimmy Webb (16) Ed Galigher (15) Cedrick Hardman (16) Joe Harris (16) Dan Bunz (16) Ed Bradley (15) Anthony Leonard (10) Vern Roberson (4) Eddie Lewis (16) Chuck Crist (9) Bob Jury (7) Vern Roberson (9) Chuck Crist (6)	RB RB Defe LE LT RT RE LLB	17 16 36 47 35 49 nse 4- (Gam 74 79 65 78 75 65 74 76 65 59 58 55 57 52 46	Steve DeBerg (9) Joe Montana (7) Paul Hofer (6) Don Woods (5) Lenvil Elliott (3) Earl Cooper (16) - 3 alignment— es 1 - 10, 13, 16) Jimmy Webb (5) Jim Stuckey (5) Lawrence Pillers (2) Archie Reese (12) Ted Vincent (10) Lawrence Pillers (2) Jimmy Webb (6) Dwaine Board (3) Lawrence Pillers (2) Willie Harper (9) Keena Turner (2) Scott Hilton (6) Dan Bunz (6) Bobby Leopold (12) Melvin Morgan (5)	NT RE LOLB LILB RILB ROLE LCB SS FS Defel 4 - 3 LE LT RT RE LLB MLB	78 76 59 57 64 64 54 3 58 42 21 27 22 nse 8 align 79 78 65 76 74 64 59 54 52 64	Archie Reese (13) Dwaine Board (11) Willie Harper (13) Dan Bunz (8) Jack Reynolds (4) Jack Reynolds (9) Craig Puki (4) Keena Turner (13) Ronnie Lott (13) Eric Wright (13) Carlton Williamson (13) Dwight Hicks (13) mment—(Games 10, 16) Jim Stuckey (3) Archie Reese (3) Lawrence Pillers (2) Dwaine Board (1) Jimmy Webb (3) Jack Reynolds (2) Willie Harper (1) Craig Puki (1) Bobby Leopold (1) Jack Reynolds (1)	LCB RCB SS FS Offer WR LT LG C RG RT TE WR QB RB RB RB	42 21 27 22 Inse 87 77 68 56 51 71 81 88 16 26 33 30 Inse 65 67 76	Ronnie Lott (9) Eric Wright (7) Carlton Williamson (8) Dwight Hicks (9) 1983 Dwight Clark (12) Bubba Paris (16) John Ayers (16) Fred Quillan (15) Randy Cross (15) Keith Fahnhorst (16) Russ Francis (14) Freddie Solomon (11) Joe Montana (16) Wendell Tyler (15) Roger Craig (12) Bill Ring (4) Lawrence Pillers (13) Pete Kugler (16) Dwaine Board (13)	WR 87 LT 77 LG 68 C 56 RG 51 RT 71 TE 81 WR 88 QB 16 RB 26 RB 33 Defeuse LE 72 NT 95 RE 76	Dwight Clark (14) Bubba Paris (16) John Ayers (16) Fred Quillan (16) Randy Cross (14) Keith Fahnhorst (16) Russ Francis (15) Freddie Solomon (12) Jerry Rice (4) Joe Montana (15) Matt Cavanaugh (1) Wendell Tyler (13) Roger Craig (15) Jeff Stover (11) John Harty (4) Michael Carter (9) Manu Tuiasosopo (7) Dwaine Board (16) Todd Shell (12) Milt McColl (4)
RB RB Defect LE LT RT RE LLB MLB RLB LCB RCB SS	19 32 36 33 38 nse 78 72 74 75 86 50 57 54 42 49 22 24 26 49 24	Scott Bull (5) O.J. Simpson (10) Paul Hofer (6) Greg Boykin (8) Bob Ferrell (8) Archie Reese (12) Cleveland Elam (4) Jimmy Webb (16) Ed Galigher (15) Cedrick Hardman (16) Joe Harris (16) Dan Bunz (16) Ed Bradley (15) Anthony Leonard (10) Vern Roberson (4) Eddie Lewis (16) Chuck Crist (9) Bob Jury (7) Vern Roberson (9) Chuck Crist (6)	RB RB Defe LE LT RT RE LLB MLB RLB	17 16 36 47 35 49 nse 4- (Gam 74 79 65 78 75 65 74 76 65 59 58 55 57 52 46 28	Steve DeBerg (9) Joe Montana (7) Paul Hofer (6) Don Woods (5) Lenvil Elliott (3) Earl Cooper (16) - 3 alignment— es 1 - 10, 13, 16) Jimmy Webb (5) Jim Stuckey (5) Lawrence Pillers (2) Archie Reese (12) Ted Vincent (10) Lawrence Pillers (2) Jimmy Webb (6) Dwaine Board (3) Lawrence Pillers (2) Willie Harper (9) Keena Turner (2) Scott Hilton (6) Dan Bunz (6) Bobby Leopold (12) Melvin Morgan (5) Charles Cornelius (5)	NT RE LOLB LILB ROLE LCB RCB RCB SS FS Defee 4 – 3 LE LT RT	78 76 59 57 64 64 54 3 58 42 21 27 22 nse 65 76 74 64 59 54 52 64 58	Archie Reese (13) Dwaine Board (11) Willie Harper (13) Dan Bunz (8) Jack Reynolds (4) Jack Reynolds (9) Craig Puki (4) Keena Turner (13) Ronnie Lott (13) Eric Wright (13) Carlton Williamson (13) Dwight Hicks (13) mment—(Games 10, 16) Jim Stuckey (3) Archie Reese (3) Lawrence Pillers (2) Dwaine Board (1) Jimmy Webb (3) Jack Reynolds (2) Willie Harper (1) Craig Puki (1) Bobby Leopold (1) Jack Reynolds (1) Keena Turner (1)	LCB RCB SS FS Offer WR LT LG C RG RT TE WR QB RB RB RB NT RE LOLB	42 21 27 22 87 77 68 56 51 71 81 88 16 26 33 30 nse 65 67 76	Ronnie Lott (9) Eric Wright (7) Carlton Williamson (8) Dwight Hicks (9) 1983 Dwight Clark (12) Bubba Paris (16) John Ayers (16) Fred Quillan (15) Randy Cross (15) Keith Fahnhorst (16) Russ Francis (14) Freddie Solomon (11) Joe Montana (16) Wendell Tyler (15) Roger Craig (12) Bill Ring (4) Lawrence Pillers (13) Pete Kugler (16)	WR 87 LT 77 LG 68 C 56 RG 51 RT 71 TE 81 WR 88 QB 16 RB 26 RB 33 Defense LE 72 NT 95 RE 76 LOLB 90	Dwight Clark (14) Bubba Paris (16) John Ayers (16) Fred Quillan (16) Randy Cross (14) Keith Fahnhorst (16) Russ Francis (15) Freddie Solomon (12) Jerry Rice (4) Joe Montana (15) Matt Cavanaugh (1) Wendell Tyler (13) Roger Craig (15) Jeff Stover (11) John Harty (4) Michael Carter (9) Manu Tuiasosopo (7) Dwaine Board (16) Todd Shell (12) Milt McColl (4) Riki Ellison (16)
RB RB Defel LE LT RT RE LLB MLB RLB LCB RCB SS FS	19 32 36 33 38 78 72 74 75 56 50 57 54 42 24 26 49 24	Scott Bull (5) O.J. Simpson (10) Paul Hofer (6) Greg Boykin (8) Bob Ferrell (8) Archie Reese (12) Cleveland Elam (4) Jimmy Webb (16) Ed Galigher (15) Cedrick Hardman (16) Joe Harris (16) Dan Bunz (16) Ed Bradley (15) Anthony Leonard (10) Vern Roberson (4) Eddie Lewis (16) Chuck Crist (9) Bob Jury (7) Vern Roberson (9) Chuck Crist (6)	RB RB Defe LE LT RT RE LLB MLB RLB	17 16 36 47 35 49 nse 4 - (Gam 74 79 65 78 75 65 74 76 65 59 58 55 57 52 46 28 29	Steve DeBerg (9) Joe Montana (7) Paul Hofer (6) Don Woods (5) Lenvil Elliott (3) Earl Cooper (16) - 3 alignment— es 1 - 10, 13, 16) Jimmy Webb (5) Jim Stuckey (5) Lawrence Pillers (2) Archie Reese (12) Ted Vincent (10) Lawrence Pillers (2) Jimmy Webb (6) Dwaine Board (3) Lawrence Pillers (2) Willie Harper (9) Keena Turner (2) Scott Hilton (6) Dan Bunz (6) Bobby Leopold (12) Melvin Morgan (5) Charles Cornelius (5) Gerard Williams (1)	NT RE LOLB LILB RILB ROLE LCB SS FS Defel 4 - 3 LE LT RT RE LLB MLB	78 76 59 57 64 64 54 3 58 42 21 27 22 nse 65 76 74 64 59 54 52 64 58 59	Archie Reese (13) Dwaine Board (11) Willie Harper (13) Dan Bunz (8) Jack Reynolds (4) Jack Reynolds (9) Craig Puki (4) Keena Turner (13) Ronnie Lott (13) Eric Wright (13) Carlton Williamson (13) Dwight Hicks (13) mment—(Games 10, 16) Jim Stuckey (3) Archie Reese (3) Lawrence Pillers (2) Dwaine Board (1) Jimmy Webb (3) Jack Reynolds (2) Willie Harper (1) Craig Puki (1) Bobby Leopold (1) Jack Reynolds (1) Keena Turner (1) Willie Harper (1)	LCB RCB SS FS Offer WR LT LG C RG RT TE WR QB RB RB RB NT RE LOLB	42 21 27 22 87 77 68 56 51 71 81 88 16 26 33 30 nse 65 67 76 59 50	Ronnie Lott (9) Eric Wright (7) Carlton Williamson (8) Dwight Hicks (9) 1983 Dwight Clark (12) Bubba Paris (16) John Ayers (16) Fred Quillan (15) Randy Cross (15) Keith Fahnhorst (16) Russ Francis (14) Freddie Solomon (11) Joe Montana (16) Wendell Tyler (15) Roger Craig (12) Bill Ring (4) Lawrence Pillers (13) Pete Kugler (16) Dwaine Board (13) Willie Harper (16)	WR 87 LT 77 LG 68 C 56 RG 51 RT 71 TE 81 WR 88 QB 16 RB 26 RB 26 RB 33 Defense LE 72 75 NT 95 RE 76 LOLB 90 LILB 50	Dwight Clark (14) Bubba Paris (16) John Ayers (16) Fred Quillan (16) Randy Cross (14) Keith Fahnhorst (16) Russ Francis (15) Freddie Solomon (12) Jerry Rice (4) Joe Montana (15) Matt Cavanaugh (1) Wendell Tyler (13) Roger Craig (15) Jeff Stover (11) John Harty (4) Michael Carter (9) Manu Tuiasosopo (7) Dwaine Board (16) Todd Shell (12) Milt McColl (4) Riki Ellison (16) Michael Walter (13)
RB RB Defel LE LT RT RE LLB MLB RLB LCB RCB SS FS	19 32 36 33 38 78 72 74 75 56 50 57 54 42 24 26 49 24	Scott Bull (5) O.J. Simpson (10) Paul Hofer (6) Greg Boykin (8) Bob Ferrell (8) Archie Reese (12) Cleveland Elam (4) Jimmy Webb (16) Ed Galigher (15) Cedrick Hardman (16) Joe Harris (16) Dan Bunz (16) Ed Bradley (15) Anthony Leonard (10) Vern Roberson (4) Eddie Lewis (16) Chuck Crist (9) Bob Jury (7) Vern Roberson (9) Chuck Crist (6)	RB RB Defe LE LT RT RE LLB MLB RLB LCB	17 16 36 47 35 49 nse 4 - (Gam 74 79 65 78 75 65 74 76 65 59 58 55 57 52 46 28 29 26	Steve DeBerg (9) Joe Montana (7) Paul Hofer (6) Don Woods (5) Lenvil Elliott (3) Earl Cooper (16) - 3 alignment— ees 1 - 10, 13, 16) Jimmy Webb (5) Jim Stuckey (5) Lawrence Pillers (2) Archie Reese (12) Ted Vincent (10) Lawrence Pillers (2) Jimmy Webb (6) Dwaine Board (3) Lawrence Pillers (2) Willie Harper (9) Keena Turner (2) Scott Hilton (6) Dan Bunz (6) Bobby Leopold (12) Melvin Morgan (5) Charles Cornelius (5) Gerard Williams (1) Ray Rhodes (1)	NT RE LOLB LILB ROLE LCB RCB SS FS Defe 4 – 3 LE LT RT RE LLB	78 76 59 57 64 64 54 3 58 42 21 27 22 nse 65 76 74 64 59 54 52 64 58 59 52	Archie Reese (13) Dwaine Board (11) Willie Harper (13) Dan Bunz (8) Jack Reynolds (4) Jack Reynolds (9) Craig Puki (4) Keena Turner (13) Ronnie Lott (13) Eric Wright (13) Carlton Williamson (13) Dwight Hicks (13) mment—(Games 10, 16) Jim Stuckey (3) Archie Reese (3) Lawrence Pillers (2) Dwaine Board (1) Jimmy Webb (3) Jack Reynolds (2) Willie Harper (1) Craig Puki (1) Bobby Leopold (1) Jack Reynolds (1) Keena Turner (1) Willie Harper (1) Bobby Leopold (1)	LCB RCB SS FS Offer WR LT LG C RG RT TE WR QB RB RB RB Defet LE NT RE LOLB LILB	42 21 27 22 87 77 68 56 51 71 81 88 16 26 33 30 nse 65 67 76 65 65 65 65 65 65 65 65 65 65 65 65 65	Ronnie Lott (9) Eric Wright (7) Carlton Williamson (8) Dwight Hicks (9) 1983 Dwight Clark (12) Bubba Paris (16) John Ayers (16) Fred Quillan (15) Randy Cross (15) Keith Fahnhorst (16) Russ Francis (14) Freddie Solomon (11) Joe Montana (16) Wendell Tyler (15) Roger Craig (12) Bill Ring (4) Lawrence Pillers (13) Pete Kugler (16) Dwaine Board (13) Willie Harper (16) Riki Ellison (14)	WR 87 LT 77 LG 68 C 56 RG 51 RT 71 TE 81 WR 88 QB 16 RB 26 RB 26 RB 33 Defe□=== LE 72 75 NT 95 RE 76 LOLB 90 RILB 50 RILB 50	Dwight Clark (14) Bubba Paris (16) John Ayers (16) Fred Quillan (16) Randy Cross (14) Keith Fahnhorst (16) Russ Francis (15) Freddie Solomon (12) Jerry Rice (4) Joe Montana (15) Matt Cavanaugh (1) Wendell Tyler (13) Roger Craig (15) Jeff Stover (11) John Harty (4) Michael Carter (9) Manu Tuiasosopo (7) Dwaine Board (16) Todd Shell (12) Milt McColl (4) Riki Ellison (16) Michael Walter (13) Keena Turner (16) Ronnie Lott (10)
RB RB Defel LE LT RT RE LLB MLB RCB SS FS Offer WR	19 32 36 33 38 nse 72 74 75 56 50 57 54 42 24 26 49 24 24 24 88 87	Scott Bull (5) O.J. Simpson (10) Paul Hofer (6) Greg Boykin (8) Bob Ferrell (8) Archie Reese (12) Cleveland Elam (4) Jimmy Webb (16) Ed Galigher (15) Cedrick Hardman (16) Joe Harris (16) Dan Bunz (16) Ed Bradley (15) Anthony Leonard (10) Vern Roberson (4) Eddie Lewis (16) Chuck Crist (9) Bob Jury (7) Vern Roberson (9) Chuck Crist (6) 1979 Freddie Solomon (8) Dwight Clark (4)	RB RB Defe LE LT RT RE LLB MLB RLB	17 16 36 47 35 49 nse 4 - (Gam 74 79 65 78 75 65 74 76 65 59 58 55 57 52 46 28 29 26 44	Steve DeBerg (9) Joe Montana (7) Paul Hofer (6) Don Woods (5) Lenvil Elliott (3) Earl Cooper (16) - 3 alignment— ees 1 - 10, 13, 16) Jimmy Webb (5) Jim Stuckey (5) Lawrence Pillers (2) Archie Reese (12) Ted Vincent (10) Lawrence Pillers (2) Jimmy Webb (6) Dwaine Board (3) Lawrence Pillers (2) Willie Harper (9) Keena Turner (2) Scott Hilton (6) Dan Bunz (6) Bobby Leopold (12) Melvin Morgan (5) Charles Cornelius (5) Gerard Williams (1) Ray Rhodes (1) Charles Johnson (10)	RILB ROLE LCB RCB SS FS Defe 4 - 3 LE LT RT RE LLB MLB LCB	78 76 59 57 64 64 54 3 58 42 21 27 22 nse 65 76 74 64 59 54 52 64 58 59 52 42	Archie Reese (13) Dwaine Board (11) Willie Harper (13) Dan Bunz (8) Jack Reynolds (4) Jack Reynolds (9) Craig Puki (4) Keena Turner (13) Ronnie Lott (13) Eric Wright (13) Carlton Williamson (13) Dwight Hicks (13) mment—(Games 10, 16) Jim Stuckey (3) Archie Reese (3) Lawrence Pillers (2) Dwaine Board (1) Jimmy Webb (3) Jack Reynolds (2) Willie Harper (1) Craig Puki (1) Bobby Leopold (1) Jack Reynolds (1) Keena Turner (1) Willie Harper (1) Bobby Leopold (1) Ronnie Lott (3)	LCB RCB SS FS Offer WR LT LG C RG RT TE WR QB RB RB RB LE NT RE LOLB LILB RILB	42 21 27 22 87 77 68 56 51 71 81 88 16 26 33 30 nse 65 67 76 65 65 65 65 65 65 65 65 65 65 65 65 65	Ronnie Lott (9) Eric Wright (7) Carlton Williamson (8) Dwight Hicks (9) 1983 Dwight Clark (12) Bubba Paris (16) John Ayers (16) Fred Quillan (15) Randy Cross (15) Keith Fahnhorst (16) Russ Francis (14) Freddie Solomon (11) Joe Montana (16) Wendell Tyler (15) Roger Craig (12) Bill Ring (4) Lawrence Pillers (13) Pete Kugler (16) Dwaine Board (13) Willie Harper (16) Riki Ellison (14) Jack Reynolds (13)	WR 87 LT 77 LG 68 C 56 RG 51 RT 71 TE 81 WR 88 QB 16 RB 26 RB 33 Defense LE 72 75 NT 95 78 RE 76 LOLB 90 ROLB 58	Dwight Clark (14) Bubba Paris (16) John Ayers (16) Fred Quillan (16) Randy Cross (14) Keith Fahnhorst (16) Russ Francis (15) Freddie Solomon (12) Jerry Rice (4) Joe Montana (15) Matt Cavanaugh (1) Wendell Tyler (13) Roger Craig (15) Jeff Stover (11) John Harty (4) Michael Carter (9) Manu Tuiasosopo (7) Dwaine Board (16) Todd Shell (12) Milt McColl (4) Riki Ellison (16) Michael Walter (13) Keena Turner (16) Ronnie Lott (10)
RB RB Defel LE LT RT RE LLB MLB RCB SS FS Offer WR	19 32 36 33 38 nse 72 74 75 50 57 54 42 24 26 49 24 24 24 25 88 87 67	Scott Bull (5) O.J. Simpson (10) Paul Hofer (6) Greg Boykin (8) Bob Ferrell (8) Archie Reese (12) Cleveland Elam (4) Jimmy Webb (16) Ed Galigher (15) Cedrick Hardman (16) Joe Harris (16) Dan Bunz (16) Ed Bradley (15) Anthony Leonard (10) Vern Roberson (4) Eddie Lewis (16) Chuck Crist (9) Bob Jury (7) Vern Roberson (9) Chuck Crist (6) 1979 Freddie Solomon (8) Dwight Clark (4) Ron Singleton (15)	RB RB Defe LE LT RT RE LLB MLB RLB LCB	17 16 36 47 35 49 nse 4-(Gam 74 79 65 78 75 65 74 76 65 59 58 55 57 52 46 28 29 26 44 26	Steve DeBerg (9) Joe Montana (7) Paul Hofer (6) Don Woods (5) Lenvil Elliott (3) Earl Cooper (16) - 3 alignment— ees 1 - 10, 13, 16) Jimmy Webb (5) Jim Stuckey (5) Lawrence Pillers (2) Archie Reese (12) Ted Vincent (10) Lawrence Pillers (2) Jimmy Webb (6) Dwaine Board (3) Lawrence Pillers (2) Willie Harper (9) Keena Turner (2) Scott Hilton (6) Dan Bunz (6) Bobby Leopold (12) Melvin Morgan (5) Charles Cornelius (5) Gerard Williams (1) Ray Rhodes (1) Charles Johnson (10) Ray Rhodes (2)	RILB ROLE LCB RCB SS FS Defe 4 - 3 LE LT RT RE LLB MLB LCB RCB RCB	78 76 59 57 64 64 58 42 21 27 22 nse 8 aligr 79 78 65 76 74 64 59 54 52 64 58 59 54 52 64 54 54 54 54 54 54 54 54 54 54 54 54 54	Archie Reese (13) Dwaine Board (11) Willie Harper (13) Dan Bunz (8) Jack Reynolds (4) Jack Reynolds (9) Craig Puki (4) Keena Turner (13) Ronnie Lott (13) Eric Wright (13) Carlton Williamson (13) Dwight Hicks (13) mment—(Games 10, 16) Jim Stuckey (3) Archie Reese (3) Lawrence Pillers (2) Dwaine Board (1) Jimmy Webb (3) Jack Reynolds (2) Willie Harper (1) Craig Puki (1) Bobby Leopold (1) Jack Reynolds (1) Keena Turner (1) Willie Harper (1) Bobby Leopold (1) Ronnie Lott (3) Eric Wright (3)	LCB RCB SS FS Offer WR LT LG C RG RT TE WR QB RB RB RB LE NT RE LOLB LILB RILB ROLE	42 21 27 22 87 77 68 56 51 71 81 88 16 26 33 30 86 65 67 76 65 65 65 65 65 65 65 65 65 65 65 65 65	Ronnie Lott (9) Eric Wright (7) Carlton Williamson (8) Dwight Hicks (9) 1983 Dwight Clark (12) Bubba Paris (16) John Ayers (16) Fred Quillan (15) Randy Cross (15) Keith Fahnhorst (16) Russ Francis (14) Freddie Solomon (11) Joe Montana (16) Wendell Tyler (15) Roger Craig (12) Bill Ring (4) Lawrence Pillers (13) Pete Kugler (16) Dwaine Board (13) Willie Harper (16) Riki Ellison (14) Jack Reynolds (13) Keena Turner (14)	WR 87 LT 77 LG 68 C 56 RG 51 TE 81 WR 88 QB 16 RB 26 RB 26 RB 33 Defense LE 72 75 NT 95 78 RE 76 LOLB 90 ROLB 58 LUB 50 ROLB 58 LUB 50 ROLB 58 LUB 42	Dwight Clark (14) Bubba Paris (16) John Ayers (16) Fred Quillan (16) Randy Cross (14) Keith Fahnhorst (16) Russ Francis (15) Freddie Solomon (12) Jerry Rice (4) Joe Montana (15) Matt Cavanaugh (1) Wendell Tyler (13) Roger Craig (15) Jeff Stover (11) John Harty (4) Michael Carter (9) Manu Tuiasosopo (7) Dwaine Board (16) Todd Shell (12) Milt McColl (4) Riki Ellison (16) Michael Walter (13) Keena Turner (16) Ronnie Lott (10)
RB RB Defel LE LT RT RE LLB MLB RCB SS FS Offer WR LT LG	19 32 36 33 38 72 74 75 56 50 57 54 42 24 26 49 24 24 24	Scott Bull (5) O.J. Simpson (10) Paul Hofer (6) Greg Boykin (8) Bob Ferrell (8) Archie Reese (12) Cleveland Elam (4) Jimmy Webb (16) Ed Galigher (15) Cedrick Hardman (16) Joe Harris (16) Dan Bunz (16) Ed Bradley (15) Anthony Leonard (10) Vern Roberson (4) Eddie Lewis (16) Chuck Crist (9) Bob Jury (7) Vern Roberson (9) Chuck Crist (6) 1979 Freddie Solomon (8) Dwight Clark (4) Ron Singleton (15) John Ayers (16) Fred Quillan (16) Randy Cross (16)	RB RB Defe LE LT RT RE LLB MLB RLB LCB	17 16 36 47 35 49 nse 4-(Gam 74 79 65 78 75 65 74 76 65 59 58 55 57 52 46 28 29 26 44 26 33	Steve DeBerg (9) Joe Montana (7) Paul Hofer (6) Don Woods (5) Lenvil Elliott (3) Earl Cooper (16) - 3 alignment— ees 1 - 10, 13, 16) Jimmy Webb (5) Jim Stuckey (5) Lawrence Pillers (2) Archie Reese (12) Ted Vincent (10) Lawrence Pillers (2) Jimmy Webb (6) Dwaine Board (3) Lawrence Pillers (2) Willie Harper (9) Keena Turner (2) Scott Hilton (6) Dan Bunz (6) Bobby Leopold (12) Melvin Morgan (5) Charles Cornelius (5) Gerard Williams (1) Ray Rhodes (1) Charles Johnson (10) Ray Rhodes (2) Ricky Churchman (11)	RILB ROLE LCB RCB SS FS Defe 4 - 3 LE LT RT RE LLB MLB LCB RCB SS SS SS RE LCB LT RT RT RE LLB LCB RCB SS	78 76 59 57 64 64 58 42 21 27 22 nse 8 aligr 79 78 65 76 74 64 59 54 52 64 58 59 52 42 21 27 22 27 22 27 22 24 24 25 26 27 27 27 27 27 27 27 27 27 27 27 27 27	Archie Reese (13) Dwaine Board (11) Willie Harper (13) Dan Bunz (8) Jack Reynolds (4) Jack Reynolds (9) Craig Puki (4) Keena Turner (13) Ronnie Lott (13) Eric Wright (13) Carlton Williamson (13) Dwight Hicks (13) mment—(Games 10, 16) Jim Stuckey (3) Archie Reese (3) Lawrence Pillers (2) Dwaine Board (1) Jimmy Webb (3) Jack Reynolds (2) Willie Harper (1) Craig Puki (1) Bobby Leopold (1) Jack Reynolds (1) Keena Turner (1) Willie Harper (1) Bobby Leopold (1) Ronnie Lott (3) Eric Wright (3) Carlton Williamson (3)	LCB RCB SS FS Offer WR LT LG C RG RT TE WR QB RB RB RB LLE NT RE LOLB LILB RILB ROLE LCB	42 21 27 22 87 77 68 56 51 71 81 88 16 26 33 30 85 65 67 76 65 65 65 65 65 65 65 65 65 65 65 65 65	Ronnie Lott (9) Eric Wright (7) Carlton Williamson (8) Dwight Hicks (9) 1983 Dwight Clark (12) Bubba Paris (16) John Ayers (16) Fred Quillan (15) Randy Cross (15) Keith Fahnhorst (16) Russ Francis (14) Freddie Solomon (11) Joe Montana (16) Wendell Tyler (15) Roger Craig (12) Bill Ring (4) Lawrence Pillers (13) Pete Kugler (16) Dwaine Board (13) Willie Harper (16) Riki Ellison (14) Jack Reynolds (13) Keena Turner (14) Ronnie Lott (12) Eric Wright (15) Carlton Williamson (8)	WR 87 LT 77 LG 68 C 56 RG 51 RT 71 TE 81 WR 88 QB 16 RB 26 RB 26 RB 27 T5 NT 95 78 RE 76 LOLB 90 RILB 50 RILB	Dwight Clark (14) Bubba Paris (16) John Ayers (16) Fred Quillan (16) Randy Cross (14) Keith Fahnhorst (16) Freddie Solomon (12) Jerry Rice (4) Joe Montana (15) Matt Cavanaugh (1) Wendell Tyler (13) Roger Craig (15) Jeff Stover (11) John Harty (4) Michael Carter (9) Manu Tuiasosopo (7) Dwaine Board (16) Todd Shell (12) Milt McColl (4) Riki Ellison (16) Michael Walter (13) Keena Turner (16) Ronnie Lott (10) Dwight Hicks (6) Eric Wright (16) Carlton Williamson (16)
RB RB Defel LE LT RT RE LLB MLB RCB SS FS Offer WR LT LG C RG RT	19 32 36 33 38 nse 72 74 75 54 42 24 24 24 24 24 26 49 24 24 56 67 68 57 67 68 57 67 67 67 67 67 67 67 67 67 67 67 67 67	Scott Bull (5) O.J. Simpson (10) Paul Hofer (6) Greg Boykin (8) Bob Ferrell (8) Archie Reese (12) Cleveland Elam (4) Jimmy Webb (16) Ed Galigher (15) Cedrick Hardman (16) Joe Harris (16) Dan Bunz (16) Ed Bradley (15) Anthony Leonard (10) Vern Roberson (4) Eddie Lewis (16) Chuck Crist (9) Bob Jury (7) Vern Roberson (9) Chuck Crist (6) 1979 Freddie Solomon (8) Dwight Clark (4) Ron Singleton (15) John Ayers (16) Fred Quillan (16) Randy Cross (16) Keith Fahnhorst (16)	RB RB Defe LE LT RT RE LLB MLB RLB LCB RCB	17 16 36 47 35 49 nse 4-(Gam 74 79 65 78 75 65 74 76 65 59 58 55 57 52 46 28 29 26 44 26 33 26	Steve DeBerg (9) Joe Montana (7) Paul Hofer (6) Don Woods (5) Lenvil Elliott (3) Earl Cooper (16) - 3 alignment— ees 1 - 10, 13, 16) Jimmy Webb (5) Jim Stuckey (5) Lawrence Pillers (2) Archie Reese (12) Ted Vincent (10) Lawrence Pillers (2) Jimmy Webb (6) Dwaine Board (3) Lawrence Pillers (2) Willie Harper (9) Keena Turner (2) Scott Hilton (6) Dan Bunz (6) Bobby Leopold (12) Melvin Morgan (5) Charles Cornelius (5) Gerard Williams (1) Ray Rhodes (1) Charles Johnson (10) Ray Rhodes (2) Ricky Churchman (11) Ray Rhodes (1)	RILB ROLE LCB RCB SS FS Defe 4 - 3 LE LT RT RE LLB MLB LCB RCB RCB	78 76 59 57 64 64 58 42 21 27 22 nse 8 aligr 79 78 65 76 74 64 59 54 52 64 58 59 54 52 64 54 54 54 54 54 54 54 54 54 54 54 54 54	Archie Reese (13) Dwaine Board (11) Willie Harper (13) Dan Bunz (8) Jack Reynolds (4) Jack Reynolds (9) Craig Puki (4) Keena Turner (13) Ronnie Lott (13) Eric Wright (13) Carlton Williamson (13) Dwight Hicks (13) mment—(Games 10, 16) Jim Stuckey (3) Archie Reese (3) Lawrence Pillers (2) Dwaine Board (1) Jimmy Webb (3) Jack Reynolds (2) Willie Harper (1) Craig Puki (1) Bobby Leopold (1) Jack Reynolds (1) Keena Turner (1) Willie Harper (1) Bobby Leopold (1) Ronnie Lott (3) Eric Wright (3)	LCB RCB SS FS Offer WR LT LG C RG RT TE WR QB RB RB RB LLE NT RE LOLB LILB RILB ROLE LCB RCB	42 21 27 22 87 77 68 56 51 71 81 88 16 26 33 30 nse 65 67 76 65 65 67 76 68 59 69 69 69 69 69 69 69 69 69 69 69 69 69	Ronnie Lott (9) Eric Wright (7) Carlton Williamson (8) Dwight Hicks (9) 1983 Dwight Clark (12) Bubba Paris (16) John Ayers (16) Fred Quillan (15) Randy Cross (15) Keith Fahnhorst (16) Russ Francis (14) Freddie Solomon (11) Joe Montana (16) Wendell Tyler (15) Roger Craig (12) Bill Ring (4) Lawrence Pillers (13) Pete Kugler (16) Dwaine Board (13) Willie Harper (16) Riki Ellison (14) Jack Reynolds (13) Keena Turner (14) Ronnie Lott (12) Eric Wright (15) Carlton Williamson (8) Rick Gervais (5)	WR 87 LT 77 LG 68 C 56 RG 51 RT 71 TE 81 WR 88 QB 16 RB 26 RB 26 RB 27 T5 NT 95 T8 RE 76 LOLB 90 FOLB 58 LCB 42 RCB 21 SS 27 FS 22	Dwight Clark (14) Bubba Paris (16) John Ayers (16) Fred Quillan (16) Randy Cross (14) Keith Fahnhorst (16) Freddie Solomon (12) Jerry Rice (4) Joe Montana (15) Matt Cavanaugh (1) Wendell Tyler (13) Roger Craig (15) Jeff Stover (11) John Harty (4) Michael Carter (9) Manu Tuiasosopo (7) Dwaine Board (16) Todd Shell (12) Milt McColl (4) Riki Ellison (16) Michael Walter (13) Keena Turner (16) Ronnie Lott (10) Dwight Hicks (6) Eric Wright (16) Carlton Williamson (16) Dwight Hicks (10)
RB RB Defel LE LT RT RE LLB MLB RCB SS FS Offer WR LT LG C RG RT TE	19 32 36 33 38 nse 78 72 74 75 54 42 24 26 49 24 24 26 88 87 67 68 56 51 71 81	Scott Bull (5) O.J. Simpson (10) Paul Hofer (6) Greg Boykin (8) Bob Ferrell (8) Archie Reese (12) Cleveland Elam (4) Jimmy Webb (16) Ed Galigher (15) Cedrick Hardman (16) Joe Harris (16) Dan Bunz (16) Ed Bradley (15) Anthony Leonard (10) Vern Roberson (4) Eddie Lewis (16) Chuck Crist (9) Bob Jury (7) Vern Roberson (9) Chuck Crist (6) 1979 Freddie Solomon (8) Dwight Clark (4) Ron Singleton (15) John Ayers (16) Fred Quillan (16) Randy Cross (16) Keith Fahnhorst (16) Ken MacAfee (12)	RB RB Defe LE LT RT RE LLB MLB RCB SS FS	17 16 36 47 35 49 nse 4-(Gam 74 79 65 78 75 65 74 76 65 59 58 55 57 52 46 28 29 26 44 26 33 26 22	Steve DeBerg (9) Joe Montana (7) Paul Hofer (6) Don Woods (5) Lenvil Elliott (3) Earl Cooper (16) - 3 alignment— ees 1 - 10, 13, 16) Jimmy Webb (5) Jim Stuckey (5) Lawrence Pillers (2) Archie Reese (12) Ted Vincent (10) Lawrence Pillers (2) Jimmy Webb (6) Dwaine Board (3) Lawrence Pillers (2) Willie Harper (9) Keena Turner (2) Scott Hilton (6) Dan Bunz (6) Bobby Leopold (12) Melvin Morgan (5) Charles Cornelius (5) Gerard Williams (1) Ray Rhodes (1) Charles Johnson (10) Ray Rhodes (2) Ricky Churchman (11)	RILB ROLE LCB RCB SS FS Defe 4 - 3 LE LT RT RE LLB MLB LCB RCB SS SS SS RE LCB LT RT RT RE LLB LCB RCB SS	78 76 59 57 64 64 58 42 21 27 22 nse 8 aligr 79 78 65 76 74 64 59 54 52 64 58 59 52 42 21 27 22 27 22 27 22 24 24 25 26 27 27 27 27 27 27 27 27 27 27 27 27 27	Archie Reese (13) Dwaine Board (11) Willie Harper (13) Dan Bunz (8) Jack Reynolds (4) Jack Reynolds (9) Craig Puki (4) Keena Turner (13) Ronnie Lott (13) Eric Wright (13) Carlton Williamson (13) Dwight Hicks (13) mment—(Games 10, 16) Jim Stuckey (3) Archie Reese (3) Lawrence Pillers (2) Dwaine Board (1) Jimmy Webb (3) Jack Reynolds (2) Willie Harper (1) Craig Puki (1) Bobby Leopold (1) Jack Reynolds (1) Keena Turner (1) Willie Harper (1) Bobby Leopold (1) Ronnie Lott (3) Eric Wright (3) Carlton Williamson (3)	LCB RCB SS FS Offer WR LT LG C RG RT TE WR QB RB RB RB LLE NT RE LOLB LILB RILB ROLE LCB SS	42 21 27 22 87 77 68 56 51 71 81 88 16 26 33 30 65 67 76 65 65 67 76 68 59 50 64 42 21 27 24 45	Ronnie Lott (9) Eric Wright (7) Carlton Williamson (8) Dwight Hicks (9) 1983 Dwight Clark (12) Bubba Paris (16) John Ayers (16) Fred Quillan (15) Randy Cross (15) Keith Fahnhorst (16) Russ Francis (14) Freddie Solomon (11) Joe Montana (16) Wendell Tyler (15) Roger Craig (12) Bill Ring (4) Lawrence Pillers (13) Pete Kugler (16) Dwaine Board (13) Willie Harper (16) Riki Ellison (14) Jack Reynolds (13) Keena Turner (14) Ronnie Lott (12) Eric Wright (15) Carlton Williamson (8) Rick Gervais (5) Bobby Leopold (2)	WR 87 LT 77 LG 68 C 56 RG 51 RT 71 TE 81 WR 88 QB 16 RB 26 RB 26 RB 27 T5 NT 95 78 RE 76 LOLB 90 RILB 50 RILB	Dwight Clark (14) Bubba Paris (16) John Ayers (16) Fred Quillan (16) Randy Cross (14) Keith Fahnhorst (16) Russ Francis (15) Freddie Solomon (12) Jerry Rice (4) Joe Montana (15) Matt Cavanaugh (1) Wendell Tyler (13) Roger Craig (15) Jeff Stover (11) John Harty (4) Michael Carter (9) Manu Tuiasosopo (7) Dwaine Board (16) Todd Shell (12) Milt McColl (4) Riki Ellison (16) Michael Walter (13) Keena Turner (16) Ronnie Lott (10) Dwight Hicks (6) Eric Wright (16) Carlton Williamson (16) Dwight Hicks (10)
RB RB Defel LE LT RT RE LLB MLB RCB SS FS Offer WR LT LG C RG RT TE WR	19 32 36 33 38 nse 72 74 75 54 42 24 24 24 24 26 49 24 24 88 87 67 68 57 68 57 67 68 57 67 68 57 67 68 67 67 67 67 67 67 67 67 67 67 67 67 67	Scott Bull (5) O.J. Simpson (10) Paul Hofer (6) Greg Boykin (8) Bob Ferrell (8) Archie Reese (12) Cleveland Elam (4) Jimmy Webb (16) Ed Galigher (15) Cedrick Hardman (16) Joe Harris (16) Dan Bunz (16) Ed Bradley (15) Anthony Leonard (10) Vern Roberson (4) Eddie Lewis (16) Chuck Crist (9) Bob Jury (7) Vern Roberson (9) Chuck Crist (6) 1979 Freddie Solomon (8) Dwight Clark (4) Ron Singleton (15) John Ayers (16) Fred Quillan (16) Randy Cross (16) Keith Fahnhorst (16) Ken MacAfee (12) Mike Shumann (14)	RB RB Defe LE LT RT RE LLB MLB RLB LCB SS FS Defe	17 16 36 47 35 49 nse 4- (Gam 74 79 65 78 75 65 74 76 65 59 58 55 57 52 46 28 29 26 44 26 33 26 22 nse	Steve DeBerg (9) Joe Montana (7) Paul Hofer (6) Don Woods (5) Lenvil Elliott (3) Earl Cooper (16) - 3 alignment— ees 1 - 10, 13, 16) Jimmy Webb (5) Jim Stuckey (5) Lawrence Pillers (2) Archie Reese (12) Ted Vincent (10) Lawrence Pillers (2) Jimmy Webb (6) Dwaine Board (3) Lawrence Pillers (2) Willie Harper (9) Keena Turner (2) Scott Hilton (6) Dan Bunz (6) Bobby Leopold (12) Melvin Morgan (5) Charles Cornelius (5) Gerard Williams (1) Ray Rhodes (1) Charles Johnson (10) Ray Rhodes (2) Ricky Churchman (11) Ray Rhodes (1) Dwight Hicks (12)	RILB ROLE LCB RCB SS FS Defe 4 - 3 LE LT RT RE LLB MLB LCB RCB SS SS SS RE LCB LT RT RT RE LLB LCB RCB SS	78 76 59 57 64 64 58 42 21 27 22 nse 8 aligr 79 78 65 76 74 64 59 54 52 64 58 59 52 42 21 27 22 27 22 27 22 24 24 25 26 27 27 27 27 27 27 27 27 27 27 27 27 27	Archie Reese (13) Dwaine Board (11) Willie Harper (13) Dan Bunz (8) Jack Reynolds (4) Jack Reynolds (9) Craig Puki (4) Keena Turner (13) Ronnie Lott (13) Eric Wright (13) Carlton Williamson (13) Dwight Hicks (13) mment—(Games 10, 16) Jim Stuckey (3) Archie Reese (3) Lawrence Pillers (2) Dwaine Board (1) Jimmy Webb (3) Jack Reynolds (2) Willie Harper (1) Craig Puki (1) Bobby Leopold (1) Jack Reynolds (1) Keena Turner (1) Willie Harper (1) Bobby Leopold (1) Ronnie Lott (3) Eric Wright (3) Carlton Williamson (3)	LCB RCB SS FS Offer WR LT LG C RG RT TE WR QB RB RB RB LLE NT RE LOLB LILB RILB ROLE LCB RCB	42 21 27 22 87 77 68 56 51 71 81 88 16 26 33 30 nse 65 67 76 65 65 67 76 68 59 69 69 69 69 69 69 69 69 69 69 69 69 69	Ronnie Lott (9) Eric Wright (7) Carlton Williamson (8) Dwight Hicks (9) 1983 Dwight Clark (12) Bubba Paris (16) John Ayers (16) Fred Quillan (15) Randy Cross (15) Keith Fahnhorst (16) Russ Francis (14) Freddie Solomon (11) Joe Montana (16) Wendell Tyler (15) Roger Craig (12) Bill Ring (4) Lawrence Pillers (13) Pete Kugler (16) Dwaine Board (13) Willie Harper (16) Riki Ellison (14) Jack Reynolds (13) Keena Turner (14) Ronnie Lott (12) Eric Wright (15) Carlton Williamson (8) Rick Gervais (5)	WR 87 LT 77 LG 68 C 56 RG 51 RT 71 TE 81 WR 88 QB 16 RB 26 RB 26 RB 27 T5 NT 95 T8 RE 76 LOLB 90 FOLB 58 LCB 42 RCB 21 SS 27 FS 22	Dwight Clark (14) Bubba Paris (16) John Ayers (16) Fred Quillan (16) Randy Cross (14) Keith Fahnhorst (16) Freddie Solomon (12) Jerry Rice (4) Joe Montana (15) Matt Cavanaugh (1) Wendell Tyler (13) Roger Craig (15) Jeff Stover (11) John Harty (4) Michael Carter (9) Manu Tuiasosopo (7) Dwaine Board (16) Todd Shell (12) Milt McColl (4) Riki Ellison (16) Michael Walter (13) Keena Turner (16) Ronnie Lott (10) Dwight Hicks (6) Eric Wright (16) Carlton Williamson (16) Dwight Hicks (10)
RB RB Defel LE LT RT RE LLB MLB RCB SS FS Offer WR LT LG C RG RT TE	19 32 36 33 38 nse 78 72 74 75 54 42 24 26 49 24 24 26 88 87 67 68 56 51 71 81	Scott Bull (5) O.J. Simpson (10) Paul Hofer (6) Greg Boykin (8) Bob Ferrell (8) Archie Reese (12) Cleveland Elam (4) Jimmy Webb (16) Ed Galigher (15) Cedrick Hardman (16) Joe Harris (16) Dan Bunz (16) Ed Bradley (15) Anthony Leonard (10) Vern Roberson (4) Eddie Lewis (16) Chuck Crist (9) Bob Jury (7) Vern Roberson (9) Chuck Crist (6) 1979 Freddie Solomon (8) Dwight Clark (4) Ron Singleton (15) John Ayers (16) Fred Quillan (16) Randy Cross (16) Keith Fahnhorst (16) Ken MacAfee (12)	RB RB Defe LE LT RT RE LLB MLB RLB LCB SS FS Defe	17 16 36 47 35 49 nse 4- (Gam 74 79 65 78 75 65 74 76 65 59 58 55 57 52 46 28 29 26 44 26 33 26 22 nse	Steve DeBerg (9) Joe Montana (7) Paul Hofer (6) Don Woods (5) Lenvil Elliott (3) Earl Cooper (16) - 3 alignment— ees 1 - 10, 13, 16) Jimmy Webb (5) Jim Stuckey (5) Lawrence Pillers (2) Archie Reese (12) Ted Vincent (10) Lawrence Pillers (2) Jimmy Webb (6) Dwaine Board (3) Lawrence Pillers (2) Willie Harper (9) Keena Turner (2) Scott Hilton (6) Dan Bunz (6) Bobby Leopold (12) Melvin Morgan (5) Charles Cornelius (5) Gerard Williams (1) Ray Rhodes (1) Charles Johnson (10) Ray Rhodes (2) Ricky Churchman (11) Ray Rhodes (1)	RILB ROLE LCB RCB SS FS Defe 4 - 3 LE LT RT RE LLB MLB LCB RCB SS SS SS RE LCB LT RT RT RE LLB LCB RCB SS	78 76 59 57 64 64 58 42 21 27 22 nse 8 aligr 79 78 65 76 74 64 59 54 52 64 58 59 52 42 21 27 22 27 22 27 22 24 24 25 26 27 27 27 27 27 27 27 27 27 27 27 27 27	Archie Reese (13) Dwaine Board (11) Willie Harper (13) Dan Bunz (8) Jack Reynolds (4) Jack Reynolds (9) Craig Puki (4) Keena Turner (13) Ronnie Lott (13) Eric Wright (13) Carlton Williamson (13) Dwight Hicks (13) mment—(Games 10, 16) Jim Stuckey (3) Archie Reese (3) Lawrence Pillers (2) Dwaine Board (1) Jimmy Webb (3) Jack Reynolds (2) Willie Harper (1) Craig Puki (1) Bobby Leopold (1) Jack Reynolds (1) Keena Turner (1) Willie Harper (1) Bobby Leopold (1) Ronnie Lott (3) Eric Wright (3) Carlton Williamson (3)	LCB RCB SS FS Offer WR LT LG C RG RT TE WR QB RB RB RB LLE NT RE LOLB LILB RILB ROLE LCB SS	42 21 27 22 87 77 68 56 51 71 81 88 16 26 33 30 65 67 76 65 65 67 76 68 59 50 64 42 21 27 24 45	Ronnie Lott (9) Eric Wright (7) Carlton Williamson (8) Dwight Hicks (9) 1983 Dwight Clark (12) Bubba Paris (16) John Ayers (16) Fred Quillan (15) Randy Cross (15) Keith Fahnhorst (16) Russ Francis (14) Freddie Solomon (11) Joe Montana (16) Wendell Tyler (15) Roger Craig (12) Bill Ring (4) Lawrence Pillers (13) Pete Kugler (16) Dwaine Board (13) Willie Harper (16) Riki Ellison (14) Jack Reynolds (13) Keena Turner (14) Ronnie Lott (12) Eric Wright (15) Carlton Williamson (8) Rick Gervais (5) Bobby Leopold (2)	WR 87 LT 77 LG 68 C 56 RG 51 RT 71 TE 81 WR 88 QB 16 RB 26 RB 26 RB 27 T5 NT 95 T8 RE 76 LOLB 90 FOLB 58 LCB 42 RCB 21 SS 27 FS 22	Dwight Clark (14) Bubba Paris (16) John Ayers (16) Fred Quillan (16) Randy Cross (14) Keith Fahnhorst (16) Freddie Solomon (12) Jerry Rice (4) Joe Montana (15) Matt Cavanaugh (1) Wendell Tyler (13) Roger Craig (15) Jeff Stover (11) John Harty (4) Michael Carter (9) Manu Tuiasosopo (7) Dwaine Board (16) Todd Shell (12) Milt McColl (4) Riki Ellison (16) Michael Walter (13) Keena Turner (16) Ronnie Lott (10) Dwight Hicks (6) Eric Wright (16) Carlton Williamson (16) Dwight Hicks (10)





× ×	x x x —				`	Y	THE BAY						- x x x x x
	1986	ı	29	Don Griffin (2)	WR	80	Jerry Rice (16)	I	13	Steve Bono (6)	WR	80	Jerry Rice (16)
Offens		RCB	29	Don Griffin (10)	QB	16	Joe Montana (13)	RB	35	Dexter Carter (12)	QB	8	Steve Young (16)
	37 Dwight Clark (14)	SS	49	Jeff Fuller (10)		8	Steve Young (3)		30	Keith Henderson (4)	RB	32	Ricky Watters (13)
LT 7	- , ,	FS	42	Ronnie Lott (12)	RB	33	Roger Craig (16)	RB	44	Tom Rathman (16)	RB	43	Marc Logan (11)
	9 Bruce Collie (7)			` '	RB	44	Tom Rathman (16)	Defe	nse	` '		44	Tom Rathman (4)
	SS John Ayers (14)			1988	Defe	nse		LE	78	Pierce Holt (11)	Defe	ıse	
	66 Fred Quillan (16)	Offe	nce		LE	78	Pierce Holt (10)		96	Dennis Brown (4)	3–4 á	alignn	nent—(Games 1–5, 12)
RG 5	` '	WR	85	Michael Wilson (10)		91	Larry Roberts (5)	NT	95	Michael Carter (13)	LE	96	Dennis Brown (5)
RT 7	- , ,	****	81	Wes Chandler (4)	NT	95	Michael Carter (8)	RE	91	Larry Roberts (9)	NT	94	Dana Stubblefield (4)
TE 8	` '		82	John Taylor (2)		67	Pete Kugler (5)		75	Kevin Fagan (7)		97	Ted Washington (2)
	30 Jerry Rice (15)	LT	74	Steve Wallace (16)	RE	75	Kevin Fagan (15)	LOLE		Charles Haley (14)	RE	97	Ted Washington (2)
QB 1	6 Joe Montana (8)	LG	61	Jesse Sapolu (16)	LOLE		Charles Haley (16)	LILB	59	Keith DeLong (13)		96	Dennis Brown* (1)
g	Jeff Kemp (6)	С	51	Randy Cross (16)	LILB		Matt Millen (9)	RILB		Michael Walter (11)		95	Artie Smith (2)
	5 Mike Moroski (2)	RG	62	Guy McIntyre (12)	RILB	55 99	Jim Fahnhorst (7)	DOI E	90	Darin Jordan (3)	LOLB	75 50	Kevin Fagan (1) Todd Kelly (5)
	28 Joe Cribbs (10)		69	Bruce Collie (4)	ROLE		Michael Walter (16) Keena Turner (12)	ROLE LCB	36	Bill Romanowski (14) Merton Hanks (7)	LULD	72	Mark Thomas (1)
	33 Roger Craig (15)	RT	79	Harris Barton (15)	HOLL	53	Bill Romanowski (4)	LOD	27	Mark Lee (4)	LILB	59	Keith DeLong (2)
Defens		TE	89	Ron Heller (9)	LCB	26	Darryl Pollard (14)		45	Kevin Lewis (3)	LILD	99	Mike Walter (3)
	2 Jeff Stover (6)	WD	86	John Frank (6)	RCB	29	Don Griffin (16)		25	Eric Davis (2)		36	Merton Hanks* (1)
	75 John Harty (5)	WR	80	Jerry Rice (16)	SS	31	Chet Brooks (16)	RCB	29	Don Griffin (16)	RILB	53	Bill Romanowski (6)
	78 Manu Tuiasosopo (3) 76 Dwaine Board (2)	QB	16 8	Joe Montana (13) Steve Young (3)	FS	42	Ronnie Lott (9)	SS	43	Dave Waymer (15)	ROLB	55	John Johnson (4)
	5 Michael Carter (13)	RB	33	Roger Craig (15)		49	Jeff Fuller (5)	FS	22	Todd Bowles (14)		98	Antonio Goss (1)
	'8 Manu Tuiasosopo (3)	RB	44	Tom Rathman (16)							LCB	25	Eric Davis (6)
	'6 Dwaine Board (12)	Defe		ioni natiman (10)			1990			1992	RCB	29	Don Griffin (4)
LOLB 5	` ,	I		nment	Offer	nse		Offe	ıse			26	Mike McGruder (2)
LILB 5	60 Riki Ellison (16)	LE	91	Larry Roberts (14)	WR	82	John Taylor (14)	WR	82	John Taylor (8)	SS	46	Tim McDonald (6)
RILB 5		NT	95	Michael Carter (14)	LT	77	Bubba Paris (16)		88	Mike Sherrard (8)	FS	28	Dana Hall (3)
ROLB 5	8 Keena Turner (16)	RE	75	Kevin Fagan (13)	LG	62	Guy McIntyre (16)	LT	74	Steve Wallace (16)	10 (36	Merton Hanks (3)
	22 Tim McKyer (16)	LOLE		Charles Haley (14)	С	61	Jesse Sapolu (16)	LG	62	Guy McIntyre (16)			changed to 4–3 align– Games 6–11, 13–16)
	9 Don Griffin (15)	LILB		Riki Ellison (12)	RG	79	Harris Barton (16)	С	61	Jesse Sapolu (16)	LE	11 <u>—</u> (1	Dennis Brown (8)
SS 2		RILB		Michael Walter (14)	RT	74	Steve Wallace (16)	RG	67	Roy Foster (16)		95	Artie Smith (1)
FS 4	2 Ronnie Lott (14)	ROLE		Keena Turner (7)	TE	84	Brent Jones (16)	RT	79	Harris Barton (14)		92	Troy Wilson (1)
		l	53	Bill Romanowski (7)	WR	80	Jerry Rice (16)	TE	84	Brent Jones (15)	1.		
	1007	LOD	20	Tim Mollyor (1.4)	ΛD	10		WD	00	Jorny Diog (16)	LT	94	Dana Stubblefield (9)
	1987	LCB	22	Tim McKyer (14)	QB	16 g	Joe Montana (15)	WR OB	80 Ω	Jerry Rice (16)	LI	94 97	Dana Stubblefield (9) Ted Washington (1)
Offens	e	LCB RCB	21	Eric Wright (9)		8	Joe Montana (15) Steve Young (1)	QB	8	Steve Young (16)	RT		
WR 8	e 35 Michael Wilson (8)	RCB	21 29	Eric Wright (9) Don Griffin (5)	QB RB	8 33	Joe Montana (15) Steve Young (1) Roger Craig (12)	QB RB	8 32	Steve Young (16) Ricky Watters (13)		97 97 96	Ted Washington (1) Ted Washington (7) Dennis Brown (2)
WR 8	e 35 Michael Wilson (8) 37 Dwight Clark (3)	RCB SS	21 29 49	Eric Wright (9) Don Griffin (5) Jeff Fuller (14)	RB	8 33 35	Joe Montana (15) Steve Young (1) Roger Craig (12) Dexter Carter (4)	QB	8 32 44	Steve Young (16)	RT	97 97 96 95	Ted Washington (1) Ted Washington (7) Dennis Brown (2) Artie Smith (1)
WR 8	e Bis Michael Wilson (8) Dwight Clark (3) John Taylor (2)	RCB	21 29 49 42	Eric Wright (9) Don Griffin (5)		8 33 35 44	Joe Montana (15) Steve Young (1) Roger Craig (12)	QB RB RB	8 32 44	Steve Young (16) Ricky Watters (13)		97 97 96 95 75	Ted Washington (1) Ted Washington (7) Dennis Brown (2) Artie Smith (1) Kevin Fagan (6)
WR 8 8 LT 7	B Michael Wilson (8) Dwight Clark (3) John Taylor (2) Bubba Paris (10)	SS FS Defe	21 29 49 42 nse	Eric Wright (9) Don Griffin (5) Jeff Fuller (14)	RB RB	8 33 35 44	Joe Montana (15) Steve Young (1) Roger Craig (12) Dexter Carter (4)	QB RB RB Defe	8 32 44 nse	Steve Young (16) Ricky Watters (13) Tom Rathman (15)	RT	97 97 96 95 75 95	Ted Washington (1) Ted Washington (7) Dennis Brown (2) Artie Smith (1) Kevin Fagan (6) Artie Smith (3)
WR 8 8 LT 7 LG 6	Michael Wilson (8) Dwight Clark (3) John Taylor (2) Bubba Paris (10) Jesse Sapolu (9)	SS FS Defe	21 29 49 42 nse	Eric Wright (9) Don Griffin (5) Jeff Fuller (14) Ronnie Lott (12)	RB RB Defe	8 33 35 44 nse	Joe Montana (15) Steve Young (1) Roger Craig (12) Dexter Carter (4) Tom Rathman (16)	QB RB RB Defe LE	8 32 44 nse 78	Steve Young (16) Ricky Watters (13) Tom Rathman (15) Pierce Holt (15)	RT RE	97 97 96 95 75 95 92	Ted Washington (1) Ted Washington (7) Dennis Brown (2) Artie Smith (1) Kevin Fagan (6) Artie Smith (3) Troy Wilson (1)
WR 8 8 8 LT 7 LG 6	But the second of the second o	SS FS Defe 4 – 3 LE LT	21 29 49 42 Inse 3 aligi 91 95	Eric Wright (9) Don Griffin (5) Jeff Fuller (14) Ronnie Lott (12) nment—(Games 4, 14) Larry Roberts (2) Michael Carter (2)	RB RB Defe LE NT	8 33 35 44 nse 78 95 64	Joe Montana (15) Steve Young (1) Roger Craig (12) Dexter Carter (4) Tom Rathman (16) Pierce Holt (16) Michael Carter (13) Jim Burt (3)	QB RB RB Defe LE	8 32 44 nse 78 95 97 75	Steve Young (16) Ricky Watters (13) Tom Rathman (15) Pierce Holt (15) Michael Carter (11) Ted Washington (4) Kevin Fagan (11)	RT	97 97 96 95 75 95 92 55	Ted Washington (1) Ted Washington (7) Dennis Brown (2) Artie Smith (1) Kevin Fagan (6) Artie Smith (3) Troy Wilson (1) John Johnson (4)
WR 8 8 8 LT 7 LG 6 C 5	Bubba Paris (10) Jesse Sapolu (9) Guy McIntyre (3) Randy Cross (8)	SS FS Defe 4 – 3 LE	21 29 49 42 Inse 3 aligi 91 95 92	Eric Wright (9) Don Griffin (5) Jeff Fuller (14) Ronnie Lott (12) mment—(Games 4, 14) Larry Roberts (2) Michael Carter (2) Kevin Lilly (1)	RB RB Defe LE NT RE	8 33 35 44 nse 78 95 64 75	Joe Montana (15) Steve Young (1) Roger Craig (12) Dexter Carter (4) Tom Rathman (16) Pierce Holt (16) Michael Carter (13) Jim Burt (3) Kevin Fagan (16)	QB RB RB Defe LE NT	8 32 44 nse 78 95 97 75 96	Steve Young (16) Ricky Watters (13) Tom Rathman (15) Pierce Holt (15) Michael Carter (11) Ted Washington (4) Kevin Fagan (11) Dennis Brown (3)	RT RE	97 97 96 95 75 95 92 55 53	Ted Washington (1) Ted Washington (7) Dennis Brown (2) Artie Smith (1) Kevin Fagan (6) Artie Smith (3) Troy Wilson (1) John Johnson (4) Bill Romanowski (4)
WR 8 8 8 LT 7 LG 6 C 5	Bubba Paris (10) Jesse Sapolu (9) Guy McIntyre (3) Randy Cross (8)	SS FS Defe 4 – 3 LE LT RT	21 29 49 42 nse 3 aligi 91 95 92 67	Eric Wright (9) Don Griffin (5) Jeff Fuller (14) Ronnie Lott (12) mment—(Games 4, 14) Larry Roberts (2) Michael Carter (2) Kevin Lilly (1) Pete Kugler (1)	RB RB Defe LE NT RE LOLE	8 33 35 44 Inse 78 95 64 75 8 94	Joe Montana (15) Steve Young (1) Roger Craig (12) Dexter Carter (4) Tom Rathman (16) Pierce Holt (16) Michael Carter (13) Jim Burt (3) Kevin Fagan (16) Charles Haley (16)	QB RB RB Defe LE NT	8 32 44 nse 78 95 97 75 96	Steve Young (16) Ricky Watters (13) Tom Rathman (15) Pierce Holt (15) Michael Carter (11) Ted Washington (4) Kevin Fagan (11) Dennis Brown (3) Ted Washington (2)	RT RE	97 97 96 95 75 95 92 55 53	Ted Washington (1) Ted Washington (7) Dennis Brown (2) Artie Smith (1) Kevin Fagan (6) Artie Smith (3) Troy Wilson (1) John Johnson (4) Bill Romanowski (4) Mike Walter (1)
WR 8 8 8 LT 7 LG 6 C 5	But the first series of th	SS FS Defe 4 – 3 LE LT	21 29 49 42 nse 3 aligi 91 95 92 67 96	Eric Wright (9) Don Griffin (5) Jeff Fuller (14) Ronnie Lott (12) mment—(Games 4, 14) Larry Roberts (2) Michael Carter (2) Kevin Lilly (1) Pete Kugler (1) Daniel Stubbs (1)	RB RB Defe LE NT RE LOLE LILB	8 33 35 44 nse 78 95 64 75 8 94 54	Joe Montana (15) Steve Young (1) Roger Craig (12) Dexter Carter (4) Tom Rathman (16) Pierce Holt (16) Michael Carter (13) Jim Burt (3) Kevin Fagan (16) Charles Haley (16) Matt Millen (16)	QB RB RB Defe LE NT RE	8 32 44 nse 78 95 97 75 96 97	Steve Young (16) Ricky Watters (13) Tom Rathman (15) Pierce Holt (15) Michael Carter (11) Ted Washington (4) Kevin Fagan (11) Dennis Brown (3) Ted Washington (2) Tim Harris (14)	RT RE	97 97 96 95 75 95 92 55 53	Ted Washington (1) Ted Washington (7) Dennis Brown (2) Artie Smith (1) Kevin Fagan (6) Artie Smith (3) Troy Wilson (1) John Johnson (4) Bill Romanowski (4) Mike Walter (1) Keith DeLong (1)
WR 8 8 8 8 8 8 8 8 8 8 8 8 8 8 8 8 8 8 8	Dwight Clark (3) Dwight Clark (3) John Taylor (2) Bubba Paris (10) Jesse Sapolu (9) Guy McIntyre (3) Randy Cross (8) Fred Quillan (4) Bruce Collie (8) Randy Cross (4) Harris Barton (9)	SS FS Defe 4 - 3 LE LT RT	21 29 49 42 Inse 3 aligi 91 95 92 67 96 75	Eric Wright (9) Don Griffin (5) Jeff Fuller (14) Ronnie Lott (12) mment—(Games 4, 14) Larry Roberts (2) Michael Carter (2) Kevin Lilly (1) Pete Kugler (1) Daniel Stubbs (1) Kevin Fagan (1)	RB RB Defe LE NT RE LOLE	8 33 35 44 Inse 78 95 64 75 8 94 54 59	Joe Montana (15) Steve Young (1) Roger Craig (12) Dexter Carter (4) Tom Rathman (16) Pierce Holt (16) Michael Carter (13) Jim Burt (3) Kevin Fagan (16) Charles Haley (16) Matt Millen (16) Keith DeLong (13)	QB RB RB Defe LE NT	8 32 44 nse 78 95 97 75 96 97 92 59	Steve Young (16) Ricky Watters (13) Tom Rathman (15) Pierce Holt (15) Michael Carter (11) Ted Washington (4) Kevin Fagan (11) Dennis Brown (3) Ted Washington (2) Tim Harris (14) Keith DeLong (9)	RT RE LLB	97 96 95 75 95 92 55 53 99	Ted Washington (1) Ted Washington (7) Dennis Brown (2) Artie Smith (1) Kevin Fagan (6) Artie Smith (3) Troy Wilson (1) John Johnson (4) Bill Romanowski (4) Mike Walter (1)
WR 8 8 8 8 8 8 8 8 8 8 8 8 8 8 8 8 8 8 8	But the first state of the first	SS FS Defe 4 – 3 LE LT RT	21 29 49 42 Inse 3 aligi 91 95 92 67 96 75 58	Eric Wright (9) Don Griffin (5) Jeff Fuller (14) Ronnie Lott (12) mment—(Games 4, 14) Larry Roberts (2) Michael Carter (2) Kevin Lilly (1) Pete Kugler (1) Daniel Stubbs (1) Kevin Fagan (1) Keena Turner (1)	RB Defe LE NT RE LOLE LILB RILB	8 33 35 44 Inse 78 95 64 75 8 94 54 59	Joe Montana (15) Steve Young (1) Roger Craig (12) Dexter Carter (4) Tom Rathman (16) Pierce Holt (16) Michael Carter (13) Jim Burt (3) Kevin Fagan (16) Charles Haley (16) Matt Millen (16) Keith DeLong (13) Michael Walter (3)	QB RB RB Defe LE NT RE	8 32 44 nse 78 95 97 75 96 97 92 59	Steve Young (16) Ricky Watters (13) Tom Rathman (15) Pierce Holt (15) Michael Carter (11) Ted Washington (4) Kevin Fagan (11) Dennis Brown (3) Ted Washington (2) Tim Harris (14) Keith DeLong (9) Bill Romanowski (3)	RT RE LLB	97 96 95 75 95 92 55 53 99 59	Ted Washington (1) Ted Washington (7) Dennis Brown (2) Artie Smith (1) Kevin Fagan (6) Artie Smith (3) Troy Wilson (1) John Johnson (4) Bill Romanowski (4) Mike Walter (1) Keith DeLong (1) Mike Walter (6)
WR 8 8 8 8 8 8 8 8 8 8 8 8 8 8 8 8 8 8 8	But the first state of the first	SS FS Defe 4 - 3 LE LT RT RE ILB	21 29 49 42 Inse 3 align 91 95 92 67 96 75 58 55	Eric Wright (9) Don Griffin (5) Jeff Fuller (14) Ronnie Lott (12) mment—(Games 4, 14) Larry Roberts (2) Michael Carter (2) Kevin Lilly (1) Pete Kugler (1) Daniel Stubbs (1) Kevin Fagan (1) Keena Turner (1) Jim Fahnhorst (1)	RB RB Defe LE NT RE LOLE LILB RILB	8 33 35 44 Inse 78 95 64 75 8 94 54 59 99 3 53	Joe Montana (15) Steve Young (1) Roger Craig (12) Dexter Carter (4) Tom Rathman (16) Pierce Holt (16) Michael Carter (13) Jim Burt (3) Kevin Fagan (16) Charles Haley (16) Matt Millen (16) Keith DeLong (13) Michael Walter (3) Bill Romanowski (16)	QB RB Pefe LE NT RE	8 32 44 nse 78 95 97 75 96 97 92 59 53 99	Steve Young (16) Ricky Watters (13) Tom Rathman (15) Pierce Holt (15) Michael Carter (11) Ted Washington (4) Kevin Fagan (11) Dennis Brown (3) Ted Washington (2) Tim Harris (14) Keith DeLong (9) Bill Romanowski (3) Michael Walter (2)	RT RE LLB	97 96 95 75 95 92 55 53 99 99 53 52 53	Ted Washington (1) Ted Washington (7) Dennis Brown (2) Artie Smith (1) Kevin Fagan (6) Artie Smith (3) Troy Wilson (1) John Johnson (4) Bill Romanowski (4) Mike Walter (1) Keith DeLong (1) Mike Walter (6) Bill Romanowski (2) Larry Kelm (1) Bill Romanowski (5)
WR 8 8 8 8 8 8 8 8 8 8 8 8 8 8 8 8 8 8 8	But the first state of the first	SS FS Defe 4 - 3 LE LT RT	21 29 49 42 Inse 3 align 91 95 92 67 96 75 58 55	Eric Wright (9) Don Griffin (5) Jeff Fuller (14) Ronnie Lott (12) mment—(Games 4, 14) Larry Roberts (2) Michael Carter (2) Kevin Lilly (1) Pete Kugler (1) Daniel Stubbs (1) Kevin Fagan (1) Keena Turner (1) Jim Fahnhorst (1) Riki Ellison (1)	RB RB Defe LE NT RE LOLE LILB RILB ROLE LCB	8 33 35 44 nse 78 95 64 75 8 94 54 59 99 3 53 26	Joe Montana (15) Steve Young (1) Roger Craig (12) Dexter Carter (4) Tom Rathman (16) Pierce Holt (16) Michael Carter (13) Jim Burt (3) Kevin Fagan (16) Charles Haley (16) Matt Millen (16) Keith DeLong (13) Michael Walter (3) Bill Romanowski (16) Darryl Pollard (16)	QB RB RB Defe LE NT RE	8 32 44 nse 78 95 97 75 96 97 92 59 53 99	Steve Young (16) Ricky Watters (13) Tom Rathman (15) Pierce Holt (15) Michael Carter (11) Ted Washington (4) Kevin Fagan (11) Dennis Brown (3) Ted Washington (2) Tim Harris (14) Keith DeLong (9) Bill Romanowski (3) Michael Walter (2) Michael Walter (11)	RE LLB MLB	97 96 95 75 92 55 53 99 59 59 53 52 53 55	Ted Washington (1) Ted Washington (7) Dennis Brown (2) Artie Smith (1) Kevin Fagan (6) Artie Smith (3) Troy Wilson (1) John Johnson (4) Bill Romanowski (4) Mike Walter (1) Keith DeLong (1) Mike Walter (6) Bill Romanowski (2) Larry Kelm (1) Bill Romanowski (5) John Johnson (3)
WR 8 8 8 8 8 8 8 8 8 8 8 8 8 8 8 8 8 8 8	But the second of the second o	SS FS Defe 4 - 3 LE LT RT RE ILB	21 29 49 42 nse 3 aligi 95 92 67 96 75 58 55 50 99	Eric Wright (9) Don Griffin (5) Jeff Fuller (14) Ronnie Lott (12) mment—(Games 4, 14) Larry Roberts (2) Michael Carter (2) Kevin Lilly (1) Pete Kugler (1) Daniel Stubbs (1) Kevin Fagan (1) Keena Turner (1) Jim Fahnhorst (1)	RB RB Defe LE NT RE LOLE LILB RILB	8 33 35 44 nnse 78 95 64 75 8 94 54 59 99 93 3 53 26 29	Joe Montana (15) Steve Young (1) Roger Craig (12) Dexter Carter (4) Tom Rathman (16) Pierce Holt (16) Michael Carter (13) Jim Burt (3) Kevin Fagan (16) Charles Haley (16) Matt Millen (16) Keith DeLong (13) Michael Walter (3) Bill Romanowski (16) Darryl Pollard (16) Don Griffin (16)	QB RB RB Defe LE NT RE	8 32 44 nse 78 95 97 75 96 97 92 59 53 99 53	Steve Young (16) Ricky Watters (13) Tom Rathman (15) Pierce Holt (15) Michael Carter (11) Ted Washington (4) Kevin Fagan (11) Dennis Brown (3) Ted Washington (2) Tim Harris (14) Keith DeLong (9) Bill Romanowski (3) Michael Walter (2)	RE LLB MLB RLB LCB	97 96 95 75 92 55 53 99 59 59 53 52 53 55 25	Ted Washington (1) Ted Washington (7) Dennis Brown (2) Artie Smith (1) Kevin Fagan (6) Artie Smith (3) Troy Wilson (1) John Johnson (4) Bill Romanowski (4) Mike Walter (1) Keith DeLong (1) Mike Walter (6) Bill Romanowski (2) Larry Kelm (1) Bill Romanowski (5) John Johnson (3) Eric Davis (10)
WR 8 8 8 8 8 8 8 8 8 8 8 8 8 8 8 8 8 8 8	But the second of the second o	SS FS Defe 4 - 3 LE LT RT RE ILB	21 29 49 42 Inse 3 align 91 95 92 67 96 75 58 55	Eric Wright (9) Don Griffin (5) Jeff Fuller (14) Ronnie Lott (12) mment—(Games 4, 14) Larry Roberts (2) Michael Carter (2) Kevin Lilly (1) Pete Kugler (1) Daniel Stubbs (1) Kevin Fagan (1) Keena Turner (1) Jim Fahnhorst (1) Riki Ellison (1) Michael Walter (1)	RB RB Defe LE NT RE LOLE LILB RILB ROLE LCB RCB	8 33 35 44 nse 78 95 64 75 8 94 54 59 99 3 53 26	Joe Montana (15) Steve Young (1) Roger Craig (12) Dexter Carter (4) Tom Rathman (16) Pierce Holt (16) Michael Carter (13) Jim Burt (3) Kevin Fagan (16) Charles Haley (16) Matt Millen (16) Keith DeLong (13) Michael Walter (3) Bill Romanowski (16) Darryl Pollard (16)	QB RB Pefe LE NT RE	8 32 44 nse 78 95 97 75 96 97 92 59 53 99 53	Steve Young (16) Ricky Watters (13) Tom Rathman (15) Pierce Holt (15) Michael Carter (11) Ted Washington (4) Kevin Fagan (11) Dennis Brown (3) Ted Washington (2) Tim Harris (14) Keith DeLong (9) Bill Romanowski (3) Michael Walter (2) Michael Walter (11) Bill Romanowski (2)	RE LLB MLB	97 97 96 95 75 95 92 55 53 99 59 99 53 55 25 25	Ted Washington (1) Ted Washington (7) Dennis Brown (2) Artie Smith (1) Kevin Fagan (6) Artie Smith (3) Troy Wilson (1) John Johnson (4) Bill Romanowski (4) Mike Walter (1) Keith DeLong (1) Mike Walter (6) Bill Romanowski (2) Larry Kelm (1) Bill Romanowski (5) John Johnson (3) Eric Davis (10) Don Griffin (8)
WR 8 8 8 8 8 8 8 8 8 8 8 8 8 8 8 8 8 8 8	But by the series of the serie	SS FS Defe 4 - 3 LE LT RT RE ILB	21 29 49 42 nse 3 aligu 95 92 67 96 75 58 55 50 99	Eric Wright (9) Don Griffin (5) Jeff Fuller (14) Ronnie Lott (12) mment—(Games 4, 14) Larry Roberts (2) Michael Carter (2) Kevin Lilly (1) Pete Kugler (1) Daniel Stubbs (1) Kevin Fagan (1) Keena Turner (1) Jim Fahnhorst (1) Riki Ellison (1) Michael Walter (1) Michael Walter (1)	RB RB Defe LE NT RE LOLE LILB RILB ROLE LCB RCB	8 33 35 44 nse 78 95 64 75 3 94 59 99 99 3 3 53 26 29 31	Joe Montana (15) Steve Young (1) Roger Craig (12) Dexter Carter (4) Tom Rathman (16) Pierce Holt (16) Michael Carter (13) Jim Burt (3) Kevin Fagan (16) Charles Haley (16) Matt Millen (16) Keith DeLong (13) Michael Walter (3) Bill Romanowski (16) Darryl Pollard (16) Chet Brooks (8)	QB RB RB Defe LE NT RE	8 32 44 nse 78 95 97 75 96 97 92 59 53 99 99 53 853	Steve Young (16) Ricky Watters (13) Tom Rathman (15) Pierce Holt (15) Michael Carter (11) Ted Washington (4) Kevin Fagan (11) Dennis Brown (3) Ted Washington (2) Tim Harris (14) Keith DeLong (9) Bill Romanowski (3) Michael Walter (2) Michael Walter (11) Bill Romanowski (2) Bill Romanowski (11)	RE LLB MLB RLB LCB RCB	97 97 96 95 75 92 55 53 99 59 59 52 53 25 25 29 36	Ted Washington (1) Ted Washington (7) Dennis Brown (2) Artie Smith (1) Kevin Fagan (6) Artie Smith (3) Troy Wilson (1) John Johnson (4) Bill Romanowski (4) Mike Walter (1) Keith DeLong (1) Mike Walter (6) Bill Romanowski (2) Larry Kelm (1) Bill Romanowski (5) John Johnson (3) Eric Davis (10) Don Griffin (8) Merton Hanks (2)
WR 8 8 8 8 8 8 8 8 8 8 8 8 8 8 8 8 8 8 8	Be discount of the state of the	SS FS Defe 4 - 3 LE LT RT RE ILB RLB	21 29 49 42 nse 3 align 91 95 92 67 96 75 58 55 50 99 99	Eric Wright (9) Don Griffin (5) Jeff Fuller (14) Ronnie Lott (12) Imment—(Games 4, 14) Larry Roberts (2) Michael Carter (2) Kevin Lilly (1) Pete Kugler (1) Daniel Stubbs (1) Kevin Fagan (1) Keena Turner (1) Jim Fahnhorst (1) Riki Ellison (1) Michael Walter (1) Michael Walter (1) Bill Romanowski (1) Tim McKyer (2) Don Griffin (1)	RB RB Defe LE NT RE LOLE LILB RILB ROLE LCB RCB	8 33 35 44 nse 78 95 64 75 8 94 59 99 3 3 26 29 31 43	Joe Montana (15) Steve Young (1) Roger Craig (12) Dexter Carter (4) Tom Rathman (16) Pierce Holt (16) Michael Carter (13) Jim Burt (3) Kevin Fagan (16) Charles Haley (16) Matt Millen (16) Keith DeLong (13) Michael Walter (3) Bill Romanowski (16) Darryl Pollard (16) Don Griffin (16) Chet Brooks (8) Dave Waymer (5)	QB RB RB Defe LE NT RE LOLE LILB RILB	8 32 44 nse 78 95 97 75 96 97 92 53 99 99 53 3 53 25	Steve Young (16) Ricky Watters (13) Tom Rathman (15) Pierce Holt (15) Michael Carter (11) Ted Washington (4) Kevin Fagan (11) Dennis Brown (3) Ted Washington (2) Tim Harris (14) Keith DeLong (9) Bill Romanowski (3) Michael Walter (2) Michael Walter (11) Bill Romanowski (2) Bill Romanowski (11) Eric Davis (16)	RT RE LLB MLB RLB LCB RCB SS	97 97 96 95 75 92 55 53 99 59 99 53 55 25 25 29 36 46	Ted Washington (1) Ted Washington (7) Dennis Brown (2) Artie Smith (1) Kevin Fagan (6) Artie Smith (3) Troy Wilson (1) John Johnson (4) Bill Romanowski (4) Mike Walter (1) Keith DeLong (1) Mike Walter (6) Bill Romanowski (2) Larry Kelm (1) Bill Romanowski (5) John Johnson (3) Eric Davis (10) Don Griffin (8) Merton Hanks (2) Tim McDonald (10)
WR 8 8 8 8 8 8 8 8 8 8 8 8 8 8 8 8 8 8 8	Be Wichael Wilson (8) Dwight Clark (3) John Taylor (2) Bubba Paris (10) Jesse Sapolu (9) Guy McIntyre (3) Randy Cross (8) Fred Quillan (4) Bruce Collie (8) Randy Cross (4) Harris Barton (9) Keith Fahnhorst (3) Russ Francis (7) John Frank (5) Jerry Rice (11) Joe Montana (11) Steve Young (3) Bob Gagliano (1) Roger Craig (9)	SS FS Defe 4 - 3 LE LT RT RE ILB RLB RLB RCB	21 29 49 42 nse 3 aligi 91 95 67 96 75 58 55 50 99 99 53 22 29 21	Eric Wright (9) Don Griffin (5) Jeff Fuller (14) Ronnie Lott (12) mment—(Games 4, 14) Larry Roberts (2) Michael Carter (2) Kevin Lilly (1) Pete Kugler (1) Daniel Stubbs (1) Kevin Fagan (1) Keena Turner (1) Jim Fahnhorst (1) Riki Ellison (1) Michael Walter (1) Michael Walter (1) Bill Romanowski (1) Tim McKyer (2) Don Griffin (1) Eric Wright (1)	RB RB Defe LE NT RE LOLE LILB RILB ROLE LCB RCB SS	8 33 35 44 nse 78 95 64 75 8 94 59 99 3 53 26 29 31 43 40	Joe Montana (15) Steve Young (1) Roger Craig (12) Dexter Carter (4) Tom Rathman (16) Pierce Holt (16) Michael Carter (13) Jim Burt (3) Kevin Fagan (16) Charles Haley (16) Matt Millen (16) Keith DeLong (13) Michael Walter (3) Bill Romanowski (16) Darryl Pollard (16) Don Griffin (16) Chet Brooks (8) Dave Waymer (5) Johnnie Jackson (3)	QB RB RB Defe LE NT RE LOLE LILB RILB ROLE LCB RCB	8 32 44 nse 78 95 97 75 96 97 92 59 53 99 99 53 25 29	Steve Young (16) Ricky Watters (13) Tom Rathman (15) Pierce Holt (15) Michael Carter (11) Ted Washington (4) Kevin Fagan (11) Dennis Brown (3) Ted Washington (2) Tim Harris (14) Keith DeLong (9) Bill Romanowski (3) Michael Walter (2) Michael Walter (2) Michael Walter (11) Bill Romanowski (2) Bill Romanowski (11) Eric Davis (16) Don Griffin (16) David Whitmore (11) Thane Gash (3)	RE LLB MLB RLB LCB RCB	97 97 96 95 75 92 55 53 99 59 99 53 55 25 25 29 36 46 36	Ted Washington (1) Ted Washington (7) Dennis Brown (2) Artie Smith (1) Kevin Fagan (6) Artie Smith (3) Troy Wilson (1) John Johnson (4) Bill Romanowski (4) Mike Walter (1) Keith DeLong (1) Mike Walter (6) Bill Romanowski (2) Larry Kelm (1) Bill Romanowski (5) John Johnson (3) Eric Davis (10) Don Griffin (8) Merton Hanks (2) Tim McDonald (10) Merton Hanks (8)
WR 8 8 8 8 8 8 8 8 8 8 8 8 8 8 8 8 8 8 8	Be Wichael Wilson (8) Dwight Clark (3) John Taylor (2) Bubba Paris (10) Jesse Sapolu (9) Guy McIntyre (3) Randy Cross (8) Fred Quillan (4) Bruce Collie (8) Randy Cross (4) Harris Barton (9) Keith Fahnhorst (3) Russ Francis (7) John Frank (5) Jerry Rice (11) Joe Montana (11) Steve Young (3) Roger Craig (9) Joe Cribbs (3)	SS FS Defe 4 - 3 LE LT RT RE ILB RLB SS SS	21 29 49 42 nse 3 aligh 95 92 67 96 75 58 55 50 99 99 53 22 29 21	Eric Wright (9) Don Griffin (5) Jeff Fuller (14) Ronnie Lott (12) Imment—(Games 4, 14) Larry Roberts (2) Michael Carter (2) Kevin Lilly (1) Pete Kugler (1) Daniel Stubbs (1) Kevin Fagan (1) Keena Turner (1) Jim Fahnhorst (1) Riki Ellison (1) Michael Walter (1) Michael Walter (1) Bill Romanowski (1) Tim McKyer (2) Don Griffin (1) Eric Wright (1) Jeff Fuller (2)	RB RB Defe LE NT RE LOLE LILB RILB ROLE LCB RCB SS	8 33 35 44 nse 78 95 64 75 8 94 59 99 3 53 26 29 31 43 40 42	Joe Montana (15) Steve Young (1) Roger Craig (12) Dexter Carter (4) Tom Rathman (16) Pierce Holt (16) Michael Carter (13) Jim Burt (3) Kevin Fagan (16) Charles Haley (16) Matt Millen (16) Keith DeLong (13) Michael Walter (3) Bill Romanowski (16) Darryl Pollard (16) Don Griffin (16) Chet Brooks (8) Dave Waymer (5) Johnnie Jackson (3) Ronnie Lott (9) Dave Waymer (6)	RB RB Defe LE NT RE LOLE LILB ROLE LCB RCB SS	8 32 44 nse 78 95 97 75 96 97 92 59 53 99 99 53 25 29 41 31	Steve Young (16) Ricky Watters (13) Tom Rathman (15) Pierce Holt (15) Michael Carter (11) Ted Washington (4) Kevin Fagan (11) Dennis Brown (3) Ted Washington (2) Tim Harris (14) Keith DeLong (9) Bill Romanowski (3) Michael Walter (2) Michael Walter (11) Bill Romanowski (2) Bill Romanowski (11) Eric Davis (16) Don Griffin (16) David Whitmore (11) Thane Gash (3) Merton Hanks (2)	RT RE LLB MLB RLB LCB RCB SS	97 97 96 95 75 92 55 53 99 59 99 53 55 25 25 29 36 46	Ted Washington (1) Ted Washington (7) Dennis Brown (2) Artie Smith (1) Kevin Fagan (6) Artie Smith (3) Troy Wilson (1) John Johnson (4) Bill Romanowski (4) Mike Walter (1) Keith DeLong (1) Mike Walter (6) Bill Romanowski (2) Larry Kelm (1) Bill Romanowski (5) John Johnson (3) Eric Davis (10) Don Griffin (8) Merton Hanks (2) Tim McDonald (10)
WR 8 8 8 8 8 8 8 8 8 8 8 8 8 8 8 8 8 8 8	Bis Michael Wilson (8) Dwight Clark (3) John Taylor (2) Bubba Paris (10) Jesse Sapolu (9) Guy McIntyre (3) Randy Cross (8) Fred Quillan (4) Bruce Collie (8) Randy Cross (4) Harris Barton (9) Keith Fahnhorst (3) Russ Francis (7) John Frank (5) Jerry Rice (11) Joe Montana (11) Steve Young (3) Bob Gagliano (1) Roger Craig (9) Joe Cribbs (3) Tom Rathman (7)	SS FS Defe 4 - 3 LE LT RT RE ILB RLB RLB RCB	21 29 49 42 nse 3 aligi 91 95 67 96 75 58 55 50 99 99 53 22 29 21	Eric Wright (9) Don Griffin (5) Jeff Fuller (14) Ronnie Lott (12) mment—(Games 4, 14) Larry Roberts (2) Michael Carter (2) Kevin Lilly (1) Pete Kugler (1) Daniel Stubbs (1) Kevin Fagan (1) Keena Turner (1) Jim Fahnhorst (1) Riki Ellison (1) Michael Walter (1) Michael Walter (1) Bill Romanowski (1) Tim McKyer (2) Don Griffin (1) Eric Wright (1)	RB RB Defe LE NT RE LOLE LILB RILB ROLE LCB RCB SS	8 33 35 44 nse 78 95 64 75 8 94 59 99 3 53 26 29 31 43 40 42	Joe Montana (15) Steve Young (1) Roger Craig (12) Dexter Carter (4) Tom Rathman (16) Pierce Holt (16) Michael Carter (13) Jim Burt (3) Kevin Fagan (16) Charles Haley (16) Matt Millen (16) Keith DeLong (13) Michael Walter (3) Bill Romanowski (16) Darryl Pollard (16) Don Griffin (16) Chet Brooks (8) Dave Waymer (5) Johnnie Jackson (3) Ronnie Lott (9)	QB RB RB Defe LE NT RE LOLE LILB RILB ROLE LCB RCB	8 32 44 nse 78 95 97 75 96 97 92 59 53 99 93 53 25 29 41 31 36 28	Steve Young (16) Ricky Watters (13) Tom Rathman (15) Pierce Holt (15) Michael Carter (11) Ted Washington (4) Kevin Fagan (11) Dennis Brown (3) Ted Washington (2) Tim Harris (14) Keith DeLong (9) Bill Romanowski (3) Michael Walter (2) Michael Walter (11) Bill Romanowski (2) Bill Romanowski (11) Eric Davis (16) Don Griffin (16) David Whitmore (11) Thane Gash (3) Merton Hanks (2) Dana Hall (15)	RE LLB MLB RLB LCB RCB SS	97 97 96 95 75 92 55 53 99 59 99 53 55 25 25 29 36 46 36	Ted Washington (1) Ted Washington (7) Dennis Brown (2) Artie Smith (1) Kevin Fagan (6) Artie Smith (3) Troy Wilson (1) John Johnson (4) Bill Romanowski (4) Mike Walter (1) Keith DeLong (1) Mike Walter (6) Bill Romanowski (2) Larry Kelm (1) Bill Romanowski (5) John Johnson (3) Eric Davis (10) Don Griffin (8) Merton Hanks (2) Tim McDonald (10) Merton Hanks (8) Dana Hall (2)
WR 8 8 8 8 8 8 8 8 8 8 8 8 8 8 8 8 8 8 8	By Michael Wilson (8) Dwight Clark (3) John Taylor (2) Bubba Paris (10) Jesse Sapolu (9) Guy McIntyre (3) Randy Cross (8) Fred Quillan (4) Bruce Collie (8) Randy Cross (4) Harris Barton (9) Keith Fahnhorst (3) Russ Francis (7) John Frank (5) Jerry Rice (11) Joe Montana (11) Steve Young (3) Bob Gagliano (1) Roger Craig (9) Joe Cribbs (3) Tom Rathman (7) Roger Craig (5)	SS FS Defe 4 - 3 LE LT RT RE ILB RLB SS SS	21 29 49 42 nse 3 aligh 95 92 67 96 75 58 55 50 99 99 53 22 29 21	Eric Wright (9) Don Griffin (5) Jeff Fuller (14) Ronnie Lott (12) mment—(Games 4, 14) Larry Roberts (2) Michael Carter (2) Kevin Lilly (1) Pete Kugler (1) Daniel Stubbs (1) Kevin Fagan (1) Keena Turner (1) Jim Fahnhorst (1) Riki Ellison (1) Michael Walter (1) Michael Walter (1) Bill Romanowski (1) Tim McKyer (2) Don Griffin (1) Eric Wright (1) Jeff Fuller (2) Tom Holmoe (2)	RB RB Defe LE NT RE LOLE LILB RILB ROLE LCB RCB SS	8 33 35 44 nse 78 95 64 75 3 94 59 99 3 3 53 26 29 31 43 40 42 43	Joe Montana (15) Steve Young (1) Roger Craig (12) Dexter Carter (4) Tom Rathman (16) Pierce Holt (16) Michael Carter (13) Jim Burt (3) Kevin Fagan (16) Charles Haley (16) Matt Millen (16) Keith DeLong (13) Michael Walter (3) Bill Romanowski (16) Darryl Pollard (16) Don Griffin (16) Chet Brooks (8) Dave Waymer (5) Johnnie Jackson (3) Ronnie Lott (9) Dave Waymer (6)	RB RB Defe LE NT RE LOLE LILB ROLE LCB RCB SS	8 32 44 nse 78 95 97 75 96 97 92 59 53 99 99 53 25 29 41 31	Steve Young (16) Ricky Watters (13) Tom Rathman (15) Pierce Holt (15) Michael Carter (11) Ted Washington (4) Kevin Fagan (11) Dennis Brown (3) Ted Washington (2) Tim Harris (14) Keith DeLong (9) Bill Romanowski (3) Michael Walter (2) Michael Walter (11) Bill Romanowski (2) Bill Romanowski (11) Eric Davis (16) Don Griffin (16) David Whitmore (11) Thane Gash (3) Merton Hanks (2)	RE LLB MLB RLB LCB RCB SS FS	97 97 96 95 75 92 55 53 99 53 55 25 29 36 46 36 28	Ted Washington (1) Ted Washington (7) Dennis Brown (2) Artie Smith (1) Kevin Fagan (6) Artie Smith (3) Troy Wilson (1) John Johnson (4) Bill Romanowski (4) Mike Walter (1) Keith DeLong (1) Mike Walter (6) Bill Romanowski (2) Larry Kelm (1) Bill Romanowski (5) John Johnson (3) Eric Davis (10) Don Griffin (8) Merton Hanks (2) Tim McDonald (10) Merton Hanks (8)
WR 8 8 8 8 8 8 8 8 8 8 8 8 8 8 8 8 8 8 8	Michael Wilson (8) Dwight Clark (3) John Taylor (2) Bubba Paris (10) Jesse Sapolu (9) Guy McIntyre (3) Randy Cross (8) Fred Quillan (4) Bruce Collie (8) Randy Cross (4) Harris Barton (9) Keith Fahnhorst (3) Russ Francis (7) John Frank (5) Jerry Rice (11) Joe Montana (11) Steve Young (3) Bob Gagliano (1) Roger Craig (9) Joe Cribbs (3) Tom Rathman (7) Roger Craig (5) Pete Kugler (7)	SS FS Defe 4 - 3 LE LT RT RE ILB RLB SS SS	21 29 49 42 nse 3 aligh 95 92 67 96 75 58 55 50 99 99 53 22 29 21	Eric Wright (9) Don Griffin (5) Jeff Fuller (14) Ronnie Lott (12) Imment—(Games 4, 14) Larry Roberts (2) Michael Carter (2) Kevin Lilly (1) Pete Kugler (1) Daniel Stubbs (1) Kevin Fagan (1) Keena Turner (1) Jim Fahnhorst (1) Riki Ellison (1) Michael Walter (1) Michael Walter (1) Bill Romanowski (1) Tim McKyer (2) Don Griffin (1) Eric Wright (1) Jeff Fuller (2)	RB RB Defe LE NT RE LOLE LILB RILB ROLE LCB RSS FS	8 33 35 44 nse 78 95 64 75 3 94 59 99 3 3 53 26 29 31 43 40 42 43	Joe Montana (15) Steve Young (1) Roger Craig (12) Dexter Carter (4) Tom Rathman (16) Pierce Holt (16) Michael Carter (13) Jim Burt (3) Kevin Fagan (16) Charles Haley (16) Matt Millen (16) Keith DeLong (13) Michael Walter (3) Bill Romanowski (16) Darryl Pollard (16) Don Griffin (16) Chet Brooks (8) Dave Waymer (5) Johnnie Jackson (3) Ronnie Lott (9) Dave Waymer (6)	RB RB Defe LE NT RE LOLE LILB ROLE LCB RCB SS	8 32 44 nse 78 95 97 75 96 97 92 59 53 99 93 53 25 29 41 31 36 28	Steve Young (16) Ricky Watters (13) Tom Rathman (15) Pierce Holt (15) Michael Carter (11) Ted Washington (4) Kevin Fagan (11) Dennis Brown (3) Ted Washington (2) Tim Harris (14) Keith DeLong (9) Bill Romanowski (3) Michael Walter (2) Michael Walter (11) Bill Romanowski (2) Bill Romanowski (11) Eric Davis (16) Don Griffin (16) David Whitmore (11) Thane Gash (3) Merton Hanks (2) Dana Hall (15) Johnnie Jackson (1)	RT RE LLB MLB RLB RCB SS FS	97 97 96 95 75 92 55 53 99 53 55 25 29 36 46 36 28	Ted Washington (1) Ted Washington (7) Dennis Brown (2) Artie Smith (1) Kevin Fagan (6) Artie Smith (3) Troy Wilson (1) John Johnson (4) Bill Romanowski (4) Mike Walter (1) Keith DeLong (1) Mike Walter (6) Bill Romanowski (2) Larry Kelm (1) Bill Romanowski (5) John Johnson (3) Eric Davis (10) Don Griffin (8) Merton Hanks (2) Tim McDonald (10) Merton Hanks (8) Dana Hall (2)
WR 8 8 8 8 8 8 8 8 8 8 8 8 8 8 8 8 8 8 8	Michael Wilson (8) Dwight Clark (3) John Taylor (2) Bubba Paris (10) Jesse Sapolu (9) Guy McIntyre (3) Randy Cross (8) Fred Quillan (4) Bruce Collie (8) Randy Cross (4) Harris Barton (9) Keith Fahnhorst (3) Russ Francis (7) John Frank (5) Jerry Rice (11) Joe Montana (11) Steve Young (3) Roger Craig (9) Joe Cribbs (3) Tom Rathman (7) Roger Craig (5) Pete Kugler (7) Jeff Stover (5)	SS FS Defe 4 - 3 LE LT RT RE ILB RLB SS SS	21 29 49 42 Inse 3 aligi 91 95 92 67 96 75 58 55 50 99 99 22 29 21 49 46	Eric Wright (9) Don Griffin (5) Jeff Fuller (14) Ronnie Lott (12) mment—(Games 4, 14) Larry Roberts (2) Michael Carter (2) Kevin Lilly (1) Pete Kugler (1) Daniel Stubbs (1) Kevin Fagan (1) Keena Turner (1) Jim Fahnhorst (1) Riki Ellison (1) Michael Walter (1) Michael Walter (1) Bill Romanowski (1) Tim McKyer (2) Don Griffin (1) Eric Wright (1) Jeff Fuller (2) Tom Holmoe (2)	RB RB Defe LE NT RE LOLE LILB RILB ROLE LCB RCB SS FS	8 33 35 44 nse 78 95 64 75 3 94 54 59 99 3 3 53 26 29 31 43 40 42 43	Joe Montana (15) Steve Young (1) Roger Craig (12) Dexter Carter (4) Tom Rathman (16) Pierce Holt (16) Michael Carter (13) Jim Burt (3) Kevin Fagan (16) Charles Haley (16) Matt Millen (16) Keith DeLong (13) Michael Walter (3) Bill Romanowski (16) Darryl Pollard (16) Don Griffin (16) Chet Brooks (8) Dave Waymer (5) Johnnie Jackson (3) Ronnie Lott (9) Dave Waymer (6)	RB RB Defe LE NT RE LOLE LILB ROLE LCB RCB SS	8 32 44 nse 78 95 97 75 96 97 92 59 53 99 93 53 25 29 41 31 36 28	Steve Young (16) Ricky Watters (13) Tom Rathman (15) Pierce Holt (15) Michael Carter (11) Ted Washington (4) Kevin Fagan (11) Dennis Brown (3) Ted Washington (2) Tim Harris (14) Keith DeLong (9) Bill Romanowski (3) Michael Walter (2) Michael Walter (11) Bill Romanowski (2) Bill Romanowski (11) Eric Davis (16) Don Griffin (16) David Whitmore (11) Thane Gash (3) Merton Hanks (2) Dana Hall (15)	RE LLB MLB RLB LCB RCB SS FS	97 97 96 95 75 92 55 53 99 53 55 25 29 36 46 36 28	Ted Washington (1) Ted Washington (7) Dennis Brown (2) Artie Smith (1) Kevin Fagan (6) Artie Smith (3) Troy Wilson (1) John Johnson (4) Bill Romanowski (4) Mike Walter (1) Keith DeLong (1) Mike Walter (6) Bill Romanowski (2) Larry Kelm (1) Bill Romanowski (5) John Johnson (3) Eric Davis (10) Don Griffin (8) Merton Hanks (2) Tim McDonald (10) Merton Hanks (8) Dana Hall (2)
WR 8 8 8 8 8 8 8 8 8 8 8 8 8 8 8 8 8 8 8	Michael Wilson (8) Dwight Clark (3) John Taylor (2) Bubba Paris (10) Bubba Paris (10) Guy McIntyre (3) Randy Cross (8) Fred Quillan (4) Bruce Collie (8) Randy Cross (4) Harris Barton (9) Keith Fahnhorst (3) Russ Francis (7) John Frank (5) Jerry Rice (11) Joe Montana (11) Steve Young (3) Bob Gagliano (1) Roger Craig (9) Joe Cribbs (3) Tom Rathman (7) Roger Craig (5) Pete Kugler (7) Jeff Stover (5) Michael Carter (12)	RCB SS FS Defe 4 - S LE LT RT RE ILB ILB RCB SS FS	21 29 49 42 Inse 3 aligi 91 95 92 67 75 58 55 50 99 99 21 49 46	Eric Wright (9) Don Griffin (5) Jeff Fuller (14) Ronnie Lott (12) **mment—(Games 4, 14) Larry Roberts (2) Michael Carter (2) Kevin Lilly (1) Pete Kugler (1) Daniel Stubbs (1) Kevin Fagan (1) Keena Turner (1) Jim Fahnhorst (1) Riki Ellison (1) Michael Walter (1) Michael Walter (1) Bill Romanowski (1) Tim McKyer (2) Don Griffin (1) Eric Wright (1) Jeff Fuller (2) Tom Holmoe (2) **Tomation of the state of	RB RB Defe LE NT RE LOLE LILB RILB ROLE LCB RCB SS FS Offee WR LT LG	8 33 35 44 Inse 78 95 64 75 3 94 54 59 99 3 3 53 26 29 31 43 40 42 43	Joe Montana (15) Steve Young (1) Roger Craig (12) Dexter Carter (4) Tom Rathman (16) Pierce Holt (16) Michael Carter (13) Jim Burt (3) Kevin Fagan (16) Charles Haley (16) Matt Millen (16) Keith DeLong (13) Michael Walter (3) Bill Romanowski (16) Darryl Pollard (16) Don Griffin (16) Chet Brooks (8) Dave Waymer (5) Johnnie Jackson (3) Ronnie Lott (9) Dave Waymer (6) 1991 John Taylor (16) Steve Wallace (16) Guy McIntyre (16)	RB RB Defe LE NT RE LOLE LILB ROLE LCB RCB SS	8 32 44 nse 78 95 97 75 96 97 53 53 25 29 41 31 36 28 40	Steve Young (16) Ricky Watters (13) Tom Rathman (15) Pierce Holt (15) Michael Carter (11) Ted Washington (4) Kevin Fagan (11) Dennis Brown (3) Ted Washington (2) Tim Harris (14) Keith DeLong (9) Bill Romanowski (3) Michael Walter (2) Michael Walter (11) Bill Romanowski (2) Bill Romanowski (11) Eric Davis (16) Don Griffin (16) David Whitmore (11) Thane Gash (3) Merton Hanks (2) Dana Hall (15) Johnnie Jackson (1)	RT RE LLB MLB RLB LCB RCB SS FS Offen WR	97 97 96 95 75 92 55 53 99 53 55 25 25 29 36 46 36 28	Ted Washington (1) Ted Washington (7) Dennis Brown (2) Artie Smith (1) Kevin Fagan (6) Artie Smith (3) Troy Wilson (1) John Johnson (4) Bill Romanowski (4) Mike Walter (1) Keith DeLong (1) Mike Walter (6) Bill Romanowski (2) Larry Kelm (1) Bill Romanowski (5) John Johnson (3) Eric Davis (10) Don Griffin (8) Merton Hanks (2) Tim McDonald (10) Merton Hanks (8) Dana Hall (2) 1994 John Taylor (15) Nate Singleton (1)
WR 8 8 8 8 8 8 8 8 8 8 8 8 8 8 8 8 8 8 8	Michael Wilson (8) Dwight Clark (3) John Taylor (2) Bubba Paris (10) Bubba Paris (10) Guy McIntyre (3) Randy Cross (8) Fred Quillan (4) Bruce Collie (8) Randy Cross (4) Harris Barton (9) Keith Fahnhorst (3) Russ Francis (7) John Frank (5) Jerry Rice (11) Joe Montana (11) Steve Young (3) Bob Gagliano (1) Roger Craig (9) Joe Cribbs (3) Tom Rathman (7) Roger Craig (5) Fete Kugler (7) Jeff Stover (5) Michael Carter (12) Dwaine Board (10)	RCB SS FS Defe 4 - : LE LT RT RE ILB ILB RCB SS FS Offee WR	21 29 49 42 Inse 3 aligi 91 95 92 67 75 58 55 50 99 99 21 49 46	Eric Wright (9) Don Griffin (5) Jeff Fuller (14) Ronnie Lott (12) **mment—(Games 4, 14) Larry Roberts (2) Michael Carter (2) Kevin Lilly (1) Pete Kugler (1) Daniel Stubbs (1) Kevin Fagan (1) Keena Turner (1) Jim Fahnhorst (1) Riki Ellison (1) Michael Walter (1) Michael Walter (1) Bill Romanowski (1) Tim McKyer (2) Don Griffin (1) Eric Wright (1) Jeff Fuller (2) Tom Holmoe (2) **Tomatom Company	RB RB Defe LE NT RE LOLE LILB RILB ROLE LCB RCB SS FS Offee WR LT LG C	8 33 35 44 Inse 78 95 64 75 3 94 54 59 99 3 3 53 26 29 31 43 40 42 43	Joe Montana (15) Steve Young (1) Roger Craig (12) Dexter Carter (4) Tom Rathman (16) Pierce Holt (16) Michael Carter (13) Jim Burt (3) Kevin Fagan (16) Charles Haley (16) Matt Millen (16) Keith DeLong (13) Michael Walter (3) Bill Romanowski (16) Darryl Pollard (16) Don Griffin (16) Chet Brooks (8) Dave Waymer (5) Johnnie Jackson (3) Ronnie Lott (9) Dave Waymer (6) 1991 John Taylor (16) Steve Wallace (16) Guy McIntyre (16) Jesse Sapolu (16)	RB RB Defe LE NT RE LOLE LILB ROLE LCB RCB SS FS	8 32 44 nse 78 95 97 75 96 97 53 53 25 29 41 31 36 28 40	Steve Young (16) Ricky Watters (13) Tom Rathman (15) Pierce Holt (15) Michael Carter (11) Ted Washington (4) Kevin Fagan (11) Dennis Brown (3) Ted Washington (2) Tim Harris (14) Keith DeLong (9) Bill Romanowski (3) Michael Walter (2) Michael Walter (11) Bill Romanowski (2) Bill Romanowski (11) Eric Davis (16) Don Griffin (16) David Whitmore (11) Thane Gash (3) Merton Hanks (2) Dana Hall (15) Johnnie Jackson (1)	RT RE LLB MLB RLB RCB SS FS Offen WR	97 97 96 95 75 92 55 53 99 53 55 25 25 29 36 46 36 28	Ted Washington (1) Ted Washington (7) Dennis Brown (2) Artie Smith (1) Kevin Fagan (6) Artie Smith (3) Troy Wilson (1) John Johnson (4) Bill Romanowski (4) Mike Walter (1) Keith DeLong (1) Mike Walter (6) Bill Romanowski (2) Larry Kelm (1) Bill Romanowski (5) John Johnson (3) Eric Davis (10) Don Griffin (8) Merton Hanks (2) Tim McDonald (10) Merton Hanks (8) Dana Hall (2) 1994 John Taylor (15) Nate Singleton (1) Steve Wallace (16)
WR 8 8 8 8 8 8 8 8 8 8 8 8 8 8 8 8 8 8 8	Michael Wilson (8) Dwight Clark (3) John Taylor (2) Bubba Paris (10) Bubba Paris (10) Guy McIntyre (3) Randy Cross (8) Fred Quillan (4) Bruce Collie (8) Randy Cross (4) Harris Barton (9) Keith Fahnhorst (3) Russ Francis (7) John Frank (5) Jerry Rice (11) Joe Montana (11) Steve Young (3) Bob Gagliano (1) Roger Craig (9) Joe Cribbs (3) Tom Rathman (7) Roger Craig (5) Fete Kugler (7) Jeff Stover (5) Michael Carter (12) Dwaine Board (10) Milt McColl (11)	RCB SS FS Defe 4 - S LE LT RT RE ILB ILB RCB SS FS Offee WR	21 29 49 42 Inse 3 aligi 91 95 92 67 75 58 55 50 99 99 21 49 46	Eric Wright (9) Don Griffin (5) Jeff Fuller (14) Ronnie Lott (12) **mment—(Games 4, 14) Larry Roberts (2) Michael Carter (2) Kevin Lilly (1) Pete Kugler (1) Daniel Stubbs (1) Kevin Fagan (1) Keena Turner (1) Jim Fahnhorst (1) Riki Ellison (1) Michael Walter (1) Michael Walter (1) Bill Romanowski (1) Tim McKyer (2) Don Griffin (1) Eric Wright (1) Jeff Fuller (2) Tom Holmoe (2) **Tomation of the state of	RB RB Defe LE NT RE LOLE LILB ROLE LCB RCB SS FS Offee WR LT LG C RG	8 33 35 44 nse 78 95 64 75 3 94 54 59 99 3 3 53 26 29 31 43 40 42 43	Joe Montana (15) Steve Young (1) Roger Craig (12) Dexter Carter (4) Tom Rathman (16) Pierce Holt (16) Michael Carter (13) Jim Burt (3) Kevin Fagan (16) Charles Haley (16) Matt Millen (16) Keith DeLong (13) Michael Walter (3) Bill Romanowski (16) Darryl Pollard (16) Don Griffin (16) Chet Brooks (8) Dave Waymer (5) Johnnie Jackson (3) Ronnie Lott (9) Dave Waymer (6) 1991 John Taylor (16) Steve Wallace (16) Guy McIntyre (16) Jesse Sapolu (16) Roy Foster (16)	RB RB Defe LE NT RE LOLE LILB ROLE CB RCB SS FS	8 32 44 mse 78 95 97 75 96 97 59 53 25 29 41 31 36 28 40 mse 82 74	Steve Young (16) Ricky Watters (13) Tom Rathman (15) Pierce Holt (15) Michael Carter (11) Ted Washington (4) Kevin Fagan (11) Dennis Brown (3) Ted Washington (2) Tim Harris (14) Keith DeLong (9) Bill Romanowski (3) Michael Walter (2) Michael Walter (11) Bill Romanowski (2) Bill Romanowski (11) Eric Davis (16) Don Griffin (16) Don Griffin (16) David Whitmore (11) Thane Gash (3) Merton Hanks (2) Dana Hall (15) Johnnie Jackson (1) 1993 John Taylor (16) Steve Wallace (15)	RT RE LLB MLB RLB RCB SS FS Offen WR LT LG	97 97 96 95 75 92 55 53 99 53 55 25 29 36 46 36 28	Ted Washington (1) Ted Washington (7) Dennis Brown (2) Artie Smith (1) Kevin Fagan (6) Artie Smith (3) Troy Wilson (1) John Johnson (4) Bill Romanowski (4) Mike Walter (1) Keith DeLong (1) Mike Walter (6) Bill Romanowski (2) Larry Kelm (1) Bill Romanowski (5) John Johnson (3) Eric Davis (10) Don Griffin (8) Merton Hanks (2) Tim McDonald (10) Merton Hanks (8) Dana Hall (2) 1994 John Taylor (15) Nate Singleton (1) Steve Wallace (16) Jesse Sapolu (13)
WR 8 8 8 8 8 8 8 8 8 8 8 8 8 8 8 8 8 8 8	Michael Wilson (8) Dwight Clark (3) John Taylor (2) Bubba Paris (10) Michael Wilson (8) Dwight Clark (3) John Taylor (2) Bubba Paris (10) Michael Wilson (9) Michael Carler (12) Mith McColl (11) Mith McColl (11) Dwight Clark (3) Michael Carler (12) Mith McColl (11) Mith McColl (11) Dwight Clark (3) Michael Carler (12) Mith McColl (11) Riki Ellison (12)	RCB SS FS Defe 4-: LE LT RT RE ILB ILB RCB SS FS Offee WR LT LG	21 29 49 42 Inse 3 aligi 91 95 92 67 75 58 55 50 99 99 21 49 46 82 85 77 62	Eric Wright (9) Don Griffin (5) Jeff Fuller (14) Ronnie Lott (12) **mment—(Games 4, 14) Larry Roberts (2) Michael Carter (2) Kevin Lilly (1) Pete Kugler (1) Daniel Stubbs (1) Kevin Fagan (1) Keena Turner (1) Jim Fahnhorst (1) Riki Ellison (1) Michael Walter (1) Michael Walter (1) Bill Romanowski (1) Tim McKyer (2) Don Griffin (1) Leric Wright (1) Jeff Fuller (2) Tom Holmoe (2) **Tomatom Company Compan	RB RB Defe LE NT RE LOLE LILB ROLE LCB RCB SS FS Offee WR LT LG C RG RT	8 33 35 44 nse 78 95 64 75 3 94 54 59 99 3 3 53 26 29 31 43 40 42 43	Joe Montana (15) Steve Young (1) Roger Craig (12) Dexter Carter (4) Tom Rathman (16) Pierce Holt (16) Michael Carter (13) Jim Burt (3) Kevin Fagan (16) Charles Haley (16) Matt Millen (16) Keith DeLong (13) Michael Walter (3) Bill Romanowski (16) Darryl Pollard (16) Don Griffin (16) Chet Brooks (8) Dave Waymer (5) Johnnie Jackson (3) Ronnie Lott (9) Dave Waymer (6) 1991 John Taylor (16) Steve Wallace (16) Guy McIntyre (16) Jesse Sapolu (16) Roy Foster (16) Harris Barton (16)	RB RB Defe LE NT RE LOLE LILB ROLE LCB RCB SS Offer WR LT LG	8 32 44 mse 78 95 97 75 96 97 75 59 53 25 29 41 31 36 28 40 mse 82 74 62	Steve Young (16) Ricky Watters (13) Tom Rathman (15) Pierce Holt (15) Michael Carter (11) Ted Washington (4) Kevin Fagan (11) Dennis Brown (3) Ted Washington (2) Tim Harris (14) Keith DeLong (9) Bill Romanowski (3) Michael Walter (2) Michael Walter (11) Bill Romanowski (2) Bill Romanowski (11) Eric Davis (16) Don Griffin (16) David Whitmore (11) Thane Gash (3) Merton Hanks (2) Dana Hall (15) Johnnie Jackson (1) 1993 John Taylor (16) Steve Wallace (15) Guy McIntyre (16)	RT RE LLB MLB LCB RCB SS FS Offen WR LT LG C	97 97 96 95 75 92 55 53 99 53 55 25 29 36 46 36 28	Ted Washington (1) Ted Washington (7) Dennis Brown (2) Artie Smith (1) Kevin Fagan (6) Artie Smith (3) Troy Wilson (1) John Johnson (4) Bill Romanowski (4) Mike Walter (1) Keith DeLong (1) Mike Walter (6) Bill Romanowski (2) Larry Kelm (1) Bill Romanowski (5) John Johnson (3) Eric Davis (10) Don Griffin (8) Merton Hanks (2) Tim McDonald (10) Merton Hanks (8) Dana Hall (2) 1994 John Taylor (15) Nate Singleton (1) Steve Wallace (16) Jesse Sapolu (13) Bart Oates (15)
WR 8 8 8 8 8 8 8 8 8 8 8 8 8 8 8 8 8 8 8	Michael Wilson (8) Dwight Clark (3) John Taylor (2) Bubba Paris (10) Michael Wilson (9) Michael Walson (9) Michael Walson (9) Michael Walson (9) Michael Walter (12)	RCB SS FS Defe 4 - C LE LT RT RE ILB ILB RCB SS FS Offee WR LT LG C	21 29 49 42 Inse 3 aligi 91 95 92 67 75 58 55 50 99 99 21 49 46 82 85 77 62 61	Eric Wright (9) Don Griffin (5) Jeff Fuller (14) Ronnie Lott (12) **mment—(Games 4, 14) Larry Roberts (2) Michael Carter (2) Kevin Lilly (1) Pete Kugler (1) Daniel Stubbs (1) Kevin Fagan (1) Keena Turner (1) Jim Fahnhorst (1) Riki Ellison (1) Michael Walter (1) Michael Walter (1) Bill Romanowski (1) Tim McKyer (2) Don Griffin (1) Leric Wright (1) Jeff Fuller (2) Tom Holmoe (2) **Tomation of the state of	RB RB Defe LE NT RE LOLE LILB ROLE LCB RCB SS FS Offee WR LT LG C RG	8 33 35 44 nse 78 95 64 75 3 94 54 59 99 3 3 53 26 29 31 43 40 42 43	Joe Montana (15) Steve Young (1) Roger Craig (12) Dexter Carter (4) Tom Rathman (16) Pierce Holt (16) Michael Carter (13) Jim Burt (3) Kevin Fagan (16) Charles Haley (16) Matt Millen (16) Keith DeLong (13) Michael Walter (3) Bill Romanowski (16) Darryl Pollard (16) Don Griffin (16) Chet Brooks (8) Dave Waymer (5) Johnnie Jackson (3) Ronnie Lott (9) Dave Waymer (6) 1991 John Taylor (16) Steve Wallace (16) Guy McIntyre (16) Jesse Sapolu (16) Roy Foster (16) Harris Barton (16) Brent Jones (9)	RB RB Defe LE NT RE LOLE LILB ROLE LCB RCB SS Offer WR LT LG C	8 32 44 mse 78 95 97 75 96 97 75 59 53 25 29 41 31 36 28 40 es 82 74 62 61	Steve Young (16) Ricky Watters (13) Tom Rathman (15) Pierce Holt (15) Michael Carter (11) Ted Washington (4) Kevin Fagan (11) Dennis Brown (3) Ted Washington (2) Tim Harris (14) Keith DeLong (9) Bill Romanowski (3) Michael Walter (2) Michael Walter (11) Bill Romanowski (2) Bill Romanowski (11) Eric Davis (16) Don Griffin (16) Don Griffin (16) David Whitmore (11) Thane Gash (3) Merton Hanks (2) Dana Hall (15) Johnnie Jackson (1) 1993 John Taylor (16) Steve Wallace (15) Guy McIntyre (16) Jesse Sapolu (16)	RT RE LLB MLB RLB RCB SS FS Offen WR LT LG	97 97 96 95 75 92 55 53 99 53 55 25 29 36 46 36 28	Ted Washington (1) Ted Washington (7) Dennis Brown (2) Artie Smith (1) Kevin Fagan (6) Artie Smith (3) Troy Wilson (1) John Johnson (4) Bill Romanowski (4) Mike Walter (1) Keith DeLong (1) Mike Walter (6) Bill Romanowski (2) Larry Kelm (1) Bill Romanowski (5) John Johnson (3) Eric Davis (10) Don Griffin (8) Merton Hanks (2) Tim McDonald (10) Merton Hanks (8) Dana Hall (2) 1994 John Taylor (15) Nate Singleton (1) Steve Wallace (16) Jesse Sapolu (13)
WR 8 8 8 8 8 8 8 8 8 8 8 8 8 8 8 8 8 8 8	Michael Wilson (8) Dwight Clark (3) John Taylor (2) Bubba Paris (10) Michael Wilson (9) Michael Walson (9) Michael Walson (9) Michael Walson (9) Michael Walson (1) Michael Walter (12) Michael Walter (10)	RCB SS FS Defe 4-: LE LT RT RE ILB ILB RCB SS FS Offee WR LT LG C RG	21 29 49 42 Inse 3 aligi 91 95 92 67 75 58 55 50 99 99 21 49 46 82 85 77 62 61 69	Eric Wright (9) Don Griffin (5) Jeff Fuller (14) Ronnie Lott (12) Imment—(Games 4, 14) Larry Roberts (2) Michael Carter (2) Kevin Lilly (1) Pete Kugler (1) Daniel Stubbs (1) Kevin Fagan (1) Keena Turner (1) Jim Fahnhorst (1) Riki Ellison (1) Michael Walter (1) Michael Walter (1) Bill Romanowski (1) Tim McKyer (2) Don Griffin (1) Leric Wright (1) Jeff Fuller (2) Tom Holmoe (2) 1989 John Taylor (15) Michael Wilson (1) Bubba Paris (16) Guy McIntyre (14) Jesse Sapolu (16) Bruce Collie (14)	RB RB Defe LE NT RE LOLE LILB ROLE LCB RCB SS FS Offee WR LT LG C RG RT TE	8 33 35 44 nse 78 95 64 75 3 94 54 59 99 3 3 53 26 29 31 43 40 42 43 see 62 61 67 79 84 81	Joe Montana (15) Steve Young (1) Roger Craig (12) Dexter Carter (4) Tom Rathman (16) Pierce Holt (16) Michael Carter (13) Jim Burt (3) Kevin Fagan (16) Charles Haley (16) Matt Millen (16) Keith DeLong (13) Michael Walter (3) Bill Romanowski (16) Darryl Pollard (16) Don Griffin (16) Chet Brooks (8) Dave Waymer (5) Johnnie Jackson (3) Ronnie Lott (9) Dave Waymer (6) 1991 John Taylor (16) Steve Wallace (16) Guy McIntyre (16) Jesse Sapolu (16) Roy Foster (16) Harris Barton (16) Brent Jones (9) Jamie Williams (7)	RB RB Defe LE NT RE LOLE LILB ROLE LCB RCB SS Offer WR LT LG C RG	8 32 44 mse 78 95 97 75 96 97 75 59 53 25 29 41 31 36 28 40 es 82 74 62 61 64	Steve Young (16) Ricky Watters (13) Tom Rathman (15) Pierce Holt (15) Michael Carter (11) Ted Washington (4) Kevin Fagan (11) Dennis Brown (3) Ted Washington (2) Tim Harris (14) Keith DeLong (9) Bill Romanowski (3) Michael Walter (2) Michael Walter (2) Michael Walter (11) Bill Romanowski (2) Bill Romanowski (11) Eric Davis (16) Don Griffin (16) David Whitmore (11) Thane Gash (3) Merton Hanks (2) Dana Hall (15) Johnnie Jackson (1) 1993 John Taylor (16) Steve Wallace (15) Guy McIntyre (16) Jesse Sapolu (16) Ralph Tamm (16)	RT RE LLB MLB RLB LCB RCB SS FS Offen WR LT LG C RG	97 97 96 95 75 92 55 53 99 53 55 25 29 36 46 36 28	Ted Washington (1) Ted Washington (7) Dennis Brown (2) Artie Smith (1) Kevin Fagan (6) Artie Smith (3) Troy Wilson (1) John Johnson (4) Bill Romanowski (4) Mike Walter (1) Keith DeLong (1) Mike Walter (6) Bill Romanowski (2) Larry Kelm (1) Bill Romanowski (5) John Johnson (3) Eric Davis (10) Don Griffin (8) Merton Hanks (2) Tim McDonald (10) Merton Hanks (8) Dana Hall (2) 1994 John Taylor (15) Nate Singleton (1) Steve Wallace (16) Jesse Sapolu (13) Bart Oates (15) Derrick Deese (15)
WR 8 8 8 8 8 8 8 8 8 8 8 8 8 8 8 8 8 8 8	Michael Wilson (8) Dwight Clark (3) John Taylor (2) Bubba Paris (10) Michael Wilson (9) Michael Walson (9) Michael Walson (9) Michael Walson (9) Michael Walter (12)	RCB SS FS Defe 4 - C LE LT RT RE ILB ILB RCB SS FS Offee WR LT LG C	21 29 49 42 Inse 3 aligi 91 95 92 67 75 58 55 50 99 99 21 49 46 82 85 77 62 61	Eric Wright (9) Don Griffin (5) Jeff Fuller (14) Ronnie Lott (12) **mment—(Games 4, 14) Larry Roberts (2) Michael Carter (2) Kevin Lilly (1) Pete Kugler (1) Daniel Stubbs (1) Kevin Fagan (1) Keena Turner (1) Jim Fahnhorst (1) Riki Ellison (1) Michael Walter (1) Michael Walter (1) Bill Romanowski (1) Tim McKyer (2) Don Griffin (1) Leric Wright (1) Jeff Fuller (2) Tom Holmoe (2) **Tomation of the state of	RB RB Defe LE NT RE LOLE LILB ROLE LCB RCB SS FS Offee WR LT LG C RG RT	8 33 35 44 nse 78 95 64 75 3 94 54 59 99 3 3 53 26 29 31 43 40 42 43	Joe Montana (15) Steve Young (1) Roger Craig (12) Dexter Carter (4) Tom Rathman (16) Pierce Holt (16) Michael Carter (13) Jim Burt (3) Kevin Fagan (16) Charles Haley (16) Matt Millen (16) Keith DeLong (13) Michael Walter (3) Bill Romanowski (16) Darryl Pollard (16) Don Griffin (16) Chet Brooks (8) Dave Waymer (5) Johnnie Jackson (3) Ronnie Lott (9) Dave Waymer (6) 1991 John Taylor (16) Steve Wallace (16) Guy McIntyre (16) Jesse Sapolu (16) Roy Foster (16) Harris Barton (16) Brent Jones (9)	RB RB Defe LE NT RE LOLE LILB ROLE LCB RCB SS Offer WR LT LG C	8 32 44 mse 78 95 97 75 96 97 75 59 53 25 29 41 31 36 28 40 es 82 74 62 61	Steve Young (16) Ricky Watters (13) Tom Rathman (15) Pierce Holt (15) Michael Carter (11) Ted Washington (4) Kevin Fagan (11) Dennis Brown (3) Ted Washington (2) Tim Harris (14) Keith DeLong (9) Bill Romanowski (3) Michael Walter (2) Michael Walter (11) Bill Romanowski (2) Bill Romanowski (11) Eric Davis (16) Don Griffin (16) Don Griffin (16) David Whitmore (11) Thane Gash (3) Merton Hanks (2) Dana Hall (15) Johnnie Jackson (1) 1993 John Taylor (16) Steve Wallace (15) Guy McIntyre (16) Jesse Sapolu (16)	RT RE LLB MLB RLB LCB RCB SS FS Offen WR LT LG C RG	97 97 96 95 75 92 55 53 99 53 52 53 55 25 29 36 46 36 28	Ted Washington (1) Ted Washington (7) Dennis Brown (2) Artie Smith (1) Kevin Fagan (6) Artie Smith (3) Troy Wilson (1) John Johnson (4) Bill Romanowski (4) Mike Walter (1) Keith DeLong (1) Mike Walter (6) Bill Romanowski (2) Larry Kelm (1) Bill Romanowski (5) John Johnson (3) Eric Davis (10) Don Griffin (8) Merton Hanks (2) Tim McDonald (10) Merton Hanks (8) Dana Hall (2) 1994 John Taylor (15) Nate Singleton (1) Steve Wallace (16) Jesse Sapolu (13) Bart Oates (15) Derrick Deese (15) Harris Barton (9)





××	× × × —				`	M.	THE BAY						- x x x x x
TE 8	4 Brent Jones (15)	RB	41	Terry Kirby (9)	l	11	Ty Detmer (1)	RB	25	Charlie Garner (15)	LOLB	3 98	Julian Peterson (16)
WR 8	0 Jerry Rice (16)		20	Derek Loville (7)	RB	20	Garrison Hearst (16)	FB	40	Fred Beasley (15)	LILB	50	Derek Smith (16)
QB	8 Steve Young (16)	RB	40	William Floyd (9)	RB	44	Marc Edwards (12)	Defe	ıse		RILB	53	Jeff Ulbrich (13)
RB 3	2 Ricky Watters (16)		44	Tommy Vardell (6)	Defe	nse		LE	94	Anthony Pleasant (16)		55	Jamie Winborn (3)
RB 4			29	Anthony Lynn (1)	LE	92	Roy Barker (16)	LT	97	Bryant Young (15)	LCB	29	Ahmed Plummer (15
4	3 Marc Logan (5)	Defe	nse		LT	97	Bryant Young (12)	RT	99	Brentson Buckner (16)	RCB	36	Jason Webster (16)
Defense		LE	92	Roy Barker (16)		98	Gabe Wilkins (4)	RE	95	John Engelberger (13)	SS	33	Tony Parrish (11)
LE 9	` '	LT	97	Bryant Young (16)	RT	90	Junior Bryant (16)		90	Junior Bryant (3)	FS	38	Ronnie Heard (6)
LT 9	, ,	RT	94	Dana Stubblefield (16)	RE	56	Chris Doleman (16)	LOLB		Jeff Posey (9)		31	Zack Bronson (5)
RT 9	\ /	RE	56	Chris Doleman (16)	LILB	54	Lee Woodall (15)		98	Julian Peterson (7)		33	Tony Parrish (5)
RE 5	, ,	LILB		Lee Woodall (14)	RILB		Winfred Tubbs (15)	LILB	51	Ken Norton, Jr. (15)			
LILB 5	` '	DII D	51	Ken Norton, Jr. (2)	ROLB		Ken Norton, Jr. (16)	RILB	55	Winfred Tubbs (14)			2003
RILB 5	• ()	RILB		Ken Norton, Jr. (13)	LCB	38	Darnell Walker (10)	LCB	29	Ahmed Plummer (14)	Offer	nse	
ROLB 5	, , ,	ROLE		Gary Plummer (10)	DCD	43	Antonio Langham (6)	RCB	36	Jason Webster (11)	WR	81	Terrell Owens (15)
LCB 2	()	LCB	55 22	Kevin Mitchell (3) Tyronne Drakeford (16)	RCB	21 38	R.W. McQuarters (7) Darnell Walker (6)	SS	30 28	Lance Schulters (8) John Keith (3)	LT	63	Derrick Deese (11)
RCB 2		RCB	23	Marquez Pope (16)		23	Marquez Pope (3)		38	Ronnie Heard (3)		77	Kwame Harris (5)
SS 4	` '	SS	46	Tim McDonald (16)	SS	46	Tim McDonald (16)	FS	23	Pierson Prioleau (5)	LG	66	Eric Heitmann (8)
FS 3	` '	FS	36	Merton Hanks (16)	FS	36	Merton Hanks (16)	13	31	Zack Bronson (6)		69	Kyle Kosier (7)
2	` '	10	50	Wichton Hanks (10)	10	50	Worton Hanks (10)		30	Lance Schulters (4)	С	62	Jeremy Newberry (16
_	o Bana Han (o)			1997			1999		00	Lance Conditions (4)	RG	65	Ron Stone (13)
	1995	0,,,		1991	0"		1999			2001	рт	69	Kyle Kosier (2)
Offeren		Offer		L L Chalcas (10)	Offer		Tarrell Organa (10)	044		2001	RT	78	Scott Gragg (14)
Offense WR 8		WR LT	83 63	J.J. Stokes (16) Derrick Deese (13)	WR	81 83	Terrell Owens (12) J.J. Stokes (4)	Offen WR	1 se 81	Terrell Owens (16)	TE	69 88	Kyle Kosier (2) Jed Weaver (15)
LT 7	• ' '	LG	65	Ray Brown (16)	LT	03 74	Dave Fiore (16)	l	63	Derrick Deese (16)	WR	89	Tai Streets (16)
7	()	C	67	Chris Dalman (13)	LG	65	Ray Brown (16)	LT LG	65	Ray Brown (16)	QB	5	Jeff Garcia (13)
LG 6	()	RG	66	Kevin Gogan (16)	C	67	Chris Dalman (15)	C	62	Jeremy Newberry (15)	QD	13	Tim Rattay (3)
7	1 ()	RT	76	Kirk Scrafford (16)	RG	62	Jeremy Newberry (14)	RG	74	Dave Fiore (16)	RB	20	Garrison Hearst (12)
C 6		TE	84	Brent Jones (12)	l IIG	63	Derrick Deese (2)	RT	78	Scott Gragg (16)	110	32	Kevan Barlow (4)
6			85	Greg Clark (4)	RT	63	Derrick Deese (14)	TE	82	Eric Johnson (14)	FB	40	Fred Beasley (11)
RG 6		WR	81	Terrell Owens (15)		62	Jeremy Newberry (2)	WR	83	J.J. Stokes (16)	Defe		()
RT 7			80	Jerry Rice (1)	TE	85	Greg Clark (11)	QB	5	Jeff Garcia (16)	LE	95	John Engelberger (15)
7	6 Kirk Scrafford (4)	QB	8	Steve Young (15)	WR	80	Jerry Rice (16)	RB	20	Garrison Hearst (16)	LT	97	Bryant Young (16)
TE 8	4 Brent Jones (16)		14	Jim Druckenmiller (1)	QB	5	Jeff Garcia (10)	FB	40	Fred Beasley (12)	RT	90	Travis Kirschke (15)
WR 8	0 Jerry Rice (16)	RB	20	Garrison Hearst (13)		18	Steve Stenstrom (3)	Defe	ıse		RE	96	Andre Carter (16)
	8 Steve Young (11)		41	Terry Kirby (3)		8	Steve Young (3)	LE	96	Andre Carter (15)	LOLB		Julian Peterson (16)
18	()	RB	40	William Floyd (15)	RB	25	Charlie Garner (15)	LT	97	Bryant Young (16)	LILB	50	Derek Smith (16)
RB 2	(/	Defe			RB	40	Fred Beasley (11)	RT	94	Dana Stubblefield (16)	RILB		Jeff Ulbrich (15)
RB 4	- , ,	LE	92	Roy Barker (14)	. .	44	Tommy Vardell (4)	RE	95	John Engelberger (14)	LCB	29	Ahmed Plummer (14)
Doferno	()	LT	97	Bryant Young (11)	Defe		Leff Decey (C)	LOLB		Julian Peterson (14)	RCB	24	Mike Rumph (13)
Defense		DT	90 94	Junior Bryant (4)	LE	96	Jeff Posey (6)	LILB	50 52	Derek Smith (14) Jeff Ulbrich (14)	SS	33	Tony Parrish (16) Zack Bronson (12)
LE 9	()	RT RE	56	Dana Stubblefield (16) Chris Doleman (16)		90 95	Junior Bryant (5) Marvin Washington (5)	RILB LCB	53 29	Ahmed Plummer (15)	FS	31	Zack Diolison (12)
RT 9	, ,	LILB		Lee Woodall (16)	LT	97	Bryant Young (16)	RCB	36	Jason Webster (16)			2004
RE 5		RILB		Gary Plummer (16)	RT	90	Junior Bryant (11)	SS	30	Lance Schulters (16)			2004
LILB 5		ROLE		Ken Norton, Jr. (16)	l	99	Brentson Buckner (5)	FS	31	Zack Bronson (16)	Offer		0 1:1 11(1) (45)
RILB 5	()	LCB	26	Rod Woodson (14)	RE	98	Gabe Wilkins (15)	' '	01	Zaok Bronoon (10)	WR	84	Cedrick Wilson (15)
ROLB 5		RCB		Darnell Walker (11)	LILB		Lee Woodall (16)			2002	LT	69	Kyle Kosier (9)
LCB 2	• , ,		23	Marquez Pope (5)	RILB		Winfred Tubbs (15)	Offen	00	2002	LG	77 66	Kwame Harris (7) Eric Heitmann (16)
RCB 2	3 Marquez Pope (16)	SS	46	Tim McDonald (15)	ROLB	51	Ken Norton, Jr. (16)	WR	81	Terrell Owens (14)	C	52	Brock Gutierrez (15)
SS 4	()	FS	36	Merton Hanks (16)	LCB	38	Darnell Walker (8)	LT	63	Derrick Deese (14)	RG	65	Justin Smiley (9)
FS 3	6 Merton Hanks (16)					21	R.W. McQuarters (4)	LG	66	Eric Heitmann (12)	110	69	Kyle Kosier (7)
				1998	RCB	35	Ramos McDonald (7)		74	Dave Fiore (3)	RT	78	Scott Gragg (16)
	1996	Offer	nse			29	Mark McMillian (6)	С	62	Jeremy Newberry (16)	TE	82	Eric Johnson (14)
Offense	•	WR	83	J.J. Stokes (12)	SS	46	Tim McDonald (16)	RG	65	Ron Stone (15)	WR	85	Brandon Lloyd (13)
WR 8	1 Terrell Owens (10)		81	Terrell Owens (4)	FS	30	Lance Schulters (13)	RT	78	Scott Gragg (16)	QB	13	Tim Rattay (9)
8	3 J.J. Stokes (6)	LT	63	Derrick Deese (8)				TE	82	Eric Johnson (10)		7	Ken Dorsey (7)
LT 7	4 Steve Wallace (16)		72	Jamie Brown (5)			2000		88	Justin Swift (4)	RB	32	Kevin Barlow (14)
LG 6	5 Ray Brown (16)		74	Dave Fiore (3)	Offer	ıse		WR	89	Tai Streets (14)	FB	40	Fred Beasley (10)
C 6	1 Jesse Sapolu (16)	LG	65	Ray Brown (16)	WR	81	Terrell Owens (13)		83	J.J. Stokes (8)	Defe	nse	
RG 6	` '	С	67	Chris Dalman (15)	LT	63	Derrick Deese (13)	QB	5	Jeff Garcia (16)	LE	95	John Engelberger (15)
RT 7	` '	RG	66	Kevin Gogan (16)	LG	65	Ray Brown (16)	RB	20	Garrison Hearst (16)	LT	91	Anthony Adams (12)
7	()	RT	63	Derrick Deese (8)	C	62	Jeremy Newberry (16)	FB	40	Fred Beasley (14)	RT	97	Bryant Young (16)
TE 8	()		76	Kirk Scrafford (8)	RG	74	Dave Fiore (15)	Defe		A 1 0 1 11=1	RE	96	Andre Carter (6)
8	. ,	TE	85	Greg Clark (9)	RT	78	Scott Gragg (16)	LE	96	Andre Carter (16)	1	94	Brandon Whiting (5)
WR 8	• , ,	ME	82	Irv Smith (7)	TE	85	Greg Clark (15)	LT	97	Bryant Young (16)	1015	92	Tony Brown (4)
	8 Steve Young (13)	WR	80	Jerry Rice (16)	WR	80	Jerry Rice (16)	RT	94	Dana Stubblefield (15)	LOLB		Jeff Ulbrich (14)
18	8 Elvis Grbac (3)	QB	8	Steve Young (15)	QB	5	Jeff Garcia (16)	RE	91	Chike Okeafor (16)	LILB	50	Derek Smith (14)
,,	S Elito dibuo (0)	ا میں		021 MEDIA GL				•		CISCO 49ERS	-:-0	50	Solot online (1



× :	< ×	× ×				<		× FAITHFUL THE BAY						- × × × × ×
RILB	55	Jamie Winborn (10)	RE	96	Melvin Oliver (14)	DE	94	Justin Smith (16)	DT	90	Isaac Sopoaga (16)	Defe		D M D 11(40)
LCB	29 23	Ahmed Plummer (6) Jimmy Williams (6)	LB LB	56 50	Brandon Moore (11) Derek Smith (12)	OLB LILB	98 51	Parys Haralson (10)	NT DT	92 94	Aubrayo Franklin (16) Justin Smith (16)	DT	91 90	Ray McDonald (16) Isaac Sopoaga (9)
RCB		Shawntae Spencer (12)	LB	50 99	Manny Lawson (11)	LILD	53	Takeo Spikes (13) Jeff Ulbrich (3)	SAM		Manny Lawson (16)	NT DT	94	Justin Smith (14)
SS	33	Tony Parrish (16)	LCB	36	Shawntae Spencer (13)	RILB	52	Patrick Willis (16)	TED	51	Takeo Spikes (16)	OLB		Ahmad Brooks (16)
FS	38	Ronnie Heard (14)	RCB	27	Walt Harris (15)	OLB	99	Manny Lawson (10)	MIKE		Patrick Willis (15)	ILB	53	NaVorro Bowman (16)
		,	SS	26	Mark Roman (11)	LCB	22	Nate Clements (15)	WILL		Parys Haralson (15)	ILB	52	Patrick Willis (16)
		2005		33	Tony Parrish (5)	RCB	27	Walt Harris (16)		55	Ahmad Brooks (1)	OLB	99	Aldon Smith (16)
Offe	se		FS	28	Keith Lewis (9)	SS	32	Michael Lewis (16)	LCB	36	Shawntae Spencer (16)	LCB		Carlos Rogers (16)
WR	83	Arnaz Battle (8)		20	Mike Adams (8)	FS	26	Mark Roman (16)	RCB	22	Nate Clements (16)	RCB		Tarell Brown (16)
	84	Johnnie Morton (7)							SS	30	Reggie Smith (7)	CB	29	Chris Culliver (6)
LT	68	Adam Snyder (7)			2007			2009		23	Taylor Mays (6)	SS	31	Donte Whitner (16)
	67	Anthony Clement (6)	Offer			Offen			FS	32 38	Michael Lewis (3) Dashon Goldson (16)	FS	38	Dashon Goldson (16)
	75	Jonas Jennings (3)	WR	83	Arnaz Battle (15)	WR	84	Josh Morgan (15)	13	30	Dasilon doluson (10)			
LG	65	Justin Smiley (16)	LT	68	Adam Snyder (11)	LT	74	Joe Staley (9)			2011			
С	52 66	Jeremy Newberry (10) Eric Heitmann (6)	1.0	75 71	Jonas Jennings (5) Larry Allen (16)	1.0	65 64	Barry Sims (7) David Baas (16)	Offe	200	2011			2013
RG	66	Eric Heitmann (10)	LG C	71 66	Eric Heitmann (16)	LG C	66	Eric Heitmann (16)	WR		Michael Crabtree (14)	Offe	nse	
nu	64	David Baas (5)	RG	65	Justin Smiley (8)	RG	62	Chilo Rachal (15)	VVII	17	Braylon Edwards (5)	WR	81	Anguan Boldin (16)
RT	77	Kwame Harris (16)		64	David Baas (8)	RT	68	Adam Snyder (15)	LT	74	Joe Staley (16)	LT	74	Joe Staley (16)
TE	49	Terry Jones (5)	RT	74	Joe Staley (16)	TE	85	Vernon Davis (16)	LG	77	Mike lupati (16)	LG	77	Mike lupati (12)
	47	Billy Bajema (5)	TE	85	Vernon Davis (14)		46	Delanie Walker (8)	С	59	Jonathan Goodwin (16)		68	Adam Snyder (4)
WR	85	Brandon Lloyd (15)	WR	82	Darrell Jackson (15)	WR	15	Michael Crabtree (11)	RG	68	Adam Snyder (13)	С	59	Jonathan Goodwin (16)
QB	11	Alex Smith (7)	QB	11	Alex Smith (7)		88	Isaac Bruce (7)		62	Chilo Rachal (3)	RG	75	Alex Boone (16)
	13	Tim Rattay (4)		12	Trent Dilfer (6)	QB	11	Alex Smith (10)	RT	76	Anthony Davis (16)	RT	76	Anthony Davis (16)
	7	Ken Dorsey (3)		13	Sean Hill (2)	DD	13	Shaun Hill (6)	TE	85	Vernon Davis (16)	TE	85	Vernon Davis (15)
DD	3 32	Cody Pickett (2)	DD	17	Chris Weinke (1)	RB	21 29	Frank Gore (14)		46 81	Delanie Walker (7)	WD	89	Vance McDonald (5)
RB FB	32 40	Kevin Barlow (12) Fred Beasley (7)	RB FB	21	Frank Gore (15)	-D		Glen Coffee (2)	WD		Justin Peelle (2)	WR	10	Kyle Williams (5)
						I FK								
		ricu beasity (1)		40 nse	Moran Norris (5)	FB Defe i	44 nse	Moran Norris (7)	WR	15 19	Joshua Morgan (5) Ted Ginn Jr. (3)	QB	15 7	Michael Crabtree (5) Colin Kaepernick (16)
Defe LE			Defe		Bryant Young (15)	l		Isaac Sopoaga (16)	QB	19 11	Ted Ginn Jr. (3) Alex Smith (16)	QB RB	7	Colin Kaepernick (16)
Defe	nse	Bryant Young (13) Anthony Adams (15)	Defe	nse	` ,	Defe	nse	, ,		19	Ted Ginn Jr. (3)	I		· ,
Defe LE NT RE	97 91 94	Bryant Young (13) Anthony Adams (15) Marques Douglas (15)	Defe LE DT	nse 97	Bryant Young (15)	Defei DT NT DT	90 92 94	Isaac Sopoaga (16)	QB	19 11 21 49	Ted Ginn Jr. (3) Alex Smith (16)	RB	7 21 49	Colin Kaepernick (16) Frank Gore (16)
Defe LE NT RE LOLE	97 91 94 98	Bryant Young (13) Anthony Adams (15) Marques Douglas (15) Julian Peterson (15)	Defe LE DT DE	97 92 90 94	Bryant Young (15) Aubrayo Franklin (13) Isaac Sopoaga (3) Marques Douglas (16)	Defei DT NT DT SAM	90 92 94 99	Isaac Sopoaga (16) Aubrayo Franklin (16) Justin Smith (16) Manny Lawson (16)	QB RB FB	19 11 21 49 44	Ted Ginn Jr. (3) Alex Smith (16) Frank Gore (15)	RB FB Defe DT	7 21 49 nse 91	Colin Kaepernick (16) Frank Gore (16) Bruce Miller (13) Ray McDonald (14)
Defe LE NT RE	97 91 94 98 56	Bryant Young (13) Anthony Adams (15) Marques Douglas (15) Julian Peterson (15) Brandon Moore (8)	Defer LE DT DE LOLB	97 92 90 94 98	Bryant Young (15) Aubrayo Franklin (13) Isaac Sopoaga (3) Marques Douglas (16) Parys Haralson (11)	Defer DT NT DT SAM TED	90 92 94 99 51	Isaac Sopoaga (16) Aubrayo Franklin (16) Justin Smith (16) Manny Lawson (16) Takeo Spikes (15)	QB RB FB	19 11 21 49 44 ense	Ted Ginn Jr. (3) Alex Smith (16) Frank Gore (15) Bruce Miller (8) Moran Norris (2)	RB FB Defe DT NT	7 21 49 nse 91 90	Colin Kaepernick (16) Frank Gore (16) Bruce Miller (13) Ray McDonald (14) Glenn Dorsey (13)
Defe LE NT RE LOLE LILB	97 91 94 98 56 50	Bryant Young (13) Anthony Adams (15) Marques Douglas (15) Julian Peterson (15) Brandon Moore (8) Derek Smith (5)	Defer LE DT DE LOLB LILB	97 92 90 94 98 50	Bryant Young (15) Aubrayo Franklin (13) Isaac Sopoaga (3) Marques Douglas (16) Parys Haralson (11) Derek Smith (14)	Defei DT NT DT SAM TED MIKE	90 92 94 99 51 52	Isaac Sopoaga (16) Aubrayo Franklin (16) Justin Smith (16) Manny Lawson (16) Takeo Spikes (15) Patrick Willis (16)	QB RB FB Defe	19 11 21 49 44 ense 91	Ted Ginn Jr. (3) Alex Smith (16) Frank Gore (15) Bruce Miller (8) Moran Norris (2) Ray McDonald (15)	RB FB Defe DT NT DT	7 21 49 nse 91 90 94	Colin Kaepernick (16) Frank Gore (16) Bruce Miller (13) Ray McDonald (14) Glenn Dorsey (13) Justin Smith (16)
Defe LE NT RE LOLE	97 91 94 98 56 50	Bryant Young (13) Anthony Adams (15) Marques Douglas (15) Julian Peterson (15) Brandon Moore (8) Derek Smith (5) Derek Smith (11)	Defer LE DT DE LOLB LILB RILB	97 92 90 94 98 50 52	Bryant Young (15) Aubrayo Franklin (13) Isaac Sopoaga (3) Marques Douglas (16) Parys Haralson (11) Derek Smith (14) Patrick Willis (16)	Defeid DT NT DT SAM TED MIKE WILL	90 92 94 99 51 52 98	Isaac Sopoaga (16) Aubrayo Franklin (16) Justin Smith (16) Manny Lawson (16) Takeo Spikes (15) Patrick Willis (16) Parys Haralson (16)	QB RB FB Defe	19 11 21 49 44 ense 91 90	Ted Ginn Jr. (3) Alex Smith (16) Frank Gore (15) Bruce Miller (8) Moran Norris (2) Ray McDonald (15) Isaac Sopoaga (15)	RB FB Defe DT NT DT OLB	7 21 49 nse 91 90 94 55	Colin Kaepernick (16) Frank Gore (16) Bruce Miller (13) Ray McDonald (14) Glenn Dorsey (13) Justin Smith (16) Ahmad Brooks (16)
Defe LE NT RE LOLE LILB	97 91 94 98 56 50 50	Bryant Young (13) Anthony Adams (15) Marques Douglas (15) Julian Peterson (15) Brandon Moore (8) Derek Smith (5) Derek Smith (11) Jeff Ulbrich (5)	Defer LE DT DE LOLB LILB RILB ROLB	97 92 90 94 98 50 52 8 95	Bryant Young (15) Aubrayo Franklin (13) Isaac Sopoaga (3) Marques Douglas (16) Parys Haralson (11) Derek Smith (14) Patrick Willis (16) Tully Banta—Cain (10)	Defei DT NT DT SAM TED MIKE	90 92 94 99 51 52 98 22	Isaac Sopoaga (16) Aubrayo Franklin (16) Justin Smith (16) Manny Lawson (16) Takeo Spikes (15) Patrick Willis (16) Parys Haralson (16) Nate Clements (6)	QB RB FB Defe DT NT DT	19 11 21 49 44 ense 91 90 94	Ted Ginn Jr. (3) Alex Smith (16) Frank Gore (15) Bruce Miller (8) Moran Norris (2) Ray McDonald (15) Isaac Sopoaga (15) Justin Smith (16)	RB FB Defe DT NT DT OLB ILB	7 21 49 nse 91 90 94 55	Colin Kaepernick (16) Frank Gore (16) Bruce Miller (13) Ray McDonald (14) Glenn Dorsey (13) Justin Smith (16) Ahmad Brooks (16) NaVorro Bowman (16)
Defe LE NT RE LOLE LILB RILB	97 91 94 98 56 50 50 53	Bryant Young (13) Anthony Adams (15) Marques Douglas (15) Julian Peterson (15) Brandon Moore (8) Derek Smith (5) Derek Smith (11) Jeff Ulbrich (5) Andre Carter (13)	Defer LE DT DE LOLB LILB RILB ROLB LCB	97 92 90 94 98 50 52 8 95 22	Bryant Young (15) Aubrayo Franklin (13) Isaac Sopoaga (3) Marques Douglas (16) Parys Haralson (11) Derek Smith (14) Patrick Willis (16) Tully Banta—Cain (10) Nate Clements (16)	Defeid DT NT DT SAM TED MIKE WILL	90 92 94 99 51 52 98 22 31	Isaac Sopoaga (16) Aubrayo Franklin (16) Justin Smith (16) Manny Lawson (16) Takeo Spikes (15) Patrick Willis (16) Parys Haralson (16) Nate Clements (6) Dre' Bly (6)	QB RB FB Defe DT NT DT OLB	19 11 21 49 44 ense 91 90 94 55	Ted Ginn Jr. (3) Alex Smith (16) Frank Gore (15) Bruce Miller (8) Moran Norris (2) Ray McDonald (15) Isaac Sopoaga (15) Justin Smith (16) Ahmad Brooks (16)	RB FB Defe DT NT DT OLB ILB	7 21 49 91 90 94 55 53 52	Colin Kaepernick (16) Frank Gore (16) Bruce Miller (13) Ray McDonald (14) Glenn Dorsey (13) Justin Smith (16) Ahmad Brooks (16) NaVorro Bowman (16) Patrick Willis (14)
Defe LE NT RE LOLE LILB	97 91 94 98 56 50 50 53 96 26	Bryant Young (13) Anthony Adams (15) Marques Douglas (15) Julian Peterson (15) Brandon Moore (8) Derek Smith (5) Derek Smith (11) Jeff Ulbrich (5)	Defer LE DT DE LOLB LILB RILB ROLB LCB	97 92 90 94 98 50 52 8 95 22	Bryant Young (15) Aubrayo Franklin (13) Isaac Sopoaga (3) Marques Douglas (16) Parys Haralson (11) Derek Smith (14) Patrick Willis (16) Tully Banta—Cain (10)	Defeid DT NT DT SAM TED MIKE WILL	90 92 94 99 51 52 98 22	Isaac Sopoaga (16) Aubrayo Franklin (16) Justin Smith (16) Manny Lawson (16) Takeo Spikes (15) Patrick Willis (16) Parys Haralson (16) Nate Clements (6)	QB RB FB Defe DT NT DT	19 11 21 49 44 ense 91 90 94 55	Ted Ginn Jr. (3) Alex Smith (16) Frank Gore (15) Bruce Miller (8) Moran Norris (2) Ray McDonald (15) Isaac Sopoaga (15) Justin Smith (16)	RB FB Defe DT NT DT OLB ILB	7 21 49 91 90 94 55 53 52	Colin Kaepernick (16) Frank Gore (16) Bruce Miller (13) Ray McDonald (14) Glenn Dorsey (13) Justin Smith (16) Ahmad Brooks (16) NaVorro Bowman (16)
Defe LE NT RE LOLE LILB RILB ROLE LCB	97 91 94 98 56 50 53 96 26 33	Bryant Young (13) Anthony Adams (15) Marques Douglas (15) Julian Peterson (15) Brandon Moore (8) Derek Smith (5) Derek Smith (11) Jeff Ulbrich (5) Andre Carter (13) Bruce Thornton (11) Shawntae Spencer (14) Tony Parrish (9)	Defer LE DT DE LOLB LILB RILB ROLB LCB RCB	97 92 90 94 98 50 52 8 95 22 27	Bryant Young (15) Aubrayo Franklin (13) Isaac Sopoaga (3) Marques Douglas (16) Parys Haralson (11) Derek Smith (14) Patrick Willis (16) Tully Banta—Cain (10) Nate Clements (16) Walt Harris (15)	DefeI DT NT DT SAM TED MIKE WILL LCB	90 92 94 99 51 52 98 22 31 25 36 32	Isaac Sopoaga (16) Aubrayo Franklin (16) Justin Smith (16) Manny Lawson (16) Takeo Spikes (15) Patrick Willis (16) Parys Haralson (16) Nate Clements (6) Dre' Bly (6) Tarell Brown (4) Shawntae Spencer (16) Michael Lewis (15)	QB RB FB Defe DT NT DT OLB ILB	19 11 21 49 44 91 90 94 55 53 52 54	Ted Ginn Jr. (3) Alex Smith (16) Frank Gore (15) Bruce Miller (8) Moran Norris (2) Ray McDonald (15) Isaac Sopoaga (15) Justin Smith (16) Ahmad Brooks (16) NaVorro Bowman (16) Patrick Willis (13) Larry Grant (3)	RB FB Defe DT NT DT OLB ILB	7 21 49 91 90 94 55 53 52 99 51	Colin Kaepernick (16) Frank Gore (16) Bruce Miller (13) Ray McDonald (14) Glenn Dorsey (13) Justin Smith (16) Ahmad Brooks (16) NaVorro Bowman (16) Patrick Willis (14) Aldon Smith (8)
Defe LE NT RE LOLE LILB RILB ROLE LCB RCB SS	97 91 94 98 56 50 53 96 26 36 33 38	Bryant Young (13) Anthony Adams (15) Marques Douglas (15) Julian Peterson (15) Brandon Moore (8) Derek Smith (5) Derek Smith (11) Jeff Ulbrich (5) Andre Carter (13) Bruce Thornton (11) Shawntae Spencer (14) Tony Parrish (9) Ben Emanuel (7)	Defel LE DT DE LOLB LILB RILB ROLB LCB RCB SS	97 92 90 94 98 50 52 8 95 22 27 32	Bryant Young (15) Aubrayo Franklin (13) Isaac Sopoaga (3) Marques Douglas (16) Parys Haralson (11) Derek Smith (14) Patrick Willis (16) Tully Banta—Cain (10) Nate Clements (16) Walt Harris (15) Michael Lewis (16) Mark Roman (16)	DefeI DT NT DT SAM TED MIKE WILL LCB	90 92 94 99 51 52 98 22 31 25 36	Isaac Sopoaga (16) Aubrayo Franklin (16) Justin Smith (16) Manny Lawson (16) Takeo Spikes (15) Patrick Willis (16) Parys Haralson (16) Nate Clements (6) Dre' Bly (6) Tarell Brown (4) Shawntae Spencer (16)	QB RB FB Defe DT NT DT OLB ILB	19 11 21 49 44 **nse 91 90 94 55 53 52 54 98	Ted Ginn Jr. (3) Alex Smith (16) Frank Gore (15) Bruce Miller (8) Moran Norris (2) Ray McDonald (15) Isaac Sopoaga (15) Justin Smith (16) Ahmad Brooks (16) NaVorro Bowman (16) Patrick Willis (13) Larry Grant (3) Parys Haralson (16)	RB FB Defe DT NT OLB ILB ILB OLB	7 21 49 nse 91 90 94 55 53 52 99 51 22	Colin Kaepernick (16) Frank Gore (16) Bruce Miller (13) Ray McDonald (14) Glenn Dorsey (13) Justin Smith (16) Ahmad Brooks (16) NaVorro Bowman (16) Patrick Willis (14) Aldon Smith (8) Dan Skuta (8) Carlos Rogers (16) Tarell Brown (11)
Defe LE NT RE LOLE LILB RILB ROLE LCB RCB	97 91 94 98 56 50 53 96 26 33	Bryant Young (13) Anthony Adams (15) Marques Douglas (15) Julian Peterson (15) Brandon Moore (8) Derek Smith (5) Derek Smith (11) Jeff Ulbrich (5) Andre Carter (13) Bruce Thornton (11) Shawntae Spencer (14) Tony Parrish (9)	Defel LE DT DE LOLB LILB RILB ROLB LCB RCB SS	97 92 90 94 98 50 52 8 95 22 27 32	Bryant Young (15) Aubrayo Franklin (13) Isaac Sopoaga (3) Marques Douglas (16) Parys Haralson (11) Derek Smith (14) Patrick Willis (16) Tully Banta—Cain (10) Nate Clements (16) Walt Harris (15) Michael Lewis (16)	DefeI DT NT DT SAM TED MIKE WILL LCB	90 92 94 99 51 52 98 22 31 25 36 32	Isaac Sopoaga (16) Aubrayo Franklin (16) Justin Smith (16) Manny Lawson (16) Takeo Spikes (15) Patrick Willis (16) Parys Haralson (16) Nate Clements (6) Dre' Bly (6) Tarell Brown (4) Shawntae Spencer (16) Michael Lewis (15) Dashon Goldson (16)	QB RB FB Defe DT NT DT OLB ILB ILB	19 11 21 49 44 Inse 91 90 94 55 53 52 54 98 22	Ted Ginn Jr. (3) Alex Smith (16) Frank Gore (15) Bruce Miller (8) Moran Norris (2) Ray McDonald (15) Isaac Sopoaga (15) Justin Smith (16) Ahmad Brooks (16) NaVorro Bowman (16) Patrick Willis (13) Larry Grant (3) Parys Haralson (16) Carlos Rogers (16)	RB FB Defe DT NT OLB ILB ILB OLB LCB RCB	7 21 49 nse 91 90 94 55 53 52 99 51 22 25 26	Colin Kaepernick (16) Frank Gore (16) Bruce Miller (13) Ray McDonald (14) Glenn Dorsey (13) Justin Smith (16) Ahmad Brooks (16) NaVorro Bowman (16) Patrick Willis (14) Aldon Smith (8) Dan Skuta (8) Carlos Rogers (16) Tarell Brown (11) Tramaine Brock (6)
Defe LE NT RE LOLE LILB RILB ROLE LCB RCB SS	97 91 94 98 56 50 53 96 26 36 33 38	Bryant Young (13) Anthony Adams (15) Marques Douglas (15) Julian Peterson (15) Brandon Moore (8) Derek Smith (5) Derek Smith (11) Jeff Ulbrich (5) Andre Carter (13) Bruce Thornton (11) Shawntae Spencer (14) Tony Parrish (9) Ben Emanuel (7) Mike Adams (9)	Defel LE DT DE LOLB LILB RILB ROLB LCB RCB SS	97 92 90 94 98 50 52 27 32 26	Bryant Young (15) Aubrayo Franklin (13) Isaac Sopoaga (3) Marques Douglas (16) Parys Haralson (11) Derek Smith (14) Patrick Willis (16) Tully Banta—Cain (10) Nate Clements (16) Walt Harris (15) Michael Lewis (16) Mark Roman (16)	Defeid DT NT DT SAM TED MIKE WILL LCB	90 92 94 99 51 52 98 22 31 25 36 32 38	Isaac Sopoaga (16) Aubrayo Franklin (16) Justin Smith (16) Manny Lawson (16) Takeo Spikes (15) Patrick Willis (16) Parys Haralson (16) Nate Clements (6) Dre' Bly (6) Tarell Brown (4) Shawntae Spencer (16) Michael Lewis (15)	QB RB FB Defe DT NT DT OLB ILB ILB CLB RCB	19 11 21 49 44 Inse 91 90 94 55 53 52 54 98 22 25	Ted Ginn Jr. (3) Alex Smith (16) Frank Gore (15) Bruce Miller (8) Moran Norris (2) Ray McDonald (15) Isaac Sopoaga (15) Justin Smith (16) Ahmad Brooks (16) NaVorro Bowman (16) Patrick Willis (13) Larry Grant (3) Parys Haralson (16) Carlos Rogers (16) Tarell Brown (16)	RB FB Defe DT NT OLB ILB OLB LCB RCB	7 21 49 nse 91 90 94 55 53 52 99 51 22 25 26 31	Colin Kaepernick (16) Frank Gore (16) Bruce Miller (13) Ray McDonald (14) Glenn Dorsey (13) Justin Smith (16) Ahmad Brooks (16) NaVorro Bowman (16) Patrick Willis (14) Aldon Smith (8) Dan Skuta (8) Carlos Rogers (16) Tarell Brown (11) Tramaine Brock (6) Donte Whitner (16)
Defe LE NT RE LOLE LILB RILB ROLE LCB RCB SS	97 91 94 98 56 50 50 53 96 26 36 33 38 20	Bryant Young (13) Anthony Adams (15) Marques Douglas (15) Julian Peterson (15) Brandon Moore (8) Derek Smith (5) Derek Smith (11) Jeff Ulbrich (5) Andre Carter (13) Bruce Thornton (11) Shawntae Spencer (14) Tony Parrish (9) Ben Emanuel (7)	Defer LE DT DE LOLB LILB ROLB LCB RCB SS FS	97 92 90 94 98 50 52 27 32 26	Bryant Young (15) Aubrayo Franklin (13) Isaac Sopoaga (3) Marques Douglas (16) Parys Haralson (11) Derek Smith (14) Patrick Willis (16) Tully Banta—Cain (10) Nate Clements (16) Walt Harris (15) Michael Lewis (16) Mark Roman (16) 2008 Bryant Johnson (12)	DefeI DT NT DT SAM TED MIKE WILL LCB	90 92 94 99 51 52 98 22 31 25 36 32 38	Isaac Sopoaga (16) Aubrayo Franklin (16) Justin Smith (16) Manny Lawson (16) Takeo Spikes (15) Patrick Willis (16) Parys Haralson (16) Nate Clements (6) Dre' Bly (6) Tarell Brown (4) Shawntae Spencer (16) Michael Lewis (15) Dashon Goldson (16)	QB RB FB Defe DT NT DT OLB ILB OLB LCB RCB SS	19 11 21 49 44 **nse 91 90 94 55 53 52 54 98 22 25 31	Ted Ginn Jr. (3) Alex Smith (16) Frank Gore (15) Bruce Miller (8) Moran Norris (2) Ray McDonald (15) Isaac Sopoaga (15) Justin Smith (16) Ahmad Brooks (16) NaVorro Bowman (16) Patrick Willis (13) Larry Grant (3) Parys Haralson (16) Carlos Rogers (16) Tarell Brown (16) Donte Whitner (15)	RB FB Defe DT NT OLB ILB ILB OLB LCB RCB	7 21 49 nse 91 90 94 55 53 52 99 51 22 25 26	Colin Kaepernick (16) Frank Gore (16) Bruce Miller (13) Ray McDonald (14) Glenn Dorsey (13) Justin Smith (16) Ahmad Brooks (16) NaVorro Bowman (16) Patrick Willis (14) Aldon Smith (8) Dan Skuta (8) Carlos Rogers (16) Tarell Brown (11) Tramaine Brock (6)
Defe LE NT RE LOLE LILB RILB ROLE LCB SS FS	97 91 94 98 56 50 50 53 96 26 33 38 20	Bryant Young (13) Anthony Adams (15) Marques Douglas (15) Julian Peterson (15) Brandon Moore (8) Derek Smith (5) Derek Smith (11) Jeff Ulbrich (5) Andre Carter (13) Bruce Thornton (11) Shawntae Spencer (14) Tony Parrish (9) Ben Emanuel (7) Mike Adams (9)	Defei LE DT DE LOLB LILB RILB ROLE LCB SS FS Offer WR LT	97 92 90 94 98 50 52 27 32 26 82 74	Bryant Young (15) Aubrayo Franklin (13) Isaac Sopoaga (3) Marques Douglas (16) Parys Haralson (11) Derek Smith (14) Patrick Willis (16) Tully Banta—Cain (10) Nate Clements (16) Walt Harris (15) Michael Lewis (16) Mark Roman (16) 2008 Bryant Johnson (12) Joe Staley (16)	Defeid DT NT DT SAM TED MIKE WILL LCB RCB SS FS Offen WR	90 92 94 99 51 52 98 22 31 25 36 32 38	Isaac Sopoaga (16) Aubrayo Franklin (16) Justin Smith (16) Manny Lawson (16) Takeo Spikes (15) Patrick Willis (16) Parys Haralson (16) Nate Clements (6) Dre' Bly (6) Tarell Brown (4) Shawntae Spencer (16) Michael Lewis (15) Dashon Goldson (16) 2010 Josh Morgan (11)	QB RB FB Defe DT NT DT OLB ILB ILB CLB RCB	19 11 21 49 44 Inse 91 90 94 55 53 52 54 98 22 25 31 38	Ted Ginn Jr. (3) Alex Smith (16) Frank Gore (15) Bruce Miller (8) Moran Norris (2) Ray McDonald (15) Isaac Sopoaga (15) Justin Smith (16) Ahmad Brooks (16) NaVorro Bowman (16) Patrick Willis (13) Larry Grant (3) Parys Haralson (16) Carlos Rogers (16) Tarell Brown (16) Donte Whitner (15) Dashon Goldson (14)	RB FB Defe DT NT OLB ILB OLB LCB RCB	7 21 49 nse 91 90 94 55 53 52 99 51 22 25 26 31	Colin Kaepernick (16) Frank Gore (16) Bruce Miller (13) Ray McDonald (14) Glenn Dorsey (13) Justin Smith (16) Ahmad Brooks (16) NaVorro Bowman (16) Patrick Willis (14) Aldon Smith (8) Dan Skuta (8) Carlos Rogers (16) Tarell Brown (11) Tramaine Brock (6) Donte Whitner (16) Eric Reid (16)
Defe LE NT RE LOLE LILB RILB ROLE LCB SS FS	97 91 94 98 56 50 50 53 96 26 33 38 20	Bryant Young (13) Anthony Adams (15) Marques Douglas (15) Julian Peterson (15) Brandon Moore (8) Derek Smith (5) Derek Smith (11) Jeff Ulbrich (5) Andre Carter (13) Bruce Thornton (11) Shawntae Spencer (14) Tony Parrish (9) Ben Emanuel (7) Mike Adams (9) 2006 Arnaz Battle (15)	Defer LE DT DE LOLB LILB ROLB LCB RCB SS FS Offer WR	97 92 90 94 98 50 52 27 32 26 82 74 68	Bryant Young (15) Aubrayo Franklin (13) Isaac Sopoaga (3) Marques Douglas (16) Parys Haralson (11) Derek Smith (14) Patrick Willis (16) Tully Banta—Cain (10) Nate Clements (16) Walt Harris (15) Michael Lewis (16) Mark Roman (16) 2008 Bryant Johnson (12) Joe Staley (16) Adam Snyder (7)	Defer DT NT DT SAM TED MIKE WILL LCB RCB SS FS	90 92 94 99 51 52 98 22 31 25 36 32 38	Isaac Sopoaga (16) Aubrayo Franklin (16) Justin Smith (16) Manny Lawson (16) Takeo Spikes (15) Patrick Willis (16) Parys Haralson (16) Nate Clements (6) Dre' Bly (6) Tarell Brown (4) Shawntae Spencer (16) Michael Lewis (15) Dashon Goldson (16) 2010 Josh Morgan (11) Joe Staley (9)	QB RB FB Defe DT NT DT OLB ILB OLB LCB RCB SS	19 11 21 49 44 **nse 91 90 94 55 53 52 54 98 22 25 31	Ted Ginn Jr. (3) Alex Smith (16) Frank Gore (15) Bruce Miller (8) Moran Norris (2) Ray McDonald (15) Isaac Sopoaga (15) Justin Smith (16) Ahmad Brooks (16) NaVorro Bowman (16) Patrick Willis (13) Larry Grant (3) Parys Haralson (16) Carlos Rogers (16) Tarell Brown (16) Donte Whitner (15)	RB FB Defe DT NT OLB ILB OLB SCB RCB SS FS	7 21 49 91 90 94 55 53 52 99 51 22 25 26 31 35	Colin Kaepernick (16) Frank Gore (16) Bruce Miller (13) Ray McDonald (14) Glenn Dorsey (13) Justin Smith (16) Ahmad Brooks (16) NaVorro Bowman (16) Patrick Willis (14) Aldon Smith (8) Dan Skuta (8) Carlos Rogers (16) Tarell Brown (11) Tramaine Brock (6) Donte Whitner (16)
Defe LE NT RE LOLE LILB RILB ROLE LCB SS FS	97 91 94 98 56 50 50 53 96 26 33 38 20	Bryant Young (13) Anthony Adams (15) Marques Douglas (15) Julian Peterson (15) Brandon Moore (8) Derek Smith (5) Derek Smith (11) Jeff Ulbrich (5) Andre Carter (13) Bruce Thornton (11) Shawntae Spencer (14) Tony Parrish (9) Ben Emanuel (7) Mike Adams (9) 2006 Arnaz Battle (15) Jonas Jennings (13)	Defer LE DT DE LOLB LILB ROLE LCB RCB SS FS Offer WR LT LG	97 92 90 94 98 50 52 3 95 22 27 32 26 82 74 68 64	Bryant Young (15) Aubrayo Franklin (13) Isaac Sopoaga (3) Marques Douglas (16) Parys Haralson (11) Derek Smith (14) Patrick Willis (16) Tully Banta—Cain (10) Nate Clements (16) Walt Harris (15) Michael Lewis (16) Mark Roman (16) 2008 Bryant Johnson (12) Joe Staley (16) Adam Snyder (7) David Baas (9)	Defeid The NT DT SAM TED MIKE WILL LCB SS FS Offen WR LT	90 92 94 99 51 52 98 22 31 25 36 32 38 see 84 74 65	Isaac Sopoaga (16) Aubrayo Franklin (16) Justin Smith (16) Manny Lawson (16) Takeo Spikes (15) Patrick Willis (16) Parys Haralson (16) Nate Clements (6) Dre' Bly (6) Tarell Brown (4) Shawntae Spencer (16) Michael Lewis (15) Dashon Goldson (16) 2010 Josh Morgan (11) Joe Staley (9) Barry Sims (7)	QB RB FB Defe DT NT DT OLB ILB OLB LCB RCB SS	19 11 21 49 44 Inse 91 90 94 55 53 52 54 98 22 25 31 38	Ted Ginn Jr. (3) Alex Smith (16) Frank Gore (15) Bruce Miller (8) Moran Norris (2) Ray McDonald (15) Isaac Sopoaga (15) Justin Smith (16) Ahmad Brooks (16) NaVorro Bowman (16) Patrick Willis (13) Larry Grant (3) Parys Haralson (16) Carlos Rogers (16) Tarell Brown (16) Donte Whitner (15) Dashon Goldson (14) Madieu Williams (2)	RB FB Defee DT NT DT OLB ILB ILB OLB CS FS Offee	7 21 49 91 90 94 55 53 52 99 51 22 25 26 31 35	Colin Kaepernick (16) Frank Gore (16) Bruce Miller (13) Ray McDonald (14) Glenn Dorsey (13) Justin Smith (16) Ahmad Brooks (16) NaVorro Bowman (16) Patrick Willis (14) Aldon Smith (8) Dan Skuta (8) Carlos Rogers (16) Tarell Brown (11) Tramaine Brock (6) Donte Whitner (16) Eric Reid (16)
Defe LE NT RE LOLE LILB RILB ROLE LCB RCB SS FS Offel WR LT LG	97 91 94 98 56 50 50 53 96 26 33 38 20	Bryant Young (13) Anthony Adams (15) Marques Douglas (15) Julian Peterson (15) Brandon Moore (8) Derek Smith (5) Derek Smith (11) Jeff Ulbrich (5) Andre Carter (13) Bruce Thornton (11) Shawntae Spencer (14) Tony Parrish (9) Ben Emanuel (7) Mike Adams (9) 2006 Arnaz Battle (15) Jonas Jennings (13) Larry Allen (11)	Defer LE DT DE LOLB RILB ROLE LCB RCB SS FS Offer WR LT LG	97 92 90 94 98 50 52 27 32 26 82 74 68 64 66	Bryant Young (15) Aubrayo Franklin (13) Isaac Sopoaga (3) Marques Douglas (16) Parys Haralson (11) Derek Smith (14) Patrick Willis (16) Tully Banta—Cain (10) Nate Clements (16) Walt Harris (15) Michael Lewis (16) Mark Roman (16) 2008 Bryant Johnson (12) Joe Staley (16) Adam Snyder (7) David Baas (9) Eric Heitmann (16)	Defeid The North Control of th	90 92 94 99 51 52 98 22 31 25 36 32 38 see 84 74 65 77	Isaac Sopoaga (16) Aubrayo Franklin (16) Justin Smith (16) Manny Lawson (16) Takeo Spikes (15) Patrick Willis (16) Parys Haralson (16) Nate Clements (6) Dre' Bly (6) Tarell Brown (4) Shawntae Spencer (16) Michael Lewis (15) Dashon Goldson (16) 2010 Josh Morgan (11) Joe Staley (9) Barry Sims (7) Mike lupati (16)	QB RB FB Defe DT NT OLB ILB ILB OLB RCB SS FS	19 11 21 49 44 44 91 90 94 55 53 52 54 98 22 25 31 38 20	Ted Ginn Jr. (3) Alex Smith (16) Frank Gore (15) Bruce Miller (8) Moran Norris (2) Ray McDonald (15) Isaac Sopoaga (15) Justin Smith (16) Ahmad Brooks (16) NaVorro Bowman (16) Patrick Willis (13) Larry Grant (3) Parys Haralson (16) Carlos Rogers (16) Tarell Brown (16) Donte Whitner (15) Dashon Goldson (14)	RB FB Defe DT NT DT OLB ILB ILB OLB SS FS Offee WR	7 21 49 91 90 94 55 53 52 99 51 22 25 26 31 35 see 81	Colin Kaepernick (16) Frank Gore (16) Bruce Miller (13) Ray McDonald (14) Glenn Dorsey (13) Justin Smith (16) Ahmad Brooks (16) NaVorro Bowman (16) Patrick Willis (14) Aldon Smith (8) Dan Skuta (8) Carlos Rogers (16) Tarell Brown (11) Tramaine Brock (6) Donte Whitner (16) Eric Reid (16) 2014 Anquan Boldin (16)
Defe LE NT RE LOLE LILB RILB ROLE LCB RCB SS FS Offel WR LT LG C	97 91 94 98 56 50 50 53 96 26 33 38 20 see 83 75 71 66	Bryant Young (13) Anthony Adams (15) Marques Douglas (15) Julian Peterson (15) Brandon Moore (8) Derek Smith (5) Derek Smith (11) Jeff Ulbrich (5) Andre Carter (13) Bruce Thornton (11) Shawntae Spencer (14) Tony Parrish (9) Ben Emanuel (7) Mike Adams (9) 2006 Arnaz Battle (15) Jonas Jennings (13) Larry Allen (11) Eric Heitmann (14)	Defer LE DT DE LOLB LILB ROLE LCB RCB SS FS Offer WR LT LG	97 92 90 94 98 50 52 27 32 26 82 74 68 64 66 69	Bryant Young (15) Aubrayo Franklin (13) Isaac Sopoaga (3) Marques Douglas (16) Parys Haralson (11) Derek Smith (14) Patrick Willis (16) Tully Banta—Cain (10) Nate Clements (16) Walt Harris (15) Michael Lewis (16) Mark Roman (16) 2008 Bryant Johnson (12) Joe Staley (16) Adam Snyder (7) David Baas (9) Eric Heitmann (16) Tony Wragge (10)	Defeit DT NT DT SAM TED MIKE WILL LCB SS FS Offen WR LT LG C	90 92 94 99 51 52 98 22 31 25 36 32 38 see 84 74 65 77 64	Isaac Sopoaga (16) Aubrayo Franklin (16) Justin Smith (16) Manny Lawson (16) Takeo Spikes (15) Patrick Willis (16) Parys Haralson (16) Nate Clements (6) Dre' Bly (6) Tarell Brown (4) Shawntae Spencer (16) Michael Lewis (15) Dashon Goldson (16) 2010 Josh Morgan (11) Joe Staley (9) Barry Sims (7) Mike Iupati (16) David Baas (16)	QB RB FB Defe DT NT OLB ILB ILB CB RCB SS FS Offe	19 11 21 49 44 Inse 91 90 94 55 53 52 54 98 22 25 31 38 20	Ted Ginn Jr. (3) Alex Smith (16) Frank Gore (15) Bruce Miller (8) Moran Norris (2) Ray McDonald (15) Isaac Sopoaga (15) Justin Smith (16) Ahmad Brooks (16) NaVorro Bowman (16) Patrick Willis (13) Larry Grant (3) Parys Haralson (16) Carlos Rogers (16) Tarell Brown (16) Donte Whitner (15) Dashon Goldson (14) Madieu Williams (2)	RB FB Defe DT NT DT OLB ILB ILB OLB CS FS Offee WR LT	7 21 49 91 90 94 55 53 52 99 51 22 25 26 31 35 91 81 74	Colin Kaepernick (16) Frank Gore (16) Bruce Miller (13) Ray McDonald (14) Glenn Dorsey (13) Justin Smith (16) Ahmad Brooks (16) NaVorro Bowman (16) Patrick Willis (14) Aldon Smith (8) Dan Skuta (8) Carlos Rogers (16) Tarell Brown (11) Tramaine Brock (6) Donte Whitner (16) Eric Reid (16) 2014 Anquan Boldin (16) Joe Staley (16)
Defe LE NT RE LOLE LILB RILB ROLE LCB RCB SS FS Offel WR LT LG C RG	97 91 94 98 56 50 50 53 96 26 33 38 20	Bryant Young (13) Anthony Adams (15) Marques Douglas (15) Julian Peterson (15) Brandon Moore (8) Derek Smith (5) Derek Smith (11) Jeff Ulbrich (5) Andre Carter (13) Bruce Thornton (11) Shawntae Spencer (14) Tony Parrish (9) Ben Emanuel (7) Mike Adams (9) 2006 Arnaz Battle (15) Jonas Jennings (13) Larry Allen (11) Eric Heitmann (14) Justin Smiley (16)	Defer LE DT DE LOLB RILB ROLE LCB RCB SS FS Offer WR LT LG C RG	97 92 90 94 98 50 52 27 32 26 82 74 68 64 66	Bryant Young (15) Aubrayo Franklin (13) Isaac Sopoaga (3) Marques Douglas (16) Parys Haralson (11) Derek Smith (14) Patrick Willis (16) Tully Banta—Cain (10) Nate Clements (16) Walt Harris (15) Michael Lewis (16) Mark Roman (16) 2008 Bryant Johnson (12) Joe Staley (16) Adam Snyder (7) David Baas (9) Eric Heitmann (16) Tony Wragge (10) Chilo Rachal (6)	Defeid The North Control of th	90 92 94 99 51 52 98 22 31 25 36 32 38 84 74 65 77 64 62	Isaac Sopoaga (16) Aubrayo Franklin (16) Justin Smith (16) Manny Lawson (16) Takeo Spikes (15) Patrick Willis (16) Parys Haralson (16) Nate Clements (6) Dre' Bly (6) Tarell Brown (4) Shawntae Spencer (16) Michael Lewis (15) Dashon Goldson (16) 2010 Josh Morgan (11) Joe Staley (9) Barry Sims (7) Mike Iupati (16) David Baas (16) Chilo Rachal (14)	QB RB FB Defe DT NT OLB ILB ILB OLB RCB SS FS	19 11 21 49 44 Inse 91 90 94 55 53 52 54 98 22 25 31 38 20	Ted Ginn Jr. (3) Alex Smith (16) Frank Gore (15) Bruce Miller (8) Moran Norris (2) Ray McDonald (15) Isaac Sopoaga (15) Justin Smith (16) Ahmad Brooks (16) NaVorro Bowman (16) Patrick Willis (13) Larry Grant (3) Parys Haralson (16) Carlos Rogers (16) Tarell Brown (16) Donte Whitner (15) Dashon Goldson (14) Madieu Williams (2)	RB FB Defe DT NT DT OLB ILB ILB OLB SS FS Offee WR	7 21 49 91 90 94 555 53 52 26 31 35 81 74 77	Colin Kaepernick (16) Frank Gore (16) Bruce Miller (13) Ray McDonald (14) Glenn Dorsey (13) Justin Smith (16) Ahmad Brooks (16) NaVorro Bowman (16) Patrick Willis (14) Aldon Smith (8) Dan Skuta (8) Carlos Rogers (16) Tarell Brown (11) Tramaine Brock (6) Donte Whitner (16) Eric Reid (16) 2014 Anquan Boldin (16) Joe Staley (16) Mike lupati (15)
Defe LE NT RE LOLE LILB RILB ROLE LCB RCB SS FS Offel WR LT LG C	97 91 94 98 56 50 50 53 96 26 36 33 38 20 Inse 83 75 71 66 65	Bryant Young (13) Anthony Adams (15) Marques Douglas (15) Julian Peterson (15) Brandon Moore (8) Derek Smith (5) Derek Smith (11) Jeff Ulbrich (5) Andre Carter (13) Bruce Thornton (11) Shawntae Spencer (14) Tony Parrish (9) Ben Emanuel (7) Mike Adams (9) 2006 Arnaz Battle (15) Jonas Jennings (13) Larry Allen (11) Eric Heitmann (14)	Defer LE DT DE LOLB RILB ROLE LCB RCB SS FS Offer WR LT LG	97 92 90 94 98 50 52 27 32 26 82 74 68 64 66 69 62	Bryant Young (15) Aubrayo Franklin (13) Isaac Sopoaga (3) Marques Douglas (16) Parys Haralson (11) Derek Smith (14) Patrick Willis (16) Tully Banta—Cain (10) Nate Clements (16) Walt Harris (15) Michael Lewis (16) Mark Roman (16) 2008 Bryant Johnson (12) Joe Staley (16) Adam Snyder (7) David Baas (9) Eric Heitmann (16) Tony Wragge (10)	Defeit DT NT DT SAM TED MIKE WILL LCB SS FS Offen WR LT LG C	90 92 94 99 51 52 98 22 31 25 36 32 38 see 84 74 65 77 64	Isaac Sopoaga (16) Aubrayo Franklin (16) Justin Smith (16) Manny Lawson (16) Takeo Spikes (15) Patrick Willis (16) Parys Haralson (16) Nate Clements (6) Dre' Bly (6) Tarell Brown (4) Shawntae Spencer (16) Michael Lewis (15) Dashon Goldson (16) 2010 Josh Morgan (11) Joe Staley (9) Barry Sims (7) Mike Iupati (16) David Baas (16)	QB RB FB Defe DT NT DT OLB ILB ILB CB RCB SS FS Offe WR	19 11 21 49 44 Inse 91 90 94 55 53 52 54 98 22 25 31 38 20	Ted Ginn Jr. (3) Alex Smith (16) Frank Gore (15) Bruce Miller (8) Moran Norris (2) Ray McDonald (15) Isaac Sopoaga (15) Justin Smith (16) Ahmad Brooks (16) NaVorro Bowman (16) Patrick Willis (13) Larry Grant (3) Parys Haralson (16) Carlos Rogers (16) Tarell Brown (16) Donte Whitner (15) Dashon Goldson (14) Madieu Williams (2) 2012 Michael Crabtree (16)	RB FB Defe DT NT DT OLB ILB ILB OLB CS FS Offee WR LT	7 21 49 91 90 94 55 53 52 99 51 22 25 26 31 35 91 81 74	Colin Kaepernick (16) Frank Gore (16) Bruce Miller (13) Ray McDonald (14) Glenn Dorsey (13) Justin Smith (16) Ahmad Brooks (16) NaVorro Bowman (16) Patrick Willis (14) Aldon Smith (8) Dan Skuta (8) Carlos Rogers (16) Tarell Brown (11) Tramaine Brock (6) Donte Whitner (16) Eric Reid (16) 2014 Anquan Boldin (16) Joe Staley (16)
Defe LE NT RE LOLE LILB RILB ROLE LCB RCB SS FS Offel WR LT LG C RG RT	97 91 94 98 56 50 53 6 26 33 33 20 88 75 71 66 65 77	Bryant Young (13) Anthony Adams (15) Marques Douglas (15) Julian Peterson (15) Brandon Moore (8) Derek Smith (5) Derek Smith (11) Jeff Ulbrich (5) Andre Carter (13) Bruce Thornton (11) Shawntae Spencer (14) Tony Parrish (9) Ben Emanuel (7) Mike Adams (9) 2006 Arnaz Battle (15) Jonas Jennings (13) Larry Allen (11) Eric Heitmann (14) Justin Smiley (16) Kwame Harris (16)	Defer LE DT DE LOLB RILB ROLE LCB RCB SS FS Offer WR LT LG C RG	97 92 90 94 98 50 52 27 32 26 82 74 68 64 66 69 62 65	Bryant Young (15) Aubrayo Franklin (13) Isaac Sopoaga (3) Marques Douglas (16) Parys Haralson (11) Derek Smith (14) Patrick Willis (16) Tully Banta—Cain (10) Nate Clements (16) Walt Harris (15) Michael Lewis (16) Mark Roman (16) 2008 Bryant Johnson (12) Joe Staley (16) Adam Snyder (7) David Baas (9) Eric Heitmann (16) Tony Wragge (10) Chilo Rachal (6) Barry Sims (8)	Defeid The North Control of th	90 92 94 99 51 52 98 22 31 25 36 32 38 84 74 65 77 64 62 68	Isaac Sopoaga (16) Aubrayo Franklin (16) Justin Smith (16) Manny Lawson (16) Takeo Spikes (15) Patrick Willis (16) Parys Haralson (16) Nate Clements (6) Dre' Bly (6) Tarell Brown (4) Shawntae Spencer (16) Michael Lewis (15) Dashon Goldson (16) 2010 Josh Morgan (11) Joe Staley (9) Barry Sims (7) Mike lupati (16) David Baas (16) Chilo Rachal (14) Adam Snyder (2)	QB RB FB Defe DT NT OLB ILB ILB CB RCB SS FS Offe WR LT	19 11 21 49 44 Inse 91 90 94 55 53 52 54 98 22 25 31 38 20	Ted Ginn Jr. (3) Alex Smith (16) Frank Gore (15) Bruce Miller (8) Moran Norris (2) Ray McDonald (15) Isaac Sopoaga (15) Justin Smith (16) Ahmad Brooks (16) NaVorro Bowman (16) Patrick Willis (13) Larry Grant (3) Parys Haralson (16) Carlos Rogers (16) Tarell Brown (16) Donte Whitner (15) Dashon Goldson (14) Madieu Williams (2) 2012 Michael Crabtree (16) Joe Staley (16) Mike lupati (16) Jonathan Goodwin (16)	RB FB Defe DT NT DT OLB ILB ILB OLB CR SS FS Offee WR LT LG	7 21 49 91 90 94 555 53 52 25 26 31 35 81 74 77 78	Colin Kaepernick (16) Frank Gore (16) Bruce Miller (13) Ray McDonald (14) Glenn Dorsey (13) Justin Smith (16) Ahmad Brooks (16) NaVorro Bowman (16) Patrick Willis (14) Aldon Smith (8) Dan Skuta (8) Carlos Rogers (16) Tarell Brown (11) Tramaine Brock (6) Donte Whitner (16) Eric Reid (16) 2014 Anquan Boldin (16) Joe Staley (16) Mike lupati (15) Joe Looney (1)
Defe LE NT RE LOLE LILB RILB ROLE LCB RCB SS FS Offel WR LT LG C RG RT TE	97 91 94 98 56 50 53 96 26 33 33 20 se 83 75 71 66 65 77 85 47 81	Bryant Young (13) Anthony Adams (15) Marques Douglas (15) Julian Peterson (15) Brandon Moore (8) Derek Smith (5) Derek Smith (11) Jeff Ulbrich (5) Andre Carter (13) Bruce Thornton (11) Shawntae Spencer (14) Tony Parrish (9) Ben Emanuel (7) Mike Adams (9) 2006 Arnaz Battle (15) Jonas Jennings (13) Larry Allen (11) Eric Heitmann (14) Justin Smiley (16) Kwame Harris (16) Vernon Davis (8) Billy Bajema (6) Antonio Bryant (11)	Defer LE DT DE LOLB RILB ROLE LCB RCB SS FS Offer WR LT LG C RG RG RT	97 92 90 94 98 50 52 27 32 26 82 74 68 64 66 69 62 65 85	Bryant Young (15) Aubrayo Franklin (13) Isaac Sopoaga (3) Marques Douglas (16) Parys Haralson (11) Derek Smith (14) Patrick Willis (16) Tully Banta—Cain (10) Nate Clements (16) Walt Harris (15) Michael Lewis (16) Mark Roman (16) 2008 Bryant Johnson (12) Joe Staley (16) Adam Snyder (7) David Baas (9) Eric Heitmann (16) Tony Wragge (10) Chilo Rachal (6) Barry Sims (8) Adam Snyder (6) Jonas Jennings (2) Vernon Davis (16)	Defeit DT NT DT SAM TED MIKE WILL LCB SS FS Offen WR LT LG C RG RT	90 92 94 99 51 52 98 22 31 25 36 32 38 84 74 65 77 64 62 68 76 85 46	Isaac Sopoaga (16) Aubrayo Franklin (16) Justin Smith (16) Manny Lawson (16) Takeo Spikes (15) Patrick Willis (16) Parys Haralson (16) Nate Clements (6) Dre' Bly (6) Tarell Brown (4) Shawntae Spencer (16) Michael Lewis (15) Dashon Goldson (16) 2010 Josh Morgan (11) Joe Staley (9) Barry Sims (7) Mike lupati (16) David Baas (16) Chilo Rachal (14) Adam Snyder (2) Anthony Davis (16) Vernon Davis (16) Delanie Walker (8)	QB RB FB Defe DT NT DT OLB ILB ILB CB RCB SS FS Offe WR LT LG C RG	19 11 21 49 44 Inse 91 90 94 55 53 52 54 98 22 25 31 38 20	Ted Ginn Jr. (3) Alex Smith (16) Frank Gore (15) Bruce Miller (8) Moran Norris (2) Ray McDonald (15) Isaac Sopoaga (15) Justin Smith (16) Ahmad Brooks (16) NaVorro Bowman (16) Patrick Willis (13) Larry Grant (3) Parys Haralson (16) Carlos Rogers (16) Tarell Brown (16) Donte Whitner (15) Dashon Goldson (14) Madieu Williams (2) Michael Crabtree (16) Joe Staley (16) Mike lupati (16) Jonathan Goodwin (16) Alex Boone (16)	RB FB Defe DT NT DT OLB ILB ILB CB RCB SS FS Offee WR LT LG C	7 21 49 91 90 94 55 53 52 26 31 35 81 74 77 78 66 67 78	Colin Kaepernick (16) Frank Gore (16) Bruce Miller (13) Ray McDonald (14) Glenn Dorsey (13) Justin Smith (16) Ahmad Brooks (16) NaVorro Bowman (16) Patrick Willis (14) Aldon Smith (8) Dan Skuta (8) Carlos Rogers (16) Tarell Brown (11) Tramaine Brock (6) Donte Whitner (16) Eric Reid (16) 2014 Anquan Boldin (16) Joe Staley (16) Mike lupati (15) Joe Looney (1) Marcus Martin (8) Daniel Kilgore (7) Joe Looney (1)
Defe LE NT RE LOLE LILB RILB ROLE LCB RCB SS FS Offel WR LT LG C RG RT TE	97 91 94 98 56 50 53 626 33 33 20 88 75 71 66 65 77 85 47 81	Bryant Young (13) Anthony Adams (15) Marques Douglas (15) Julian Peterson (15) Brandon Moore (8) Derek Smith (5) Derek Smith (11) Jeff Ulbrich (5) Andre Carter (13) Bruce Thornton (11) Shawntae Spencer (14) Tony Parrish (9) Ben Emanuel (7) Mike Adams (9) 2006 Arnaz Battle (15) Jonas Jennings (13) Larry Allen (11) Eric Heitmann (14) Justin Smiley (16) Kwame Harris (16) Vernon Davis (8) Billy Bajema (6) Antonio Bryant (11) Alex Smith (16)	Defei LE DT DE LOLB RILB ROLE LCB RCB SS FS Offer WR LT LG C RG RG RT	97 92 90 94 98 50 52 27 32 26 82 74 68 64 66 69 62 65 88	Bryant Young (15) Aubrayo Franklin (13) Isaac Sopoaga (3) Marques Douglas (16) Parys Haralson (11) Derek Smith (14) Patrick Willis (16) Tully Banta—Cain (10) Nate Clements (16) Walt Harris (15) Michael Lewis (16) Mark Roman (16) 2008 Bryant Johnson (12) Joe Staley (16) Adam Snyder (7) David Baas (9) Eric Heitmann (16) Tony Wragge (10) Chilo Rachal (6) Barry Sims (8) Adam Snyder (6) Jonas Jennings (2) Vernon Davis (16) Isaac Bruce (15)	Defeid The North Control of th	90 92 94 99 51 52 98 22 31 25 36 32 38 84 74 65 77 64 62 68 76 85 46 82	Isaac Sopoaga (16) Aubrayo Franklin (16) Justin Smith (16) Manny Lawson (16) Takeo Spikes (15) Patrick Willis (16) Parys Haralson (16) Nate Clements (6) Dre' Bly (6) Tarell Brown (4) Shawntae Spencer (16) Michael Lewis (15) Dashon Goldson (16) 2010 Josh Morgan (11) Joe Staley (9) Barry Sims (7) Mike lupati (16) David Baas (16) Chilo Rachal (14) Adam Snyder (2) Anthony Davis (16) Vernon Davis (16) Delanie Walker (8) Nate Byham (3)	QB RB FB Defe DT NT DT OLB ILB ILB CB RCB SS FS Offe WR LT LG C RG RT	19 11 21 49 44 Inse 91 90 94 55 53 52 54 98 22 25 31 38 20	Ted Ginn Jr. (3) Alex Smith (16) Frank Gore (15) Bruce Miller (8) Moran Norris (2) Ray McDonald (15) Isaac Sopoaga (15) Justin Smith (16) Ahmad Brooks (16) NaVorro Bowman (16) Patrick Willis (13) Larry Grant (3) Parys Haralson (16) Carlos Rogers (16) Tarell Brown (16) Donte Whitner (15) Dashon Goldson (14) Madieu Williams (2) 2012 Michael Crabtree (16) Joe Staley (16) Mike lupati (16) Jonathan Goodwin (16) Alex Boone (16) Anthony Davis (16)	RB FB Defe DT NT DT OLB ILB ILB OLB CR SS FS Offee WR LT LG	7 21 49 91 90 94 55 53 52 26 31 35 81 74 77 78 66 67 78 75	Colin Kaepernick (16) Frank Gore (16) Bruce Miller (13) Ray McDonald (14) Glenn Dorsey (13) Justin Smith (16) Ahmad Brooks (16) NaVorro Bowman (16) Patrick Willis (14) Aldon Smith (8) Dan Skuta (8) Carlos Rogers (16) Tarell Brown (11) Tramaine Brock (6) Donte Whitner (16) Eric Reid (16) 2014 Anquan Boldin (16) Joe Staley (16) Mike lupati (15) Joe Looney (1) Marcus Martin (8) Daniel Kilgore (7) Joe Looney (1) Alex Boone (14)
Defe LE NT RE LOLE LILB RILB ROLE LCB RCB SS FS Offel WR LT LG C RG RT TE WR QB RB	97 91 94 98 56 50 53 626 33 33 20 88 75 71 66 65 77 85 47 81 11 21	Bryant Young (13) Anthony Adams (15) Marques Douglas (15) Julian Peterson (15) Brandon Moore (8) Derek Smith (5) Derek Smith (11) Jeff Ulbrich (5) Andre Carter (13) Bruce Thornton (11) Shawntae Spencer (14) Tony Parrish (9) Ben Emanuel (7) Mike Adams (9) 2006 Arnaz Battle (15) Jonas Jennings (13) Larry Allen (11) Eric Heitmann (14) Justin Smiley (16) Kwame Harris (16) Vernon Davis (8) Billy Bajema (6) Antonio Bryant (11) Alex Smith (16) Frank Gore (16)	Defer LE DT DE LOLB RILB ROLE LCB RCB SS FS Offer WR LT LG C RG RG RT	97 92 90 94 98 50 52 27 32 26 82 74 68 64 66 69 62 65 88 75 88 13	Bryant Young (15) Aubrayo Franklin (13) Isaac Sopoaga (3) Marques Douglas (16) Parys Haralson (11) Derek Smith (14) Patrick Willis (16) Tully Banta—Cain (10) Nate Clements (16) Walt Harris (15) Michael Lewis (16) Mark Roman (16) 2008 Bryant Johnson (12) Joe Staley (16) Adam Snyder (7) David Baas (9) Eric Heitmann (16) Tony Wragge (10) Chilo Rachal (6) Barry Sims (8) Adam Snyder (6) Jonas Jennings (2) Vernon Davis (16) Isaac Bruce (15) Shaun Hill (8)	Defeid The North Control of th	90 92 94 99 51 52 98 22 31 25 36 32 38 84 74 65 77 64 62 68 76 85 46 82 15	Isaac Sopoaga (16) Aubrayo Franklin (16) Justin Smith (16) Manny Lawson (16) Takeo Spikes (15) Patrick Willis (16) Parys Haralson (16) Nate Clements (6) Dre' Bly (6) Tarell Brown (4) Shawntae Spencer (16) Michael Lewis (15) Dashon Goldson (16) 2010 Josh Morgan (11) Joe Staley (9) Barry Sims (7) Mike lupati (16) David Baas (16) Chilo Rachal (14) Adam Snyder (2) Anthony Davis (16) Vernon Davis (16) Delanie Walker (8) Nate Byham (3) Michael Crabtree (15)	QB RB FB Defe DT NT DT OLB ILB ILB CB RCB SS FS Offe WR LT LG C RG	19 11 21 49 44 Inse 91 90 94 55 53 52 54 98 22 25 31 38 20 Inse 77 75 76 85	Ted Ginn Jr. (3) Alex Smith (16) Frank Gore (15) Bruce Miller (8) Moran Norris (2) Ray McDonald (15) Isaac Sopoaga (15) Justin Smith (16) Ahmad Brooks (16) NaVorro Bowman (16) Patrick Willis (13) Larry Grant (3) Parys Haralson (16) Carlos Rogers (16) Tarell Brown (16) Donte Whitner (15) Dashon Goldson (14) Madieu Williams (2) 2012 Michael Crabtree (16) Joe Staley (16) Mike lupati (16) Jonathan Goodwin (16) Alex Boone (16) Anthony Davis (16) Vernon Davis (16)	RB FB Defe DT NT DT OLB ILB ILB OLB RCB SS FS Offee WR LT LG C RG	7 21 49 91 90 94 55 53 52 25 26 31 35 81 74 77 78 66 67 78 75 78	Colin Kaepernick (16) Frank Gore (16) Bruce Miller (13) Ray McDonald (14) Glenn Dorsey (13) Justin Smith (16) Ahmad Brooks (16) NaVorro Bowman (16) Patrick Willis (14) Aldon Smith (8) Dan Skuta (8) Carlos Rogers (16) Tarell Brown (11) Tramaine Brock (6) Donte Whitner (16) Eric Reid (16) 2014 Anquan Boldin (16) Joe Staley (16) Mike lupati (15) Joe Looney (1) Marcus Martin (8) Daniel Kilgore (7) Joe Looney (1) Alex Boone (14) Joe Looney (2)
Defe LE NT RE LOLE LILB RILB ROLE LCB RCB SS FS Offel WR LT LG C RG RT TE	97 91 94 98 56 50 53 36 26 33 33 20 se 83 75 71 66 65 77 85 47 81 11 21 40	Bryant Young (13) Anthony Adams (15) Marques Douglas (15) Julian Peterson (15) Brandon Moore (8) Derek Smith (5) Derek Smith (11) Jeff Ulbrich (5) Andre Carter (13) Bruce Thornton (11) Shawntae Spencer (14) Tony Parrish (9) Ben Emanuel (7) Mike Adams (9) 2006 Arnaz Battle (15) Jonas Jennings (13) Larry Allen (11) Eric Heitmann (14) Justin Smiley (16) Kwame Harris (16) Vernon Davis (8) Billy Bajema (6) Antonio Bryant (11) Alex Smith (16)	Defei LE DT DE LOLB RILB ROLE LCB RCB SS FS Offer WR LT LG C RG RG RT	97 92 90 94 98 50 52 27 32 26 82 74 68 64 66 69 62 65 88	Bryant Young (15) Aubrayo Franklin (13) Isaac Sopoaga (3) Marques Douglas (16) Parys Haralson (11) Derek Smith (14) Patrick Willis (16) Tully Banta—Cain (10) Nate Clements (16) Walt Harris (15) Michael Lewis (16) Mark Roman (16) 2008 Bryant Johnson (12) Joe Staley (16) Adam Snyder (7) David Baas (9) Eric Heitmann (16) Tony Wragge (10) Chilo Rachal (6) Barry Sims (8) Adam Snyder (6) Jonas Jennings (2) Vernon Davis (16) Isaac Bruce (15)	Defeid The North Control of th	90 92 94 99 51 52 98 22 31 25 36 32 38 84 74 65 77 64 62 68 76 85 46 82	Isaac Sopoaga (16) Aubrayo Franklin (16) Justin Smith (16) Manny Lawson (16) Takeo Spikes (15) Patrick Willis (16) Parys Haralson (16) Nate Clements (6) Dre' Bly (6) Tarell Brown (4) Shawntae Spencer (16) Michael Lewis (15) Dashon Goldson (16) 2010 Josh Morgan (11) Joe Staley (9) Barry Sims (7) Mike lupati (16) David Baas (16) Chilo Rachal (14) Adam Snyder (2) Anthony Davis (16) Vernon Davis (16) Delanie Walker (8) Nate Byham (3)	QB RB FB Defe DT NT DT OLB ILB ILB CB RCB SS FS Offe WR LT LG C RG RT	19 11 21 49 44 Inse 91 90 94 55 53 52 54 98 22 25 31 38 20	Ted Ginn Jr. (3) Alex Smith (16) Frank Gore (15) Bruce Miller (8) Moran Norris (2) Ray McDonald (15) Isaac Sopoaga (15) Justin Smith (16) Ahmad Brooks (16) NaVorro Bowman (16) Patrick Willis (13) Larry Grant (3) Parys Haralson (16) Carlos Rogers (16) Tarell Brown (16) Donte Whitner (15) Dashon Goldson (14) Madieu Williams (2) 2012 Michael Crabtree (16) Joe Staley (16) Mike lupati (16) Jonathan Goodwin (16) Alex Boone (16) Anthony Davis (16)	RB FB Defe DT NT DT OLB ILB ILB CB RCB SS FS Offee WR LT LG C	7 21 49 91 90 94 55 53 52 26 31 35 81 74 77 78 66 67 78 75	Colin Kaepernick (16) Frank Gore (16) Bruce Miller (13) Ray McDonald (14) Glenn Dorsey (13) Justin Smith (16) Ahmad Brooks (16) NaVorro Bowman (16) Patrick Willis (14) Aldon Smith (8) Dan Skuta (8) Carlos Rogers (16) Tarell Brown (11) Tramaine Brock (6) Donte Whitner (16) Eric Reid (16) 2014 Anquan Boldin (16) Joe Staley (16) Mike lupati (15) Joe Looney (1) Marcus Martin (8) Daniel Kilgore (7) Joe Looney (1) Alex Boone (14)

Frank Gore (11)

Brian Westbrook (5)

Moran Norris (11)

Ray McDonald (8)

Aubrayo Franklin (15)

Isaac Sopoaga (15)

RB 21

FB

Defense

20

44

Defense

91

90

LE

 NT 92

LE

DT

DT 91

DE

97

93

94

Bryant Young (16)

Anthony Adams (5)

Marques Douglas (16) DT

Ron Fields (9)

Alex Smith (9)

Frank Gore (16)

49 Bruce Miller (12)

Colin Kaepernick (7)

TE

85

89

46

Vernon Davis (14)

Derek Carrier (1)

Garrett Celek (1)

Vance McDonald (4)

QB

FB

11

7

RB 21





								THE BAY						
WR	15	Michael Crabtree (16)	OLB	55	Ahmad Brooks (14)	ILB	50	Nick Bellore (10)			2018		74	Joe Staley (7)
	84	Brandon Lloyd (2)		96	Corey Lemonier (2)		53	NaVorro Bowman (4)	Offe	nco	2010		60	Daniel Brunskill (1)
	13	Stevie Johnson (1)		95	Tank Carradine (1)		57	Michael Wilhoite (2)	WR		Pierre Garçon (8)	LG	75	Laken Tomlinson (16)
QB	7	Colin Kaepernick (16)	ILB	57	Michael Wilhoite (12)	OLB	58	Eli Harold (13)	VVII	84	Kendrick Bourne (5)	С	58	Weston Richburg (13)
RB	21	Frank Gore (16)		51	Gerald Hodges (4)		59	Aaron Lynch (3)		18	Dante Pettis (3)		63	Ben Garland (3)
FB	49	Bruce Miller (8)	ILB	53	NaVorro Bowman (16)	LCB	26	Tramaine Brock (16)	LT	74	Joe Staley (16)	RG	68	Mike Person (14)
Defe			OLB	59	Aaron Lynch (13)	RCB	25	Jimmie Ward (10)	LG	75	Laken Tomlinson (16)		60	Daniel Brunskill (2)
DT	91	Ray McDonald (14)		58	Eli Harold (1)		33	Rashard Robinson (6)	С	58	Weston Richburg (15)	RT	69	Mike McGlinchey (12)
	63	Tony Jerod–Eddie (2)	LCB		Tramaine Brock (15)	SS	41	Antoine Bethea (16)		62	Erik Magnuson (1)		60	Daniel Brunskill (4)
NT	93	lan Williams (8)	DOD	36	Dontae Johnson (1)	FS	35	Eric Reid (10)	RG	68	Mike Person (16)	TE	85	George Kittle (14)
DT	92	Quinton Dial (6)	RCB		Kenneth Acker (13)		29	Jaquiski Tartt (6)	RT	69	Mike McGlinchey (16)		82	Ross Dwelley (6)
DT OLB	94	Justin Smith (16) Ahmad Brooks (13)		47 36	Marcus Cromartie (1) Dontae Johnson (1)			0017	TE	85	George Kittle (16)	WR	88 17	Garrett Celek (1) Emmanuel Sanders (9)
OLD	59	Aaron Lynch (3)		25	Jimmie Ward (1)			2017		88	Garrett Celek (1)	VVII	11	Marquise Goodwin (6)
ILB	50	Chris Borland (8)	СВ	25	Jimmie Ward (6)	Offe			WR	11	Marquise Goodwin (8)	QB	10	Jimmy Garoppolo (16)
ILD	52	Patrick Willis (6)	OD	36	Dontae Johnson (1)	WR	15	Pierre Garçon (8)		84	Kendrick Bourne (3)	RB	26	Tevin Coleman (11)
	54	Nick Moody (2)	SS	29	Jaquiski Tartt (8)		18	Louis Murphy (7)		18	Dante Pettis (3)		22	Matt Breida (5)
ILB	57	Michael Wilhoite (16)		41	Antoine Bethea (7)	ı.	19	Aldrick Robinson (1)	WR	13 18	Richie James Jr. (2) Dante Pettis (1)	FB	44	Kyle Juszczyk (12)
OLB	51	Dan Skuta (9)		25	Jimmie Ward (1)	LT	74 77	Joe Staley (15) Trent Brown (1)	QB	4	Nick Mullens (8)	Defe	nse	, , ,
	99	Aldon Smith (6)	FS	35	Eric Reid (16)	LG	75	Laken Tomlinson (15)	מט	3	C.J. Beathard (5)	LDE	97	Nick Bosa (10)
	96	Corey Lemonier (1)				Lu	68	Zane Beadles (1)		10	Jimmy Garoppolo (3)		91	Arik Armstead (4)
LCB	20	Perrish Cox (14)			2016	С	67	Daniel Kilgore (16)	RB	22	Matt Breida (13)		55	Dee Ford (2)
	26	Tramaine Brock (2)	Offe	nse		RG	63	Brandon Fusco (16)		41	Jeff Wilson Jr. (2)	LDT		D.J. Jones (11)
RCB		Chris Culliver (14)	WR	17	Jeremy Kerley (13)	RT	77	Trent Brown (9)		46	Alfredd Morris (1)		94	Solomon Thomas (3)
CB	36	Dontae Johnson (3)	LT	74	Joe Staley (13)		68	Zane Beadles (4)	FB	44	Kyle Juszczyk (14)		96	Sheldon Day (2)
00	25	Jimmie Ward (1)		68	Zane Beadles (2)		62	Erik Magnuson (2)	Defe	ense		RDT		DeForest Buckner (16)
SS	41	Antoine Bethea (16)		77	Trent Brown (1)		76	Garry Gilliam (1)	LDE	94	Solomon Thomas (13)	RDE		Arik Armstead (12)
FS	35	Eric Reid (15)	LG	68	Zane Beadles (12)	TE	88	Garrett Celek (13)		54	Cassius Marsh (3)	SAM	97 51	Nick Bosa (4)
	43	Craig Dahl (1)		61	Andrew Tiller (2)		85	George Kittle (7)	LDT		Earl Mitchell (12)	SAIVI	57	Azeez Al–Shaair (4) Dre Greenlaw (3)
		2015		66	Marcus Martin (1)		82	Logan Paulsen (1)		93	D.J. Jones (4)		47	Elijah Lee (1)
011		2015		62	Andrew Gardner (1)	WR	11	Marquise Goodwin (16)	RDT		DeForest Buckner (16)	MIKE		Fred Warner (16)
Offe WR	1se 81	Annuar Daldin (10)	С	67	Daniel Kilgore (13)	WR QB	81	Trent Taylor (1) Brian Hoyer (6)	RDE		Arik Armstead (16) Mark Nzeocha (3)	WILL		Kwon Alexander (8)
	ΧI	Anquan Boldin (13)		68	Zane Beadles (2)	HIK	2	Krian Hover (6)	SAM	ეკ	Mark Mzeocha (3)			
WIL					()	Qυ			l		, ,		57	Dre Greenlaw (8)
	11	Quinton Patton (4)	DC.	66	Marcus Martin (1)	QD.	3	C.J. Beathard (5)	MIKE	51	Malcolm Smith (1)	LCB		
LT	11 74	Quinton Patton (4) Joe Staley (16)	RG	66 65	Marcus Martin (1) Joshua Garnett (11)		3 10	C.J. Beathard (5) Jimmy Garoppolo (5)	MIKE WILL	51 E 48	Malcolm Smith (1) Fred Warner (16)	LCB		Dre Greenlaw (8)
	11 74 75	Quinton Patton (4) Joe Staley (16) Alex Boone (13)		66 65 61	Marcus Martin (1) Joshua Garnett (11) Andrew Tiller (5)	RB	3 10 28	C.J. Beathard (5) Jimmy Garoppolo (5) Carlos Hyde (16)	MIKE WILL	51 E 48 - 56	Malcolm Smith (1) Fred Warner (16) Reuben Foster (6)	LCB RCB	25 41 41	Dre Greenlaw (8) Richard Sherman (15) Emmanuel Moseley (1) Emmanuel Moseley (8)
LT LG	11 74 75 61	Quinton Patton (4) Joe Staley (16) Alex Boone (13) Andrew Tiller (3)	RG RT	66 65 61 77	Marcus Martin (1) Joshua Garnett (11) Andrew Tiller (5) Trent Brown (15)	RB FB	3 10 28 44	C.J. Beathard (5) Jimmy Garoppolo (5)	ı	51 E 48	Malcolm Smith (1) Fred Warner (16) Reuben Foster (6) Elijah Lee (5)	RCB	25 41 41 23	Dre Greenlaw (8) Richard Sherman (15) Emmanuel Moseley (1) Emmanuel Moseley (8) Ahkello Witherspoon (8)
LT	11 74 75	Quinton Patton (4) Joe Staley (16) Alex Boone (13) Andrew Tiller (3) Marcus Martin (13)		66 65 61	Marcus Martin (1) Joshua Garnett (11) Andrew Tiller (5)	RB	3 10 28 44 nse	C.J. Beathard (5) Jimmy Garoppolo (5) Carlos Hyde (16) Kyle Juszczyk (10)	ı	51 548 56 47	Malcolm Smith (1) Fred Warner (16) Reuben Foster (6) Elijah Lee (5) Malcolm Smith (4)		25 41 41 23 29	Dre Greenlaw (8) Richard Sherman (15) Emmanuel Moseley (1) Emmanuel Moseley (8) Ahkello Witherspoon (8) Jaquiski Tartt (12)
LT LG	11 74 75 61 66	Quinton Patton (4) Joe Staley (16) Alex Boone (13) Andrew Tiller (3)	RT	66 65 61 77 71	Marcus Martin (1) Joshua Garnett (11) Andrew Tiller (5) Trent Brown (15) John Theus (1)	RB FB Defe	3 10 28 44 nse	C.J. Beathard (5) Jimmy Garoppolo (5) Carlos Hyde (16)	ı	51 48 56 47 51 50	Malcolm Smith (1) Fred Warner (16) Reuben Foster (6) Elijah Lee (5)	RCB SS	25 41 41 23 29 36	Dre Greenlaw (8) Richard Sherman (15) Emmanuel Moseley (1) Emmanuel Moseley (8) Ahkello Witherspoon (8) Jaquiski Tartt (12) Marcell Harris (4)
LT LG C	11 74 75 61 66 67 65 61	Quinton Patton (4) Joe Staley (16) Alex Boone (13) Andrew Tiller (3) Marcus Martin (13) Daniel Kilgore (3) Jordan Devey (9) Andrew Tiller (4)	RT TE	66 65 61 77 71 89 88 49	Marcus Martin (1) Joshua Garnett (11) Andrew Tiller (5) Trent Brown (15) John Theus (1) Vance McDonald (11)	RB FB Defe LDE	3 10 28 44 nse 91 95 92	C.J. Beathard (5) Jimmy Garoppolo (5) Carlos Hyde (16) Kyle Juszczyk (10) Arik Armstead (6) Tank Carradine (5) Leger Douzable (5)	WILL	51 48 56 47 51 50 25 23	Malcolm Smith (1) Fred Warner (16) Reuben Foster (6) Elijah Lee (5) Malcolm Smith (4) Brock Coyle (1) Richard Sherman (14) Ahkello Witherspoon (1)	RCB	25 41 41 23 29 36 20	Dre Greenlaw (8) Richard Sherman (15) Emmanuel Moseley (1) Emmanuel Moseley (8) Ahkello Witherspoon (8) Jaquiski Tartt (12) Marcell Harris (4) Jimmie Ward (13)
LT LG C	11 74 75 61 66 67 65	Quinton Patton (4) Joe Staley (16) Alex Boone (13) Andrew Tiller (3) Marcus Martin (13) Daniel Kilgore (3) Jordan Devey (9)	RT	66 65 61 77 71 89 88	Marcus Martin (1) Joshua Garnett (11) Andrew Tiller (5) Trent Brown (15) John Theus (1) Vance McDonald (11) Garrett Celek (6)	RB FB Defe	3 10 28 44 nse 91 95 92	C.J. Beathard (5) Jimmy Garoppolo (5) Carlos Hyde (16) Kyle Juszczyk (10) Arik Armstead (6) Tank Carradine (5)	WILL	51 48 56 47 51 50 25 23 20	Malcolm Smith (1) Fred Warner (16) Reuben Foster (6) Elijah Lee (5) Malcolm Smith (4) Brock Coyle (1) Richard Sherman (14) Ahkello Witherspoon (1) Jimmie Ward (1)	RCB SS FS	25 41 41 23 29 36 20 33	Dre Greenlaw (8) Richard Sherman (15) Emmanuel Moseley (1) Emmanuel Moseley (8) Ahkello Witherspoon (8) Jaquiski Tartt (12) Marcell Harris (4) Jimmie Ward (13) Tarvarius Moore (3)
LT LG C RG	11 74 75 61 66 67 65 61 71 66	Quinton Patton (4) Joe Staley (16) Alex Boone (13) Andrew Tiller (3) Marcus Martin (13) Daniel Kilgore (3) Jordan Devey (9) Andrew Tiller (4) Erik Pears (2) Marcus Martin (1)	RT TE	66 65 61 77 71 89 88 49 82 13	Marcus Martin (1) Joshua Garnett (11) Andrew Tiller (5) Trent Brown (15) John Theus (1) Vance McDonald (11) Garrett Celek (6) Jim Dray (1) Torrey Smith (12) Aaron Burbridge (3)	RB FB Defe LDE	3 10 28 44 nse 91 95 92 90	C.J. Beathard (5) Jimmy Garoppolo (5) Carlos Hyde (16) Kyle Juszczyk (10) Arik Armstead (6) Tank Carradine (5) Leger Douzable (5) Earl Mitchell (16) DeForest Buckner (16)	WILL	51 548 56 47 51 50 25 23 20 23	Malcolm Smith (1) Fred Warner (16) Reuben Foster (6) Elijah Lee (5) Malcolm Smith (4) Brock Coyle (1) Richard Sherman (14) Ahkello Witherspoon (1) Jimmie Ward (1) Ahkello Witherspoon (11)	RCB SS	25 41 41 23 29 36 20	Dre Greenlaw (8) Richard Sherman (15) Emmanuel Moseley (1) Emmanuel Moseley (8) Ahkello Witherspoon (8) Jaquiski Tartt (12) Marcell Harris (4) Jimmie Ward (13)
LT LG C	11 74 75 61 66 67 65 61 71 66 71	Quinton Patton (4) Joe Staley (16) Alex Boone (13) Andrew Tiller (3) Marcus Martin (13) Daniel Kilgore (3) Jordan Devey (9) Andrew Tiller (4) Erik Pears (2) Marcus Martin (1) Erik Pears (14)	RT TE WR	66 65 61 77 71 89 88 49 82 13	Marcus Martin (1) Joshua Garnett (11) Andrew Tiller (5) Trent Brown (15) John Theus (1) Vance McDonald (11) Garrett Celek (6) Jim Dray (1) Torrey Smith (12) Aaron Burbridge (3) Chris Harper (2)	RB FB Defe LDE	3 10 28 44 nse 91 95 92 90 99	C.J. Beathard (5) Jimmy Garoppolo (5) Carlos Hyde (16) Kyle Juszczyk (10) Arik Armstead (6) Tank Carradine (5) Leger Douzable (5) Earl Mitchell (16) DeForest Buckner (16) Solomon Thomas (12)	WILL	51 48 56 47 51 50 25 23 20 23 33	Malcolm Smith (1) Fred Warner (16) Reuben Foster (6) Elijah Lee (5) Malcolm Smith (4) Brock Coyle (1) Richard Sherman (14) Ahkello Witherspoon (1) Jimmie Ward (1) Ahkello Witherspoon (11) Tarvarius Moore (2)	RCB SS FS	25 41 41 23 29 36 20 33	Dre Greenlaw (8) Richard Sherman (15) Emmanuel Moseley (1) Emmanuel Moseley (8) Ahkello Witherspoon (8) Jaquiski Tartt (12) Marcell Harris (4) Jimmie Ward (13) Tarvarius Moore (3) K'Waun Williams (8)
LT LG C RG	11 74 75 61 66 67 65 61 71 66 71	Quinton Patton (4) Joe Staley (16) Alex Boone (13) Andrew Tiller (3) Marcus Martin (13) Daniel Kilgore (3) Jordan Devey (9) Andrew Tiller (4) Erik Pears (2) Marcus Martin (1) Erik Pears (14) Trent Brown (2)	RT TE	66 65 61 77 71 89 88 49 82 13 14	Marcus Martin (1) Joshua Garnett (11) Andrew Tiller (5) Trent Brown (15) John Theus (1) Vance McDonald (11) Garrett Celek (6) Jim Dray (1) Torrey Smith (12) Aaron Burbridge (3) Chris Harper (2) Quinton Patton (14)	RB FB Defe LDE	3 10 28 44 nse 91 95 92 90 99	C.J. Beathard (5) Jimmy Garoppolo (5) Carlos Hyde (16) Kyle Juszczyk (10) Arik Armstead (6) Tank Carradine (5) Leger Douzable (5) Earl Mitchell (16) DeForest Buckner (16) Solomon Thomas (12) Ronald Blair III (2)	WILL	51 548 56 47 51 50 25 23 20 23 33 25	Malcolm Smith (1) Fred Warner (16) Reuben Foster (6) Elijah Lee (5) Malcolm Smith (4) Brock Coyle (1) Richard Sherman (14) Ahkello Witherspoon (1) Jimmie Ward (1) Ahkello Witherspoon (11) Tarvarius Moore (2) Jimmie Ward (2)	RCB SS FS NB	25 41 41 23 29 36 20 33 24	Dre Greenlaw (8) Richard Sherman (15) Emmanuel Moseley (1) Emmanuel Moseley (8) Ahkello Witherspoon (8) Jaquiski Tartt (12) Marcell Harris (4) Jimmie Ward (13) Tarvarius Moore (3)
LT LG C RG	11 74 75 61 66 67 65 61 71 66 71 77 89	Quinton Patton (4) Joe Staley (16) Alex Boone (13) Andrew Tiller (3) Marcus Martin (13) Daniel Kilgore (3) Jordan Devey (9) Andrew Tiller (4) Erik Pears (2) Marcus Martin (1) Erik Pears (14) Trent Brown (2) Vance McDonald (11)	RT TE WR	66 65 61 77 71 89 88 49 82 13 14 11 81	Marcus Martin (1) Joshua Garnett (11) Andrew Tiller (5) Trent Brown (15) John Theus (1) Vance McDonald (11) Garrett Celek (6) Jim Dray (1) Torrey Smith (12) Aaron Burbridge (3) Chris Harper (2) Quinton Patton (14) Rod Streater (2)	RB FB Defe LDE LDT RDT RDT RDE	3 10 28 44 Inse 91 95 92 90 99 94 98	C.J. Beathard (5) Jimmy Garoppolo (5) Carlos Hyde (16) Kyle Juszczyk (10) Arik Armstead (6) Tank Carradine (5) Leger Douzable (5) Earl Mitchell (16) DeForest Buckner (16) Solomon Thomas (12) Ronald Blair III (2) Tank Carradine (2)	LCB RCB	51 548 56 47 51 50 25 23 20 23 33 25 26	Malcolm Smith (1) Fred Warner (16) Reuben Foster (6) Elijah Lee (5) Malcolm Smith (4) Brock Coyle (1) Richard Sherman (14) Ahkello Witherspoon (1) Jimmie Ward (1) Ahkello Witherspoon (11) Tarvarius Moore (2) Jimmie Ward (2) Greg Mabin (1)	RCB SS FS NB	25 41 41 23 29 36 20 33 24	Dre Greenlaw (8) Richard Sherman (15) Emmanuel Moseley (1) Emmanuel Moseley (8) Ahkello Witherspoon (8) Jaquiski Tartt (12) Marcell Harris (4) Jimmie Ward (13) Tarvarius Moore (3) K'Waun Williams (8)
LT LG C RG	11 74 75 61 66 67 65 61 71 66 71 77 89	Quinton Patton (4) Joe Staley (16) Alex Boone (13) Andrew Tiller (3) Marcus Martin (13) Daniel Kilgore (3) Jordan Devey (9) Andrew Tiller (4) Erik Pears (2) Marcus Martin (1) Erik Pears (14) Trent Brown (2) Vance McDonald (11) Garrett Celek (8)	RT TE WR	66 65 61 77 71 89 88 49 82 13 14 11 81 7	Marcus Martin (1) Joshua Garnett (11) Andrew Tiller (5) Trent Brown (15) John Theus (1) Vance McDonald (11) Garrett Celek (6) Jim Dray (1) Torrey Smith (12) Aaron Burbridge (3) Chris Harper (2) Quinton Patton (14) Rod Streater (2) Colin Kaepernick (11)	RB FB Defe LDE LDT RDT RDT RDE	3 10 28 44 nse 91 95 92 90 99 94 98 95 58	C.J. Beathard (5) Jimmy Garoppolo (5) Carlos Hyde (16) Kyle Juszczyk (10) Arik Armstead (6) Tank Carradine (5) Leger Douzable (5) Earl Mitchell (16) DeForest Buckner (16) Solomon Thomas (12) Ronald Blair III (2) Tank Carradine (2) Eli Harold (11)	WILL	51 548 56 47 51 50 25 23 20 23 33 25 26 29	Malcolm Smith (1) Fred Warner (16) Reuben Foster (6) Elijah Lee (5) Malcolm Smith (4) Brock Coyle (1) Richard Sherman (14) Ahkello Witherspoon (1) Jimmie Ward (1) Ahkello Witherspoon (11) Tarvarius Moore (2) Jimmie Ward (2) Greg Mabin (1) Jaquiski Tartt (7)	RCB SS FS NB	25 41 41 23 29 36 20 33 24	Dre Greenlaw (8) Richard Sherman (15) Emmanuel Moseley (1) Emmanuel Moseley (8) Ahkello Witherspoon (8) Jaquiski Tartt (12) Marcell Harris (4) Jimmie Ward (13) Tarvarius Moore (3) K'Waun Williams (8) 2020 Brandon Aiyuk (11)
LT LG C RG	11 74 75 61 66 67 65 61 71 66 71 77 89 88	Quinton Patton (4) Joe Staley (16) Alex Boone (13) Andrew Tiller (3) Marcus Martin (13) Daniel Kilgore (3) Jordan Devey (9) Andrew Tiller (4) Erik Pears (2) Marcus Martin (1) Erik Pears (14) Trent Brown (2) Vance McDonald (11) Garrett Celek (8) Blake Bell (5)	RT TE WR WR	66 65 61 77 71 89 88 49 82 13 14 11 81 7	Marcus Martin (1) Joshua Garnett (11) Andrew Tiller (5) Trent Brown (15) John Theus (1) Vance McDonald (11) Garrett Celek (6) Jim Dray (1) Torrey Smith (12) Aaron Burbridge (3) Chris Harper (2) Quinton Patton (14) Rod Streater (2) Colin Kaepernick (11) Blaine Gabbert (5)	RB FB Defe LDE LDT RDT RDT RDE	3 10 28 44 nse 91 95 92 90 99 94 98 95 58	C.J. Beathard (5) Jimmy Garoppolo (5) Carlos Hyde (16) Kyle Juszczyk (10) Arik Armstead (6) Tank Carradine (5) Leger Douzable (5) Earl Mitchell (16) DeForest Buckner (16) Solomon Thomas (12) Ronald Blair III (2) Tank Carradine (2) Eli Harold (11) Reuben Foster (9)	LCB RCB	51 548 56 47 51 50 25 23 20 23 33 25 26 29 36	Malcolm Smith (1) Fred Warner (16) Reuben Foster (6) Elijah Lee (5) Malcolm Smith (4) Brock Coyle (1) Richard Sherman (14) Ahkello Witherspoon (1) Jimmie Ward (1) Ahkello Witherspoon (11) Tarvarius Moore (2) Jimmie Ward (2) Greg Mabin (1) Jaquiski Tartt (7) Marcell Harris (5)	RCB SS FS NB	25 41 41 23 29 36 20 33 24	Dre Greenlaw (8) Richard Sherman (15) Emmanuel Moseley (1) Emmanuel Moseley (8) Ahkello Witherspoon (8) Jaquiski Tartt (12) Marcell Harris (4) Jimmie Ward (13) Tarvarius Moore (3) K'Waun Williams (8) 2020 Brandon Aiyuk (11) Deebo Samuel (5)
LT LG C RG RT TE	11 74 75 61 66 67 65 61 71 66 71 77 89 88 84 85	Quinton Patton (4) Joe Staley (16) Alex Boone (13) Andrew Tiller (3) Marcus Martin (13) Daniel Kilgore (3) Jordan Devey (9) Andrew Tiller (4) Erik Pears (2) Marcus Martin (1) Erik Pears (14) Trent Brown (2) Vance McDonald (11) Garrett Celek (8) Blake Bell (5) Vernon Davis (5)	RT TE WR	66 65 61 77 71 89 88 49 82 13 14 11 81 7 2	Marcus Martin (1) Joshua Garnett (11) Andrew Tiller (5) Trent Brown (15) John Theus (1) Vance McDonald (11) Garrett Celek (6) Jim Dray (1) Torrey Smith (12) Aaron Burbridge (3) Chris Harper (2) Quinton Patton (14) Rod Streater (2) Colin Kaepernick (11) Blaine Gabbert (5) Carlos Hyde (13)	RB FB Defe LDE LDT RDT RDT RDE	3 10 28 44 nse 91 95 92 90 99 94 98 95 58 56 53	C.J. Beathard (5) Jimmy Garoppolo (5) Carlos Hyde (16) Kyle Juszczyk (10) Arik Armstead (6) Tank Carradine (5) Leger Douzable (5) Earl Mitchell (16) DeForest Buckner (16) Solomon Thomas (12) Ronald Blair III (2) Tank Carradine (2) Eli Harold (11) Reuben Foster (9) NaVorro Bowman (5)	LCB RCB	51 548 56 47 51 50 25 23 20 23 33 25 26 29 36 38	Malcolm Smith (1) Fred Warner (16) Reuben Foster (6) Elijah Lee (5) Malcolm Smith (4) Brock Coyle (1) Richard Sherman (14) Ahkello Witherspoon (1) Jimmie Ward (1) Ahkello Witherspoon (11) Tarvarius Moore (2) Jimmie Ward (2) Greg Mabin (1) Jaquiski Tartt (7) Marcell Harris (5) Antone Exum Jr. (3)	RCB SS FS NB Offer WR	25 41 41 23 29 36 20 33 24	Dre Greenlaw (8) Richard Sherman (15) Emmanuel Moseley (1) Emmanuel Moseley (8) Ahkello Witherspoon (8) Jaquiski Tartt (12) Marcell Harris (4) Jimmie Ward (13) Tarvarius Moore (3) K'Waun Williams (8) 2020 Brandon Aiyuk (11) Deebo Samuel (5) Dante Pettis (1)
LT LG C RG	11 74 75 61 66 67 65 61 71 66 71 77 89 88 84 85 82	Quinton Patton (4) Joe Staley (16) Alex Boone (13) Andrew Tiller (3) Marcus Martin (13) Daniel Kilgore (3) Jordan Devey (9) Andrew Tiller (4) Erik Pears (2) Marcus Martin (1) Erik Pears (14) Trent Brown (2) Vance McDonald (11) Garrett Celek (8) Blake Bell (5) Vernon Davis (5) Torrey Smith (12)	RT TE WR WR	66 65 61 77 71 89 88 49 82 13 14 11 81 7 2 28 22	Marcus Martin (1) Joshua Garnett (11) Andrew Tiller (5) Trent Brown (15) John Theus (1) Vance McDonald (11) Garrett Celek (6) Jim Dray (1) Torrey Smith (12) Aaron Burbridge (3) Chris Harper (2) Quinton Patton (14) Rod Streater (2) Colin Kaepernick (11) Blaine Gabbert (5) Carlos Hyde (13) Mike Davis (1)	RB FB Defe LDE LDT RDT RDE	3 10 28 44 nse 91 95 92 90 99 94 98 95 58 56 53 50	C.J. Beathard (5) Jimmy Garoppolo (5) Carlos Hyde (16) Kyle Juszczyk (10) Arik Armstead (6) Tank Carradine (5) Leger Douzable (5) Earl Mitchell (16) DeForest Buckner (16) Solomon Thomas (12) Ronald Blair III (2) Tank Carradine (2) Eli Harold (11) Reuben Foster (9) NaVorro Bowman (5) Brock Coyle (2)	LCB RCB	51 548 566 47 51 50 25 23 20 23 33 25 26 29 36 38 30	Malcolm Smith (1) Fred Warner (16) Reuben Foster (6) Elijah Lee (5) Malcolm Smith (4) Brock Coyle (1) Richard Sherman (14) Ahkello Witherspoon (1) Jimmie Ward (1) Ahkello Witherspoon (11) Tarvarius Moore (2) Jimmie Ward (2) Greg Mabin (1) Jaquiski Tartt (7) Marcell Harris (5) Antone Exum Jr. (3) Tyvis Powell (1)	RCB SS FS NB	25 41 41 23 29 36 20 33 24 mse 11 19 18 71	Dre Greenlaw (8) Richard Sherman (15) Emmanuel Moseley (1) Emmanuel Moseley (8) Ahkello Witherspoon (8) Jaquiski Tartt (12) Marcell Harris (4) Jimmie Ward (13) Tarvarius Moore (3) K'Waun Williams (8) 2020 Brandon Aiyuk (11) Deebo Samuel (5) Dante Pettis (1) Trent Williams (14)
LT LG C RG RT TE	11 74 75 61 66 67 65 61 71 66 71 77 89 88 84 85 82 14	Quinton Patton (4) Joe Staley (16) Alex Boone (13) Andrew Tiller (3) Marcus Martin (13) Daniel Kilgore (3) Jordan Devey (9) Andrew Tiller (4) Erik Pears (2) Marcus Martin (1) Erik Pears (14) Trent Brown (2) Vance McDonald (11) Garrett Celek (8) Blake Bell (5) Vernon Davis (5) Torrey Smith (12) Jerome Simpson (1)	RT TE WR WR	66 65 61 77 71 89 88 49 82 13 14 11 81 7 2 28 22 24	Marcus Martin (1) Joshua Garnett (11) Andrew Tiller (5) Trent Brown (15) John Theus (1) Vance McDonald (11) Garrett Celek (6) Jim Dray (1) Torrey Smith (12) Aaron Burbridge (3) Chris Harper (2) Quinton Patton (14) Rod Streater (2) Colin Kaepernick (11) Blaine Gabbert (5) Carlos Hyde (13) Mike Davis (1) Shaun Draughn (1)	RB FB Defe LDE LDT RDT RDT RDE	3 10 28 44 nse 91 95 92 90 99 94 98 95 58 56 53 50	C.J. Beathard (5) Jimmy Garoppolo (5) Carlos Hyde (16) Kyle Juszczyk (10) Arik Armstead (6) Tank Carradine (5) Leger Douzable (5) Earl Mitchell (16) DeForest Buckner (16) Solomon Thomas (12) Ronald Blair III (2) Tank Carradine (2) Eli Harold (11) Reuben Foster (9) NaVorro Bowman (5) Brock Coyle (2) Brock Coyle (8)	LCB RCB	51 548 56 47 51 50 25 23 20 23 33 25 26 29 36 38	Malcolm Smith (1) Fred Warner (16) Reuben Foster (6) Elijah Lee (5) Malcolm Smith (4) Brock Coyle (1) Richard Sherman (14) Ahkello Witherspoon (1) Jimmie Ward (1) Ahkello Witherspoon (11) Tarvarius Moore (2) Jimmie Ward (2) Greg Mabin (1) Jaquiski Tartt (7) Marcell Harris (5) Antone Exum Jr. (3) Tyvis Powell (1) Adrian Colbert (6)	RCB SS FS NB Offer WR	25 41 41 23 29 36 20 33 24 mse 11 19 18 71 67	Dre Greenlaw (8) Richard Sherman (15) Emmanuel Moseley (1) Emmanuel Moseley (8) Ahkello Witherspoon (8) Jaquiski Tartt (12) Marcell Harris (4) Jimmie Ward (13) Tarvarius Moore (3) K'Waun Williams (8) 2020 Brandon Aiyuk (11) Deebo Samuel (5) Dante Pettis (1) Trent Williams (14) Justin Skule (2)
LT LG C RG RT TE	11 74 75 61 66 67 65 61 71 66 71 77 89 88 84 85 82	Quinton Patton (4) Joe Staley (16) Alex Boone (13) Andrew Tiller (3) Marcus Martin (13) Daniel Kilgore (3) Jordan Devey (9) Andrew Tiller (4) Erik Pears (2) Marcus Martin (1) Erik Pears (14) Trent Brown (2) Vance McDonald (11) Garrett Celek (8) Blake Bell (5) Vernon Davis (5) Torrey Smith (12) Jerome Simpson (1) Blaine Gabbert (8)	RT TE WR WR QB RB	66 65 61 77 71 89 88 49 82 13 14 11 81 7 2 28 22 24 32	Marcus Martin (1) Joshua Garnett (11) Andrew Tiller (5) Trent Brown (15) John Theus (1) Vance McDonald (11) Garrett Celek (6) Jim Dray (1) Torrey Smith (12) Aaron Burbridge (3) Chris Harper (2) Quinton Patton (14) Rod Streater (2) Colin Kaepernick (11) Blaine Gabbert (5) Carlos Hyde (13) Mike Davis (1)	RB FB Defe LDE LDT RDT RDE	3 10 28 44 nse 91 95 92 90 99 94 98 95 58 56 53 50	C.J. Beathard (5) Jimmy Garoppolo (5) Carlos Hyde (16) Kyle Juszczyk (10) Arik Armstead (6) Tank Carradine (5) Leger Douzable (5) Earl Mitchell (16) DeForest Buckner (16) Solomon Thomas (12) Ronald Blair III (2) Tank Carradine (2) Eli Harold (11) Reuben Foster (9) NaVorro Bowman (5) Brock Coyle (2)	LCB RCB	51 548 566 47 51 50 25 23 20 23 33 25 26 29 36 38 30 38	Malcolm Smith (1) Fred Warner (16) Reuben Foster (6) Elijah Lee (5) Malcolm Smith (4) Brock Coyle (1) Richard Sherman (14) Ahkello Witherspoon (1) Jimmie Ward (1) Ahkello Witherspoon (11) Tarvarius Moore (2) Jimmie Ward (2) Greg Mabin (1) Jaquiski Tartt (7) Marcell Harris (5) Antone Exum Jr. (3) Tyvis Powell (1) Adrian Colbert (6) Antone Exum Jr. (4)	RCB SS FS NB Offer WR	25 41 41 23 29 36 20 33 24 mse 11 19 18 71	Dre Greenlaw (8) Richard Sherman (15) Emmanuel Moseley (1) Emmanuel Moseley (8) Ahkello Witherspoon (8) Jaquiski Tartt (12) Marcell Harris (4) Jimmie Ward (13) Tarvarius Moore (3) K'Waun Williams (8) 2020 Brandon Aiyuk (11) Deebo Samuel (5) Dante Pettis (1) Trent Williams (14) Justin Skule (2) Laken Tomlinson (16)
LT LG C RG RT TE	11 74 75 61 66 67 65 61 71 77 89 88 84 85 82 14	Quinton Patton (4) Joe Staley (16) Alex Boone (13) Andrew Tiller (3) Marcus Martin (13) Daniel Kilgore (3) Jordan Devey (9) Andrew Tiller (4) Erik Pears (2) Marcus Martin (1) Erik Pears (14) Trent Brown (2) Vance McDonald (11) Garrett Celek (8) Blake Bell (5) Vernon Davis (5) Torrey Smith (12) Jerome Simpson (1)	RT TE WR WR	66 65 61 77 71 89 88 49 82 13 14 11 81 7 2 28 22 24 32	Marcus Martin (1) Joshua Garnett (11) Andrew Tiller (5) Trent Brown (15) John Theus (1) Vance McDonald (11) Garrett Celek (6) Jim Dray (1) Torrey Smith (12) Aaron Burbridge (3) Chris Harper (2) Quinton Patton (14) Rod Streater (2) Colin Kaepernick (11) Blaine Gabbert (5) Carlos Hyde (13) Mike Davis (1) Shaun Draughn (1)	RB FB Defe LDE LDT RDT RDE	3 10 28 44 nse 91 95 92 90 99 94 98 95 58 56 53 50 50	C.J. Beathard (5) Jimmy Garoppolo (5) Carlos Hyde (16) Kyle Juszczyk (10) Arik Armstead (6) Tank Carradine (5) Leger Douzable (5) Earl Mitchell (16) DeForest Buckner (16) Solomon Thomas (12) Ronald Blair III (2) Tank Carradine (2) Eli Harold (11) Reuben Foster (9) NaVorro Bowman (5) Brock Coyle (2) Brock Coyle (8) Ray—Ray Armstrong (5)	LCB RCB	51 548 566 47 51 50 25 23 20 23 33 25 26 29 36 38 30 38 38	Malcolm Smith (1) Fred Warner (16) Reuben Foster (6) Elijah Lee (5) Malcolm Smith (4) Brock Coyle (1) Richard Sherman (14) Ahkello Witherspoon (1) Jimmie Ward (1) Ahkello Witherspoon (11) Tarvarius Moore (2) Jimmie Ward (2) Greg Mabin (1) Jaquiski Tartt (7) Marcell Harris (5) Antone Exum Jr. (3) Tyvis Powell (1) Adrian Colbert (6)	RCB SS FS NB Offee WR LT LG	25 41 41 23 29 36 20 33 24 11 19 18 71 67 75	Dre Greenlaw (8) Richard Sherman (15) Emmanuel Moseley (1) Emmanuel Moseley (8) Ahkello Witherspoon (8) Jaquiski Tartt (12) Marcell Harris (4) Jimmie Ward (13) Tarvarius Moore (3) K'Waun Williams (8) 2020 Brandon Aiyuk (11) Deebo Samuel (5) Dante Pettis (1) Trent Williams (14) Justin Skule (2)
LT LG C RG RT TE	11 74 75 61 66 67 65 61 71 77 89 88 84 85 82 14 2	Quinton Patton (4) Joe Staley (16) Alex Boone (13) Andrew Tiller (3) Marcus Martin (13) Daniel Kilgore (3) Jordan Devey (9) Andrew Tiller (4) Erik Pears (2) Marcus Martin (1) Erik Pears (14) Trent Brown (2) Vance McDonald (11) Garrett Celek (8) Blake Bell (5) Vernon Davis (5) Torrey Smith (12) Jerome Simpson (1) Blaine Gabbert (8) Colin Kaepernick (8)	RT TE WR WR QB RB	66 65 61 77 71 89 88 49 82 13 14 11 81 7 2 28 22 24 32 ense	Marcus Martin (1) Joshua Garnett (11) Andrew Tiller (5) Trent Brown (15) John Theus (1) Vance McDonald (11) Garrett Celek (6) Jim Dray (1) Torrey Smith (12) Aaron Burbridge (3) Chris Harper (2) Quinton Patton (14) Rod Streater (2) Colin Kaepernick (11) Blaine Gabbert (5) Carlos Hyde (13) Mike Davis (1) Shaun Draughn (1) DuJuan Harris (1)	RB FB Defe LDE LDT RDT RDE	3 10 28 44 nse 91 95 92 90 99 94 98 95 58 56 53 50 50 54 35	C.J. Beathard (5) Jimmy Garoppolo (5) Carlos Hyde (16) Kyle Juszczyk (10) Arik Armstead (6) Tank Carradine (5) Leger Douzable (5) Earl Mitchell (16) DeForest Buckner (16) Solomon Thomas (12) Ronald Blair III (2) Tank Carradine (2) Eli Harold (11) Reuben Foster (9) NaVorro Bowman (5) Brock Coyle (2) Brock Coyle (8) Ray—Ray Armstrong (5) Eric Reid (2)	LCB RCB	51 548 566 47 51 50 25 23 20 23 33 25 26 29 36 38 30 38 38 20	Malcolm Smith (1) Fred Warner (16) Reuben Foster (6) Elijah Lee (5) Malcolm Smith (4) Brock Coyle (1) Richard Sherman (14) Ahkello Witherspoon (1) Jimmie Ward (1) Ahkello Witherspoon (11) Tarvarius Moore (2) Jimmie Ward (2) Greg Mabin (1) Jaquiski Tartt (7) Marcell Harris (5) Antone Exum Jr. (3) Tyvis Powell (1) Adrian Colbert (6) Antone Exum Jr. (4) Jimmie Ward (4)	RCB SS FS NB Offee WR LT LG	25 41 41 23 29 36 20 33 24 24 11 19 18 71 67 75 60	Dre Greenlaw (8) Richard Sherman (15) Emmanuel Moseley (1) Emmanuel Moseley (8) Ahkello Witherspoon (8) Jaquiski Tartt (12) Marcell Harris (4) Jimmie Ward (13) Tarvarius Moore (3) K'Waun Williams (8) 2020 Brandon Aiyuk (11) Deebo Samuel (5) Dante Pettis (1) Trent Williams (14) Justin Skule (2) Laken Tomlinson (16) Daniel Brunskill (8)
LT LG C RG RT TE	11 74 75 61 66 67 65 61 71 66 71 77 89 88 84 85 82 14 2 7 28	Quinton Patton (4) Joe Staley (16) Alex Boone (13) Andrew Tiller (3) Marcus Martin (13) Daniel Kilgore (3) Jordan Devey (9) Andrew Tiller (4) Erik Pears (2) Marcus Martin (1) Erik Pears (14) Trent Brown (2) Vance McDonald (11) Garrett Celek (8) Blake Bell (5) Vernon Davis (5) Torrey Smith (12) Jerome Simpson (1) Blaine Gabbert (8) Colin Kaepernick (8) Carlos Hyde (7)	RT TE WR WR QB RB	66 65 61 77 71 89 88 49 82 13 14 11 81 7 2 28 22 24 32 ense 99	Marcus Martin (1) Joshua Garnett (11) Andrew Tiller (5) Trent Brown (15) John Theus (1) Vance McDonald (11) Garrett Celek (6) Jim Dray (1) Torrey Smith (12) Aaron Burbridge (3) Chris Harper (2) Quinton Patton (14) Rod Streater (2) Colin Kaepernick (11) Blaine Gabbert (5) Carlos Hyde (13) Mike Davis (1) Shaun Draughn (1) DuJuan Harris (1)	RB FB Defe LDE LDT RDT RDE SAM MIKE	3 10 28 44 nse 91 95 92 90 99 94 98 95 58 56 53 50 54 35 56	C.J. Beathard (5) Jimmy Garoppolo (5) Carlos Hyde (16) Kyle Juszczyk (10) Arik Armstead (6) Tank Carradine (5) Leger Douzable (5) Earl Mitchell (16) DeForest Buckner (16) Solomon Thomas (12) Ronald Blair III (2) Tank Carradine (2) Eli Harold (11) Reuben Foster (9) NaVorro Bowman (5) Brock Coyle (2) Brock Coyle (8) Ray—Ray Armstrong (5) Eric Reid (2) Reuben Foster (1)	LCB RCB	51 548 566 47 51 50 25 23 20 23 33 25 26 29 36 38 30 38 38 30 38 30 32 33 33 33 33 36 37 38 38 38 38 38 38 38 38 38 38	Malcolm Smith (1) Fred Warner (16) Reuben Foster (6) Elijah Lee (5) Malcolm Smith (4) Brock Coyle (1) Richard Sherman (14) Ahkello Witherspoon (1) Jimmie Ward (1) Ahkello Witherspoon (11) Tarvarius Moore (2) Jimmie Ward (2) Greg Mabin (1) Jaquiski Tartt (7) Marcell Harris (5) Antone Exum Jr. (3) Tyvis Powell (1) Adrian Colbert (6) Antone Exum Jr. (4) Jimmie Ward (4) D.J. Reed Jr. (1) Jaquiski Tartt (1) K'Waun Williams (11)	RCB SS FS NB Offee WR LT LG	25 41 41 23 29 36 20 33 24 24 11 19 18 71 67 75 60 63	Dre Greenlaw (8) Richard Sherman (15) Emmanuel Moseley (1) Emmanuel Moseley (8) Ahkello Witherspoon (8) Jaquiski Tartt (12) Marcell Harris (4) Jimmie Ward (13) Tarvarius Moore (3) K'Waun Williams (8) 2020 Brandon Aiyuk (11) Deebo Samuel (5) Dante Pettis (1) Trent Williams (14) Justin Skule (2) Laken Tomlinson (16) Daniel Brunskill (8) Ben Garland (5)
LT LG C RG RT TE	11 74 75 61 66 67 65 61 71 89 88 84 85 82 14 2 7 28 24 23 32	Quinton Patton (4) Joe Staley (16) Alex Boone (13) Andrew Tiller (3) Marcus Martin (13) Daniel Kilgore (3) Jordan Devey (9) Andrew Tiller (4) Erik Pears (2) Marcus Martin (1) Erik Pears (14) Trent Brown (2) Vance McDonald (11) Garrett Celek (8) Blake Bell (5) Vernon Davis (5) Torrey Smith (12) Jerome Simpson (1) Blaine Gabbert (8) Colin Kaepernick (8) Carlos Hyde (7) Shaun Draughn (6) Reggie Bush (1) DuJuan Harris (1)	RT TE WR WR QB RB	66 65 61 77 71 89 88 49 82 13 14 11 7 2 28 22 24 32 28 99 91 90 64	Marcus Martin (1) Joshua Garnett (11) Andrew Tiller (5) Trent Brown (15) John Theus (1) Vance McDonald (11) Garrett Celek (6) Jim Dray (1) Torrey Smith (12) Aaron Burbridge (3) Chris Harper (2) Quinton Patton (14) Rod Streater (2) Colin Kaepernick (11) Blaine Gabbert (5) Carlos Hyde (13) Mike Davis (1) Shaun Draughn (1) DuJuan Harris (1) DeForest Buckner (12) Arik Armstead (4) Glenn Dorsey (6) Mike Purcell (5)	RB FB Defe LDE LDT RDT RDT RDE SAM MIKE WILL LCB RCB	3 10 28 44 nse 91 95 92 90 99 94 98 95 56 53 50 54 35 56 23 33 36	C.J. Beathard (5) Jimmy Garoppolo (5) Carlos Hyde (16) Kyle Juszczyk (10) Arik Armstead (6) Tank Carradine (5) Leger Douzable (5) Earl Mitchell (16) DeForest Buckner (16) Solomon Thomas (12) Ronald Blair III (2) Tank Carradine (2) Eli Harold (11) Reuben Foster (9) NaVorro Bowman (5) Brock Coyle (2) Brock Coyle (8) Ray—Ray Armstrong (5) Eric Reid (2) Reuben Foster (1) Ahkello Witherspoon (9) Rashard Robinson (7) Dontae Johnson (16)	LCB RCB SS	51 548 56 47 51 50 25 23 20 23 33 25 26 29 36 38 30 38 38 30 32 32 32 33 33 33 34 36 37 38 38 39 30 30 30 30 30 30 30 30 30 30	Malcolm Smith (1) Fred Warner (16) Reuben Foster (6) Elijah Lee (5) Malcolm Smith (4) Brock Coyle (1) Richard Sherman (14) Ahkello Witherspoon (1) Jimmie Ward (1) Ahkello Witherspoon (11) Tarvarius Moore (2) Jimmie Ward (2) Greg Mabin (1) Jaquiski Tartt (7) Marcell Harris (5) Antone Exum Jr. (3) Tyvis Powell (1) Adrian Colbert (6) Antone Exum Jr. (4) Jimmie Ward (4) D.J. Reed Jr. (1) Jaquiski Tartt (1)	RCB SS FS NB Offee WR LT LG C	25 41 41 23 29 36 20 33 24 24 8 8 8 71 67 75 60 63 50 60 66	Dre Greenlaw (8) Richard Sherman (15) Emmanuel Moseley (1) Emmanuel Moseley (8) Ahkello Witherspoon (8) Jaquiski Tartt (12) Marcell Harris (4) Jimmie Ward (13) Tarvarius Moore (3) K'Waun Williams (8) 2020 Brandon Aiyuk (11) Deebo Samuel (5) Dante Pettis (1) Trent Williams (14) Justin Skule (2) Laken Tomlinson (16) Daniel Brunskill (8) Ben Garland (5) Hroniss Grasu (3) Daniel Brunskill (8) Tom Compton (3)
LT LG C RG RT TE WR QB RB	11 74 75 61 66 67 65 61 71 77 89 88 84 85 82 14 2 7 28 24 23 32 38	Quinton Patton (4) Joe Staley (16) Alex Boone (13) Andrew Tiller (3) Marcus Martin (13) Daniel Kilgore (3) Jordan Devey (9) Andrew Tiller (4) Erik Pears (2) Marcus Martin (1) Erik Pears (14) Trent Brown (2) Vance McDonald (11) Garrett Celek (8) Blake Bell (5) Vernon Davis (5) Torrey Smith (12) Jerome Simpson (1) Blaine Gabbert (8) Colin Kaepernick (8) Carlos Hyde (7) Shaun Draughn (6) Reggie Bush (1) DuJuan Harris (1) Jarryd Hayne (1)	RT TE WR WR QB RB	66 65 61 77 71 89 88 49 82 13 14 11 7 2 28 22 24 32 28 99 91 90 64 99	Marcus Martin (1) Joshua Garnett (11) Andrew Tiller (5) Trent Brown (15) John Theus (1) Vance McDonald (11) Garrett Celek (6) Jim Dray (1) Torrey Smith (12) Aaron Burbridge (3) Chris Harper (2) Quinton Patton (14) Rod Streater (2) Colin Kaepernick (11) Blaine Gabbert (5) Carlos Hyde (13) Mike Davis (1) Shaun Draughn (1) DuJuan Harris (1) DeForest Buckner (12) Arik Armstead (4) Glenn Dorsey (6) Mike Purcell (5) DeForest Buckner (3)	RB FB Defe LDE LDT RDT RDT RDE SAM MIKE	3 10 28 44 nse 91 95 92 90 99 94 98 95 58 56 53 50 54 35 56 23 33 36 35	C.J. Beathard (5) Jimmy Garoppolo (5) Carlos Hyde (16) Kyle Juszczyk (10) Arik Armstead (6) Tank Carradine (5) Leger Douzable (5) Earl Mitchell (16) DeForest Buckner (16) Solomon Thomas (12) Ronald Blair III (2) Tank Carradine (2) Eli Harold (11) Reuben Foster (9) NaVorro Bowman (5) Brock Coyle (2) Brock Coyle (8) Ray—Ray Armstrong (5) Eric Reid (2) Reuben Foster (1) Ahkello Witherspoon (9) Rashard Robinson (7) Dontae Johnson (16) Eric Reid (10)	LCB RCB SS	51 548 56 47 51 50 25 23 20 23 33 25 26 29 36 38 30 38 30 32 32 33 33 34 35 36 37 38 38 39 30 30 30 30 30 30 30 30 30 30	Malcolm Smith (1) Fred Warner (16) Reuben Foster (6) Elijah Lee (5) Malcolm Smith (4) Brock Coyle (1) Richard Sherman (14) Ahkello Witherspoon (1) Jimmie Ward (1) Ahkello Witherspoon (11) Tarvarius Moore (2) Jimmie Ward (2) Greg Mabin (1) Jaquiski Tartt (7) Marcell Harris (5) Antone Exum Jr. (3) Tyvis Powell (1) Adrian Colbert (6) Antone Exum Jr. (4) Jimmie Ward (4) D.J. Reed Jr. (1) Jaquiski Tartt (1) K'Waun Williams (11) D.J. Reed Jr. (1)	RCB SS FS NB Offee WR LT LG C	25 41 41 23 29 36 20 33 24 8 8 11 19 18 71 67 75 60 63 50 60 66 68	Dre Greenlaw (8) Richard Sherman (15) Emmanuel Moseley (1) Emmanuel Moseley (8) Ahkello Witherspoon (8) Jaquiski Tartt (12) Marcell Harris (4) Jimmie Ward (13) Tarvarius Moore (3) K'Waun Williams (8) 2020 Brandon Aiyuk (11) Deebo Samuel (5) Dante Pettis (1) Trent Williams (14) Justin Skule (2) Laken Tomlinson (16) Daniel Brunskill (8) Ben Garland (5) Hroniss Grasu (3) Daniel Brunskill (8) Tom Compton (3) Colton McKivitz (3)
LT LG C RG RT TE WR QB RB	11 74 75 61 66 67 65 61 71 77 89 88 84 85 2 7 28 24 23 32 38 49	Quinton Patton (4) Joe Staley (16) Alex Boone (13) Andrew Tiller (3) Marcus Martin (13) Daniel Kilgore (3) Jordan Devey (9) Andrew Tiller (4) Erik Pears (2) Marcus Martin (1) Erik Pears (14) Trent Brown (2) Vance McDonald (11) Garrett Celek (8) Blake Bell (5) Vernon Davis (5) Torrey Smith (12) Jerome Simpson (1) Blaine Gabbert (8) Colin Kaepernick (8) Carlos Hyde (7) Shaun Draughn (6) Reggie Bush (1) DuJuan Harris (1)	RT TE WR WR QB RB Defe	66 65 61 77 71 89 88 49 82 13 14 11 7 2 28 22 24 32 28 99 91 90 64 99 93	Marcus Martin (1) Joshua Garnett (11) Andrew Tiller (5) Trent Brown (15) John Theus (1) Vance McDonald (11) Garrett Celek (6) Jim Dray (1) Torrey Smith (12) Aaron Burbridge (3) Chris Harper (2) Quinton Patton (14) Rod Streater (2) Colin Kaepernick (11) Blaine Gabbert (5) Carlos Hyde (13) Mike Davis (1) Shaun Draughn (1) DuJuan Harris (1) DeForest Buckner (12) Arik Armstead (4) Glenn Dorsey (6) Mike Purcell (5) DeForest Buckner (3) Chris Jones (2)	RB FB Defe LDE LDT RDT RDE SAM MIKE WILL LCB RCB SS	3 10 28 44 nse 91 95 92 90 99 94 98 95 58 56 53 50 54 35 56 23 33 36 35 29	C.J. Beathard (5) Jimmy Garoppolo (5) Carlos Hyde (16) Kyle Juszczyk (10) Arik Armstead (6) Tank Carradine (5) Leger Douzable (5) Earl Mitchell (16) DeForest Buckner (16) Solomon Thomas (12) Ronald Blair III (2) Tank Carradine (2) Eli Harold (11) Reuben Foster (9) NaVorro Bowman (5) Brock Coyle (2) Brock Coyle (8) Ray—Ray Armstrong (5) Eric Reid (2) Reuben Foster (1) Ahkello Witherspoon (9) Rashard Robinson (7) Dontae Johnson (16) Eric Reid (10) Jaquiski Tartt (5)	LCB RCB SS	51 548 56 47 51 50 25 23 20 23 33 25 26 29 36 38 30 38 30 32 32 33 33 34 35 36 37 38 38 39 30 30 30 30 30 30 30 30 30 30	Malcolm Smith (1) Fred Warner (16) Reuben Foster (6) Elijah Lee (5) Malcolm Smith (4) Brock Coyle (1) Richard Sherman (14) Ahkello Witherspoon (1) Jimmie Ward (1) Ahkello Witherspoon (11) Tarvarius Moore (2) Jimmie Ward (2) Greg Mabin (1) Jaquiski Tartt (7) Marcell Harris (5) Antone Exum Jr. (3) Tyvis Powell (1) Adrian Colbert (6) Antone Exum Jr. (4) Jimmie Ward (4) D.J. Reed Jr. (1) Jaquiski Tartt (1) K'Waun Williams (11)	RCB SS FS NB Offee WR LT LG C RG	25 41 41 23 29 36 20 33 24 24 8 8 11 19 18 71 67 75 60 63 50 60 66 68 67	Dre Greenlaw (8) Richard Sherman (15) Emmanuel Moseley (1) Emmanuel Moseley (8) Ahkello Witherspoon (8) Jaquiski Tartt (12) Marcell Harris (4) Jimmie Ward (13) Tarvarius Moore (3) K'Waun Williams (8) 2020 Brandon Aiyuk (11) Deebo Samuel (5) Dante Pettis (1) Trent Williams (14) Justin Skule (2) Laken Tomlinson (16) Daniel Brunskill (8) Ben Garland (5) Hroniss Grasu (3) Daniel Brunskill (8) Tom Compton (3) Colton McKivitz (3) Justin Skule (2)
LT LG C RG RT TE WR QB RB	11 74 75 61 66 67 65 61 71 77 89 88 84 85 82 14 2 7 28 24 23 32 38 49 nse	Quinton Patton (4) Joe Staley (16) Alex Boone (13) Andrew Tiller (3) Marcus Martin (13) Daniel Kilgore (3) Jordan Devey (9) Andrew Tiller (4) Erik Pears (2) Marcus Martin (1) Erik Pears (14) Trent Brown (2) Vance McDonald (11) Garrett Celek (8) Blake Bell (5) Vernon Davis (5) Torrey Smith (12) Jerome Simpson (1) Blaine Gabbert (8) Colin Kaepernick (8) Carlos Hyde (7) Shaun Draughn (6) Reggie Bush (1) DuJuan Harris (1) Jarryd Hayne (1) Bruce Miller (5)	RT TE WR WR QB RB	66 65 61 77 71 89 88 49 82 13 14 11 81 7 2 28 22 24 32 99 91 90 64 99 93 92	Marcus Martin (1) Joshua Garnett (11) Andrew Tiller (5) Trent Brown (15) John Theus (1) Vance McDonald (11) Garrett Celek (6) Jim Dray (1) Torrey Smith (12) Aaron Burbridge (3) Chris Harper (2) Quinton Patton (14) Rod Streater (2) Colin Kaepernick (11) Blaine Gabbert (5) Carlos Hyde (13) Mike Davis (1) Shaun Draughn (1) DuJuan Harris (1) DeForest Buckner (12) Arik Armstead (4) Glenn Dorsey (6) Mike Purcell (5) DeForest Buckner (3) Chris Jones (2) Quinton Dial (11)	RB FB Defe LDE LDT RDT RDT RDE SAM MIKE WILL LCB RCB	3 10 28 44 nse 91 95 92 90 99 94 98 95 58 56 53 50 54 35 56 23 33 36 35 29 38	C.J. Beathard (5) Jimmy Garoppolo (5) Carlos Hyde (16) Kyle Juszczyk (10) Arik Armstead (6) Tank Carradine (5) Leger Douzable (5) Earl Mitchell (16) DeForest Buckner (16) Solomon Thomas (12) Ronald Blair III (2) Tank Carradine (2) Eli Harold (11) Reuben Foster (9) NaVorro Bowman (5) Brock Coyle (2) Brock Coyle (8) Ray—Ray Armstrong (5) Eric Reid (2) Reuben Foster (1) Ahkello Witherspoon (9) Rashard Robinson (7) Dontae Johnson (16) Eric Reid (10) Jaquiski Tartt (5) Adrian Colbert (6)	LCB RCB SS	51 548 56 47 51 50 25 23 23 23 25 26 29 38 30 38 30 32 29 24 32	Malcolm Smith (1) Fred Warner (16) Reuben Foster (6) Elijah Lee (5) Malcolm Smith (4) Brock Coyle (1) Richard Sherman (14) Ahkello Witherspoon (1) Jimmie Ward (1) Ahkello Witherspoon (11) Tarvarius Moore (2) Jimmie Ward (2) Greg Mabin (1) Jaquiski Tartt (7) Marcell Harris (5) Antone Exum Jr. (3) Tyvis Powell (1) Adrian Colbert (6) Antone Exum Jr. (4) Jimmie Ward (4) D.J. Reed Jr. (1) Jaquiski Tartt (1) K'Waun Williams (11) D.J. Reed Jr. (1)	RCB SS FS NB Offee WR LT LG C RG	25 41 41 23 29 36 20 33 24 8 8 11 19 18 71 67 75 60 63 50 60 66 68 67 69	Dre Greenlaw (8) Richard Sherman (15) Emmanuel Moseley (1) Emmanuel Moseley (8) Ahkello Witherspoon (8) Jaquiski Tartt (12) Marcell Harris (4) Jimmie Ward (13) Tarvarius Moore (3) K'Waun Williams (8) 2020 Brandon Aiyuk (11) Deebo Samuel (5) Dante Pettis (1) Trent Williams (14) Justin Skule (2) Laken Tomlinson (16) Daniel Brunskill (8) Ben Garland (5) Hroniss Grasu (3) Daniel Brunskill (8) Tom Compton (3) Colton McKivitz (3) Justin Skule (2) Mike McGlinchey (16)
LT LG C RG RT TE WR QB RB	11 74 75 61 66 67 65 61 71 66 71 77 89 88 84 85 82 14 2 7 28 24 23 32 38 49 nse 90	Quinton Patton (4) Joe Staley (16) Alex Boone (13) Andrew Tiller (3) Marcus Martin (13) Daniel Kilgore (3) Jordan Devey (9) Andrew Tiller (4) Erik Pears (2) Marcus Martin (1) Erik Pears (14) Trent Brown (2) Vance McDonald (11) Garrett Celek (8) Blake Bell (5) Vernon Davis (5) Torrey Smith (12) Jerome Simpson (1) Blaine Gabbert (8) Colin Kaepernick (8) Carlos Hyde (7) Shaun Draughn (6) Reggie Bush (1) DuJuan Harris (1) Jarryd Hayne (1) Bruce Miller (5)	RT TE WR WR QB RB Defe	66 65 61 77 71 89 88 49 82 13 14 11 81 7 2 28 22 24 32 99 91 90 64 99 93 92 93	Marcus Martin (1) Joshua Garnett (11) Andrew Tiller (5) Trent Brown (15) John Theus (1) Vance McDonald (11) Garrett Celek (6) Jim Dray (1) Torrey Smith (12) Aaron Burbridge (3) Chris Harper (2) Quinton Patton (14) Rod Streater (2) Colin Kaepernick (11) Blaine Gabbert (5) Carlos Hyde (13) Mike Davis (1) Shaun Draughn (1) DuJuan Harris (1) DeForest Buckner (12) Arik Armstead (4) Glenn Dorsey (6) Mike Purcell (5) DeForest Buckner (3) Chris Jones (2) Quinton Dial (11) Chris Jones (4)	RB FB Defe LDE LDT RDT RDE SAM MIKE WILL LCB RCB SS	3 10 28 44 nse 91 95 92 90 99 94 98 95 58 56 53 50 54 35 56 23 33 36 35 29 38 25	C.J. Beathard (5) Jimmy Garoppolo (5) Carlos Hyde (16) Kyle Juszczyk (10) Arik Armstead (6) Tank Carradine (5) Leger Douzable (5) Earl Mitchell (16) DeForest Buckner (16) Solomon Thomas (12) Ronald Blair III (2) Tank Carradine (2) Eli Harold (11) Reuben Foster (9) NaVorro Bowman (5) Brock Coyle (2) Brock Coyle (8) Ray—Ray Armstrong (5) Eric Reid (2) Reuben Foster (1) Ahkello Witherspoon (9) Rashard Robinson (7) Dontae Johnson (16) Eric Reid (10) Jaquiski Tartt (5) Adrian Colbert (6) Jimmie Ward (6)	LCB RCB SS FS	51 548 56 47 51 50 25 23 23 23 25 26 29 38 30 38 30 32 29 24 32	Malcolm Smith (1) Fred Warner (16) Reuben Foster (6) Elijah Lee (5) Malcolm Smith (4) Brock Coyle (1) Richard Sherman (14) Ahkello Witherspoon (1) Jimmie Ward (1) Ahkello Witherspoon (11) Tarvarius Moore (2) Jimmie Ward (2) Greg Mabin (1) Jaquiski Tartt (7) Marcell Harris (5) Antone Exum Jr. (3) Tyvis Powell (1) Adrian Colbert (6) Antone Exum Jr. (4) Jimmie Ward (4) D.J. Reed Jr. (1) Jaquiski Tartt (1) K'Waun Williams (11) D.J. Reed Jr. (1)	RCB SS FS NB Offee WR LT LG C RG	25 41 41 23 29 36 20 33 24 24 8 8 11 19 18 71 67 75 60 63 50 66 68 67 69 82	Dre Greenlaw (8) Richard Sherman (15) Emmanuel Moseley (1) Emmanuel Moseley (8) Ahkello Witherspoon (8) Jaquiski Tartt (12) Marcell Harris (4) Jimmie Ward (13) Tarvarius Moore (3) K'Waun Williams (8) 2020 Brandon Aiyuk (11) Deebo Samuel (5) Dante Pettis (1) Trent Williams (14) Justin Skule (2) Laken Tomlinson (16) Daniel Brunskill (8) Ben Garland (5) Hroniss Grasu (3) Daniel Brunskill (8) Tom Compton (3) Colton McKivitz (3) Justin Skule (2) Mike McGlinchey (16) Ross Dwelley (9)
LT LG C RG RT TE WR QB RB	11 74 75 61 66 67 65 61 71 66 71 77 89 88 84 85 82 14 2 7 28 24 23 32 38 49 nse 90 64	Quinton Patton (4) Joe Staley (16) Alex Boone (13) Andrew Tiller (3) Marcus Martin (13) Daniel Kilgore (3) Jordan Devey (9) Andrew Tiller (4) Erik Pears (2) Marcus Martin (1) Erik Pears (14) Trent Brown (2) Vance McDonald (11) Garrett Celek (8) Blake Bell (5) Vernon Davis (5) Torrey Smith (12) Jerome Simpson (1) Blaine Gabbert (8) Colin Kaepernick (8) Carlos Hyde (7) Shaun Draughn (6) Reggie Bush (1) DuJuan Harris (1) Jarryd Hayne (1) Bruce Miller (5) Glenn Dorsey (7) Mike Purcell (3)	RT TE WR WR QB RB Defe	66 65 61 77 71 89 88 49 82 13 14 11 81 7 2 28 22 24 32 99 91 90 64 99 93 92 93 90	Marcus Martin (1) Joshua Garnett (11) Andrew Tiller (5) Trent Brown (15) John Theus (1) Vance McDonald (11) Garrett Celek (6) Jim Dray (1) Torrey Smith (12) Aaron Burbridge (3) Chris Harper (2) Quinton Patton (14) Rod Streater (2) Colin Kaepernick (11) Blaine Gabbert (5) Carlos Hyde (13) Mike Davis (1) Shaun Draughn (1) DuJuan Harris (1) DeForest Buckner (12) Arik Armstead (4) Glenn Dorsey (6) Mike Purcell (5) DeForest Buckner (3) Chris Jones (2) Quinton Dial (11) Chris Jones (4) Glenn Dorsey (1)	RB FB Defe LDE LDT RDT RDE SAM MIKE WILL LCB RCB SS	3 10 28 44 nse 91 95 92 90 99 94 98 95 58 56 53 50 54 35 56 23 33 36 35 29 29 29 29 29 29 29 20 20 20 20 20 20 20 20 20 20 20 20 20	C.J. Beathard (5) Jimmy Garoppolo (5) Carlos Hyde (16) Kyle Juszczyk (10) Arik Armstead (6) Tank Carradine (5) Leger Douzable (5) Earl Mitchell (16) DeForest Buckner (16) Solomon Thomas (12) Ronald Blair III (2) Tank Carradine (2) Eli Harold (11) Reuben Foster (9) NaVorro Bowman (5) Brock Coyle (2) Brock Coyle (8) Ray—Ray Armstrong (5) Eric Reid (2) Reuben Foster (1) Ahkello Witherspoon (9) Rashard Robinson (7) Dontae Johnson (16) Eric Reid (10) Jaquiski Tartt (5) Adrian Colbert (6) Jimmie Ward (6) Jaquiski Tartt (3)	LCB RCB SS FS Offee	51 548 566 47 51 50 25 23 23 23 25 26 29 24 32 29 24 32 38 38 38 30 32 33 38 38 39 29 29 29 29 30 30 30 30 30 30 30 30 30 30	Malcolm Smith (1) Fred Warner (16) Reuben Foster (6) Elijah Lee (5) Malcolm Smith (4) Brock Coyle (1) Richard Sherman (14) Ahkello Witherspoon (1) Jimmie Ward (1) Ahkello Witherspoon (11) Tarvarius Moore (2) Jimmie Ward (2) Greg Mabin (1) Jaquiski Tartt (7) Marcell Harris (5) Antone Exum Jr. (3) Tyvis Powell (1) Adrian Colbert (6) Antone Exum Jr. (4) Jimmie Ward (4) D.J. Reed Jr. (1) Jaquiski Tartt (1) K'Waun Williams (11) D.J. Reed Jr. (1) 2019 Deebo Samuel (11) Dante Pettis (4)	RCB SS FS NB Offee WR LT LG C RG	25 41 41 23 29 36 20 33 24 24 85 85	Dre Greenlaw (8) Richard Sherman (15) Emmanuel Moseley (1) Emmanuel Moseley (8) Ahkello Witherspoon (8) Jaquiski Tartt (12) Marcell Harris (4) Jimmie Ward (13) Tarvarius Moore (3) K'Waun Williams (8) 2020 Brandon Aiyuk (11) Deebo Samuel (5) Dante Pettis (1) Trent Williams (14) Justin Skule (2) Laken Tomlinson (16) Daniel Brunskill (8) Ben Garland (5) Hroniss Grasu (3) Daniel Brunskill (8) Tom Compton (3) Colton McKivitz (3) Justin Skule (2) Mike McGlinchey (16) Ross Dwelley (9) George Kittle (8)
LT LG C RG RT TE WR QB RB	11 74 75 61 66 67 65 61 71 66 71 77 89 88 84 85 82 14 2 7 28 24 23 32 38 49 mse 90 64 91	Quinton Patton (4) Joe Staley (16) Alex Boone (13) Andrew Tiller (3) Marcus Martin (13) Daniel Kilgore (3) Jordan Devey (9) Andrew Tiller (4) Erik Pears (2) Marcus Martin (1) Erik Pears (14) Trent Brown (2) Vance McDonald (11) Garrett Celek (8) Blake Bell (5) Vernon Davis (5) Torrey Smith (12) Jerome Simpson (1) Blaine Gabbert (8) Colin Kaepernick (8) Carlos Hyde (7) Shaun Draughn (6) Reggie Bush (1) DuJuan Harris (1) Jarryd Hayne (1) Bruce Miller (5) Glenn Dorsey (7) Mike Purcell (3) Arik Armstead (1)	RT TE WR WR QB RB Defe	66 65 61 77 71 89 88 49 82 13 14 11 81 7 2 28 22 24 32 99 91 90 64 99 93 90 55	Marcus Martin (1) Joshua Garnett (11) Andrew Tiller (5) Trent Brown (15) John Theus (1) Vance McDonald (11) Garrett Celek (6) Jim Dray (1) Torrey Smith (12) Aaron Burbridge (3) Chris Harper (2) Quinton Patton (14) Rod Streater (2) Colin Kaepernick (11) Blaine Gabbert (5) Carlos Hyde (13) Mike Davis (1) Shaun Draughn (1) DuJuan Harris (1) DeForest Buckner (12) Arik Armstead (4) Glenn Dorsey (6) Mike Purcell (5) DeForest Buckner (3) Chris Jones (2) Quinton Dial (11) Chris Jones (4) Glenn Dorsey (1) Ahmad Brooks (16)	RB FB Defe LDE LDT RDT RDE SAM MIKE WILL LCB RCB SS FS	3 10 28 44 nse 91 95 92 90 99 94 98 95 58 56 53 50 54 35 56 23 33 36 35 29 40 40 40 40 40 40 40 40 40 40 40 40 40	C.J. Beathard (5) Jimmy Garoppolo (5) Carlos Hyde (16) Kyle Juszczyk (10) Arik Armstead (6) Tank Carradine (5) Leger Douzable (5) Earl Mitchell (16) DeForest Buckner (16) Solomon Thomas (12) Ronald Blair III (2) Tank Carradine (2) Eli Harold (11) Reuben Foster (9) NaVorro Bowman (5) Brock Coyle (2) Brock Coyle (8) Ray—Ray Armstrong (5) Eric Reid (2) Reuben Foster (1) Ahkello Witherspoon (9) Rashard Robinson (7) Dontae Johnson (16) Eric Reid (10) Jaquiski Tartt (5) Adrian Colbert (6) Jimmie Ward (6) Jaquiski Tartt (3) Antone Exum Jr. (1)	RCB SS FS NB Offee WR	51 548 566 47 51 50 225 23 23 23 25 26 29 24 32 29 24 32 33 38 38 30 32 33 33 38 38 30 30 30 30 30 30 30 30 30 30	Malcolm Smith (1) Fred Warner (16) Reuben Foster (6) Elijah Lee (5) Malcolm Smith (4) Brock Coyle (1) Richard Sherman (14) Ahkello Witherspoon (1) Jimmie Ward (1) Ahkello Witherspoon (11) Tarvarius Moore (2) Jimmie Ward (2) Greg Mabin (1) Jaquiski Tartt (7) Marcell Harris (5) Antone Exum Jr. (3) Tyvis Powell (1) Adrian Colbert (6) Antone Exum Jr. (4) Jimmie Ward (4) D.J. Reed Jr. (1) Jaquiski Tartt (1) K'Waun Williams (11) D.J. Reed Jr. (1) 2019 Deebo Samuel (11) Dante Pettis (4) Richie James Jr. (1)	RCB SS FS NB Offee WR LT LG C RG RT TE	25 41 41 23 29 36 20 33 24 8 8 11 19 18 71 67 75 60 63 50 66 68 67 69 82 85 81	Dre Greenlaw (8) Richard Sherman (15) Emmanuel Moseley (1) Emmanuel Moseley (8) Ahkello Witherspoon (8) Jaquiski Tartt (12) Marcell Harris (4) Jimmie Ward (13) Tarvarius Moore (3) K'Waun Williams (8) 2020 Brandon Aiyuk (11) Deebo Samuel (5) Dante Pettis (1) Trent Williams (14) Justin Skule (2) Laken Tomlinson (16) Daniel Brunskill (8) Ben Garland (5) Hroniss Grasu (3) Daniel Brunskill (8) Tom Compton (3) Colton McKivitz (3) Justin Skule (2) Mike McGlinchey (16) Ross Dwelley (9) George Kittle (8) Jordan Reed (1)
LT LG C RG RT TE WR QB RB	11 74 75 61 66 67 65 61 71 66 71 77 89 88 84 85 82 14 2 7 28 24 23 32 38 49 nse 90 64	Quinton Patton (4) Joe Staley (16) Alex Boone (13) Andrew Tiller (3) Marcus Martin (13) Daniel Kilgore (3) Jordan Devey (9) Andrew Tiller (4) Erik Pears (2) Marcus Martin (1) Erik Pears (14) Trent Brown (2) Vance McDonald (11) Garrett Celek (8) Blake Bell (5) Vernon Davis (5) Torrey Smith (12) Jerome Simpson (1) Blaine Gabbert (8) Colin Kaepernick (8) Carlos Hyde (7) Shaun Draughn (6) Reggie Bush (1) DuJuan Harris (1) Jarryd Hayne (1) Bruce Miller (5) Glenn Dorsey (7) Mike Purcell (3)	RT TE WR WR QB RB Defe	66 65 61 77 71 89 88 49 82 13 14 11 81 7 2 28 22 24 32 99 91 90 64 99 93 92 93 90	Marcus Martin (1) Joshua Garnett (11) Andrew Tiller (5) Trent Brown (15) John Theus (1) Vance McDonald (11) Garrett Celek (6) Jim Dray (1) Torrey Smith (12) Aaron Burbridge (3) Chris Harper (2) Quinton Patton (14) Rod Streater (2) Colin Kaepernick (11) Blaine Gabbert (5) Carlos Hyde (13) Mike Davis (1) Shaun Draughn (1) DuJuan Harris (1) DeForest Buckner (12) Arik Armstead (4) Glenn Dorsey (6) Mike Purcell (5) DeForest Buckner (3) Chris Jones (2) Quinton Dial (11) Chris Jones (4) Glenn Dorsey (1)	RB FB Defe LDE LDT RDT RDE SAM MIKE WILL LCB RCB SS	3 10 28 44 nse 91 95 92 90 99 94 98 95 58 56 53 50 54 35 56 23 33 36 35 29 29 29 29 29 29 29 20 20 20 20 20 20 20 20 20 20 20 20 20	C.J. Beathard (5) Jimmy Garoppolo (5) Carlos Hyde (16) Kyle Juszczyk (10) Arik Armstead (6) Tank Carradine (5) Leger Douzable (5) Earl Mitchell (16) DeForest Buckner (16) Solomon Thomas (12) Ronald Blair III (2) Tank Carradine (2) Eli Harold (11) Reuben Foster (9) NaVorro Bowman (5) Brock Coyle (2) Brock Coyle (8) Ray—Ray Armstrong (5) Eric Reid (2) Reuben Foster (1) Ahkello Witherspoon (9) Rashard Robinson (7) Dontae Johnson (16) Eric Reid (10) Jaquiski Tartt (5) Adrian Colbert (6) Jimmie Ward (6) Jaquiski Tartt (3)	LCB RCB SS FS Offee	51 548 566 47 51 50 25 23 23 23 25 26 29 24 32 29 24 32 38 38 38 30 32 33 38 38 39 29 29 29 29 30 30 30 30 30 30 30 30 30 30	Malcolm Smith (1) Fred Warner (16) Reuben Foster (6) Elijah Lee (5) Malcolm Smith (4) Brock Coyle (1) Richard Sherman (14) Ahkello Witherspoon (1) Jimmie Ward (1) Ahkello Witherspoon (11) Tarvarius Moore (2) Jimmie Ward (2) Greg Mabin (1) Jaquiski Tartt (7) Marcell Harris (5) Antone Exum Jr. (3) Tyvis Powell (1) Adrian Colbert (6) Antone Exum Jr. (4) Jimmie Ward (4) D.J. Reed Jr. (1) Jaquiski Tartt (1) K'Waun Williams (11) D.J. Reed Jr. (1) 2019 Deebo Samuel (11) Dante Pettis (4)	RCB SS FS NB Offee WR LT LG C RG	25 41 41 23 29 36 20 33 24 24 85 85	Dre Greenlaw (8) Richard Sherman (15) Emmanuel Moseley (1) Emmanuel Moseley (8) Ahkello Witherspoon (8) Jaquiski Tartt (12) Marcell Harris (4) Jimmie Ward (13) Tarvarius Moore (3) K'Waun Williams (8) 2020 Brandon Aiyuk (11) Deebo Samuel (5) Dante Pettis (1) Trent Williams (14) Justin Skule (2) Laken Tomlinson (16) Daniel Brunskill (8) Ben Garland (5) Hroniss Grasu (3) Daniel Brunskill (8) Tom Compton (3) Colton McKivitz (3) Justin Skule (2) Mike McGlinchey (16) Ross Dwelley (9) George Kittle (8)





 \times \times \times \times 86 River Cracraft (1) 15 Trent Taylor (1) QB Nick Mullens (8) 4 10 Jimmy Garoppolo (6) C.J. Beathard (2) 3 RB 31 Raheem Mostert (8) 28 Jerick McKinnon (4) 31 Jeff Wilson Jr. (3) 26 Tevin Coleman (1) FB 44 Kyle Juszczyk (15) Defense LDE 91 Arik Armstead (16) LDT 99 Javon Kinlaw (10) 93 D.J. Jones (3) 94 Solomon Thomas (2) 90 Kevin Givens (1) RDT 93 D.J. Jones (11) 99 Javon Kinlaw (2) 95 Kentavius Street (2) Dion Jordan (1) 96 RDE 92 Kerry Hyder Jr. (14) Nick Bosa (2) 97 SAM 51 Azeez Al-Shaair (5) Dre Greenlaw (1) 57 36 Marcell Harris (1) Fred Warner (16) MIKE 48 WILL 57 Dre Greenlaw (10) 56 Kwon Alexander (5) 45 Demetrius Flannigan-Fowles (1) LCB 22 Jason Verrett (9) 25 Richard Sherman (5) Emmanuel Moseley (1) 41 23 Ahkello Witherspoon (1) RCB 41 Emmanuel Moseley (7) 22 Jason Verrett (4) 23 Ahkello Witherspoon (3) 48 Brian Allen (1) 27 Dontae Johnson (1) SS 29 Jaquiski Tartt (7) 33 Tarvarius Moore (6) 36 Marcell Harris (3)

> 20 Jimmie Ward (14) 33 Tarvarius Moore (2)

24 K'Waun Williams (4)

Jamar Taylor (3) 27 Dontae Johnson (2)

FS

NB

47



HISTORICAL HIGHLIGHTS

1949

December 10, the NFL and AAFC announced that the two leagues will merge. The NFL agrees to adopt Baltimore, Cleveland and San Francisco as new franchises.

1950

The 49ers struggled in their NFL debut, winning only three games. A rival coach described them as "not big enough or tough enough."

1951

In an amazing reversal of form sparked by a great rookie group, the 49ers were in the race until the season's final day and finished only a half game off the top. Led by LB Hardy Brown and his famed shoulder tackle, the club had one of the toughest defensive units in the League. QB Y.A. Tittle and E Billy Wilson began their great 49er careers.

1952

After a blazing start, the 49ers slumped in midseason. HB Hugh "The King" McElhenny came off the University of Washington campus to become the NFL Player Of The Year and the most feared runner in football.

1953

The 49ers had their best NFL showing posting a 9–3 record, normally good enough for a championship. Detroit, however, was 10–2. Two of San Francisco's losses came with QB Y.A. Tittle sidelined because of a severe facial injury. The three defeats were by a total of nine points. FB Joe "The Jet" Perry became one of the few players in pro history to gain more than 1,000 yards in a single season. E Gordy Soltau was the league's top scorer for the second straight year.

1954

The 49ers jumped out to a blazing start, posting a 4–0–1 record through the season's first five games. However the early momentum was slowed by injuries to three key members of the legendary "Million Dollar Backfield." QB Y.A. Tittle, HB Hugh McElhenny and FB Joe Perry all missed action with different injuries, but Perry returned to become the first player to record 1,000 yards rushing in consecutive seasons.

1955

With HB Hugh McElhenny hobbled by a foot injury, the 49ers had their second—worst season in history under Norman P. Strader, who succeeded Buck Shaw as head coach.

1956

In head coach Frankie Albert's first year at the helm, the 49ers were in last place at mid—season with a 1–6 record. They went 4–0–1 in their last five games for a brilliant stretch drive.

1957

This undoubtedly was one of the most emotional and dramatic seasons in 49ers history. Every game was a cliffhanger and the Alley Oop pass from QB Y.A. Tittle to rookie HB R.C. Owens became a house—hold byword. Emotions reached a peak when the beloved Tony Morabito collapsed and died of a heart attack at the Chicago Bears game on Oct. 27. Trail—ing 17–7, the 49ers fought back for a great victory, 21–17. The magnificent E Billy Wilson caught a pass from Tittle for the winning touchdown in the fourth quarter. Tied with Detroit at 8–4 when the season ended, the 49ers lost the playoff game, 31–27, after holding a 27–7 lead in the third quarter.

1958

An up-and-down season finished on a high note with victories over Green Bay and Baltimore. The 6-6 record, however, was blackened by the 33-3 and 56-7 lacings at the hands of the Los Angeles Rams. Head coach Frankie Albert resigned at the end of the year.

1959

With Howard W. "Red" Hickey in charge, the 49ers were in contention all the way and QB John Brodie came into his own at quarterback when he led the team to a 21–20 upset of Cleveland. HB J.D. Smith, a converted defensive back, became the second 49er to accumulate more than 1,000 yards rushing.

1960

Howard W. "Red" Hickey saved a seemingly hopeless season when he installed his shotgun attack and the club captured four of its last five games, including a 30–22 upset of Baltimore.

1961

The success of Howard W. Hickey's shotgun amazed the football world, especially in a 49–0 victory over Detroit. QB Billy Kilmer, a passing-running rookie from UCLA, was made to order for the new offense. When the shotgun stopped, QB John Brodie took over again in the T formation and had the finest season in 49ers QB annals. Indicating the evenness of NFL competition, the 49ers were playing for a second–place tie, plus a trip to the Runner–up Bowl at Miami, or a fifth–place position on the last day of the season. The Colts again won by three points, but 1961 will remain as one of the most exciting and interesting years in 49ers history.

1962

For the first time since 1956, the 49ers finished a frustrating season with more defeats than victories. In so doing, the honored adage of "it's easier to win at home than on the road," proved false—the 49ers won only one of seven at Kezar Stadium, but cap—tured five of seven road contests.

1963

A multitude of injuries to key personnel started the 49ers off to a disappointing 2–12 season. One of the victories, however, was a 20–14 upset of ultimate world champion Chicago, the only league defeat suffered by the Bears all season.

1964

Club Chief Executive Victor P. Morabito died of a heart attack in May. Injuries to key personnel prevented the 49ers from gaining enough offensive momentum to forge a winning season despite having one of the toughest defensive units in the league. Outstanding rookie performances by E Dave Parks, QB George Mira and LB Dave Wilcox also took some of the sting from the 4–10 record.

1965

Outstanding offensive performances enabled the 49ers to jump from the bottom to fourth place in the Western Division as the team led the NFL in both scoring and total offense. QB John Brodie was the most productive passer in the NFL, E Dave Parks led the league in receiving and rookie FB Ken Willard and veteran HB John David Crow, acquired in an offseason trade, led a strong ground game. The 7–6–1 record included a season–opening 52–24 victory over the Chicago Bears, marking the most points scored by the 49ers in NFL play.

1966

After a somewhat slow start, the 49ers got in gear just before the midway point and became one of only two teams to beat the eventual world champion Green Bay Packers. After that, they finished with a respectable 6–6–2 record and were in the battle for second place in the Western Division until the final league game. G John Thomas and E Dave Parks were All–Pro, and they joined G Howard Mudd, C Bruce Bosley, FB Ken Willard and LB Dave Wilcox in the Pro Bowl.

1967

An auspicious start (5–1) disintegrated into disappointment for the 49ers as injuries took a heavy toll and a six–game losing streak took them out of the running. QB George Mira came off the bench to lead the squad to two season–ending victories and salvage a 7–7 record. There were bright spots, however, as QB John Brodie and the 49ers were the only team to beat the power–laden Rams in a league game. G Bruce Bosley played in the Pro Bowl for the second straight season.

1968

Under new coach Dick Nolan, the 49ers posted a 7–6–1 record. The season turned on key wins over the New York Giants, 26–10, and Green Bay, 27–20. Brilliant performances by QB John Brodie, WR Clifton McNeil and RB Ken Willard led a prolific offense, while DT Charlie Krueger, LB Dave Wilcox and DB Kermit Alexander sparked a revitalized defense. McNeil and G Howard Mudd were chosen All–NFL and were joined by Wilcox, Willard and Alexander in the Pro Bowl.



1969

Beset by injuries that nearly decimated the defensive unit, the 49ers struggled through the early part of the season. They went winless in their first five games before beating Baltimore, the first time they had beaten the Colts in 13 previous games. The 49ers finished 4–8–2 and five players—CB Jimmy Johnson, LB Dave Wilcox, G Elmer Collett, FB Ken Willard and rookie WR Gene Washington—were selected to the Pro Bowl. Johnson was also All—Pro and winner of the Len Eshmont Award.

1970

This was the greatest year since the club became a member of the NFL in 1950. The team recorded a 10–3 record and captured the Western Division (NFC) Championship. QB John Brodie was the NFL'S Player of the Year, CB Bruce Taylor was NFC Rookie of the Year and Coach Dick Nolan was a near—unan—imous choice as NFC Coach of the Year. Brodie, WR Gene Washington, LB Dave Wilcox and CB Jimmy Johnson were All—Pro and joined T Len Rohde in the Pro Bowl.

1971

The 49ers forged a 9–5–0 record and won their second consecutive NFC Western Division title, clinching the crown on the final day by beating Detroit, 31–27, the identical score by which the Lions had knocked the 49ers out of championship play in 1957. The season also was the club's first in its plush new home, Candlestick Park. C Forrest Blue, LB Dave Wilcox and CB Jimmy Johnson were All–Pro and joined in the Pro Bowl by TE Ted Kwalick, WR Gene Washington, RB Vic Washington, DE Cedrick Hard—man and CB Bruce Taylor.

1972

Early—season inconsistency, compounded by an injury to QB John Brodie in the fifth game of the season, cast appall on the 49ers prospects for a third—straight NFC Western Division title, but QB Steve Spurrier stepped in for Brodie and turned things around with a brilliant, poised performance. In the final quarter of the final game against Minnesota, the recovered Brodie relieved Spurrier and threw two TD passes in a 20–17 win over the Vikings. The victory clinched divisional title number three, but Spurrier's nine—game contribution was the key. C Forrest Blue, DB Jimmy Johnson, TE Ted Kwalick, WR Gene Washington and LB Dave Wilcox were All—Pro selections.

1973

In what was both a disappointing and significant year, the 49ers were 5–9 after tackling the NFL's toughest schedule, a rash of key injuries and an unsettled quarterback situation. It also marked the end of the brilliant careers of QB John Brodie and DT Charlie Krueger, both of whom retired at year's end. C Forrest Blue and LB Dave Wilcox were voted All–Pro and joined in the Pro Bowl by TE Ted Kwalick, G Woody Peoples and P Tom Wittum.

974

The 49ers used five different quarterbacks after an injury to starter QB Steve Spurrier, a week before the season opened, sidelined him for most of the year. After winning the first two games, the club lost a team—record seven straight and then closed with a rush, winning four of its last five to finish the season 6–8. RB Wilbur Jackson was named The Sporting News ROOKIE OF THE YEAR and was named to the NFL All—Rookie team along with QB Tom Owen and DB Mike Holmes. C Forrest Blue and P Tom Wittum were All—NFC and selected for the Pro Bowl along with CB Jimmy Johnson. A knee injury forced perennial All—Pro LB Dave Wilcox to retire after a brilliant 11—year career with the 49ers.

1975

A strong defensive performance throughout the season couldn't offset an erratic offense troubled by an unsettled quarterback situation and a rebuilding offensive line. The high point of the 5–9 season was a 24–23 win over Los Angeles to end a 10–game losing streak to the Rams. At season's end, CB Jimmy Johnson was the club's first ever two—time Len Eshmont Award winner.

1976

A turnaround year for the 49ers as the team, under coach Monte Clark, posted an 8-6 record, their first winning season since 1972. With new QB Jim Plunkett at the controls, the 49ers got off to their best start ever (6-1), before hitting a mid-season four-game losing streak knocking the club out of playoff contention. The season saw the emergence of a powerful defensive unit that led the league in quarterback sacks with 61. RB Delvin Williams set a 49ers single-season rushing record with 1,203 yards. DE Tommy Hart was named All-Pro and played in the Pro Bowl along with Williams, DE Cleveland Elam and LB Dave Washington. C Randy Cross was an All-Rookie team selection. Hart became a two-time winner of the Len Eshmont Award and CB Jimmy Johnson retired after a brilliant 16year career with the 49ers.

1977

In the 32nd year of their existence, the 49ers began a new era. On March 31, 1977, the club became the property of Edward J. DeBartolo Jr. and came under the guidance of Joe Thomas as general manager. The changeover was made more dramatic because the San Francisco 49ers were one of the few NFL franchises which had never previously changed ownership or location. On the field, under Coach Ken Meyer, the 49ers ran hot and cold. The club lost its first five games, then won five of the next six before dropping the final three contests to finish 5–9. SS Mel Phillips was named winner of the coveted Len Eshmont Award. DE Cleveland Elam was selected All–Pro and played for the NFC in the Pro Bowl.

1978

The 49ers suffered through their longest season as the club fell to 2–14 and three coaches were hired and fired in less than 12 months. First Head Coach Pete McCulley departed after nine games with a 1–8

record, and his replacement, Fred O'Connor, was let go at the end of the year as the team won just one of its final seven contests. Bill Walsh was hired as the new coach and general manager. RB Paul Hofer, who replaced RB O.J. Simpson when the newly—acquired star went to the sidelines for the year with a shoulder injury, was named recipient of the Len Eshmont award.

1979

The 49ers suffered through their second consecutive 2-14 season, but there were several indications of improvement. San Francisco went from virtually the worst-ranked offensive team in the league in '78 to one of the most productive in '79, ranking first in passing offense in the NFC and sixth in total offense in the NFL. RB Paul Hofer again was the Len Eshmont Award recipient and individual leader, racking up 615 yards rushing and an additional 662 yards receiving on 58 catches in only seven starts. QB Steve DeBerg broke Fran Tarkenton's NFL record for completions by connecting on 347 passes. K Ray Wersching set a club record with an 83.3 field goal percentage and also led the league with that mark. RB O.J. Simpson retired from the 49ers and the NFL, finishing as the second leading rusher of all time with 11,236 yards.

1980

In their second season of the Bill Walsh era, the 49ers showed gradual improvement in their rebuilding program. A three-game winning streak to open the season, combined with a three-game victory string from Week 12 through Week 14, enabled the Niners to post a 6-10 season, tripling the number of victories from each of the previous two 2-14 campaigns. Week 14 was a day when the 49ers made NFL history. That December 7 at Candlestick Park, the 49ers overcame a 35-7 halftime deficit against the New Orleans Saints to win in overtime, 38-35. The 28-point comeback was the biggest comeback in NFL history. E Jim Stuckey and P Jim Miller were named to All-Rookie teams, while another rookie, FB Earl Cooper, led the NFC in receptions with 83, the most catches ever by an NFL rookie. WR Dwight Clark caught 82 passes to break the team wide receiver mark, and QB Joe Montana set the club passing percentage record at 64.5 with 176 completions in 273 attempts.

1981

It was a year of firsts and bests for the 49ers in 1981. In his third season as head coach and general manager, Bill Walsh guided San Francisco to a 16–3 record (best record in the league that year), the NFC Western Division title (first since '72), the NFC Championship crown (first ever for the 49ers) and the World Championship/Super Bowl XVI win (first ever for the 49ers). Walsh earned every possible NFC Coach of the Year award and all seven NFL Coach of the Year honors, while six 49ers were named to the Pro Bowl—WR Dwight Clark, C Randy Cross, QB Joe Montana, DE Fred Dean, S Ronnie Lott and S Dwight Hicks. Three San Francisco players were selected to All—Pro teams as recognized by the NFL—Cross, Lott and Dean. Montana, who led the NFC in pass—



ing in '81, was named MVP of Super Bowl XVI (for leading his team to a 26-21 win over the Cincinnati Bengals of the AFC). Dean was picked UPI NFL Defensive Player of the Year, NFL Outstanding Defensive Lineman of the Year (NFL Players Association) and NFC Defensive Player of the Year (Kansas City Committee of the 101). San Francisco opened and closed the season in Pontiac, MI in drastically different styles. The 49ers lost two of their first three games of 1981, including the season opener on the road against Detroit, then ran off seven wins-before a loss to Cleveland 15-12-and ran off eight more wins (including playoffs, the NFC Championship and Super Bowl XVI). The 49ers won 15 of their last 16 games, beat five opponents twice-including all three postseason foes-and became the first team since Chicago in 1945-47 to go from the worst NFL record (2-14 in 1979) to the league's best (13-3 in '81) in just three seasons. All this happened with three rookies (S Carlton Williamson, CB Eric Wright and Lott) starting in the defensive secondary. Those three rookies, along with Montana, Clark, Cross, WR Freddie Solomon and Hicks, combined with "old veterans" Dean and LB Jack "Hacksaw" Reynolds, formed a nucleus of world championship vintage.

1982

As defending world champions, the San Francisco 49ers did not enjoy the 1982 season, but then not many NFL fans, coaches and players throughout the league did either (except maybe in Washington, who were Super Bowl XVII champs). The Niners fell to 3-6 and missed out on the playoffs. In the strikeshortened season, San Francisco went winless at home (0-5) but did manage a 3-1 road record (the Niners were 0-2 prior to the 57-day players' strike and 3-4 following it). WR Dwight Clark had an outstanding season, leading the NFL with 60 receptions and being named consensus All-Pro and NFL Player of the Year by Sports Illustrated, LB Keena Turner (second-team All-Pro), S Ronnie Lott (Pro Bowl), C Randy Cross (Pro Bowl), S Dwight Hicks (Pro Bowl), T Keith Fahnhorst and QB Joe Montana (NFL record for five straight 300-yard passing games) were bright spots in an otherwise disappointing season.

1983

For the second time in three seasons, San Francisco played in the NFC Championship Game. The '83 49ers were 10-6 (third best regular season victory total in club history) and NFC Western Division Champions (fifth time since 1970, second time since 1981). In the playoffs, San Francisco squeezed past Detroit, 24-23, but lost to Washington, 24-21, in the NFC Championship contest. Individual standouts included QB Joe Montana (the league's No. 1 all-time QB entering the 1984 season), S Ronnie Lott (making his third Pro Bowl appearance in as many years), DE Fred Dean (leading the NFC in sacks with 17.5), DE Dwaine Board (second in sacks with 13), CB Eric Wright (team leader in interceptions with seven, two for scores), WR Dwight Clark (team leader with 70 receptions and eight TDs), WR Freddie Solomon (club record 21.4 yards per catch), K Ray Wersching (team-record 126 points, including a perfect 51-of-51 PATs), offensive linemen C Randy Cross, T Keith Fahnhorst and G John Ayers, RB Roger Craig (752 yards rushing, 427 receiving), RB Wendell Tyler (856 rushing yards, 285 receiving) and NFL All-Rookie team pick LB Riki Ellison.

984

The 49ers experienced the most successful regular season in NFL history by winning a league record 15 games, including all eight road contestssetting yet another NFL standard. The Niners broke 14 team records in '84, while becoming the first NFC team to sweep all of its conference games, and the first NFC West unit to win all contests within the division. Led by RB Roger Craig and QB Joe Montana, San Francisco capped the year by routing the Miami Dolphins in Super Bowl XIX, 38-16. The win was the 18th victory of the '84 campaign, establishing an NFL standard for wins in a single season (including playoffs). San Francisco scored a then team-record 475 points. The 49ers defense was the stinglest in the NFL in '84, allowing a league-low 227 points scored. Honors were numerous, including Pro Bowl recognition for 10 of Bill Walsh's charges-Montana, RB Wendell Tyler, T Keith Fahnhorst, C Randy Cross and C Fred Quillan on offense and S Dwight Hicks, S Ronnie Lott, S Carlton Williamson and CB Eric Wright (the entire Niners secondary), and LB Keena Turner on defense.

1985

At 10–6, San Francisco qualified for postseason play for the fourth time since 1981. Offensively, RB Roger Craig and WR Jerry Rice emerged as potent weapons in the attack. Craig became the first NFL player to surpass 1,000 yards rushing and receiving in the same season. Rice was named NFC ROOKIE OF THE YEAR and set the team record for first—year players with 927 receiving yards. The defense experienced the influx of four new starters in '85 (NT Michael Carter, LB Todd Shell, LB Michael Walter and DE John Harty). Carter won a berth on the Pro Bowl team, as did DBs Eric Wright and Carlton Williamson.

1986

The 49ers captured their fourth NFC Western Division title since 1981. Offensively, the team was led by All-Pro wide receiver WR Jerry Rice, who paced the NFL with 1,570 receiving yards and 15 touchdowns. Those marks established club standards in addition to Rice's team-record 16 total scores. The defense managed 49 takeaways, tying the Kansas City Chiefs for NFL leadership. San Francisco's 39 interceptions and 578 return yards set team records, while five scores on interceptions returns tied another club mark. S Ronnie Lott tied HB Dave Baker's 1960 team record with 10 interceptions. The output by young players was vital due to major injuries suffered by many starting veterans. San Francisco made 20 roster moves during the season, shuffling players in and out of action. QB Joe Montana missed Weeks 2-9 due to back surgery, while backup signal-caller Jeff Kemp did not play Weeks 8-11 due to a hip injury.

1987

The San Francisco 49ers marched to an NFL regular season best 13–2 record. It marked a league—leading third time in the decade of the '80s that the team either tied or posted the best win—loss percentage during the regular season. San Francisco led the NFL with 5,987 total yards and was best among league defenders allowing 4,095 total yards. It was the first time in Niners history that the team led the league in fewest total yards allowed. WR Jerry Rice

set NFL records with 22 receiving touchdowns and scoring receptions in 13 consecutive games. The durable wide out received postseason Most Valuable Player awards from nearly every news agency and sports publication. QB Joe Montana won the first NFL passing title of his nine—year career and set a team record with 31 touchdown passes. S Ronnie Lott, Montana and Rice were joined by NT Michael Carter and RB Roger Craig on the NFC squad in the 1988 Pro Bowl.

1988

The 49ers climaxed their 1988 season in thrilling fashion with a dramatic touchdown drive in the waning seconds of Super Bowl XXIII. QB Joe Montana's 10-yard scoring toss to WR John Taylor with 34 seconds remaining in the contest gave the Niners their third Super Bowl win of the decade and the rights to the title "Team of the 1980s." The world championship game against the Cincinnati Bengals was a microcosm of the entire '88 campaign. San Francisco opened the year strong with a 5-2 record. but by Week 12 were 6-5, two games out of first place with only five contests to play. That week's victory over Washington launched a four-game winning streak that resulted in the Niners moving up from third to first place in the NFC West standings and earning a third consecutive NFC Western Division title. As the season ended RB Roger Craig broke the team's single season rushing record (finishing with 1,502 yards) and K Mike Cofer established new Niners single-season standards for field goals attempted (38) and made (27). WR Jerry Rice went on a playoff tear that included: an NFL postseason record-tying three touchdown receptions against Minnesota, the Montana-to-Rice battery hookedup on first half touchdowns of 61 and 27 yards at Chicago, and concluded with a Super Bowl XXIII MVP performance of 11 receptions for a Super Bowl record 215 vards and a touchdown. Defenders S Ronnie Lott, DE Charles Haley, NT Michael Carter, along with Rice, Taylor and Craig, were selected to the Pro Bowl.

1989

George Seifert was named head coach of the San Francisco 49ers just four days after the team had won its third World Championship under retiring head man Bill Walsh. Seifert's guest for the title was tested early and often as the 49ers endured nail-biting wins at Indianapolis (30-24) and Tampa Bay (20-16) to open the season. QB Joe Montana threw for 428 yards and five touchdowns, including a team-record four TD tosses in the fourth quarter resulting in a 10-point victory (38-28) in Philadelphia. Under first-year offensive coordinator Mike Holmgren, the Niners accumulated more vardage than any other NFL team. WRs Jerry Rice and John Taylor, RB Roger Craig, G Guy McIntyre and QB Joe Montana were 1990 Pro Bowl participants. Rice's 1,483 receiving yards paced the league. Craig exceeded 1,000 yards rushing for the second consecutive season and running mate FB Tom Rathman led NFC running backs with 73 receptions. Montana had the best season of his career. A consensus Player of the Year, Montana's 112.4 quarterback rating set a then NFL single-season record. Montana was selected by his teammates as the '89 recipient of the Len Eshmont Award. Fueled by Rice's 72-yard first quarter catch-and-run for a score, the 49ers

exploded for 27 first half points and cruised to a 41-13 victory against Minnesota in their opening '89 playoff contest. The 49ers faced Los Angeles in the NFC Championship Game. The Niners started slowly, however. Two long, second-quarter scoring drives and a touchdown set up by an interception gave San Francisco a 21-3 lead at intermission. Cofer's three field goals cushioned San Francisco's lead as the team advanced to Super Bowl XXIV with a satisfying 30-3 win. The 49ers displayed optimal performance at the highest level of competition while securing their second consecutive World Championship, The resounding 55-10 defeat of the Denver Broncos in Super Bowl XXIV was a convergence of talent and technique, planning and purpose. San Francisco tied or set nearly 40 Super Bowl records and Montana was honored with the game's MVP award for an unprecedented third time.

1990

The Niners finished the season with an NFL—best 14–2 mark and came within four seconds (in a 15–13 loss to the NY Giants) of earning their third consecutive trip to the Super Bowl. In addition to re—cording the NFL's best win—loss mark for the second straight season, the 49ers captured the NFC Western Division title for the fifth consecutive year and the eighth time since 1981 ('81, 1983–84, 1986–90). San Francisco claimed its 11th Division crown since the NFL/AFL merger of 1970, more than any NFC Western Division opponent (the Rams were second with eight), and second most in NFL history (behind Miami's 13 AFC East titles).

San Francisco opened the 1990 season with a team-record 10 consecutive victories. The 49ers also posted an 8-0 mark on the road, giving them the longest road winning streak in league history (19 games, including postseason) heading into '91. QB Joe Montana and WR Jerry Rice again formed one of the most prolific aerial combinations in pro football. Montana, who was named 1990 Sportsman of the Year by Sports Illustrated, finished his 12th NFL season by throwing for a then team-record 3,944 yards. He also tossed 26 touchdown passes (second in the NFC) and finished as the third highest rated guarterback in the conference. On the receiving end of many of those Montana passes was Rice, who became only the fourth player in league history to reach the century mark in receptions for a single season. Rice hauled in 100 passes for 1,502 yards and 13 TDs, and earned his fifth consecutive trip to the Pro Bowl.

In one of the most memorable performances of the season (if not team history), Rice tied an NFL record with five TD receptions in a 45-35 victory at Atlanta, October 14. The defensive side of the ball was led by LB-DE Charles Haley's 58 tackles and an NFC-high 16 sacks. For his efforts, the fourthyear player from James Madison University was named as a starter in the 1991 Pro Bowl. LB Bill Romanowski led the team in tackles with 79, while CB Darryl Pollard registered 74, including a team-high 72 solo stops. A number of team career records fell by the wayside in '90. Montana slipped past QB John Brodie to take over the career passing lead (34,998 yards), while RB Roger Craig became the all-time team record holder in career receptions with 508. moving ahead of WR Dwight Clark's total of 506. The 49ers placed five players on the 1991 NFC Pro Bowl squad, four as starters. Representing the 49ers were Haley, Rice, S Ronnie Lott and G Guy McIntyre, while Montana, selected as a starter, was unable to participate because of a finger injury suffered in the NFC Championship Game.

1991

It was a classic case of "too little...too late" for the San Francisco 49ers in 1991. After losing six of their first 10 games by a total of 26 points, the Nin– ers won their remaining six contests (by a total of 95 points) but missed the playoffs for the first time since 1982.

The 49ers finished the 1991 campaign in impressive fashion during that final six-game span, with a margin of victory that averaged almost 16 points. During that final six-game span, the Niners defeated three playoff teams (New Orleans, Kansas City and Chicago) while averaging 31.5 points per game in the process. WR Jerry Rice continued to register his place in club and league history taking over the club's career receiving record with 525 catches. Rice finished third in the NFC with 80 receptions and 1,206 yards, surpassing 1,000 receiving yards for a club-record sixth consecutive season, and he led the NFL with 14 TD receptions. QB Steve Young won the NFL passing title, despite missing six games due to a knee injury. Young, who passed for 2,517 yards and 17 TDs, finished with a 101.8 rating, besting Washington's Mark Rypien (97.9) for the title.

When Young was injured at Atlanta November 3, QB Steve Bono (1,617 yards, 11 TDs) came off the bench to rally the team to five consecutive victories. On the defensive side of the ball, S Dave Waymer finished as the leader in total tackles (86), solo tackles (77), interceptions (4), interception return yards (78) and passes defensed (16) and tied CB Kevin Lewis for the lead in forced fumbles (3). LB-DE Charles Haley and DE Larry Roberts each posted seven sacks, while CB Don Griffin's 99-yard fumble return against the Bears set a team record and was the third longest return in league history. San Francisco placed three players on the 1992 NFC Pro Bowl squad, two as starters, as Rice, Guy McIntyre and Haley were all selected (Rice and McIntyre as starters). It was the sixth time in Rice's seven-year career that he was selected to play on the islands. McIntyre and Haley were each selected for the third time.

1992

The San Francisco 49ers continued their winning tradition as they once again posted the NFL's best regular season record (14–2), while winning their sixth NFC Western Division title in seven years, and advancing to the NFC Championship Game for the second time in three seasons. In the NFC Divisional Playoffs, the 49ers defeated defending Super Bowl Champion Washington (20–13). However, San Francisco fell to Dallas, 30–20, in the NFC Championship Game at Candlestick Park the following week.

WR Jerry Rice continued to etch his name in football history, becoming the NFL's all—time touchdown reception leader with 103. He tied Steve Largent's mark of 100 in Week 13 against the Philadelphia Eagles (11–29), then broke the record the following week vs. the Miami Dolphins (12–6). QB Steve Young, who harvested a total of 34 awards, including the NFL'S Most Valuable Player Award, won the NFL passing title for the second straight year, finishing an amazing 16.3 points ahead of his closest competitor. Young, who passed for 3,465 yards and 25 TDs, finished with a 107.0 rating, Following his 101.8 rating

in 1991, it marked the first time in league history that anyone had posted back—to—back seasons with ratings higher than 100 each year. RB Ricky Watters gained 1,013 yards to establish a team rushing re—cord for first—year backs. K Mike Cofer's 107 points led the 49ers in scoring for the fifth consecutive year.

On the defensive side of the ball, linebacking led the charge as LB Bill Romanowski finished as the leader in total tackles (80) and assists (15). LB Mike Walter (67 solo stops) and LB Tim Harris (17 sacks for 116 yards) also led defensive categories. CB Don Griffin paced the defensive backfield with five interceptions and 19 passes defensed.

Fans at Candlestick saw the Niners rewrite part of the team's record book in '92 as they set team marks for total offense (598 yards) vs. the Buffalo Bills (Sept. 13) and points (56) in their win over the Atlanta Falcons (56–17, 10–18). San Francisco placed seven players on the 1993 NFC Pro Bowl squad, including four starters and five first—time participants. Rice, G Guy McIntyre, DT Pierce Holt and Young were all named as starters. TE Brent Jones, Watters and T Steve Wallace were also selected. It was the seventh time in Rice's eight—year career that he was selected to play on the islands and McIntyre was named for the fourth time, while the others made their first visits.

1993

The 1993 season was another in a long line of successes for the San Francisco 49ers. Among the team's accomplishments were: a 10–6 record, marking an NFL-record 11th consecutive season with 10 or more victories, the team's 10th NFC West title in 13 seasons and a third appearance in four years in the NFC title game. In addition, San Francisco led the National Football League in scoring and total offense and established or tied five of the team's nine major offensive records. The marks set included most net offensive yards (6,435), most TDs (61), most first downs (372) and highest average gain per play (6.3). The Niners also tied the team mark for net passing yards in a season with 4,302, equaling the record set in 1989.

Individually, QB Steve Young became the first player in NFL history to lead the NFL in passing three consecutive seasons, when he posted a 101.5 rating in 1993. In addition, it was his third consecutive season with a rating over 100, also a league first. Young completed 68 percent of his passes (second highest in team history) for a then club—record 4,023 yards. His 29 scoring passes in '93 ranked third on the team's single—season charts.

RB Ricky Watters led the ground game for the second consecutive season, narrowly missing the 1,000-yard mark with 950 yards. Watters posted 10 rushing TDs during the season and set an NFL single-game playoff record with a five-touchdown outburst vs. the New York Giants. WR Jerry Rice posted one of his best seasons, recording 98 receptions for 1,503 yards and 15 touchdowns on his way to being named NFL OFFENSIVE PLAYER OF THE YEAR by Associated Press. He also received the team's Len Eshmont Award. Defensively, DT Dana Stubblefield was named the NFL DEFENSIVE ROOKIE OF THE YEAR, capping a season in which he registered 10.5 sacks. LB Bill Romanowski (105) and S Tim McDonald (91) topped the team in tackles. Young, Rice and McDonald were selected to the Pro Bowl, joining T Harris Barton, G Guy McIntyre, TE Brent Jones and C Jesse Sapolu with that honor.



1994

The 1994 San Francisco 49ers completed one of the most impressive seasons in NFL history by cap—turing their NFL—record fifth Super Bowl Champion—ship at Joe Robbie Stadium in Miami. San Francisco defeated the San Diego Chargers 49–26 in Super Bowl XXIX to put the finishing touches on a 16–3 season and win an unprecedented fifth Vince Lom—bardi Trophy.

The offseason started on a high note. Despite facing an NFL-imposed salary cap in 1994, the 49ers still managed to sign such veteran free agents as LB Ken Norton Jr., LB Gary Plummer, DE Tim Harris, DE Charles Mann, DE Richard Dent, LB Rickey Jackson, C Bart Oates, WR Ed McCaffrey and CB Toi Cook. Then, after some draft day maneuvering, San Francisco came away with two first-round picks in DT Bryant Young and FB William Floyd. Injuries, however, played a key factor early in the campaign. By the end of the second game in Kansas City, the 49ers had lost most of their starting offensive line, as well as the services of Dent, their top pass-rusher, to various injuries. Despite signing CB Deion Sanders prior to Week 3, the problems continued. Still playing with a decimated line, San Francisco suffered its worst loss in almost 14 years when it dropped a 40-8 decision to the Philadelphia Eagles in Week 5 at Candlestick Park. The season turned around the following Sunday at Detroit when the 49ers, trailing 14-0 at one point, rallied to defeat the Lions 27-21. That win started a winning streak that extended 10 games and saw the 49ers finish 13-3 and win the Super Bowl. Among the other highlights from the 1994 season, the 49ers offense was one of the most potent ever. During the 16-game regular season, the 49ers scored a team-record 505 points, a total that ranks as the fourth-highest total in NFL history. The 31.6 points per game average also established a team record. In addition, San Francisco scored 66 touchdowns, shattering the previous team mark of

QB Steve Young recorded one of the finest seasons in NFL history. He set a league record with a QB rating of 112.8 and became the first player in NFL history to lead the league in passing four consecutive seasons. He also set team records for completion percentage (70.2) and touchdown passes (35). In Super Bowl XXIX, he passed for a record six touchdowns, while being named the game's MVP.

Rookie Floyd emerged as one of the league's brightest young stars, rushing for 305 yards and six TDs. The 49ers went 10-1 after he was named to the starting lineup in Week 6 at Detroit. Young finished third on the team in rushing with 293 yards and led the team with seven rushing touchdowns. WR Jerry Rice set a team record with 112 receptions for 1,499 yards and 13 touchdowns. However, his shining moment came in Week 1 vs. the Los Angeles Raiders when he eclipsed Jim Brown's all-time touchdown mark with 127. Norton Jr. led the 49ers with 92 total tackles and 79 solo stops. S Merton Hanks placed second with 79 tackles (66-13) while leading the team with seven interceptions. DT Dana Stubblefield's 8.5 sacks and 53.5 sack yards led the squad for the second consecutive season. And finally. Sanders, who joined the team in Week 3, shattered the team record with an NFL-high 303 interception return yards on six thefts. Among his three returns for touchdowns (tying a team mark) were efforts of 93, 90 and 74 yards. He was named the NFL Defensive Player of the Year as well as a starter in the Pro Bowl. Other Pro Bowl selections included Young, Rice, TE Brent Jones, Oates, G Jesse Sapolu, Hanks, Stubblefield, S Tim McDonald and RB Ricky Watters. CB Eric Davis had a team—leading 22 passes defensed during the regular season and four interceptions in the playoffs.

1995

San Francisco once again captured the NFC West Championship, despite battling through a season in which injuries wreaked havoc time and again. Among the key contributors who were sidelined during the campaign were starting FB William Floyd, whose season ended with a severe knee injury in the October New Orleans game, and QB Steve Young, who missed five games with a shoulder injury. Those injuries, in addition to several others in the offensive line throughout the season, would have crippled most teams; however, the 1995 49ers established a reputation as one of the grittiest in team history.

The defensive unit created a new aggressive identity, finishing the season ranked number one in the NFL. Not only did it lead the league in scoring defense, it set team records for fewest rushing yards allowed (1,061) and fewest rushing yards per game (66.3). San Francisco's defense also excelled in takeaways, forcing a total of 34, including a team-record seven (five interceptions, two fumbles) that resulted in touchdowns.

Among the standout performers were Pro Bowl selections CB Eric Davis, FS Merton Hanks and SS Tim McDonald, marking the second consecutive season the 49ers secondary included three Pro Bowl picks. LB Ken Norton Jr. racked up 127 tackles and set a team single—game record by returning two interceptions for touchdowns at St. Louis. LB Lee Woodall and DT Dana Stubblefield rounded out the Niners Pro Bowl defensive players. Offensively, WR Jerry Rice posted the finest of his legendary 11 seasons with the 49ers. He became the NFL's career leader with 942 receptions and 15,123 yards, while also establishing the league's single—season standard with 1,848 yards. He was named as a starter in the Pro Bowl for the 10th consecutive season.

Young, who returned to quarterback the team for the final four regular season games, was also selected to the Pro Bowl, as was TE Brent Jones, who made the squad as an alternate. One of the highlights of the season was the emergence of QB Elvis Grbac. Playing in place of the injured Young, he directed the Niners to three of their biggest wins of the season at St. Louis, at eventual world champion Dallas and at Miami. Floyd was the recipient of the team's Len Eshmont Award.

1996

One streak continued and another ended for San Francisco in 1996. With a 12–4 record, the 49ers reached double digits in the win column for the 14th consecutive season, the longest streak in the NFL. However, the upstart Carolina Panthers unseated the Niners as NFC West Champions, ending their four—year reign. San Francisco remained one of the league's most dangerous teams with an aggressive defense and a productive offense. Despite losing QB Steve Young for four full games and parts of four others with various injuries, the 49ers offense ranked second in the NFC with 398 points and sixth in the NFL in total offense.

WR Jerry Rice became the first player in NFL his-

tory to record four 100–catch seasons after making a league—high 108 receptions for 1,254 yards. The 12–year veteran earned his NFL record—tying 11th Pro Bowl invitation and was a first—team All—Pro selection. Young won his fifth NFL passing title with a QB rating of 97.2 and was named to the Pro Bowl for the fifth consecutive season.

Defensively, the 49ers had the league's most imposing pass rushing trio in DE Roy Barker, DT Bryant Young and DE Chris Doleman. Barker finished fourth in the NFC with 12.5 sacks, while Doleman's 11 sacks moved him into seventh on the NFL's career list with 115.5. Young was named a starter on the NFC Pro Bowl team and earned first-team All-Pro honors after posting 11.5 sacks and 85 tackles. He also claimed the 49ers Len Eshmont Award as the team's most inspirational and courageous player. The third-vear veteran was joined on the Pro Bowl team by FS Merton Hanks, who was invited for the third consecutive season. As usual, Rice's assault on the record books continued. He became the first player in NFL history to register 1.000 career receptions and 16,000 receiving yards. Rice also surpassed K Ray Wersching as the team's all-time leading scorer with 982 points.

1997

Although they appeared vulnerable after first week injuries to QB Steve Young and WR Jerry Rice, the San Francisco 49ers rallied under the direction of rookie head coach Steve Mariucci, reclaimed the NFC West title and advanced to the NFC Champion—ship Game. The 49ers finished with a 13–3 mark, including an 11–game winning streak, despite losing Rice for all but two games. They did it behind a new–found running attack and the league's top–ranked defense.

Mariucci became one of 13 head coaches since the NFL-AFL merger in 1970 to lead his team to a division title in his rookie season, and he was the fourth to do it directly out of the college ranks. The former University of California skipper established an NFL record for consecutive wins by a rookie head coach with an 11-game streak (games 2-12). The 49ers claimed their 13th NFC West title in 17 years and posted 10-or-more wins for the 15th consecutive season. Young suffered a concussion against Tampa Bay on opening day, but remained healthy throughout the season and claimed his NFL recordtying (Sammy Baugh) sixth league passing title with a rating of 104.7. The 13-year veteran showed consistency while getting adjusted to a new coach, new running back and two young receivers.

The 49ers made a commitment to a power rushing attack by signing G Kevin Gogan during the offseason. The additional size up front allowed the 49ers to finish fourth in the NFC in rushing yards. RB Garrison Hearst (1.019 vards) became the first 49ers running back to rush for 1,000 yards since 1992. With Rice out, WR Terrell Owens and WR J.J. Stokes became the primary receiving targets. Owens led the team with 63 receptions for 936 yards and eight touchdowns, while Stokes posted 58 receptions for 733 yards and four touchdowns. Rice returned for one game against Denver (12-15) and helped the 49ers clinch home field advantage throughout the playoffs with a 34-17 win. Rice became the first non-kicker in league history to reach 1,000 points with a 14yard touchdown catch in the second quarter of the Broncos contest.

The 49ers defense led the league in total yards



allowed (250.8), finished second in takeaways (41) and was tied for third in sacks (54). They helped carry the burden as the offense adjusted to new personnel. For the second consecutive season, the 49ers had three players reach double figures in sacks. DT Dana Stubblefield (15.0), DE Chris Doleman (12.0) and LB Kevin Greene (10.5) led the sack attack. Stubblefield finished second in the league in sacks and was named NFL Defensive Player of the Year by Associated Press and earned the Len Eshmont Award as the team's most inspirational player. Of the seven 49ers named to the Pro Bowl, five were from the defense. Stubblefield was joined by Doleman, FS Merton Hanks, LB Lee Woodall and LB Ken Norton Jr. Gogan and Young were San Francisco's offensive selections.

1998

Led by one of the most productive offenses in team and league history, San Francisco posted its 16th consecutive winning season and remained one of the NFL's elite teams. Behind the strong arm of QB Steve Young, the powerful legs of RB Garrison Hearst and the triple-threat receiving corps of WR Jerry Rice, WR Terrell Owens and WR J.J. Stokes, the 49ers rolled to a 12-4 regular season mark and an appearance in the NFC Divisional Playoff Game. Young opened the season in sizzling fashion. The 14-year veteran established an NFL record by throwing for over 300 yards in six consecutive games, breaking the previous record of five held by former 49ers QB Joe Montana. Young finished the season completing 322-of-517 (62.3) passes for 4,170 yards and 36 touchdowns. His final passing rating of 101.1 marked the seventh consecutive season he has surpassed the 100-point barrier and earned him his seventh consecutive trip to the Pro Bowl.

The 49ers offensive line, led by Pro Bowl G Kevin Gogan, paved the way for Hearst's record—setting season. Hearst, and his team—record and career—high 1,570 yards rushing, were a major reason the 49ers led the NFL in rushing. His 198—yard per—formance against the New York Giants on Monday Night Football also set a then team—record and was a personal—best. His four plays of 70 yards or more led the league and helped earn him his first career Pro Bowl selection.

The 49ers receiving corps was in the capable hands of Rice, Owens and Stokes. Rice, returning from a serious knee injury in 1997, earned his 12th career Pro Bowl nomination and finished with a team-high 82 receptions for 1,157 yards and nine touchdowns. The athletic Owens asserted himself among the league's best receivers and brightest young stars by catching 67 passes for 1,097 yards and 14 touchdowns. Stokes caught a career-best 63 passes for 770 yards and eight touchdowns.

The 49ers defense was paced by the inspiring play of DT Bryant Young. Young was having an exceptional season with 54 tackles and 9.5 sacks before suffering a season—ending leg injury against the New York Giants on Monday Night Football. Young was still named Eshmont Award winner although missing the final four regular season games. LB Winfred Tubbs, in his first season with the 49ers, earned his first career Pro Bowl nomination after finishing with 112 tackles. CB Darnell Walker, FS Merton Hanks, S Zack Bronson and S Tim McDonald led the team with four interceptions each.

1999

San Francisco had a streak of 16 consecutive winning seasons snapped, after finishing the 1999 season with a 4-12 record. A season-ending injury to QB Steve Young in Week 3 sent the 49ers into a tailspin from which they did not recover. Replacing Young proved to be quite a task for QBs Jeff Garcia and Steve Stenstrom. Garcia received the first try at the job and responded admirably, posting a 24-22 victory, with a QB rating of 106.0, over the Tennessee Titans in his first NFL start. Garcia would start the next four games, but was replaced by Stenstrom in Week 10 at New Orleans. With Stenstrom struggling in starts against the Saints, Rams and Packers, the 49ers coaching staff returned Garcia to the starting lineup for a December 5 game at Cincinnati. And what a return it was. Garcia threw for a career-high 437 yards against the Bengals, including throwing two touchdown passes to WR Jerry Rice. The game proved to be an impetus for Garcia, who over the final five games of the season completed 121-of-182 passes for 1,441 yards, eight touchdowns and three interceptions for a quarterback rating of 98.3.

During that stint, Garcia completed 66.5 percent of his passes and was sacked just three times for 25 yards. San Francisco also was faced with the task of replacing 1998 Pro Bowl RB Garrison Hearst and his team—record 1,570 yards rushing. A key off—season acquisition of RB Charlie Garner proved more than an adequate replacement. Garner rushed for a career—high 1,229 yards, caught a career—high 56 passes for 535 yards and finished third in the NFL with 1,764 total yards.

The San Francisco running attack also was given a boost by second—year FB Fred Beasley's 276 yards rushing and 282 yards receiving, both marks were career—high's. Overall the 49ers led the NFL with 2,095 yards on the ground, becoming the first team to lead the league for consecutive seasons since Buffalo did it in 1991—92. The 49ers also led the league with a per—rush average of 5.0 yards.

The San Francisco receiving corps was once again paced by Rice. He finished the year with 67 receptions for 830 yards and five touchdowns. Certainly not the kind of numbers that Rice is accustomed to, but over the final five games of the season, Rice caught 24 passes for 420 yards (17.5) and three touchdowns. In that span he posted two 100–yard games, including a six–reception, 143–yard effort at Atlanta (1–3) in the season finale. WR Terrell Owens added 60 receptions for 754 yards and four touchdowns while J.J. Stokes totaled 34 grabs for 429 yards and two touchdowns, including a five–reception, 130–yard performance at Atlanta (1–3) in the season finale.

The 49ers defense struggled for much of the season, but was highlighted by several individual performances. DT Bryant Young was named the Associated Press Comeback Player of the Year and earned a Pro Bowl selection. After overcoming a devastating leg fracture that ended his 1998 season and left his future clouded in doubt, Young answered all questions by earning a Pro Bowl nomination with his 11.0 sacks on the season. S Lance Schulters, in his first season as a starter, responded by finishing second in the NFC with six interceptions, including a game—winning 64—yard return against New Orleans (9–19) in the second week of the season. Schulters was named as the starting free safety for the NFC squad in the 2000 Pro Bowl.

2000

San Francisco opened its sixth decade in the NFL under new leadership. The transfer of ownership from Edward J. DeBartolo, Jr. to his sister Denise DeBartolo York was approved by the NFL May 23, 2000. DeBartolo, Jr. ended his tenure after guiding the 49ers to five Super Bowl Championships and 16 postseason appearances. A young San Francisco team, which at one point started five rookies on defense, showed marked improvement throughout the season, winning four of the last six games, to finish 6–10.

The offense again was one of the best in the league, which led to three starters being named to their first Pro Bowl - QB Jeff Garcia, RB Charlie Garner and WR Terrell Owens, Garcia, who was in his first season as the full-time starter, set the pace for the offense all season long. He set career-highs in every category, completing 355-of-561 passes for a team-record 4,278 yards, with 31 touchdowns and only 10 interceptions. He finished the year ranked fifth in the NFL with a 97.6 quarterback rating. Garcia started all 16 games and had six 300-yard passing games, including a 402-yard effort against Chicago in December, which was his third straight 300-yard passing performance and his sixth of the season. His productivity not only led to his first Pro Bowl appearance, but Football Digest also named him the NFL'S Most Improved Player.

WR Terrell Owens was one of the many benefactors of Garcia's success. Owens posted his second career 1,000-yard season, catching a career-high 97 passes for 1,451 yards, which ranked him fourth in the NFL. Owens, who only played in 14 games during the season, also had five 100-yard games and scored a team-high 13 touchdowns. Owens had his best performance of his career against Chicago in December, breaking a 50-year old NFL record with 20 receptions for 283 yards and one touchdown. Owens broke Tom Fears' NFL record of 18 receptions in a game, which he set back in 1950 with the Rams. The 49ers backfield was again in the capable hands of Garner and FB Fred Beasley. Garner earned his first Pro Bowl appearance and became the fourth 49ers running back to rush for 1,000 yards in backto-back seasons. Garner, behind the stellar play of the 49ers offensive line, ran for 1,142 yards on 258 carries and seven touchdowns. Also a receiving threat, Garner set career-highs with 68 receptions for 647 yards and three touchdowns. In addition, he established a team record with 201 yards rushing vs. Dallas. Beasley also had a solid year, rushing for 147 yards on 50 carries and three touchdowns, while catching 31 passes for 233 yards and three touch-

The 49ers defense was young, but got better over the last half of the season. The defense was again paced by the efforts of DT Bryant Young, who posted 51 tackles and led the team in sacks with 9.5. LB Ken Norton Jr. was one of only three players to start all 16 games, extending his consecutive games streak to 160. The 49ers defense started five rookies in the final game at Denver and had seven different rookies start throughout the 2000 campaign. Rookies CB Ahmed Plummer, DE John Engelberger and CB Jason Webster all started at least 10 games. Six rookies—Plummer, Webster, Engelberger, LB Julian Peterson, DT Cedric Killings and S Ronnie Heard—participated in more than 20—percent of the total 1,096 plays.



2001

The San Francisco 49ers made their return to the playoffs after a two-year absence, as the young and improving team posted a 12-4 record. The year marked the return of RB Garrison Hearst, who came back from a devastating ankle injury that kept him out of football for two seasons. Hearst rushed for 1,206 yards, was named Associated Press Comeback Player of the Year and also earned his second career Pro Bowl nomination. In total, the 49ers had six players travel to the islands for the annual allstar game. In addition to Hearst on offense, QB Jeff Garcia and WR Terrell Owens made their second straight appearances, C Jeremy Newberry played in his first Pro Bowl, G Ray Brown made the first Pro Bowl appearance in his 16-year career, and on defense DT Bryant Young made his third Pro Bowl appearance, anchoring the 49ers defense that improved from ranking 29th in 2000 to 13th in 2001.

The offense was again in the capable hands of Garcia. The Gilroy native proved that 2000 wasn't a fluke. He completed 316–of–504 passes for 3,538 yards. The third—year veteran also threw 32 touchdowns, becoming the first 49ers quarterback to throw for 30 or more touchdowns in consecutive seasons. Owens was one of Garcia's favorite targets, especially when it came to the endzone. Owens caught 93 balls for 1,412 yards and a career—high and NFL leading 16 touchdowns. While Hearst was the big story, the offensive line, which returned all five starters from the 2000 season, proved to be vital to the team's success. For the fifth consecutive season, San Francisco produced a 1,000—yard rusher, which set a new team record.

The defense was still young, but improved as the season progressed. The defensive line added two new starters to the mix, although one of them was not so new. DT Dana Stubblefield returned to the 49ers after spending three seasons with Washington and rookie DE Andre Carter made an impression, especially in the last four weeks of the season when he was named NFC Rookie of the Month. Carter led the team in sacks with 6.5, adding 4.5 of those in the last five games. The unit as a whole improved over the last half of the season, posting a team-record three shutouts in the last month of the campaign. Another big addition was LB Derek Smith, who came over from Washington as well. Smith brought with him four consecutive seasons of 100 tackles or more. Smith kept that streak alive as he led the defense with 126 total tackles. Also helping the defense with its improvement was S Zack Bronson and CB Ahmed Plummer. Both players recorded career-highs with seven interceptions each. Bronson also returned two for touchdowns, including a career-high and team record 97-yard return at Chicago.

2002

The San Francisco 49ers entered 2002 with hopes of advancing past the first round of the NFC play—offs. The team accomplished the mission finishing the season with 10 wins and advancing to the NFC Divisional Playoffs in grand fashion with the second largest playoff comeback in NFL history. The 49ers finished the season with a 5–1 division record and won their first division title since 1997. The team's success came from its ability to minimize turnovers, along with a strong running game. The 49ers gained 2,244 yards on the ground for the second consecutive season and RB Garrison Hearst established a career—high with eight rushing touchdowns. Helping

Hearst were Pro Bowlers G Ron Stone and C Jeremy Newberry, who anchored an offensive line that was third in the NFL in fewest sacks allowed.

San Francisco had the least amount of turnovers in the NFC with 17. In his third season as director of the 49ers offense, QB Jeff Garcia earned his third consecutive Pro Bowl berth. He completed 62 percent of his passes and tied a team record by directing five fourth-quarter comebacks. WR Terrell Owens continued his dominance with a career-high 100 receptions and led the NFL with 13 receiving touchdowns. Owens surpassed 1,000 receiving yards for the third consecutive season and earned his third consecutive Pro Bowl bid.

Defensively, LB Julian Peterson had a breakout season with a career—high 104 tackles. He shut down several of the league's top tight ends and made history by playing four positions in a single game against Dallas (12–8). His effort earned him his first career Pro Bowl appearance. DT Bryant Young added an interior presence with his fourth career Pro Bowl nomination and S Tony Parrish proved to be an invaluable pickup with a career—high seven interceptions. He won the Len Eshmont and the Ed Block Courage Award, both firsts for a player in his inaugural season.

2003

Head Coach Steve Mariucci was released from the final year of his contract on January 15, 2003. The 49ers conducted an extensive search for Mariucci's successor and in the end hired Dennis Erickson. Erickson was introduced as the 14th head coach in 49ers team history on February 12, 2003. The Erickson era started with a 7–9 record for the 49ers in 2003.

The team struggled on the road, winning only one game, but was impressive at home, scoring more than 45 points in two separate home games. The team was represented in the Pro Bowl, the 23rd consecutive year the 49ers had at least one team representative in the islands. In 2003, WR Terrell Owens made his fourth consecutive Pro Bowl, LB Julian Peterson made his second consecutive trip and FB Fred Beasley made his first career appearance in Hawaii. On offense, QB Jeff Garcia missed three games due to injury, but threw for 2,704 yards and 18 touchdowns. In his place, QB Tim Rattay responded admirably, throwing for 856 yards and seven touchdowns while posting a 2-1 record in those three games. RB Kevan Barlow recorded his first career 1,000-yard rushing season after becoming the main tailback after RB Garrison Hearst went down with a knee injury and missed the final four games. Owens recorded his fourth consecutive 1,000-yard season, amassing 1,102 yards despite missing the final game of the year.

The 49ers defense finished the year ranked 13th overall in the NFL and ninth against the run. The unit was led by Pro Bowler Peterson, who led the team in sacks with seven, and S Tony Parrish, who tied for the league lead with nine interceptions. The group as a whole recorded 42 sacks on the year, the highest total since 1998, which was good for second in the NFC and tied for fourth in the NFL. In addition, the 49ers defensive unit allowed only 268 yards per game, the lowest total since 1997. San Francisco also caused turnovers as evidence by its 13 fumble recoveries, its highest total since 1997.

2004

The San Francisco 49ers continued to build depth with a young squad of versatile and talented athletes in 2004. Despite a 2-14 overall record, the group was able to gain significant experience while individuals on both sides of the ball notched career milestones over the 16-game span. The 49ers also swept NFC West rival Arizona in two thrilling overtime battles in the confines of both Monster Park and on the road in Sun Devil Stadium. The team was also represented in the Pro Bowl for the 24th consecutive year as LS/ TE Brian Jennings made his first trip to the Pro Bowl. Jennings was chosen to serve as a "need" player in Hawaii by the NFC coaching staff. On offense, TE Eric Johnson returned to the lineup after missing 2003 with a broken collarbone and paced the team with 82 receptions for 825 yards and two touchdowns. His performance was the best-ever by a 49ers' tight

WR Brandon Lloyd led the scoring attack with six touchdown receptions while RB Kevan Barlow steadied the ground game with 244 carries for 822 yards and seven touchdowns. Under center, QB Tim Rattay battled shoulder, forearm and foot injuries to play in nine games, including a career–best 417–yard performance in the 49ers first of two bouts against Arizona. Rattay rallied the offense from a 16–point fourth–quarter deficit to win 31–28 in overtime. In the process, he completed a team–re–cord 38 passes en route to his first 400–yard game.

DT Bryant Young's 11 years of NFL experience served as the veteran voice behind the defensive unit. Young led the line with 79 tackles and three sacks and enjoyed a career game against Chicago after notching 10 tackles and two sacks, his 17th career multi-sack game. For his efforts, Young was presented the team's Len Eshmont and Bill Walsh Awards, It was an unprecedented fifth Len Eshmont award win for Young. DE John Engelberger responded with a career year, with a career-high 64 tackles. He led team with 6.0 sacks. Also a steady rock on defense was SS Tony Parrish, who started all 16 games to give him 112 consecutive career starts, the third-longest active streak at his position. LB Derek Smith also chipped in at the linebacker post, reaching the 100-tackle plateau for the eighth straight year. Smith and fellow LB Jeff Ulbrich led the team with 167 tackles. After a season-ending Achilles injury to LB Julian Peterson, LB Jamie Winborn stepped up with 104 tackles, 4.5 sacks and three forced fumbles.

The 49ers also saw much promise from a handful of young participants. Second-year T Kwame Harris played in 14 contests and did not allow a sack in the last five games after returning to the starting lineup on the left side. Also gaining experience on the line was rookie G Justin Smiley who played in all 16 games with nine starts. On the opposite side of the ball, rookie RCB Shawntae Spencer finished third in the league with 12 starts as a rookie. He also led the defensive unit with 12 passes defensed. Second-year DT Anthony Adams continued to flourish in his role, registering a career-high nine stops against Washington. The special teams unit remained staunch, led by the efforts of rookie P Andy Lee. Lee finished the season with a 41.6-yard average, the highest since P Reggie Roby during the 1998 campaign. He led all rookies in the NFC in gross average and boomed an 81-yard punt against Tampa Bay (11-21-04) which was the longest of 2004 and the fourth-longest in team history. Another



rookie, S Keith Lewis, also made his presence felt as he became the first player in 49er history to block a punt, force a fumble and recover a fumble in the same season. Lewis was able to accomplish this trifecta on only special teams plays.

2005

The San Francisco 49ers faced a tremendous amount of adversity during the 2005 campaign under new Head Coach Mike Nolan, but utilized both the highs and lows as opportunities to grow and improve. With a mix of veteran experience and young talent, the team doubled their win total from 2004 with a 4–12 record, including a series sweep over NFC West division rival St. Louis, a home win against playoff contender Tampa Bay, and a nail-biting overtime victory in the 2005 season finale against Houston.

The 49ers also made a historic trip to Mexico City to play NFC West division rival Arizona in front of an NFL-record 103,467 fans. Even though the 49ers lost a league-high 101 games by starters, including three of the four starters in the secondary, there were many individual and team bright spots, including strong showings from five players who started every game in 2005 (LB Derek Smith, NT Anthony Adams, G Justin Smiley, T Kwame Harris and C/G Eric Heitmann). Of the 11 original 2005 draft selections, 10 went on to spend the 2005 season on the 49ers roster and contributed on offense, defense and special teams. Six of the 10 started in some capacity throughout the season (RB Frank Gore, QB Alex Smith, G David Baas, T Adam Snyder, TE Billy Bajema and CB Derrick Johnson).

On offense, four different quarterbacks saw time under center. The most experienced of the four in the quarterback rotation, Tim Rattay, took the initial starting reins and led the 49ers to a 28–25 opening day victory against St. Louis. Shortly after, first overall draft pick Alex Smith made his professional debut, stepping in to relieve Rattay at Arizona in Mexico City. With the eventual trade of Rattay in Week 7 to Tampa Bay, and a knee injury to Smith, both Ken Dorsey and Cody Pickett also stepped in to call plays in the pocket. Smith returned to the starting lineup and gained valuable playing experience, seeing action in nine games with seven starts while showing outstanding poise and maturity in the pocket.

WR Brandon Lloyd led the aerial attack with 48 catches for 733 yards including five touchdowns from four different quarterbacks. WR Arnaz Battle also gained ground after rebounding from a knee injury, averaging 11.3 yards per catch while snagging three touchdowns. On the ground, RB's Kevan Barlow, Frank Gore and Maurice Hicks all chipped in 100-yard single-game performances and three touchdowns each. Gore had a stellar first season while pacing all 49ers rushers with 127 carries for 608 yards. After losing C Jeremy Newberry and LT Jonas Jennings to injuries, the offensive line was able to develop some consistency in the second half of the season with rookie LT Adam Sndyer and rookie G David Baas making significant strides as starters. Eric Heitmann also held strong as both a guard and

Defensively, veteran leader DE Bryant Young led the team with eight sacks (including three multi–sack contests), his most since 2000. His 77.5 sacks put him into third place on the 49ers all—time sack leader list. For his stellar performance, Young was voted by his teammates as the 49ers recipient of

the Len Eshmont and Ed Block Courage Awards. Also paving the way was LB Derek Smith, whose 163 tackles led the 49ers, his fifth straight time to pace the unit. The team's co-MVP/Bill Walsh Award winner also notched his ninth straight 100-yard campaign. In the absence of an injured Jeff Ulbrich, LB Brandon Moore responded by finishing second on defense with career highs in tackles (93), sacks (5), interceptions (1) and fumble recoveries (1). Before he was lost for the season with a fractured fibula, S Tony Parrish posted two interceptions, returning one for a touchdown. His teammates, CBs Mike Adams and Shawntae Spencer led the team with four interceptions and a touchdown return each.

The special teams unit played a big part in the team's scoring efforts as co-MVP Bill Walsh Award winner K Joe Nedney accounted for 97 49ers points off of 28 field goals (including a 56-yard career long) and 19 extra points. P Andy Lee's three touchbacks in 107 punts placed him with the third-best ratio of touchbacks-to-punts among punters with 30 or more kicks in 2005. Special teams ace Terry Jackson stayed true to his form by leading the coverage unit with 21 tackles. And rookie return man Otis Amey got the season off to an electrifying start after returning a 75-yard punt for a touchdown in the season opener against St. Louis. Amey became the fifth 49ers rookie to return a punt for a touchdown and the first to do so on his first-ever return. He also became the second 49ers player (behind WR Nate Singleton) to score a touchdown on his first touch.

2006

Under the direction of second-year Head Coach Mike Nolan, the 49ers continued to build a framework for success - that included utilizing young talent sprinkled with enough veteran leadership to mentor and keep the group heading in the right direction. After a 4-12 campaign in 2005, the 49ers significantly increased their win total to seven and closed the year with two, morale-boosting road wins in Seattle and Denver to finish 7-9. The organization picked up some key free agents prior to the start of the 2006 season, including All-Pro and future Hall of Fame G Larry Allen, speedy playmaker CB Walt Harris and 13-year NFL veteran and proven Super Bowl winner QB Trent Dilfer. Their acquisitions paid immediate dividends. Allen and Harris joined secondvear RB Frank Gore at the Pro Bowl to mark the 25th time in club history the team has been represented, and Dilfer served as a sturdy mentor to second-year starting QB Alex Smith.

The 49ers also added talent through the draft, picking up nine immediate contributors. Eight of the nine draft picks (TE Vernon Davis, LB Manny Lawson, WR Brandon Williams, RB Michael Robinson, DE/LB Parys Haralson, TE Delanie Walker, S Marcus Hudson and DE Melvin Oliver) saw action during the season while three (Davis, Lawson and Oliver) were starters.

Offensively, the 49ers grew by leaps and bounds, largely in part to the schemes and game plans run by new Offensive Coordinator Norv Turner. QB Alex Smith began to flourish under Turner's guidance and became the first-ever 49ers quarterback to take every snap for the entire regular season while showing dramatic improvement in year two. He set career highs in every offensive category and led the 49ers to a fourth-quarter comeback win (24-14) in Seattle in his first career primetime game. C Eric Heitmann held strong under center, serving as the line's vocal and emotional leader and Bobb McKit-

trick Award winner. Leading the offensive production was RB Frank Gore, who plowed behind the line and new free agent FB Moran Norris en route to setting a franchise—record 1,695 rushing yards, tops in the NFC, and another record 2,180 combined yards. His 212—yard performance against Seattle was the highest single—game rushing total in 49ers history and was one of nine 100—yard rushing performanc—es on the season. Gore was voted the team's co—MVP/Bill Walsh Award winner and Ed Block Courage Award recipient. Also chipping in was rookie TE Vernon Davis, who scored on his first NFL touch, a 31—yard touchdown catch in the season opener at Arizona.

The defensive unit overcame some early struggles and improved significantly during the second half of the season. LB Brandon Moore led the unit in tackles (114) and sacks (6.5) in his first year as a full-time starter. Consummate veterans LB Derek Smith (93 tackles), DT Marques Douglas (75 tackles, three sacks) and seven-time Len Eshmont Award winner DE Bryant Young (60 tackles, 5.5 sacks) led the group up front while CB Walt Harris and S Keith Lewis (72 tackles, two interceptions, one sack) proved to be new, impact presences in the secondary. Harris finished with one sack and a career-high eight interceptions including a 28-yard touchdown return at Denver. Rookie LB Manny Lawson wrapped his inaugural campaign with 65 tackles, 2.5 sacks, one interception and a blocked punt while rookie DE Melvin Oliver had 50 stops, one sack and a 12-yard fumble return for a touchdown. On special teams, K Joe Nedney amassed 116 points, the secondhighest total of his career and eighth most in team history. Nedney was also successful on three onsides kicks, RB Maurice Hicks continued to play a key role in the special teams effort. He led the unit with 20 tackles, one fumble recovery and also returned 57 kickoffs for a franchise record 1,428 yards, third best in the NFC. Also making a difference on the special teams unit was rookie RB Michael Robinson, who finished with 16 stops and a 33-yard return for a first down on a fake punt at Seattle.

2007

Head coach Mike Nolan and his team entered the 2007 season believing that anything less than the playoffs would be a disappointment. Unfortunately, the team fell far short of that mark with an overall 5-11 record as four different quarterbacks took the helm of the 49ers offense. 49ers fans did experience some highlights in 2007, including another 1,000yard rushing season for RB Frank Gore and a stellar season by LB Patrick Willis. The 49ers top pick out of Ole Miss won Defensive Rookie of the Year and Pro Bowl honors. Willis was also the only NFL rookie to be named All-Pro in 2007, becoming the first 49ers defensive rookie to earn the honor since CB Ronnie Lott in 1981. His 226 tackles was an unofficial NFL record and Willis earned numerous additional accolades. P Andy Lee joined Willis at the Pro Bowl as he put together one of the greatest punting season in NFL history. Lee set an NFL record for punts downed inside the 20-yard line with 42, while ranking second in gross punting average (47.3) and net punting average (41.0) behind Oakland's P Shane Lechler.

The 49ers went 2–1 in primetime games in 2007, winning the season opener on Monday Night Football against the Arizona Cardinals and defeating the Cincinnati Bengals on a Saturday night game in December. QB Alex Smith started the season with a



2–1 record before experiencing a shoulder injury in the fourth game of the season against Seattle. He eventually was placed on Injured Reserve in December and underwent surgery. QB Trent Dilfer stepped in for Smith and led the team with 1,166 passing yards on 113–of–219 passing. Dilfer eventually would suffer a concussion vs. Minnesota (12–9), and QB Shaun Hill replaced the veteran in Week 13 of the season. Hill was sharp during his three games of action, completing 54–of–79 passes for 501 yards with five touchdowns and one interception. However, Hill would also succumb to injury, being sidelined with a back injury for the season finale. QB Chris Weinke saw action in the final game of the season.

Despite inconsistency on offense, the 49ers special teams unit was among the league's most elite in 2007. K Joe Nedney connected on 17-of-19 field goal attempts, while Lee booted 49 punts of 50 or more yards (16 more than any other punter). At the conclusion of the season, one of the all-time great 49ers, DT Bryant Young, retired from the NFL after 14 seasons with San Francisco. Young led the 49ers with 6.5 sacks and finished with 89.5 sacks for his career, which is third on the 49ers all-time sack list behind Cedrick Hardman and Tommy Hart. He earned his eighth Len Eshmont Award, given to the player who best exemplifies the inspirational and courageous play of Len Eshmont.

2008

The San Francisco 49ers entered the 2008 sea—son following a simple mantra, 'One game at a time.' Throughout the year, 49ers players and coaches experienced several transitions and tribulations, but did not allow their minds to linger in the past, nor venture too far into the future. The focused approach proved effective as the team won five of its final seven games to close out the season.

After a promising 2-1 start to the year, San Francisco dropped four straight contests before making a change at head coach. In his fourth season at the helm of the 49ers, Mike Nolan was replaced by assistant head coach/linebackers coach Mike Singletary. Upon accepting the position. Singletary said the foundation was in place to take the team to the 'next level.' The response by his players and staff proved positive as the 49ers finished with a 5-4 record under Singletary's direction. Immediately following the conclusion of the season finale against Washington, team President Jed York announced to onlooking players and coaches in the locker room that Singletary would remain the 49ers head coach moving forward. The quarterback position was one of the first areas that Singletary addressed when taking over midway through the 2008 season. QB J.T. O'Sullivan started the first eight games of the year and showed an ability to make big plays, but costly turnovers proved to be problematic for the signal caller. O'Sullivan was replaced at the end of the first half of Singletary's first game as head coach against Seattle. Singletary later announced QB Shaun Hill would take over the starting role for the remainder of the season. The move appeared to be the right one as Hill went on to post a 5-3 record and a 87.5 overall passer rating. While Hill made his season debut midway through the year, RB Frank Gore was once again the centerpiece of the 49ers offense.

Despite missing two games with an ankle injury, Gore became the first 49ers player to rush for over 1,000 yards in three consecutive seasons, finishing the year with 1,036 rushing yards and 1,409 total yards from scrimmage. WR Isaac Bruce, who earned the team's coveted Len Eshmont Award in his first season in a 49ers uniform after spending 14 years with the Rams, recorded team—highs in receptions (61), receiving yards (835) and touchdown catches (7). TE Vernon Davis, who was named as an alternate for the Pro Bowl, finished the season ranked fourth on the team in receptions (31) and receiving yards (358).

On defense, Singletary consulted with defensive coordinator Greg Manusky and transitioned the unit into a more simplified, yet productive 3-4 alignment midway through the season. Over the final nine games of the year, the 49ers improved from 23rd in total defense to finish 13th (326.0) in the NFL. LB Patrick Willis earned his second consecutive Pro Bowl nod after totaling a team-high 185 tackles, while LB Takeo Spikes ranked second on the team with 122 tackles to go along with three interceptions in his first year with San Francisco. LB Parys Haralson had a breakout season with eight sacks. the most by a 49ers linebacker since Kevin Greene posted 10.5 in 1997. The 49ers defensive line got a boost with the offseason signing of DE Justin Smith, who ranked second on the team with seven sacks and fourth on the squad with 104 tackles.

As one of the most experienced units in the NFL, the 49ers secondary finished the season strong, allowing an average of 177.4 passing yards per game over the final five contests, which ranked third among NFL teams during that time span.

For the second year in a row, the 49ers special teams unit ranked among the best in the NFL. Led by special teams coordinator Al Everest, P Andy Lee, KR/PR Allen Rossum and RB Michael Robinson were all named alternates for the Pro Bowl. Lee finished the season ranked third in the NFL with a career—high and team—record 47.8 gross average.

2009

The 49ers took a step forward in 2009, recording their best finish since 2002 with an 8-8 record in head coach Mike Singletary's first full season. which included a 5-1 record against the NFC West. The 49ers opened the season with a bang against the defending NFC Champion Arizona Cardinals. LB Patrick Willis, who was named to his 3rd consecutive Pro Bowl as a starter at year's end, recorded the first of his career-high 3 INTs on the year to propel his team to a 20-16 road victory. RB Frank Gore also played a large role in the win, scoring the go-ahead TD in the 4th qtr. as part of a 2-score performance. On the season, he went on to set personal bests with 10 rushing TDs and 13 total TDs, while becoming the only 49er ever to post four 1,000-yd. rushing seasons, despite missing two games to an ankle injury. Gore repeated his 2-TD performance the following week in a 23-10 victory at home against Seattle, running for scores of 79 and 80 yds. to join RB Barry Sanders as the only players in NFL history to register 2 TD runs of 75+ yds. in a single game.

With the momentum of a spotless division record, San Fran traveled to Minnesota for what would be an action—packed matchup. In a game where an ankle injury felled Gore on his first attempt, TE Vernon Davis rose to the occasion and recorded 2 TDs, one of which gave the 49ers a 4—point lead in the 4th qtr., which they held until Minnesota's last drive. Vikings QB Brett Favre milked every last second as he fired a

32-yd. TD pass with 2 seconds remaining, stabbing the hearts of 49ers fans. The 49ers bounced back the next week against St. Louis, defeating the Rams 35-0 to mark the first shutout by the team since 2002

Following a crushing 45-10 loss to Atlanta at Candlestick Park, San Fran added another weapon to its arsenal as rookie WR Michael Crabtree joined the team over the bye weekend after missing the first 5 games of the season because of a contract impasse. Crabtree hit the ground running and went on to lead all NFL rookies with a 56.8 yds./game avg. over the final 11 contests. In his debut at Houston, the rookie dazzled the crowd with some acrobatic catches, but the show would eventually turn to two 49er veterans. After falling behind 21 points at halftime, Singletary made a change at quarterback, inserting Alex Smith into the lineup for Shaun Hill, Smith, who hadn't seen any action in nearly two years, responded by throwing a career-high 3 TDs in the final 2 qtrs., all of which were caught by Davis. Following the Texans game. Smith would go on to start the remainder of the season and register career-highs in passing TDs (18), completion pct. (60.5) and quarterback rating (81.5), while Davis proceeded to put up historic numbers on his way to being named a starter in his first Pro Bowl. The talented tight end finished the year with 965 yds. and tied the NFL single-season record for TD receptions (13) by a tight end. The next week at Indianapolis, the team lost starting LT Joe Staley on the first offensive play to a knee injury.

Behind the crafty play—calling of defensive coordinator Greg Manusky, the 49ers became the only team to hold NFL MVP QB Peyton Manning without a TD on the season. Despite the unit's valiant effort, the 49ers fell 18–14. A 34–27 loss to the Titans at home inspired the squad for a prime—time, Thursday Night Football showdown against Chicago. In what was a microcosm of the defense's season, the unit recorded 5 INTs, including SS Michael Lewis' victo—ry—sealing pick in the end zone. After digging them—selves a 23–3 hole at Green Bay, San Fran valiantly battled back in the final 2 qtrs., only to come up short by less than a TD in the 30–24 defeat.

The defense exacted revenge at home against Jacksonville the following week, allowing just 3 points as Davis and Gore each scored in the 20-9 victory. Despite a career-high 310 yds. passing from Smith, the 49ers lost in Seattle, 20-17, before returning home for a prime time, MNF rematch against Arizona. A statement game for the defense, the 49ers forced 7 turnovers (5 FRs, 2 INTs), including a franchise record 7 FFs, as the 24-9 win sealed the season sweep of the Cardinals. The Niners penchant for forcing turnovers allowed them to post the NFL's 5th-best turnover ratio in 2009 (33 takeaways; 24 giveaways). In the blizzard-beaten city of Philadelphia the following Sunday, the Niners struggled with turnovers in a 27-13 loss to the Eagles. Facing Detroit a week later, TDs from Davis and Gore led the way as the 49ers outgunned the Lions 20-6.

San Fran would move toward its final game in St. Louis with a chance to secure its first non-losing season since 2002. Overcoming a slow 1st half, Alex Smith and Co. put up 28 points in the final half, including a 73-yd. TD catch by Davis to register his record—tying total. Gore capped off the day with 2 TDs and his 5th 100-yd. performance of the year, giving him 20 such career games and tying him with Joe Perry for the franchise record.



2010

The San Francisco 49ers entered the 2010 sea—son with high hopes, having finished the previous season with their best record since 2002 and having five players named to the Pro Bowl. The 49ers dug themselves an insurmountable deficit with a 0–5 start that they ultimately could not overcome. San Francisco finished the year with a 6–10 record and a third place finish in the NFC West. The 49ers opened the season on the road against the Seattle Seahawks. With the arrival of former USC head coach Pete Carroll, the 49ers were not completely certain about what to expect and were stunned by a 31–6 loss.

The Niners opened their home slate on Monday Night Football against the Super Bowl Champion New Orleans Saints to Candlestick Park. RB Frank Gore rushed for 112 yds., and 1 TD on the ground and 1 through the air. 49ers QB Alex Smith passed for 275 yards, but his heroics were not enough as New Orleans posted a late FG giving the Saints a 25–22 victory. A dismal offensive performance in a 31–10 loss in Kansas City influenced head coach Mike Singletary to let offensive coordinator Jimmy Raye go and promote QBs coach Mike Johnson to the role of play—caller. In week 4 the Niners traveled to Atlanta. The 49ers started fast but their inability to finish, however, ultimately cost them a win as the Falcons edged them, 16–14.

San Francisco returned home for its 2nd prime—time matchup in as many home games. NBC's Sun—day Night Football pitted them against the Philadel—phia Eagles. Again, San Francisco showed up under the brightest of lights, posting 309 yds. through the air including 3 TDs, but a late game INT gave the 49ers their 5th straight loss of the season, 27–24. The 49ers added some rays of hope against the vis—iting Oakland Raiders. Gore accounted for 149 yds. rushing, leading the 49ers offense to 349 yds. of total offense and earning the Niners their first win of the season, 17–9.

The 49ers next test would be at Carolina. The Niners failed to capitalize on a late—game lead and allowed the Panthers to mount a 20–23 comeback victory on a game—winning FG as time expired. Starting QB Alex Smith suffered an injured shoulder during the 4th qtr. At 1–6, the team boarded a plane and traveled to London for a week—long road trip to square off with the Denver Broncos in the 2010 International Series game. With QB Troy Smith at the helm due to the injury to Alex Smith a week earlier, the "home team" defeated Denver, 24–16. After the bye week, the 49ers returned home to defeat division foe St. Louis 23–20 in OT, behind the big—play arm of Troy Smith and the Frank Gore run game.

The ensuing 21–0 shutout by Tampa Bay at Candlestick, the first home shutout since 1977, in—spired the squad for a prime—time, MNF showdown at Arizona. The defense held the Cardinals to just 13 yds. rushing and forced 2 turnovers. Unfortunately, perennial Pro Bowl RB Frank Gore suffered a frac—tured hip during the contest ending his season. After a forgettable 34–16 loss to Green Bay at Lambeau Field, San Fran erupted for a season—high 40 points against the visiting Seahawks. Mike Singletary had handed the started QB role back to Alex Smith after the GB loss, and he went on to throw for 255 yds. and 3 TDs in the 40–21 win. Despite the momentum the Niners seemed to gain they lost, 34–7, at San Diego in a Thurday night matchup.

Despite a 5-9 record, San Francisco was still

in NFC West hunt. Looking for a spark Singletary once again switched QBs, this time to Troy Smith. The spark that was expected never came to be and the 49ers suffered a devastating, 25–17, loss at St. Louis. With the division title and all playoff hopes out of reach, team President and CEO Jed York relieved head coach Mike Singletary of his duties that evening. Defensive line coach Jim Tomsula was later promoted to interim head coach for the final week of the season. The 49ers battled to finish the season with a favorable taste in their mouths vs. Arizona. RB Brian Westbrook notched 2 TDs while Alex Smith threw for 276 yds., 2 TDs and a QB rtg. of 107.8, in a 38–7 win.

2011

The San Francisco 49ers 2011 season began with great hope surrounded by as much, if not more, uncertainty, due in large to the arrival of head coach Jim Harbaugh and the lack of an offseason for the new coaching staff to gel with its players. By season's end, Harbaugh had led his team to a 14–4 record, a NFC West Division Title and a berth in the NFC Championship Game.

Although the 49ers became a blue collar unit focused solely on wins, individual honors were plentiful for the team in 2011. Harbaugh was named AP Coach of the Year at season's end and the team boasted a league—high five First Team AP All—Pros—DT Justin Smith, LB Patrick Willis, LB NaVorro Bowman, K David Akers and P Andy Lee (LT Joe Staley and CB Carlos Rogers were named to the Second Team). San Francisco also posted a NFL—high nine Pro Bowl selections—Smith, Willis, Akers, Lee, Rog—ers, Staley, S Dashon Goldson, RB Frank Gore, and LS Brian Jennings.

Led by Willis and Smith, both finalists for Defensive Player of the Year, the 49ers defense possessed the most dominant front seven in the game, a unit that produced 40 of the team's 42 sacks and a Defensive Rookie of the Year finalist, LB Aldon Smith, who set the franchise's rookie sack record (14). The unit began the year without allowing a rushing TD in its first 14 games, a feat never before achieved in league history. The defense's NFL—high 38 take—aways allowed the 49ers to lead the league with a team—record turnover differential (plus—28). By the end of the year, the defense ranked 1st in the NFL against the run, 2nd in points allowed, and 4th in total defense.

The San Francisco offense played a physical brand that controlled the tempo of games, rarely made mistakes and made plays when it was ultimately needed. Six times in 2011. QB Alex Smith. RB Frank Gore and the Niners offense mounted come-from-behind wins. The offense tied NFL single-season records for fewest turnovers (10) and interceptions (5). Gore became the franchise's all-time leading rusher surpassing Joe "The Jet" Perry. Smith put together his finest year as a pro, finishing the season with a 90.7 QB rating, a 61.4 completion percentage and the NFL's lowest interception percentage (1.1). The quarterback also tied the franchise record with four, 4th quarter comefrom-behind wins on the road (QB Joe Montana - 4 in 1989).

Special teams lived up to its name for the 49ers in 2011, as the unit finished the season ranked atop the NFL. The team featured two record-setting specialists in Akers and Lee. Akers set the NFL record for most field goals made (44) and most points

in single-season, no touchdowns (166), while Lee registered a 44.0 net punt average, also setting a new NFL record. KR Ted Ginn Jr. became the first player in franchise history to record a punt return for a touchdown and a kickoff return for a touchdown in the same game in the season opener versus Seattle.

Inside the friendly confines of Candlestick Park, San Francisco posted a 7-1 record. The Niners never trailed by more than 3 points at home all season and averaged 27.6 points per game, ranking 6th in the NFL. The 49ers also boasted a 6-2 record away from home. The 6 wins on the road were the most by the team since 1996 (6-2).

In the 49ers first postseason game since 2002, they defeated the New Orleans Saints, 36–32. TE Vernon Davis shined as he registered 7 receptions for 180 yards and 2 touchdowns, including the game-winning 14 yarder from Alex Smith with :09 remaining.

A magical season came to an end in the NFC Championship game, as the 49ers fell to the even—tual Super Bowl Champion New York Giants in over—time, 17—20.

2012

Carrying the heavy expectations from a trip to the NFC Championship in 2011, the 2012 San Francisco 49ers took a step further and won the NFC for the first time since the 1994 season. Head coach Jim Harbaugh led his team to a 11–4–1 regular season record, a second straight NFC West Title, and the sixth Super Bowl appearance in franchise history.

For the second consecutive season, accolades accompanied team achievement. The 49ers led the NFL with six First—Team AP All—Pro selections — LB Patrick Willis, LB NaVorro Bowman, LB Aldon Smith, G Mike lupati, S Dashon Goldson, P Andy Lee and three Second—Teamers DT Justin Smith, LB Ahmad Brooks and T Joe Staley. In addition to the All—Pros, the 49ers also had nine players selected to the NFC Pro Bowl team — Bowman, Goldson, RB Frank Gore, lupati, Aldon Smith, Justin Smith, Staley, S Donte Whitner and Willis. The Niners offensive line was also awarded the 2012 Madden Most Valuable Protectors Award, which recognizes the best offensive line in the National Football League.

The 49ers defense picked up where they left off in 2011, dominant. The unit, which returned 10 of 11 starters from 2011, finished 2nd in the NFL in total points allowed (17.1 pts. per game) and 3rd in total defense (294.4 yds. per game). Aldon Smith broke Hall of Fame DE Fred Dean's franchise sack record (17.5 in 1983), with 19.5. That mark was 2nd in the NFL in 2012 and t–10th in NFL history. A stone—wall rush defense held opponents to an average of just 94.2 yds. per game, which ranked 4th in the NFL and a pass defense that allowed 200.2 yds. per game that also ranked 4th. The defensive unit was one of two teams in the NFL to rank in the top five in all four categories (Denver).

A dynamic and physical rushing attack complimented the Niners defense in 2012. Gore surpassed RB Roger Craig and RB Joe Perry's franchise record of 50 career rushing TDs by punching in his 51st TD vs. Arz. (12/30). Entering the starting lineup in Week 11 due to an injured QB Alex Smith, QB Colin Kaepernick left opposing defenses in a daze with his versatility. In the Divisional Round of the playoffs vs. GB (1/12/13), Kaepernick set the NFL single—game rushing record by a quaterback with 181 yds. rushing and 2 TDs on 16 carries, as well as completing



17 of 31 atts. for 263 yds., and 2 TDs. Big plays from Kaepernick not only came on the ground, but through the air as he completed 21, 25+ yds. completions, which was good for 2nd in the NFL since taking over the starting job.

Special teams started the season off with K David Akers tying a NFL record long FG when he nailed a 63-yd. kick at GB (9/9). Andy Lee sat atop the NFL with a 43.2 net punting average and landed 36 punts inside the 20-yd. line, 3rd most in the NFL in 2012 and the second highest single season total of his career.

The 49ers were 6-1-1 at Candlestick Park this season, with the defense allowing just 9 TDs, the best in the NFL.

In addition to Kaepernick's record-breaking performance in the 49ers 45–31 Divisional Round victory vs. the Packers, San Francisco also became the first team in NFL history to ever have two, 100–yd. rushers [QB Colin Kaepernick (181 yds. rushing), RB Frank Gore (119 yds. rushing)] and one, 100–yd. receiver [WR Michael Crabtree (119 yds. receving)] in a playoff game. The following week, the Atlanta Falcons jumped out to a 17–0 lead in the NFC Championship Game at the Georgia Dome and Kaepernick led the charge by hitting 16 of 21 passes for 233 yds. and 1 TD with a QB rating of 127.7 as the 49ers came back to win 28–24. It was the 2nd largest deficit overcome to win a conference championship in NFL history.

The curtains closed on the biggest stage for the 2012 49ers as they fell to the Baltimore Ravens 34–31 in Super Bowl XLVII. The 49ers became the first team in Super Bowl history to have a 300–yd. passer, a 100–yd. rusher and two, 100–yd. receivers in a single game. Kaepernick threw for 302 yds., RB Frank Gore added 110 yds. rushing, WR Michael Crabtree tallied 109 rec. yds. and TE Vernon Davis recorded 104 rec. yds.

2013

Following a trip to Super Bowl XLVII in 2012, the San Francisco 49ers battled through adversity and high expectations to reach the NFC Championship Game for the third year in a row. Head coach Jim Harbaugh led his team to a 12–4 regular season record as the team closed out historic Candlestick Park and moves to its new home in 2014, Levi's® Stadium.

Possessing a deep, talented roster, the 49ers had nine players selected to the 2014 Pro Bowl, the second most in the NFL – LB NaVorro Bowman, LB Ahmad Brooks, TE Vernon Davis, RB Frank Gore, G Mike lupati, S Eric Reid, DT Justin Smith, T Joe Staley and LB Patrick Willis. San Francisco also had one First–Team AP All–Pro selection – Bowman, and four Second–Teamers – Brooks, V. Davis, J. Smith and Staley.

The 49ers defense continued its dominance under defensive coordinator Vic Fangio. The unit finished 3rd in the NFL in scoring defense (17.0 pts. per game), 4th in rushing defense (95.9 yds. per game), 5th in total defense (316.9 yds. per game) and 7th in passing defense (221 yds. per game). They were also the only team to not allow a 100-yd. rusher during the regular season.

In 2013, the Niners featured a balanced offen—sive attack. Frank Gore rushed for 1,128 yds. and 9 TDs, which ranked t—6th in the NFL, and WR Anquan Boldin registered team—highs in recepts. (85) and rec. yds. (1,179). It marked the first time

since 2003 that the 49ers have had a 3,000-yd. passer, 1,000-yd. rusher and 1,000-yd. receiver in the same season. QB Colin Kaepernick passed for 3,197 yds., the most for a 49ers QB since 2002 (Jeff Garcia - 3,344). He also rushed for 524 yds. during the regular season, which is the 2nd highest single–season rushing total by a quarterback in franchise history (Steve Young, 1992 - 537). During the postseason, Kaepernick rushed for 98 yds. at GB (1/5/14 - NFC–WC) and 130 yds. at Sea. (1/19/14 - NFC–C). He now owns three of the top five rushing performances by a QB in NFL postseason history.

The 49ers special teams unit was spectacular all season long. Veteran K Phil Dawson made 32 of 36 FG atts., including a franchise–record 27 in a row, en route to recording the 2nd–most made FGs in franchise history. He made two game–winning FGs [vs. Sea. (12/8) and at Arz. (12/29)] and was named NFC Special Teams Player of the Week in Weeks 14 and 17 for both performances. Andy Lee finished the season with the 3rd–highest gross avg. (48.2 yds.) and 4th–highest net avg. (41.7 yds.) in the NFL.

San Francisco took part in the NFL International Series, defeating the Jacksonville Jaguars, 42–10, at Wembley Stadium in London. With the win, the 49ers became the second team to win multiple games at Wembley Stadium (New England).

The 49ers hosted the final regular season game at Candlestick Park against the Atlanta Falcons on Dec. 23. The game marked the 350th played by the 49ers in their longtime home, "It's an iconic venue," said Harbaugh when asked to sum up his feelings before the farewell game. "It'd be an honor to be on that sideline for the last game at Candlestick, and we want to win it." The 49ers would go on to win the game, 34-24, in epic fashion. In the 4th quarter, after closing the gap to 3 points and recovering a crucial onside kick, the Falcons seemed poised to score a go-ahead touchdown and threaten the festivities of the final game at Candlestick. However, The 'Stick had one last moment left when CB Tramaine Brock broke up a Matt Ryan pass and NaVorro Bowman made the interception and returned it 89-yds. for the score, sealing the legacy of the historic venue and sending the 49ers into the playoffs.

The season came to an end after dropping a back—and—forth contest with the division—rival Se—attle Seahawks, 23–17, in the NFC Championship Game at CenturyLink Field. Jim Harbaugh became the first head coach in NFL history to lead his team to a conference title game in each of his first three seasons.

2014

The San Francisco 49ers inaugurated Levi's® Stadium as their new home in 2014, a season that saw key legends RB Frank Gore and WR Anquan Boldin reach career milestones. With an 8–8 record, the 49ers overcame a slew of injuries to register their fourth–consecutive season with a .500–or–better record for the first time since 1998.

In the final game of 2014, Gore rushed for 144 yds. on 25 carries to become just the 20th running back in NFL history to eclipse the 11,000—yd. mark for his career. He finished the 2014 season with 1,106 rushing yds., becoming the 11th player in league history to rush for 1,000 yds. or more in eight seasons. Boldin also joined the NFL's elite ranks, becoming just the 17th player in league history to reach 900 career recepts. and the 24th player to record 12,000 receiving yds. He is now one of only

four players to record 500-or-more rec. yds. in 12 consecutive seasons, joining the likes of Jerry Rice, Terrell Owens and Randy Moss. Boldin finished the season with 83 catches for 1,106 yds. and five touchdowns.

San Francisco was represented again at the 2015 Pro Bowl as T Joe Staley and G Mike lupati were selected. Five other players — S Antoine Bethea, G Alex Boone, LB Chris Borland, RB Frank Gore and DT Justin Smith — were named as Pro Bowl alternates.

Defensively, no other team worked through adversity as efficiently as the San Francisco 49ers. Under the direction of defensive coordinator Vic Fangio, the 49ers defense ranked near the top in several categories for the fourth–consecutive season despite injuries to many key players, including All–Pro linebackers Patrick Willis and NaVorro Bowman. San Francisco finished with the league's 5th best unit overall (321.4 YPG), allowing the 7th fewest rushing yds. per game (100.8) and the 5th fewest passing yds. per game (220.7), and finished the season with a league–leading 23 INTs.

On the other side of the ball, San Francisco relied on bell cow running back Frank Gore to be the focal point of the NFL's 4th—best rushing attack, which averaged 136.0 yds. per game. The 49ers managed 62 plays of 10–or—more rushing yds. — 4th—most in the league — as Gore pieced together his eighth season of 1,000–or—more yds. QB Colin Kaeper—nick threw for a career—high 3,369 yds., 19 TDs and 10 INTs. He tied the franchise record for the most consecutive games with a TD pass (18) following a Week 12 victory over Washington [Steve Young — 18 (10/9/94 — 11/26/95)]. He also rushed for a QB franchise record 639 yds.

Led by K Phil Dawson and P Andy Lee, the 49ers special teams unit maintained its reputation as one of the league's finest. Dawson connected on 25–of–31 FG attempts, including the 2nd most made FGs of 50–or–more yds. among all kickers en route to becoming one of 19 players in NFL history to surpass 1,500 pts. scored. Lee finished the season with the 6th highest punting average (46.8).

San Francisco bid an end to the 2014 season with back-to-back home games. Against the Chargers in Week 16, the 49ers rushed for a franchise record 355 yds., with Gore and Kaepernick both registering150-or-more yds. on the ground. The duo became just the fourth pair of teammates to accomplish that feat in a single game in NFL history.

In the team's final home game, the 49ers topped the Cardinals, 20–17, in a tightly contested match—up. Gore eclipsed the century mark for the fourth time in 2014 and for the 39th time in his career, which is the second—most among all active players.

The 2014 season was full of highs and lows, ultimately resulting in the team missing the playoffs for the first time since 2010.

2015

The 2015 season for the San Francisco 49ers was full of ups and downs, but ended on a high note as the team earned an overtime victory over division—rival St. Louis. LB NaVorro Bowman returned to the field after missing all of the 2014 season due to injury and started all 16 games as he led the NFL in tackles with 154 and earned First—Team All—Pro honors. Along with T Joe Staley, Bowman was one of two 49ers selected to the Pro Bowl.

The 49ers opened the season with a 20–3 win on Monday Night Football over the Minnesota Vikings



led by RB Carlos Hyde, who rushed for a career—high 168 yards and two touchdowns. After a win at home over the Baltimore Ravens in Week 6, the 49ers dropped two division games to fall to 2–6 at the midway point in the season. Heading into Week 9, head coach Jim Tomsula tabbed QB Blaine Gab—bert as the starter, as he promptly led the team to a 17–16 victory over the Atlanta Falcons who were 6–2 prior to the matchup at Levi's® Stadium. Two weeks later, San Francisco earned their fourth win of the season in dramatic fashion, as Gabbert con—nected with WR Torrey Smith for a 71–yard touch—down pass in overtime to beat the Chicago Bears on the road.

On offense, WR Anquan Boldin continued his Hall of Fame career by becoming the first player in NFL history to register 50-or-more receptions and 600-or-more yards in each of his first 13 seasons in the NFL. As the team's leading receiver for the third consecutive season, Boldin became just the 13th player in NFL history to record 1,000-or-more receptions in their career (1,009) and moved into 12th place all-time in receptions and 17th in NFL history in receiving yards (13,195).

Gabbert started the final eight games of the season for the team and threw for 10 touchdowns with a career-high completion percentage of 63.1%. In his first year with the 49ers, WR Torrey Smith showed off his speed and big play potential in becoming the first player in franchise history to register three receiving touchdowns of 70-or-more yards in the same season since WR John Taylor accomplished the feat in 1989. In hauling in 33 receptions for 663 yards and four touchdowns, he averaged 20.1 yards-per-catch, the highest in the NFL.

Under the guidance of running backs coach Tom Rathman, the team did not miss a beat in the rushing game throughout the season. Following an injury to Hyde, RB Shaun Draughn was brought in and registered career—bests in both rushing yards (273) and receiving yards (176) during his six games with San Francisco.

Defensively, NT lan Williams, who suffered a season ending injury in 2014, returned to set a career-high in tackles while being named a team captain. DT Quinton Dial set a new career-high in tackles and 2015 first-round pick DL Arik Armstead registered two sacks while appearing in every game during his rookie season.

Second-year players made their mark on the defense in 2015 as LB Aaron Lynch built off his rookie season to post a career-high 6.5 sacks coming off the edge. DB Jimmie Ward also stood out, setting a career high with 65 tackles and recording the first pick-six of his career, playing all over the field.

On special teams, the ever-reliable K Phil Dawson continued his impressive career and led the team in points scored with 92. From Week 1 through Week 15, Dawson knocked through 19 consecutive FGs, the second longest streak in 49ers history. In Week 17, he became the 16th player all-time to reach the 1,600 career points mark and now made 386 career field goals, ranking t-9th in NFL history.

2016

The 2016 San Francisco 49ers were a team that had some highs and lows throughout the year, but the team's young talent showed bright spots, including setting individual milestones.

Under the guidance of head coach Chip Kelly, the 49ers defeated the Los Angeles Rams 28–0 on

ESPN's *Monday Night Football* at Levi's Stadium to open the season, marking the first shutout in franchise history on opening weekend.

Offensively, the 49ers finished with the fourth ranked rushing offense, averaging 126.2 yards per game on the ground. RB Carlos Hyde led the team with 217 carries for 988 yards and six touchdowns. In Week 14 vs. NYJ, Hyde put himself into the 49ers record books with 193 rushing yards, the sixth—highest total in a single game in franchise history. WR Jeremy Kerley, who joined the team via trade late in training camp, quickly found his groove in Kelly's offense and posted a career—high 64 re—ceptions. T Joe Staley, who started 13 games and moved into the top ten for most games played by an offensive lineman in franchise history, earned the Bill Walsh Award as the team's MVP.

Defensively, DL DeForest Buckner, whom the 49ers selected seventh overall in the 2016 NFL Draft, quickly established himself as a rising start in the NFL. Buckner led all rookie defensive linemen with 73 tackles and tied for the team lead with 6.0 sacks. LB Ahmad Brooks registered 6.0 sacks as well, his eighth consecutive season with 5.0-ormore sacks as a member of the 49ers, and moved into sole possession of third place on the team's all-time sack list.

On special teams, K Phil Dawson became the 10th kicker in NFL history to record 400-or-more made field goals in his career and the 10th player in 49ers history to surpass 400 total points scored with the franchise.

2017

The San Francisco 49ers began a new era in 2017 as the team welcomed the leadership of John Lynch as general manager and Kyle Shanahan as head coach to the organization. The 49ers completed the season on a five—game win streak to finish with a 6–10 record. The season got off to a rough start as the team lost five of their first six games by three points or less in each of the games, but finished as the hottest team in the NFL as winners of six of their final seven games and were the only team in the NFL to post a perfect 5–0 record in December.

The 49ers used both free agency and the NFL Draft to add key contributors in 2017. LB Brock Covle, LB Elvis Dumervil, OL Brandon Fusco, WR Pierre Garçon, WR Marquise Goodwin, K Robbie Gould, FB Kyle Juszczyk and CB K'Waun Williams were some of many free agents that helped the team immediately, with Juszczyk earning Pro Bowl honors in his first year with the team. San Francisco selected DL Solomon Thomas with the 3rd overall pick in the 2017 NFL Draft after making a draft-day trade with the Chicago Bears. The 49ers then moved back into the first round to select LB Reuben Foster at 31st overall. The team's late-round picks in CB Ahkello Witherspoon, QB C.J. Beathard, TE George Kittle, WR Trent Taylor and DB Adrian Colbert, along with undrafted rookie free agents in RB Matt Breida and WR Kendrick Bourne, also made several starts throughout the year and were among the team's statistical leaders.

On October 31, 2017, the 49ers completed a trade with the New England Patriots to acquire QB Jimmy Garoppolo. Following the team's first win of the season against the New York Giants, Garoppolo made his Niner debut in the final

drive versus the Seattle Seahawks. On the final play from scrimmage, Garoppolo tossed his first touchdown with the 49ers, a 10-yard pass to WR Louis Murphy. The following week, he made his first start with San Francisco in the team's Week 13 matchup against the Chicago Bears near his hometown of Rolling Meadows, IL. He would go on to lead the 49ers to five consecutive victories in the month of December after becoming the full-time starter. The 49ers won five consecutive games for the first time since 2013, and became the first team with 10-or-more losses prior to December to go undefeated from December 1st until end of season since the 1986 Indianapolis Colts. Garoppolo's 1,542 passing yards through his first five starts with the 49ers were the most by a quarterback in franchise history in their first five starts with the team and ranks fourth among all quarterbacks in their first five starts with a new team since the merger in 1970.

Defensively, San Francisco excelled under first—year defensive coordinator Robert Saleh. After battling through multiple injuries that left several key 49ers on the Injured Reserve List early in the season, the 49ers defense got bet—ter as the season progressed. Over the final six weeks of the season, San Francisco held op—ponents to an average of 87.7 rushing yards per game while giving up 100 rushing yards just once in that span. LB Elvis Dumervil registered a team—high 6.5 sacks on the season, becoming the 32nd player to register 100—or—more sacks and joined John Abraham as the only players to register at least 0.5 sack against all 32 teams in the NFL.

In his first season with the 49ers, K Robbie Gould had arguably the best season of his 13year NFL career, and got better as the season went on. Registering a single-season careerhigh 145 points on the season, Gould connected on a career-high 39 field goals, which led the NFL. He joined K David Akers (44 FGs in 2011) as the only players in franchise history to lead the NFL in made field goals while his 39 made field goals tied for the 3rd-most in a single season in NFL history. In the month of December, Gould connected on each of his 18 field goal attempts and had a three-game stretch in December which he made 15 field goals, becoming the first player in NFL history to make 15 field goals in a three-game span, according to the Elias Sports Bureau. Against the Bears and in his first trip back to Chicago, Gould accounted for each of the team's 15 points, including the 24-yard game-winning field goal with four seconds left in the game. Two weeks later against the Titans, he set a single-game career high with six made field goals which tied the franchise record for most made field goals in a single game. Gould won NFC Special Teams Player of the Week for both Week 13 and Week 15 and was named NFC Special Teams Player of the Month for December.

2018

The San Francisco 49ers finished the 2018 season with a third-place finish in the NFC West, improving from fourth the previous season. Despite the team's 4-12 record, the 2018 season produced NFL records and franchise milestones from both the team and individual performances. The organization welcomed back the duo of gen-



eral manager John Lynch and head coach Kyle Shanahan for their second season, as well as newly re-signed QB Jimmy Garoppolo, who led the team to wins in each of the final five games at the conclusion of the 2017 season. In an injury plagued season that included losing starting QB Jimmy Garoppolo and newly signed RB Jerick McKinnon to ACL injuries, the young core of the team stepped up to win two of their final four games in the month of December to close out the season. Over the past two seasons, the 49ers are tied for the second-most victories in the month of December with seven wins.

The 49ers were able to find several contributing members of the 2018 team through both free agency and the draft. The team acquired key pieces such as C Weston Richburg, RB Alfred Morris and CB Richard Sherman, a four-time All-Pro defensive back that helped provide veteran leadership and productivity to the team. With the ninth-overall pick in the 2018 NFL Draft, the team selected T Mike McGlinchey, who started all 16 games for the team at right tackle. The 49ers then selected WR Dante Pettis in the second round (44th overall), who hauled in 27 receptions for 467 yards and five touchdowns. Pettis' five touchdowns are tied for the second-most in franchise history by a rookie. With their thirdround pick (70th overall), San Francisco selected LB Fred Warner, who started all 16 games and logged the third-most tackles (122) among all rookies. The team's late-round picks of DB Tarvarius Moore, DB D.J. Reed Jr., S Marcell Harris, DT Jullian Taylor and WR Richie James Jr., along with undrafted rookies RB Jeff Wilson Jr. and TE Ross Dwelley, also made several starts and provided substantial contributions throughout the

Following injuries to both Garoppolo and QB C.J. Beathard, undrafted QB Nick Mullens was able to fill the void and excel for San Francisco's offense after being promoted to the active roster from the team's practice squad on September 26. Mullens started all eight games he appeared in and accumulated the fourth-most passing vards by a quarterback in their first eight career games since 1970 (Patrick Mahomes, KC; Andrew Luck, Ind.; Cam Newton, Car.). In his NFL debut versus the Oakland Raiders on Thursday Night Football in primetime, Mullens threw for 262 yards and the second-best quarterback rating (151.9) by a passer in their NFL debut since 1973. The offense received an abundance of firepower from second-year TE George Kittle, who exploded onto the national scene and set an NFL record for most receiving yards by a tight end in a single season (1,377). Kittle also proved himself as a weapon in the open field, recording the most yards after catch by any player in the NFL since 2010 (870). Kittle earned Second-Team All-Pro honors, as well as his first Pro Bowl selection, after his historic season. On the ground, the 49ers were led by second-year undrafted RB Matt Breida who carried the ball 153 times for 814 yards and three touchdowns, while adding 27 receptions for 261 yards and two touchdowns. Breida finished the season with a 5.3 rushing average, which was fourth-best in the NFL.

On the defensive side of the ball, the 49ers

fought through an assortment of injuries that included a different starting lineup in all 16 games, but came together as a unit towards the end of the season as they began to find continuity and success. DL DeForest Buckner led the pass rushing unit by collecting a career-high 12.0 sacks, which was the second-most among NFL DTs behind Los Angeles Rams DT Aaron Donald and the fourth-most by a member of the 49ers since 2000. Ronald Blair III (5.5) Cassius Marsh (5.5) and Arik Armstead (3.0) also provided support in the pass rush and set career highs in sacks on the season. Robert Saleh's unit also proved themselves to be a force against the run, ranking seventh in the NFL on the season with just 4.1 yards per carry allowed.

K Robbie Gould continued to shine in his second season with the 49ers both on and off the field as he was nominated the 49ers' Walter Payton NFL Man of the Year. Gould expanded on his streak from the previous season and set the franchise record with 33 consecutive field goals made 10/29/17 to 10/7/18. Gould finished the season leading the NFL with a 97.1 field goal percentage (33–34), which also set a franchise record. Over the past two seasons, Gould leads the entire league in field goals made (72) and field goal percentage (96.0).

2019

The San Francisco 49ers finished the 2019 season with a 13–3 regular season record (2–1 in the postseason), a NFC West title and the number one seed throughout the NFC Playoffs as head coach Kyle Shanahan led his team to Super Bowl LIV, the seventh Super Bowl appearance in franchise history.

The 2019 49ers featured three AP All-Pro selections in TE George Kittle (First-Team), DL DeForest Buckner (Second-Team) and CB Richard Sherman (Second-Team) and four players named to the Pro Bowl (DL Nick Bosa, Kittle, FB Kyle Juszczyk and Sherman). The second overall pick in the 2019 NFL Draft, Bosa was also named AP Defensive Rookie of the Year, PFWA Rookie of the Year, PFWA Defensive Rookie of the Year, Sporting News Rookie of the Year and Pepsi Rookie of the Year. General Manager John Lynch was named Executive of the Year by the PFWA, while Shanahan was named Coach of the Year by Sporting News and NFC Coach of the Year by the Committee of 101.

The 49ers defense was a dominant force throughout the season. San Francisco finished the regular season second in the NFL in yards allowed per game (281.8) and yards per play (4.66), first in forced fumbles (21), third in fumble recoveries (13) and fifth in sacks (48). Defensive linemen Arik Armstead (10.0), Bosa (9.0), Buckner (7.5) and DL Dee Ford (6.5) combined to make the 49ers the only team in the NFL to have fouror-more players with 6.5-or-more sacks in the 2019 regular season. The 49ers linebackers were led by second-year LB Fred Warner, who was named NFC Defensive Player of the Month (November) and NFC Defensive Player of the Week (Week 12). The linebacking corps was also bolstered by LB Kwon Alexander, who was the recipient of the team's Matt Hazeltine Iron Man Award, and LB Dre Greenlaw, who was named to the PFWA AII-Rookie Team. The pass defense, led by 49ers Walter Payton NFL Man of the Year nominee CB Richard Sherman, ranked first in the NFL with 169.2 yards allowed per game. The 169.2 passing yards allowed per game was the fewest allowed in the NFL since the 2009 New York Jets (153.7).

On offense, the 49ers excelled on the ground, as the 49ers led the NFL in rushing touchdowns (23), with the trio of RB Raheem Mostert (772), RB Matt Breida (623) and RB Tevin Coleman (544) running behind an experienced and tough offensive line. It marked the first time the 49ers had three players rush for over 500 yards in a single season since 1954. Through the air, QB Jimmy Garoppolo finished the regular season with 3,978 passing yards, the fourth-most by a guarterback in franchise history. Kittle finished the year with 1,053 receiving yards and five touchdowns, becoming the first tight end in franchise history to register back-to-back 1.000-vard seasons (1,377 receiving yards in 2018). He also set the NFL record for the most receiving yards by a tight end in their first three NFL seasons (2,945 receiving yards). The 49ers were given a boost by mid-season acquisition WR Emmanuel Sanders who complemented a young core composed of WR Deebo Samuel and WR Kendrick Bourne. Samuel tallied 57 receptions for 802 yards, the second-most receptions and receiving yards in a season by a 49ers rookie.

On special teams, K Robbie Gould delivered consistently in critical games down the stretch. He was named NFC Special Teams Player of the Week (Week 16) and, for the third-consecutive year since joining the 49ers in 2017, captured NFC Special Teams Player of the Month in December. Additionally, rookie P Mitch Wishnowsky was named NFC Special Teams Player of the Week (Week 9).

The 49ers shut down the Minnesota Vikings in the NFC Divisional round, as San Francisco's defense held the Vikings to 147 total net yards (21 rushing and 126 passing). The defense registered 6.0 sacks of Vikings QB Kirk Cousins, tied for the second-most in a game in postseason franchise history. San Francisco then defeated the Green Bay Packers in the NFC Championship to advance to Super Bowl LIV. The 49ers offense rushed for 285 vards and four touchdowns on 42 attempts as Mostert finished the game with 220 rushing yards and four touchdowns, setting the franchise record for most rushing yards in a game, regular season or postseason, with his rushing total being the second-most in a postseason game in the Super Bowl era.

The 49ers season ended as they fell to the Kansas City Chiefs, 20–31, in Super Bowl LIV. Samuel finished the game with five receptions for 39 yards to go along with three carries for 53 yards. His 53 rushing yards were the most by a WR in a Super Bowl while his 32–yard run was the longest run by a WR in a Super Bowl. The 49ers defense registered 4.0 sacks while Warner and DB Tarvarius Moore both recorded an interception of Chiefs QB Patrick Mahomes in the loss.



2020

Throughout 2020, the world faced an unprecedented Coronavirus pandemic that completely altered every facet of everyday life, including sports. The 49ers faced many challenges, including a record number of injuries and relocation to go along with COVID-19. The team finished the season 6–10 with a 3–3 record in the division and an impressive 5–3 record on the road.

The 2020 San Francisco 49ers were led by AP First—Team All—Pro and Pro Bowl selection LB Fred Warner, who registered a team—high 125 tackles to go along with 1.0 sack, two intercep—tions, two fumble recoveries, one forced fumble and six passes defensed. San Francisco had two additional players selected to the Pro Bowl in FB Kyle Juszczyk, who set career highs in car—ries (17), rushing yards (64) and rushing touch—downs (two) while adding 19 receptions for 202 yards and tied his career high with four receiving touchdowns, and T Trent Williams, who started all 14 games in which he appeared after the team acquired him in a trade with The Washington Football Team in the offseason.

San Francisco's offense also featured rookie WR Brandon Aiyuk, who led the team with 60 receptions for 748 yards and five touchdowns to go along with six carries for 77 yards and two touchdowns on the ground. Aiyuk became the first rookie to lead the team in receptions and receiving yards since WR Gene Washington in 1969. His 60 receptions were the second-most by a rookie in franchise history and his 748 receiving yards were the third-most by a rookie in franchise history. WR Kendrick Bourne set career highs in receptions (49) and receiving yards (667), while TE George Kittle added 48 receptions for 634 yards and two touchdowns. RB Jeff Wilson Jr. led the team with career highs in rushing attempts (126), rushing yards (600) and rushing touchdowns (seven), while also adding 13 receptions for 133 yards and three touchdowns. RB Raheem Mostert also notched 104 carries for 521 vards and two touchdowns on the season.

The 49ers defense allowed 314.4 yards per game, ranking fifth in the NFL, while allowing just 207.9 passing yards per game, which ranked fourth in the league. On the ground, the defense allowed 12 rushing touchdowns on the season, which was tied for the fourth–fewest in the NFL. San Francisco's defense also ranked fourth in the NFL in 3rd–down defense (35.5 percent allowed) and three–and–out drives forced (41).

Along with Warner, the 49ers defense featured DL Kerry Hyder Jr., who led the team with a career-high 8.5 sacks while also adding 49 tackles, 10 tackles for loss and one fumble recovery. Rookie DT Javon Kinlaw tallied 33 tackles, 1.5 sacks, three tackles for loss, one interception (returned for a touchdown) and four passes defensed. LB Dre Greenlaw notched 83 tackles, seven tackles for loss, 1.0 sack and one pass defensed. The secondary was led by DB Jimmie Ward, who registered 71 tackles, two forced fumbles and four passes defensed, and CB Jason Verrett, who tallied 60 tackles, two tackles for loss, two interceptions and seven passes defensed.

On special teams, P Mitch Wishnowsky ranked ninth in the NFL in gross punting average (46.9) and 12th in net punting average (41.6), while downing 25 punts inside the 20. K Robbie Gould surpassed 1,700 career points while connecting on 19 of 23 field goal attempts and 36 of 38 PATs. Gould became just the 11th kicker in NFL history to reach 400 career made field goals.



2017-21





SAN FRANCISCO'S ALL-TIME PRESIDENTS & PERSONNEL DIRECTORS

<u>Years</u>	Team President	General Managers
1946	Anthony J. Morabito (Owner)	John R.Blackinger (General Manager)
1947	Allen E. Sorrell	John R.Blackinger (General Manager)
1948	Allen E. Sorrell	Louis G. Spadia (Business Manager)
1949-50	Anthony J. Morabito (Owner)	Louis G. Spadia (Business Manager)
1951-66	Anthony J. Morabito (Owner)	Louis G. Spadia (General Manager)
1967-72	Louis G. Spadia	Jack White (General Manager)
1972	Louis G. Spadia	Jack White (Vice President for Personnel)
1973-76	Louis G. Spadia	Louis G. Spadia (President & General Manager)
1977–78	Edward J. DeBartolo, Jr.	Joe Thomas (Vice President & General Manager)
1979-82	Edward J. DeBartolo, Jr.	Bill Walsh (Head Coach & General Manager)
1983	Bill Walsh (President & Head Coach)	John McVay (General Manager)
1984-87	Bill Walsh (President & Head Coach)	John McVay (Vice President/General Manager)
1988-89	Edward J. DeBartolo, Jr.	John McVay (Vice President/General Manager)
1990	Edward J. DeBartolo Jr.	John McVay (Vice President of Football Administration)
1991-94	Carmen Policy	John McVay (Vice President of Football Administration)
1995–97	Carmen Policy	Dwight Clark (Vice President/Director of Football Operations)
1998	Carmen Policy (President & CEO)	Dwight Clark (Executive Vice President/Director of Football Operations)
1999-2000	Denise DeBartolo-York (Owner)	Bill Walsh (Vice President/General Manager)
2001-03	Peter Harris (President & CEO)	Terry Donahue (General Manager)
2004	John York (Owner)	Terry Donahue (Vice President/General Manager)
2005-07	John York (Owner)	Scot McCloughan (Vice President of Player Personnel)
2008	John York (Owner)	Scot McCloughan (General Manager)
2009	Jed York (President)	Scot McCloughan (General Manager)
2010	Jed York (President & CEO)	Trent Baalke (Vice President of Player Personnel)
2011	Jed York (President & CEO)	Trent Baalke (General Manager)
2012-13	Jed York (CEO), Gideon Yu (President)	Trent Baalke (General Manager)
2014–15	Jed York (CEO), Paraag Marathe (President)	Trent Baalke (General Manager)
2016	Jed York (CEO), Al Guido (President)	Trent Baalke (General Manager)

Jed York (CEO), Al Guido (President)

John Lynch (General Manager)

(191)



	1947 (December 20–21, 1946)	
1a.	, ,	(2)
1b.	Clyde LeForce, WB, Tulsa	(6)
2.	Bob Wiese, HB, Michigan	(14)
3.	Paul Duke, C, Georgia Tech	(22)
4.	Don Samuel, HB, Oregon State	(30)
5.	Alf Satterfield, T, Vanderbilt	(38)
6.	John Zilly, E, Notre Dame	(46)
7.	Gene (Red) Knight, HB, Louisiana State	(54)
8.	Charlie Malmberg, T, Rice	(62)
9.	Bob Leonetti, G, Wake Forest	(70)
10.	Frank Broyles, QB, Georgia Tech	(78)
11.	Jim Tyree, E, Oklahoma	(86)
12.	Ed Robnett, FB, Texas Tech	(94)
13.	Walter Slater, HB, Tennessee	(102)
14.	Earl Wheeler, C, Arkansas	(110)
15.	Les Proctor, G, Texas	(118)
	Al DeRogatis, T, Duke	(126)
	Earl Tullos, T, Louisiana State	(132)
18.	Bryant Meeks, C, South Carolina	(138)
19.	Ed Royston, G, Wake Forest	(144)
20.	Max Bumgardner, E. Texas	(150)

	1948	
	(December 16, 1947)	
1.	Joe Scott, HB, San Francisco	(5)
3.	Jim Cason, HB, Louisiana State	(15)
4.	Walt McCormick, C, Southern California	(23)
6.	Fred Land, T, Louisiana State	(32)
7.	Phil O'Reilly, T, Purdue	(38)
9.	Bill Luongo, FB, Pennsylvania	(50)
11.	Bob Steckroth, E, William & Mary	(62)
12.	Gene Malinowski, T, Detroit	(70)
13.	Len Modzelski, T, Scranton	(78)
14.	Les Rideout, T, Bowling Green	(86)
	Larry Olsonoski, T, Purdue	(94)
	Wally Matulich, HB, Mississippi State	(102)
	Bob Ravensberg, HB, Indiana	(110)
	Bill Pritula, T, Michigan	(118)
	Art Fitzgerald, HB, Yale	(126)
	Pete Barbolak, T, Purdue	(134)
	Dick Loepfe, T, Wisconsin	(142)
	Bob Heck, E, Purdue	(150)
	Floyd Lanhorne, G, Texas Tech	(158)
	Goble Bryant, T, Army	(166)
	Bill Talarico, FB, Pennsylvania	(174)
	Everett Marshall, T, Pennsylvania	(182)
	Perry Moss, HB, Illinois	(190)
	Bill Bell, QB, Muhlenberg	(198)
29.	0 , ,	(206)
30.	Frank Williams FR Utah State	(214)

1949 (July 8, 1948) (Secret Draft)

- 1. Ernie Stautner, T, Boston College
- 2. Jim Winkler, T, Texas A&M

29. Gordon Long, HB, Arkansas

	1949	
	(Dec. 21, 1948)	
	(Drafted Alternately 9–10)	
1.	Chester Fritz, T, Missouri	(7)
3.	Frank Lovuolo, E, St. Bonaventure	(20)
4.	Mike De Noia, QB, Scranton	(28)
5.	George Brodnax, E, Georgia Tech	(36)
6.	John Hamberger, T, Southern Methodist	(44)
7.	Dan Stiegman, C, North Carolina	(52)
8.	Bernie Reid, G, Georgia	(60)
9.	Fred Wendt, HB, Texas–El Paso	(68)
10.	Dick Flowers, T, Alabama	(76)
11.	Bob Lund, HB, Tennessee	(84)
12.	Jon Baker, G, California	(92)
13.	Jim Rinehart, QB, Arkansas	(100)
14.	Don Garlin, HB, Southern California	(108)
15.	Pete Wismann, C, State Louis	(116)
16.	Homer Hobbs, G, Georgia	(124)
25.	Paul Schoultz, HB, Miami (OH)	(171)
26.	Jack Kelly, T, Louisiana Tech	(176)
27.	Jasper Flanakin, E, Baylor	(181)
28.	Rudy Smith, T, Louisiana Tech	(186)

30. Frank Williams, FB, Utah State

(214)

	(January 21–22)	
	(Drafted Alternately 9–10)	
1.	Leo Nomellini, T, Minnesota	(11)
2.	Don Campora, T, Pacific	(23)
3.	Ray Collins, T, Louisiana State	(37)
4.	Morris Bailey, E, Texas Christian	(49)
5.	Harry Kane, C, Pacific	(63)
6.	Don Van Pool, E, Oklahoma	(75)
7.	Lindy Berry, HB, Texas Christian	(89)
8.	Ellery Williams, E, Santa Clara	(101)
9.	Pete Zinach, HB, West Virginia	(115)
10.	Bob Celeri, QB, California	(127)
11.	Harley Dow, T, San Jose State	(141)
12.	Don Burke, FB, Southern California	(153)
13.	Lou Cecconi, HB, Pittsburgh	(167)
14.	Tom Payne, E, Santa Clara	(179)
15.	Leo Crampsey, E, St. Bonaventure	(193)
16.	Charley Shaw, G, Oklahoma A&M	(205)
17.	Cliff Van Meter, HB, Tulane	(219)
18.	Ralph Genito, HB, Kentucky	(231)
19.	Forrest Klein, G, California	(245)
20.	Jack Nix, E, Southern California	(257)
21.	Guerin Alker, C, Loyola	(271)
*22.	, , ,	(283)
23.	Jim Williams, E, Rice	(297)
24.	Bill Wyman, T, Rice	(309)
25.	Bob Dunn, G, Dayton	(323)
26.	, . ,	(335)
27.	Ken Johnson, G, Pacific	(349)
28.	, ,	(361)
29.	, ,	(375)
30.	Bob Stillwell, E, Southern California	(387)

 \star – Future Arrival

1951
(January 18-19, 1951)
(Drafted Alternately 2-3)

1.	Y.A. Tittle, QB, Louisiana State	(3)
2.		(17)
3.	Bill Mixon, HB, Georgia	(28)
4.	Choice to Cleveland	
5a.	Dick Steere, T, Drake	(53)
5b.	Al Carapella, T, Miami (FL)	(54)
	(Choice from Chicago Cardinals)	
6.	Bishop Strickland, HB, South Carolina	(64)
7.	Dick Forbes, E, St. Ambrose	(75)
8.	Joe Arenas, HB, Omaha	(89)
9.	Bruce Van Alstyne, E, Stanford	(100)
10.	, , 3	(112)
11.	1 7 7	(126)
12.		(137)
13.	, , 3	(148)
14.	,, , ,	(162)
15.	Dave Sparks, G, South Carolina	(173)
16.	, ,	(184)
	Art Michalik, G, St. Ambrose	(198)
18.	1 37 7	(209)
19.	1 7 7 11	(220)
	Al Tate, T, Illinois	(234)
21.	Hardy Brown, FB, Tulsa	(245)
22.		(256)
	Wally Brunswald, HB, Gustavus Adolphus (Sweden)	
	Tom Kingsford, QB, Montana	(281)
25.	, ,	(292)
26.	. , ,	(306)
27.	Ray Lung, G, Oregon	(317)
28.	, ,	(328)
	S.P. Garnett, T, Kansas	(342)
30.	Jerry Faske, HB, Iowa	(353)

(January 17, 1952) (Drafted Alternately 8–9)

1.	Hugh McElhenny, HB, Washington	(9)
2.	Bob Toneff, T, Notre Dame	(22)
За.		(27)
	(Choice from Chicago Cards)	
3b.	Billy Tidwell, HB, Texas A&M	(33)
4.	Marion Campbell, T, Georgia	(46)
5.	Pat O'Donahue, E, Wisconsin	(57)
6.	Jim Beasley, C, Tulsa	(70)
7.	Don Robison, HB, California	(81)
8.	Jerry Smith, T, Wisconsin	(94)
9.	Glen Christian, HB, Idaho	(105)
10.	Carl West, FB, Mississippi	(118)
11.	J.D. Kimmel, T, Houston	(129)
12.		(142)
13.	, , ,	(153)
	Frank Simons, E, Nebraska	(166)
	Haldo Norman, E, Gustavus Adolphus (Sweden)	(177)
16.	Bob Meyers, HB, Stanford	(190)
	Al Baldock, E, Southern California	(201)
18.	<i>j</i> , , <i>j</i>	(214)
20.	, ,	(238)
21.	, ,	(249)
	Jim Cozad, T, Santa Clara	(262)
23.		(273)
24.	Ralph Kreuger, T, California	(286)
25.	, , , ,	(297)
26.	, ,	(310)
27.	, ,	(321)
28.	, , 3	(334)
29.	, ,	(345)
30.	Dick Patrick, C, Oregon	(358)



(January 22, 1953) (Drafted Alternately 9-8-7) 1a. Harry Babock, E, Georgia (bonus) (1) 1b. Tom Stolhandske, E, Texas (10)2. George Morris, C, Georgia Tech (21)3. Bob St. Clair, T, San Francisco/Tulsa (32)4. Ed Fullerton, HB, Maryland (46)5. Hal Miller, T, Georgia Tech (57)6. Choice to Chicago Bears 7. Paul Carr, HB, Houston (82)8. Doug Hogland, T, Oregon State (93)9. Hal Ledyard, QB, Tennessee-Chattanooga (104)10. Pete Brown, G, Georgia Tech (118)11. Al Charlton, HB, Washington State (129)12. Carson Leach, G, Duke (140)13. Bill Earley, HB, Washington (154)14. Tom Fletcher, HB, Arizona State (165)15. Charley Genthner, T, Texas (176)16. Fred Durig, E, Bowling Green (190)17. Hugh Latham, T, San Diego State (201) 18. Stan Wacholz, E, San Jose State (212)

19. King DuClos, T, Texas-El Paso

20. Ray Huizinga, T, Northwestern

23. Travis Hunt, T, Alabama

25. Ernie Stockert, E, UCLA

24. Ed Morgan, HB, Tennessee

26. Harley Cooper, HB, Arizona State

27. Ralph McCleod, E, Louisiana State

21. Ken Bahnsen, HB, North Texas State

22. Laverne Robbins, G, Midwestern State

28. Tom Novikoff, HB, Oregon 29. Don Stillwell, E, Southern California 30. No pick as result of bonus choice 1954

(226)

(237)

(248)

(262)

(273)

(284)

(298)

(309)

(320)

(334)

(345)

	(January 28, 1954) (Drafted 10th)	
1.	Bernie Faloney, QB, Maryland	(11)
2.	Leo Rucka, G, Rice	(23)
3.	Steve Korcheck, C, George Washington	(35)
4.	Charlie Boxhold, HB, Maryland	(47)
5a.	Bob Hantla, G, Kansas	(55)
	(Choice from Pittsburgh)	
5b.	Frank Mincevich, G, South Carolina	(59)
6.	Floyd Sagely, E, Arkansas	(71)
7.	Sid Youngelman, T, Alabama	(83)
8.	Choice to Cleveland	
9.	Ted Connolly, G, Tulsa	(107)
10.	Choice to Cleveland	
11.	John Skocko, E, Southern California	(131)
	Hal Easterwood, C, Mississippi State	(143)
13.	, ,	(155)
	Sam Williams, HB, California	(167)
15a.	0 / / 0	(171)
	(Choice from Green Bay)	
15b.	Sam Palumbo, G, Notre Dame	(179)
16.	Bobby Fiveash, HB, Florida State	(191)
17.	Carl Kautz, T, Texas Tech	(203)
18.		(215)
19.	, , ,	(227)
20.	, ,	(239)
21.	Howard Alsup, T, Middle Tennessee State	(251)
22.	Ralph Reynolds, HB, North Texas State	(263)
23.	LeRoy Fenstemaker, QB, Rice	(275)
24.	Jerry Daniels, T, Tennessee Tech	(287)
25.	, ,	(299)
	Pete Bello, C, Pasadena C.C.	(311)
	Gayford Baker, G, Nebraska–Omaha	(323)
28.	Bob Garbrecht, FB, Rice	(335)

29. Ted Dunn, FB, Murray State

30. Don Folks, E, Houston

1955 (January 27–28, 1955) (Drafted Alternately 8–9)

1.	3 , ,	(10)
2.		(21)
3.	3, ,	(34)
4.	Matt Hazeltine, C, California	(45)
5.	, , 3	(58)
6.	, ,	(69)
7.	, . , 3	(82)
*8.	······································	(93)
*9.		(106)
10.	, , ,	(117)
11.	, , ,	(130)
	Lou Palatella, T, Pittsburgh	(141)
13.	, , 0	(154)
14.	Nick McKeithan, HB, Duke	(165)
15.	Burdette Hess, G, Idaho	(178)
16.	Jim Hall, E, Auburn	(189)
17.	Bob Newton, G, San Diego State	(202)
18.	Ron Pheister, C, Oregon	(213)
19.	John Garzoli, T, California	(226)
20.	Glen Dyer, QB, Texas	(237)
21.	George Maderos, E, Chico State	(250)
22.	Pete Vann, QB, Army	(261)
*23.	Tom Gunnari, E, Washington State	(274)
24.	Bob Heaston, G, Cal Poly-San Luis Obispo	(285)
25.	Dewey Wade, E, Kansas State	(298)
26.	Johnny Kerr, E. Purdue	(309)
*27.	Dick Shockey, QB, Marquette	(322)
28.		(333)
*29.		(346)
*30.		(356)
		. ,

1956 (Nov. 29, 1955/Jan. 19, 1956) (Drafted Alternately 1–2)

1.	Earl Morrall, QB, Michigan State	(2
2.	Bruce Bosley, T, West Virginia	(15
3.	Bill Herchman, T, Texas Tech	(26
4.	Frank Pajaczkowski, HB, Richmond	(40
5.	Choice to Los Angeles	
6.	Tony Sardisco, LB, Tulane	(64
*7.	Larry Barnes, FB Colorado State	(75
8.	Charles Smith, E, Abilene Christian	(88)
9.	Jim Cox, E, Cal Poly–San Luis Obispo	(99
10.	Jerry Zaleski, HB, Colorado State	(112
11.	Stewart Pell, T, North Carolina	(123
12.	Roger Swedberg, T, Iowa	(136
13.	Ralph Moody, HB, Kansas	(147
* 14.	R.C. Owens, E, College of Idaho	(160
15a.	Reed Henderson, T, Utah State	(171
15b.	Gene Boyd, HB, Abilene Christian	(172
	(Choice from Pittsburgh)	
16.	3 3, 1	(184
17.	Richard Weiss, T, Mississippi	(195
18.	Billy Yelverton, T, Mississippi	(208
19.	Pete Arrigoni, HB, Arizona	(219
20.	3 , ,	(232
	L.C. Joyner, HB, E. Contra Costa C.C.	(243
	Clarence Wessman, E, San Jose State	(256
23.	Mike Monroe, HB, Washington	(267
24.	Ed Wallace, G, San Diego J.C.	(280
25.	, ,	(291
	Rommie Loudd, E, UCLA	(304
27.		(315
	Jerry Drew, FB, California	(328
29.	Dean Benson, E, Willamette	(339
*30.	Bob Mitchell, T, Puget Sound	(351

1957 (November 27, 1956)

	(Drafted 2nd)	
1.	John Brodie, QB, Stanford	(3)
2.	* *	(15)
3.	9	
4a.	Jim Ridlon, HB, Syracuse	(39)
4b.		(46)
_	(Choice from Chicago Cardinals)	
5.		(56)
6a.		(62)
	(Choice from Philadelphia)	(0.0)
6b.	, ,	(68)
*7.	· · · · · · · · · · · · · · · · · · ·	(80)
8.		(92)
*9.	, , 3	(104)
*10.	, , ,	(116)
*11.	, ,	(128)
*12.	Fred Sington, T, Alabama	(140)
13.	Charles Mackey, E, Arizona State	(152)
14.		(164)
*15.	, ,	(176)
16.	1 , , ,	(188)
17.	, ,	(200)
18.	3, ,	(212)
19.		(224)
20.	Sid DeLoatch, G, Duke	(236)
21.	Fred Wilcox, HB, Tulane	(248)
22.	Paul Tripp, T, Idaho State	(260)
23.	, ,	(272)
24.	John Ladner, E, Wake Forest	(284)
25.	, , , ,	(296)
*26.	11 3, ,	(308)
27.	Don Vicic, FB, Ohio State	(320)
28.	Bill Curtis, HB, Texas Christian	(332)
29.		(344)
30.	George Parks, QB, Lamar	(355)

1958 Dec. 2. 1957/Jan. 28.

	(Dec. 2, 1957/Jan. 28, 1958) (Drafted Alternately 8–9)	
1a.	Jim Pace, HB, Michigan	(8)
1b.	Charlie Krueger, T, Texas A&M	(9)
*2.	Bob Newman, QB, Washington State	(22)
3.	Bob Hoppe, HB, Auburn	(33)
4.	John Varone, HB, Miami (FL)	(46)
5.	Bill Atkins, HB, Auburn	(59)
6.	Henry Schmidt, T, Southern California	(71)
7.	Choice to Detroit	
*8a.	, ,	(87)
	(Choice from Chicago Cardinals)	
8b.	Ron Mills, HB, West Texas State	(95)
9.	, , I ()	(107)
*10.	Vel Heckman, T, Florida	(119)
	Hogan Wharton, T, Houston	(131)
	Pete Williams, T, Lehigh	(143)
13a.	, ,	(151)
106	(Choice from Pittsburgh)	(1 E E)
13b.	Harold Dukes, E, Michigan State	(155)
14.	Max Fields, HB, Whittier College Choice to Detroit	(167)
	George Shirkey, T, Stephen F. Austin	(191)
17.		(203)
	Dennit Morris, G, Oklahoma	(215)
19.		(227)
20.	Jerry Mertens, E, Drake	(239)
21.	Don Christian, HB, Arkansas	(251)
22.		(263)
23.	, ,,	(275)
*24.	Dee Mackey, E, East Texas State	(287)
25.	Bill Kaczmarek, C, SW Missouri State	(299)
*26.	Hilliard Hill, E, Southern California	(311)
27.	Bob Witucki, E, Notre Dame	(323)
28.	Garland Warren, C, North Texas State	(335)
29.	Herman Hodges, HB, Sam Houston State	(347)
*30.	Ted Stahura, T, Kansas State	(358)

(347) (359)





× × × × × —		THE BAY	
1959		2. Roland Lakes, T, Wichita State	
(Dec. 2, 1958/Jan. 22, 1959)		3. Bill Cooper, FB, Muskingum	
(Drafted 6th)		4a. Aaron Thomas, E, Oregon State	
1a. Dave Baker, HB, Oklahoma	(5)	(Choice from Pittsburgh)	
1b. Dan James, C, Ohio State	(8)	4b. Dale Messer, HB, Fresno State	
(Choice from Pittsburgh)		*5a. Clark Miller, T, Utah State (Choice from Dallas)	
2. Bob Harrison, LB, Oklahoma	(17)	5b. Bob McCreary, T, Wake Forest	
3. Eddie Dove, HB, Colorado 4. Monto Clark, T. Southern Colifornia	(29)	*6. Mike McClellan, HB, Oklahoma	
 Monte Clark, T, Southern California Frank Geremia, T, Notre Dame 	(41) (54)	7. Ray Purdin, HB, Northwestern	
6. Wally Bayaro, T, Holy Cross	(66)	8. Neill Plumley, T, Oregon	
7a. Don Rogers, LB, South Carolina	(74)	*9a. Leon Donohue, T, San Jose State	
(Choice from Chicago Cardinals)		(Choice from Pittsburgh) 9b. Everisto Nino, T, East Texas State	
*7b. Dan Colchico, E, San Jose State	(78)	10. Paul Hynes, HB, Louisiana Tech	
 Lewis Akin, E, Vanderbilt Robert Green, HB, Florida 	(90)	11. Tony Parrilli, LB, Illinois	
10. Bronko Nagurski, T, Notre Dame	(102) (114)	*12. Don Coffey, E, Memphis State	
11. Jack Hayes, HB, Trinity (TX)	(126)	13a. Tommy Hackler, E, Tennessee Tech	
12. Bill Korutz, C, Dayton	(138)	(Choice from Pittsburgh)	
13. Bill Lopasky, G, West Virginia	(150)	*13b. Julius Fincke, T, McNeese State 14. Bill Worrell, T, Georgia	
14. Michael Dukes, FB, Clemson	(162)	15. Bob Sams, T, Central Oklahoma	
 Joe Belland, HB, Arizona State Bob Cook, HB, Idaho State 	(174) (186)	16. Charlie Fuller, HB, San Francisco State	е
17. Jerome Jurczak, C, Benedictine	(198)	17. Tom Jewell, G, Idaho State	
18. Jack Cowley, T, Trinity (TX)	(210)	*18. Kay McFarland, RB, Colorado State	
*19. Tom Osborne, HB, Hastings (NE)	(222)	19. Tom Simpson, T, Davidson	
*20. Toby Deese, T, Georgia Tech	(234)	20. Jerry Perry, G, Central Oklahoma	
21. Luther Carr, HB, Washington	(246)	1962	
 Burnio McQueen, E, North Carolina A&T Bruce Dollahan, T, Illinois 	(258) (270)	(December 4, 1961)	
24. Craig Chudy, E, UCLA	(282)	(Drafted 8th)	
*25. Roy Gee, G, Trinity (TX)	(294)	 Lance Alworth, HB, Arkansas 	
26. Ed Young, E, Louisville	(306)	2. Ed Pine, LB, Utah	
27. Mel Semenko, T, Colorado	(318)	3. Billy Ray Adams, FB, Mississippi	
28. Mike McCluskey, HB, Washington	(330)	*4a. Charlie Sieminski, DT, Penn State (Choice from Dallas)	
29. Jack Bolton, T, Puget Sound30. Bob Carter, E, Denver	(342) (354)	*4b. Floyd Dean, LB, Florida	
oc. Bob dartol, E, Bollvol	(004)	5a. Ted Woods, HB, Colorado	
1960		(Choice from St. Louis Cardinals)	
(November 30, 1959)		(Choice from St. Louis Cardinals) *5b. Mike Lind, FB, Notre Dame	
(November 30, 1959) (Drafted Alternately 10–11)		(Choice from St. Louis Cardinals) *5b. Mike Lind, FB, Notre Dame 6a. Keith Luhnow, FB, Santa Ana	
(November 30, 1959) (Drafted Alternately 10–11) 1. Monty Stickles, E, Notre Dame	(11)	(Choice from St. Louis Cardinals) *5b. Mike Lind, FB, Notre Dame 6a. Keith Luhnow, FB, Santa Ana (Choice from Washington)	
(November 30, 1959) (Drafted Alternately 10–11) 1. Monty Stickles, E, Notre Dame 2a. Mike Magac, G, Missouri	(11) (16)	(Choice from St. Louis Cardinals) *5b. Mike Lind, FB, Notre Dame 6a. Keith Luhnow, FB, Santa Ana (Choice from Washington) 6b. Jerry Brown, G, Mississippi (Choice from Pittsburgh)	
(November 30, 1959) (Drafted Alternately 10–11) 1. Monty Stickles, E, Notre Dame 2a. Mike Magac, G, Missouri (Choice from Washington)	(16)	(Choice from St. Louis Cardinals) *5b. Mike Lind, FB, Notre Dame 6a. Keith Luhnow, FB, Santa Ana (Choice from Washington) 6b. Jerry Brown, G, Mississippi (Choice from Pittsburgh) 6c. Bill Winter, G, West Virginia	
(November 30, 1959) (Drafted Alternately 10–11) 1. Monty Stickles, E, Notre Dame 2a. Mike Magac, G, Missouri	(16)	(Choice from St. Louis Cardinals) *5b. Mike Lind, FB, Notre Dame 6a. Keith Luhnow, FB, Santa Ana (Choice from Washington) 6b. Jerry Brown, G, Mississippi (Choice from Pittsburgh) 6c. Bill Winter, G, West Virginia 7. John Burrell, E, Rice	
(November 30, 1959) (Drafted Alternately 10–11) 1. Monty Stickles, E, Notre Dame 2a. Mike Magac, G, Missouri (Choice from Washington) * 2b. Carl Kammerer, LB, Pacific 3. Rod Breedlove, C, Maryland 4. Ray Norton, HB, San Jose State	(16) (22) (35) (46)	(Choice from St. Louis Cardinals) *5b. Mike Lind, FB, Notre Dame 6a. Keith Luhnow, FB, Santa Ana (Choice from Washington) 6b. Jerry Brown, G, Mississippi (Choice from Pittsburgh) 6c. Bill Winter, G, West Virginia 7. John Burrell, E, Rice 8. James Vollenweider, HB, Miami (FL)	
(November 30, 1959) (Drafted Alternately 10–11) 1. Monty Stickles, E, Notre Dame 2a. Mike Magac, G, Missouri (Choice from Washington) * 2b. Carl Kammerer, LB, Pacific 3. Rod Breedlove, C, Maryland 4. Ray Norton, HB, San Jose State 5. Len Rohde, T, Utah State	(16) (22) (35) (46) (59)	(Choice from St. Louis Cardinals) *5b. Mike Lind, FB, Notre Dame 6a. Keith Luhnow, FB, Santa Ana (Choice from Washington) 6b. Jerry Brown, G, Mississippi (Choice from Pittsburgh) 6c. Bill Winter, G, West Virginia 7. John Burrell, E, Rice 8. James Vollenweider, HB, Miami (FL) *9. Jim Roberts, T, Mississippi	
(November 30, 1959) (Drafted Alternately 10–11) 1. Monty Stickles, E, Notre Dame 2a. Mike Magac, G, Missouri (Choice from Washington) * 2b. Carl Kammerer, LB, Pacific 3. Rod Breedlove, C, Maryland 4. Ray Norton, HB, San Jose State 5. Len Rohde, T, Utah State 6. Ola Lee Murchison, E, Pacific	(16) (22) (35) (46) (59) (70)	(Choice from St. Louis Cardinals) *5b. Mike Lind, FB, Notre Dame 6a. Keith Luhnow, FB, Santa Ana (Choice from Washington) 6b. Jerry Brown, G, Mississippi (Choice from Pittsburgh) 6c. Bill Winter, G, West Virginia 7. John Burrell, E, Rice 8. James Vollenweider, HB, Miami (FL)	
(November 30, 1959) (Drafted Alternately 10–11) 1. Monty Stickles, E, Notre Dame 2a. Mike Magac, G, Missouri (Choice from Washington) * 2b. Carl Kammerer, LB, Pacific 3. Rod Breedlove, C, Maryland 4. Ray Norton, HB, San Jose State 5. Len Rohde, T, Utah State 6. Ola Lee Murchison, E, Pacific 7. Bob Waters, QB, Presbyterian College	(16) (22) (35) (46) (59) (70) (83)	(Choice from St. Louis Cardinals) *5b. Mike Lind, FB, Notre Dame 6a. Keith Luhnow, FB, Santa Ana (Choice from Washington) 6b. Jerry Brown, G, Mississippi (Choice from Pittsburgh) 6c. Bill Winter, G, West Virginia 7. John Burrell, E, Rice 8. James Vollenweider, HB, Miami (FL) *9. Jim Roberts, T, Mississippi 10. Regis Coustillac, C, Pittsburgh 11. Larry Jepson, C, Furman 12. Milton McPike, E, Kirksville	
(November 30, 1959) (Drafted Alternately 10–11) 1. Monty Stickles, E, Notre Dame 2a. Mike Magac, G, Missouri (Choice from Washington) * 2b. Carl Kammerer, LB, Pacific 3. Rod Breedlove, C, Maryland 4. Ray Norton, HB, San Jose State 5. Len Rohde, T, Utah State 6. Ola Lee Murchison, E, Pacific	(16) (22) (35) (46) (59) (70)	(Choice from St. Louis Cardinals) *5b. Mike Lind, FB, Notre Dame 6a. Keith Luhnow, FB, Santa Ana (Choice from Washington) 6b. Jerry Brown, G, Mississippi (Choice from Pittsburgh) 6c. Bill Winter, G, West Virginia 7. John Burrell, E, Rice 8. James Vollenweider, HB, Miami (FL) *9. Jim Roberts, T, Mississippi 10. Regis Coustillac, C, Pittsburgh 11. Larry Jepson, C, Furman 12. Milton McPike, E, Kirksville 13. George Pierovich, LB, California	
(November 30, 1959) (Drafted Alternately 10–11) 1. Monty Stickles, E, Notre Dame 2a. Mike Magac, G, Missouri (Choice from Washington) * 2b. Carl Kammerer, LB, Pacific 3. Rod Breedlove, C, Maryland 4. Ray Norton, HB, San Jose State 5. Len Rohde, T, Utah State 6. Ola Lee Murchison, E, Pacific 7. Bob Waters, QB, Presbyterian College 8a. Bill Mathis, HB, Clemson (Choice from Washington) 8b. Max Fugler, C, Louisiana State	(16) (22) (35) (46) (59) (70) (83) (88)	(Choice from St. Louis Cardinals) *5b. Mike Lind, FB, Notre Dame 6a. Keith Luhnow, FB, Santa Ana (Choice from Washington) 6b. Jerry Brown, G, Mississippi (Choice from Pittsburgh) 6c. Bill Winter, G, West Virginia 7. John Burrell, E, Rice 8. James Vollenweider, HB, Miami (FL) *9. Jim Roberts, T, Mississippi 10. Regis Coustillac, C, Pittsburgh 11. Larry Jepson, C, Furman 12. Milton McPike, E, Kirksville 13. George Pierovich, LB, California 14. Dick Easterly, DB, Syracuse	
(November 30, 1959) (Drafted Alternately 10–11) 1. Monty Stickles, E, Notre Dame 2a. Mike Magac, G, Missouri (Choice from Washington) * 2b. Carl Kammerer, LB, Pacific 3. Rod Breedlove, C, Maryland 4. Ray Norton, HB, San Jose State 5. Len Rohde, T, Utah State 6. Ola Lee Murchison, E, Pacific 7. Bob Waters, QB, Presbyterian College 8a. Bill Mathis, HB, Clemson (Choice from Washington) 8b. Max Fugler, C, Louisiana State 9. Bob Wasden, C, Auburn	(16) (22) (35) (46) (59) (70) (83) (88) (94) (107)	(Choice from St. Louis Cardinals) *5b. Mike Lind, FB, Notre Dame 6a. Keith Luhnow, FB, Santa Ana (Choice from Washington) 6b. Jerry Brown, G, Mississippi (Choice from Pittsburgh) 6c. Bill Winter, G, West Virginia 7. John Burrell, E, Rice 8. James Vollenweider, HB, Miami (FL) *9. Jim Roberts, T, Mississippi 10. Regis Coustillac, C, Pittsburgh 11. Larry Jepson, C, Furman 12. Milton McPike, E, Kirksville 13. George Pierovich, LB, California 14. Dick Easterly, DB, Syracuse 15. Ray Osborne, T, Mississippi State	
(November 30, 1959) (Drafted Alternately 10–11) 1. Monty Stickles, E, Notre Dame 2a. Mike Magac, G, Missouri (Choice from Washington) * 2b. Carl Kammerer, LB, Pacific 3. Rod Breedlove, C, Maryland 4. Ray Norton, HB, San Jose State 5. Len Rohde, T, Utah State 6. Ola Lee Murchison, E, Pacific 7. Bob Waters, QB, Presbyterian College 8a. Bill Mathis, HB, Clemson (Choice from Washington) 8b. Max Fugler, C, Louisiana State 9. Bob Wasden, C, Auburn 10. Mel Branch, E, Louisiana State	(16) (22) (35) (46) (59) (70) (83) (88) (94) (107) (118)	(Choice from St. Louis Cardinals) *5b. Mike Lind, FB, Notre Dame 6a. Keith Luhnow, FB, Santa Ana (Choice from Washington) 6b. Jerry Brown, G, Mississippi (Choice from Pittsburgh) 6c. Bill Winter, G, West Virginia 7. John Burrell, E, Rice 8. James Vollenweider, HB, Miami (FL) *9. Jim Roberts, T, Mississippi 10. Regis Coustillac, C, Pittsburgh 11. Larry Jepson, C, Furman 12. Milton McPike, E, Kirksville 13. George Pierovich, LB, California 14. Dick Easterly, DB, Syracuse	
(November 30, 1959) (Drafted Alternately 10–11) 1. Monty Stickles, E, Notre Dame 2a. Mike Magac, G, Missouri (Choice from Washington) * 2b. Carl Kammerer, LB, Pacific 3. Rod Breedlove, C, Maryland 4. Ray Norton, HB, San Jose State 5. Len Rohde, T, Utah State 6. Ola Lee Murchison, E, Pacific 7. Bob Waters, QB, Presbyterian College 8a. Bill Mathis, HB, Clemson (Choice from Washington) 8b. Max Fugler, C, Louisiana State 9. Bob Wasden, C, Auburn 10. Mel Branch, E, Louisiana State 11a. Ed Pitts, T, South Carolina	(16) (22) (35) (46) (59) (70) (83) (88) (94) (107)	(Choice from St. Louis Cardinals) *5b. Mike Lind, FB, Notre Dame 6a. Keith Luhnow, FB, Santa Ana (Choice from Washington) 6b. Jerry Brown, G, Mississippi (Choice from Pittsburgh) 6c. Bill Winter, G, West Virginia 7. John Burrell, E, Rice 8. James Vollenweider, HB, Miami (FL) *9. Jim Roberts, T, Mississippi 10. Regis Coustillac, C, Pittsburgh 11. Larry Jepson, C, Furman 12. Milton McPike, E, Kirksville 13. George Pierovich, LB, California 14. Dick Easterly, DB, Syracuse 15. Ray Osborne, T, Mississippi State 16. Ron Frank, T, South Dakota State 17. Wally Foltz, E, De Pauw 18. Gary Brown, T, Illinois	
(November 30, 1959) (Drafted Alternately 10–11) 1. Monty Stickles, E, Notre Dame 2a. Mike Magac, G, Missouri (Choice from Washington) * 2b. Carl Kammerer, LB, Pacific 3. Rod Breedlove, C, Maryland 4. Ray Norton, HB, San Jose State 5. Len Rohde, T, Utah State 6. Ola Lee Murchison, E, Pacific 7. Bob Waters, QB, Presbyterian College 8a. Bill Mathis, HB, Clemson (Choice from Washington) 8b. Max Fugler, C, Louisiana State 9. Bob Wasden, C, Auburn 10. Mel Branch, E, Louisiana State 11a. Ed Pitts, T, South Carolina (Choice from Pittsburgh)	(16) (22) (35) (46) (59) (70) (83) (88) (94) (107) (118) (126)	(Choice from St. Louis Cardinals) *5b. Mike Lind, FB, Notre Dame 6a. Keith Luhnow, FB, Santa Ana (Choice from Washington) 6b. Jerry Brown, G, Mississippi (Choice from Pittsburgh) 6c. Bill Winter, G, West Virginia 7. John Burrell, E, Rice 8. James Vollenweider, HB, Miami (FL) *9. Jim Roberts, T, Mississippi 10. Regis Coustillac, C, Pittsburgh 11. Larry Jepson, C, Furman 12. Milton McPike, E, Kirksville 13. George Pierovich, LB, California 14. Dick Easterly, DB, Syracuse 15. Ray Osborne, T, Mississippi State 16. Ron Frank, T, South Dakota State 17. Wally Foltz, E, De Pauw 18. Gary Brown, T, Illinois 19. Bob Burton, T, Murray State	
(November 30, 1959) (Drafted Alternately 10–11) 1. Monty Stickles, E, Notre Dame 2a. Mike Magac, G, Missouri (Choice from Washington) * 2b. Carl Kammerer, LB, Pacific 3. Rod Breedlove, C, Maryland 4. Ray Norton, HB, San Jose State 5. Len Rohde, T, Utah State 6. Ola Lee Murchison, E, Pacific 7. Bob Waters, QB, Presbyterian College 8a. Bill Mathis, HB, Clemson (Choice from Washington) 8b. Max Fugler, C, Louisiana State 9. Bob Wasden, C, Auburn 10. Mel Branch, E, Louisiana State 11a. Ed Pitts, T, South Carolina	(16) (22) (35) (46) (59) (70) (83) (88) (94) (107) (118)	(Choice from St. Louis Cardinals) *5b. Mike Lind, FB, Notre Dame 6a. Keith Luhnow, FB, Santa Ana (Choice from Washington) 6b. Jerry Brown, G, Mississippi (Choice from Pittsburgh) 6c. Bill Winter, G, West Virginia 7. John Burrell, E, Rice 8. James Vollenweider, HB, Miami (FL) *9. Jim Roberts, T, Mississippi 10. Regis Coustillac, C, Pittsburgh 11. Larry Jepson, C, Furman 12. Milton McPike, E, Kirksville 13. George Pierovich, LB, California 14. Dick Easterly, DB, Syracuse 15. Ray Osborne, T, Mississippi State 16. Ron Frank, T, South Dakota State 17. Wally Foltz, E, De Pauw 18. Gary Brown, T, Illinois	
(November 30, 1959) (Drafted Alternately 10–11) 1. Monty Stickles, E, Notre Dame 2a. Mike Magac, G, Missouri (Choice from Washington) * 2b. Carl Kammerer, LB, Pacific 3. Rod Breedlove, C, Maryland 4. Ray Norton, HB, San Jose State 5. Len Rohde, T, Utah State 6. Ola Lee Murchison, E, Pacific 7. Bob Waters, QB, Presbyterian College 8a. Bill Mathis, HB, Clemson (Choice from Washington) 8b. Max Fugler, C, Louisiana State 9. Bob Wasden, C, Auburn 10. Mel Branch, E, Louisiana State 11a. Ed Pitts, T, South Carolina (Choice from Pittsburgh) *11b. Ernest Hansen, C, Northern Arizona *12. Jim Williams, T, North Carolina College *13. Dean Hinshaw, T, Stanford	(16) (22) (35) (46) (59) (70) (83) (88) (94) (107) (118) (126) (131) (142) (155)	(Choice from St. Louis Cardinals) *5b. Mike Lind, FB, Notre Dame 6a. Keith Luhnow, FB, Santa Ana (Choice from Washington) 6b. Jerry Brown, G, Mississippi (Choice from Pittsburgh) 6c. Bill Winter, G, West Virginia 7. John Burrell, E, Rice 8. James Vollenweider, HB, Miami (FL) *9. Jim Roberts, T, Mississippi 10. Regis Coustillac, C, Pittsburgh 11. Larry Jepson, C, Furman 12. Milton McPike, E, Kirksville 13. George Pierovich, LB, California 14. Dick Easterly, DB, Syracuse 15. Ray Osborne, T, Mississippi State 16. Ron Frank, T, South Dakota State 17. Wally Foltz, E, De Pauw 18. Gary Brown, T, Illinois 19. Bob Burton, T, Murray State 20. Rodger McFarland, DB, Kansas	
(November 30, 1959) (Drafted Alternately 10–11) 1. Monty Stickles, E, Notre Dame 2a. Mike Magac, G, Missouri (Choice from Washington) * 2b. Carl Kammerer, LB, Pacific 3. Rod Breedlove, C, Maryland 4. Ray Norton, HB, San Jose State 5. Len Rohde, T, Utah State 6. Ola Lee Murchison, E, Pacific 7. Bob Waters, QB, Presbyterian College 8a. Bill Mathis, HB, Clemson (Choice from Washington) 8b. Max Fugler, C, Louisiana State 9. Bob Wasden, C, Auburn 10. Mel Branch, E, Louisiana State 11a. Ed Pitts, T, South Carolina (Choice from Pittsburgh) *11b. Ernest Hansen, C, Northern Arizona *12. Jim Williams, T, North Carolina College *13. Dean Hinshaw, T, Stanford 14. Gary Campbell, QB, Whittier College	(16) (22) (35) (46) (59) (70) (83) (88) (94) (107) (118) (126) (131) (142) (155) (166)	(Choice from St. Louis Cardinals) *5b. Mike Lind, FB, Notre Dame 6a. Keith Luhnow, FB, Santa Ana (Choice from Washington) 6b. Jerry Brown, G, Mississippi (Choice from Pittsburgh) 6c. Bill Winter, G, West Virginia 7. John Burrell, E, Rice 8. James Vollenweider, HB, Miami (FL) *9. Jim Roberts, T, Mississippi 10. Regis Coustillac, C, Pittsburgh 11. Larry Jepson, C, Furman 12. Milton McPike, E, Kirksville 13. George Pierovich, LB, California 14. Dick Easterly, DB, Syracuse 15. Ray Osborne, T, Mississippi State 16. Ron Frank, T, South Dakota State 17. Wally Foltz, E, De Pauw 18. Gary Brown, T, Illinois 19. Bob Burton, T, Murray State 20. Rodger McFarland, DB, Kansas	
(November 30, 1959) (Drafted Alternately 10–11) 1. Monty Stickles, E, Notre Dame 2a. Mike Magac, G, Missouri (Choice from Washington) * 2b. Carl Kammerer, LB, Pacific 3. Rod Breedlove, C, Maryland 4. Ray Norton, HB, San Jose State 5. Len Rohde, T, Utah State 6. Ola Lee Murchison, E, Pacific 7. Bob Waters, QB, Presbyterian College 8a. Bill Mathis, HB, Clemson (Choice from Washington) 8b. Max Fugler, C, Louisiana State 9. Bob Wasden, C, Auburn 10. Mel Branch, E, Louisiana State 11a. Ed Pitts, T, South Carolina (Choice from Pittsburgh) *11b. Ernest Hansen, C, Northern Arizona *12. Jim Williams, T, North Carolina College *13. Dean Hinshaw, T, Stanford 14. Gary Campbell, QB, Whittier College 15. Mike Dowdie, LB, Texas	(16) (22) (35) (46) (59) (70) (83) (88) (94) (107) (118) (126) (131) (142) (155) (166) (179)	(Choice from St. Louis Cardinals) *5b. Mike Lind, FB, Notre Dame 6a. Keith Luhnow, FB, Santa Ana (Choice from Washington) 6b. Jerry Brown, G, Mississippi (Choice from Pittsburgh) 6c. Bill Winter, G, West Virginia 7. John Burrell, E, Rice 8. James Vollenweider, HB, Miami (FL) *9. Jim Roberts, T, Mississippi 10. Regis Coustillac, C, Pittsburgh 11. Larry Jepson, C, Furman 12. Milton McPike, E, Kirksville 13. George Pierovich, LB, California 14. Dick Easterly, DB, Syracuse 15. Ray Osborne, T, Mississippi State 16. Ron Frank, T, South Dakota State 17. Wally Foltz, E, De Pauw 18. Gary Brown, T, Illinois 19. Bob Burton, T, Murray State 20. Rodger McFarland, DB, Kansas	
(November 30, 1959) (Drafted Alternately 10–11) 1. Monty Stickles, E, Notre Dame 2a. Mike Magac, G, Missouri (Choice from Washington) * 2b. Carl Kammerer, LB, Pacific 3. Rod Breedlove, C, Maryland 4. Ray Norton, HB, San Jose State 5. Len Rohde, T, Utah State 6. Ola Lee Murchison, E, Pacific 7. Bob Waters, QB, Presbyterian College 8a. Bill Mathis, HB, Clemson (Choice from Washington) 8b. Max Fugler, C, Louisiana State 9. Bob Wasden, C, Auburn 10. Mel Branch, E, Louisiana State 11a. Ed Pitts, T, South Carolina (Choice from Pittsburgh) *11b. Ernest Hansen, C, Northern Arizona *12. Jim Williams, T, North Carolina College *13. Dean Hinshaw, T, Stanford 14. Gary Campbell, QB, Whittier College 15. Mike Dowdie, LB, Texas 16. Jim Heinke, T, Wisconsin	(16) (22) (35) (46) (59) (70) (83) (88) (94) (107) (118) (126) (131) (142) (155) (166) (179) (190)	(Choice from St. Louis Cardinals) *5b. Mike Lind, FB, Notre Dame 6a. Keith Luhnow, FB, Santa Ana (Choice from Washington) 6b. Jerry Brown, G, Mississippi (Choice from Pittsburgh) 6c. Bill Winter, G, West Virginia 7. John Burrell, E, Rice 8. James Vollenweider, HB, Miami (FL) *9. Jim Roberts, T, Mississippi 10. Regis Coustillac, C, Pittsburgh 11. Larry Jepson, C, Furman 12. Milton McPike, E, Kirksville 13. George Pierovich, LB, California 14. Dick Easterly, DB, Syracuse 15. Ray Osborne, T, Mississippi State 16. Ron Frank, T, South Dakota State 17. Wally Foltz, E, De Pauw 18. Gary Brown, T, Illinois 19. Bob Burton, T, Murray State 20. Rodger McFarland, DB, Kansas	
(November 30, 1959) (Drafted Alternately 10–11) 1. Monty Stickles, E, Notre Dame 2a. Mike Magac, G, Missouri (Choice from Washington) * 2b. Carl Kammerer, LB, Pacific 3. Rod Breedlove, C, Maryland 4. Ray Norton, HB, San Jose State 5. Len Rohde, T, Utah State 6. Ola Lee Murchison, E, Pacific 7. Bob Waters, QB, Presbyterian College 8a. Bill Mathis, HB, Clemson (Choice from Washington) 8b. Max Fugler, C, Louisiana State 9. Bob Wasden, C, Auburn 10. Mel Branch, E, Louisiana State 11a. Ed Pitts, T, South Carolina (Choice from Pittsburgh) *11b. Ernest Hansen, C, Northern Arizona *12. Jim Williams, T, North Carolina College *13. Dean Hinshaw, T, Stanford 14. Gary Campbell, QB, Whittier College 15. Mike Dowdie, LB, Texas	(16) (22) (35) (46) (59) (70) (83) (88) (94) (107) (118) (126) (131) (142) (155) (166) (179)	(Choice from St. Louis Cardinals) *5b. Mike Lind, FB, Notre Dame 6a. Keith Luhnow, FB, Santa Ana (Choice from Washington) 6b. Jerry Brown, G, Mississippi (Choice from Pittsburgh) 6c. Bill Winter, G, West Virginia 7. John Burrell, E, Rice 8. James Vollenweider, HB, Miami (FL) *9. Jim Roberts, T, Mississippi 10. Regis Coustillac, C, Pittsburgh 11. Larry Jepson, C, Furman 12. Milton McPike, E, Kirksville 13. George Pierovich, LB, California 14. Dick Easterly, DB, Syracuse 15. Ray Osborne, T, Mississippi State 16. Ron Frank, T, South Dakota State 17. Wally Foltz, E, De Pauw 18. Gary Brown, T, Illinois 19. Bob Burton, T, Murray State 20. Rodger McFarland, DB, Kansas 1963 (December 3, 1962) (Drafted Alternately 8–7) 1. Kermit Alexander, HB, UCLA 2. Walter Rock, G, Maryland	
(November 30, 1959) (Drafted Alternately 10–11) 1. Monty Stickles, E, Notre Dame 2a. Mike Magac, G, Missouri (Choice from Washington) * 2b. Carl Kammerer, LB, Pacific 3. Rod Breedlove, C, Maryland 4. Ray Norton, HB, San Jose State 5. Len Rohde, T, Utah State 6. Ola Lee Murchison, E, Pacific 7. Bob Waters, QB, Presbyterian College 8a. Bill Mathis, HB, Clemson (Choice from Washington) 8b. Max Fugler, C, Louisiana State 9. Bob Wasden, C, Auburn 10. Mel Branch, E, Louisiana State 11a. Ed Pitts, T, South Carolina (Choice from Pittsburgh) *11b. Ernest Hansen, C, Northern Arizona *12. Jim Williams, T, North Carolina College *13. Dean Hinshaw, T, Stanford 14. Gary Campbell, QB, Whittier College 15. Mike Dowdie, LB, Texas 16. Jim Heinke, T, Wisconsin 17. Austin Gonsoulin, HB, Baylor 18. Carl Robinson, T, South Carolina State 19. Bobby Pate, HB, Presbyterian	(16) (22) (35) (46) (59) (70) (83) (88) (94) (107) (118) (126) (131) (142) (155) (166) (179) (190) (203) (214) (227)	(Choice from St. Louis Cardinals) *5b. Mike Lind, FB, Notre Dame 6a. Keith Luhnow, FB, Santa Ana (Choice from Washington) 6b. Jerry Brown, G, Mississippi (Choice from Pittsburgh) 6c. Bill Winter, G, West Virginia 7. John Burrell, E, Rice 8. James Vollenweider, HB, Miami (FL) *9. Jim Roberts, T, Mississippi 10. Regis Coustillac, C, Pittsburgh 11. Larry Jepson, C, Furman 12. Milton McPike, E, Kirksville 13. George Pierovich, LB, California 14. Dick Easterly, DB, Syracuse 15. Ray Osborne, T, Mississippi State 16. Ron Frank, T, South Dakota State 17. Wally Foltz, E, De Pauw 18. Gary Brown, T, Illinois 19. Bob Burton, T, Murray State 20. Rodger McFarland, DB, Kansas 1963 (December 3, 1962) (Drafted Alternately 8–7) 1. Kermit Alexander, HB, UCLA 2. Walter Rock, G, Maryland 3. Don Lisbon, HB, Bowling Green	
(November 30, 1959) (Drafted Alternately 10–11) 1. Monty Stickles, E, Notre Dame 2a. Mike Magac, G, Missouri (Choice from Washington) * 2b. Carl Kammerer, LB, Pacific 3. Rod Breedlove, C, Maryland 4. Ray Norton, HB, San Jose State 5. Len Rohde, T, Utah State 6. Ola Lee Murchison, E, Pacific 7. Bob Waters, QB, Presbyterian College 8a. Bill Mathis, HB, Clemson (Choice from Washington) 8b. Max Fugler, C, Louisiana State 9. Bob Wasden, C, Auburn 10. Mel Branch, E, Louisiana State 11a. Ed Pitts, T, South Carolina (Choice from Pittsburgh) *11b. Ernest Hansen, C, Northern Arizona *12. Jim Williams, T, North Carolina College *13. Dean Hinshaw, T, Stanford 14. Gary Campbell, QB, Whittier College 15. Mike Dowdie, LB, Texas 16. Jim Heinke, T, Wisconsin 17. Austin Gonsoulin, HB, Baylor 18. Carl Robinson, T, South Carolina State	(16) (22) (35) (46) (59) (70) (83) (88) (94) (107) (118) (126) (131) (142) (155) (166) (179) (190) (203) (214)	(Choice from St. Louis Cardinals) *5b. Mike Lind, FB, Notre Dame 6a. Keith Luhnow, FB, Santa Ana (Choice from Washington) 6b. Jerry Brown, G, Mississippi (Choice from Pittsburgh) 6c. Bill Winter, G, West Virginia 7. John Burrell, E, Rice 8. James Vollenweider, HB, Miami (FL) *9. Jim Roberts, T, Mississippi 10. Regis Coustillac, C, Pittsburgh 11. Larry Jepson, C, Furman 12. Milton McPike, E, Kirksville 13. George Pierovich, LB, California 14. Dick Easterly, DB, Syracuse 15. Ray Osborne, T, Mississippi State 16. Ron Frank, T, South Dakota State 17. Wally Foltz, E, De Pauw 18. Gary Brown, T, Illinois 19. Bob Burton, T, Murray State 20. Rodger McFarland, DB, Kansas 1963 (December 3, 1962) (Drafted Alternately 8–7) 1. Kermit Alexander, HB, UCLA 2. Walter Rock, G, Maryland 3. Don Lisbon, HB, Bowling Green 4. Choice to Chicago	
(November 30, 1959) (Drafted Alternately 10–11) 1. Monty Stickles, E, Notre Dame 2a. Mike Magac, G, Missouri (Choice from Washington) * 2b. Carl Kammerer, LB, Pacific 3. Rod Breedlove, C, Maryland 4. Ray Norton, HB, San Jose State 5. Len Rohde, T, Utah State 6. Ola Lee Murchison, E, Pacific 7. Bob Waters, QB, Presbyterian College 8a. Bill Mathis, HB, Clemson (Choice from Washington) 8b. Max Fugler, C, Louisiana State 9. Bob Wasden, C, Auburn 10. Mel Branch, E, Louisiana State 11a. Ed Pitts, T, South Carolina (Choice from Pittsburgh) *11b. Ernest Hansen, C, Northern Arizona *12. Jim Williams, T, North Carolina College *13. Dean Hinshaw, T, Stanford 14. Gary Campbell, QB, Whittier College 15. Mike Dowdie, LB, Texas 16. Jim Heinke, T, Wisconsin 17. Austin Gonsoulin, HB, Baylor 18. Carl Robinson, T, South Carolina State 19. Bobby Pate, HB, Presbyterian 20. Jim Woodward, T, Lamar	(16) (22) (35) (46) (59) (70) (83) (88) (94) (107) (118) (126) (131) (142) (155) (166) (179) (190) (203) (214) (227)	(Choice from St. Louis Cardinals) *5b. Mike Lind, FB, Notre Dame 6a. Keith Luhnow, FB, Santa Ana (Choice from Washington) 6b. Jerry Brown, G, Mississippi (Choice from Pittsburgh) 6c. Bill Winter, G, West Virginia 7. John Burrell, E, Rice 8. James Vollenweider, HB, Miami (FL) *9. Jim Roberts, T, Mississippi 10. Regis Coustillac, C, Pittsburgh 11. Larry Jepson, C, Furman 12. Milton McPike, E, Kirksville 13. George Pierovich, LB, California 14. Dick Easterly, DB, Syracuse 15. Ray Osborne, T, Mississippi State 16. Ron Frank, T, South Dakota State 17. Wally Foltz, E, De Pauw 18. Gary Brown, T, Illinois 19. Bob Burton, T, Murray State 20. Rodger McFarland, DB, Kansas 1963 (December 3, 1962) (Drafted Alternately 8–7) 1. Kermit Alexander, HB, UCLA 2. Walter Rock, G, Maryland 3. Don Lisbon, HB, Bowling Green 4. Choice to Chicago *4a. Harrison Rosdahl, G, Penn State	
(November 30, 1959) (Drafted Alternately 10–11) 1. Monty Stickles, E, Notre Dame 2a. Mike Magac, G, Missouri (Choice from Washington) * 2b. Carl Kammerer, LB, Pacific 3. Rod Breedlove, C, Maryland 4. Ray Norton, HB, San Jose State 5. Len Rohde, T, Utah State 6. Ola Lee Murchison, E, Pacific 7. Bob Waters, QB, Presbyterian College 8a. Bill Mathis, HB, Clemson (Choice from Washington) 8b. Max Fugler, C, Louisiana State 9. Bob Wasden, C, Auburn 10. Mel Branch, E, Louisiana State 11a. Ed Pitts, T, South Carolina (Choice from Pittsburgh) *11b. Ernest Hansen, C, Northern Arizona *12. Jim Williams, T, North Carolina College *13. Dean Hinshaw, T, Stanford 14. Gary Campbell, QB, Whittier College 15. Mike Dowdie, LB, Texas 16. Jim Heinke, T, Wisconsin 17. Austin Gonsoulin, HB, Baylor 18. Carl Robinson, T, South Carolina State 19. Bobby Pate, HB, Presbyterian 20. Jim Woodward, T, Lamar	(16) (22) (35) (46) (59) (70) (83) (88) (94) (107) (118) (126) (131) (142) (155) (166) (179) (190) (203) (214) (227)	(Choice from St. Louis Cardinals) *5b. Mike Lind, FB, Notre Dame 6a. Keith Luhnow, FB, Santa Ana (Choice from Washington) 6b. Jerry Brown, G, Mississippi (Choice from Pittsburgh) 6c. Bill Winter, G, West Virginia 7. John Burrell, E, Rice 8. James Vollenweider, HB, Miami (FL) *9. Jim Roberts, T, Mississippi 10. Regis Coustillac, C, Pittsburgh 11. Larry Jepson, C, Furman 12. Milton McPike, E, Kirksville 13. George Pierovich, LB, California 14. Dick Easterly, DB, Syracuse 15. Ray Osborne, T, Mississippi State 16. Ron Frank, T, South Dakota State 17. Wally Foltz, E, De Pauw 18. Gary Brown, T, Illinois 19. Bob Burton, T, Murray State 20. Rodger McFarland, DB, Kansas 1963 (December 3, 1962) (Drafted Alternately 8–7) 1. Kermit Alexander, HB, UCLA 2. Walter Rock, G, Maryland 3. Don Lisbon, HB, Bowling Green 4. Choice to Chicago	
(November 30, 1959) (Drafted Alternately 10–11) 1. Monty Stickles, E, Notre Dame 2a. Mike Magac, G, Missouri (Choice from Washington) * 2b. Carl Kammerer, LB, Pacific 3. Rod Breedlove, C, Maryland 4. Ray Norton, HB, San Jose State 5. Len Rohde, T, Utah State 6. Ola Lee Murchison, E, Pacific 7. Bob Waters, QB, Presbyterian College 8a. Bill Mathis, HB, Clemson (Choice from Washington) 8b. Max Fugler, C, Louisiana State 9. Bob Wasden, C, Auburn 10. Mel Branch, E, Louisiana State 11a. Ed Pitts, T, South Carolina (Choice from Pittsburgh) *11b. Ernest Hansen, C, Northern Arizona *12. Jim Williams, T, North Carolina College *13. Dean Hinshaw, T, Stanford 14. Gary Campbell, QB, Whittier College 15. Mike Dowdie, LB, Texas 16. Jim Heinke, T, Wisconsin 17. Austin Gonsoulin, HB, Baylor 18. Carl Robinson, T, South Carolina State 19. Bobby Pate, HB, Presbyterian 20. Jim Woodward, T, Lamar	(16) (22) (35) (46) (59) (70) (83) (88) (94) (107) (118) (126) (131) (142) (155) (166) (179) (190) (203) (214) (227)	(Choice from St. Louis Cardinals) *5b. Mike Lind, FB, Notre Dame 6a. Keith Luhnow, FB, Santa Ana (Choice from Washington) 6b. Jerry Brown, G, Mississippi (Choice from Pittsburgh) 6c. Bill Winter, G, West Virginia 7. John Burrell, E, Rice 8. James Vollenweider, HB, Miami (FL) *9. Jim Roberts, T, Mississippi 10. Regis Coustillac, C, Pittsburgh 11. Larry Jepson, C, Furman 12. Milton McPike, E, Kirksville 13. George Pierovich, LB, California 14. Dick Easterly, DB, Syracuse 15. Ray Osborne, T, Mississippi State 16. Ron Frank, T, South Dakota State 17. Wally Foltz, E, De Pauw 18. Gary Brown, T, Illinois 19. Bob Burton, T, Murray State 20. Rodger McFarland, DB, Kansas 1963 (December 3, 1962) (Drafted Alternately 8–7) 1. Kermit Alexander, HB, UCLA 2. Walter Rock, G, Maryland 3. Don Lisbon, HB, Bowling Green 4. Choice to Chicago *4a. Harrison Rosdahl, G, Penn State (Choice from Philadelphia) 4b. Hugh Campbell, E, Washington State (Choice from Washington)	
(November 30, 1959) (Drafted Alternately 10–11) 1. Monty Stickles, E, Notre Dame 2a. Mike Magac, G, Missouri (Choice from Washington) * 2b. Carl Kammerer, LB, Pacific 3. Rod Breedlove, C, Maryland 4. Ray Norton, HB, San Jose State 5. Len Rohde, T, Utah State 6. Ola Lee Murchison, E, Pacific 7. Bob Waters, QB, Presbyterian College 8a. Bill Mathis, HB, Clemson (Choice from Washington) 8b. Max Fugler, C, Louisiana State 9. Bob Wasden, C, Auburn 10. Mel Branch, E, Louisiana State 11a. Ed Pitts, T, South Carolina (Choice from Pittsburgh) *11b. Ernest Hansen, C, Northern Arizona *12. Jim Williams, T, North Carolina College *13. Dean Hinshaw, T, Stanford 14. Gary Campbell, QB, Whittier College 15. Mike Dowdie, LB, Texas 16. Jim Heinke, T, Wisconsin 17. Austin Gonsoulin, HB, Baylor 18. Carl Robinson, T, South Carolina State 19. Bobby Pate, HB, Presbyterian 20. Jim Woodward, T, Lamar	(16) (22) (35) (46) (59) (70) (83) (88) (94) (107) (118) (126) (131) (142) (155) (166) (179) (190) (203) (214) (227) (238)	(Choice from St. Louis Cardinals) *5b. Mike Lind, FB, Notre Dame 6a. Keith Luhnow, FB, Santa Ana (Choice from Washington) 6b. Jerry Brown, G, Mississippi (Choice from Pittsburgh) 6c. Bill Winter, G, West Virginia 7. John Burrell, E, Rice 8. James Vollenweider, HB, Miami (FL) *9. Jim Roberts, T, Mississippi 10. Regis Coustillac, C, Pittsburgh 11. Larry Jepson, C, Furman 12. Milton McPike, E, Kirksville 13. George Pierovich, LB, California 14. Dick Easterly, DB, Syracuse 15. Ray Osborne, T, Mississippi State 16. Ron Frank, T, South Dakota State 17. Wally Foltz, E, De Pauw 18. Gary Brown, T, Illinois 19. Bob Burton, T, Murray State 20. Rodger McFarland, DB, Kansas 1963 (December 3, 1962) (Drafted Alternately 8–7) 1. Kermit Alexander, HB, UCLA 2. Walter Rock, G, Maryland 3. Don Lisbon, HB, Bowling Green 4. Choice to Chicago *4a. Harrison Rosdahl, G, Penn State (Choice from Philadelphia) 4b. Hugh Campbell, E, Washington State (Choice from Washington) *5a. Vern Burke, E, Oregon State	
(November 30, 1959) (Drafted Alternately 10–11) 1. Monty Stickles, E, Notre Dame 2a. Mike Magac, G, Missouri (Choice from Washington) * 2b. Carl Kammerer, LB, Pacific 3. Rod Breedlove, C, Maryland 4. Ray Norton, HB, San Jose State 5. Len Rohde, T, Utah State 6. Ola Lee Murchison, E, Pacific 7. Bob Waters, QB, Presbyterian College 8a. Bill Mathis, HB, Clemson (Choice from Washington) 8b. Max Fugler, C, Louisiana State 9. Bob Wasden, C, Auburn 10. Mel Branch, E, Louisiana State 11a. Ed Pitts, T, South Carolina (Choice from Pittsburgh) *11b. Ernest Hansen, C, Northern Arizona *12. Jim Williams, T, North Carolina College *13. Dean Hinshaw, T, Stanford 14. Gary Campbell, QB, Whittier College 15. Mike Dowdie, LB, Texas 16. Jim Heinke, T, Wisconsin 17. Austin Gonsoulin, HB, Baylor 18. Carl Robinson, T, South Carolina State 19. Bobby Pate, HB, Presbyterian 20. Jim Woodward, T, Lamar	(16) (22) (35) (46) (59) (70) (83) (88) (94) (107) (118) (126) (131) (142) (155) (166) (179) (190) (203) (214) (227)	(Choice from St. Louis Cardinals) *5b. Mike Lind, FB, Notre Dame 6a. Keith Luhnow, FB, Santa Ana (Choice from Washington) 6b. Jerry Brown, G, Mississippi (Choice from Pittsburgh) 6c. Bill Winter, G, West Virginia 7. John Burrell, E, Rice 8. James Vollenweider, HB, Miami (FL) *9. Jim Roberts, T, Mississippi 10. Regis Coustillac, C, Pittsburgh 11. Larry Jepson, C, Furman 12. Milton McPike, E, Kirksville 13. George Pierovich, LB, California 14. Dick Easterly, DB, Syracuse 15. Ray Osborne, T, Mississippi State 16. Ron Frank, T, South Dakota State 17. Wally Foltz, E, De Pauw 18. Gary Brown, T, Illinois 19. Bob Burton, T, Murray State 20. Rodger McFarland, DB, Kansas 1963 (December 3, 1962) (Drafted Alternately 8–7) 1. Kermit Alexander, HB, UCLA 2. Walter Rock, G, Maryland 3. Don Lisbon, HB, Bowling Green 4. Choice to Chicago *4a. Harrison Rosdahl, G, Penn State (Choice from Philadelphia) 4b. Hugh Campbell, E, Washington State (Choice from Washington) *5a. Vern Burke, E, Oregon State *5c. Jim Pilot, FB, New Mexico State)
(November 30, 1959) (Drafted Alternately 10–11) 1. Monty Stickles, E, Notre Dame 2a. Mike Magac, G, Missouri (Choice from Washington) * 2b. Carl Kammerer, LB, Pacific 3. Rod Breedlove, C, Maryland 4. Ray Norton, HB, San Jose State 5. Len Rohde, T, Utah State 6. Ola Lee Murchison, E, Pacific 7. Bob Waters, QB, Presbyterian College 8a. Bill Mathis, HB, Clemson (Choice from Washington) 8b. Max Fugler, C, Louisiana State 9. Bob Wasden, C, Auburn 10. Mel Branch, E, Louisiana State 11a. Ed Pitts, T, South Carolina (Choice from Pittsburgh) *11b. Ernest Hansen, C, Northern Arizona *12. Jim Williams, T, North Carolina College *13. Dean Hinshaw, T, Stanford 14. Gary Campbell, QB, Whittier College 15. Mike Dowdie, LB, Texas 16. Jim Heinke, T, Wisconsin 17. Austin Gonsoulin, HB, Baylor 18. Carl Robinson, T, South Carolina State 19. Bobby Pate, HB, Presbyterian 20. Jim Woodward, T, Lamar 1961 (Dec. 27–28, 1960) (Drafted Alternately 9–10) 1a. Jimmy Johnson, HB, UCLA (Choice from Pittsburgh) 1b. Bernie Casey, FB, Bowling Green	(16) (22) (35) (46) (59) (70) (83) (88) (94) (107) (118) (126) (131) (142) (155) (166) (179) (190) (203) (214) (227) (238) (6)	(Choice from St. Louis Cardinals) *5b. Mike Lind, FB, Notre Dame 6a. Keith Luhnow, FB, Santa Ana (Choice from Washington) 6b. Jerry Brown, G, Mississippi (Choice from Pittsburgh) 6c. Bill Winter, G, West Virginia 7. John Burrell, E, Rice 8. James Vollenweider, HB, Miami (FL) *9. Jim Roberts, T, Mississippi 10. Regis Coustillac, C, Pittsburgh 11. Larry Jepson, C, Furman 12. Milton McPike, E, Kirksville 13. George Pierovich, LB, California 14. Dick Easterly, DB, Syracuse 15. Ray Osborne, T, Mississippi State 16. Ron Frank, T, South Dakota State 17. Wally Foltz, E, De Pauw 18. Gary Brown, T, Illinois 19. Bob Burton, T, Murray State 20. Rodger McFarland, DB, Kansas 1963 (December 3, 1962) (Drafted Alternately 8–7) 1. Kermit Alexander, HB, UCLA 2. Walter Rock, G, Maryland 3. Don Lisbon, HB, Bowling Green 4. Choice to Chicago *4a. Harrison Rosdahl, G, Penn State (Choice from Philadelphia) 4b. Hugh Campbell, E, Washington State (Choice from Washington) *5a. Vern Burke, E, Oregon State *5c. Jim Pilot, FB, New Mexico State (Choice from Cleveland via Pittsburgh)
(November 30, 1959) (Drafted Alternately 10–11) 1. Monty Stickles, E, Notre Dame 2a. Mike Magac, G, Missouri (Choice from Washington) * 2b. Carl Kammerer, LB, Pacific 3. Rod Breedlove, C, Maryland 4. Ray Norton, HB, San Jose State 5. Len Rohde, T, Utah State 6. Ola Lee Murchison, E, Pacific 7. Bob Waters, QB, Presbyterian College 8a. Bill Mathis, HB, Clemson (Choice from Washington) 8b. Max Fugler, C, Louisiana State 9. Bob Wasden, C, Auburn 10. Mel Branch, E, Louisiana State 11a. Ed Pitts, T, South Carolina (Choice from Pittsburgh) *11b. Ernest Hansen, C, Northern Arizona *12. Jim Williams, T, North Carolina College *13. Dean Hinshaw, T, Stanford 14. Gary Campbell, QB, Whittier College 15. Mike Dowdie, LB, Texas 16. Jim Heinke, T, Wisconsin 17. Austin Gonsoulin, HB, Baylor 18. Carl Robinson, T, South Carolina State 19. Bobby Pate, HB, Presbyterian 20. Jim Woodward, T, Lamar	(16) (22) (35) (46) (59) (70) (83) (88) (94) (107) (118) (126) (131) (142) (155) (166) (179) (190) (203) (214) (227) (238)	(Choice from St. Louis Cardinals) *5b. Mike Lind, FB, Notre Dame 6a. Keith Luhnow, FB, Santa Ana (Choice from Washington) 6b. Jerry Brown, G, Mississippi (Choice from Pittsburgh) 6c. Bill Winter, G, West Virginia 7. John Burrell, E, Rice 8. James Vollenweider, HB, Miami (FL) *9. Jim Roberts, T, Mississippi 10. Regis Coustillac, C, Pittsburgh 11. Larry Jepson, C, Furman 12. Milton McPike, E, Kirksville 13. George Pierovich, LB, California 14. Dick Easterly, DB, Syracuse 15. Ray Osborne, T, Mississippi State 16. Ron Frank, T, South Dakota State 17. Wally Foltz, E, De Pauw 18. Gary Brown, T, Illinois 19. Bob Burton, T, Murray State 20. Rodger McFarland, DB, Kansas 1963 (December 3, 1962) (Drafted Alternately 8–7) 1. Kermit Alexander, HB, UCLA 2. Walter Rock, G, Maryland 3. Don Lisbon, HB, Bowling Green 4. Choice to Chicago *4a. Harrison Rosdahl, G, Penn State (Choice from Philadelphia) 4b. Hugh Campbell, E, Washington State (Choice from Washington) *5a. Vern Burke, E, Oregon State *5c. Jim Pilot, FB, New Mexico State)

(24) (37) (47) (52) (58) (65) (80) (93) (108) (118) (121) (136) (149)	6. Pat Emerick, LB, Western Michigan 7. Ernest DeCourley, DT, Moorehead State *8. Roger Locke, E, Arizona State *9. John Maczuzak, T, Pittsburgh 10. Dick Lopour, HB, Huron 11. Steve Shafer, QB, Utah State 12. Robert Benton, T, Mississippi State 13. Dick Shultz, T, Ohio 14. Bill Tobin, HB, Missouri *15. Ollie Ross, FB, West Texas State 16. Jim Bogdalek, DT, Toledo 17. Ken Reed, G, Tulsa *18. John Sellers, T, Bakersfield J.C. 19. Bob Price, G, North Texas State 20. Don Davis, HB, McMurry	(77) (92) (105) (120) (133) (148) (161) (176) (189) (204) (217) (232) (245) (260) (273)
(174)	(December 2, 1963)	
(177) (192) (205) (220) (233) (248) (261) (276) (8) (22) (36) (46)	 Dave Parks, E, Texas Tech George Mira, QB, Miami (FL) Dave Wilcox, LB, Oregon James Wilson, G, Georgia Rudy Johnson, FB, Nebraska Gary Lewis, FB, Arizona State Hagood Clarke, DB, Florida Bob Daugherty, HB, Tulsa Bob Poole, E, Clemson (Choice from Washington) Howard Mudd, G, Hillsdale Fred Polser, T, East Texas State Dennis Almquist, G, Idaho Jim Long, FB, Fresno State Robert Brown, DT, Arkansas A&M Ed Beard, T, Tennessee James Griffin, E, Grambling State Cornell Gordon, DB, North Carolina A&T 	(1) (15) (29) (43) (57) (71) (85) (99) (102) (113) (127) (141) (155) (169) (183) (197) (211)
(62)	*17. Ken Brusven, I, Oregon State *18. Jerry Cole, E, Southwest Texas State 19. Larry Rawson, HB, Auburn	(225) (239) (253)
(71) (76)	1965	(267)
(78) (92)	(Drafted 2nd)	(2)
(106) (120)	 George Donnelly, DB, Illinois (Choice from Cleveland) 	(13)
(148) (162)	3a. Bob Schweickert, HB, Virginia Tech	(16) (29)
(190)	3b. Jim Norton, T, Washington 3c. Jack Chapple, LB, Stanford (Choice from Poltimore)	(30) (42)
(218) (232) (246) (260)	 *4. Larry Todd, WR, Arizona State *5. Dave McCormick, T, Louisiana State 6. Choice to Cleveland 7. Choice to Green Bay 	(44) (58)
(8) (21) (36) (46) (50) (64) (65)	9. Wayne Swinford, DB, Georgia *10. Robert Cappadona, RB, Northeastern *11. Steve Mass, T, Detroit *12. Dave Plump, RB, Fresno State 13. Greg Schumacher, LB, Illinois 14. Frank Andruski, DB, Utah 15. Joe Pabian, T, West Virginia *16. Dave Hettema, T, New Mexico 17. Len Frketich, E, Oregon State *18. Leon Stanridge, E, San Diego State 19. Dale Ford, QB—DB, Washington State *20. Dennis Duncan, HB, Louisiana College	(114) (128) (142) (156) (170) (184) (198) (212) (226) (240) (254) (268)
	(37) (47) (52) (58) (65) (80) (93) (108) (118) (121) (136) (149) (164) (177) (192) (205) (220) (233) (248) (261) (276) (8) (22) (36) (46) (50) (62) (64) (71) (76) (78) (92) (106) (120) (134) (148) (162) (176) (190) (204) (214) (214) (216) (217) (217) (217) (218) (227) (238) (248) (248) (251) (261) (274) (274) (274) (274) (274) (274) (274) (274) (274) (274) (274) (274) (274) (274)	(37)

(66)





				IHL BAY				
	1966		13.	Tom Mitrakos, C, Pittsburgh	(341)	9.	Therman Couch, LB, Iowa State	(231)
	(November 27, 1965)			Alex Moore, RB, Norfolk State	(369)		Ron Cardo, RB, Wisconsin-Oshkosh	(236)
	(Drafted Alternately 10–11)		15.	Clarence Spencer, WR, Louisville	(395)		(Choice from New Orleans)	
1.	Stan Hindman, DE-G, Mississippi	(11)		Tom Rosenow, DT, Northern Illinois	(423)		Ernie Jennings, WR, Air Force	(257)
	Bob Windsor, E, Kentucky	(26)	17.	Dennis Patera, K, Brigham Young	(449)		Joe Reed, QB, Mississippi State	(283)
3a.	Alvin Randolph, DB, Iowa	(37)		1969			Jim Bunch, DT, Wisconsin State	(309)
	(Choice from Dallas)			(January 28–29, 1969)			John Bullock, RB, Purdue Bill Dunstan, LB, Utah State	(335) (361)
	Dan Bland, DB, Mississippi State	(41)		(January 20–29, 1909) (Drafted 16th)			John Lennon, DE, Colgate	(387)
	Don Parker, G, Virginia	(56)	12	Ted Kwalick, TE, Penn State	(7)		Dave Purcell, DT, Kentucky	(414)
Ja.	Mel Phillips, DB, North Carolina A&T (Choice from Dallas)	(69)	ıu.	(Choice from New Orleans)	(1)		Leroy Charlton, CB, Florida A&M	(438)
5b.	Steve Smith, TE, Michigan	(71)	1b.	Gene Washington, WR, Stanford	(16)			
	Charles Johnson, DT, Louisville	(91)	2.	Choice to Pittsburgh via Cleveland	, ,		1972	
7.	Choice to Baltimore	` ′		Choice to Dallas	4		(February 1–2, 1972)	
	Dick Witcher, E, UCLA	(119)	4a.	Jim Sniadecki, LB, Indiana	(86)		(Drafted Alternately 19–18)	(10)
	Kent Kramer, TE, Minnesota	(133)	4h	(Choice from Detroit) Gene Moore, RB, Occidental College	(94)		Terry Beasley, WR, Auburn Ralph McGill, CB, Tulsa	(19) (28)
	Ron Sbranti, LB, Utah	(147)		Earl Edwards, DT, Wichita State	(120)	Za.	(Choice from N.Y. Giants)	(20)
	Preston Ridlehuber, DB, Georgia Lyle Loebach, T, Simpson	(166) (180)		Jim Thomas, RB, Texas—Arlington	(146)	2b.	Jean Barrett, T, Tulsa	(44)
	Jim Jackson, DB, Western Illinois	(194)		Steve Van Sinderen, T, Washington State	(172)		Allen Dunbar, WR, Southern	(71)
	Elmer Collett, C, San Francisco State	(208)	8.	Mike Loper, T, Brigham Young	(198)	4.	Windlan Hall, CB, Arizona State	(96)
	S.T. Saffold, WR, San Jose State	(222)		Hilton Crawford, DB, Grambling State	(224)		Mike Greene, LB, Georgia	(123)
16.	Jim LeClair, QB, C.W. Post	(241)		Dave Chapple, K, Santa Barbara	(250)		Jackie Walker, S, Tennessee	(148)
	Jim Breland, G, Georgia Tech	(255)		Willie Peake, T, Alcorn State	(276)		Edgar Hardy, G, Jackson State	(175)
	Ron Parson, E, Austin Peay	(269)		Jack O'Malley, T, Southern California Paul Champlin, DB, Eastern Montana	(302) (328)		Tom Wittum, P, Northern Illinois Jerry Brown, CB, Northwestern	(200) (227)
	Dick Fitzgerald, T, Nebraska Willie Walker, LB, Baylor	(283) (297)		Tom Black, WR, East Texas State	(354)		Steve Williams, DT, Western Carolina	(252)
20.	Willie Walker, LD, Daylor	(291)		Gary Golden, DB, Texas Tech	(380)	11.	Tom Laputica, DE, Southern Illinois	(279)
	1967			Bob Hoskins, LB, Wichita State	(406)		Steve Setzier, DE, St. John's	(304)
	(March 14, 1967)		17.	Joe Rushing, LB, Memphis State	(432)		Leon Pettigrew, T, San Fernando Valley	(331)
	(Drafted Alternately 11–13)			4070			Eric Guthrie, QB, Boise State	(356)
1a.	Steve Spurrier, QB, Florida	(3)		1970			Bob Maddox, DE, Frostburg State	(383)
	(Choice from Atlanta)			(January 27–28, 1970) (Drafted 9th)			Ron Davis, G, Virginia State Ted Alexander, RB, Langston	(408) (435)
	Cas Banaszek, TE, Northwestern	(11)	10	·	(0)	17.	Ted Alexander, Tib, Langston	(400)
	Tom Holzer, T, Louisville	(39)		Cedrick Hardman, DE, North Texas State Bruce Taylor, DB, Boston	(9) (17)		1973	
Jä.	Frank Nunley, LB, Michigan (Choice from Pittsburgh)	(62)	10.	(Choice from Washington)	(17)		(January 30–31, 1973)	
3b.	Bill Tucker, HB, Tennessee A&I	(65)	2.	Choice to Los Angeles			(Drafted Alternately 18–19)	
	Wayne Trimble, DB, Alabama	(91)	2.	John Isenbarger, RB, Indiana	(48)	1.	Mike Holmes, CB, Texas Southern	(18)
5.	Choice to Atlanta	` ′		(Choice from Philadelphia via Los Angeles)		2.	Willie Harper, LB, Nebraska	(41)
	Doug Cunningham, HB, Mississippi	(145)		Choice to Kansas City	(0.7)	0	(Choice from N.Y. Giants)	
	Milt Jackson, DB, Tulsa	(170)		Vic Washington, WR, Wyoming Gary McArthur, T, Southern California	(87) (113)		Choice to St. Louis Choice to Denver via Washington	
	Walter Johnson, LB, Tuskegee	(198)		Rusty Clark, QB, Houston	(113)		Choice to San Diego via Washington	
	Bob Briggs, T, Heidelberg Phil Meyers, WR, Northwest Oklahoma	(223) (248)		Jim Strong, RB, Houston	(165)		Mike Fulk, LB, Indiana	(112)
	Ken Carmann, DT, Nebraska–Kearney	(276)		Carter Campbell, LB, Weber State	(191)		(Choice from Chicago)	,
	James Hall, LB, Tuskegee	(301)		Preston Riley, WR, Memphis State	(217)		Ed Beverly, WR, Arizona State	(122)
13.	Rich Gibbs, DB, Iowa	(325)		Larry Schreiber, RB, Tennessee Tech	(243)		Arthur Moore, DT, Tulsa	(149)
	Dalton Leblanc, WR, Louisiana-Monroe	(354)		Danny Crockett, WR, Toledo	(269)		John Mitchell, LB, Alabama	(174)
	Clarence Spencer, WR, Louisville	(379)		Bill Tant, T, Dayton Jim Vanderslice, LB, Texas Christian	(295) (321)		David Atkins, RB, Texas–El Paso Roger Praetorius, RB, Syracuse	(201) (226)
	Bart Templeman, C, Eastern Montana Dan Talbott, QB, North Carolina	(404) (432)		Jack King, G, Clemson	(347)		Charlie Hunt, LB, Florida State	(253)
17.	Dail Taibott, QD, North Carollia	(432)		Dave Delsignore, WR, Youngstown State	(373)		Tom Dahlberg, RB, Gustavus Adolphus (Sweden)	
	1968			Scott Perkins, WR, Livingstone	(399)		Larry Pettus, T, Tennessee State	(305)
	(January 30–31, 1968)		17.	Mike Culton, P, Laverne	(425)		Alan Kelso, C, Washington	(330)
	(Drafted Alternately 14–15)			1071			Dennis Morrison, QB, Kansas State	(357)
	Forrest Blue, C, Auburn	(15)		1971			Mike Bettiga, WR, Humboldt State Mike Oven, TE, Georgia Tech	(382)
	Choice to St. Louis			(January 28–29, 1971) (Drafted Alternately 18–19)			Bob Erickson, G, North Dakota State	(409) (434)
3a.	Lance Olssen, T, Purdue	(65)	-1	Tim Anderson, CB, Ohio State	(22)	17.	DOD LITERSON, G, NOTHI DAROTA STATE	(404)
2h	(Choice from Detroit)	(60)		Ernie Janet, G, Washington	(23) (37)		1974	
	Skip Vanderbundt, LB, Oregon State John Fuller, WR, Lamar	(69) (98)	zu.	(Choice from Green Bay)	(01)		(January 29–30, 1974)	
	Dwight Lee, RB, Michigan State	(125)	2b.	Joe Orduna, RB, Nebraska	(49)		(Drafted 10th)	
٠.	5 mg. 12 200, 112, 1110 mg. 11 0 tato	(120)	3a.	Sam Dickerson, WR, Southern California	(55)	1a.	Wilbur Jackson, RB, Alabama	(9)
6a.	Leo Johnson, WR, Tennessee State	(141)		(Choice from Philadelphia)		1b.	Bill Sandifer, DT, UCLA	(10)
	(Choice from New Orleans)	,,==:		Willie Parker, C, North Texas State	(75)	0-	(Choice from New England)	(0.5)
	Bill Belk, DE, Maryland State	(153)		Tony Harris, RB, Toledo	(101)		Keith Fahnhorst, T, Minnesota	(35)
	Jerry Richardson, LB, Mississippi	(179)	oa.	Dean Shaternick, T, Kansas State (Choice from Chicago)	(114)	ZD.	Delvin Williams, RB, Kansas (Choice from Washington)	(49)
od.	Charles Brown, T, Augustana College (SD) (Choice from N.Y. Giants)	(206)	5h.	George Wells, LB, New Mexico State	(122)	3	Choice to St. Louis	
8h	Tom Gray, WR, Morehead State	(207)		(Choice from N.Y. Giants)	/		Clint Haslerig, WR, Michigan	(83)
	Casey Boyett, WR, Brigham Young	(233)		Marty Huff, LB, Michigan	(127)		(Choice from N.Y. Jets via New Orleans)	` '
	Tommy Hart, LB, Morris Brown College	(261)		Al Bresler, WR, Auburn	(153)		Choice to New Orleans	
11.	Dennis Fitzgibbons, G, Syracuse	(287)		John Watson, T, Oklahoma	(179)	4b.	Sammy Johnson, RB, North Carolina	(90)
12.	Henry Johnson, QB, Fisk	(315)	8.	Jim McCann, K, Arizona State	(205)		(Choice from Green Bay)	



Choice to New Orleans 7. Ron Ferrari, LB, Illinois

10a. Dana McLemore, DB, Hawaii

(Choice from Tampa Bay)

Bryan Clark, QB, Michigan State

8. Choice to New Orleans

(195)

(251)

(269)

	× × × × —		THE BAY
5	Choice to New Orleans		17. Darryl Jenkins, RB, San Jose State (473)
	Mike Raines, DT, Alabama	(138)	17. Dairyr Jerikins, rib, Sair Jose State (473)
	Kermit Johnson, RB, UCLA	(166)	1977
	Jim Schnietz, G, Missouri	(191)	(May 3–4, 1977)
	Manfred Moore, RB, Southern California	(216)	(Drafted 16th)
	Glenn Gaspard, LB, Texas	(244)	1. Choice to New England
	Greg Battle, S, Colorado State	(269)	Choice to New England
12.	Tom Hull, LB, Penn State	(294)	3. Elmo Boyd, WR, Eastern Kentucky (65)
	Tom Owen, QB, Wichita State	(322)	(Choice from Houston)
	Walt Williamson, DE, Michigan Leonard Gray, TE, Long Beach State	(347) (372)	3. Choice to N.Y. Jets
	Jack Connors, DB, Oregon	(400)	4. Stan Black, S, Mississippi State (100)
	Levi Stanley, G, Hawaii	(425)	5. Choice to Buffalo 6a. Mike Burns, CB, Southern California (141)
	<i>3.</i> .		(Choice from Buffalo)
	1975		6b. Jim Harlan, C, Howard Payne (155)
	(January 28–29, 1975)		7. Jim VanWagner, RB, Michigan Tech (183)
	(Drafted Alternately 10–9)	44.5	8. Choice to N.Y. Giants
	Jimmy Webb, DT, Mississippi State	(10)	9. David Posey, K, Florida (239)
	Greg Collins, LB, Notre Dame	(35)	10. Choice to Tampa Bay
	Choice to N.Y. Giants Jeff Hart, T, Oregon State	(71)	11. Brian Billick, TE, Brigham Young (295) 12. Scott Martin, G, North Dakota (323)
Ja.	(Choice from Buffalo)	(11)	12. Scott Martin, a, North Dakota (S23)
3b.	Steve Mike–Mayer, K, Maryland	(72)	1978
	(Choice from Washington)	()	(May 2–3, 1978)
3c.	Wayne Baker, DT, Brigham Young	(74)	(Drafted 7th)
	(Choice from St. Louis)		1a. Ken McAfee, TE, Notre Dame (7)
4a.	Cleveland Elam, DE, Tennessee State	(85)	1b. Dan Bunz, LB, Long Beach State (24)
1h	(Choice from New Orleans)	(07)	(Choice from Miami)
4D.	Frank Oliver, DB, Kentucky State Wayne Bullock, RB, Notre Dame	(87) (114)	2. Choice to Buffalo
	Choice to Kansas City	(114)	2. Walt Downing, G, Michigan (47)
	Choice to Buffalo		(Choice from Chicago) 3. Choice to Buffalo
	Preston Kendrick, LB, Florida	(191)	3. Ernie Hughes, G, Notre Dame (79)
9a.	James Johnson, DB, Tennessee State	(218)	(Choice from Baltimore)
9b.	Dan Natale, TE, Penn State	(223)	4. Terry LeCount, WR, Florida (91)
	(Choice from Philadelphia)		5. Choice to Baltimore
9c.	Ceasar Douglas, T, Illinois Wesleyan	(230)	5a. Archie Reese, DT, Clemson (127)
10	(Choice from St. Louis)	(0.40)	(Choice from Houston via Kansas City and Chicago)
	Donnie Layton, RB, South Carolina State Gene Hernandez, DB, Texas Christian	(243) (270)	5b. Bruce Threadgill, DB, Mississippi State (133)
	Rick Worley, QB, Howard Payne	(270)	(Choice from Minneseta to Washington
	Dale Mitchell, LB, Southern California	(322)	6. Choice from Minnesota to Washington 6. Elliott Walker, RB, Pittsburgh (148)
	David Henson, WR, Abilene Christian	(347)	7. Fred Quillan, C, Oregon (175)
	Rich Lavin, TE, Western Illinois	(374)	8. Choice to Washington
15.			Ü
16.	Choice to Baltimore	()	9a. Herman Redden, DB, Howard (229)
16.	Choice to Baltimore Choice to Baltimore	,	9a. Herman Redden, DB, Howard (229) 9b. Dean Moore, LB, Iowa (233)
16.	Choice to Baltimore	,	9b. Dean Moore, LB, Iowa (233) (Choice from Detroit)
16.	Choice to Baltimore		9b. Dean Moore, LB, Iowa (233) (Choice from Detroit) 9c. Steve McDaniels, T, Notre Dame (249)
16.	1976 (April 8–9, 1976)		9b. Dean Moore, LB, Iowa (233) (Choice from Detroit) 9c. Steve McDaniels, T, Notre Dame (249) (Choice from Denver)
16. 17.	Choice to Baltimore 1976 (April 8–9, 1976) (Drafted Alternately 4–3)		9b. Dean Moore, LB, Iowa (233) (Choice from Detroit) 9c. Steve McDaniels, T, Notre Dame (249) (Choice from Denver) 10. Mike Connell, P, Cincinnati (260)
16. 17.	1976 (April 8–9, 1976) (Drafted Alternately 4–3) Choice to New England		9b. Dean Moore, LB, Iowa (233) (Choice from Detroit) 9c. Steve McDaniels, T, Notre Dame (249) (Choice from Denver) 10. Mike Connell, P, Cincinnati (260) 11. Willie McCray, DE, Troy State (287)
16. 17.	1976 (April 8–9, 1976) (Drafted Alternately 4–3) Choice to New England Choice from Houston to New England		9b. Dean Moore, LB, Iowa (233) (Choice from Detroit) 9c. Steve McDaniels, T, Notre Dame (249) (Choice from Denver) 10. Mike Connell, P, Cincinnati (260)
16. 17. 1. 1. 2a.	1976 (April 8–9, 1976) (Drafted Alternately 4–3) Choice to New England	(42)	9b. Dean Moore, LB, Iowa (233) (Choice from Detroit) 9c. Steve McDaniels, T, Notre Dame (249) (Choice from Denver) 10. Mike Connell, P, Cincinnati (260) 11. Willie McCray, DE, Troy State (287)
16. 17. 1. 1. 2a.	Choice to Baltimore 1976 (April 8–9, 1976) (Drafted Alternately 4–3) Choice to New England Choice from Houston to New England Randy Cross, C, UCLA		9b. Dean Moore, LB, Iowa (233) (Choice from Detroit) 9c. Steve McDaniels, T, Notre Dame (249) (Choice from Denver) 10. Mike Connell, P, Cincinnati (260) 11. Willie McCray, DE, Troy State (287) 12. Dan Irons, T, Texas Tech (314)
16. 17. 1. 1. 2a. 2b.	Choice to Baltimore 1976 (April 8–9, 1976) (Drafted Alternately 4–3) Choice to New England Choice from Houston to New England Randy Cross, C, UCLA Eddie Lewis, CB, Kansas	(42)	9b. Dean Moore, LB, Iowa (233) (Choice from Detroit) 9c. Steve McDaniels, T, Notre Dame (249) (Choice from Denver) 10. Mike Connell, P, Cincinnati (260) 11. Willie McCray, DE, Troy State (287) 12. Dan Irons, T, Texas Tech (314)
16. 17. 1. 2a. 2b. 3.	Choice to Baltimore 1976 (April 8–9, 1976) (Drafted Alternately 4–3) Choice to New England Choice from Houston to New England Randy Cross, C, UCLA Eddie Lewis, CB, Kansas (Choice from Tampa Bay) Choice from New Orleans to Kansas City Choice to Dallas	(42) (57)	9b. Dean Moore, LB, Iowa (233) (Choice from Detroit) 9c. Steve McDaniels, T, Notre Dame (249) (Choice from Denver) 10. Mike Connell, P, Cincinnati (260) 11. Willie McCray, DE, Troy State (287) 12. Dan Irons, T, Texas Tech (314)
16. 17. 1. 2a. 2b. 3.	Choice to Baltimore 1976 (April 8–9, 1976) (Drafted Alternately 4–3) Choice to New England Choice from Houston to New England Randy Cross, C, UCLA Eddie Lewis, CB, Kansas (Choice from Tampa Bay) Choice from New Orleans to Kansas City Choice to Dallas Steve Rivera, WR, California	(42)	9b. Dean Moore, LB, Iowa (233) (Choice from Detroit) 9c. Steve McDaniels, T, Notre Dame (249) (Choice from Denver) 10. Mike Connell, P, Cincinnati (260) 11. Willie McCray, DE, Troy State (287) 12. Dan Irons, T, Texas Tech (314) 1979 (May 3-4, 1979) (Drafted 1st)
16. 17. 1. 2a. 2b. 3. 4.	Choice to Baltimore 1976 (April 8–9, 1976) (Drafted Alternately 4–3) Choice to New England Choice from Houston to New England Randy Cross, C, UCLA Eddie Lewis, CB, Kansas (Choice from Tampa Bay) Choice from New Orleans to Kansas City Choice to Dallas Steve Rivera, WR, California (Choice from Philadelphia)	(42) (57)	9b. Dean Moore, LB, Iowa (233) (Choice from Detroit) 9c. Steve McDaniels, T, Notre Dame (Choice from Denver) 10. Mike Connell, P, Cincinnati (260) 11. Willie McCray, DE, Troy State (287) 12. Dan Irons, T, Texas Tech (314) 1979 (May 3-4, 1979) (Drafted 1st) 1. Choice to Buffalo 2. James Owens, RB, UCLA (29) 3. Choice to Seattle
16. 17. 1. 2a. 2b. 3. 4.	Choice to Baltimore 1976 (April 8–9, 1976) (Drafted Alternately 4–3) Choice to New England Choice from Houston to New England Randy Cross, C, UCLA Eddie Lewis, CB, Kansas (Choice from Tampa Bay) Choice from New Orleans to Kansas City Choice to Dallas Steve Rivera, WR, California (Choice from Philadelphia) Choice to N.Y. Giants	(42) (57)	9b. Dean Moore, LB, Iowa (Choice from Detroit) 9c. Steve McDaniels, T, Notre Dame (Choice from Denver) 10. Mike Connell, P, Cincinnati 11. Willie McCray, DE, Troy State 12. Dan Irons, T, Texas Tech 1979 (May 3-4, 1979) (Drafted 1st) 1. Choice to Buffalo 2. James Owens, RB, UCLA 3. Choice to Seattle 3. Joe Montana, QB, Notre Dame (249) (249) (249) (250)
16. 17. 1. 2a. 2b. 3. 3. 4. 4. 5.	Choice to Baltimore 1976 (April 8–9, 1976) (Drafted Alternately 4–3) Choice to New England Choice from Houston to New England Randy Cross, C, UCLA Eddie Lewis, CB, Kansas (Choice from Tampa Bay) Choice from New Orleans to Kansas City Choice to Dallas Steve Rivera, WR, California (Choice from Philadelphia) Choice to N.Y. Giants Choice to Cincinnati	(42) (57)	9b. Dean Moore, LB, Iowa (Choice from Detroit) 9c. Steve McDaniels, T, Notre Dame (Choice from Denver) 10. Mike Connell, P, Cincinnati 11. Willie McCray, DE, Troy State 12. Dan Irons, T, Texas Tech 1979 (May 3-4, 1979) (Drafted 1st) 1. Choice to Buffalo 2. James Owens, RB, UCLA 3. Choice to Seattle 3. Joe Montana, QB, Notre Dame (Choice from Dallas via Seattle)
16. 17. 1. 2a. 2b. 3. 3. 4. 4. 5.	Choice to Baltimore 1976 (April 8–9, 1976) (Drafted Alternately 4–3) Choice to New England Choice from Houston to New England Randy Cross, C, UCLA Eddle Lewis, CB, Kansas (Choice from Tampa Bay) Choice from New Orleans to Kansas City Choice to Dallas Steve Rivera, WR, California (Choice from Philadelphia) Choice to N.Y. Giants Choice to Cincinnati Tony Leonard, CB, Virginia Union	(42) (57)	9b. Dean Moore, LB, Iowa (Choice from Detroit) 9c. Steve McDaniels, T, Notre Dame (Choice from Denver) 10. Mike Connell, P, Cincinnati 11. Willie McCray, DE, Troy State 12. Dan Irons, T, Texas Tech 1979 (May 3-4, 1979) (Drafted 1st) 1. Choice to Buffalo 2. James Owens, RB, UCLA 3. Choice to Seattle 3. Joe Montana, QB, Notre Dame (Choice from Dallas via Seattle) 4. Choice to Buffalo
16. 17. 1. 2a. 2b. 3. 3. 4. 4. 5. 5.	Choice to Baltimore 1976 (April 8–9, 1976) (Drafted Alternately 4–3) Choice to New England Choice from Houston to New England Randy Cross, C, UCLA Eddie Lewis, CB, Kansas (Choice from Tampa Bay) Choice from New Orleans to Kansas City Choice to Dallas Steve Rivera, WR, California (Choice from Philadelphia) Choice to N.Y. Giants Choice to Cincinnati Tony Leonard, CB, Virginia Union (Choice from Detroit)	(42) (57) (100)	9b. Dean Moore, LB, Iowa (Choice from Detroit) 9c. Steve McDaniels, T, Notre Dame (Choice from Denver) 10. Mike Connell, P, Cincinnati 11. Willie McCray, DE, Troy State 12. Dan Irons, T, Texas Tech (314) 1979 (May 3-4, 1979) (Drafted 1st) 1. Choice to Buffalo 2. James Owens, RB, UCLA 3. Choice to Seattle 3. Joe Montana, QB, Notre Dame (Choice from Dallas via Seattle) 4. Choice to Buffalo 5a. Tom Seabron, LB, Michigan (249)
16. 17. 1. 2a. 2b. 3. 3. 4. 5. 5. 6a.	Choice to Baltimore 1976 (April 8–9, 1976) (Drafted Alternately 4–3) Choice to New England Choice from Houston to New England Randy Cross, C, UCLA Eddie Lewis, CB, Kansas (Choice from Tampa Bay) Choice from New Orleans to Kansas City Choice to Dallas Steve Rivera, WR, California (Choice from Philadelphia) Choice to N.Y. Giants Choice to Cincinnati Tony Leonard, CB, Virginia Union (Choice from Detroit) Robert Pennywell, LB, Grambling State	(42) (57) (100) (140) (168)	9b. Dean Moore, LB, Iowa (Choice from Detroit) 9c. Steve McDaniels, T, Notre Dame (Choice from Denver) 10. Mike Connell, P, Cincinnati 11. Willie McCray, DE, Troy State 12. Dan Irons, T, Texas Tech (314) 1979 (May 3-4, 1979) (Drafted 1st) 1. Choice to Buffalo 2. James Owens, RB, UCLA 3. Choice to Seattle 3. Joe Montana, QB, Notre Dame (Choice from Dallas via Seattle) 4. Choice to Buffalo 5a. Tom Seabron, LB, Michigan (111) 5b. Jerry Aldridge, RB, Angelo State
16. 17. 1. 2a. 2b. 3. 3. 4. 4. 5. 5. 6a. 6b.	Choice to Baltimore 1976 (April 8–9, 1976) (Drafted Alternately 4–3) Choice to New England Choice from Houston to New England Randy Cross, C, UCLA Eddie Lewis, CB, Kansas (Choice from Tampa Bay) Choice from New Orleans to Kansas City Choice to Dallas Steve Rivera, WR, California (Choice from Philadelphia) Choice to N.Y. Giants Choice to Cincinnati Tony Leonard, CB, Virginia Union (Choice from Detroit) Robert Pennywell, LB, Grambling State Scott Bull, QB, Arkansas (Choice from St. Louis)	(42) (57) (100) (140) (168) (177)	9b. Dean Moore, LB, Iowa (Choice from Detroit) 9c. Steve McDaniels, T, Notre Dame (Choice from Denver) 10. Mike Connell, P, Cincinnati 11. Willie McCray, DE, Troy State 12. Dan Irons, T, Texas Tech 13. Dan Irons, T, Texas Tech 14. Choice to Buffalo 15. James Owens, RB, UCLA 16. Choice to Seattle 17. Choice to Seattle 18. Joe Montana, QB, Notre Dame (Choice from Dallas via Seattle) 19. Choice to Buffalo 19. Choice to Buffalo 19. Choice to Buffalo 19. Choice from Dallas via Seattle) 10. Choice from Dallas via Seattle) 10. Choice from Dallas via Seattle) 10. Choice from Dallas via Seattle) 11. Choice to Buffalo 12. James Owens, RB, UCLA 13. Joe Montana, QB, Notre Dame (Choice from Dallas via Seattle) 14. Choice to Buffalo 15. Jerry Aldridge, RB, Angelo State (Choice from Detroit)
16. 17. 1. 2a. 2b. 3. 3. 4. 4. 5. 5. 6a. 6b. 7.	Choice to Baltimore 1976 (April 8–9, 1976) (Drafted Alternately 4–3) Choice to New England Choice from Houston to New England Randy Cross, C, UCLA Eddie Lewis, CB, Kansas (Choice from Tampa Bay) Choice from New Orleans to Kansas City Choice to Dallas Steve Rivera, WR, California (Choice from Philadelphia) Choice to N.Y. Giants Choice to Cincinnati Tony Leonard, CB, Virginia Union (Choice from Detroit) Robert Pennywell, LB, Grambling State Scott Bull, QB, Arkansas (Choice from St. Louis) Jay Chesley, DB, Vanderbilt	(42) (57) (100) (140) (168) (177) (194)	9b. Dean Moore, LB, Iowa (Choice from Detroit) 9c. Steve McDaniels, T, Notre Dame (Choice from Denver) 10. Mike Connell, P, Cincinnati 11. Willie McCray, DE, Troy State 12. Dan Irons, T, Texas Tech 13. Dan Irons, T, Texas Tech 14. Choice to Buffalo 15. James Owens, RB, UCLA 16. Choice to Seattle 17. Choice to Seattle 18. Joe Montana, QB, Notre Dame (Choice from Dallas via Seattle) 19. Choice to Buffalo 19. Choice to Buffalo 19. Choice to Buffalo 19. Choice from Dallas via Seattle) 10. Choice from Dallas via Seattle) 10. Choice from Dallas via Seattle) 10. Choice from Dallas via Seattle) 11. Choice to Buffalo 12. James Owens, RB, UCLA 13. Joe Montana, QB, Notre Dame (Choice from Dallas via Seattle) 14. Choice to Buffalo 15. Jerry Aldridge, RB, Angelo State (Choice from Detroit)
16. 17. 1. 1. 2a. 2b. 3. 3. 4. 4. 5. 5. 6a. 6b. 7. 8.	Choice to Baltimore 1976 (April 8–9, 1976) (Drafted Alternately 4–3) Choice to New England Choice from Houston to New England Randy Cross, C, UCLA Eddie Lewis, CB, Kansas (Choice from Tampa Bay) Choice from New Orleans to Kansas City Choice to Dallas Steve Rivera, WR, California (Choice from Philadelphia) Choice to N.Y. Giants Choice to Cincinnati Tony Leonard, CB, Virginia Union (Choice from Detroit) Robert Pennywell, LB, Grambling State Scott Bull, QB, Arkansas (Choice from St. Louis) Jay Chesley, DB, Vanderbilt John Ayers, T, West Texas State	(42) (57) (100) (140) (168) (177) (194) (223)	9b. Dean Moore, LB, Iowa (Choice from Detroit) 9c. Steve McDaniels, T, Notre Dame (Choice from Denver) 10. Mike Connell, P, Cincinnati 11. Willie McCray, DE, Troy State 12. Dan Irons, T, Texas Tech (314) 1979 (May 3-4, 1979) (Drafted 1st) 1. Choice to Buffalo 2. James Owens, RB, UCLA 3. Choice to Seattle 3. Joe Montana, QB, Notre Dame (Choice from Dallas via Seattle) 4. Choice to Buffalo 5a. Tom Seabron, LB, Michigan 5b. Jerry Aldridge, RB, Angelo State (Choice from Detroit) 6. Ruben Vaughan, DT, Colorado 7. Phil Francis, RB, Stanford (166) 8. Choice to Green Bay
16. 17. 1. 1. 2a. 2b. 3. 3. 4. 4. 5. 5. 6a. 6b. 7. 8. 9.	Choice to Baltimore 1976 (April 8–9, 1976) (Drafted Alternately 4–3) Choice to New England Choice from Houston to New England Randy Cross, C, UCLA Eddie Lewis, CB, Kansas (Choice from Tampa Bay) Choice from New Orleans to Kansas City Choice to Dallas Steve Rivera, WR, California (Choice from Philadelphia) Choice to N.Y. Giants Choice to Cincinnati Tony Leonard, CB, Virginia Union (Choice from Detroit) Robert Pennywell, LB, Grambling State Scott Bull, QB, Arkansas (Choice from St. Louis) Jay Chesley, DB, Vanderbilt John Ayers, T, West Texas State Kenny Harrison, WR, Southern Methodist	(42) (57) (100) (140) (168) (177) (194) (223) (250)	9b. Dean Moore, LB, Iowa (Choice from Detroit) 9c. Steve McDaniels, T, Notre Dame (Choice from Denver) 10. Mike Connell, P, Cincinnati 11. Willie McCray, DE, Troy State 12. Dan Irons, T, Texas Tech 13. Choice to Buffalo 2. James Owens, RB, UCLA 3. Choice to Seattle 3. Joe Montana, QB, Notre Dame (Choice from Dallas via Seattle) 4. Choice to Buffalo 5a. Tom Seabron, LB, Michigan 5b. Jerry Aldridge, RB, Angelo State (Choice from Detroit) 6. Ruben Vaughan, DT, Colorado 7. Phil Francis, RB, Stanford 8. Choice to Green Bay 9. Steve Hamilton, DT, Missouri (249) (240) (240) (250) (260) (261) (261) (261) (261) (261) (261) (261) (261) (261) (261) (261) (261) (261) (261) (261) (261) (261) (261) (261) (261) (261) (261) (261) (261) (261) (261) (261) (261) (261) (261) (261) (261) (261) (261) (261) (261) (261) (261) (261) (261) (261) (261) (261) (261) (261) (261) (261) (261) (261) (261) (261) (261) (261) (261) (261) (261) (261) (261) (261) (261) (261) (261) (261) (261) (261) (261) (261) (261) (261) (261) (261) (261) (261) (261) (261) (261) (261) (261) (261) (261) (261) (261) (261) (261) (261) (261) (261) (261) (261) (261) (261) (261) (261) (261) (261) (261) (261) (261) (261) (261) (261) (261) (261) (261) (261) (261) (261) (261) (261) (261) (261) (261) (261) (261) (261) (261) (261) (261) (261) (261) (261) (261) (261) (261) (261) (261) (261) (261) (261) (261) (261) (261) (261) (261) (261) (261) (261) (261) (261) (261) (261) (261) (261) (261) (261) (261) (261) (261) (261) (261) (261) (261) (261) (261) (261) (261) (261) (261) (261) (261) (261) (261) (261) (261) (261) (261) (261) (261) (261) (261) (261) (261) (261) (261) (261) (261) (261) (261) (261) (261) (261) (261) (261) (261) (261) (261) (261) (261) (261) (261) (261) (261) (261) (261) (261) (261) (261) (261) (261) (261) (261) (261) (261) (261) (261) (261) (261) (261) (261) (261) (261) (261) (261) (261) (261) (261) (261) (261) (261) (261) (261) (261) (261) (261) (261) (261) (261) (261) (261) (261) (261) (261) (261) (261) (261) (261) (261) (261) (261) (261) (261) (261) (261) (2
16. 17. 1. 2a. 2b. 3. 3. 4. 4. 5. 5. 6a. 6b. 7. 8. 9. 10.	Choice to Baltimore 1976 (April 8–9, 1976) (Drafted Alternately 4–3) Choice to New England Choice from Houston to New England Randy Cross, C, UCLA Eddie Lewis, CB, Kansas (Choice from Tampa Bay) Choice from New Orleans to Kansas City Choice from Philadelphia) Choice from Philadelphia) Choice to N.Y. Giants Choice to Cincinnati Tony Leonard, CB, Virginia Union (Choice from Detroit) Robert Pennywell, LB, Grambling State Scott Bull, QB, Arkansas (Choice from St. Louis) Jay Chesley, DB, Vanderbilt John Ayers, T, West Texas State Kenny Harrison, WR, Southern Methodist Robin Ross, T, Washington State	(42) (57) (100) (140) (168) (177) (194) (223) (250) (275)	9b. Dean Moore, LB, Iowa (Choice from Detroit) 9c. Steve McDaniels, T, Notre Dame (Choice from Denver) 10. Mike Connell, P, Cincinnati 11. Willie McCray, DE, Troy State 12. Dan Irons, T, Texas Tech (314) 1979 (May 3-4, 1979) (Drafted 1st) 1. Choice to Buffalo 2. James Owens, RB, UCLA 3. Choice to Seattle 3. Joe Montana, QB, Notre Dame (Choice from Dallas via Seattle) 4. Choice to Buffalo 5a. Tom Seabron, LB, Michigan (Choice from Detroit) 6. Ruben Vaughan, DT, Colorado 7. Phil Francis, RB, Stanford 8. Choice to Green Bay 9. Steve Hamilton, DT, Missouri 10a. Dwight Clark, WR, Clemson (249)
16. 17. 1. 2a. 2b. 3. 3. 4. 4. 5. 5. 6a. 6b. 7. 8. 9. 10. 11.	Choice to Baltimore 1976 (April 8–9, 1976) (Drafted Alternately 4–3) Choice to New England Choice from Houston to New England Randy Cross, C, UCLA Eddie Lewis, CB, Kansas (Choice from Tampa Bay) Choice from New Orleans to Kansas City Choice to Dallas Steve Rivera, WR, California (Choice from Philadelphia) Choice to N.Y. Giants Choice to Cincinnati Tony Leonard, CB, Virginia Union (Choice from Detroit) Robert Pennywell, LB, Grambling State Scott Bull, QB, Arkansas (Choice from St. Louis) Jay Chesley, DB, Vanderbilt John Ayers, T, West Texas State Kenny Harrison, WR, Southern Methodist Robin Ross, T, Washington State Paul Hofer, RB, Mississippi	(42) (57) (100) (140) (168) (177) (194) (223) (250) (275) (305)	9b. Dean Moore, LB, Iowa (Choice from Detroit) 9c. Steve McDaniels, T, Notre Dame (Choice from Denver) 10. Mike Connell, P, Cincinnati 11. Willie McCray, DE, Troy State 12. Dan Irons, T, Texas Tech 13. Dan Irons, T, Texas Tech 14. Choice to Buffalo 15. James Owens, RB, UCLA 16. Choice to Seattle 17. Choice to Seattle 18. Joe Montana, QB, Notre Dame (Choice from Dallas via Seattle) 19. Jerry Aldridge, RB, Angelo State (Choice from Detroit) 10. Ruben Vaughan, DT, Colorado 10. Ruben Vaughan, DT, Colorado 10. Stave Hamilton, DT, Missouri 10. Dwight Clark, WR, Clemson 10. Howard Ballage, CB Colorado 10. (252)
16. 17. 1. 2a. 2b. 3. 3. 4. 4. 5. 5. 6a. 6b. 7. 8. 9. 10. 11. 12.	Choice to Baltimore 1976 (April 8–9, 1976) (Drafted Alternately 4–3) Choice to New England Choice from Houston to New England Randy Cross, C, UCLA Eddie Lewis, CB, Kansas (Choice from Tampa Bay) Choice from New Orleans to Kansas City Choice from Philadelphia) Choice from Philadelphia) Choice to Dallas Steve Rivera, WR, California (Choice from Philadelphia) Choice to N.Y. Giants Choice to Cincinnati Tony Leonard, CB, Virginia Union (Choice from Detroit) Robert Pennywell, LB, Grambling State Scott Bull, QB, Arkansas (Choice from St. Louis) Jay Chesley, DB, Vanderbilt John Ayers, T, West Texas State Kenny Harrison, WR, Southern Methodist Robin Ross, T, Washington State Paul Hofer, RB, Mississisppi Gerald Loper, G, Florida	(42) (57) (100) (140) (168) (177) (194) (223) (250) (275) (305) (332)	9b. Dean Moore, LB, Iowa (Choice from Detroit) 9c. Steve McDaniels, T, Notre Dame (Choice from Denver) 10. Mike Connell, P, Cincinnati 11. Willie McCray, DE, Troy State 12. Dan Irons, T, Texas Tech 13. Dan Irons, T, Texas Tech 14. Choice to Buffalo 15. James Owens, RB, UCLA 16. Choice to Seattle 17. Choice to Seattle 18. Joe Montana, QB, Notre Dame (Choice from Dallas via Seattle) 19. Jerry Aldridge, RB, Angelo State (Choice from Detroit) 10. Ruben Vaughan, DT, Colorado 10. Phil Francis, RB, Stanford 10. Choice to Green Bay 10. Steve Hamilton, DT, Missouri 10. Dwight Clark, WR, Clemson 10. Howard Ballage, CB Colorado (Choice from Tampa Bay)
16. 17. 1. 2a. 2b. 3. 3. 4. 4. 5. 5. 6a. 6b. 7. 8. 9. 10. 11. 12. 13.	Choice to Baltimore 1976 (April 8–9, 1976) (Drafted Alternately 4–3) Choice to New England Choice from Houston to New England Randy Cross, C, UCLA Eddie Lewis, CB, Kansas (Choice from Tampa Bay) Choice from New Orleans to Kansas City Choice to Dallas Steve Rivera, WR, California (Choice from Philadelphia) Choice to N.Y. Giants Choice to Cincinnati Tony Leonard, CB, Virginia Union (Choice from Detroit) Robert Pennywell, LB, Grambling State Scott Bull, QB, Arkansas (Choice from St. Louis) Jay Chesley, DB, Vanderbilt John Ayers, T, West Texas State Kenny Harrison, WR, Southern Methodist Robin Ross, T, Washington State Paul Hofer, RB, Mississippi	(42) (57) (100) (140) (168) (177) (194) (223) (250) (275) (305)	9b. Dean Moore, LB, Iowa (Choice from Detroit) 9c. Steve McDaniels, T, Notre Dame (Choice from Denver) 10. Mike Connell, P, Cincinnati 11. Willie McCray, DE, Troy State 12. Dan Irons, T, Texas Tech 13. Dan Irons, T, Texas Tech 14. Choice to Buffalo 15. James Owens, RB, UCLA 16. Choice to Seattle 17. Choice to Seattle 18. Joe Montana, QB, Notre Dame (Choice from Dallas via Seattle) 19. Choice to Buffalo 19. Jerry Aldridge, RB, Angelo State (Choice from Detroit) 10. Ruben Vaughan, DT, Colorado 10. Phil Francis, RB, Stanford 10. Choice to Green Bay 10. Steve Hamilton, DT, Missouri 10. Dwight Clark, WR, Clemson 10. Howard Ballage, CB Colorado (Choice from Tampa Bay) 11. Billy McBride, DB, Tennessee State (260)
16. 17. 1. 2a. 2b. 3. 3. 4. 4. 5. 5. 6a. 6b. 7. 8. 9. 10. 11. 12. 13. 14.	Choice to Baltimore 1976 (April 8–9, 1976) (Drafted Alternately 4–3) Choice to New England Choice from Houston to New England Randy Cross, C, UCLA Eddie Lewis, CB, Kansas (Choice from Tampa Bay) Choice from New Orleans to Kansas City Choice from Philadelphia) Choice from Philadelphia) Choice to Dallas Steve Rivera, WR, California (Choice from Philadelphia) Choice to N.Y. Giants Choice to Cincinnati Tony Leonard, CB, Virginia Union (Choice from Detroit) Robert Pennywell, LB, Grambling State Scott Bull, QB, Arkansas (Choice from St. Louis) Jay Chesley, DB, Vanderbilt John Ayers, T, West Texas State Kenny Harrison, WR, Southern Methodist Robin Ross, T, Washington State Paul Hofer, RB, Mississippi Gerald Loper, G, Florida Larry Brumfield, CB, Indiana State	(42) (57) (100) (140) (168) (177) (194) (223) (250) (275) (305) (332) (359)	9b. Dean Moore, LB, Iowa (Choice from Detroit) 9c. Steve McDaniels, T, Notre Dame (Choice from Denver) 10. Mike Connell, P, Cincinnati 11. Willie McCray, DE, Troy State 12. Dan Irons, T, Texas Tech 13. Dan Irons, T, Texas Tech 14. Choice to Buffalo 15. James Owens, RB, UCLA 16. Choice to Seattle 17. Choice to Seattle 18. Joe Montana, QB, Notre Dame (Choice from Dallas via Seattle) 19. Choice to Buffalo 19. Choice to Buffalo 10. Choice from Detroit 10. Choice from Detroit 10. Derry Aldridge, RB, Angelo State (Choice from Detroit) 10. Ruben Vaughan, DT, Colorado 10. Choice to Green Bay 10. Steve Hamilton, DT, Missouri 10. Dwight Clark, WR, Clemson 10. Howard Ballage, CB Colorado (Choice from Tampa Bay) 11. Billy McBride, DB, Tennessee State 12. Rod Connors, RB, Southern California
16. 17. 1. 2a. 2b. 3. 3. 4. 4. 5. 5. 6a. 6b. 7. 8. 9. 10. 11. 12. 13. 14. 15.	Choice to Baltimore 1976 (April 8–9, 1976) (Drafted Alternately 4–3) Choice to New England Choice from Houston to New England Randy Cross, C, UCLA Eddle Lewis, CB, Kansas (Choice from Tampa Bay) Choice from New Orleans to Kansas City Choice to Dallas Steve Rivera, WR, California (Choice from Philadelphia) Choice to N.Y. Giants Choice to Cincinnati Tony Leonard, CB, Virginia Union (Choice from Detroit) Robert Pennywell, LB, Grambling State Scott Bull, QB, Arkansas (Choice from St. Louis) Jay Chesley, DB, Vanderbilt John Ayers, T, West Texas State Kenny Harrison, WR, Southern Methodist Robin Ross, T, Washington State Paul Hofer, RB, Mississippi Gerald Loper, G, Florida Larry Brumfield, CB, Indiana State Johnny Miller, LB, Livingstone College	(42) (57) (100) (140) (168) (177) (194) (223) (250) (275) (305) (332) (359) (389)	9b. Dean Moore, LB, Iowa (Choice from Detroit) 9c. Steve McDaniels, T, Notre Dame (Choice from Denver) 10. Mike Connell, P, Cincinnati 11. Willie McCray, DE, Troy State 12. Dan Irons, T, Texas Tech 13. Dan Irons, T, Texas Tech 14. Choice to Buffalo 15. James Owens, RB, UCLA 16. Choice to Seattle 17. Choice to Seattle 18. Joe Montana, QB, Notre Dame (Choice from Dallas via Seattle) 19. Choice to Buffalo 19. Jerry Aldridge, RB, Angelo State (Choice from Detroit) 10. Ruben Vaughan, DT, Colorado 10. Phil Francis, RB, Stanford 10. Choice to Green Bay 10. Steve Hamilton, DT, Missouri 10. Dwight Clark, WR, Clemson 10. Howard Ballage, CB Colorado (Choice from Tampa Bay) 11. Billy McBride, DB, Tennessee State (260)

1980 (April 29-30, 1980) (Drafted Alternately 2-1) 1. Choice to N.Y. Jets 1a. Earl Cooper, RB, Rice (13)(Choice from N.Y. Jets) 1b. Jim Stuckey, DE, Clemson (20)(Choice from Denver via N.Y. Jets) Choice to Buffalo 2. Choice from Detroit to Minnesota 2. Keena Turner, LB, Purdue (39)(Choice from Minnesota) Choice to Los Angeles 3a. Jim Miller, P, Mississippi (65)(Choice from Minnesota) 3b. Craig Puki, LB, Tennessee (77)(Choice from Washington via Los Angeles) 4a. Ricky Churchman, S, Texas (84)David Hodge, LB, Houston (98)(Choice from New England via Los Angeles) Ken Times, DT, Southern (112)Herb Williams, CB, Southern (139)7. Choice to Cincinnati 8. Choice to Oakland. 8. Bobby Leopold, LB, Notre Dame (210)(Choice from Oakland) Choice to Detroit via Kansas City Dan Hartwig, QB, Cal Lutheran (237)(Choice from Oakland) 10. Choice to Pittsburgh 11. Choice to Miami 12. Choice to Pittsburgh 1981 (April 28-29, 1981) (Drafted Alternately 8-10) 1. Ronnie Lott, DB, Southern California (8)2a. John Harty, DT, Iowa (36)(Choice from Washington) Choice to Chicago 2b. Eric Wright, DB, Missouri (40)(Choice from Chicago) 3. Carlton Williamson, DB, Pittsburgh (65)4. Choice to Dallas 5a. Lynn Thomas, DB, Pittsburgh (121)5b. Arrington Jones, RB. Winston-Salem State (122)(Choice from Chicago) 6. Pete Kugler, DT, Penn State (147)Choice to Philadelphia 8. Garry White, RB, Minnesota (203)Choice to Cincinnati 10. Choice to Baltimore 11. Ron DeBose, TE, UCLA (286)12a. Major Ogilvie, RB, Alabama (313)12b. Joe Adams, QB, Tennessee State (322)(Choice from Pittsburgh) 1982 (April 27-28, 1982) (Drafted 27th) 1. Choice to New England 2. Bubba Paris, T, Michigan (29)(Choice from New England) Choice from Washington to New England 2. Choice to New England 3. Choice to San Diego Choice to New England 5. Newton Williams, RB, Arizona State (139)Vince Williams, RB, Oregon (151)(Choice from Oakland)







			THE DAT	•	
11.	Tim Barbian, DT, Western Illinois Gary Gibson, LB, Arizona	(279) (306)	 Choice to Buffalo Bruce Collie, T, Texas—Arlington 	(140)	1988 (April 24–25, 1988)
12.	Tim Washington, CB, Fresno State	(334)	6. Scott Barry, QB, California—Davis	(168)	(Drafted 25th)
	1983		 Choice to San Diego Choice to New England 		Choice to L.A. Raiders Deniel Children DE Minni (EL)
	(April 26–27, 1983)		9. Choice to San Diego		2a. Daniel Stubbs, DE, Miami (FL) (3 (Choice from L.A. Raiders)
	(Drafted Alternately 5–8)		10. Choice to Seattle		2b. Pierce Holt, DT, Angelo State (3
	Choice to San Diego		11. David Wood, DE, Arizona	(308)	(Choice from Philadelphia via Tampa Bay)
	Choice to L.A. Rams	(40)	12. Donald Chumley, DT, Georgia	(336)	2. Choice to Tampa Bay
۷.	Roger Craig, RB, Nebraska (Choice from San Diego)	(49)	1986		3. Bill Romanowski, LB, Boston College (8 4. Barry Helton, P, Colorado (10
3.	Blanchard Montgomery, LB, UCLA	(59)	(April 29–30, 1986)		(Choice from Chicago via L.A. Raiders)
	(Choice from L.A. Rams)	` ,	(Drafted 18th)		4. Choice to Tampa Bay
	Choice to L.A. Rams Choice from Denver to L.A. Rams		Choice to Dallas Choice from Dallas to Buffalo		5. Choice to N.Y. Jets
	Tom Holmoe, DB, Brigham Young	(90)	Choice from Buffalo to Detroit		 Choice to Buffalo Choice to Tampa Bay
	Riki Ellison, LB, Southern California	(117)	2. Larry Roberts, DE, Alabama	(39)	7. Kevin Bryant, LB, Delaware State (19
	Choice to Tampa Bay	(4.75)	(Choice from Detroit)		8. Larry Clarkson, T, Montana (21
	Gary Moten, LB, Southern Methodist Choice to San Deigo	(175)	 Choice to Washington Tom Rathman, FB, Nebraska 	(56)	9. Brian Bonner, LB, Minnesota (24
	Mike Mularkey, TE, Florida	(229)	(Choice from Buffalo)	(50)	10. Tim Foley, K, Georgia Southern (27 11. Chet Brooks, CB, Texas A&M (30
9.	Choice from Cleveland to Chicago	(LLO)	3b. Tim McKyer, CB, Texas—Arlington	(64)	12. George Mira Jr., LB, Miami (FL) (33
10.	Jeff Merrill, NT, Nebraska	(259)	(Choice from Philadelphia)	` ,	
	1 , ,	(289)	3. Choice from Detroit to L.A. Rams	(76)	1989
12.	Choice to Chicago		 John Taylor, WR, Delaware State Charles Haley, LB, James Madison 	(76) (96)	(April 30–May 1, 1989) (Drafted 28th)
	1984		(Choice from Cleveland via L.A. Ran	ns)	1. Keith DeLong, LB, Tennessee (2
	(May 1–2, 1984)		4b. Steve Wallace, T, Auburn	(101)	2. Wesley Walls, TE, Mississippi (5
	(Drafted Alternately 23–24)	(0.1)	(Choice from Washington via L.A. R 4c. Kevin Fagan, DT, Miami (FL)	ams) (102)	3. Keith Henderson, RB, Georgia (8
	Todd Shell, LB, Brigham Young Choice to L.A. Raiders	(24)	5. Choice to San Diego	(102)	4. Mike Barber, WR, Marshall (11
	John Frank, TE, Ohio State	(56)	5. Pat Miller, LB, Florida	(131)	5. Johnny Jackson, DB, Houston (12 (Choice from L.A. Raiders)
	(Choice from L.A. Raiders)	()	(Choice from Dallas)		5. Choice to L.A. Raiders
3.	Guy McIntyre, G, Georgia	(73)	 Choice to Washington Don Griffin, S, Middle Tennessee St 	ate (162)	6. Steve Hendrickson, LB, California (16
2	(Choice from St. Louis) Choice to St. Louis		(Choice from N.Y. Jets)	ale (102)	7. Choice to San Diego
	Choice from Tampa Bay to Seattle		7. Choice to New England		8. Choice to L.A. Raiders 9. Rudy Harmon, LB, Louisiana State (25
	Choice to San Diego		8a. Jim Popp, TE, Vanderbilt	(203)	10. Andy Sinclair, C, Stanford (27
5a.	Michael Carter, DT, Southern Methodist	(121)	(Choice from Philadelphia) 8b. Roosevelt Snipes, RB, Florida State		11a. Jim Bell, RB, Boston College (28
5	(Choice from Atlanta) Choice from Denver to Atlanta		('85 Supplemental Draft)		(Choice from L.A. Raiders)
	Choice to St. Louis		9. Tony Cherry, RB, Oregon	(240)	11b. Norm McGee, WR, North Dakota (30 12. Antonio Gross, LB, North Carolina (31
	Jeff Fuller, LB, Texas A&M	(139)	10a. Elliston Stinson, WR, Rice	(267)	(Choice from L.A. Raiders)
	(Choice from Washington via L.A. Raiders)		10b. Harold Hallman, LB, Auburn (Choice from Washington)	(270)	12. Choice to L.A. Raiders
	Choice to Atlanta Choice to New England		11. Choice to San Diego		1000
	Choice to New England Choice to San Diego		12. Choice to Tampa Bay		1990 (April 22–23, 1990)
	Lee Miller, DB, Fullerton State	(239)	1007		(Drafted 28th)
O.I.	(Choice from Chicago)	(0.40)	1987 (April 28, 1987)		1. Dexter Carter, RB, Florida State (2
	Derrick Harmon, RB, Cornell Dave Moritz, WR, Iowa	(248) (275)	(Drafted 22nd)		2a. Dennis Brown, DT, Washington (4
	Kirk Pendleton, WR, Brigham Young	(304)	1a. Harris Barton, T, North Carolina	(22)	(Choice from Minnesota via Dallas)
12.	Choice from Chicago to Miami	()	1b. Terrence Flagler, RB, Clemson	(25)	2b. Eric Davis, DB, Jacksonville State (5 3. Ronald Lewis, WR, Florida State (6
12.	Choice to San Diego		(Choice from Washington)	(0.7)	(Choice from Kansas City via Dallas)
	U.S.F.L. Supplemental Draft		Jeff Bregel, G, Southern California (Choice from Philadelphia)	(37)	3. Choice to Dallas
	(June 5, 1984)		2. Choice to Tampa Bay		Dean Caliguire, C, Pittsburgh (9 (Choice from L.A., Raiders)
	(Drafted 24th, 51st and 80th)		3. Choice to Buffalo		4. Choice to L.A. Raiders
1.	Derrick Crawford, WR, Memphis State	(24)	4. Choice to Tampa Bay	(404)	5. Choice to L.A. Raiders
0	(From Memphis Showboats)	/E4\	 Paul Jokisch, WR, Michigan Bob White, LB, Penn State 	(134) (162)	6. Frank Pollack, T, Northern Arizona (16
2.	Joe Conwell, T, North Carolina (From Philadelphia Stars)	(51)	7. Steve DeLine, K, Colorado State	(189)	7. Choice to San Diego 9. Dwight Diegons WP France State (22)
3.	Mark Schellen, RB, Nebraska	(80)	8. David Grayson, LB, Fresno State	(217)	8. Dwight Pickens, WR, Fresno State (22 9. Odell Haggins, DT, Florida State (24
	(From New Orleans Breakers)	` ′	Jonathan Shelley, CB, Mississippi John Payo, OB, Stanford	(245)	10. Martin Harrison, DE, Washington (27
	1985		 John Paye, QB, Stanford (Choice from New England via L.A. 	(275) Raiders)	11. Anthony Shelton, DB, Tennessee State (28
	(April 30–May 1, 1985)		11. Choice to L.A. Raiders from Phi. via		(Choice from Miami) 11. Choice to Dallas
	(Drafted 28th)		11. Calvin Nicholas, WR, Grambling Sta		11. Choice to Dallas 12. Choice to L.A. Raiders
1.	Jerry Rice, WR, Mississippi Valley State	(16)	12. Choice to L.A. Raiders		
	(Choice from New England)	` '			1991
	Choice to New England				(April 21–22, 1991) (Drafted 26th)
	Choice to New England Ricky Moore, FB, Alabama	(75)			(Drafted 26th) 1. Ted Washington, DT, Louisville (2
0.	(Choice from New England)	(10)			1. Ted Washington, DT, Louisville (2 2a. Ricky Watters, RB, Notre Dame (4
3.	Choice to New England				(Choice from Cincinnati)
				'	



× >	× × × × —		× F &
			THE BAY
2.	Choice to Cincinnati		2. Choice to L.A. Rams
2b.	John Johnson, LB, Clemson	(53)	2b. Tyrone Drakeford, DB, Virginia Tech (62)
	Choice to Green Bay	(0.5)	(Choice from Dallas)
4.	Mitch Donahue, LB, Wyoming	(95)	3. Compensatory Choice to Green Bay
1	(Choice from Green Bay) Choice to Cincinnati		3a. Doug Brien, K, California (85) (Compensatory Choice)
	Merton Hanks, DB, Iowa	(122)	3b. Cory Fleming, WR, Tennessee (87)
ou.	(Choice from Green Bay)	(122)	(Choice from Denver)
5b.	Harry Boatswain, T, New Haven	(137)	3. Choice to Kansas City
6.	Scott Bowles, T, North Texas State	(165)	3. Choice to Denver from Dallas
	Sheldon Canley, RB, San Jose State	(193)	Compensatory Choice to L.A. Rams from Phi.
	Tony Hargain, WR, Oregon	(221)	4. Choice to L.A. Raiders
	Louis Riddick, S, Pittsburgh	(248)	5. Choice to Green Bay from Denver
	Byron Holdbrooks, DT, Alabama	(276)	5. Anthony Peterson, LB, Notre Dame (153)
	Bobby Slaughter, WR, Louisiana Tech Cliff Confer, DE, Michigan State	(304) (332)	6. Choice to Green Bay from San Diego 6. Lee Woodall, LB, West Chester (182)
12.	oiii ooiiici, DE, Michigan otate	(332)	6. Compensatory choice to Green Bay from Philadelphia
	1992		7. Choice to Dallas
	(April 26–27, 1992)		
	(Drafted 18th)		1995
1.	Dana Hall, S, Washington	(18)	(April 22–23,1995)
	Amp Lee, RB, Florida State	(45)	(Drafted 23rd)
	Brian Bollinger, G, North Carolina	(76)	1. J.J. Stokes, WR, UCLA (10)
4.	Mark Thomas, DE, North Carolina State	(89)	(Choice from Atlanta via Cleveland)
	(Choice from Green Bay)		Choice to Cleveland Choice to L A Parent
	Choice to Green Bay		2. Choice to L.A. Rams 3. Choice to Cleveland
	Choice to Green Bay Choice to Green Bay		4. Choice to Cleveland from Kansas City
	Damien Russell, S, Virginia Tech	(151)	4. Tim Hanshaw, TE, Brigham Young (127)
0.	(Choice from Pittsburgh)	(131)	5. Choice to Detroit
7.	Choice to Pittsburgh		6. Antonio Armstrong, LB, Texas A&M (201)
	Choice to Pittsburgh (from Green Bay)		7. Herb Coleman, DE, Trinity (TX) (238)
8.	Choice to Pittsburgh		
	Darian Hagan, WR, Colorado	(242)	1996
	Corey Mayfield, NT, Oklahoma	(269)	(April 20–21, 1996)
	Tom Covington, TE, Georgia Tech	(300)	(Drafted 23rd)
12.	Matt LaBounty, DE, Oregon	(327)	Choice to Baltimore
	1993		2. Israel Ifeanyi, DE, Southern California (46)
	(April 25–26, 1993)		(Choice from Oakland)
	(Drafted 26th)		Choice to Oakland Terrell Owens, WR, Tennessee—Chattanooga (89)
1	Choice to Phoenix from Kansas City		4. Choice to Oakland
	Choice to New Orleans from Phoenix		4. Daryl Price, DE, Colorado (128)
	Dana Stubblefield, DE, Kansas	(26)	(Compensatory Choice)
	(Choice from New Orleans)	, ,	5. Iheanyi Uwaezukoe, WR, California (160)
	Todd Kelly, DE, Tennessee	(27)	6. Stephen Pitts, RB, Penn State (198)
	Choice to San Diego from L.A. Raiders	(40)	7a. Sean Manuel, LB, New Mexico State (239)
2.	Adrian Hardy, CB, Northwestern State	(48)	7b. Sam Manuel, LB, New Mexico State (254)
2	(Choice from San Diego) Choice to Green Bay		(Compensatory Choice)
	Choice to Green Bay Choice to L.A. Raiders from Dallas		1997
	Choice to L.A. Raiders from New Orleans		(April 19–20, 1997)
	Choice to San Diego		
	Choice to San Diego Choice to San Diego		(Drafted Alternately 26–27)
4.	Choice to San Diego	(116)	(Drafted Alternately 26–27) 1. Jim Druckenmiller, QB, Virginia Tech (26)
4.		(116)	(Drafted Alternately 26–27) 1. Jim Druckenmiller, QB, Virginia Tech 2. Marc Edwards, FB, Notre Dame (55)
4. 5.	Choice to San Diego Artie Smith, DE, Louisiana Tech	(116)	(Drafted Alternately 26–27) 1. Jim Druckenmiller, QB, Virginia Tech (26) 2. Marc Edwards, FB, Notre Dame (55) (Choice from Philadelphia)
4. 5. 5. 6.	Choice to San Diego Artie Smith, DE, Louisiana Tech (Choice from Phoenix) Choice to San Diego Chris Dalman, G, Stanford	(116) (166)	(Drafted Alternately 26–27) 1. Jim Druckenmiller, QB, Virginia Tech (26) 2. Marc Edwards, FB, Notre Dame (55) (Choice from Philadelphia) 2. Choice to Philadelphia
4. 5. 5. 6. 7.	Choice to San Diego Artie Smith, DE, Louisiana Tech (Choice from Phoenix) Choice to San Diego Chris Dalman, G, Stanford Troy Wilson, DE, Pittsburgh State (KS)	(166) (194)	(Drafted Alternately 26–27) 1. Jim Druckenmiller, QB, Virginia Tech (26) 2. Marc Edwards, FB, Notre Dame (55) (Choice from Philadelphia)
4. 5. 5. 6. 7.	Choice to San Diego Artie Smith, DE, Louisiana Tech (Choice from Phoenix) Choice to San Diego Chris Dalman, G, Stanford Troy Wilson, DE, Pittsburgh State (KS) Elvis Grbac, QB, Michigan	(166)	(Drafted Alternately 26–27) 1. Jim Druckenmiller, QB, Virginia Tech (26) 2. Marc Edwards, FB, Notre Dame (55) (Choice from Philadelphia) 2. Choice to Philadelphia 3. Greg Clark, TE, Stanford (77)
4. 5. 5. 6. 7. 8.	Choice to San Diego Artie Smith, DE, Louisiana Tech (Choice from Phoenix) Choice to San Diego Chris Dalman, G, Stanford Troy Wilson, DE, Pittsburgh State (KS) Elvis Grbac, QB, Michigan (Choice from Minnesota)	(166) (194)	(Drafted Alternately 26–27) 1. Jim Druckenmiller, QB, Virginia Tech (26) 2. Marc Edwards, FB, Notre Dame (55) (Choice from Philadelphia) 2. Choice to Philadelphia 3. Greg Clark, TE, Stanford (77) (Choice from Indianapolis) 3. Choice to Indianapolis 4. Choice to Miami
4. 5. 5. 6. 7. 8.	Choice to San Diego Artie Smith, DE, Louisiana Tech (Choice from Phoenix) Choice to San Diego Chris Dalman, G, Stanford Troy Wilson, DE, Pittsburgh State (KS) Elvis Grbac, QB, Michigan	(166) (194)	(Drafted Alternately 26–27) 1. Jim Druckenmiller, QB, Virginia Tech (26) 2. Marc Edwards, FB, Notre Dame (55) (Choice from Philadelphia) 2. Choice to Philadelphia 3. Greg Clark, TE, Stanford (77) (Choice from Indianapolis) 3. Choice to Indianapolis 4. Choice to Miami 5. Choice to Indianapolis
4. 5. 5. 6. 7. 8.	Choice to San Diego Artie Smith, DE, Louisiana Tech (Choice from Phoenix) Choice to San Diego Chris Dalman, G, Stanford Troy Wilson, DE, Pittsburgh State (KS) Elvis Grbac, QB, Michigan (Choice from Minnesota) Choice to San Diego	(166) (194)	(Drafted Alternately 26–27) 1. Jim Druckenmiller, QB, Virginia Tech (26) 2. Marc Edwards, FB, Notre Dame (55) (Choice from Philadelphia) 2. Choice to Philadelphia 3. Greg Clark, TE, Stanford (77) (Choice from Indianapolis) 3. Choice to Indianapolis 4. Choice to Miami 5. Choice to Indianapolis 6. Choice to Philadelphia
4. 5. 5. 6. 7. 8.	Choice to San Diego Artie Smith, DE, Louisiana Tech (Choice from Phoenix) Choice to San Diego Chris Dalman, G, Stanford Troy Wilson, DE, Pittsburgh State (KS) Elvis Grbac, QB, Michigan (Choice from Minnesota) Choice to San Diego	(166) (194)	(Drafted Alternately 26–27) 1. Jim Druckenmiller, QB, Virginia Tech (26) 2. Marc Edwards, FB, Notre Dame (55) (Choice from Philadelphia) 2. Choice to Philadelphia 3. Greg Clark, TE, Stanford (77) (Choice from Indianapolis) 3. Choice to Indianapolis 4. Choice to Miami 5. Choice to Indianapolis
4. 5. 5. 6. 7. 8.	Choice to San Diego Artie Smith, DE, Louisiana Tech (Choice from Phoenix) Choice to San Diego Chris Dalman, G, Stanford Troy Wilson, DE, Pittsburgh State (KS) Elvis Grbac, QB, Michigan (Choice from Minnesota) Choice to San Diego	(166) (194)	(Drafted Alternately 26–27) 1. Jim Druckenmiller, QB, Virginia Tech (26) 2. Marc Edwards, FB, Notre Dame (55) (Choice from Philadelphia) 2. Choice to Philadelphia 3. Greg Clark, TE, Stanford (77) (Choice from Indianapolis) 3. Choice to Indianapolis 4. Choice to Miami 5. Choice to Indianapolis 6. Choice to Philadelphia 7. Choice to Philadelphia
4. 5. 5. 6. 7. 8.	Choice to San Diego Artie Smith, DE, Louisiana Tech (Choice from Phoenix) Choice to San Diego Chris Dalman, G, Stanford Troy Wilson, DE, Pittsburgh State (KS) Elvis Grbac, QB, Michigan (Choice from Minnesota) Choice to San Diego 1994 (April 24–25, 1994) (Drafted 23rd)	(166) (194) (219)	(Drafted Alternately 26–27) 1. Jim Druckenmiller, QB, Virginia Tech (26) 2. Marc Edwards, FB, Notre Dame (55) (Choice from Philadelphia) 2. Choice to Philadelphia 3. Greg Clark, TE, Stanford (77) (Choice from Indianapolis) 3. Choice to Indianapolis 4. Choice to Miami 5. Choice to Indianapolis 6. Choice to Philadelphia 7. Choice to Philadelphia
4. 5. 5. 6. 7. 8.	Choice to San Diego Artie Smith, DE, Louisiana Tech (Choice from Phoenix) Choice to San Diego Chris Dalman, G, Stanford Troy Wilson, DE, Pittsburgh State (KS) Elvis Grbac, QB, Michigan (Choice from Minnesota) Choice to San Diego 1994 (April 24–25, 1994) (Drafted 23rd) Bryant Young, DT, Notre Dame	(166) (194)	(Drafted Alternately 26–27) 1. Jim Druckenmiller, QB, Virginia Tech 2. Marc Edwards, FB, Notre Dame (Choice from Philadelphia) 2. Choice to Philadelphia 3. Greg Clark, TE, Stanford (Choice from Indianapolis) 3. Choice to Indianapolis 4. Choice to Indianapolis 5. Choice to Miami 5. Choice to Indianapolis 6. Choice to Philadelphia 7. Choice to Philadelphia 1998 (April 18–19, 1998)
4. 5. 5. 6. 7. 8.	Choice to San Diego Artie Smith, DE, Louisiana Tech (Choice from Phoenix) Choice to San Diego Chris Dalman, G, Stanford Troy Wilson, DE, Pittsburgh State (KS) Elvis Grbac, QB, Michigan (Choice from Minnesota) Choice to San Diego 1994 (April 24–25, 1994) (Drafted 23rd)	(166) (194) (219)	(Drafted Alternately 26–27) 1. Jim Druckenmiller, QB, Virginia Tech 2. Marc Edwards, FB, Notre Dame (Choice from Philadelphia) 2. Choice to Philadelphia 3. Greg Clark, TE, Stanford (Choice from Indianapolis) 3. Choice to Indianapolis 4. Choice to Miami 5. Choice to Indianapolis 6. Choice to Philadelphia 7. Choice to Philadelphia 7. Choice to Philadelphia 1998 (April 18–19, 1998) (Drafted Alternately 28–29)
4. 5. 5. 6. 7. 8. 8. 1a. 1. 1.	Choice to San Diego Artie Smith, DE, Louisiana Tech (Choice from Phoenix) Choice to San Diego Chris Dalman, G, Stanford Troy Wilson, DE, Pittsburgh State (KS) Elvis Grbac, QB, Michigan (Choice from Minnesota) Choice to San Diego 1994 (April 24–25, 1994) (Drafted 23rd) Bryant Young, DT, Notre Dame (Choice from Atl. via Ind. & L. A. Rams) Choice to L.A. Rams from San Diego Choice to Dallas	(166) (194) (219) (7)	(Drafted Alternately 26–27) 1. Jim Druckenmiller, QB, Virginia Tech (26) 2. Marc Edwards, FB, Notre Dame (55) (Choice from Philadelphia) 2. Choice to Philadelphia 3. Greg Clark, TE, Stanford (77) (Choice from Indianapolis) 3. Choice to Indianapolis 4. Choice to Indianapolis 6. Choice to Indianapolis 6. Choice to Philadelphia 7. Choice to Philadelphia 7. Choice to Philadelphia 1998 (April 18–19, 1998) (Drafted Alternately 28–29) 1. R.W. McQuarters, CB, Oklahoma State (28)
4. 5. 5. 6. 7. 8. 8. 1a. 1. 1.	Choice to San Diego Artie Smith, DE, Louisiana Tech (Choice from Phoenix) Choice to San Diego Chris Dalman, G, Stanford Troy Wilson, DE, Pittsburgh State (KS) Elvis Grbac, QB, Michigan (Choice from Minnesota) Choice to San Diego 1994 (April 24–25, 1994) (Drafted 23rd) Bryant Young, DT, Notre Dame (Choice from Atl. via Ind. & L. A. Rams) Choice to L.A. Rams from San Diego Choice to Dallas William Floyd, RB, Florida State	(166) (194) (219)	(Drafted Alternately 26–27) 1. Jim Druckenmiller, QB, Virginia Tech 2. Marc Edwards, FB, Notre Dame (Choice from Philadelphia) 2. Choice to Philadelphia 3. Greg Clark, TE, Stanford (Choice from Indianapolis) 3. Choice to Indianapolis 4. Choice to Miami 5. Choice to Indianapolis 6. Choice to Philadelphia 7. Choice to Philadelphia 7. Choice to Philadelphia 1998 (April 18–19, 1998) (Drafted Alternately 28–29)
4. 5. 5. 6. 7. 8. 8. 1a. 1. 1b.	Choice to San Diego Artie Smith, DE, Louisiana Tech (Choice from Phoenix) Choice to San Diego Chris Dalman, G, Stanford Troy Wilson, DE, Pittsburgh State (KS) Elvis Grbac, QB, Michigan (Choice from Minnesota) Choice to San Diego 1994 (April 24–25, 1994) (Drafted 23rd) Bryant Young, DT, Notre Dame (Choice from Atl. via Ind. & L. A. Rams) Choice to L.A. Rams from San Diego Choice to Dallas William Floyd, RB, Florida State (Choice from Dallas)	(166) (194) (219) (7)	(Drafted Alternately 26–27) 1. Jim Druckenmiller, QB, Virginia Tech (26) 2. Marc Edwards, FB, Notre Dame (55) (Choice from Philadelphia) 2. Choice to Philadelphia 3. Greg Clark, TE, Stanford (77) (Choice from Indianapolis) 3. Choice to Indianapolis 4. Choice to Miami 5. Choice to Indianapolis 6. Choice to Philadelphia 7. Choice to Philadelphia 7. Choice to Philadelphia 8. (April 18–19, 1998) (Drafted Alternately 28–29) 1. R.W. McQuarters, CB, Oklahoma State (28) 2. Jeremy Newberry, C, California (58) 3. Chris Ruhman, T, Texas A&M (89) 4. Lance Schulters, DB, Hofstra (119)
4. 5. 5. 6. 7. 8. 8. 1a. 1. 1b.	Choice to San Diego Artie Smith, DE, Louisiana Tech (Choice from Phoenix) Choice to San Diego Chris Dalman, G, Stanford Troy Wilson, DE, Pittsburgh State (KS) Elvis Grbac, QB, Michigan (Choice from Minnesota) Choice to San Diego 1994 (April 24–25, 1994) (Drafted 23rd) Bryant Young, DT, Notre Dame (Choice from Atl. via Ind. & L. A. Rams) Choice to L.A. Rams from San Diego Choice to Dallas William Floyd, RB, Florida State (Choice from Dallas) Kevin Mitchell, LB, Syracuse	(166) (194) (219) (7)	(Drafted Alternately 26–27) 1. Jim Druckenmiller, QB, Virginia Tech (26) 2. Marc Edwards, FB, Notre Dame (55) (Choice from Philadelphia) 2. Choice to Philadelphia 3. Greg Clark, TE, Stanford (77) (Choice from Indianapolis) 3. Choice to Indianapolis 4. Choice to Miami 5. Choice to Indianapolis 6. Choice to Philadelphia 7. Choice to Philadelphia 7. Choice to Philadelphia 8. (April 18–19, 1998) (Drafted Alternately 28–29) 1. R.W. McQuarters, CB, Oklahoma State (28) 2. Jeremy Newberry, C, California (58) 3. Chris Ruhman, T, Texas A&M (89) 4. Lance Schulters, DB, Hofstra (119) 5. Phil Ostrowski, G, Penn State (151)
4. 5. 5. 6. 7. 8. 8. 1a. 1. 1b.	Choice to San Diego Artie Smith, DE, Louisiana Tech (Choice from Phoenix) Choice to San Diego Chris Dalman, G, Stanford Troy Wilson, DE, Pittsburgh State (KS) Elvis Grbac, QB, Michigan (Choice from Minnesota) Choice to San Diego 1994 (April 24–25, 1994) (Drafted 23rd) Bryant Young, DT, Notre Dame (Choice from Atl. via Ind. & L. A. Rams) Choice to L.A. Rams from San Diego Choice to Dallas William Floyd, RB, Florida State (Choice from Dallas)	(166) (194) (219) (7)	(Drafted Alternately 26–27) 1. Jim Druckenmiller, QB, Virginia Tech (26) 2. Marc Edwards, FB, Notre Dame (55) (Choice from Philadelphia) 2. Choice to Philadelphia 3. Greg Clark, TE, Stanford (77) (Choice from Indianapolis) 3. Choice to Indianapolis 4. Choice to Miami 5. Choice to Indianapolis 6. Choice to Philadelphia 7. Choice to Philadelphia 7. Choice to Philadelphia 8. (April 18–19, 1998) (Drafted Alternately 28–29) 1. R.W. McQuarters, CB, Oklahoma State (28) 2. Jeremy Newberry, C, California (58) 3. Chris Ruhman, T, Texas A&M (89) 4. Lance Schulters, DB, Hofstra (119)

	Ryan Thelwell, WR, Minnesota	(215)
	(Choice from Pittsburgh via Atlanta)	
	1999 (April 17–18, 1999) (Drafted 27th)	
1.	Reggie McGrew, DT, Florida (Choice from Miami)	(24)
1.	Choice to Miami	
2. 3	Choice to Denver Chike Okeafor, DE, Purdue	(89)
4.	Choice to Indianapolis	
4a.	Anthony Parker, DB, Weber State (Choice from Indianapolis)	(99)
4b. 4.		(110)
5.	Choice to Miami	(4.57)
5a.	Terry Jackson, RB, Florida (Choice from Miami)	(157)
5b. 6.	Tyrone Hopson, G, Eastern Kentucky Tai Streets, WR, Michigan	(161) (171)
6.	Choice to Atlanta	,
7.	Kory Minor, LB, Notre Dame	(234)
	2000 (April 15–16, 2000)	
	(Drafted Alternately 3–4)	
1. 1.	Choice to Washington Choice to NYJ from Car. via Was.	
1a.	Julian Peterson, LB, Michigan State (Choice from NE via NYJ)	(16)
1b.	Ahmed Plummer, CB, Ohio State (Choice from Washington)	(24)
2a.	John Engelberger, DE, Virginia Tech	(35)
2b.	Jason Webster, CB, Texas A&M (Choice from New York Jets)	(48)
3a. 3b.	Giovanni Carmazzi, QB, Hofstra Jeff Ulbrich, LB, Hawaii	(65) (86)
	(Choice from Seattle)	(00)
4. 4.	John Keith, S, Furman	(108)
4	(Choice from New York Jets via Green Bay) Choice to Seattle from Washington	
5a.	Paul Smith, RB, Texas-El Paso	(132)
5b.	John Milem, DE, Lenoir–Rhyne (Choice from Baltimore via Detroit, St. Louis & Cl	(150) hicago)
5. 6	Choice to Denver from Washington via Seattl Choice to Chicago	е
7.	Choice to Cleveland via Chicago	(2.1.2)
7a.	Tim Rattay, QB, Louisiana Tech (Choice from New England via Philadelphia)	(212)
7b.	Brian Jennings, TE, Arizona State (Choice from Miami)	(230)
	,	
	2001 (April 21–22, 2001)	
1.	(Drafted Alternately 9–10) Andre Carter, DE, California	(7)
	(Choice from Dallas via Seattle)	(1)
	Choice to Seattle Choice to Green Bay	
	Jamie Winborn, LB, Vanderbilt (Choice from Green Bay)	(47)
	Choice to Green Bay	
3.	Kevan Barlow, RB, Pittsburgh (Choice from Green Bay)	(80)
3.	Choice to Sea. from NO via GB	
	Choice to Green Bay Choice Forfeited	
6a.	Cedrick Wilson, WR, Tennessee (Choice from Chicago)	(169)
6.	Choice to Detroit via New England	(470)
6b.	Rashad Holman, CB, Louisville	(179)







× >	< × × × —			THE BAY			× × ×	××
	(Choice from Green Bay)	1	4.	Choice to Philadelphia	(102)	5a.	Scott McKillop, LB, Pittsburgh	(146)
6c.	Menson Holloway, DE, Texas-El Paso	(191)		Ronald Fields, DT, Mississippi State	(137)		Nate Davis, QB, Ball State	(171)
7.	(Choice from Oakland via Seattle)	(000)		Rasheed Marshall, WR, West Virginia	(174)	0	(Compensatory Choice)	(404)
	Alex Lincoln, LB, Auburn Choice to Sea. from StL via GB	(209)		Choice to Oak. through Phi., GB and NE Derrick Johnson, DB, Washington	(205)		Bear Pascoe, TE, Fresno State Curtis Taylor, S, Louisiana State	(184) (219)
	Eric Johnson, TE, Yale	(224)	0.	(Choice from Philadelphia)	(200)		Ricky Jean Francois, DE, Louisiana State	(244)
	(Choice from Miami via Washington)	` ′		Daven Holly, DB, Cincinnati	(215)		(Compensatory Choice)	, ,
	2002		7b.	Marcus Maxwell, WR, Oregon	(223)		2010	
	(April 20–21, 2002)		7c	(Choice from Detroit) Patrick Estes, TE, Virginia	(248)		(April 22–24, 2010)	
	(Drafted 27th)			Billy Bajema, TE, Oklahoma State	(249)		(Drafted 13th)	
1.	Mike Rumph, CB, Miami (FL)	(27)		2000		1a.	Anthony Davis, T, Rutgers	(11)
	Choice to Buffalo	(00)		2006 (April 29–30, 2006)			(Choice from Denver)	(4.0)
3.	Saleem Rasheed, LB, Alabama (Choice from Buffalo)	(69)		(April 29–30, 2000) (Drafted 6th)			Choice to Denver Mike lupati, G, Idaho	(13) (17)
3.	Choice Forfeited		1a.	Vernon Davis, TE, Maryland	(6)	ID.	(Choice from Carolina)	(17)
	Jeff Chandler, K, Florida	(102)		Manny Lawson, LB, North Carolina State	(22)		Taylor Mays, S, Southern California	(49)
41-	(Choice from Buffalo)	(107)	0	(Choice from Washington through Denver)			Choice to San Diego	(73)
	Kevin Curtis, S, Texas Tech Brandon Doman, QB, Brigham Young	(127) (163)		Choice to Atlanta via G.B. and Denver Brandon Williams, WR, Wisconsin	(84)	3.	NaVorro Bowman, LB, Penn State (Choice from San Diego)	(91)
	Josh Shaw, DT, Michigan State	(172)	٥.	(Choice from Washington)	(04)	4.	Choice to Denver	(113)
	(Compensatory Choice)	` ′		Michael Robinson, RB, Penn State	(100)		Choice to Miami	(145)
	Mark Anelli, TE, Wisconsin	(201)		Parys Haralson, LB, Tennessee	(140)	6a.	Anthony Dixon, RB, Mississippi State	(173)
	Eric Heitmann, G, Stanford Kyle Kosier, G, Arizona State	(239) (249)		Delanie Walker, TE, Central Missouri State Marcus Hudson, S, North Carolina State	(175) (192)	6h	(Choice from San Diego) Nate Byham, TE, Pittsburgh	(182)
70.	(Compensatory Choice)	(243)	OD.	(Choice from Tampa Bay)	(132)		Kyle Williams, WR, Arizona State	(206)
7c.	Teddy Gaines, DB, Tennessee	(256)	6c.	Melvin Oliver, DE, Louisiana State	(197)		(Compensatory Choice)	. ,
	(Compensatory Choice)		7	(Choice from Jacksonville)	(OE 4)	7.	Phillip Adams, CB, South Carolina State	(224)
	2003		7.	Vickiel Vaughn, S, Arkansas	(254)		2011	
	(April 26–27, 2003)			2007			(April 28–30, 2011)	
	(Drafted 26th)			(April 28–29, 2007)			(Drafted 7th)	
	Kwame Harris, T, Stanford	(26)	4-	(Drafted 11th)	(4.4)		Aldon Smith, LB, Missouri	(7)
3.	Anthony Adams, DT, Penn State Andrew Williams, DE, Miami (FL)	(57) (89)		Patrick Willis, LB, Mississippi Joe Staley, T, Central Michigan	(11) (28)	2.	Colin Kaepernick, QB, Nevada (Choice from Denver)	(36)
4.		(124)	ID.	(Choice from New England)	(20)	2.	Choice to Denver	(45)
	Aaron Walker, TE, Florida	(161)		Choice to Indianapolis	(42)		Choice to Jacksonville	(76)
	Arnaz Battle, WR, Notre Dame	(197)	3a.	Jason Hill, WR, Washington State	(76)	3.	Chris Culliver, CB, South Carolina	(80)
7.	Ken Dorsey, QB, Miami (FL)	(241)	30.	Ray McDonald, DE, Florida (Compensatory Choice)	(97)	4	(Choice from Jacksonville) Choice to Denver	(108)
	2004		4a.	Jay Moore, LB, Nebraska	(104)		Kendall Hunter, RB, Oklahoma State	(115)
	(April 24–25, 2004)			(Choice from Washington)		_	(Choice from San Diego)	
	(Drafted Alternately 16–15–14)			Choice to New England Choice to Seattle	(110) (124)		Choice to Denver Daniel Kilgore, G, Appalachian State	(141) (163)
	Choice to Philadelphia Choice to Carolina from Philadelphia			Dashon Goldson, S, Washington	(124)	J.	(Choice from Green Bay)	(103)
	Rashaun Woods, WR, Oklahoma State	(31)		(Choice from NE through Ind.)	` ′		Choice to Green Bay	(174)
	(Choice from Carolina)	` ′	4c.	Joe Cohen, DT, Florida	(135)	6a.	Ronald Johnson, WR, Southern California	(182)
	Justin Smiley, G, Alabama Shawntae Spencer, CB, Pittsburgh	(46)	5.	(Compensatory Choice) Tarell Brown, CB, Texas	(147)	6b	(Choice from Jacksonville) Colin Jones, S, Texas Christian	(190)
20.	(Choice from Philadelphia)	(58)		Thomas Clayton, RB, Kansas State	(186)	ob.	(Choice from Seattle)	(100)
3.	Derrick Hamilton, WR, Clemson	(77)	7.	Choice to Cleveland	(213)		Bruce Miller, FB, Central Florida	(211)
4a.	Isaac Sopoaga, DT, Hawaii	(104)		2008			Choice to Green Bay through Detroit Mike Person, G, Montana State	(231) (239)
1	(Choice from Was. and NE via Chi.) Choice to Chicago			(April 26–27, 2008)		TD.	(Compensatory Choice)	(200)
	Richard Seigler, LB, Oregon State	(127)		(Drafted 7th)		7c.	Curtis Holcomb, CB, Florida A&M	(250)
	(Choice from Carolina)	. /		Choice to New Orleans via New England	(7)		(Compensatory Choice)	
	Choice to Chicago Choice to Green Bay		1.	Kentwan Balmer, DT, North Carolina (Choice from Indianapolis)	(29)		2012	
	Andy Lee, P, Pittsburgh	(188)	2.	Chilo Rachal, G, Southern California	(39)		(April 26–28, 2012)	
	(Choice from Dallas via Green Bay)	(100)	3.	Choice to Chicago			(Drafted 30th)	
6b.	Keith Lewis, S, Oregon	(198)	3.	Reggie Smith, CB, Oklahoma	(75)		A.J. Jenkins, WR, Illinois	(30)
72	(Compensatory Choice) Cody Pickett, QB, Washington	(217)	1	(Choice from Chicago) Cody Wallace, C, Texas A&M	(107)		LaMichael James, RB, Oregon Choice to Indianapolis	(61) (92)
	Christian Ferrara, DT, Syracuse	(226)		Choice Forfeited	(142)		Choice to Miami	(97)
	(Choice from Green Bay)	` ′	6.	Joshua Morgan, WR, Virginia Tech	(174)		(Choice from Indianapolis)	
	2005		7.	Larry Grant, LB, Ohio State	(214)	4.	Choice to Carolina	(103)
	2005 (April 23–24, 2005)			2009		4	(Choice from Miami) Joe Looney, G, Wake Forest	(117)
	(April 23–24, 2003) (Drafted 1st)			(April 25–26, 2009)		٦.	(Choice from Detroit)	(***)
1.	Alex Smith, QB, Utah	(1)		(Drafted 10th)			Choice to Detroit	(125)
2.	David Baas, G/C, Michigan	(33)		Michael Crabtree, WR, Texas Tech	(10)		Darius Fleming, LB, Notre Dame	(165)
	Frank Gore, RB, Miami (FL)	(65) (04)		Choice to Carolina	(43)	oa.	Trenton Robinson, S, Michigan State (Choice from Carolina)	(180)
SD.	Adam Snyder, G, Oregon (Choice from Philadelphia)	(94)		Glen Coffee, RB, Alabama Choice to Carolina	(74) (111)	6.	Choice to Detroit	(196)
					,		(Choice from Miami)	





X)	* * * *			
	Jason Slowey, OL, Western Oregon Cam Johnson, LB, Virginia	(199) (237)		201! (April 30–Ma (Drafted
	2013		1.	Choice to San Diego
	(April 25–27, 2013) (Drafted 31st)		1.	Arik Armstead, DL, Ore
1	Eric Reid, S, Louisiana State	(18)		(Choice from San Diego)
١.	(Choice from Dallas)	(10)		Jaquiski Tartt, S, Samfe Eli Harold, LB, Virginia
1.	Choice to Dallas	(31)		Blake Bell, TE, Oklahoma
2.	Choice to Tennessee	(34)	14.	(Choice from San Diego)
	(Choice from Kansas City)		4b.	Mike Davis, RB, South C
2a.	Cornellius "Tank" Carradine, DT, Florida State	(40)		(Choice from Denver)
2h	(Choice from Tennessee) Vance McDonald, TE, Rice	(55)	4c.	DeAndre Smelter, WR, G
LD.	(Choice from Green Bay)	(00)	5	(Compensatory Choice) Choice to Indianapolis
2.	Choice to Green Bay	(61)		Bradley Pinion, P, Clemson
3.	Choice to Dallas	(74)		(Choice from Indianapoli
0	(Choice from Carolina)	(00)		lan Silberman, OL, Bosto
3.	Corey Lemonier, LB, Auburn (Choice from Green Bay)	(88)	7a.	Trent Brown, OL, Florida
3	Choice to Green Bay	(93)	7	(Choice from Indianapoli
	Quinton Patton, WR, Louisiana Tech	(128)	/.	Choice to Dallas (Choice from Indianapoli
	Marcus Lattimore, RB, South Carolina	(131)	7b.	Busta Anderson, TE, Sou
	(Compensatory Choice)			(Compensatory Choice)
5.	Quinton Dial, DT, Alabama	(157)	l	
c	(Choice from Indianapolis)	(172)		201
υ.	Choice to Green Bay (Choice from Cleveland)	(173)		(April 28–3
6.	Nick Moody, LB, Florida State	(180)		(Drafted
٠.	(Choice from Miami)	()		DeForest Buckner, DL, O Joshua Garnett, G, Stanf
6.	Choice to Green Bay	(216)	I ID.	(Choice from Kansas Cit
_	(Choice from Tennessee)		2.	Choice to Kansas City
	B.J. Daniels, QB, South Florida	(237)		Will Redmond, CB, Missi
/D.	Carter Bykowski, T, Iowa State (Compensatory Choice)	(246)		Choice to Kansas City
7c	Marcus Cooper, CB, Rutgers	(252)	4.	Rashard Robinson, CB, L
	(Compensatory Choice)	(LUL)	50	(Compensatory Choice) Ronald Blair III, DL, Appa
			Ja.	(Choice from San Diego)
	2014 (May 8, 10, 2014)		5b.	John Theus, OL, Georgia
	(May 8–10, 2014) (Drafted 30th)		5c.	Fahn Cooper, OL, Missis
1.	Jimmie Ward, DB, Northern Illinois	(30)	6	(Compensatory Choice) Choice to Kansas City
	Choice to Denver	(56)	0.	(Choice from Dallas)
	(Choice from Kansas City)	()	6a.	Jeff Driskel, QB, Louisia
2.	Carlos Hyde, RB, Ohio State	(57)		(Choice from Denver)
0	(Choice from Miami)	(01)	6b.	Kelvin Taylor, RB, Florida
	Choice to Jacksonville Choice to Miami	(61) (63)		(Compensatory Choice)
۷.	(Choice from Denver)	(00)	bc.	Aaron Burbridge, WR, Mi (Compensatory Choice)
3a.	Marcus Martin, C, Southern California	(70)	7.	Prince Charles Iworah, CB,
	(Choice from Jacksonville)	, ,		(Choice from Kansas City
3b.	Chris Borland, LB, Wisconsin	(77)		
0	(Choice from Tennessee)	(0.4)		201
	Choice to Cleveland Brandon Thomas, G, Clemson	(94) (100)		(April 27–2
JU.	(Compensatoy Choice)	(100)		(Drafted
4a.	Bruce Ellington, WR, South Carolina	(106)		Choice to Chicago
	(Choice from Cleveland)	. ,	ıa.	Solomon Thomas, DL, St (Choice from Chicago)
	Dontae Johnson, CB, North Carolina State	(129)	1b.	Reuben Foster, LB, Alaba
5a.	Aaron Lynch, LB, South Florida	(150)		(Choice from Seattle)
E٢	(Choice from Jacksonville)	(170)		Choice to Seattle
	Keith Reaser, CB, Florida Atlantic Choice to Miami	(170) (171)		Ahkello Witherspoon, CB
٥.	(Choice from Denver)	(171)	3.	Choice to New Orleans
6.	Kenneth Acker, CB, Southern Methodist	(180)	2h	(Choice from Chicago) C.J. Beathard, QB, Iowa
	(Choice from Cleveland)	. ,	JU.	(Choice from Minnesota)
7.	Choice to Denver	(242)	4.	Choice to Minnesota
72	(Choice from New Orleans)	(2/13)		Choice to Seattle

7a. Kaleb Ramsey, DE, Boston College

(Choice from Carolina) 7b. Trey Millard, FB, Oklahoma

	- 🗸		1	
	2015		5a. George Kittle, TE, Iowa (14	
	(April 30-May 2, 2015)		5. Choice to Indianapolis (16	1)
	(Drafted 15th)		(Choice from Washington) 5b. Trent Taylor, WR, Louisiana Tech (17	7)
	Choice to San Diego	(15)	(Choice from Denver)	1)
1.	Arik Armstead, DL, Oregon	(17)	6a. D.J. Jones, DL, Mississippi (19	8)
_	(Choice from San Diego)	(40)	(Choice from Baltimore)	٠,
	Jaquiski Tartt, S, Samford	(46)	6b. Pita Taumoepenu, DL, Utah (20	2)
	Eli Harold, LB, Virginia	(79)	(Choice from Denver)	,
4a.	Blake Bell, TE, Oklahoma (Choice from San Diego)	(117)	7. Choice to Minnesota (21	9)
4h	Mike Davis, RB, South Carolina	(126)	(Choice from Cleveland)	
	(Choice from Denver)	(120)	7. Adrian Colbert, DB, Miami (22	9)
4c.	DeAndre Smelter, WR, Georgia Tech	(132)	(Choice from New Orleans)	
	(Compensatory Choice)	,	2019	
5.	Choice to Indianapolis	(151)	2018 (April 26–28, 2018)	
5.	Bradley Pinion, P, Clemson	(165)	(Drafted 9th)	
0	(Choice from Indianapolis)	(100)	·	9)
	lan Silberman, OL, Boston College	(190)		3)
/a.	Trent Brown, OL, Florida (Choice from Indianapolic via Dallae)	(244)	2. Dante Pettis, WR, Washington (4	
7	(Choice from Indianapolis via Dallas) Choice to Dallas	(246)	(Choice from Washington)	٠,
7.	(Choice from Indianapolis)	(240)	2. Choice to Washington (5	9)
7h.	Busta Anderson, TE, South Carolina	(254)	(Choice from New Orleans)	,
	(Compensatory Choice)	(20.)	3a. Fred Warner, LB, Brigham Young (7	0)
	, ,		(Choice from Chicago)	
	2016			4)
	(April 28–30, 2016)		3b. Tarvarius Moore, CB, Southern Mississippi (9	5)
	(Drafted 7th)		(Choice from New England)	۵)
1a.	DeForest Buckner, DL, Oregon	(7)	4. Choice to Denver (10	
1b.	Joshua Garnett, G, Stanford	(28)	4. Kentavius Street, DL, North Carolina State (12: (Choice from Pittsburgh)	0)
	(Choice from Kansas City)		5. D.J. Reed Jr., DB, Kansas State (14	2)
	Choice to Kansas City	(37)	(Choice from Denver via Washington)	ر2)
	Will Redmond, CB, Mississippi State	(68)	5. Choice to New England (14	.3)
	Choice to Kansas City	(105)	(Choice from New York Jets)	-,
4.	Rashard Robinson, CB, Louisiana State (Compensatory Choice)	(133)	5. Choice to Pittsburgh (14	8)
52	Ronald Blair III, DL, Appalachian State	(142)	6. Marcell Harris, S, Florida (18	4)
Ja.	(Choice from San Diego)	(142)	7a. Jullian Taylor, DT, Temple (22	(3)
5b.	John Theus, OL, Georgia	(145)	(Choice from Tampa Bay via Miami)	
	Fahn Cooper, OL, Mississippi	(174)	7. Choice to Miami (22	
	(Compensatory Choice)	,	7b. Richie James, WR, Middle Tennessee State (24	U)
6.	Choice to Kansas City	(178)	(Choice from Kansas City)	
	(Choice from Dallas)		2019	
6a.	Jeff Driskel, QB, Louisiana Tech	(207)	(April 25–27, 2019)	
	(Choice from Denver)	(0.1.1)	(April 23—21, 2013) (Drafted 2nd)	
6b.	Kelvin Taylor, RB, Florida	(211)		2)
60	(Compensatory Choice) Aaron Burbridge, WR, Michigan State	(213)	2. Deebo Samuel, WR, South Carolina (3	
00.	(Compensatory Choice)	(213)	3. Jalen Hurd, WR, Baylor (6	
7.	Prince Charles Iworah, CB, Western Kentucky	(249)	4. Choice to Cincinnati (10	
	(Choice from Kansas City)	()	4. Mitch Wishnowsky, P, Utah (11	0)
	37		(Choice from Cincinnati)	
	2017		5. Choice to Detroit (14	
	(April 27–29, 2017)		5. Dre Greenlaw, LB, Arkansas (14	8)
	(Drafted 2nd)		(Choice from Denver)	·C)
	Choice to Chicago	(2)	6a. Kaden Smith, TE, Stanford (17 6b. Justin Skule, OL, Vanderbilt (18	
1a.	Solomon Thomas, DL, Stanford	(3)	(Choice from Cincinnati)	J)
41.	(Choice from Chicago)	(04)	6c. Tim Harris Jr., CB, Virginia (19	8)
10.	Reuben Foster, LB, Alabama	(31)	(Choice from Cincinnati)	٠,
2	(Choice from Seattle)	(2.4)	6. Choice to Denver (21	2)
	Choice to Seattle Ahkello Witherspoon, CB, Colorado	(34) (66)	(Compensatory Choice)	,
	Choice to New Orleans	(67)	7. Choice to Kansas City (21	,
٥.	(Choice from Chicago)	(01)	7. Choice to Cleveland (24	3)
3b.	C.J. Beathard, QB, lowa	(104)	(Choice from Kansas City)	
	(Choice from Minnesota)	,		
4.	Choice to Minnesota	(109)		
4.	Choice to Seattle	(111)		
	(Choice from Chicago)			
4.	Joe Williams, RB, Utah	(121)		
4	(Choice from Indianapolis)	(1.40)		
	Choice to Indianapolis	(143)		



(Compensatory Choice)

(243)

(245)



	2020	
	(April 23–25, 2020)	
	(Drafted 31st)	
1.	Choice to Tampa Bay	(13)
	(Choice from Indianapolis)	
1a.	Javon Kinlaw, DT, South Carolina	(14)
46	(Choice from Tampa Bay)	(DE)
ID.	Brandon Aiyuk, WR, Arizona State (Choice from Minnesota)	(25)
1	Choice to Minnesota	(31)
	Choice to Kansas City	(63)
	Choice to Denver	(95)
	Choice to Minnesota	(117)
	(Choice from Tampa Bay)	()
4.	Choice to Denver	(137)
5.	Colton McKivitz, OL, West Virginia	(153)
	(Choice from Miami)	` '
5.	Choice to Washington	(156)
	(Choice from Denver)	
	Choice to Minnesota	(176)
6.	Charlie Woerner, TE, Georgia	(190)
_	(Choice from Philadelphia)	
	Choice to Philadelphia	(210)
7.	Jauan Jennings, WR, Tennessee	(217)
7	(Choice from Detroit)	(0.45)
7.	Choice to Tampa Bay	(245)
	2021	
	(April 29-May 1, 2021)	
	(Drafted 12th)	
1.	, , , ,	(3)
	(Choice from Miami)	(4.0)

	(Drafted 12th)	
1.	Trey Lance, QB, North Dakota State	(3)
	(Choice from Miami)	
1.	Choice to Miami	(12)
	Choice to Las Vegas	(43)
2.	Aaron Banks, OL, Notre Dame	(48)
	(Choice from Las Vegas)	
	Choice to Washington	(74)
3a.	Trey Sermon, RB, Ohio State	(88)
	(Choice from Los Angeles Rams)	
3b.	Ambry Thomas, CB, Michigan	(102)
	(Special Compensatory Choice)	
	Choice to Los Angeles Rams	(117)
4.	Choice to Los Angeles Rams	(121)
	(Choice from Las Vegas)	
5a.	Jaylon Moore, OL, Western Michigan	(155)
5b.		(172)
	(Choice from New Orleans)	
5c.	Talanoa Hufanga, S, Southern California	(180)
	(Compensatory Choice)	
	Elijah Mitchell, RB, Louisiana	(194)
7.	Choice to Las Vegas	(230)
	(Choice from New York Jets)	
7.	Choice to Philadelphia	(240)

