

INTERACTIVE INFORMATION GUIDE

TABLE OF CONTENTS

All Information Within Current Through Games of Feb. 11, 2024

2024 Navy Federal Credit Union NHL Stadium Series	
#NHLStats Pack	
Quick Clicks	5
New Jersey Devils	5
Philadelphia Flyers	6
New York Islanders	6
New York Rangers	7
Outdoor NHL Game Experience (Current Devils, Flyers, Islanders and Rangers)	
Roots of a Rivalry	
By the Numbers	
_,	
History of Outdoor NHL Games	
Complete List of Outdoor NHL Games	
Results, Weather and Attendance	
Attendance Breakdown	
2024 Discover NHL Winter Classic	
2024 Discover NHE Winter Olassic	
2023 Navy Federal Credit Union NHL Stadium Series	
2023 Discover NHL Winter Classic	
2022 Tim Hortons NHL Heritage Classic	
2022 Navy Federal Credit Union NHL Stadium Series	
2022 Discover NHL Winter Classic	
NHL Outdoors at Lake Tahoe (Honda NHL Outdoors Sunday)	
NHL Outdoors at Lake Tahoe (Bridgestone NHL Outdoors Saturday)	
2020 Navy Federal Credit Union NHL Stadium Series	
2020 Bridgestone NHL Winter Classic	
2019 Tim Hortons NHL Heritage Classic	
2019 Coors Light NHL Stadium Series	
2019 Bridgestone NHL Winter Classic	
2018 Coors Light NHL Stadium Series	
2018 Bridgestone NHL Winter Classic	
2017 Scotiabank NHL100 Classic	
2017 Coors Light NHL Stadium Series	
2017 Bridgestone NHL Winter Classic	
2017 Scotiabank NHL Centennial Classic	
2016 Tim Hortons NHL Heritage Classic	
2016 Coors Light NHL Stadium Series (Colorado)	
2016 Coors Light NHL Stadium Series (Minnesota)	
2016 Bridgestone NHL Winter Classic	
2015 Coors Light NHL Stadium Series	
2015 Bridgestone NHL Winter Classic	
2014 Tim Hortons NHL Heritage Classic	
2014 Coors Light NHL Stadium Series (Chicago)	
2014 Coors Light NHL Stadium Series (New York)	
2014 Coors Light NHL Stadium Series (New York)	
2014 Coors Light NHL Stadium Series (Los Angeles)	
2014 Bridgestone NHL Winter Classic	
2012 Bridgestone NHL Winter Classic	
2011 Tim Hortons NHL Heritage Classic	
2011 Bridgestone NHL Winter Classic	
2010 Bridgestone NHL Winter Classic	
2009 Bridgestone NHL Winter Classic	
2008 AMP Energy NHL Winter Classic	
2003 Molson Canadian NHL Heritage Classic	
U	

Outdoor NHL Game Records and Registers

Team Records	
Skater Records	
Goaltender Records	
Skater Register	
Goaltender Register	
Head Coach Register	
Standings and Trends	61
More Information	

Building an Ice Rink for an Outdoor NHL G	ame

STADIUM SERIES NEW JERSEY

* MetLife Stadium, home of the NFL's New York Giants and New York Jets, will play host to more than 130,000 fans within a 24-hour window when the New Jersey Devils, Philadelphia Flyers, New York Islanders and New York Rangers play outdoors at the 2024 Navy Federal Credit Union NHL Stadium Series. The Devils will clash with the Flyers at 8 p.m. ET on Saturday, Feb. 17 (ABC, ESPN+, SN1, TVAS-D), while the Islanders will face off against the Rangers at 3 p.m. ET on Sunday, Feb. 18 (ABC, ESPN+, SN, TVAS).

* There will be plenty at stake with crucial standings points on the line in the 40th and 41st regular-season outdoor games in NHL history. Entering play on Feb. 12, the Rangers and Flyers own the first and third seeds in the Metropolitan Division, while the Islanders (four points back) and Devils (six points back) both sit within six points of the final Wild Card spot in the Eastern Conference.



* The Flyers (1-3-1 in 5 GP) and Rangers (4-0-0 in 4 GP) are no strangers to playing outdoor games, while the Devils (7-3 L vs. NYR at 2014 SS) and Islanders (2-1 L vs. NYR at 2014 SS) are set to compete in their second such contests.

* The Flyers' sixth outdoor game will tie the Penguins (2-3-1) and Blackhawks (1-5-0) for the most by one franchise in NHL history.

* The Rangers have been involved in a one-goal game in three of their four outdoor contests, including a head-to-head meeting with the Islanders at Yankee Stadium in the 2014 Stadium Series. The Rangers can become the first team in NHL history with five wins outdoors.

* The Rangers and Islanders will contest the fourth outdoor game rematch, joining the Maple Leafs-Red Wings (2014 WC and 2017 CC), Flyers-Penguins (2017 SS and 2019 SS) and Bruins-Flyers (2010 WC and 2021 LT).

* This will mark the fifth time the NHL has staged outdoor games on consecutive days:

Jan. 25, 2014: Stadium Series at Dodger Stadium in Los Angeles (ANA 3, LAK 0) Jan. 26, 2014: Stadium Series at Yankee Stadium in New York (NYR 7, NJD 3)

March 1, 2014: Stadium Series at Soldier Field in Chicago (CHI 5, PIT 1) March 2, 2014: Heritage Classic at BC Place in Vancouver (OTT 4, VAN 2)

Jan. 1, 2017: Centennial Classic at Exhibition Stadium in Toronto (TOR 5, DET 4 – OT) Jan. 2, 2017: Winter Classic at Busch Stadium in St. Louis (STL 4, CHI 1)

Feb. 20, 2021: NHL Outdoors at Lake Tahoe (COL 3, VGK 2) Feb. 21, 2021: NHL Outdoors at Lake Tahoe (BOS 7, PHI 3) * MetLife Stadium will join Yankee Stadium (2014) and Edgewood Tahoe Resort (2021) as the third venue to host multiple outdoor NHL games *in the same season*. It will become the sixth venue to host multiple outdoor games *at any point*.

* New Jersey will become the 17th U.S. state to host at least one outdoor NHL game and the seventh to host multiple, joining New York (4: 2008 WC, 2x at 2014 SS, 2018 WC), Pennsylvania (4: 2011 WC, 2012 WC, 2017 SS, 2019 SS), Illinois (2: 2009 WC, 2014 SS), Massachusetts (2: 2010 WC, 2023 WC), Minnesota (2: 2016 SS, 2022 WC) and Nevada (2x at 2021 LT).

* The 2024 Navy Federal Credit Union NHL Stadium Series will see a return of NHL hockey to the Meadowlands, where the Devils contested each of their first 23 seasons after relocating from Colorado. The franchise captured two of its three Stanley Cups on home ice, first doing so at Brendan Byrne Arena during the 1995 postseason and again in 2003, when the venue was renamed Continental Airlines Arena.

* * * *

QUICK CLICKS

- * Stadium Series Hubs: Saturday (NJD-PHI) / Sunday (NYI-NYR)
- * Media Schedule of Events (requires access to Media.NHL.com)
- * #NHLStats Pack
- * Uniforms
- * Saturday (NJD-PHI) Entertainment: Jonas Brothers / The Gaslight Anthem
- * Sunday (NYI-NYR) Entertainment
- * New Amsterdam Vodka NHL PreGame
- * Legacy Projects: <u>NJD</u> / <u>NYI</u>
- * Outdoor NHL Game Results
- * Outdoor NHL Game Standings
- * Outdoor NHL Game Records: Teams / Skaters / Goaltenders
- * Outdoor NHL Game Registers: Skaters / Goaltenders

* * * *



* Brothers **Jack** and **Luke Hughes** are expected to make their outdoor NHL game debuts and become just the second set of siblings to dress in the same outdoor contest (as teammates or otherwise), following **Daniel** and **Henrik Sedin** in the 2014 Heritage Classic (w/ VAN).

* Twenty-year-old **Luke Hughes** can join rare company should he find the scoresheet at MetLife Stadium. Only one defenseman age 20 or younger has collected a point in an outdoor NHL game: **Cody Ceci** (1-0—1 in 2014 HC w/ OTT). In fact, only three players (regardless of position) have collected *multiple points* in that scenario: 19-year-old **Auston Matthews** (2-0—2 in 2017 CC w/ TOR), 20-year-old **Robby Fabbri** (0-2—2 in 2017 WC w/ STL) and 20-year-old **Nathan MacKinnon** (1-1—2 at 2016 SS w/ COL).

* **Tyler Toffoli**'s previous outdoor NHL game appearances came during his tenure with the Kings (3-0—3 in 2 GP; 2015 SS and 2020 SS), which included the League's first outdoor game hat trick, since replicated by **David Pastrnak** (2021 LT w/ BOS). Toffoli's three career outdoor goals sit one shy of Pastrnak (4-1—5 in 3 GP) for the most by any player. Toffoli is one of five players on the Devils' roster with previous outdoor game experience (also **Erik Haula**, **Tomas Nosek**, **Ondrej Palat** and **Brendan Smith**).

* Lindy Ruff (0-0-1), one of five head coaches in NHL history with at least 850 career wins, will eye his first outdoor victory while making his return outside for the first time in 16 years. In his previous outdoor contest behind the bench (w/ BUF), the Sabres fell to the Penguins in a shootout during the 2008 Winter Classic – the League's second outdoor game (and first Winter Classic).

* **Jesper Bratt** ranks first among Devils skaters in assists and points this season and second on the team in goals (as of Feb. 12), which includes one tally against the Flyers (1-0—1 on Dec. 19). Bratt's nine career goals against the Flyers (9-11—20 in 26 GP) are his most against one opponent and one more than the next-closest (8 in 14 GP vs. FLA and in 13 GP vs. TBL), while his 20 career points are his second-most versus one opponent behind his totals against the Sabres (7-16—23 in 23 GP).

* * * * *



* The Flyers are on pace for 96 points in 2023-24 entering play Feb. 12, which would be a 21-point improvement over last season. The Flyers have had a 20-point year-over-year improvement three times in franchise history (similar games played totals in both campaigns): 2006-07 to 2007-08 (+39), 1972-73 to 1973-74 (+27) and 1978-79 to 1979-80 (+21). They reached at least the Conference Finals/Semifinals during the back end of each of those three instances, including Stanley Cup Final appearances in 1974 and 1980.

* General manager **Daniel Briere** skated in two outdoor games during his NHL career, both with the Flyers (2010 WC and 2012 WC). Briere was the first player to attempt a penalty shot in an outdoor game, doing so with 20 seconds remaining in regulation of the 2012 Winter Classic, but was denied by Rangers goaltender **Henrik Lundqvist**, who secured New York's 3-2 victory.

* John Tortorella (1-1-0) is set to serve behind the bench for an outdoor NHL game for the third time, following the 2012 Winter Classic (w/ NYR) and 2014 Heritage Classic (w/ VAN). He can join a list of eight head coaches to win multiple outdoor games: Alain Vigneault (3-1-0), Bruce Boudreau (2-0-0), Michel Therrien (2-0-0), Barry Trotz (2-0-0), Bruce Cassidy (2-1-0), Todd McLellan (2-1-0), Mike Babcock (2-1-1) and Claude Julien (2-2-0).

* **Travis Konecny** leads the Flyers in points entering the 2024 Navy Federal Credit Union NHL Stadium Series and has done so for the franchise in each of the past two seasons (31-30—61 in 2022-23, 16-36—52 in 2021-22). Should he conclude 2023-24 with the most points among his teammates, Konecny will become the third player in Flyers history to lead the category outright in three or more consecutive seasons, following **Bobby Clarke** (6 from 1970-71 – 1975-76) and **Claude Giroux** (4 from 2010-11 – 2013-14).

* Sean Couturier (2-2—4 in 4 GP) has collected all four of his career outdoor points in his previous two appearances, posting 1-1—2 in both the 2019 Stadium Series and 2021 Outdoors at Lake Tahoe. He is one of three players to register multiple points in two consecutive outdoor outings (Tomas Tatar: 2016 SS and 2017 CC, David Pastrnak: 2019 WC and 2021 LT).

* * * *



* **Patrick Roy**, who was hired as the Islanders' head coach on Jan. 21, did not participate in an outdoor NHL game as a goaltender but has coached in one previously: the 2016 Stadium Series, when he and the Avalanche suffered a 5-3 loss to the Red Wings.

* Jean-Gabriel Pageau scored the game-winning goal in his only previous outdoor NHL contest, the NHL100 Classic, which saw him register the game's first tally en route to a 3-0 Senators win (vs. MTL). Pageau can join **Brad Richards** (2) as the second player to score multiple outdoor game-winning goals and become the first to do so in each of his first two such contests.

* **Ilya Sorokin**, the NHL's leader in saves in 2023-24, could make his outdoor debut. Entering play Feb. 12, Sorokin coleads the League with three victories that have required at least 40 saves. Only three goaltenders have made at least 40 saves in an outdoor game: **David Rittich** (43 in 2019 HC), **Jonathan Bernier** (41 in 2014 WC) and **Brian Elliott** (40 in 2019 SS) – all of whom achieved the feat in their first contests outside. Bernier and Elliott are the only two do so in wins.

* Noah Dobson has produced five outings with at least three points in 2023-24 and has collected the second-most points among his teammates this season (entering play Feb. 12). The 24-year-old defenseman enters the 2024 Navy Federal Credit Union NHL Stadium Series after reaching the 50-point mark in a season for the second time (also 13-38—51 in 2021-22) and stands as the sixth defenseman to enter an outdoor game with 50 or more points, following Erik Karlsson (55 in 2014 HC), Roman Josi (53 in 2022 SS), Kris Letang (52 in 2019 SS), John Carlson (50 in 2018 SS) and Victor Hedman (50 in 2022 SS).

* Dobson could become the fourth different defenseman to lead his team in points entering an outdoor NHL game, after **Vince Dunn** (2023 WC w/ SEA), **Roman Josi** (2020 WC and 2022 SS w/ NSH) and **Erik Karlsson** (2013 HC w/ OTT).

* **Brock Nelson**, who earlier this season became the seventh player to skate in 800 career games with the Islanders, opened the scoring for the team during its 2014 Stadium Series matchup with the Rangers. Should he find the back of the net again in the second outdoor rendition of "The Battle of New York," Nelson would become the 10th player to score in each of his first two career appearances outside. Teammate **Jean-Gabriel Pageau**, Devils forward **Erik Haula**, and Flyers teammates **Joel Farabee** and **Rasmus Ristolainen** also can achieve the feat at the 2024 Navy Federal Credit Union NHL Stadium Series.

* Nelson is one of four current Islanders who played for the team during the 2014 Stadium Series (also **Casey Cizikas**, **Cal Clutterbuck** and **Matt Martin**).

* * * * *



* The Rangers' offensive production during their first game at the 2014 Stadium Series (7-3 W at NJD) set or matched several outdoor records, including most goals by one team and most goals by both teams.

* **Peter Laviolette** (0-3-1) is set to appear in his fifth outdoor NHL game, following the 2010 Winter Classic (w/ PHI), 2012 Winter Classic (w/ PHI), 2020 Winter Classic (w/ NSH) and 2023 Stadium Series (w/ WSH). His five such appearances will tie **Joel Quenneville** for the most by a head coach.

* Artemi Panarin shares sixth place in the League in goals and ranks seventh in points entering play Feb. 12 – a stretch that has seen the undrafted, nine-season NHL veteran eclipse the 700-point milestone (including more than 400 w/ NYR). Panarin required the fewest games by a Rangers player to accumulate 400 points with the franchise (310 GP), besting Mark Messier (322 GP) and Brian Leetch (380 GP).

* Adam Fox sits fifth in points per game by defensemen this season (entering play Feb. 12) and will celebrate his 26th birthday during the 2024 Navy Federal Credit Union NHL Stadium Series weekend (Feb. 17). Fox ranks among the top five in assists by U.S.-born defensemen at age 25 or younger, behind only **Phil Housley** (369), **Brian Leetch** (332), **Gary Suter** (268) and **Quinn Hughes** (267).

* Rangers icon **Henrik Lundqvist**, a 2023 Hockey Hall of Fame inductee, owns the NHL records for career outdoor wins (4) and saves (114) by a goaltender.

* * * * *

NHL OUTDOOR GAME EXPERIENCE

Minimum: 1 GP in 2023-24

NEW JERSEY DEVILS (6) Skater HAULA, Erik NOSEK, Tomas PALAT, Ondrej SMITH, Brendan TOFFOLI, Tyler Head Coach RUFF, Lindy	GP 1 1 3 2 GC 1	G 1 0 0 3 W 0	A 2 0 1 0 L 0	P 3 0 1 3 T	+/- 3 E 4 3 OT 1	PIM 0 0 4 0 P% .500	Team(s) MIN 2016 BOS 2023 TBL 2022 DET 2014, E LAK 2015, L Team(s) BUF 2008	DET 2017, NYR 2018 AK 2020
PHILADELPHIA FLYERS (Skater COUTURIER, Sean DESLAURIERS, Nicolas FARABEE, Joel HATHAWAY, Garnet KONECNY, Travis LAUGHTON, Scott RISTOLAINEN, Rasmus SANHEIM, Travis STAAL, Marc WALKER, Sean	12) GP 4 1 1 1 1 2 4 1	G 2 0 1 0 0 0 1 0 1 0	A 2 0 0 0 0 0 1 1 1 0	P 4 0 1 0 0 2 1 2 0	+/- -3 E −2 E E −2 1 −2 6 −1	PIM 2 0 0 0 0 0 0 0 0 0 0 0	MTL 2017 PHI 2021 WSH 2023 PHI 2019 PHI 2019 BUF 2018 PHI 2019, P	HI 2017, PHI 2019, PHI 2021 HI 2021 NYR 2014 (x2), NYR 2018
Goaltender PETERSEN, Cal	GP	W	L	T 01 DNF	o	AA SV%	SO	Team(s) LAK 2020
Head Coach TORTORELLA, John	GC 2	W 1	L 1	т *	OT 0	P% .500 * *	Team(s) NYR 2012, ^v	/AN 2014
	44)							
NEW YORK ISLANDERS (Skater BORTUZZO, Robert CIZIKAS, Casey CLUTTERBUCK, Cal ENGVALL, Pierre MARTIN, Matt NELSON, Brock PAGEAU, Jean-Gabriel PALMIERI, Kyle REILLY, Mike	GP 1 1 1 2 1 1 1 1	G 0 0 0 1 1 0 0	A 0 1 0 0 0 0 1 1	P 0 1 0 1 1 1 1	+/- -2 E E E E E 2 1 E	PIM 0 0 2 5 0 0 4 0	Team(s) PIT 2014 NYI 2014 TOR 2022 NYI 2014, TO NYI 2014, TO NYI 2014 OTT 2017 ANA 2014 MIN 2016	OR 2017
Goaltender VARLAMOV, Semyon	GP 2	W 1	L 1	T OT		AA SV% .51 .917	SO 0	Team(s) WSH 2011, COL 2016
Head Coach ROY, Patrick	GC 1	W 0	L 1	Т 	от 0	P% .000	Team(s) COL 2016	

NEW YORK RANGERS (9)

	(3)						
Skater	GP	G	Α	Р	+/-	PIM	Team(s)
GUSTAFSSON, Erik	3	0	1	1	Е	2	CHI 2019, PHI 2021, WSH 2023
KREIDER, Chris	2	0	0	0	1	0	NYR 2014 (x2)
PANARIN, Artemi	2	0	1	1	-3	2	CHI 2016, CHI 2017
PITLICK, Tyler	1	0	0	0	Е	0	EDM 2016
VESEY, Jimmy	1	0	0	0	Е	0	NYR 2018
WHEELER, Blake	3	0	0	0	-2	0	BOS 2010, WPG 2016, WPG 2019
ZIBANEJAD, Mika	2	0	0	0	-1	0	OTT 2014, NYR 2018
Goaltender	GP	w	L	т от	GA/	A SV%	SO Team(s)
QUICK, Jonathan	3	2	1	() 1.3	.953	0 LAK 2014, LAK 2015, LAK 2020
Head Coach LAVIOLETTE, Peter	GC 4	W 0	L 3	т	OT 1	P% .125	Team(s) PHI 2010, PHI 2012, NSH 2020, WSH 2023

ROOTS OF A RIVALRY

New Jersey Devils vs. Philadelphia Flyers

* The Devils and Flyers have shared the same division in every NHL season since 1982-83, when the Colorado Rockies relocated to the Meadowlands and began play at Brendan Byrne Arena (Patrick: 1982-83 – 1992-93; Atlantic: 1993-94 – 2012-13; Metropolitan: 2013-14 – 2019-20 and 2021-22 – Present; MassMutual East: 2020-21).

* The Flyers have earned 125 regular-season wins against the Devils/Rockies/Scouts franchise (125-109-32 in 266 GP), the franchise's fourth-most against one opponent, while New Jersey's 123 victories against Philadelphia (123-116-27 in 266 GP) are the franchise's second-most versus one team behind only Pittsburgh (127-108-23 in 258 GP).

* Forty-three players have appeared in at least one NHL game for both the Devils and Flyers, with notables on the list including **Jaromir Jagr**, **Sean Burke**, **Wayne Simmonds** and **Valeri Zelepukin**. Jagr is the only player to appear in an outdoor game for both the Devils (2014 SS) and Flyers (2012 WC).

* The two franchises have met in the Stanley Cup Playoffs six times (1978 PRLM, 1995 CF, 2000 CF, 2004 CQF, 2010 CQF and 2012 CSF) – the Devils' second-most against one opponent behind only the Rangers (7x). The Devils' three playoff series wins against the Flyers (3-3) also are tied for their most versus one team (also BOS and NYR).

* Despite the Rockies getting swept in the first postseason meeting between the franchises, the Devils were able to rebound in their next two matchups during the 1995 and 2000 Conference Finals en route to capturing the team's first two championships. In fact, the winner of four of the six all-time postseason series between the franchises has advanced to the Stanley Cup Final.

* Both franchises have been backstopped by legendary goaltenders throughout the years, from **Ron Hextall** and his Conn Smythe Trophy-winning performance for the Flyers during the 1987 Stanley Cup Playoffs to Hockey Hall of Fame member and two-time Stanley Cup champion **Bernie Parent**. In New Jersey, **Martin Brodeur**'s journey to becoming one of the greatest goaltenders in League history as well as the NHL's all-time leader in games played (1,266), wins (691) and shutouts (125) included many of his monumental moments coming against the Flyers.

* * * *

New Yorks Islanders vs. New York Rangers

* The Rangers and New York/Brooklyn Americans battled for NHL supremacy in the state from 1926-27 to 1941-42, until the latter became defunct, but the introduction of the Islanders in 1972-73 officially introduced the "Battle of New York" rivalry we know to this day – sharing the same division for each of the past 51 seasons (East: 1972-73 – 1973-74; Patrick: 1974-75 – 1992-93; Atlantic: 1993-94 – 2012-13; Metropolitan: 2013-14 – 2019-20 and 2021-22 – Present; MassMutual East: 2020-21).

* The Islanders have earned 135 regular-season wins against the Rangers, their second-most versus one opponent behind only the Devils (147). Their eight postseason series against the Rangers (5-3) – who also were the franchise's first opponent in the Stanley Cup Playoffs (1975 PRLM) – are tied for the team's most against one opponent (also WSH: 6-2).

* The Rangers also have earned 135 regular-season wins against the Islanders, their third-most *against a non-Original Six opponent* behind the Flyers (143) and Penguins (138). Despite only three all-time postseason series wins against their 2024 Navy Federal Credit Union NHL Stadium Series foe, the Rangers' eight playoff matchups against the Islanders are the tied for the franchise's third-most versus a non-Original Six team behind the Flyers (11; 5-6) and Capitals (9; 5-4).

* Seventy-seven players have appeared in at least one game for both the Islanders and Rangers, including notables such as **Pat LaFontaine**, **Ray Ferraro**, **Kevin Weekes** and **Mathieu Schneider**.

* The 1979 Semifinals was the first series between the Islanders and Rangers to feature the complete combination of **Mike Bossy**, **Clark Gillies**, **Denis Potvin**, **Billy Smith** and **Bryan Trottier** on the Islanders' roster – cornerstones of the franchise for years to come. It was the Rangers, however, who survived a six-game series (that featured three consecutive one-goal contests to close out the matchup) en route to their second berth in the Stanley Cup Final during the NHL's expansion era (also 1972).

* An Islanders dynasty would begin the following year in 1980 as the team captured its first of four consecutive Stanley Cups and witnessed the first of five straight appearances in the Final. The stretch saw the Islanders eliminate the Rangers from the postseason in four of those five years (1981 SF, 1982 DF, 1983 DF and 1984 DSF), spawning the birth of the infamous "1940" chant used to serenade Rangers fans – the year of the franchise's last championship at that point.

* **Mark Messier**, **Brian Leetch** and **Adam Graves** would bring an end to the chant exactly 10 years after that 1984 series, capping off their 1994 Stanley Cup by defeating the Canucks in seven games in the Final. The Rangers' championship run began with a sweep of the Islanders in the 1994 Conference Quarterfinals – a series that featured convincing 6-0, 6-0, 5-1 and 5-2 victories.

* * * * *

BY THE NUMBERS

- **1,954,366** Total attendance of outdoor NHL games entering the 2024 Navy Federal Credit Union NHL Stadium Series. Outdoor attendance will exceed 2 million at the conclusion of the weekend.
 - 82,500 Seating capacity of MetLife Stadium, the largest of any NFL stadium.
 - 65 Warmest temperature recorded, in degrees Fahrenheit (18°C), for an outdoor NHL game (2016 SS, DET at COL).
 - **48** MetLife Stadium hosted Super Bowl XLVIII, when the Seattle Seahawks won their first championship (against the Denver Broncos).
 - **41** The 2024 Navy Federal Credit Union NHL Stadium Series marks the final two of four outdoor games this season, bringing the League's all-time total to 41.
 - 25 Outdoor NHL games played in football venues, including the 2024 Navy Federal Credit Union NHL Stadium Series. The 16 others have taken place in in baseball parks (13), atop a golf course (2 GP) and at a soccer stadium (1 GP).
 - 22 Wins by the team that scores first in 39 outdoor NHL games to date (22-12-5).
 - 20 Wins by the designated home team in 39 outdoor NHL games to date (20-16-3). Designated road teams are 19-16-4.
 - **19** Comeback wins in 39 outdoor NHL games to date, nearly half. That includes six multi-goal comeback wins and eight wins by a team that faced any third-period deficit.

- 16 MetLife Stadium will be one of 16 locations in Canada, Mexico and the U.S. that will play host to the 2026 FIFA World Cup. It is the first World Cup tournament to be hosted by three nations and the first to include 48 teams.
- **15** Outdoor NHL games decided by a one-goal margin to date. An additional 10 have been a multi-goal margin that included an empty-net tally (25 of 39, 64.1%).
- **13** Combined Stanley Cups among the Islanders (4), Rangers (4), Devils (3) and Flyers (2).
- 10 Years since the last outdoor meeting between the Islanders and Rangers during the 2014 Stadium Series at Yankee Stadium. Five players who skated in that contest still remain with their respective teams – the Islanders' quartet of Casey Cizikas, Cal Clutterbuck, Matt Martin and Brock Nelson, and the Rangers' Chris Kreider.
- 7 Outdoor NHL games that have required overtime to date (5 decided in OT, 2 in SO).
- **5** Combined Super Bowl victories by the New York Giants (4) and New York Jets (1).
- 4 Outdoor games during the 2023-24 NHL season, the third campaign to feature at least four such contests after 2013-14 (6) and 2016-17 (4).
- 3 Most points scored by a rookie in an outdoor NHL game, achieved by **Connor Brown** (2017 CC w/ TOR) and **Anthony Mantha** (2017 CC w/ DET).
- -6 Coldest temperature recorded, in degrees Fahrenheit (-21°C), for an outdoor NHL game (2022 WC, STL at MIN).

LIST OF OUTDOOR NHL GAMES 2024 Navy Federal Credit Union NHL Stadium Series in Red/Italics

Date	Location	Venue	Final Score					GWG	Time	Attend.	Temp.
Feb. 18, 2024 [†]	East Rutherford, N.J.		NY Rangers		at	NY Islanders					
Feb. 17, 2024 [†]	East Rutherford, N.J.		Philadelphia		at	New Jersey					
Jan. 1, 2024*	Seattle, Wash.	T-Mobile Park	Vegas	0	at	Seattle	3	E. Tolvanen	4:50 (1st)	47,313	46°F/8°C
Oct. 29, 2023^	Edmonton, Alta.	Commonwealth Stadium	Calgary	2	at	Edmonton	5	E. Bouchard	16:06 (1st)	55,411	37°F/3°C
Feb. 18, 2023†	Raleigh, N.C.	Carter-Finley Stadium	Washington	1	at	Carolina	4	P. Stastny	5:47 (2nd)	56,961	44°F/6°C
Jan. 2, 2023*	Boston, Mass.	Fenway Park	Pittsburgh	1	at	Boston	2	J. DeBrusk	17:36 (3rd)	39,243	51°F/11°C
March 13, 2022^	Hamilton, Ont.	Tim Hortons Field	Toronto	2	at	Buffalo	5	V. Hinostroza	5:16 (3rd)	26,119	29°F/-2°C
Feb. 26, 2022†	Nashville, Tenn.	Nissan Stadium	Tampa Bay	3	at	Nashville	2	S. Stamkos	11:31 (3rd)	68,619	40°F/4°C
Jan. 1, 2022*	Minneapolis, Minn.	Target Field	St. Louis	6	at	Minnesota	4	J. Kyrou	17:58 (2nd)	38,619	-6°F/-21°C
Feb. 21, 2021§	Stateline, Nev.	Edgewood Tahoe Resort	Philadelphia	3	at	Boston	7	C. Coyle	16:14 (2nd)		42°F/6°C
Feb. 20, 2021§	Stateline, Nev.	Edgewood Tahoe Resort	Vegas	2	at	Colorado	3	D. Toews	13:11 (3rd)		34°F/1°C
Feb. 15, 2020 [†]	Colorado Springs, Colo.	Falcon Stadium	Los Angeles	3	at	Colorado	1	T. Toffoli	19:05 (3rd)	43,574	33°F/1°C
Jan. 1, 2020*	Dallas, Texas	Cotton Bowl Stadium	Nashville	2	at	Dallas	4	A. Radulov	5:06 (3rd)	85,630	55°F/13°C
Oct. 26, 2019^	Regina, Sask.	Mosaic Stadium	Calgary	1	at	Winnipeg	2	B. Little	3:04 (OT)	33,518	27°F/-3°C
Feb. 23, 2019 [†]	Philadelphia, Pa.	Lincoln Financial Field	Pittsburgh	3	at	Philadelphia	4	C. Giroux	1:59 (OT)	69,620	41°F/5°C
Jan. 1, 2019*	South Bend, Ind.	Notre Dame Stadium	Boston	4	at	Chicago	2	S. Kuraly	10:20 (3rd)	76,126	36°F/2°C
March 3, 2018 [†]	Annapolis, Md.	Navy-Marine Corps Stadium	Toronto	2	at	Washington	5	N. Backstrom	16:20 (1st)	29,516	42°F/6°C
Jan. 1, 2018*	New York, N.Y.	Citi Field	NY Rangers	3	at	Buffalo	2	J. Miller	2:43 (OT)	41,821	21°F/-6°C
Dec. 16, 2017∞	Ottawa, Ont.	Lansdowne Park	Montreal	0	at	Ottawa	3	J. Pageau	14:55 (2nd)	33,959	13ºF/-11ºC
Feb. 25, 2017 [†]	Pittsburgh, Pa.	Heinz Field	Philadelphia	2	at	Pittsburgh	4	M. Cullen	1:50 (3rd)	67,318	36°F/2°C
Jan. 2, 2017*	St. Louis, Mo.	Busch Stadium	Chicago	1	at	St. Louis	4	V. Tarasenko	12:05 (3rd)	46,556	46°F/8°C
Jan. 1, 2017°	Toronto, Ont.	Exhibition Stadium	Detroit	4	at	Toronto	5	A. Matthews	3:40 (OT)	40,148	37°F/3°C
Oct. 23, 2016^	Winnipeg, Man.	Investors Group Field	Edmonton	3	at	Winnipeg	0	M. Letestu	9:24 (2nd)	33,240	50°F/10°C
Feb. 27, 2016 [†]	Denver, Colo.	Coors Field	Detroit	5	at	Colorado	3	B. Richards	19:00 (3rd)	50,095	65°F/18°C
Feb. 21, 2016 [†]	Minneapolis, Minn.	TCF Bank Stadium	Chicago	1	at	Minnesota	6	T. Vanek	7:10 (1st)	50,426	35°F/2°C
Jan. 1, 2016*	Foxborough, Mass.	Gillette Stadium	Montreal	5	at	Boston	1	P. Byron	2:00 (2nd)	67,246	41°F/5°C
Feb. 21, 2015 [†]	Santa Clara, Calif.	Levi's Stadium	Los Angeles	2	at	San Jose	1	M. Gaborik	4:04 (3rd)	70,205	57°F/14°C
Jan. 1, 2015*	Washington, D.C.	Nationals Park	Chicago	2	at	Washington	3	T. Brouwer	19:47 (3rd)	42,832	43°F/6°C
March 2, 2014^	Vancouver, B.C.	BC Place	Ottawa	4	at	Vancouver	2	C. Ceci	10:11 (2nd)	54,194	37ºF/3ºC
March 1, 2014 [†]	Chicago, III.	Soldier Field	Pittsburgh	1	at	Chicago	5	J. Toews	10:47 (2nd)	62,921	17ºF/-8ºC
Jan. 29, 2014 [†]	New York, N.Y.	Yankee Stadium	NY Rangers	2	at	NY Islanders	1	D. Carcillo	4:36 (3rd)	50,027	22ºF/-6ºC
Jan. 26, 2014 [†]	New York, N.Y.	Yankee Stadium	NY Rangers	7	at	New Jersey	3	M. Zuccarello	12:44 (2nd)	50,105	25ºF/-4ºC
Jan. 25, 2014 [†]	Los Angeles, Calif.	Dodger Stadium	Anaheim	3	at	Los Angeles	0	C. Perry	2:45 (1st)	54,099	62ºF/17ºC
Jan. 1, 2014*	Ann Arbor, Mich.	Michigan Stadium	Toronto	3	at	Detroit	2	T. Bozak	SO	105,491	13ºF/-11ºC
Jan. 2, 2012*	Philadelphia, Pa.	Citizens Bank Park	NY Rangers	3	at	Philadelphia	2	B. Richards	5:21 (3rd)	46,967	41ºF/5ºC
Feb. 20, 2011^	Calgary, Alta.	McMahon Stadium	Montreal	0	at	Calgary	4	R. Bourque	8:09 (1st)	41,022	18ºF/-8ºC
Jan. 1, 2011*	Pittsburgh, Pa.	Heinz Field	Washington	3	at	Pittsburgh	1	E. Fehr	14:45 (2nd)	68,111	50°F/10°C
Jan. 1, 2010*	Boston, Mass.	Fenway Park	Philadelphia	1	at	Boston	2	M. Sturm	1:57 (OT)	38,112	35°F/2°C
Jan. 1, 2009*	Chicago, III.	Wrigley Field	Detroit	6	at	Chicago	4	B. Rafalski	3:07 (3rd)	40,818	32ºF/0ºC
Jan. 1, 2008*	Orchard Park, N.Y.	Ralph Wilson Stadium	Pittsburgh	2	at	Buffalo	1	S. Crosby	SO	71,217	33ºF/1ºC
Nov. 22, 2003^	Edmonton, Alta.	Commonwealth Stadium	Montreal	4	at	Edmonton	3	R. Zednik	14:18 (3rd)	57,167	0°F/-18°C
,	,						-		- ()	- , -	

° Centennial Classic ^ Heritage Classic ∞ NHL100 Classic [§] Outdoors at Lake Tahoe [†] Stadium Series ^{*} Winter Classic

RESULTS, WEATHER AND ATTENDANCE FOR OUTDOOR NHL GAMES

2024 Discover NHL Winter Classic

Jan. 1, 2024 T-Mobile Park, Seattle, Wash. Vegas Golden Knights 0 at Seattle Kraken 3 Weather at Puck Drop: 46°F/8°C, cloudy w/ breaks of sun Attendance: 47,313

2023 Tim Hortons NHL Heritage Classic

Oct. 29, 2023 Commonwealth Stadium, Edmonton, Alta. Calgary Flames 2 at Edmonton Oilers 5 Weather at Puck Drop: 37°F/3°C, clear Attendance: 55,411

2023 Navy Federal Credit Union NHL Stadium Series

Feb. 18, 2023 Carter-Finley Stadium, Raleigh, N.C. Washington Capitals 1 at Carolina Hurricanes 4 Weather at Puck Drop: 44°F/6°C, clear Attendance: 56,961

2023 Discover NHL Winter Classic

Jan. 2, 2023 Fenway Park, Boston, Mass. Pittsburgh Penguins 1 at Boston Bruins 2 Weather at Puck Drop: 51°F/11°C, mostly cloudy Attendance: 39,243

2022 Tim Hortons NHL Heritage Classic

March 13, 2022 Tim Hortons Field, Hamilton, Ont. Toronto Maple Leafs 2 at Buffalo Sabres 5 Weather at Puck Drop: 29°F/-2°C, snow, windy Attendance: 26,119

2022 Navy Federal Credit Union NHL Stadium Series

Feb. 26, 2022 Nissan Stadium, Nashville, Tenn. Tampa Bay Lightning 3 at Nashville Predators 2 Weather at Puck Drop: 40°F/4°C, partly cloudy Attendance: 68,619

2022 Discover NHL Winter Classic

Jan. 1, 2022 Target Field, Minneapolis, Minn. St. Louis Blues 6 at Minnesota Wild 4 Weather at Puck Drop: -6°F/-21°C, frigid, intermittent clouds Attendance: 38,619

NHL Outdoors at Lake Tahoe

Feb. 21, 2021 Edgewood Tahoe Resort, Stateline, Nev. Philadelphia Flyers 3 at Boston Bruins 7 Weather at Puck Drop: 42°F/6°C, sunny Attendance: *No fans permitted due to COVID-19 pandemic*

NHL Outdoors at Lake Tahoe

Feb. 20, 2021 Edgewood Tahoe Resort, Stateline, Nev. Vegas Golden Knights 2 at Colorado Avalanche 3 Weather at Puck Drop: 34°F/1°C, sunny Attendance: *No fans permitted due to COVID-19 pandemic*

2020 Navy Federal Credit Union NHL Stadium Series

Feb. 15, 2020 Falcon Stadium, Colorado Springs, Colo. Los Angeles Kings 3 at Colorado Avalanche 1 Weather at Puck Drop: 33°F/1°C, breezy Attendance: 43,574

2020 Bridgestone NHL Winter Classic

Jan. 1, 2020 Cotton Bowl Stadium, Dallas, Texas Nashville Predators 2 at Dallas Stars 4 Weather at Puck Drop: 55°F/13°C, overcast Attendance: 85,630

2019 Tim Hortons NHL Heritage Classic

Oct. 26, 2019 Mosaic Stadium, Regina, Sask. Calgary Flames 1 at Winnipeg Jets 2 (OT) Weather at Puck Drop: 27°F/-3°C, flurries Attendance: 33,518

2019 Coors Light NHL Stadium Series

Feb. 23, 2019 Lincoln Financial Field, Philadelphia, Pa. Pittsburgh Penguins 3 at Philadelphia Flyers 4 (OT) Weather at Puck Drop: 41°F/5°C, drizzle Attendance: 69,620

2019 Bridgestone NHL Winter Classic

Jan. 1, 2019 Notre Dame Stadium, South Bend, Ind. Boston Bruins 4 at Chicago Blackhawks 2 Weather at Puck Drop: 36°F/2°C, cloudy Attendance: 76,126

2018 Coors Light NHL Stadium Series

March 3, 2018 Navy-Marine Corps Memorial Stadium, Annapolis, Md. Toronto Maple Leafs 2 at Washington Capitals 5 Weather at Puck Drop: 42°F/6°C, windy Attendance: 29,516

2018 Bridgestone NHL Winter Classic

Jan. 1, 2018 Citi Field, New York, N.Y. New York Rangers 3 at Buffalo Sabres 2 (OT) Weather at Puck Drop: 21°F/-6°C, sunny, windy Attendance: 41,821

2017 Scotiabank NHL100 Classic

Dec. 16, 2017 Lansdowne Park, Ottawa, Ont. Montreal Canadiens 0 at Ottawa Senators 3 Weather at Puck Drop: 13°F/-11°C, windy Attendance: 33,959

2017 Coors Light NHL Stadium Series

Feb. 25, 2017 Heinz Field, Pittsburgh, Pa. Philadelphia Flyers 2 at Pittsburgh Penguins 4 Weather at Puck Drop: 36°F/2°C, windy Attendance: 67,318

2017 Bridgestone NHL Winter Classic

Jan. 2, 2017 Busch Stadium, St. Louis, Mo. Chicago Blackhawks 1 at St. Louis Blues 4 Weather at Puck Drop: 46°F/8°C, mist Attendance: 46,556

2017 Scotiabank NHL Centennial Classic

Jan. 1, 2017 Exhibition Stadium, Toronto, Ont. Detroit Red Wings 4 at Toronto Maple Leafs 5 (OT) Weather at Puck Drop: 37°F/3°C, sunny Attendance: 40,148

2016 Tim Hortons NHL Heritage Classic

Oct. 23, 2016 Investors Group Field, Winnipeg, Man. Edmonton Oilers 3 at Winnipeg Jets 0 Weather at Puck Drop: 50°F/10°C, sunny Attendance: 33,240

2016 Coors Light NHL Stadium Series

Feb. 27, 2016 Coors Field, Denver, Colo. Detroit Red Wings 5 at Colorado Avalanche 3 Weather at Puck Drop: 65°F/18°C, clear Attendance: 50,095

2016 Coors Light NHL Stadium Series

Feb. 21, 2016 TCF Bank Stadium, Minneapolis, Minn. Chicago Blackhawks 1 at Minnesota Wild 6 Weather at Puck Drop: 35°F/2°C, cloudy Attendance: 50,426

2016 Bridgestone NHL Winter Classic

Jan. 1, 2016 Gillette Stadium, Foxborough, Mass. Montreal Canadiens 5 at Boston Bruins 1 Weather at Puck Drop: 41°F/5°C, cloudy, light winds Attendance: 67,246

2015 Coors Light NHL Stadium Series

Feb. 21, 2015 Levi's Stadium, Santa Clara, Calif. Los Angeles Kings 2 at San Jose Sharks 1 Weather at Puck Drop: 57°F/14°C, fair Attendance: 70,205

2015 Bridgestone NHL Winter Classic

Jan. 1, 2015 Nationals Park, Washington, D.C. Chicago Blackhawks 2 at Washington Capitals 3 Weather at Puck Drop: 43°F/6°C, sunny Attendance: 42,832

2014 Tim Hortons NHL Heritage Classic

March 2, 2014 BC Place, Vancouver, B.C. Ottawa Senators 4 at Vancouver Canucks 2 Weather at Puck Drop: 37°F/3°C* Attendance: 54,194 * Venue's roof was closed due to rain

2014 Coors Light NHL Stadium Series

March 1, 2014 Soldier Field, Chicago, III. Pittsburgh Penguins 1 at Chicago Blackhawks 5 Weather at Puck Drop: 17°F/-8°C, snow, swirling wind Attendance: 62,921

2014 Coors Light NHL Stadium Series

Jan. 29, 2014 Yankee Stadium, New York, N.Y. New York Rangers 2 at New York Islanders 1 Weather at Puck Drop: 22°F/-6°C, clear Attendance: 50,027

2014 Coors Light NHL Stadium Series

Jan. 26, 2014 Yankee Stadium, New York, N.Y. New York Rangers 7 at New Jersey Devils 3 Weather at Puck Drop: 25°F/-4°C, partly cloudy Attendance: 50,105

2014 Coors Light NHL Stadium Series

Jan. 25, 2014 Dodger Stadium, Los Angeles, Calif. Anaheim Ducks 3 at Los Angeles Kings 0 Weather at Puck Drop: 62°F/17°C, clear Attendance: 54,099

2014 Bridgestone NHL Winter Classic

Jan. 1, 2014 Michigan Stadium, Ann Arbor, Mich. Toronto Maple Leafs 3 at Detroit Red Wings 2 (SO) Weather at Puck Drop: 13°F/-11°C, snow, swirling wind Attendance: 105,491

2012 Bridgestone NHL Winter Classic

Jan. 2, 2012 Citizens Bank Park, Philadelphia, Pa. New York Rangers 3 at Philadelphia Flyers 2 Weather at Puck Drop: 41°F/5°C, partly cloudy Attendance: 46,967

2011 Tim Hortons NHL Heritage Classic

Feb. 20, 2011 McMahon Stadium, Calgary, Alta. Montreal Canadiens 0 at Calgary Flames 4 Weather at Puck Drop: 18°F/-8°C, clear, wind Attendance: 41,022

2011 Bridgestone NHL Winter Classic

Jan. 1, 2011 Heinz Field, Pittsburgh, Pa. Washington Capitals 3 at Pittsburgh Penguins 1 Weather at Puck Drop: 50°F/10°C, overcast, light rain Attendance: 68,111

2010 Bridgestone NHL Winter Classic

Jan. 1, 2010 Fenway Park, Boston, Mass. Philadelphia Flyers 1 at Boston Bruins 2 (OT) Weather at Puck Drop: 35°F/2°C, overcast Attendance: 38,112

2009 Bridgestone NHL Winter Classic

Jan. 1, 2009 Wrigley Field, Chicago, III. Detroit Red Wings 6 at Chicago Blackhawks 4 Weather at Puck Drop: 32°F/0°C, overcast, swirling wind Attendance: 40,818

2008 AMP Energy NHL Winter Classic

Jan. 1, 2008 Ralph Wilson Stadium, Orchard Park, N.Y. Pittsburgh Penguins 2 at Buffalo Sabres 1 (SO) Weather at Puck Drop: 33°F/1°C, flurries Attendance: 71,217

2003 Molson Canadian NHL Heritage Classic

Nov. 22, 2003 Commonwealth Stadium, Edmonton, Alta. Montreal Canadiens 4 at Edmonton Oilers 3 Weather at Puck Drop: 0°F/-18°C, clear, severe wind chill Attendance: 57,167

OUTDOOR NHL GAME ATTENDANCE BREAKDOWN

Total Attendance by Game Type

Centennial Classic (1): 40,148 Heritage Classic (7): 300,671 NHL100 Classic (1): 33,959 Outdoors at Lake Tahoe (2): ---Stadium Series (13): 723,486 Winter Classic (15): 856,102 Overall (39): 1,954,366

Average Attendance by Game Type

Centennial Classic (1): 40,148 Heritage Classic (7): 42,953 NHL100 Classic (1): 33,959 Outdoors at Lake Tahoe (2): ---Stadium Series (13): 55,653 <u>Winter Classic (15): 57,073</u> **Overall (39): 52,821*** * Does not include Outdoors at Lake Tahoe (no fans permitted due to COVID-19 pandemic)

* * * * *

ATTENDANCE BY GAME TYPE

Date	Outdoor Game	Host City		ttendance
<u>Jan. 1, 2017</u>	Centennial Classic	Toronto, Ont.	Exhibition Stadium	40,148
Nov. 22, 2003	Heritage Classic	Edmonton, Alta.	Commonwealth Stadium	57,167
Feb. 20, 2011	Heritage Classic	Calgary, Alta.	McMahon Stadium	41,022
March 2, 2014	Heritage Classic	Vancouver, B.C.	BC Place	54,194
Oct. 23, 2016	Heritage Classic	Winnipeg, Man.	Investors Group Field	33,240
Oct. 26, 2019	Heritage Classic	Regina, Sask.	Mosaic Stadium	33,518
March 13, 2022	Heritage Classic	Hamilton, Ont.	Tim Hortons Field	26,119
<u>Oct. 29, 2023</u>	Heritage Classic	Edmonton, Alta.	Commonwealth Stadium	<u>55,411</u>
Dec. 16, 2017	NHL100 Classic	Ottawa, Ont.	Lansdowne Park	<u>33,959</u>
Feb. 20, 2021	Outdoors at Lake Tahoe	Stateline, Nev.	Edgewood Tahoe Resort	
Feb. 21, 2021	Outdoors at Lake Tahoe	Stateline, Nev.	Edgewood Tahoe Resort	
Jan. 25, 2014	Stadium Series	Los Angeles, Calif.	Dodger Stadium	54,099
Jan. 26, 2014	Stadium Series	New York, N.Y.	Yankee Stadium	50,105
Jan. 29, 2014	Stadium Series	New York, N.Y.	Yankee Stadium	50,027
March 1, 2014	Stadium Series	Chicago, III.	Soldier Field	62,921
Feb. 21, 2015	Stadium Series	Santa Clara, Calif.	Levi's Stadium	70,205
Feb. 21, 2016	Stadium Series	Minneapolis, Minn.	TCF Bank Stadium	50,426
Feb. 27, 2016	Stadium Series	Denver, Colo.	Coors Field	50,095
Feb. 25, 2017	Stadium Series	Pittsburgh, Pa.	Heinz Field	67,318
March 3, 2018	Stadium Series	Annapolis, Md.	Navy-Marine Corps Memorial Stadiur	n 29,516
Feb. 23, 2019	Stadium Series	Philadelphia, Pa.	Lincoln Financial Field	69,620
Feb. 15, 2020	Stadium Series	Colorado Springs, Colo.	Falcon Stadium	43,574
Feb. 26, 2022	Stadium Series	Nashville, Tenn.	Nissan Stadium	68,619
Feb. 18, 2023	Stadium Series	Raleigh, N.C.	Carter-Finley Stadium	56,961
Jan. 1, 2008	Winter Classic	Orchard Park, N.Y.	Ralph Wilson Stadium	71,217
Jan. 1, 2009	Winter Classic	Chicago, III.	Wrigley Field	40,818
Jan. 1, 2010	Winter Classic	Boston, Mass.	Fenway Park	38,112
Jan. 1, 2011	Winter Classic	Pittsburgh, Pa.	Heinz Field	68,111
Jan. 2, 2012	Winter Classic	Philadelphia, Pa.	Citizens Bank Park	46,967
Jan. 1, 2014	Winter Classic	Ann Arbor, Mich.	Michigan Stadium	105,491
Jan. 1, 2015	Winter Classic	Washington, D.C.	Nationals Park	42,832
Jan. 1, 2016	Winter Classic	Foxborough, Mass.	Gillette Stadium	67,246
Jan. 2, 2017	Winter Classic	St. Louis, Mo.	Busch Stadium	46,556
Jan. 1, 2018	Winter Classic	New York, N.Y.	Citi Field	41,821
Jan. 1, 2019	Winter Classic	South Bend, Ind.	Notre Dame Stadium	76,126
Jan. 1, 2020	Winter Classic	Dallas, Texas	Cotton Bowl Stadium	85,630
Jan. 1, 2022	Winter Classic	Minneapolis, Minn.	Target Field	38,619
Jan. 2, 2023	Winter Classic	Boston, Mass.	Fenway Park	39,243
Jan. 1, 2024	Winter Classic	Seattle, Wash.	T-Mobile Park	47,313
Total				1,954,366

* * * * *

ATTENDANCE IN DESCENDING ORDER

Date	Outdoor Game	Host City	Host Venue	Attendance
Jan. 1, 2014	Winter Classic	Ann Arbor, Mich.	Michigan Stadium	105,491
Jan. 1, 2020	Winter Classic	Dallas, Texas	Cotton Bowl Stadium	85,630
Jan. 1, 2019	Winter Classic	South Bend, Ind.	Notre Dame Stadium	76,126
Jan. 1, 2008	Winter Classic	Orchard Park, N.Y.	Ralph Wilson Stadium	71,217
Feb. 21, 2015	Stadium Series	Santa Clara, Calif.	Levi's Stadium	70,205
Feb. 23, 2019	Stadium Series	Philadelphia, Pa.	Lincoln Financial Field	69,620
Feb. 26, 2022	Stadium Series	Nashville, Tenn.	Nissan Stadium	68,619
Jan. 1, 2011	Winter Classic	Pittsburgh, Pa.	Heinz Field	68,111
Feb. 25, 2017	Stadium Series	Pittsburgh, Pa.	Heinz Field	67,318
Jan. 1, 2016	Winter Classic	Foxborough, Mass.	Gillette Stadium	67,246
March 1, 2014	Stadium Series	Chicago, III.	Soldier Field	62,921
Nov. 22, 2003	Heritage Classic	Edmonton, Alta.	Commonwealth Stadium	57,167
Feb. 18, 2023	Stadium Series	Raleigh, N.C.	Carter-Finley Stadium	56,961
Oct. 29, 2023	Heritage Classic	Edmonton, Alta.	Commonwealth Stadium	55,411
March 2, 2014	Heritage Classic	Vancouver, B.C.	BC Place	54,194
Jan. 25, 2014	Stadium Series	Los Angeles, Calif.	Dodger Stadium	54,099
Feb. 21, 2016	Stadium Series	Minneapolis, Minn.	TCF Bank Stadium	50,426
Jan. 26, 2014	Stadium Series	New York, N.Y.	Yankee Stadium	50,420 50,105
Feb. 27, 2016	Stadium Series	Denver, Colo.	Coors Field	50,095
Jan. 29, 2014	Stadium Series	New York, N.Y.	Yankee Stadium	50,035 50,027
Jan. 1, 2024	Winter Classic	Seattle, Wash.	T-Mobile Park	47,313
Jan. 2, 2012	Winter Classic	Philadelphia, Pa.	Citizens Bank Park	46,967
Jan. 2, 2017	Winter Classic	St. Louis, Mo.	Busch Stadium	46,556
Feb. 15, 2020	Stadium Series	Colorado Springs, Colo.	Falcon Stadium	43,574
Jan. 1, 2015	Winter Classic	Washington, D.C.	Nationals Park	42,832
Jan. 1, 2018	Winter Classic	New York, N.Y.	Citi Field	41,821
Feb. 20, 2011	Heritage Classic	Calgary, Alta.	McMahon Stadium	41,022
Jan. 1, 2009	Winter Classic	Chicago, III.	Wrigley Field	40,818
Jan. 1, 2009	Centennial Classic	Toronto, Ont.	Exhibition Stadium	40,018
Jan. 2, 2023	Winter Classic	Boston, Mass.	Fenway Park	39,243
Jan. 1, 2022	Winter Classic	Minneapolis, Minn.	Target Field	38,619
Jan. 1, 2010	Winter Classic	Boston, Mass.	Fenway Park	38,112
Dec. 16, 2017	NHL100 Classic	Ottawa, Ont.	Lansdowne Park	33,959
Oct. 26, 2019	Heritage Classic	Regina, Sask.	Mosaic Stadium	33,518
Oct. 23, 2019	Heritage Classic	Winnipeg, Man.	Investors Group Field	33,240
March 3, 2018	Stadium Series	Annapolis, Md.	Navy-Marine Corps Memorial Stadiu	
March 13, 2018	Heritage Classic	Hamilton, Ont.	Tim Hortons Field	26,119
Feb. 20, 2021	Outdoors at Lake Tahoe	Stateline, Nev.	Edgewood Tahoe Resort	20,119
Feb. 20, 2021 Feb. 21, 2021	Outdoors at Lake Tahoe	Stateline, Nev.	Edgewood Tahoe Resort	
Total				1,954,366

Total

1,954,366

HISTORY OF OUTDOOR NHL GAMES



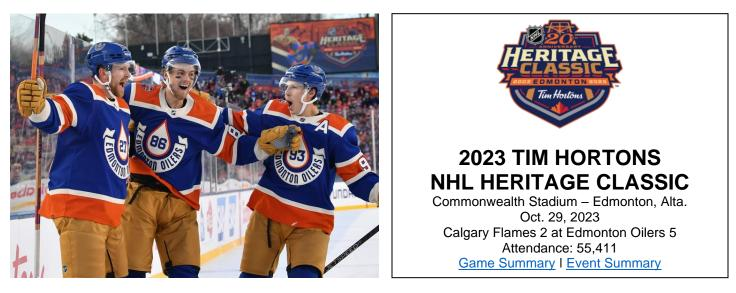
NHL WINTER CLASSIC T-Mobile Park – Seattle, Wash. Jan. 1, 2024 Vegas Golden Knights 0 at Seattle Kraken 3 Attendance: 47,313 <u>Game Summary</u> I <u>Event Summary</u>



The 2024 Discover NHL Winter Classic featured the League's two newest franchises – the third-year Seattle Kraken and seventh-year Vegas Golden Knights – facing off in front of a sold-out crowd of 47,313 at T-Mobile Park, where the hometown Kraken emerged with a 3-0 victory behind a flawless 35-save performance from goaltender **Joey Daccord**.

"It was something I'll never forget, and probably one of the coolest days of my whole life," Daccord said. "Just to play on such an amazing stage, and the setup was so cool. I honestly felt like I was out on my buddy's backyard rink. Today was just a special day for everybody. For our team. For our city. It was an incredible day and I'm just so grateful to be a part of it."

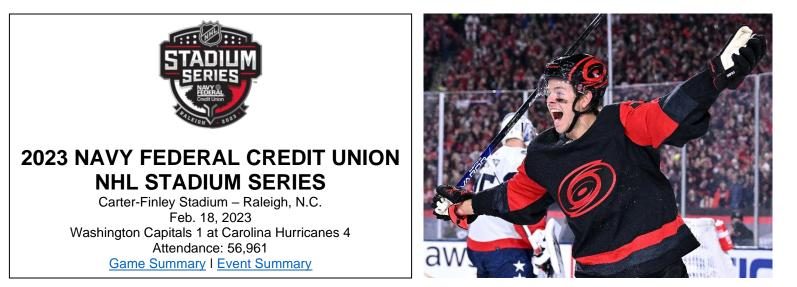
* * * *



The NHL celebrated the 20th anniversary of its first regular-season outdoor game when the Edmonton Oilers and Calgary Flames faced off in the 2023 Tim Hortons NHL Heritage Classic at Edmonton's Commonwealth Stadium – the same venue that hosted the first such contest on Nov. 22, 2003 (a 4-3 win by the Montreal Canadiens over the Oilers).

Edmonton, powered by multiple points from **Evander Kane** (1-2—3), **Zach Hyman** (1-1—2) and **Leon Draisaitl** (0-2—2), scored three first-period goals en route to a 5-2 victory over Calgary.

"To everyone who set this up, what a great job," Draisaitl said afterward. "It was a very successful night. These nights don't happen every night. It was very special for all of us and for everyone to have family down to see it."



After fans spent the day tailgating, barbecuing and celebrating the passionate Carolina hockey community on the grounds of Carter-Finley Stadium, the hometown Hurricanes erupted for four goals to send the sold-out crowd of 56,961 home happy with a victory in the franchise's first outdoor game.

Martin Necas (2-1—3) led a trio of Carolina forwards who recorded multiple points, along with **Jesperi Kotkaniemi** (1-1—2) and **Teuvo Teravainen** (1-1—2).

"It was something that all of us will never forget, and obviously when you do win it feels much better," Necas said. "Every second of it was time you enjoy. You try to focus on the game, but you still feel the fans and the energy. It was my first outdoor game and it was unbelievable."



Jake DeBrusk scored twice in the third period, including the tiebreaking goal with 2:24 remaining in regulation, to help Boston rally for a win in front of a sold-out Fenway Park at the 2023 Discover NHL Winter Classic.

The Bruins became the first NHL team to stage multiple third-period comeback victories outdoors, following their similar rally at Fenway Park 13 years prior (2-1 OT W vs. PHI).

The 2023 Discover NHL Winter Classic, broadcast on TNT in the U.S., averaged 1.8 million viewers, making it the most-watched regular-season NHL game of all-time on cable.





Playing in front of a sold-out crowd of 26,119 fans at Tim Hortons Field in Hamilton, Ont., the Sabres scored four unanswered goals to rally from a 2-1 deficit and defeat the Maple Leafs in the 2022 Tim Hortons Heritage Classic.

Vinnie Hinostroza registered 2-1—3, including the tying and decisive goals, to help Buffalo claim its first outdoor win in its third appearance. Teammate **Peyton Krebs** became the third rookie to score twice in an outdoor NHL game, following **Anthony Mantha** and **Auston Matthews** during the 2017 Centennial Classic.

"It was probably the most fun I've had playing hockey," Krebs said afterward.

* * *



Captain **Steven Stamkos** (1-2—3) factored on all three Lightning goals, included scoring the game-winner, to lift Tampa Bay to a victory in its outdoor NHL game debut – a 3-2 triumph over the Nashville Predators in the 2022 Navy Federal Credit Union NHL Stadium Series at Nissan Stadium.

"For a lot of us, this was our first experience in this atmosphere, and it kind of blew it out of the water," Stamkos said. "It was amazing."

A sellout crowd of 68,619 attended the game in Music City, which featured performances by nearly two dozen country music artists – headlined by **Miranda Lambert** and **Dierks Bentley**.





Jordan Kyrou (2-2—4) set outdoor NHL game records for points both in a period and a game to propel the Blues over the Wild in the 2022 Discover NHL Winter Classic, lifting St. Louis to a perfect 2-0-0 record in its two outdoor games (also 2017 WC).

"It was awesome. I thought the NHL did a fantastic job putting it on. The crowd, I was talking with [Jordan] Binnington about it after the game, especially that anthem, how it was to see that amount of people, fireworks and everything, the emotion of it," said Blues captain **Ryan O'Reilly**. "They definitely did a great job. It's so special to be around that, to be in a different setting. It was so much fun."

A sellout crowd 38,619 fans braved the conditions at Target Field, where the puck drop temperature of -6°F/-21°C marked the coldest outdoor game in League history.





David Pastrnak scored in the opening minute in both the first and second period and completed the second hat trick in outdoor NHL game history in the final frame to power the Bruins past the Flyers in Honda NHL Outdoors Sunday.

"Oh, man, it was beautiful," Pastrnak said. "We enjoyed every second of it, as you could see . . . Overall, it's great fun and really enjoyable out here. Too bad we have to leave."

Boston (7) and Philadelphia (3) matched an outdoor NHL game record with 10 combined goals, while the Bruins tied the highest total by one team (also NYR in 2014 SS at NJD).

"Hats off to the NHL and everyone who made this happen," Boston defenseman **John Moore** said. "It was really special. It's a tough year without fans. You can't really say enough about this event. I've been fortunate to play in a couple of outdoor games, and this one really blows them all out of the water."





Nathan MacKinnon (1-2—3) matched the record for points in an outdoor NHL game to lift the Avalanche over the Golden Knights during Bridgestone NHL Outdoors Saturday – a contest that concluded more than 10 hours after opening puck drop because of a delay due to challenging ice conditions resulting from extreme sun.

The contest marked the first half of the NHL Outdoors at Lake Tahoe, a two-game series played along the south shore of North America's largest alpine lake – without spectators due to the COVID-19 pandemic.


The rink for the weekend, located on the lakefront 18th fairway of the golf course at the Edgewood Tahoe Resort, marked the first outdoor NHL games played atop a golf course, after the previous 30 were hosted by football venues (19 GP), baseball parks (10 GP) and a soccer stadium (1 GP).

* * * * *



Tyler Toffoli scored the first hat trick in NHL outdoor game history, including the tiebreaking goal at 19:05 of the third period, to power the Kings past the Avalanche in the 2020 Navy Federal Credit Union NHL Stadium Series in front of a sellout crowd of 43,574 at the U.S. Air Force Academy's Falcon Stadium.

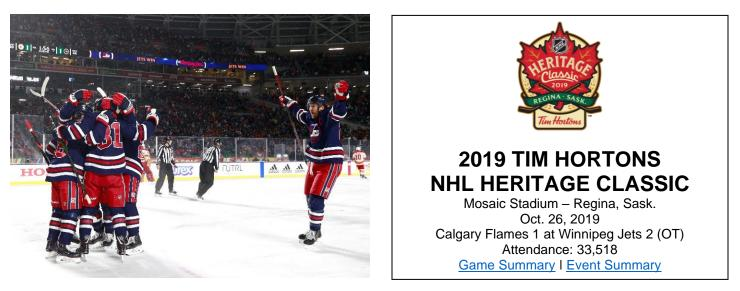
Toffoli's tiebreaking goal marked the third last-minute, game-winning tally in NHL outdoor game history, following those by Washington's **Troy Brouwer** (2015 WC vs. CHI, 19:47) and Detroit's **Brad Richards** (2016 SS at COL, 19:00).



The Stars rallied from a 2-0 first-period deficit with a Texas-sized comeback, scoring four consecutive goals to win their outdoor NHL game debut over the Predators at the 2020 Bridgestone NHL Winter Classic. The 85,630 fans who filled the Cotton Bowl in bright green and gold marked the second-highest attended game in NHL history, behind only the 2014 Bridgestone NHL Winter Classic between the Red Wings and Maple Leafs at Michigan Stadium (105,491).

Trailing 2-1 entering the third period, Dallas got power-play goals from **Mattias Janmark** and **Alexander Radulov** in the first 5:06 to take a lead it would not relinquish.

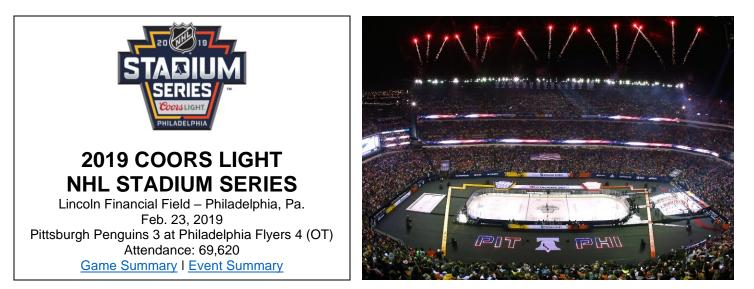
"From a fan's perspective, that was great hockey," said Stars interim head coach **Rick Bowness**. "If I was out there watching that game and I was watching us on television, that was an awesome game. The whole thing was awesome."



Josh Morrissey tied the game with 4:11 remaining in regulation and Bryan Little scored at 3:04 of overtime to lift the Jets to a comeback victory over the Flames in the 2019 Tim Hortons NHL Heritage Classic, held at Mosaic Stadium in Regina, Sask.

"On a lot of levels, it was really exciting to come back," said Morrissey, who grew up in Calgary and played the majority of his junior career in Prince Albert, Sask. "I guess when I turned pro and made the NHL I didn't anticipate necessarily we'd get a chance to play back here in Saskatchewan, so I really tried to soak it in and thought a lot about my grandparents, who passed away before I made the NHL and they would have had a chance to watch me, so to come back here where they lived their whole lives was pretty special."


A sellout crowd of 33,518 attended the NHL's first-ever regular-season game in Regina as well as its first in Saskatchewan in 25 years, marking the League's return to the province for the seventh time overall.



Playing in his 800th NHL game (all w/ PHI), Flyers captain **Claude Giroux** scored the winning goal at 1:59 of overtime to give Philadelphia a 4-3 victory over Pittsburgh in front of the fifth-largest crowd in outdoor NHL game history.

"The experience was great," Giroux said. "I've got goosebumps right now. I've been in this building a few times to watch the [NFL's Philadelphia] Eagles, and to get a chance to play here is unbelievable."

Giroux's goal capped a dramatic late rally for the Flyers, who trailed the Penguins 3-1 late in the third period. **James van Riemsdyk**, playing in his record-tying sixth outdoor NHL game, scored at 16:56 of the final frame to close the gap to 3-2 before **Jakub Voracek** tied the game with 19.7 seconds remaining in regulation.





The then-second-largest crowd in NHL history (76,126) watched the Bruins defeat the Blackhawks in the 2019 Bridgestone NHL Winter Classic at historic Notre Dame Stadium, home of the Fighting Irish.

Dublin, Ohio, native **Sean Kuraly** scored the tiebreaking goal with 9:40 remaining in regulation to help Boston rally from a pair of one-goal deficits for its second win outdoors (also 2010 WC).

"As you can tell, it feels pretty good," Kuraly said of his winning goal. "I'm not very good at hiding my emotions out there and there's no reason to. You look up at the crowd and they just seem to keep going when you look up, and you look left and you look right."

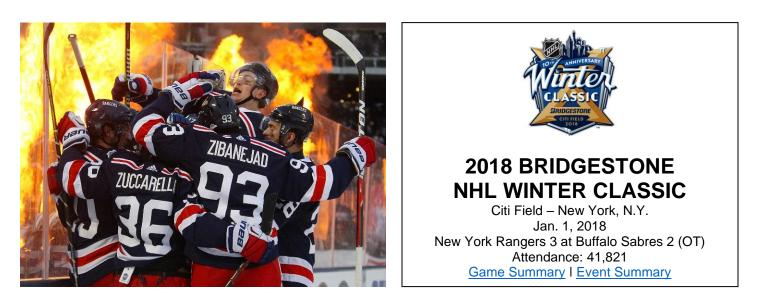




Nicklas Backstrom, **John Carlson** and **Evgeny Kuznetsov** each registered 1-2—3 to lift the Capitals over the Maple Leafs in the 2018 Coors Light NHL Stadium Series at Navy-Marine Corps Memorial Stadium, the NHL's first outdoor game at a U.S. service academy.

"Every whistle you're looking around and really taking it all in," said Capitals forward and Everett, Wash., native **T.J. Oshie**. "For us to go out and be able to enjoy something like this is an experience of a lifetime for us and it's all possible because of what our military guys do for us."

* * * *



The Sabres erased a 2-0 deficit, but **J.T. Miller** (1-1—2) scored at 2:43 of overtime to power the Rangers to a victory in the 2018 Bridgestone NHL Winter Classic at Citi Field. Miller recorded his fourth career overtime goal and second of the season.

"I kind of blacked out there [after scoring the overtime goal]," said Miller. "To get the win in front of 40,000 people is something you can only dream about."

The Rangers and Sabres played the fifth overtime game in the NHL's 24 outdoor contests – and second straight on New Year's Day.



Craig Anderson stopped all 28 shots he faced and Ottawa native **Jean-Gabriel Pageau** scored the winning goal at 14:55 of the second period and to lead the Senators past the Canadiens in a frigid 2017 Scotiabank NHL100 Classic – nearly 100 years to the day of the first games in League history (Dec. 19, 1917).

Senators captain **Erik Karlsson** logged 32:55, the highest time on ice figure ever recorded in an outdoor NHL game. He also set an outdoor game mark for most blocked shots (8) and earned an assist on Pageau's decisive tally.

* * * *



Appearing in just his 23rd NHL game and first against Pittsburgh's intrastate rival, rookie **Jake Guentzel** collected two assists – including the primary helper on **Sidney Crosby**'s game-opening goal – to earn 'First Star' honors and lead the Penguins past the Flyers in the 2017 Coors Light NHL Stadium Series.

"I gotta tell you, I don't know if I've had more fun playing hockey," said veteran teammate **Matt Cullen**, who scored the winning goal in his first outdoor NHL game appearance. "I was just kind of blown away by the atmosphere. It was pretty cool seeing how many people stuck around with low temperatures. Just the whole thing, it was one of those bucket list deals. I was really happy I got to be a part of it . . . This is what we all grew up doing. This is where we all fell in love with the game. It's just fun to be able to do this on such a big stage."






Vladimir Tarasenko scored a pair of third-period goals to break a 1-1 tie and lift the Blues to a victory in the 2017 Bridgestone NHL Winter Classic, their first appearance in an outdoor NHL game. St. Louis became the 23rd team to participate in such a contest.

One day after the Maple Leafs captured the 2017 Scotiabank NHL Centennial Classic, the Blues became just the seventh home team to win an outdoor NHL game (21 GP: 7-12-2).

* * * *





The Red Wings erased a 4-1 deficit in the third period – including the tying goal with 1.1 seconds remaining in regulation – but **Auston Matthews** (2-0—2) scored at 3:40 of overtime to power the Maple Leafs to a victory in the 2017 Scotiabank NHL Centennial Classic.

Toronto and Detroit played the fourth overtime game in the NHL's 20 outdoor contests. They also required extra time in their other such meeting, the 2014 Bridgestone NHL Winter Classic at The Big House in Ann Arbor, Mich. – a 3-2 shootout victory by the Maple Leafs.




2016 TIM HORTONS NHL HERITAGE CLASSIC Investors Group Field – Winnipeg, Man. Oct. 23, 2016 Edmonton Oilers 3 at Winnipeg Jets 0 Attendance: 33,240 Game Summary | Event Summary




Cam Talbot stopped all 31 shots he faced to lead the Oilers past the Jets in front of a sellout crowd of 33,240 at the 2016 Tim Hortons NHL Heritage Classic at Investors Group Field in Winnipeg. Talbot, who became a first-time father with the birth of twins four days prior, recorded the third shutout in the NHL's 19 outdoor games to date. The others: by Calgary's **Miikka Kiprusoff** in the 2011 Tim Hortons NHL Heritage Classic at McMahon Stadium (39 SV vs. MTL) and Anaheim's **Jonas Hiller** in the 2014 Coors Light NHL Stadium Series at Dodger Stadium (36 SV at LAK).

* * * * *





Brad Richards, who started the 2016 Coors Light NHL Stadium Series at Coors Field by becoming the first player to appear in five outdoor NHL contests, lifted the Red Wings past the Avalanche by tallying the winning goal with one minute remaining in regulation. In doing so, he became the first player to register multiple winners in outdoor games; Richards also notched the decider in the Rangers' 3-2 victory over the Flyers in the 2012 Bridgestone NHL Winter Classic at Citizens Bank Park in Philadelphia.



University of Minnesota alumnus **Erik Haula** (2010-13) posted 1-2—3 and earned 'First Star' honors to lift the Wild over the Blackhawks in the 2016 Coors Light NHL Stadium Series at TCF Bank Stadium in Minneapolis.

"You're caught in awe and you're looking around and enjoying the moment. And everything that surrounds it is awesome. And then you go out and there's fireworks. The plane [flyover]. Everything's just great," said Wild forward **Jason Pominville**, who also equaled an outdoor NHL game record with 1-2—3. "It's a treat to be able to play in one of these. They never get old. I enjoy watching them when we're not playing in them. It's obviously a lot of fun to play in them."

* * *



Massachusetts native **Mike Condon** made 27 saves and **Brendan Gallagher** recorded 1-1—2 in his return from a 17-game absence to lead the Canadiens past the Bruins in the 2016 Bridgestone NHL Winter Classic at Gillette Stadium in Foxborough, Mass.

"Probably the most special [game of my career]," said Condon, who was born in nearby Holliston, Mass. "Bruins-Habs, Gillette Stadium. Winter Classic on New Year's Day. I don't think you could script it any better."

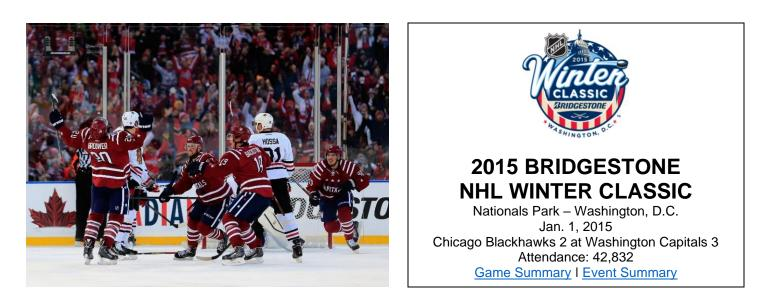




Marian Gaborik snapped a 1-1 deadlock at 4:04 of the third period to power the Kings past the Sharks in the 2015 Coors Light NHL Stadium Series at Levi's Stadium in Santa Clara, Calif.

"This was by far the coolest sporting even I've been a part of," said Sharks forward **Tommy Wingels**. "I hope that the NHL continues to put games out here in California. I think it's great for these teams. I think it's great for the fans out here and I think it's great for everyone involved in hockey. I think they'll say the same thing. This was a pretty cool event. We didn't get the result we wanted, but I think this will be a memory we'll cherish for a while."

* * * * *



Knotted at 2-2, **Troy Brouwer** scored the tiebreaking goal with 12.9 seconds remaining in regulation to power the Capitals past the Blackhawks in the 2015 Bridgestone NHL Winter Classic at Nationals Park in Washington, D.C.

"I've had some good moments in my hockey career before," said Brouwer, a seventh-round selection (214th overall) by the Blackhawks in the 2004 NHL Draft. "But this one, with all the intangibles that play a part of it, my parents being able to come into town . . . the dramatic fashion at the end of the game of how it played out, it's definitely going to be a memorable day."





Trailing 2-0 midway through the first period, the Senators scored four unanswered goals to defeat the Canucks in the 2014 Tim Hortons NHL Heritage Classic, contested in front of 54,194 fans at BC Place in Vancouver.

"It's a big win for us and it's a great venue and it's one of those things that we'll be smiling about for a while, because it's kind of a once-in-a-lifetime experience," said Senators goaltender **Craig Anderson**.

"I thought both teams put on a great show for the fans," added teammate **Clarke MacArthur**, who posted 1-1—2 to spark Ottawa's comeback.


* * *



Snow fell throughout the game, providing a winter wonderland for the finale of the 2014 Coors Light NHL Stadium Series at Soldier Field. More than 60,000 fans – the fourth-largest crowd in NHL history – braved the elements to watch the Blackhawks defeat the Penguins 5-1.

Captain **Jonathan Toews** led the way with 2-1—3, including the game-winner in highlight-reel fashion, to match the records for goals and points in an outdoor NHL game.





Henrik Lundqvist made 30 saves and **Daniel Carcillo** scored the tiebreaking goal at 4:36 of the third period to power the Rangers to 2-1 victory over the Islanders and a sweep of their two games at Yankee Stadium as part of the 2014 Coors Light NHL Stadium Series.

"It was another amazing night. I'm just thankful to get this opportunity and also [to] everyone [who] showed up to make it so special," said Lundqvist, who picked up his third outdoor NHL game win. "It's two days that I will remember for the rest of my life."

* * * *



More than 50,000 fans watched the Devils battle the Rangers in the first of a twin bill at Yankee Stadium as part of the 2014 Coors Light NHL Stadium Series.

Trailing 3-1 late in the first period, the Rangers scored six unanswered goals to become the first team to win two outdoor NHL games, following their 3-2 victory over the Flyers in the 2012 Bridgestone NHL Winter Classic at Citizens Bank Park in Philadelphia.





A sold-out crowd of 54,099 packed Dodger Stadium for the first matchup of the four-game 2014 Coors Light NHL Stadium Series, the first regular-season outdoor NHL game played in the U.S. west of the Mississippi River, the southernmost outdoor game in League history and the first-ever outdoor NHL game in California.

Ducks goaltender **Jonas Hiller** made 36 saves to record the second shutout in an outdoor NHL game and also stopped the second penalty shot in outdoor NHL game history, denying Kings forward **Anze Kopitar** at 9:46 of the first period en route to a 3-0 victory.

* * * * *



A record crowd of 105,491 watched the Red Wings and Maple Leafs rekindle their Original Six rivalry at The Big House on the University of Michigan campus in the 2014 Bridgestone NHL Winter Classic.

Snow fell throughout the day, providing the perfect backdrop for a thrilling game. **Tyler Bozak** gave the Maple Leafs a 2-1 advantage early in the third period, but Red Wings forward and Michigan State alum **Justin Abdelkader** knotted the score with 5:32 remaining in regulation. After a scoreless overtime, the teams contested the second shootout in outdoor NHL game history, with Bozak proving the hero behind 41 saves (plus two more in the shootout) from **Jonathan Bernier**, who wore a toque on top of his mask.





The historic rivalry between the Flyers and Rangers was on full display when the teams moved outdoors to Citizens Bank Park in the 2012 Bridgestone NHL Winter Classic.

The action on the ice lived up to the sky-high expectations of the capacity crowd, as the tightly contested, physical game hung in the balance with 19.6 seconds remaining in the third period and the Flyers' **Danny Briere** standing alone at center ice after being awarded the first penalty shot in Winter Classic history. When Rangers All-Star goaltender **Henrik Lundqvist** proved to be up to the task, the road team escaped with a narrow 3-2 victory.

* * * * *



The Flames played host to the Canadiens in the 2011 Tim Hortons NHL Heritage Classic at Calgary's McMahon Stadium. A festive, sellout crowd of 41,022 braved cold temperatures on a sunny winter afternoon to see the hometown team pick up a 4-0 victory. **Rene Bourque** scored twice for the Flames, who sported retro maroon and yellow uniforms, and goaltender **Miikka Kiprusoff** made 39 saves to record the shutout.

The 2011 Tim Hortons NHL Heritage Classic marked the first NHL game contested outdoors in Canada since 2003.





The 2011 Bridgestone NHL Winter Classic was the most-viewed regular-season NHL game in the U.S. in 36 years, with an average of 4.5 million viewers watching in primetime as the Capitals defeated the Penguins in front of more than 68,000 at sold-out Heinz Field. The game, originally scheduled for the afternoon, was played at night under the bright lights of Heinz Field after a storm brought rain and forced the delayed start time.

The Jan. 1 game brought together two of the League's star players – **Sidney Crosby** and **Alex Ovechkin** – and provided an unforgettable experience for both.

The 2011 Bridgestone NHL Winter Classic also brought to life an HBO special titled "24/7 Penguins/Capitals: Road to the NHL Winter Classic," which earned a Sports Emmy Award for outstanding edited sports special.





The 2010 Bridgestone NHL Winter Classic "turned out to be the equivalent of a walk-off grand slam over the Green Monster at famed Fenway Park." After a magical day at Fenway Park, the third installment of the Winter Classic firmly established the event as a national sports property. Demand for tickets exceeded 307,000 requests and 38,112 attended the game.

"The experience is once-in-a-lifetime," said Flyers head coach **Peter Laviolette**. "Fenway Park. Bruins. Flyers. Fortythousand people on a perfect day. You couldn't ask for anything better for the game of hockey." **Marco Sturm**'s goal at the 1:57 mark of overtime capped a furious rally by the Bruins, who won by a 2-1 score.

. . .



Wrigley Field – Chicago, III. Jan. 1, 2009 Detroit Red Wings 6 at Chicago Blackhawks 4 Attendance: 40,818 Game Summary I Event Summary



Historic Wrigley Field hosted the 2009 Bridgestone NHL Winter Classic. The 40,818 fans packing the ballpark and the thousands more on rooftops across the street enjoyed a fast-paced game played in comfortable 32°F/0°C weather.

The defending Stanley Cup champion Red Wings faced an early 3-1 deficit, but scored five straight goals to defeat the hometown Blackhawks, 6-4. Red Wings forward **Jiri Hudler** scored two goals and goaltender **Ty Conklin**, starting his third outdoor NHL game, made 43 saves in Detroit's victory.


* * * * *



A festive crowd of 71,217 fans – the most-ever to watch an NHL game – packed Western New York's Ralph Wilson Stadium on Jan. 1, 2008, for the AMP Energy NHL Winter Classic, the first regular-season outdoor NHL game in the U.S.

Played through a steady afternoon snowfall, the event took on a magical feel. In the end, the Penguins topped the Sabres, 2-1, in a shootout as Pittsburgh's 20-year-old captain **Sidney Crosby** finished the game in exciting fashion, beating Buffalo goaltender **Ryan Miller** in the tiebreaker as the snow continued to fall.

"When you see 70,000 people jammed into a stadium to watch hockey, it's a good sign," Crosby said. "The atmosphere and environment, I don't think you can beat that. It's something to look back on and say we had a lot of great memories being a part of it."





The Molson Canadian NHL Heritage Classic was staged at Edmonton's Commonwealth Stadium on Nov. 22, 2003. In the first-ever regular-season NHL game played outdoors, the Canadiens defeated the hometown Oilers, 4-3, in front of a crowd of 57,167. Temperatures during the latter part of the game dropped below 0°F/-18°C.

"Every guy in here knows how special this moment is," said Canadiens defenseman **Sheldon Souray**. "It's something that we can look back on at the end of our careers and be proud that we were a part of."

Edmonton's **Shawn Horcoff** added, "Walking out there for the first time was pretty amazing. Looking in the stands and seeing that many people was such a big thrill, something that will probably never happen again."

OUTDOOR NHL GAME RECORDS FOR TEAMS, SKATERS AND GOALTENDERS

Hyperlinks Access Expanded Records Sections 2024 Navy Federal Credit Union NHL Stadium Series in Red/Italics

TEAM RECORDS

MOST GAMES PLAYED

6 — Chicago Blackhawks (2009 WC, 2014 SS-CHI, 2015 WC, 2016 SS-MIN, 2017 WC, 2019 WC) — Pittsburgh Penguins (2008 WC, 2011 WC, 2014 SS-CHI, 2017 SS, 2019 SS, 2023 WC)

MOST WINS

1

1

- 4 New York Rangers (4 GP)
 - Boston Bruins (5 GP)

MOST GOALS, ONE TEAM, GAME

7 — New York Rangers, Jan. 26, 2014 at NJD (Yankee Stadium) (SS)

— Boston Bruins, Feb. 21, 2021 vs. PHI (Edgewood Tahoe Resort) (LT)

MOST GOALS, ONE TEAM, PERIOD

5 — St. Louis Blues, Jan. 1, 2022 at MIN (2nd Period) (Target Field) (WC)

MOST GOALS, BOTH TEAMS, GAME

- 10 Detroit Red Wings (6)-Chicago Blackhawks (4), Jan. 1, 2009 (Wrigley Field) (WC)
 - New York Rangers (7)-New Jersey Devils (3), Jan. 26, 2014 (Yankee Stadium) (SS)
 - Boston Bruins (7)-Philadelphia Flyers (3), Feb. 21, 2021 (Edgewood Tahoe Resort) (LT)
 - St. Louis Blues (6)-Minnesota Wild (4), Jan. 1, 2022 (Target Field) (WC)

MOST GOALS, BOTH TEAMS, PERIOD

7 — Toronto Maple Leafs (4)-Detroit Red Wings (3), Jan. 1, 2017 (3rd Period) (Exhibition Stadium) (CC)

FASTEST TWO GOALS, ONE TEAM

0:17 — Detroit Red Wings, Jan. 1, 2009 at CHI (Brian Rafalski at 3:07 and Brett Lebda at 3:24 of 3rd Period) (Wrigley Field) (WC)

FASTEST TWO GOALS, ONE TEAM, FROM START OF GAME

6:19 — Washington Capitals, March 3, 2018 vs. TOR (Evgeny Kuznetsov at 3:50 and Alex Ovechkin at 6:19 of 1st Period) (Navy-Marine Corps Memorial Stadium) (SS)

FASTEST TWO GOALS, ONE TEAM, FROM START OF ANY PERIOD

2:57 — Toronto Maple Leafs, March 13, 2022 at BUF (Ondrej Kase at 0:40 and Auston Matthews at 2:57 of 2nd Period) (Tim Hortons Field) (HC)

MOST POWER-PLAY GOALS, ONE TEAM, GAME

3 — Chicago Blackhawks, Jan. 1, 2009 vs. DET (Wrigley Field) (WC)

MOST POWER-PLAY GOALS, BOTH TEAMS, GAME

5 — Chicago Blackhawks (3)-Detroit Red Wings (2), Jan. 1, 2009 (Wrigley Field) (WC)

MOST SHORTHANDED GOALS, ONE TEAM, GAME

- Calgary Flames, Feb. 20, 2011 vs. MTL (McMahon Stadium) (HC)
- Edmonton Oilers, Oct. 23, 2016 at WPG (Investors Group Field (HC)
- Buffalo Sabres, March 13, 2022 vs. TOR (Tim Hortons Field) (HC)

MOST SHORTHANDED GOALS, BOTH TEAMS, GAME

- Calgary Flames (1)-Montreal Canadiens (0), Feb. 20, 2011 (McMahon Stadium) (HC)
 - Edmonton Oilers (1)-Winnipeg Jets (0), Oct. 23, 2016 (Investors Group Field (HC)
 - Buffalo Sabres (1)-Toronto Maple Leafs (0), March 13, 2022 (Tim Hortons Field) (HC)

MOST SHOTS ON GOAL, ONE TEAM, GAME

45 — Winnipeg Jets, Oct. 26, 2019 vs. CGY (Mosaic Stadium) (HC)

MOST SHOTS ON GOAL, ONE TEAM, PERIOD

21 — Montreal Canadiens, Feb. 20, 2011 at CGY (2nd Period) (McMahon Stadium) (HC)

MOST SHOTS ON GOAL, BOTH TEAMS, GAME

- 80 Detroit Red Wings (43)-Chicago Blackhawks (37), Jan. 1, 2009 (Wrigley Field) (WC)
 - Pittsburgh Penguins (43)-Philadelphia Flyers (37), Feb. 23, 2019 (Lincoln Financial Field) (SS)

MOST SHOTS ON GOAL, BOTH TEAMS, PERIOD

32 — Montreal Canadiens (21)-Calgary Flames (11), Feb. 20, 2011 (2nd Period) (McMahon Stadium) (HC)

MOST HITS, ONE TEAM, GAME (Since 2005-06)

- 50 New York Rangers, Jan. 2, 2012 at PHI (Citizens Bank Park) (WC)
- Pittsburgh Penguins, Feb. 25, 2017 vs. PHI (Heinz Field) (SS)

MOST HITS, ONE TEAM, PERIOD (Since 2005-06)

26 — Pittsburgh Penguins, Feb. 25, 2017 vs. PHI (1st Period) (Heinz Field) (SS)

MOST HITS, BOTH TEAMS, GAME (Since 2005-06)

94 — San Jose Sharks (49)-Los Angeles Kings (45), Feb. 21, 2015 (Levi's Stadium) (SS)

MOST HITS, BOTH TEAMS, PERIOD (Since 2005-06)

42 — Pittsburgh Penguins (26)-Philadelphia Flyers (16), Feb. 25, 2017 (1st Period) (Heinz Field) (SS)

MOST BLOCKED SHOTS, ONE TEAM, GAME (Since 2005-06)

24 — Washington Capitals, March 3, 2018 vs. TOR (Navy-Marine Corps Memorial Stadium) (SS)

MOST BLOCKED SHOTS, ONE TEAM, PERIOD (Since 2005-06)

12 — Pittsburgh Penguins, Feb. 23, 2019 at PHI (2nd Period) (Lincoln Financial Field) (SS)

MOST BLOCKED SHOTS, BOTH TEAMS, GAME (Since 2005-06)

40 — Seattle Kraken (20)-Vegas Golden Knights (20), Jan. 1, 2024 (T-Mobile Park) (WC)

MOST BLOCKED SHOTS, BOTH TEAMS, PERIOD (Since 2005-06)

19 — Vegas Golden Knights (11)-Seattle Kraken (8), Jan. 1, 2024 (1st Period) (T-Mobile Park) (WC)

MOST PENALTY MINUTES, ONE TEAM, GAME

32 — Toronto Maple Leafs, March 13, 2022 at BUF (Tim Hortons Field) (HC)

*

MOST PENALTY MINUTES, BOTH TEAMS, GAME

62 — Toronto Maple Leafs (32)-Buffalo Sabres (30), March 13, 2022 (Tim Hortons Field) (HC)

* * * *

SKATER RECORDS

MOST GAMES PLAYED, CAREER

7 — James van Riemsdyk (PHI, TOR) (2010 WC, 2012 WC, 2014 WC, 2017 CC, 2018 SS, 2019 SS, 2021 LT)

MOST WINS, CAREER

5 — Ryan McDonagh (5 GP)

MOST GOALS, CAREER

4 — David Pastrnak (3 GP)

MOST GOALS, GAME

- 3 Tyler Toffoli, Los Angeles Kings, Feb. 15, 2020 at COL (Falcon Stadium) (SS)
 - David Pastrnak, Boston Bruins, Feb. 21, 2021 vs. PHI (Edgewood Tahoe Resort) (LT)

MOST GOALS, PERIOD

- Jiri Hudler, Detroit Red Wings, Jan. 1, 2009 at CHI (2nd Period) (Wrigley Field) (WC)
- Patrik Elias, New Jersey Devils, Jan. 26, 2014 vs. NYR (1st Period) (Yankee Stadium) (SS)
- Mats Zuccarello, New York Rangers, Jan. 26, 2014 at NJD (2nd Period) (Yankee Stadium) (SS)
- Vladimir Tarasenko, St. Louis Blues, Jan. 2, 2017 vs. CHI (3rd Period) (Busch Stadium) (WC)
- Tyler Toffoli, Los Angeles Kings, Feb. 15, 2020 at COL (3rd Period) (Falcon Stadium) (SS)
- Jordan Kyrou, St. Louis Blues, Jan. 1, 2022 at MIN (2nd Period) (Target Field) (WC)
- Jake DeBrusk, Boston Bruins, Jan. 2, 2023 vs. PIT (3rd Period) (Fenway Park) (WC)

MOST GAME-WINNING GOALS, CAREER

2 — Brad Richards (5 GP)

MOST ASSISTS, CAREER

7 — Henrik Zetterberg (4 GP)

MOST ASSISTS, GAME

- Marian Hossa, Detroit Red Wings, Jan. 1, 2009 at CHI (Wrigley Field) (WC)
- Henrik Zetterberg, Detroit Red Wings, Jan. 1, 2009 at CHI (Wrigley Field) (WC)
- Henrik Zetterberg, Detroit Red Wings, Jan. 1, 2017 at TOR (Exhibition Stadium) (CC)

MOST ASSISTS, PERIOD

2 — 24 tied, most recently Leon Draisaitl, Edmonton Oilers, Oct. 29, 2023 vs. CGY (1st Period) (Commonwealth Stadium) (HC)

MOST POINTS, CAREER

- Jonathan Toews (2-5—7 in 6 GP)
- Henrik Zetterberg (0-7—7 in 4 GP)

MOST POINTS, GAME

4 — Jordan Kyrou (2-2—4), St. Louis Blues, Jan. 1, 2022 at MIN (Target Field) (WC)

MOST POINTS, PERIOD

4 — Jordan Kyrou (2-2—4), St. Louis Blues, Jan. 1, 2022 at MIN (2nd Period) (Target Field) (WC)

MOST GOALS, ROOKIE, GAME

- 2 Anthony Mantha, Detroit Red Wings, Jan. 1, 2017 at TOR (Exhibition Stadium) (CC)
 - Auston Matthews, Toronto Maple Leafs, Jan. 1, 2017 vs. DET (Exhibition Stadium) (CC)
 - Peyton Krebs, Buffalo Sabres, March 13, 2022 vs. TOR (Tim Hortons Field) (HC)

MOST ASSISTS, ROOKIE, GAME

- 2 Connor Brown, Toronto Maple Leafs, Jan. 1, 2017 vs. DET (Exhibition Stadium) (CC)
 - Zach Hyman, Toronto Maple Leafs, Jan. 1, 2017 vs. DET (Exhibition Stadium) (CC)
 - Jake Guentzel, Pittsburgh Penguins, Feb. 25, 2017 vs. PHI (Heinz Field) (SS)

MOST POINTS, ROOKIE, GAME

- Anthony Mantha (2-1—3), Detroit Red Wings, Jan. 1, 2017 at TOR (Exhibition Stadium) (CC)
 - Connor Brown (1-2—3), Toronto Maple Leafs, Jan. 1, 2017 vs. DET (Exhibition Stadium) (CC)

FASTEST GOALS, FROM START OF GAME

0:21 — Colby Armstrong, Pittsburgh Penguins, Jan. 1, 2008 at BUF (Ralph Wilson Stadium) (WC)

FASTEST GOALS, FROM START OF ANY PERIOD

0:21 — Colby Armstrong, Pittsburgh Penguins, Jan. 1, 2008 at BUF (1st Period) (Ralph Wilson Stadium) (WC)

MOST POWER-PLAY GOALS, CAREER

2 — James van Riemsdyk (7 GP)

MOST POWER-PLAY GOALS, GAME

1 — 41 tied, most recently A.J. Greer and Nazem Kadri, Calgary Flames, Oct. 29, 2023 at EDM (Commonwealth Stadium) (HC)

MOST SHORTHANDED GOALS, CAREER

- Anton Babchuk (1 GP)
 - Tage Thompson (1 GP)
 - Mark Letestu (2 GP)

MOST SHORTHANDED GOALS, GAME

- Anton Babchuk, Calgary Flames, Feb. 20, 2011 vs. MTL (McMahon Stadium) (HC)
- Mark Letestu, Edmonton Oilers, Oct. 23, 2016 at WPG (Investors Group Field) (HC)
- Tage Thompson, Buffalo Sabres, March 13, 2022 vs. TOR (Tim Hortons Field) (HC)

MOST SHOTS ON GOAL, CAREER

25 — Evgeni Malkin (6 GP)

MOST SHOTS ON GOAL, GAME

11 — Rene Bourque, Calgary Flames, Feb. 20, 2011 vs. MTL (McMahon Stadium) (HC)

MOST SHOTS ON GOAL, PERIOD

6 — Rene Bourque, Calgary Flames, Feb. 20, 2011 vs. MTL (1st Period) (McMahon Stadium) (HC) — Vladimir Tarasenko, St. Louis Blues, Jan. 2, 2017 vs. CHI (2nd Period) (Busch Stadium) (WC)

MOST FACE-OFFS TAKEN, CAREER

153 — Sidney Crosby (6 GP)

MOST FACE-OFFS TAKEN, GAME

38 — Jay McClement, Toronto Maple Leafs, Jan. 1, 2014 at DET (Michigan Stadium) (WC)

MOST FACE-OFFS WON, CAREER

84 — Jonathan Toews (6 GP)

MOST FACE-OFFS WONS, GAME

21 — Sean Couturier, Philadelphia Flyers, Feb. 23, 2019 vs. PIT (Lincoln Financial Field) (SS)

MOST TIME ON ICE, CAREER

152:34 — Duncan Keith (6 GP)

MOST TIME ON ICE, GAME

33:02 — Roman Josi, Nashville Predators, Jan. 1, 2020 at DAL (Cotton Bowl Stadium) (WC)

HIGHEST PLUS/MINUS, CAREER

- +6 Marc Staal (4 GP)
 - Brandon Saad (5 GP)

HIGHEST PLUS/MINUS, GAME

+4 — Marc Staal, New York Rangers, Jan. 26, 2014 at NJD (Yankee Stadium) (SS)

- Anton Stralman, New York Rangers, Jan. 26, 2014 at NJD (Yankee Stadium) (SS)
- Brandon Saad, Chicago Blackhawks, March 1, 2014 vs. PIT (Soldier Field) (SS)
- David Pastrnak, Boston Bruins, Feb. 21, 2021 vs. PHI (Edgewood Tahoe Resort) (LT)
- Peyton Krebs, Buffalo Sabres, March 13, 2022 vs. TOR (Tim Hortons Field) (HC)
- Zach Hyman, Edmonton Oilers, Oct. 29, 2023 vs. CGY (Commonwealth Stadium) (HC)

MOST HITS, CAREER

15 — Scott Hartnell (2 GP)

MOST HITS, GAME

13 — Scott Hartnell, Philadelphia Flyers, Jan. 2, 2012 vs. NYR (Citizens Bank Park) (WC)

MOST BLOCKED SHOTS, CAREER

12 — Ryan McDonagh (5 GP)

MOST BLOCKED SHOTS, GAME

8 — Erik Karlsson, Ottawa Senators, Dec. 16, 2017 vs. MTL (Lansdowne Park) (NC)

* * * *

GOALTENDER RECORDS

MOST GAMES PLAYED, CAREER

- 4 Corey Crawford (CHI) (2014 SS, 2015 WC, 2016 SS, 2017 WC)
 - Henrik Lundqvist (NYR) (2012 WC, 2014 SS [2 GP], 2018 WC)

MOST WINS, CAREER

4 — Henrik Lundqvist (4 GP)

MOST SAVES, CAREER

114 — Henrik Lundqvist (4 GP)

MOST SAVES, GAME

43 — David Rittich, Calgary Flames, Oct. 26, 2019 at WPG (Mosaic Stadium) (HC)

*

MOST SAVES, PERIOD

21 — Miikka Kiprusoff, Calgary Flames, Feb. 20, 2011 vs. MTL (2nd Period) (McMahon Stadium) (HC)

MOST SHOTS AGAINST, CAREER

124 — Corey Crawford (4 GP)

MOST SHOTS AGAINST, GAME

45 — David Rittich, Calgary Flames, Oct. 26, 2019 at WPG (Mosaic Stadium) (HC)

MOST SHOTS AGAINST, PERIOD

21 — Miikka Kiprusoff, Calgary Flames, Feb. 20, 2011 vs. MTL (2nd Period) (McMahon Stadium) (HC)

PENALTY SHOTS

* Daniel Briere (Philadelphia) unsuccessful against Henrik Lundqvist (NY Rangers), at 19:40 of the 3rd Period, Jan. 2, 2012 (Citizens Bank Park) (WC)

* Anze Kopitar (Los Angeles) unsuccessful against Jonas Hiller (Anaheim), at 9:46 of the 1st Period, Jan. 25, 2014 (Dodger Stadium) (SS)

* Derek Stepan (NY Rangers) scored against Cory Schneider (New Jersey), at 10:06 of the 3rd Period, Jan. 26, 2014 (Yankee Stadium) (SS)

* Denis Gurianov (Dallas) unsuccessful against Pekka Rinne (Nashville), at 8:38 of the 1st Period, Jan. 1, 2020 (Cotton Bowl Stadium) (WC)

OUTDOOR NHL GAME REGISTER

2024 Navy Federal Credit Union NHL Stadium Series in Red/Italics

-		-	_	_			_ / `
Skater	GP	G	A	Р	+/-	PIM	Team(s)
ABDELKADER, Justin	2	2	0	2	-1	2	DET 2014, DET 2016
ACCIARI, Noel	1	0	0	0	-1	0	BOS 2019
ADAMS, Craig	3	0	0	0	-2	0	CHI 2009, PIT 2011, PIT 2014
ADDISON, Calen	1	0	0	0	-2	0	MIN 2022
AFINOGENOV, Maxim	1	0	0	0	Е	2	BUF 2008
AHO, Sebastian	1	0	0	0	Е	0	CAR 2023
ALFREDSSON, Daniel	1	1	0	1	1	0	DET 2014
ALLEN, Bryan	1	0	0	0	1	2	ANA 2014
ALZNER, Karl	3	0	0	0	Е	0	WSH 2011, WSH 2015, MTL 2017
AMADIO, Michael	2	0	0	0	-2	0	LAK 2020, VGK 2024
ANDERSSON, Joakim	1	0	0	0	-1	0	DET 2014
ANDERSSON, Rasmus	1	0	0	0	Е	0	CGY 2019
ANDREOFF, Andy	1	0	0	0	-1	2	PHI 2021
ANISIMOV, Artem	4	0	0	0	-2	4	NYR 2012, CHI 2016, CHI 2017, CHI 2019
ARMIA, Joel	1	0	0	0	Е	0	WPG 2016
ARMSTRONG, Colby	1	1	0	1	1	4	PIT 2008
ARVIDSSON, Viktor	1	0	0	0	Е	0	NSH 2020
ASHAM, Arron	2	0	0	0	Е	0	PHI 2010, PIT 2011
ASPLUND, Rasmus	1	0	0	0	-1	0	BUF 2022
ASTON-REESE, Zach	1	0	1	1	1	0	PIT 2019
ATHANASIOU, Andreas	2	0	0	0	-1	0	DET 2016, DET 2017
AUBE-KUBEL, Nicolas	2	0	0	0	-2	0	PHI 2021, WSH 2023
BABCHUK, Anton	1	1	0	1	1	0	CGY 2011
BACKLUND, Mikael	3	0	0	0	-1	0	CGY 2011, CGY 2019, CGY 2023
BACKSTROM, Nicklas	4	1	3	4	1	4	WSH 2011, WSH 2015, WSH 2018, WSH 2023
BAILEY, Josh	1	0	0	0	Е	0	NYI 2014
BAILEY, Justin	1	Ō	Ō	0	-1	Ō	PHI 2019
BARBASHEV, Ivan	2	1	1	2	1	0	STL 2022, VGK 2024
BARBERIO, Mark	1	0	1	1	3	0	MTL 2016
BARKER, Cam	1	Õ	0	0 0	Ĕ	Õ	CHI 2009
BARRIE, Tyson	1	1	0	1	-3	0	COL 2016
BARTULIS, Oskars	1	0	Ō	0	Ē	2	PHI 2010
BEAGLE, Jay	3	0	1	1	E	0	WSH 2011, WSH 2015, WSH 2018
BEAUCHEMIN, Francois	2	0	0	0	2	0	ANA 2014, COL 2016
BEAULIEU, Nathan	2	Õ	1	1	1	2	MTL 2016, BUF 2018
BEGIN, Steve	2	Õ	Ō	0	-3	0	MTL 2003, BOS 2010
BELESKEY, Matt	2	1	Õ	1	2	Õ	ANA 2014, BOS 2016
BELLEMARE, Pierre-Edouard	4	0	Õ	0	Ē	7	PHI 2017, COL 2020, COL 2021, TBL 2022
BENIERS, Matty	1	Õ	Õ	Õ	Ē	0	SEA 2024
BENN, Jamie	1	Õ	1	1	Ē	Õ	DAL 2020
BENN, Jordie	2	Õ	0	0	-2	Õ	MTL 2017, MIN 2022
BENNETT, Sam	1	0 0	Õ	Õ	Ē	2	CGY 2019
BENNING, Matt	1	Õ	Õ	Õ	-1	2	NSH 2022
BERGERON, Marc-Andre	1	Õ	0 0	Õ	-1	0	EDM 2003
BERGERON, Patrice	5	1	3	4	5	Õ	BOS 2010, BOS 2016, BOS 2019, BOS 2021, BOS 2023
BERGLUND, Patrik	1	1	Õ	1	1	Õ	STL 2017
BERNIER, Steve	1	0	Õ	0	-1	Õ	NJD 2014
BERTUZZI, Todd	1	Õ	Õ	õ	Ė	Õ	DET 2014
BETTS, Blair	1	0 0	0 0	Õ	Ē	0 0	PHI 2010
BICKEL, Stu	1	Õ	Õ	õ	1	Õ	NYR 2012
BICKELL, Bryan	2	1	0 0	1	Ē	2	CHI 2014, CHI 2015
BIEKSA, Kevin	1	0	0 0	0	-1	0	VAN 2014
BIGRAS, Chris	1	0	Ő	Ő	1	2	COL 2016
BITETTO, Anthony	1	0	0	Ő	Ē	0	WPG 2019
BITZ, Byron	1	0	0	Ő	Ē	0	BOS 2010
BJORK, Anders	1	0	0	Ő	-1	4	BOS 2021
BJORKSTRAND, Oliver	1	0	0	0	2	0	SEA 2024
BJUGSTAD, Nick	2	0	1	1	-1	0	PIT 2019, MIN 2022
BLACKWELL, Colin	<u>~</u> 1	0	0	0	-1	4	NSH 2020
BLUEGER, Teddy	1	0	0	0	E	2	PIT 2023
BODNARCHUK, Andrew	1	0	0	0	E	2	COL 2016
BOGOSIAN, Zach	1	0	0	0	⊏ -1	2 4	BUF 2018
BOLLAND, Dave	1	0	0	0	-1 E	4	CHI 2009
DULLAIND, DAVE	1	U	0	0	Ľ	U	

Olastan	00	•	•	-			T = (-)
Skater	GP	G	A	P	+/-	PIM	Team(s)
BOLLIG, Brandon	1	0	0	0	E	0	CHI 2014 ANA 2014 DIT 2017 NSH 2020
BONINO, Nick	3	1	1 0	2	2	0	ANA 2014, PIT 2017, NSH 2020
BOOTH, David BORGEN, Will	1	0 1	0	0 1	1 1	0 0	VAN 2014 SEA 2024
BORTUZZO, Robert	1	0	0	0	-2	0	PIT 2014
BOUCHARD, Evan	1	1	0	1	1	0	EDM 2023
BOUILLON, Francis	1	0	0	0	Ē	2	MTL 2003
BOURDON, Marc-Andre	1	0	0	0	-1	0	PHI 2012
BOURQUE, Gabriel	1	Ő	Ő	Ő	Ė	Ő	WPG 2019
BOURQUE, Rene	1	2	Ő	2	1	Ő	CGY 2011
BOUWMEESTER, Jay	2	0	1	1	Ē	2	CGY 2011, STL 2017
BOYCHUK, Johnny	1	0	0	0	E	2	BOS 2010
BOYLE, Brian	3	0	2	2	2	4	NYR 2012, NYR 2014 (x2)
BOZAK, Tyler	4	1	0	1	Е	0	TOR 2014, TOR 2017, TOR 2018, STL 2022
BRASSARD, Derick	3	0	3	3	3	2	NYR 2014 (x2), OTT 2017
BRAUN, Justin	1	0	0	0	Е	0	SJS 2015
BREWER, Eric	1	1	0	1	Е	0	EDM 2003
BRIERE, Daniel	2	0	0	0	Е	2	PHI 2010, PHI 2012
BRISEBOIS, Patrice	1	0	2	2	1	0	MTL 2003
BROBERG, Philip	1	0	0	0	1	0	EDM 2023
BRODIE, TJ	2	0	1	1	-1	4	CGY 2019, TOR 2022
BRODZIAK, Kyle	1	0	0	0	Е	0	STL 2017
BROUWER, Troy	2	1	0	1	-1	2	CHI 2009, WSH 2015
BROWN, Connor	3	1	2	3	Е	2	TOR 2017, TOR 2018, EDM 2023
BROWN, Dustin	3	0	0	0	-1	2	LAK 2014, LAK 2015, LAK 2020
BROWN, Logan	1	0	0	0	-1	2	STL 2022
BRUNNER, Damien	1	0	0	0	-1	0	NJD 2014
BRYSON, Jacob	1	0	0	0	1	0	BUF 2022
BUCHNEVICH, Pavel	2	0	1	1	1	0	NYR 2018, STL 2022
BULIS, Jan	1	0	0	0	E	0	MTL 2003
BUNNAMAN, Connor	1	0	0	0	E	0	PHI 2021
BUNTING, Michael	1	0	0	0	-2	12	TOR 2022
BURAKOVSKY, Andre	4	0	0	0	1	4	WSH 2018, COL 2020, COL 2021, SEA 2024
BURMISTROV, Alexander	1	0	0	0	E	0	WPG 2016
BURNS, Brent	2	1	1 0	2	-1	0	SJS 2015, CAR 2023
BURROWS, Alexandre	2 2	0 0	0	0	-1 -3	2 2	VAN 2014, OTT 2017
BYFUGLIEN, Dustin BYRAM, Bowen	2 1	0	0	0 0	-3 E	2	CHI 2009, WPG 2016 COL 2021
BYRON, Paul	2	2	0	2	1	0	MTL 2016, MTL 2017
CALLAHAN, Ryan	3	0	2	2	1	2	NYR 2012, NYR 2014 (x2)
CALVERT, Matt	2	0	0	0	Ë	0	COL 2020, COL 2021
CAMMALLERI, Michael	1	Õ	Õ	Õ	-1	Õ	MTL 2011
CAMPBELL, Brian	3	1	ĩ	2	-4	4	BUF 2008, CHI 2009, CHI 2017
CARCILLO, Daniel	4	1	0	1	Ē	11	PHI 2010, NYR 2014 (x2), CHI 2015
CAREY, Paul	1	1	0	1	1	0	NYR 2018
CARLE, Matt	2	0	1	1	-1	2	PHI 2010, PHI 2012
CARLO, Brandon	3	0	0	0	2	4	BOS 2019, BOS 2021, BOS 2023
CARLSON, John	3	1	2	3	-1	4	WSH 2011, WSH 2015, WSH 2018
CARR, Daniel	2	0	0	0	-1	0	MTL 2016, MTL 2017
CARRICK, Connor	1	0	1	1	1	0	TOR 2017
CARRIER, William	2	0	0	0	-1	2	VGK 2021, VGK 2024
CARTER, Jeff	5	0	3	3	-4	4	PHI 2010, LAK 2014, LAK 2015, LAK 2020, PIT 2023
CARTER, Ryan	2	1	1	2	Е	4	NJD 2014, MIN 2016
CAVE, Colby	1	0	0	0	-1	0	BOS 2019
CECI, Cody	3	1	0	1	4	0	OTT 2014, OTT 2017, EDM 2023
CERNAK, Erik	1	0	0	0	E	0	TBL 2022
CHABOT, Thomas	1	0	0	0	E	2	OTT 2017
CHARA, Zdeno	3	0	1	1	E	2	BOS 2010, BOS 2016, BOS 2019
CHATFIELD, Jalen	1	0	1	1	2	0	CAR 2023
CHELIOS, Chris	1	0	0	0	E	0	DET 2009
CHIAROT, Ben	1	0	0	0	E	0	WPG 2016
CHIMERA, Jason	3	0	2	2	3	4	EDM 2003, WSH 2011, WSH 2015
CHRISTENSEN, Erik	1	0	0	0	E	0	PIT 2008
CIRELLI, Anthony	1 4	0	0	0	1	0	TBL 2022
CLAESSON Frodrik	1	0	0	0	E 1	0	NYI 2014 OTT 2017
CLAESSON, Fredrik CLARKSON, David	1	0 0	0 0	0 0	1 E	0 0	OTT 2017 TOR 2014
JEANNOUN, DAVIU	I	0	0	0	Ľ	0	

Skater	GP	G	Α	Р	+/-	PIM	Team(s)
CLEARY, Daniel	2	0	1	1	E	0	DET 2009, DET 2014
CLIFFORD, Kyle	2	1	0	1	1	5	LAK 2014, LAK 2015
CLIFTON, Connor	2	0	2	2	2	0	BOS 2021, BOS 2023
CLOWE, Ryane	1	0	1	1	-2	0	NJD 2014
CLUTTERBUCK, Cal	1	0	1	1	Е	0	NYI 2014
COBURN, Braydon	2	0	0	0	1	0	PHI 2010, PHI 2012
COGLIANO, Andrew	2	1	0	1	2	0	ANA 2014, DAL 2020
COLE, lan	2	0	0	0	1	0	PIT 2017, COL 2020
COLEMAN, Blake	1	0	0	0	-1	2	CGY 2023
COLTON, Ross	1	0	0	0	Е	0	TBL 2022
COMEAU, Blake	2	1	1	2	Е	4	COL 2016, DAL 2020
COMPHER, J.T.	2	0	0	0	-2	0	COL 2020, COL 2021
CONACHER, Cory	1	0	0	0	E	0	OTT 2014
CONDRA, Erik	1	0	1	1	1	0	OTT 2014
CONNOLLY, Brett	2	0	0	0	-1	0	BOS 2016, WSH 2018
CONNOLLY, Tim	1	0	1	1	E	2	BUF 2008
CONNOR, Kyle	2	0	1	1	E	0	WPG 2016, WPG 2019
COOKE, Matt	1	0	0	0	E	0	PIT 2011
COPP, Andrew	1	0	0	0	E	2	WPG 2019
CORONATO, Matt	1	0	0	0	-1	0	CGY 2023
COTTER, Paul	1	0	0	0	-2	0	VGK 2024
COUSINS, Nick	1	0	0	0	-1	0	PHI 2017
COUTURE, Logan	1	0	0	0	1	0	SJS 2015
COUTURIER, Sean	4	2	2	4	-3	2	PHI 2012, PHI 2017, PHI 2019, PHI 2021
COYLE, Charlie	3	1	0	1	1	0	MIN 2016, BOS 2021, BOS 2023
COZENS, Dylan	1	0	1	1	3	10	BUF 2022
CROSBY, Sidney	6	2	2	4	-3	0	PIT 2008, PIT 2011, PIT 2014, PIT 2017, PIT 2019, PIT 2023
CROSS, Cory	1	0	0	0	-1	2	EDM 2003
CULLEN, Matt	2 1	1	0	1	1	2	PIT 2017, PIT 2019
DACKELL, Andreas	1	0	0	0	-1 E	0	MTL 2003
DAHLIN, Rasmus	2	0	0 0	0 0		2 0	BUF 2022
DAHLSTROM, Carl DALPE, Zac	2 1	0 0	0	0	1 -1	0	CHI 2019, WPG 2019 VAN 2014
D'AMIGO, Jerry	1	0	0	0	E	0	TOR 2014
DANAULT, Phillip	2	0	0	0	-2	6	CHI 2016, MTL 2017
DATSYUK, Pavel	3	1	0	1	2	4	DET 2009, DET 2014, DET 2016
de HAAN, Calvin	2	0	Õ	0	3	0	NYI 2014, CAR 2023
DeBRINCAT, Alex	1	Õ	Õ	Õ	-1	Õ	CHI 2019
DeBRUSK, Jake	3	2	0	2	1	0	BOS 2019, BOS 2021, BOS 2023
DeKEYSER, Danny	3	0	0	0	-3	2	DET 2014, DET 2016, DET 2017
DEL ZOTTO, Michael	1	0	0	0	Е	0	NYR 2012
DERMOTT, Travis	1	0	1	1	1	2	TOR 2018
DESHARNAIS, David	3	1	0	1	E	4	MTL 2011, MTL 2016, NYR 2018
DESHARNAIS, Vincent	1	1	0	1	1	2	EDM 2023
DESJARDINS, Andrew	3	0	0	0	-1	0	SJS 2015, CHI 2016, CHI 2017
DESLAURIERS, Nicolas	1	0	0	0	E	0	MTL 2017
DESPRES, Simon	1	0	0	0	-1	4	PIT 2014
DIAZ, Raphael	1	0	0	0	-1	0	VAN 2014
DICKINSON, Jason	1	0	1	1	1	0	DAL 2020
DILLON, Brenden	1	0	0	0	E	2	SJS 2015
DJOOS, Christian	•	0	0	0	E	0	WSH 2018
DONOVAN, Matt DONSKOI, Joonas	1 2	0 0	1 0	1 0	1 -2	0 2	NYI 2014 COL 2020, COL 2021
DOUGHTY, Drew	3	0	0	0	-2	2	LAK 2014, LAK 2015, LAK 2020
DRAISAITL, Leon	2	0	2	2	3	2	EDM 2016, EDM 2023
DRAPER, Kris	1	0	0	0	-1	0	DET 2009
DROUIN, Jonathan	1	0	0	0	-2	0	MTL 2017
DUBE, Dillon	1	0	0	0	-3	0	CGY 2023
DUBINSKY, Brandon	1	Õ	1	1	1	0 0	NYR 2012
DUCHENE, Matt	4	1	1	2	Ē	Õ	COL 2016, OTT 2017, NSH 2020, NSH 2022
DUEHR, Walker	1	0 0	0	0	Ē	õ	CGY 2023
DUHAIME, Brandon	1	Ō	0	0	-2	0	MIN 2022
DUMBA, Matt	2	1	0	1	3	2	MIN 2016, MIN 2022
DUMONT, Gabriel	1	0	Õ	0	Ĕ	0	OTT 2017
DUMOULIN, Brian	4	Õ	1	1	1	2	PIT 2017, PIT 2019, PIT 2023, SEA 2024
DUNN, Vince	1	0	1	1	2	0	SEA 2024
DUPUIS, Pascal	1	0	0	0	-1	0	PIT 2011

Olastan	00	•	•	-			T =(-)
Skater	GP	G	A	P	+/-	PIM	Team(s)
DVORAK, Radek	1	0	1	1	1	0	EDM 2003
DZINGEL, Ryan	1	0	0	0	E	0	OTT 2017
EAGER, Ben	1	1 0	0 0	1 0	E E	2 0	CHI 2009
EAKIN, Cody EAVES, Patrick	1	0	0	0	Ē	0	BUF 2022 DET 2014
EBERLE, Jordan	2	0	0	0	Ē	0	EDM 2016, SEA 2024
EDLER, Alexander	1	0	0	0	-1	0	VAN 2014
EDMUNDSON, Joel	1	0	0	0	2	0	STL 2017
EHLERS, Nikolaj	2	0 0	Ő	0 0	-1	Ő	WPG 2016, WPG 2019
EICHEL, Jack	2	Õ	Õ	õ	-1	Õ	BUF 2018, VGK 2024
EKHOLM, Mattias	3	0	0	0	-1	0	NSH 2020, NSH 2022, EDM 2023
ELIAS, Patrik	1	2	0	2	Е	2	NJD 2014
ELLER, Lars	4	0	0	0	Е	6	MTL 2011, MTL 2016, WSH 2018, WSH 2023
ELLIS, Ryan	1	0	0	0	Е	0	NSH 2020
EMELIN, Alexei	1	0	1	1	3	0	MTL 2016
ENGELLAND, Deryk	2	0	0	0	-2	0	PIT 2011, PIT 2014
ENGVALL, Pierre	1	0	0	0	E	2	TOR 2022
ENSTROM, Toby	1	0	0	0	-1	0	WPG 2016
ERICSSON, Jonathan	2	1	0	1	2	0	DET 2016, DET 2017
ERIKSSON, Loui	1	0	0	0	Е	0	BOS 2016
ERNE, Adam	1	0	0	0	Е	0	EDM 2023
ERSKINE, John	1	0	1	1	Е	7	WSH 2011
FABBRI, Robby	1	0	2	2	2	2	STL 2017
FABBRO, Dante	2	1	0	1	-1	0	NSH 2020, NSH 2022
FAKSA, Radek	1	0	1	1	1	2	DAL 2020
FARABEE, Joel	1	1	0	1	-2	0	PHI 2021
FAST, Jesper	2	0	1	1	E	0	NYR 2018, CAR 2023
FAULK, Justin	1	0	0	0	E	0	STL 2022
FAYNE, Mark	1	0	1	1	1	2	NJD 2014
FEDOTENKO, Ruslan	1	0	0	0	-1	0	NYR 2012
FEHERVARY, Martin	1 3	0	0 1	0	E	0	WSH 2023
FEHR, Eric FERENCE, Andrew	3 1	3 0	0	4 0	3 E	2 0	WSH 2011, WSH 2015, PIT 2017 BOS 2010
FERGUSON, Scott	1	0	0	0	-1	0	EDM 2003
FERRARO, Landon	1	0	0	0	E	0	BOS 2016
FIALA, Kevin	1	1	0	1	Ē	0	MIN 2022
FILPPULA, Valtteri	1	0	Ő	0	-1	2	DET 2009
FISTRIC, Mark	1	Õ	Õ	õ	Ė	ō	ANA 2014
FLEISCHMANN, Tomas	1	0	0	0	1	0	MTL 2016
FLYNN, Brian	1	0	1	1	2	0	MTL 2016
FOEGELE, Warren	1	0	0	0	Е	0	EDM 2023
FOLIGNO, Marcus	1	0	0	0	Е	0	MIN 2022
FOLIGNO, Nick	1	0	0	0	Е	0	BOS 2023
FOLIN, Christian	1	0	0	0	Е	0	MIN 2016
FONTAINE, Justin	1	0	1	1	Е	0	MIN 2016
FOOTE, Cal	1	0	1	1	1	0	TBL 2022
FORBORT, Derek	1	0	0	0	-1	0	BOS 2023
FORSBACKA KARLSSON, Jal		0	0	0	-1	0	BOS 2019
FORSBERG, Filip	2	1	1	2	E	0	NSH 2020, NSH 2022
FORSLING, Gustav	1	0	0	0	-1	2	CHI 2019
FOWLER, Cam	1	0	0	0	1	0	ANA 2014
FRANSON, Cody	1	0	0	0	-2	0	TOR 2014
FRANZEN, Johan	1	0	1	1	2	0	DET 2009
FRASER, Colin	2 1	0 0	0	0	-1 -1	2	CHI 2009, LAK 2014
FRATTIN, Matt	2	0 1	0 0	0 1	-1 -1	0	LAK 2014
FREDERIC, Trent FRIEDMAN, Mark	2	0	0	0	-1	0 0	BOS 2021, BOS 2023 PHI 2021, PIT 2023
FRK, Martin	1	0	0	0	-1	0	LAK 2020
FROESE, Byron	1	0	0	0	E	2	MTL 2017
FROLIK, Michael	1	0	0	0	E	0	CGY 2019
GABORIK, Marian	2	1	0	1	E	0	NYR 2012, LAK 2015
GAGNE, Simon	1	0	0	0	E	0	PHI 2010
GALCHENYUK, Alex	2	0	Ő	0	-3	0	MTL 2016, MTL 2017
GALLAGHER, Brendan	2	1	1	2	1	Ő	MTL 2016, MTL 2017
GARDINER, Jake	3	0	2	2	1	Õ	TOR 2014, TOR 2017, TOR 2018
GARRISON, Jason	1	1	ō	1	-1	Õ	VAN 2014
GAUDREAU, Frederick	1	0	0	0	-1	0	MIN 2022

Skotor	GP	c	^	в	.,	PIM	Team(a)
Skater GAUDREAU, Johnny	1	G 0	A 1	P 1	+/- E	F IIVI 0	Team(s) CGY 2019
GAUNCE, Cameron	1	0	0	0	E	2	PIT 2017
GAUSTAD, Paul	1	0	0	0	Ē	0	BUF 2008
GAUTHIER, Frederik	1	Õ	Õ	Õ	Ē	0 0	TOR 2017
GELINAS, Eric	1	Õ	Õ	Õ	-2	Õ	NJD 2014
GETZLAF, Ryan	1	0	1	1	1	0	ANA 2014
GIBBONS, Brian	1	0	0	0	-1	0	PIT 2014
GILBERT, Dennis	1	0	0	0	Е	2	CGY 2023
GILL, Hal	1	0	0	0	Е	2	MTL 2011
GIONTA, Brian	1	0	0	0	-1	0	MTL 2011
GIONTA, Stephen	1	0	0	0	-1	0	NJD 2014
GIORDANO, Mark	2	0	0	0	1	2	CGY 2011, CGY 2019
GIRARD, Samuel	2	2	0	2	1	0	COL 2020, COL 2021
GIRARDI, Dan	3	0	0	0	E	0	NYR 2012, NYR 2014 (x2)
GIRGENSONS, Zemgus	1	0	0	0	-1	0	BUF 2018
GIROUX, Claude	4	2	2	4	3	0	PHI 2010, PHI 2012, PHI 2017, PHI 2019
GLASS, Cody	1	0	0	0	1	0	VGK 2021
GLASS, Tanner	1	0	0	0	-2	2	PIT 2014 CGY 2011
GLENCROSS, Curtis	1	0	1	1 1	1	0	
GLENDENING, Luke GOLIGOSKI, Alex	3 2	0 0	1 1	1	E 1	0 0	DET 2014, DET 2016, DET 2017 PIT 2011, MIN 2022
GOMEZ, Scott	1	0	0	0	Ē	0	MTL 2011
GONCHAR, Sergei	1	0	0	0	E	0	PIT 2008
GORGES, Josh	1	0	0	0	-1	0	BUF 2018
GOSTISBEHERE, Shayne	3	1	0	1	-3	4	PHI 2017, PHI 2019, PHI 2021
GOURDE, Yanni	1	1	Ő	1	2	0	SEA 2024
GRABNER, Michael	2	1	Õ	1	1	Õ	NYI 2014, NYR 2018
GRANLUND, Mikael	3	0 0	1	1	-1	Õ	MIN 2016, NSH 2020, NSH 2022
GRAVES, Ryan	2	0	0	0	Ē	0	COL 2020, COL 2021
GREEN, Mike	3	0	3	3	3	4	WSH 2011, WSH 2015, DET 2016
GREENE, Andy	1	0	0	0	Е	0	NJD 2014
GREENE, Matt	1	0	0	0	Е	0	LAK 2015
GREENING, Colin	1	1	0	1	1	2	OTT 2014
GREENWAY, Jordan	1	0	0	0	-1	0	MIN 2022
GREER, A.J.	1	1	0	1	-1	0	CGY 2023
GRIFFITH, Seth	1	0	0	0	-3	0	BOS 2016
GRIGORENKO, Mikhail	1	0	1	1	1	0	COL 2016
GRIMALDI, Rocco	1	0	0	0	E	0	NSH 2020
GRYBA, Eric	2	0	1	1	1	4	OTT 2014, EDM 2016
GRZELCYK, Matt	2	0	2	2	3	6	BOS 2019, BOS 2023
GUDAS, Radko	1	0	0	0	E	0	PHI 2017
GUENTZEL, Jake GUNNARSSON, Carl	3 2	0 0	2 0	2 0	1 2	2 0	PIT 2017, PIT 2019, PIT 2023 TOR 2014, STL 2017
GURIANOV, Denis	1	0	0	0	Ē	0	DAL 2020
GUSTAFSSON, David	1	0	0	0	E	0	WPG 2019
GUSTAFSSON, Erik	3	0	1	1	Ē	2	CHI 2019, PHI 2021, WSH 2023
HAGELIN, Carl	4	1	0	1	Ē	0	NYR 2012, NYR 2014 (x2), PIT 2017
HAGG, Robert	3	0	1	1	1	4	PHI 2019, PHI 2021, BUF 2022
HAGMAN, Niklas	1	0	0	0	Е	0	CGY 2011
HAGUE, Nicolas	2	0	0	0	-1	0	VGK 2021, VGK 2024
HAINSEY, Ron	2	0	0	0	Е	0	PIT 2017, TOR 2018
HALL, Adam	1	0	0	0	Е	0	PIT 2008
HALL, Taylor	1	0	1	1	E	0	BOS 2023
HALPERN, Jeff	1	0	0	0	Е	0	MTL 2011
HAMHUIS, Dan	2	0	1	1	-1	0	VAN 2014, NSH 2020
HAMONIC, Travis	1	0	0	0	E	0	CGY 2019
HAMRLIK, Roman	1	0	0	0	-1	4	MTL 2011
HANDZUS, Michal	1	0	1	1	1	0	CHI 2014
HANIFIN, Noah	2	0	0	0	-1	0	CGY 2019, CGY 2023
HANNAN, Scott	2	0	0	0	1	0	WSH 2011, SJS 2015
HANSEN, Jannik	1	0	1	1	-1	2	VAN 2014
HARPUR, Ben	1	0 1	0 1	0 2	E E	0 4	NSH 2022 CHI 2017 MIN 2022
HARTMAN, Ryan	2 2	0		2		4 12	CHI 2017, MIN 2022 PHI 2010, PHI 2012
HARTNELL, Scott HATHAWAY, Garnet	<u> </u>	0	2 <mark>0</mark>	2	1 <i>E</i>	12	PHI 2010, PHI 2012 WSH 2023
HAULA, Erik	1	1	2	3	⊑ 3	0	MIN 2016
HAVLAT, Martin	1	1	2	3	E	0	CHI 2009
	•	•	-		_	Ŭ	

Skater GP G A P H Team(s) HAYDEN, John 1 0 1 1 E 4 BDS 2016 H1201 HAYDEN, John 1 0 1 1 E 4 BDS 2018 H1201 HEIMEN, Danton 1 0 0 1 1 0 BDS 2019, PIT 2023 HEIMEN, Danton 1 0 0 0 1 0 DAL 2020 HEIMEN, Danton 1 0 0 0 E DWSH 2011 HEIMEN, CK, Matt 1 0 0 0 E DWSH 2014 HEIMEN, CK, Matt 1 0 0 0 E DWSH 2015 HIKZER, Thomas 1 0 0 D E DH 2020 HINTZ, RODO 1 1 D DWSH 2015, CHI 2016, CHI 2017, BUF 2022 HULLEN, Jaak 1 1 D DL 2020 DH 2020 HUALLEN, JAAK								
HAYES, Kowin 1 0 1 1 E 4 BOS 2016 HECHT, Jochan 1 0 0 -1 0 BUF 2008 HEDMAN, Victor 1 1 E 2 NYR 2018, PHI 2021 HEINEN, Danton 2 0 1 1 E 2 HEINEN, Danton 2 0 1 1 E 2 HEINEN, Danton 2 0 1 1 2 3 D DET 2023 HEMSKY, Ales 1 0 0 2 0 EDM 2003 HIMER HIMER N/R 2011 HERTL, Tomas 1 0 0 -2 VAX 2014 HIMER HIMER HIMER ROW 2015 HIMER HIMER<		GP				+/-	PIM	
HAYES, Kovin [*] HAYES, Kovin[*] PLCHT, Jochen 1 0 1 1 E TBL 2022 TBL 2023 TBL 2023 TBL 2023 TBL 2024 TBL 2024 TBL 2025 TBL 2025<!--</td--><td></td><td>1</td><td></td><td>0</td><td></td><td></td><td></td><td>BUF 2022</td>		1		0				BUF 2022
HECHT, Jochan 1 0 0 -1 0 BU2006 HEDMAN, Victor 1 1 1 0 BOS 2019, PIT 2023 HEISKANEN, Miro 0 0 1 0 DAL 2020 HEISKANEN, Miro 1 0 0 1 0 DAL 2020 HEISKANEN, Miro 1 0 0 2 DET 2016 DAL 2020 HEISKANEN, Miro 1 0 0 2 D W12011 HENRIC, Askan 1 0 0 2 NJD 2014 HINGTROZA, Vinnie 1 0 1 1 D W12015 HINGTROZA, Vinnie 2 0 0 E O CH 2016, CH 2017, BUF 2022 HINGTROZA, Vinnie 1 0 0 E O CH 2016, CH 2017, BUF 2022 HOLLAND, Pater 0 0 E O TT 2014, CH 2015, CH 2016, CH 2017, BUF 2017 HOLDEN, Nick 3 0 0 E D	HAYES, Jimmy	1	0	1	1	E	4	BOS 2016
HECHT, Jochen 1 0 0 -1 0 BU2008 HEDMAN, Viotor 1 1 1 1 0 BOS 2019, PIT 2023 HEISKAREN, Miro 0 0 1 1 0 BOS 2019, PIT 2023 HEISKAREN, Miro 1 1 2 3 0 DET 2016 HEISKAREN, Miro 1 0 0 -2 0 EDM 2003 HENRY, Alss 1 0 0 -2 0 W35 2016 HICKEY, Thomas 1 0 0 -2 VAN 2014 HINGSTROZA, Vinnie 3 2 1 3 E 2 CH 2016, CH 2017, BUF 2022 HINZ, Roope 1 0 1 1 E DAL 2020 IVAN 2014 HULLAND, STROZA, Vinnie 3 2 1 TOR 2014, CH 2015, CH 2016, CH 2017 HOLLAND, Febra 1 0 1 1 TOR 2014 IVAN 2014 HOLLAND, Febra 0 0	HAYES, Kevin	2	0	3	3	1	2	NYR 2018, PHI 2021
HEDMAN, Victor 1 0 1 1 E 2 TBL 2022 HEINSK, Danton 1 0 0 1 1 0 DA 2020 HEISKANEN, Miro 1 0 0 -2 0 EDM 2003 HEMSKY, Aks 1 0 0 -2 0 EDM 2003 HENDRIGKS, Mait 1 0 0 -2 0 WSH 2011 HERT, Tornas 1 0 0 -2 0 VAN 2014 HICKEY, Thomas 1 0 0 -2 0 VAN 2014 HICKEY, Thomas 1 0 0 -2 0 VAN 2014 HILEN, Jack 1 0 0 0 E 0 DA 2020 HINTZ, Rocope 1 1 1 0 DA 2020 CL 2016, CH 2017, BUF 2022 HINTZ, Rocope 1 1 1 DA 2020 CD 2016, CH 2017, BUF 2022 HORLOWAY, Dylan 1 <		1	0	0		-1		BUF 2008
HEINKN Description 2 0 1 1 1 0 DATA HELSKANEN, Miro 1 1 1 2 3 0 DET 2016 HEMSKY, Ales 1 0 0 -2 EDM 2003 HENRROLE, Adam 1 0 0 -2 DET 2016 HERRICK, Mait 1 0 0 -3 NJD 2014 HERRICK, Adam 1 0 0 -4 NAD 2014 HERRICK, Chris 1 0 1 1 0 VAN 2014 HILGGINS, Chris 1 0 1 1 E DAL 2020 HINOSTROZA, Minite 3 0 0 E OHLA 2015, CHI 2017, BUF 2022 HINOSTROZA, Minite 3 0 0 -2 CL 2016, NTR 2018, WGK 2021 HOLDEN, Nickit 3 0 0 E DET 2014, OTT 2017 HOLDEN, Toritic 1 0 0 E DET 2014, OTT 2017 <		1		1		F		
HEISKANEN, Miro 1 0 0 0 1 0 DAL 2020 HEMKY, Ales 1 0 0 -2 0 EDM 2003 HENDRICKS, Matt 0 0 0 -2 0 WSH 2011 HENDRICKS, Matt 1 0 0 -3 0 NJD 2014 HERTL, Tomas 1 0 0 -1 0 NJD 2014 HIGGINS, Christ 1 0 1 1 0 VM12014 HIGGINS, Christ 1 0 1 1 0 DAL 2020 HJALAMARSSON, Nikias 4 0 0 0 E 0 CH1 2014, CH1 2017, BUF 2022 HOLL, Jusin 1 0 0 -1 TOR 2022 CH1 2014, CH1 2017, BUF 2022 HOLL, Jusin 1 0 0 -2 COL2016, MYR 2018, VGK 2021 HOLL, Jusin 0 0 -1 TOR 2014, CH1 2017, BUF 2022 HOLL, Jusin 0 0								
HELM, Darnan 1 1 1 1 2 3 0 DET 2016 HEMSRY, Alas 1 0 0 0 -2 0 WSH 2011 HENRIQLE, Adam 1 0 0 0 -3 NLD 2014 HERRI, Tomas 1 0 0 -1 NY12014 HIGGRNS, Chris 1 0 0 -2 0 VAN 2014 HINDSTROZA, Vinnie 3 2 1 3 E CHI 2016, CHI 2017, BUF 2022 HINTZ, Rooga 1 1 E DAL 2020 DU16, CHI 2017, CHI 2016, CHI 2017, CHI 2016, CHI 2017 HOFFMAN, Mike 2 0 0 E CHI 2014, CHI 2017, CHI 2017 HOLLAND, Pater 1 0 0 E CHI 2016, CHI 2017, CHI 2017 HOLLAND, Pater 1 0 0 E CHI 2016, CHI 2017, CHI 2017 HOLLAND, Pater 1 0 0 E DH 2023 HOLLAND, Tomas 1 0		1						
HEMSKY, Ales 1 0 0 0 -2 0 EDM 2003 HENDRICKS, Matt 1 0 0 0 -3 0 NUD 2014 HERTL, Tomas 1 0 0 0 -2 VKN 2014 HICKEY, Thomas 1 0 0 -2 VKN 2014 HILLEN, Jack 1 1 1 0 WSH 2015 HINGT, Roope 1 1 1 0 VKN 2014 HINGTROZA, Vinnie 2 0 0 E 0 CH12016, CH12017 HOLDEN, Nick 3 0 0 -2 COL 2016, NKR 2014 EDM 2022 HOLLAND, Patar 1 0 0 E 0 DET 2022 HOLMAN, Tomas 1 0 0 E DEM 2023 DET 2008 HOLLAND, Patar 1 0 0 E DEM 2023 DET 2009 HOLLAND, Patar 1 0 0 E DEM 2		1						
HENDRICKS, Mait 1 0 0 0 E 0 WSH 2011 HERRIQUE, Adam 1 0 0 0 E 0 NJZ 2014 HICKEY, Tromas 1 0 0 -2 0 VAN 2014 HICKEY, Tromas 1 0 0 -2 0 VAN 2014 HINDR, Chris 1 0 0 -2 0 VAN 2014 HINDR, SChris 1 1 E DAL 2020 VAN 2016, CHI 2017, CHI 2016, CHI 2017 HINTZ, Roog 0 0 E 0 CTI 2014, CHI 2015, CHI 2016, CHI 2017 HOFFMAN, Mike 2 0 0 E 0 CTI 2014, CHI 2015, CHI 2016, CHI 2017 HOLLAND, Pair 0 0 E 0 CTI 2017 CHI 2014, CHI 2015, CHI 2016, CHI 2017 HOLLAND, Pair 1 0 0 E D CTI 2017 HOLLAND, Pair 1 0 0 E D DEM 2023 HOL		1						
HENRLQUE, Adam 1 0 0 -3 0 NUD 2014 HICKEY, Thomas 1 0 0 -1 0 NYI 2014 HIGGNS, Chris 1 0 1 1 1 0 WIM 2014 HINGSTROS, Vinnie 3 2 1 3 E CH12016, CH12017, BUF 2022 HINT, Roopa 1 0 1 1 E DAL 2020 HINT, Roopa 1 0 1 E DAL 2020, CH12017, CH12017, CH12016, CH12017 HOLLAND, Nikk 3 0 0 -2 CDL 2016, IVR 2018, VGK 2021 HOLLAND, Peter 1 0 0 -1 O TOR 2022 HOLMAY, Dylan 1 0 0 E DM 2030 DAL 2014 HOLLAND, Peter 1 1 1 D DET 2009 DAL 2014 HOLLAND, Peter 1 1 1 D DET 2003 DAL 2014 HOLLMAY, Tpain 0 0		1						
HERTL, Tomas 1 0 0 0 E 0 SJS 2015 HICKEY, Thomas 1 0 0 -2 0 VAN 2014 HIGSINS, Chris 1 0 0 -2 0 VAN 2014 HINLER, Jack 1 1 0 WSH 2015 UAL 2020 HJALLMARSSON, Mikias 4 0 0 E 0 CHI 2014, CHI 2017, CHI 2016, CHI 2017 HOLEN, Nick 3 0 0 -2 2 COL 2016, NYR 2018, VGK 2021 HOLL, Jusin 1 0 0 E 0 TOR 2014 HOLLOWAY, Dylan 1 0 0 E DET 2009 CHI 2014, CHI 2015 HOWAY, Dylan 1 0 0 E DET 2009 CHI 2014, CHI 2014, CHI 2015 HOWEN, Brett 1 0 0 -1 UKY 2023 DET 2009 HODER, Kirk 1 2 1 3 0 DET 2009 HOWEN, Brett <td< td=""><td></td><td>1</td><td></td><td></td><td></td><td></td><td></td><td></td></td<>		1						
HICKEY, Thomas 1 0 0 -1 0 NYI 2014 HIGGINS, Chris 1 0 1 1 1 0 WSH 2015 HINGSTROS, Vinnie 3 2 1 3 E CHI 2016, CHI 2017, BUF 2022 HINTS, Roope 1 0 1 1 E DAL 2020 HINTS, Roope 1 0 1 1 E DAL 2020 HOLEAN, Nikk 3 0 0 E OTT 2014, CHI 2015, CHI 2016, CHI 2017 HOLLAND, Peter 1 0 0 E TOR 2022 COL 2016, NYR 2018, VGK 2021 HOLLAND, Peter 1 0 0 E DE 2009 HOROCOFF, Shawn 1 0 DET 2009, CHI 2015, CHI 2015 HOWEN, Brett 1 0 1 1 1 DET 2009, CHI 2014, CHI 2015 HOWDEN, Brett 1 0 0 1 DET 2009, CHI 2014, CHI 2015 HOWEN, Brett 1 0 0 -1 US 2020		1		-				
HIGGNS, Chris 1 0 0 -2 0 VAN 2014 HILLEN, Jack 1 1 0 WB 2015 HINZ, Roope 1 1 0 WB 2015 HINZ, Roope 1 1 E 0 DAL 2020 HJALLARRSCM, Nikias 4 0 0 E 0 CHI 2014, CHI 2015, CHI 2016, CHI 2017 HOELDEN, Nick 3 0 0 -2 2 COL 2016, NYR 2018, VGK 2021 HOLL, Jusin 1 0 0 E 0 TOR 2022 HOLLMAND, Peter 1 0 0 E E DET 2009 HOLLMAY, Polan 0 0 E D ED 203 HONROFT, Shawn 1 0 0 -1 O VGK 2023 HUDEN, Charles 1 0 0 -1 O VGK 2023 HUDEN, Charles 1 0 0 -2 DET 2009, CHI 2014, CHI 2015 HOWROPEN, Brett 1 0 0 -2 D CGY 2023 HUDEN, Charles		1		0	0		0	SJS 2015
HILEN, Jack 1 0 1 1 1 0 WSH 2015 HINOSTROZA, Vinnie 3 2 1 3 E 2 CH12016, CH12017, BUF 2022 HINOSTROZA, Vinnie 1 0 1 1 E 0 DAL 2020 HURDSTROZA, Vinnie 1 0 0 E 0 OTT 2014, CH12016, CH12016, CH12017, CH12016, CH12017, CH12016, CH12017, CH12016, CH12017, CH12016, CH12017, CH12019 HOLLAND, Peter 1 0 0 E EDM 2003 EDM 2003 HOCLONWA, Tomas 1 0 0 E EDM 2003 EDM 2003 HORROVIST, Patric 2 0 1 1 1 DET 2009 HUDER, Linin 1 2 1 3 3 DET 2009 HUDIN, Dryden 1 0 0 -E 0 MTL 2017, CH12019, CH12014, CH12015 HUDIN, Dryden 1 0 0 -E DET 2009 <t< td=""><td>HICKEY, Thomas</td><td>1</td><td>0</td><td>0</td><td>0</td><td>-1</td><td>0</td><td>NYI 2014</td></t<>	HICKEY, Thomas	1	0	0	0	-1	0	NYI 2014
HINGSTROZA, Vinnie 3 2 1 3 E 2 CHI 2017, BUF 2022 HUNTZ, Roope 1 1 E 0 DAL 2020 HUALMARSSON, Niklas 4 0 0 0 E 0 CHI 2014, CHI 2015, CHI 2017, CHI 2017 HODEPN, Nick 3 0 0 0 -2 2 COL 2016, NRR 2018, VGK 2021 HOLLAND, Peter 1 0 0 0 E 0 TOR 2014 HOLLAND, Peter 1 0 0 0 E 0 DET 2009 HORCOFF, Shawn 1 0 1 1 1 0 DET 2009, CHI 2014, CHI 2015 HUBSR, Manan 3 0 4 4 2 2 DET 2009, CHI 2014, CHI 2015 HUBOR, Charles 1 0 0 -1 0 VGK 2023 HUBOR, Charles 1 0 0 -2 0 CGY 2023 HUBOR, Charles 1 0 0	HIGGINS, Chris	1	0	0	0	-2	0	VAN 2014
HINGSTROZA, Vinnie 3 2 1 3 E 2 CHI 2017, BUF 2022 HUNTZ, Roope 1 1 E 0 DAL 2020 HUALMARSSON, Niklas 4 0 0 0 E 0 CHI 2014, CHI 2015, CHI 2017, CHI 2017 HODEPN, Nick 3 0 0 0 -2 2 COL 2016, NRR 2018, VGK 2021 HOLLAND, Peter 1 0 0 0 E 0 TOR 2014 HOLLAND, Peter 1 0 0 0 E 0 DET 2009 HORCOFF, Shawn 1 0 1 1 1 0 DET 2009, CHI 2014, CHI 2015 HUBSR, Manan 3 0 4 4 2 2 DET 2009, CHI 2014, CHI 2015 HUBOR, Charles 1 0 0 -1 0 VGK 2023 HUBOR, Charles 1 0 0 -2 0 CGY 2023 HUBOR, Charles 1 0 0	HILLEN, Jack	1	0	1	1	1	0	WSH 2015
HINT2, Roope 1 0 1 1 E 0 DAL 2020 HUALMARSSON, Nikias 4 0 0 0 E 0 OTT 2014, CHI 2015, CHI 2016, CHI 2017 HOLEN, Nick 3 0 0 0 -2 2 COL 2016, NYR 2018, VGK 2021 HOLL, Justin 1 0 0 0 E 0 TOR 2014 HOLLAND, Peter 1 0 0 E 0 EDM 2023 HORNOVIST, Patric 2 0 1 1 0 DET 2009 HORNOVIST, Patric 2 0 1 1 0 DET 2009, CHI 2014, CHI 2015 HONDEN, Irrans 1 0 0 -1 0 VCK 2024 HUDEN, Grantan 1 0 0 -1 0 VCK 2024 HUDEN, Charles 1 0 0 -2 0 CGY 2023 HUDEN, Kint 2 0 0 -1 0 NCK 2020		3		1	3	Е	2	CHI 2016, CHI 2017, BUF 2022
HJALMARSSON, Niklas 4 0 0 0 E 0 CHI 2014, CHI 2015, CHI 2017 HOEFFMAN, Nikke 2 0 0 0 -2 2 COL 2014, OTT 2017 HOLL, Jusin 1 0 0 0 -2 2 COL 2016, INR 2018, VGK 2021 HOLLAND, Peter 1 0 0 0 E 0 TOR 2014 HOLLAND, Peter 1 0 0 0 E 0 DEM 2003 HOLLOWKY, Dylan 0 0 0 E 0 DET 2009 HORCOFF, Shawn 1 0 0 DET 2009, CHI 2014, CHI 2015 MUDRUCHU, CHI 2014, CHI 2015 MUDRUCHU, CHI 2014 MUDRUCHU, CHI 2014 MUDRUCHU, CHI 20								
HOFFMAN, Mike 2 0 0 0 E 0 OTT 2014, OTT 2017 HOLDEN, Nick 3 0 0 0 2 2 COL 2016, NYR 2018, VGK 2021 HOLLAND, Peter 1 0 0 0 E 0 TOR 2014 HOLMSKOM, Tomas 1 0 0 E 0 EDM 2023 HORKON, Tomas 1 0 0 E 0 EDM 2003 HORKONST, Partic 2 0 1 1 0 DET 2009 HOSKOSA, Marian 1 0 1 1 0 CGY 2023 HUBERDEAU, Jonathan 1 0 1 1 1 0 CGY 2023 HUDON, Charles 1 0 0 -2 CGY 2023 CGY 2023 IGINLA, Jarome 2 0 1 1 1 0 CGY 2023 IGNUA, Jaromin 2 2 3 0 IAK 2020 IAK 2020 <tr< td=""><td></td><td>-</td><td></td><td></td><td></td><td></td><td></td><td></td></tr<>		-						
HOLDEN, Nick 3 0 0 0 -2 2 COLDE, NYR 2018, VGK 2021 HOLL, JAND, Peter 1 0 0 0 E 0 TOR 2022 HOLL, AND, Peter 1 0 0 0 E 0 TOR 2023 HOLMSTROM, Tomas 1 0 1 1 0 DET 2009 HORNGVIST, Patric 2 0 1 1 0 PIT 2017, PIT 2019 HOSSA, Marian 3 0 4 4 2 DET 2009 HUDER, Jiri 1 1 1 0 O -1 0 VGK 2024 HUDER, Jiri 1 2 1 3 3 DET 2009 HUDICK, Matt 2 0 0 -2 0 GGY 2023 HUDIK, Myden 1 0 0 -2 2 0 GGY 2017, COL 2017 HYMAN, Zach 3 0 0 -2 SU 301, TOR 2017 DET 2009 <td></td> <td></td> <td></td> <td></td> <td></td> <td></td> <td></td> <td></td>								
HOLL, Justin 1 0 0 0 -1 0 TOR 2014 HOLLAND, Peter 1 0 0 0 E 0 TOR 2014 HOLMSTROM, Tomas 1 0 1 1 1 0 DET 2009 HORCOFF, Shawn 1 0 0 E DET 2009, CHI 2014, CHI 2015 HORXAVIST, Patric 2 0 1 1 1 0 DTTZ 2009, CHI 2014, CHI 2015 HORXDEN, Brett 1 0 0 -1 0 VGK 2023 HUDDI, Charles 1 0 0 -2 0 CGY 2023 HUDN, KMatt 2 0 0 -1 0 BOS 2010, TOR 2017, EDM 2013 HYMMA, Zach 3 2 3 5 3 O TOR 2018, EDM 2023 ISBISTER, Brad 1 0 0 -2 SJS 2010, TOR 2018, EDM 2023 ISBISTER, Stad 1 0 DALA 2020 IGMLA, Jarorint 2 0 0 <td></td> <td></td> <td></td> <td></td> <td></td> <td></td> <td></td> <td></td>								
HOLLAND, Peter 1 0 0 E 0 TOR 2014 HOLLOWX, Dylan 1 0 1 1 1 0 DEDM 2023 HORCOFF, Shawn 1 0 0 0 E 0 EDM 2003 HORCOFF, Shawn 1 0 0 0 E 0 EDM 2003 HORCOFF, Shawn 1 0 0 -1 0 PT 2009, CHI 2014, CHI 2015 HOWDEN, Breit 1 0 0 -1 0 CGY 2023 HUDLER, Jin 1 2 1 3 0 DET 2009, CHI 2014, CHI 2017 HUNT, Dryden 1 0 0 -2 CGY 2023 I HUNT, Matt 2 0 0 -1 BOS 2010, TOR 2017, EDM 2023 I ISRISTER, Brad 1 0 2 2 SJ 2015, INSH 2020, VSH 2023 I ISRISTER, Brad 1 0 0 -2 SJ 2015, INSH 2020, VSH 2023 I		3						
HOLLOWAY, Dylan 1 0 0 E 0 E 0 DET 2009 HORKOCFF, Shawn 1 0 0 E 0 EDR 2003 HORKOCFF, Shawn 1 0 0 0 E 0 EDT 2009, CHI 2014, CHI 2015 HOSSA, Marian 3 0 4 4 2 2 DET 2009, CHI 2014, CHI 2015 HOWDEN, Brett 1 0 1 1 1 0 CGY 2023 HUDDN, Charles 1 0 0 0 E 0 MTL 2017 HUNWICK, Matt 2 0 0 -1 0 BOS 2010, TOR 2017 HVMAN, Zach 3 2 3 5 3 0 TOR 2017, TOR 2018, EDM 2023 IGNILA, Jarome 2 0 1 1 -1 0 CO2 IGNILA, Jaromir 2 0 0 2 Siz 2015, NSH 2020, WSH 2023 ISIZ 2017, WSH 2023 JACKMAN, Tim 2 <td< td=""><td></td><td>1</td><td></td><td></td><td></td><td></td><td></td><td></td></td<>		1						
HOLMSTROM. Tomas 1 0 1 1 1 0 DE HORCOFF, Shawn 1 0 0 0 E 0 EDM 2003 HORXOFS, Shawn 3 0 4 4 2 DET 2017, PIT 2019 HOSSA, Marian 3 0 4 4 2 DET 2009, CHI 2014, CHI 2015 HOWDEN, Brett 1 0 0 -1 0 VGK 2024 HUDLER, Jiri 1 2 1 3 3 DET 2009 HUNT, Dryden 1 0 0 -2 CGY 2023 HUNT, Dryden 1 0 0 -2 S 3 0 TOR 2017, TOR 2018, EDM 2023 IAFALLO, Alex 1 0 2 2 JACKANAN, TOR 2018, EDM 2023 JAGRA, Jaromir 2 0 1 A 4 200 JACKANAN, Tim 2 0 2 EJS 2017, TOR 2018, DUA 2014 JAGRA, Jaromir 2 0 0 A 4 2 DET 2017, NJA 2014<				-				
HORCOFF, Shawn 1 0 0 E 0 FB 2017, PIT 2019 HOSSA, Marian 3 0 4 4 2 2 DET 2009, CHI 2014, CHI 2015 HOWSA, Marian 1 0 0 0 -1 0 VGK 2024 HUBERDEAU, Jonathan 1 2 1 3 3 0 DET 2009, CHI 2014, CHI 2015 HUDDN, Charles 1 0 0 0 E 0 MTL 2017 HUDN, Charles 1 0 0 0 -2 0 CGY 2023 HUNWCK, Matt 2 0 0 -1 0 BOS 2010, TOR 2017 HYMAN, Zach 1 0 2 3 0 LGY 2014, COL 2016 IRWIN, Matt 3 0 0 2 SJ 2015, NSH 2020, WSH 2023 JACKMAN, Tim 2 0 0 1 5 CGY 2011, COL 2016 JARWIK, Stainas 1 1 2 1 DAL 2020 <td< td=""><td>HOLLOWAY, Dylan</td><td>1</td><td>0</td><td>0</td><td>0</td><td>E</td><td>0</td><td>EDM 2023</td></td<>	HOLLOWAY, Dylan	1	0	0	0	E	0	EDM 2023
HORNQVIST, Patric 2 0 1 1 1 0 PT 2017, PT 2019 HOSSA, Marrian 1 0 0 -1 0 DET 2009, CHI 2014, CHI 2015 HUBERDEAU, Jonathan 1 0 1 -1 0 CGY 2023 HUDLER, Jiri 1 2 1 3 0 DET 2009 HUDN, Charles 1 0 0 0 -2 CGY 2023 HUNT, Dryden 1 0 0 -2 CGY 2023 HUNT, Dryden 1 0 0 -2 CGY 2023 IHVINVICK, Matt 2 0 1 1 -1 0 CGY 2023 IAFALLO, Alex 1 0 2 2 SIS 2010, TOR 2017 TOR 2017 IYMAN, Xarone 2 0 1 1 -1 CGY 2021 IGNILA Jarone 2 0 0 -2 SIS 2015, NSH 2020, WSH 2023 JARKIN, Mattias 1 1 2	HOLMSTROM, Tomas	1	0	1	1	1	0	DET 2009
HORNQVIST, Patric 2 0 1 1 1 0 PT 2017, PT 2019 HOSSA, Marrian 1 0 0 -1 0 DET 2009, CHI 2014, CHI 2015 HUBERDEAU, Jonathan 1 0 1 -1 0 CGY 2023 HUDLER, Jiri 1 2 1 3 0 DET 2009 HUDN, Charles 1 0 0 0 -2 CGY 2023 HUNT, Dryden 1 0 0 -2 CGY 2023 HUNT, Dryden 1 0 0 -2 CGY 2023 IHVINVICK, Matt 2 0 1 1 -1 0 CGY 2023 IAFALLO, Alex 1 0 2 2 SIS 2010, TOR 2017 TOR 2017 IYMAN, Xarone 2 0 1 1 -1 CGY 2021 IGNILA Jarone 2 0 0 -2 SIS 2015, NSH 2020, WSH 2023 JARKIN, Mattias 1 1 2	HORCOFF, Shawn	1	0	0	0	E	0	EDM 2003
HOSSA, Marian 3 0 4 4 2 2 DET 2009, CHI 2014, CHI 2015 HOWDEN, Brett 1 0 0 -1 0 VGR 2023 HUBERDEAU, Jonathan 1 2 1 3 3 0 DET 2009 HUDN, Charles 1 0 0 0 E 0 MTL 2017 HUNDK, Katt 2 0 0 -2 0 GGY 2023 HUNWICK, Matt 2 0 0 -1 0 BOS 2010, TOR 2017, TOR 2018, EDM 2023 IAFALLO, Alex 1 0 2 2 3 0 LAK 2020 IRWIN, Matt 3 0 0 0 -2 2 SS 2015, NSH 2020, WSH 2023 JACKMAN, Tim 2 0 0 1 5 GGY 2011, ANA 2014 JARWIN, Kattias 1 1 2 1 0 PH 2012, NJD 2014 JARWIN, Kottias 1 1 0 0 E 0 NSH 2020 JARVIR, Kottias 1 1 0 0		2	0	1	1	1		PIT 2017. PIT 2019
HOWDEN, Brett 1 0 0 -1 0 VGK 2024 HUBERDAU, Jonathan 1 0 1 1 -1 0 CGY 2023 HUDLDN, Charles 1 0 0 0 E 0 MTL 2017 HUNT, Dryden 1 0 0 -2 0 CGY 2023 HUNT, Dryden 1 0 0 -2 0 CGY 2023 HUNT, Dryden 1 0 2 3 0 TOR 2017, TOR 2017 HVMAN, Zach 1 0 2 2 SJ CLAX 2020 IGNLA, Jarome 2 0 1 1 1 0 CGY 2011, COL 2016 ISBISTER, Brad 1 0 0 0 EDM 2003 JACKMAN, Tim 2 0 0 DAL 2020 JACKMAN, Tim 2 0 DAL 2020 JARKKOK, Calle 1 0 0 EDM 2013 JAL 2014 JAGKMAN, Tim 2 DCT 2017, WSH 2023 JAG				4				
HUBERDEAU, Jonathan 1 0 1 1 -1 0 CGY 2023 HUDLR, Jiri 1 2 1 3 3 0 DET 2009 HUDR, Charles 1 0 0 0 E 0 MTL 2017 HUNWICK, Matt 2 0 0 -2 0 CGY 2023 HYMAN, Zach 3 2 3 3 0 TOR 2017, TOR 2017 HYMAN, Zach 3 2 3 3 0 LAK 2020 IGINLA, Jarome 2 0 1 -1 0 CGY 2011, TOR 2017 JARKKOK, Matt 3 0 0 2 SIS 2016, INSH 2020, WSH 2023 ISBISTER, Brad 1 0 0 2 2 SIS 2015, INSH 2020, WSH 2023 JARKKOK, Calle 1 0 0 E 0 Not JARNKROK, Calle 1 0 0 E 0 SIS 2014 JARNKROK, Calle 1								
HUDLER, Jiri 1 2 1 3 3 0 DET 2009 HUDON, Charles 1 0 0 0 E 0 MTL 2017 HUNT, Dryden 1 0 0 0 -2 0 CGY 2023 HUNWICK, Matt 2 0 0 0 -1 0 BOS 2010, TOR 2017, TOR 2018, EDM 2023 IAFALLO, Alex 1 0 2 2 3 0 TOR 2018, EDM 2023 IAFALLO, Alex 1 0 2 2 SJS 2015, NSH 2020, WSH 2023 ISBISTER, Brad 1 0 0 0 2 DEM 2003 JACKMAN, Tim 2 0 2 1 0 DAL 2020 JARNKROK, Calle 1 0 0 E 0 NSH 2020, JAR JASKIN, Dritrij 1 0 0 E 0 SIS JAR JARNKROK, Calle 1 0 0 -1 D DAL D	-	-						
HUDON, Charles 1 0 0 0 E 0 MTL 2017 HUNT, Dryden 1 0 0 0 -2 0 CGY 2023 HUNWICK, Matt 2 0 0 -1 0 BOS 2010, TOR 2017 HYMAN, Zach 3 2 3 5 3 0 TOR 2017, TOR 2018, EDM 2023 IAFALLO, Alex 1 0 2 2 30 LAK 2020 IGINLA, Jarome 2 0 1 1 -1 0 CGY 2011, COL 2016 IRWIN, Matt 3 0 0 0 2 EDM 2003 JACKMAN, Tim 2 0 0 1 5 CGY 2011, ANA 2014 JARN, Staromir 2 0 0 0 E 0 NAL 2020 JARNKROK, Calle 1 0 0 E 0 STL 2017, WSH 2023 JARNKROK, Stath 1 0 0 E 0 STL 2017		-						
HUNT, Dryden 1 0 0 -2 0 CGY 2023 HUNWICK, Matt 2 0 0 0 -1 0 BOS 2010, TOR 2017 HYMAN, Zach 3 2 3 5 3 0 TOR 2017, TOR 2018, EDM 2023 IAFALLO, Alex 1 0 2 2 3 0 LAK 2020 IGINLA, Jarome 2 0 1 1 -1 0 CGY 2011, COL 2016 ISBISTER, Brad 1 0 0 0 2 EDM 2003 JACKMAN, Tim 2 0 2 1 DAL 2020 JACKMAN, Tim 2 0 2 1 DAL 2020 JARNKCK, Calle 1 0 0 E 0 SSI SARN, SSI JARNKACK, Calle 1 0 0 E 0 SSI SARN, SSI SARNA SARNA SARNA <t< td=""><td></td><td>-</td><td></td><td></td><td></td><td></td><td></td><td></td></t<>		-						
HUMWICK, Matt 2 0 0 -1 0 BOS 2010, TOR 2017 HYMAN, Zach 3 2 3 5 3 0 TOR 2017, TOR 2018, EDM 2023 IAFALLO, Alex 1 0 2 2 3 0 LAK 2020 IGINLA, Jarome 2 0 1 1 -1 0 CGY 2011, COL 2016 IRWIN, Matt 3 0 0 0 2 2 SIS 2015, NSH 2020, WSH 2023 JAGR, Jaromir 2 0 0 0 2 EDM 2003 JAGR, Jaromir 2 0 0 0 EDM 2012, NJD 2014 JARNKROK, Calle 1 0 0 E 0 NSH 2020 JARVIS, Seth 1 0 0 E 0 STL 2017 JEANNOT, Tanner 1 1 0 E 2 NSH 2020 JEANSON, Marcus 3 0 1 1 1 0 MTL 2017		•						
HYMAN, Zach 3 2 3 5 3 0 TOR 2017, TOR 2018, EDM 2023 IAFALLO, Alex 1 0 2 2 3 0 LAK 2020 IGNLA, Jarome 2 0 1 1 0 CGY 2011, COL 2016 IRWIN, Matt 3 0 0 0 -2 2 SJS 2015, NSH 2020, WSH 2023 ISBISTER, Brad 1 0 0 0 2 SJS 2015, NSH 2020, WSH 2023 JACKMAN, Tim 2 0 0 0 1 5 CGY 2011, ANA 2014 JARNKRK, Mattias 1 1 1 2 1 0 PHI 2012, NJD 2014 JARNKROK, Calle 1 0 0 E 0 NSH 2020 JARNKROK, Calle 1 0 0 E 0 STL 2017 JASKIN, Drihtij 1 0 0 E 0 STL 2017 JASKIN, Drikk 2 0 0 -1 0 MT 2017 JASKIN, Drikk 2 0 0 -1 0								
IAFALLO, Alex 1 0 2 2 3 0 LAK 2020 IGINLA, Jarome 2 0 1 1 -1 0 CGY 2011, COL 2016 IRWIN, Matt 3 0 0 0 2 SJS 2015, ISH 2020, WSH 2023 ISBISTER, Brad 1 0 0 0 2 D EDM 2003 JACKMAN, Tim 2 0 0 0 1 5 CGY 2011, ANA 2014 JARN, Taromir 2 0 0 0 E O NSH 2020 JARVIS, Seth 1 0 0 0 E 0 NSH 2020 JARVIS, Seth 1 0 0 0 E 0 SH 2023 JEANNOT, Tanner 1 1 0 0 -4 2 DET 2017, WSH 2023 JERABEK, Jakub 1 0 0 -1 0 MTL 2017 JOHNSON, Marcus 3 0 1 1 0 WSH 2011, WSH 2015, WSH 2023 JOHNSON, Frik 2 0 0 <t< td=""><td></td><td></td><td></td><td></td><td></td><td></td><td></td><td></td></t<>								
IGINLA, Jarome 2 0 1 1 -1 0 CGY 2011, COL 2016 IRWIN, Matt 3 0 0 0 -2 2 SJJS 2015, NSH 2020, WSH 2023 ISBISTER, Brad 1 0 0 0 2 0 EDM 2003 JACKMAN, Tim 2 0 2 1 0 PHI 2012, NJD 2014 JANMARK, Mattias 1 1 1 2 1 0 DAL 2020 JARNKROK, Calle 1 0 0 0 E 0 NSH 2023 JASKIN, Dmitrij 1 0 0 0 E 0 STL 2017 JENSEN, Nick 2 0 0 0 E 0 STL 2017, WSH 2023 JERABEK, Jakub 1 0 0 0 -1 0 MTL 2017 JOHANSEN, Nick 2 0 0 0 -1 0 WSH 2021, WSH 2023 JOHANSEN, Marcus 3 0 1 1 0 WSH 2011, WSH 2023 JOHNSON, Jack 1 0 <td>HYMAN, Zach</td> <td>3</td> <td></td> <td></td> <td></td> <td>3</td> <td>0</td> <td>TOR 2017, TOR 2018, EDM 2023</td>	HYMAN, Zach	3				3	0	TOR 2017, TOR 2018, EDM 2023
IRWIN, Matt 3 0 0 -2 2 SJS 2015, NSH 2020, WSH 2023 ISBISTER, Brad 1 0 0 0 2 0 EDM 2003 JACKMAN, Tim 2 0 0 1 5 CGY 2011, ANA 2014 JAGR, Jaromir 2 0 2 2 1 0 PHI 2012, NJD 2014 JARNKROK, Calle 1 0 0 E 0 NSH 2020 JARNKROK, Calle 1 0 0 E 0 NSH 2020 JARNKROK, Calle 1 0 0 E 0 STL 2017 JARNKN, Trini 1 0 0 -4 2 DET 2017, WSH 2023 JEANOT, Tanner 1 1 0 0 -1 9 NSH 2022, NSH 2022 JOHANSEN, Ryan 2 0 1 1 1 0 WSH 2011, WSH 2015, WSH 2023 JOHNSON, Erik 2 0 0 E 2 BUF 2022	IAFALLO, Alex	1	0	2	2	3	0	LAK 2020
IRWIN, Matt 3 0 0 -2 2 SJS 2015, NSH 2020, WSH 2023 ISBISTER, Brad 1 0 0 0 2 0 EDM 2003 JACKMAN, Tim 2 0 0 1 5 CGY 2011, ANA 2014 JAGR, Jaromir 2 0 2 2 1 0 PHI 2012, NJD 2014 JARNKROK, Calle 1 0 0 E 0 NSH 2020 JARNKROK, Calle 1 0 0 E 0 NSH 2020 JARNKROK, Calle 1 0 0 E 0 NSH 2020 JARNKROK, Calle 1 0 0 E 0 STL 2017 JEANNOT, Tanner 1 1 0 0 -4 2 DET 2017, WSH 2023 JERABEK, Jakub 1 0 0 0 -1 9 NSH 2020, NSH 2022 JOHANSEN, Ryan 2 0 1 1 1 0 WSH 2011, WSH 2015, WSH 2023 JOHNSON, Erik 2 0 0 1 2	IGINLA, Jarome	2	0	1	1	-1	0	CGY 2011, COL 2016
ISBISTER, Brad 1 0 0 0 2 0 EDM 2003 JACKMAN, Tim 2 0 0 1 5 CGY 2011, ANA 2014 JARN, Jaromir 2 0 2 1 0 PHI 2012, NJD 2014 JANMARK, Mattias 1 1 1 2 1 0 DAL 2020 JARNKROK, Calle 1 0 0 0 E 0 NSH 2020 JASKIN, Dmitrij 1 0 0 0 E 0 CAR 2023 JASKIN, Dmitrij 1 0 0 0 E 0 STL 2017 JEANSEN, Nick 2 0 0 -4 2 DET 2017, WSH 2023 JERABEK, Jakub 1 0 0 -1 0 MTL 2017 JOHANSSON, Marcus 3 0 1 1 0 WSH 2011, WSH 2015, WSH 2023 JOHNSON, Jack 1 0 0 1 2 PIT 2019 JOKINEN, Jussi 1 0 0 1 2 BUF 2022 <td>IRWIN, Matt</td> <td>3</td> <td>0</td> <td>0</td> <td>0</td> <td>-2</td> <td>2</td> <td>SJS 2015, NSH 2020, WSH 2023</td>	IRWIN, Matt	3	0	0	0	-2	2	SJS 2015, NSH 2020, WSH 2023
JACKMAN, Tim 2 0 0 1 5 CGY 2011, ANA 2014 JAGR, Jaromir 2 0 2 2 1 0 PHI 2012, NJD 2014 JANMARK, Mattias 1 1 1 2 0 DAL 0 DAL2020 JARNKROK, Calle 1 0 0 0 E 0 NSH 2020 JASKIN, Dmitrij 1 0 0 0 E 0 CAR 2023 JASKIN, Dmitrij 1 0 0 0 E 0 ST2017 JEANBK, Nick 2 0 0 -4 2 DET 2017, WSH 2023 JERABEK, Jakub 1 0 0 0 -1 0 MSH 2020, NSH 2022 JOHANSON, Karcus 3 0 1 1 0 WSH 2011, WSH 2015, WSH 2023 JOHNSON, Erik 2 0 0 0 E 2 PIT 2019 JOKINEN, Jussi 1 0 0			0	0	0			
JAGR, Jaromir 2 0 2 2 1 0 PHI 2012, NJD 2014 JANMARK, Mattias 1 1 1 2 1 0 DAL 2020 JARNKROK, Calle 1 0 0 0 E 0 NSH 2020 JARVIS, Seth 1 0 0 0 E 0 CAR 2023 JASKIN, Dmitrij 1 0 0 0 E 0 CAR 2023 JENSEN, Nick 2 0 0 -4 2 DET 2017, WSH 2023 JENSEN, Nick 2 0 0 -1 0 MTL 2017 JOHANSSON, Marcus 3 0 1 1 0 WSH 2011, WSH 2015, WSH 2023 JOHNSON, Frik 2 0 0 0 E 0 COL 2016, COL 2020 JOHNSON, Jack 1 0 0 0 E 2 BUF 2022 JOKIHARJU, Henri 1 0 0 1 2 PIT 2014 JOSEPH, Nachieu 1 0 0 E 2								
JANMARK, Mattias 1 1 1 2 1 0 DAL 2020 JARNKROK, Calle 1 0 0 0 E 0 NSH 2020 JARVKROK, Calle 1 0 0 0 E 0 NSH 2020 JARVIS, Seth 1 0 0 0 E 0 CAR 2023 JASKIN, Dmitrij 1 0 0 1 E 0 STL 2017 JEANBKN, Nick 2 0 0 1 E 2 NSH 2022 JENSEN, Nick 2 0 0 -4 2 DET 2017, WSH 2023 JERABEK, Jakub 1 0 0 -1 9 NSH 2020, NSH 2023 JOHANSON, Marcus 3 0 1 1 1 0 WSH 2011, WSH 2015, WSH 2023 JOHNSON, Erik 2 0 0 1 1 1 0 CoL 2016, COL 2020 JOKIHARJU, Henri 1 0 0 1 1 0 1 0 PIT 2019 JOKINEN, Jacob <td></td> <td></td> <td></td> <td></td> <td></td> <td></td> <td></td> <td></td>								
JARNKROK, Calle 1 0 0 0 E 0 NSH 2020 JARVIS, Seth 1 0 0 0 E 0 CAR 2023 JASKIN, Dmitrij 1 0 0 0 E 0 STL 2017 JENNOT, Tanner 1 1 0 1 E 2 NSH 2022 JENSEN, Nick 2 0 0 -4 2 DET 2017, WSH 2023 JERABEK, Jakub 1 0 0 -4 2 DET 2017, WSH 2023 JOHANSEN, Ryan 2 0 1 1 -1 9 NSH 2020, NSH 2022 JOHANSON, Marcus 3 0 1 1 1 0 WSH 2011, WSH 2015, WSH 2023 JOHNSON, Firk 2 0 0 0 1 2 PIT 2019 JOKIHARJU, Henri 1 0 0 0 1 2 PIT 2019 JOKINEN, Olli 1 0 1 1 2 NJD 2014, BUF 2018 JOSEPH, Mathieu 1 0 0								
JARVIS, Seth 1 0 0 0 E 0 CAR 2023 JASKIN, Dmitrij 1 0 0 0 E 0 STL 2017 JEANNOT, Tanner 1 1 0 1 E 2 NSH 2022 JENSEN, Nick 2 0 0 -4 2 DET 2017, WSH 2023 JERABEK, Jakub 1 0 0 0 -4 2 DET 2017, WSH 2023 JCHANSEN, Ryan 2 0 1 1 -1 9 NSH 2020, NSH 2022 JOHANSON, Erik 2 0 0 E 0 COL 2016, COL 2020 JOHNSON, Erik 2 0 0 E 2 BUF 2022 JOKIHAR, JU, Henri 1 0 0 1 2 PIT 2019 JOKIHAR, Jussi 1 0 0 0 1 2 NJD 2014, BUF 2018 JOSEPSON, Jacob 2 0 0 1 2 NJD 2014, BUF 2018 JOSEPH, Mathieu 1 0 0 E 2								
JASKIN, Dmitrij1000E0STL 2017JEANNOT, Tanner1101E2NSH 2022JENSEN, Nick2000-42DET 2017, WSH 2023JERABEK, Jakub1000-10MTL 2017JOHANSEN, Ryan201119NSH 2020, NSH 2022JOHANSSON, Marcus301110WSH 2011, WSH 2015, WSH 2023JOHNSON, Erik2000E0COL 2016, COL 2020JOHNSON, Jack100012PIT 2019JOKIHARJU, Henri100010PIT 2014JOSEFSON, Jacob200012NJD 2014, BUF 2018JOSEFH, Mathieu1000E2TBL 2022JOSI, Roman2022E2NSH 2020, NSH 2022JOSI, Roman2000E2PIT 2033JURAU, Joe1000E2DISH 2003, NSH 2022JOSI, Roman2000E2DISH 2020, NSH 2022JOSI, Roman2000E2DISH 2003, NSH 2022JURAU, Joe1000E2DISH 2003, NSH 2022JURAU, Joe10000DISH 20								
JEANNOT, Tanner 1 1 0 1 E 2 NSH 2022 JENSEN, Nick 2 0 0 0 -4 2 DET 2017, WSH 2023 JERABEK, Jakub 1 0 0 0 -1 0 MTL 2017 JOHANSEN, Ryan 2 0 1 1 -1 9 NSH 2020, NSH 2022 JOHANSSON, Marcus 3 0 1 1 1 0 WSH 2011, WSH 2015, WSH 2023 JOHNSON, Erik 2 0 0 0 E 0 COL 2016, COL 2020 JOHNSON, Jack 1 0 0 0 E 2 BUF 2022 JOKIHARJU, Henri 1 0 0 0 E 2 BUF 2022 JOKINEN, Jussi 1 0 0 1 2 PIT 2014 JOKINEN, Jacob 2 0 0 1 2 NJD 2014, BUF 2018 JOSEFN, Mathieu 1 0 0 E 2 TBL 2022 JOSI, Roman 2 0 0 <		1						
JENSEN, Nick 2 0 0 -4 2 DET 2017, WSH 2023 JERABEK, Jakub 1 0 0 0 -1 0 MTL 2017 JOHANSEN, Ryan 2 0 1 1 -1 9 NSH 2020, NSH 2022 JOHANSSON, Marcus 3 0 1 1 0 WSH 2011, WSH 2015, WSH 2023 JOHNSON, Erik 2 0 0 0 E 0 COL 2016, COL 2020 JOHNSON, Jack 1 0 0 0 E 2 BUF 2022 JOKIHARJU, Henri 1 0 0 0 E 2 BUF 2022 JOKINEN, Jussi 1 0 0 0 1 2 NJD 2014, BUF 2018 JOSEFSON, Jacob 2 0 0 1 2 NJD 2014, BUF 2018 JOSEPH, Mathieu 1 0 0 E 2 TBL 2022 JOSI, Roman 2 0 2 E 2		1						
JERABEK, Jakub 1 0 0 -1 0 MTL 2017 JOHANSEN, Ryan 2 0 1 1 -1 9 NSH 2020, NSH 2022 JOHANSSON, Marcus 3 0 1 1 0 WSH 2011, WSH 2015, WSH 2023 JOHNSON, Erik 2 0 0 0 E 0 COL 2016, COL 2020 JOHNSON, Jack 1 0 0 0 1 2 PIT 2019 JOKIHARJU, Henri 1 0 0 0 1 2 BUF 2022 JOKINEN, Jussi 1 0 0 0 1 2 BUF 2019 JOKINEN, Olli 1 0 0 0 1 2 BUF 2018 JOSEFSON, Jacob 2 0 0 1 2 NJD 2014, BUF 2018 JOSEPH, Mathieu 1 0 0 E 2 PIT 2023 JOSI, Roman 2 0 2 E 2 NSH 2020, NSH 2022 JOST, Tyson 2 0 0 -1 0 <td< td=""><td></td><td>1</td><td></td><td></td><td></td><td></td><td></td><td></td></td<>		1						
JOHANSEN, Ryan 2 0 1 1 -1 9 NSH 2020, NSH 2022 JOHANSSON, Marcus 3 0 1 1 1 0 WSH 2011, WSH 2015, WSH 2023 JOHNSON, Erik 2 0 0 0 E 0 COL 2016, COL 2020 JOHNSON, Jack 1 0 0 0 E 2 BUF 2022 JOKIHARJU, Henri 1 0 0 0 E 2 BUF 2022 JOKINEN, Jussi 1 0 0 0 PIT 2014 JOSEFSON, Jacob 2 0 0 1 2 NJD 2014, BUF 2018 JOSEPH, Mathieu 1 0 0 E 2 TBL 2022 JOSEPH, Pierre-Olivier 1 0 0 E 2 PIT 2013 JOSI, Roman 2 0 2 2 E 2 NSH 2020, NSH 2022 JOSI, Tyson 2 0 0 0 E 2 COL 2020, COL 2021 JURCO, Tomas 1 0 0 -1		2	0	0		-4	2	
JOHANSSON, Marcus 3 0 1 1 1 0 WSH 2011, WSH 2015, WSH 2023 JOHNSON, Erik 2 0 0 0 E 0 COL 2016, COL 2020 JOHNSON, Jack 1 0 0 0 1 2 PIT 2019 JOKIHARJU, Henri 1 0 0 0 E 2 BUF 2022 JOKINEN, Jussi 1 0 0 0 1 0 PIT 2014 JOKINEN, Olli 1 0 1 1 E 0 CGY 2011 JOSEFSON, Jacob 2 0 0 0 E 2 TBL 2022 JOSEPH, Mathieu 1 0 0 0 E 2 PIT 2033 JOSI, Roman 2 0 2 2 E 2 NSH 2020, NSH 2022 JOST, Tyson 2 0 0 0 E 2 COL 2020, COL 2021 JUREAU, Joe 1 0 0 -1 0 DET 2016 KADRI, Nazem 5 2 <td< td=""><td></td><td>1</td><td>0</td><td>0</td><td>0</td><td>-1</td><td>0</td><td></td></td<>		1	0	0	0	-1	0	
JOHNSON, Erik 2 0 0 E 0 COL 2016, COL 2020 JOHNSON, Jack 1 0 0 1 2 PIT 2019 JOKIHARJU, Henri 1 0 0 0 E 2 BUF 2022 JOKINEN, Jussi 1 0 0 0 1 0 PIT 2014 JOKINEN, Jussi 1 0 1 1 0 PIT 2014 JOKINEN, Jussi 1 0 1 1 0 PIT 2014 JOSEPSON, Jacob 2 0 0 1 2 NJD 2014, BUF 2018 JOSEPH, Mathieu 1 0 0 E 2 TBL 2022 JOSEPH, Pierre-Olivier 1 0 0 E 2 NSH 2020, NSH 2022 JOST, Tyson 2 0 0 E 2 COL 2020, COL 2021 JUREO, Tomas 1 0 0 0 Image: Piter Pit	JOHANSEN, Ryan	2	0	1	1	-1	9	
JOHNSON, Jack100012PIT 2019JOKIHARJU, Henri1000E2BUF 2022JOKINEN, Jussi10010PIT 2014JOKINEN, Olli1011E0CGY 2011JOSEFSON, Jacob200012NJD 2014, BUF 2018JOSEPH, Mathieu1000E2TBL 2022JOSEPH, Pierre-Olivier1000E2PIT 2023JOSI, Roman2022E2NSH 2020, NSH 2022JOST, Tyson2000E2COL 2020, COL 2021JUNEAU, Joe1000-10DET 2016KADRI, Nazem5202-22TOR 2014, TOR 2018, COL 2021, CGY 2023KAHUN, Dominik110110CHI 2019KALININ, Dmitri1000E0BUF 2008KAMPF, David2011E0CHI 2019, TOR 2022	JOHANSSON, Marcus	3	0	1	1	1	0	WSH 2011, WSH 2015, WSH 2023
JOHNSON, Jack100012PIT 2019JOKIHARJU, Henri1000E2BUF 2022JOKINEN, Jussi10010PIT 2014JOKINEN, Olli1011E0CGY 2011JOSEFSON, Jacob200012NJD 2014, BUF 2018JOSEPH, Mathieu1000E2TBL 2022JOSEPH, Pierre-Olivier1000E2PIT 2033JOSI, Roman2022E2NSH 2020, NSH 2022JOST, Tyson2000E2COL 2020, COL 2021JUNEAU, Joe1000-10DET 2016KADRI, Nazem5202-22TOR 2014, TOR 2018, COL 2021, CGY 2023KAHUN, Dominik110110CHI 2019KALININ, Dmitri1000E0DUF 2008KAMPF, David2011E0CHI 2019, TOR 2022	JOHNSON, Erik	2	0	0	0	Е	0	
JOKIHARJU, Henri1000E2BUF 2022JOKINEN, Jussi100010PIT 2014JOKINEN, Olli1011E0CGY 2011JOSEFSON, Jacob200012NJD 2014, BUF 2018JOSEPH, Mathieu1000E2TBL 2022JOSEPH, Pierre-Olivier1000E2PIT 2023JOSI, Roman2022E2NSH 2020, NSH 2022JOST, Tyson2000E2COL 2020, COL 2021JUNEAU, Joe1000-10MTL 2003JURCO, Tomas1000-10DET 2016KADRI, Nazem5202-22TOR 2014, TOR 2017, TOR 2018, COL 2021, CGY 2023KAHUN, Dominik110110CHI 2019KALININ, Dmitri100E0BUF 2008KAMENEV, Vladislav100E0COL 2020KAMPF, David2011E0CHI 2019, TOR 2022	JOHNSON, Jack	1	0	0	0	1	2	PIT 2019
JOKINEN, Jussi100010PIT 2014JOKINEN, Olli1011E0CGY 2011JOSEFSON, Jacob200012NJD 2014, BUF 2018JOSEPH, Mathieu1000E2TBL 2022JOSEPH, Pierre-Olivier1000E2PIT 2023JOSI, Roman2022E2NSH 2020, NSH 2022JOST, Tyson2000E2COL 2020, COL 2021JUNEAU, Joe1000-10MTL 2003JURCO, Tomas1000-10DET 2016KADRI, Nazem5202-22TOR 2017, TOR 2018, COL 2021, CGY 2023KAHUN, Dominik110110CHI 2019KALININ, Dmitri100E0BUF 2008KAMENEV, Vladislav100E0COL 2020KAMPF, David2011E0CHI 2019, TOR 2022		1	0	0	Ō	F		
JOKINEN, Olli1011E0CGY 2011JOSEFSON, Jacob200012NJD 2014, BUF 2018JOSEPH, Mathieu1000E2TBL 2022JOSEPH, Pierre-Olivier1000E2PIT 2023JOSI, Roman2022E2NSH 2020, NSH 2022JOST, Tyson2000E2COL 2020, COL 2021JUNEAU, Joe1000-10MTL 2003JURCO, Tomas1000-10DET 2016KADRI, Nazem5202-22TOR 2014, TOR 2017, TOR 2018, COL 2021, CGY 2023KAHUN, Dominik110110CHI 2019KALININ, Dmitri100E0BUF 2008KAMENEV, Vladislav100E0COL 2020KAMPF, David2011E0CHI 2019, TOR 2022		1						
JOSEFSON, Jacob200012NJD 2014, BUF 2018JOSEPH, Mathieu1000E2TBL 2022JOSEPH, Pierre-Olivier1000E2PIT 2023JOSI, Roman2022E2NSH 2020, NSH 2022JOST, Tyson2000E2COL 2020, COL 2021JUNEAU, Joe1000-10MTL 2003JURCO, Tomas1000-10DET 2016KADRI, Nazem5202-22TOR 2014, TOR 2017, TOR 2018, COL 2021, CGY 2023KAHUN, Dominik110110CHI 2019KALININ, Dmitri100E0BUF 2008KAMENEV, Vladislav100E0COL 2020KAMPF, David2011E0CHI 2019, TOR 2022		1		-				-
JOSEPH, Mathieu1000E2TBL 2022JOSEPH, Pierre-Olivier1000E2PIT 2023JOSI, Roman2022E2NSH 2020, NSH 2022JOST, Tyson2000E2COL 2020, COL 2021JUNEAU, Joe1000-10MTL 2003JURCO, Tomas1000-10DET 2016KADRI, Nazem5202-22TOR 2014, TOR 2017, TOR 2018, COL 2021, CGY 2023KAHUN, Dominik110110CHI 2019KALININ, Dmitri100E0BUF 2008KAMENEV, Vladislav100E0COL 2020KAMPF, David2011E0CHI 2019, TOR 2022		1						
JOSEPH, Pierre-Olivier1000E2PIT 2023JOSI, Roman2022E2NSH 2020, NSH 2022JOST, Tyson2000E2COL 2020, COL 2021JUNEAU, Joe1000-10MTL 2003JURCO, Tomas1000-10DET 2016KADRI, Nazem5202-22TOR 2014, TOR 2017, TOR 2018, COL 2021, CGY 2023KAHUN, Dominik110110CHI 2019KALININ, Dmitri100E0BUF 2008KAMENEV, Vladislav100E0COL 2020KAMPF, David2011E0CHI 2019, TOR 2022		2						
JOSI, Roman2022E2NSH 2020, NSH 2022JOST, Tyson2000E2COL 2020, COL 2021JUNEAU, Joe1000-10MTL 2003JURCO, Tomas1000-10DET 2016KADRI, Nazem5202-22TOR 2014, TOR 2017, TOR 2018, COL 2021, CGY 2023KAHUN, Dominik110110CHI 2019KALININ, Dmitri100E0BUF 2008KAMENEV, Vladislav100E0COL 2020KAMPF, David2011E0CHI 2019, TOR 2022		1						
JOST, Tyson2000E2COL 2020, COL 2021JUNEAU, Joe1000-10MTL 2003JURCO, Tomas1000-10DET 2016KADRI, Nazem5202-22TOR 2014, TOR 2017, TOR 2018, COL 2021, CGY 2023KAHUN, Dominik110110CHI 2019KALININ, Dmitri100E0BUF 2008KAMENEV, Vladislav100E0COL 2020KAMPF, David2011E0CHI 2019, TOR 2022		1				E		
JUNEAU, Joe1000-10MTL 2003JURCO, Tomas1000-10DET 2016KADRI, Nazem5202-22TOR 2014, TOR 2017, TOR 2018, COL 2021, CGY 2023KAHUN, Dominik110110CHI 2019KALININ, Dmitri1000E0BUF 2008KAMENEV, Vladislav1000E0COL 2020KAMPF, David2011E0CHI 2019, TOR 2022								
JURCO, Tomas1000-10DET 2016KADRI, Nazem5202-22TOR 2014, TOR 2017, TOR 2018, COL 2021, CGY 2023KAHUN, Dominik110110CHI 2019KALININ, Dmitri1000E0BUF 2008KAMENEV, Vladislav1000E0COL 2020KAMPF, David2011E0CHI 2019, TOR 2022		2	0	0	0		2	
JURCO, Tomas1000-10DET 2016KADRI, Nazem5202-22TOR 2014, TOR 2017, TOR 2018, COL 2021, CGY 2023KAHUN, Dominik110110CHI 2019KALININ, Dmitri1000E0BUF 2008KAMENEV, Vladislav1000E0COL 2020KAMPF, David2011E0CHI 2019, TOR 2022	JUNEAU, Joe	1	0	0	0	-1	0	MTL 2003
KADRI, Nazem5202-22TOR 2014, TOR 2017, TOR 2018, COL 2021, CGY 2023KAHUN, Dominik110110CHI 2019KALININ, Dmitri1000E0BUF 2008KAMENEV, Vladislav1000E0COL 2020KAMPF, David2011E0CHI 2019, TOR 2022		1		0	0	-1		DET 2016
KAHUN, Dominik110110CHI 2019KALININ, Dmitri1000E0BUF 2008KAMENEV, Vladislav1000E0COL 2020KAMPF, David2011E0CHI 2019, TOR 2022		5	2	0	2	-2		
KALININ, Dmitri1000E0BUF 2008KAMENEV, Vladislav1000E0COL 2020KAMPF, David2011E0CHI 2019, TOR 2022		1		-				
KAMENEV, Vladislav 1 0 0 E 0 COL 2020 KAMPF, David 2 0 1 1 E 0 CHI 2019, TOR 2022		1						
KAMPF, David 2 0 1 1 E 0 CHI 2019, TOR 2022		1		-				
		ו ס	-	-				
INTINE, EVALUACI Z I Z 3 4 4 DUF 2010, EDIVI 2023								
	INTINE, EVAILUEI	2	I	2	5	4	4	

	0 D	•	•	-	,	D 114	
	GP	G	A	P	+/-	PIM	Team(s)
KANE, Patrick	6	1	2	3	-4	2	CHI 2009, CHI 2014, CHI 2015, CHI 2016, CHI 2017, CHI 2019
KAPANEN, Kasperi	2 1	1 1	0	1	E	0	TOR 2018, PIT 2023
KAPRIZOV, Kirill KARLSSON, Erik	2	1	2 1	3 2	1 2	0 0	MIN 2022
KARLSSON, Melker	1	0	0	0	-1	0	OTT 2014, OTT 2017 SJS 2015
KARLSSON, William	2	0	0	0	-2	0	VGK 2021, VGK 2024
KARTYE, Tye	1	0	1	1	1	Ő	SEA 2024
KASE, Ondrej	1	1	0	1	Ė	Õ	TOR 2022
KASSIAN, Zack	2	2	1	3	3	2	VAN 2014, EDM 2016
KEITH, Duncan	6	1	2	3	-4	4	CHI 2009, CHI 2014, CHI 2015, CHI 2016, CHI 2017, CHI 2019
KEMPE, Adrian	1	0	0	0	-1	0	LAK 2020
KEMPNY, Michal	2	1	0	1	1	0	CHI 2017, WSH 2018
KENNEDY, Tyler	3	0	0	0	-2	0	PIT 2008, PIT 2011, SJS 2015
KERFOOT, Alex	1	0	1	1	1	0	TOR 2022
KERO, Tanner	1	0	0	0	Е	0	CHI 2017
KESLER, Ryan	1	0	0	0	-1	0	VAN 2014
KESSEL, Phil	3	0	2	2	3	0	TOR 2014, PIT 2017, PIT 2019
KHOKHLACHEV, Alex	1	0	0	0	-1	0	BOS 2016
KILGER, Chad	1	0	0	0	-1	2	MTL 2003
KILLORN, Alex	1	0	1	1	1	0	TBL 2022
KINDL, Jakub	1	0	0	0	-1	2	DET 2014
KING, Dwight	2 1	0	0	0 0	-2	0	LAK 2014, LAK 2015 EDM 2016
KLEFBOM, Oscar KLEIN, Kevin	2	0 0	0 0	0	1 E	0 0	NYR 2014 (x2)
KLINGBERG, John	1	0	2	2	1	0	DAL 2020
KNUBLE, Mike	1	1	0	1	É	2	WSH 2011
KOIVU, Mikko	1	0	0	0	1	2	MIN 2016
KOIVU, Saku	2	0	0	0	1	0	MTL 2003, ANA 2014
KOLESAR, Keegan	2	0	Ő	Ő	Ė	Ő	VGK 2021, VGK 2024
KOMAROV, Leo	2	1	Õ	1	1	Õ	TOR 2017, TOR 2018
KONECNY, Travis	1	0	0	0	Е	0	PHI 2019
KOPITAR, Anze	3	0	2	2	4	0	LAK 2014, LAK 2015, LAK 2020
KOSTIN, Klim	1	0	0	0	1	0	STL 2022
KOSTITSYN, Andrei	1	0	0	0	Е	0	MTL 2011
KOSTOPOULOS, Tom	1	0	0	0	Е	0	CGY 2011
KOTALIK, Ales	1	0	0	0	1	0	BUF 2008
KOTKANIEMI, Jesperi	1	1	1	2	2	2	CAR 2023
KREBS, Peyton	1	2	0	2	4	0	BUF 2022
KREIDER, Chris	2	0	0	0	1	0	NYR 2014 (x2)
KREJCI, David	3	0	3	3 2	1	2	BOS 2010, BOS 2019, BOS 2023
KRONWALL, Niklas KRUG, Torey	4	0 1	2 1		E E	0	DET 2009, DET 2014, DET 2016, DET 2017 BOS 2016, BOS 2019, STL 2022
KRUGER, Marcus	3 3	0	0	2 0	-2	4 2	CHI 2014, CHI 2015, CHI 2019
KUCHEROV, Nikita	1	1	1	2	E	0	TBL 2022
KUHNHACKL, Tom	1	0	1	1	1	0	PIT 2017
KULAK, Brett	1	1	0	1	2	Ő	EDM 2023
KULEMIN, Nikolay	1	0	0	0	E	0	TOR 2014
KULIKOV, Dmitry	2	0	0	0	-1	2	WPG 2019, MIN 2022
KUNIN, Luke	1	0	0	0	Е	0	NSH 2022
KUNITZ, Chris	3	0	0	0	-2	4	PIT 2011, PIT 2014, PIT 2017
KURALY, Sean	2	1	0	1	Е	2	BOS 2019, BOS 2021
KUZNETSOV, Evgeny	3	1	2	3	Е	2	WSH 2015, WSH 2018, WSH 2023
KYLINGTON, Oliver	1	0	0	0	E	0	CGY 2019
KYROU, Jordan	1	2	2	4	1	0	STL 2022
LADD, Andrew	1	0	0	0	-1	0	CHI 2009
LAICH, Brooks	2	0	0	0	E	2	WSH 2011, WSH 2015
LAINE, Patrik	2	0	1	1	-2	0	WPG 2016, WPG 2019
LANDER, Anton	1 3	0 0	0 2	0 2	1 -2	0 4	EDM 2016
LANDESKOG, Gabriel	3 1	0	2	2	-2 E		COL 2016, COL 2020, COL 2021
LANGDON, Darren LAPERRIERE, Ian	1	0	0	0	Ē	0 0	MTL 2003 PHI 2010
LAPERRIERE, Iali	2	0	0	0	E	0	EDM 2003, PIT 2008
LARKIN, Dylan	2	1	0	1	-1	0	DET 2016, DET 2017
LARSSON, Adam	2	0	1	1	3	2	EDM 2016, SEA 2024
LARSSON, Johan	- 1	0	0	0	Ĕ	0	BUF 2018
LASHOFF, Brian	1	Ő	Ő	Õ	Ē	Õ	DET 2014
LATTA, Michael	1	0	0	0	Ē	0	WSH 2015

-		_	-	_			_ / `
Skater	GP	G	A	P	+/-	PIM	Team(s)
LAUGHTON, Scott	1	0 0	0 0	0 0	-2	0	PHI 2019
LAUZON, Jeremy	1 1	1	0	1	1 1	0 2	BOS 2021 DET 2009
LEBDA, Brett LEDDY, Nick	1	0	1	1	3	2	CHI 2009
LEHTERA, Jori	1	0	1	1	2	0	STL 2017
LETANG, Kris	3	0	2	2	2	2	PIT 2008, PIT 2011, PIT 2019
LETESTU, Mark	2	1	0	1	1	0	PIT 2011, EDM 2016
LEWIS, Trevor	3	0	Ő	Ö	Ė	Õ	LAK 2014, LAK 2015, LAK 2020
LIDSTROM, Nicklas	1	Õ	Õ	Õ	2	Õ	DET 2009
LILJA, Andreas	2	Ō	Ō	0	-2	2	DET 2009, PHI 2012
LILJEGREN, Timothy	1	0	0	0	Е	2	TOR 2022
LINDBLOM, Oskar	1	0	1	1	Е	0	PHI 2019
LINDELL, Esa	1	0	1	1	1	0	DAL 2020
LINDHOLM, Elias	2	1	0	1	-1	0	CGY 2019, CGY 2023
LINDHOLM, Hampus	2	0	0	0	1	4	ANA 2014, BOS 2023
LITTLE, Bryan	1	1	0	1	1	0	WPG 2019
LIZOTTE, Blake	1	0	0	0	Е	2	LAK 2020
LOVEJOY, Ben	1	0	0	0	1	0	ANA 2014
LOWRY, Adam	2	0	0	0	-1	2	WPG 2016, WPG 2019
LUCIC, Milan	2	0	0	0	E	2	EDM 2016, CGY 2019
LUFF, Matt	1	0	0	0	-1	0	NSH 2022
LUPUL, Joffrey	1	0	0	0	-1	2	TOR 2014
LYDMAN, Toni	1	0	0	0	E	0	BUF 2008
LYUBUSHKIN, Ilya	1	0	0	0	E	2	TOR 2022
MAATTA, Olli	1	0	0	0	E	0	PIT 2014
MacARTHUR, Clarke	1	1	1	2	1	0	OTT 2014
MacDERMID, Kurtis	1	0	0	0	-1	0	
MacDONALD, Andrew	3	0	1	1	-1	0	NYI 2014, PHI 2017, PHI 2019
MacKINNON, Nathan	3	2	3	5	1	0	COL 2016, COL 2020, COL 2021
MAIR, Adam	1	0	0	0	E	0	BUF 2008
MAKAR, Cale	2 6	0 2	0	0 3	-1	2 4	COL 2020, COL 2021
MALKIN, Evgeni MALONE, Ryan	1	2	1 0	0	3 -1	4	PIT 2008, PIT 2011, PIT 2014, PIT 2017, PIT 2019, PIT 2023 PIT 2008
MALTBY, Kirk	1	0	0	0	E	0	DET 2009
MANGIAPANE, Andrew	2	0	0	0	-3	0	CGY 2019, CGY 2023
MANNING, Brandon	1	0	0	0	Ĕ	2	PHI 2017
MANTHA, Anthony	2	2	1	3	Ē	7	DET 2017, WSH 2023
MARA, Paul	1	0	Ō	Õ	Ē	0	MTL 2011
MARCHAND, Brad	3	1	3	4	5	Õ	BOS 2019, BOS 2021, BOS 2023
MARCHENKO, Alexey	1	0	Ō	0	-1	0	DET 2016
MARCHESSAULT, Jonathan	2	0	1	1	Е	0	VGK 2021, VGK 2024
MARKOV, Andrei	2	0	0	0	Е	0	MTL 2003, MTL 2016
MARLEAU, Patrick	2	0	1	1	-2	0	SJS 2015, TOR 2018
MARNER, Mitchell	3	1	0	1	-4	0	TOR 2017, TOR 2018, TOR 2022
MAROON, Pat	3	0	0	0	Е	7	ANA 2014, EDM 2016, TBL 2022
MARTIN, Matt	2	0	0	0	E	5	NYI 2014, TOR 2017
MARTIN, Paul	1	0	0	0	-1	2	PIT 2011
MARTINEZ, Alec	4	1	0	1	E	0	LAK 2014, LAK 2020, VGK 2021, VGK 2024
MARTINOOK, Jordan	1	0	1	1	E	5	CAR 2023
MARTINSEN, Andreas	1	0	0	0	-1	0	CHI 2019
MASHINTER, Brandon	1	0	0	0	-1	0	CHI 2016
MATTHEWS, Auston	2	3	0	3	-2	2	TOR 2017, TOR 2022
MATTHIAS, Shawn	2	0	0	0	-2	0	COL 2016, WPG 2016
McAVOY, Charlie	2	1 0	0	1 0	2 E	0	BOS 2021, BOS 2023
McBAIN, Jamie	1	0	0 0	0	∟ -1	0	LAK 2015
McCABE, Jake McCANN, Jared	2	0	0	0	E	0 0	BUF 2018 PIT 2019, SEA 2024
McCARRON, Michael	2 1	0	0	0	-1	5	NSH 2022
McCLEMENT, Jay	1	0	0	0	E	2	TOR 2014
McDAVID, Connor	2	0	2	2	3	2	EDM 2016, EDM 2023
McDONAGH, Ryan	5	0	0	0	1	6	NYR 2012, NYR 2014 (x2), NYR 2018, TBL 2022
McDONALD, Colin	1	0	0	0	É	0	NYI 2014
McGINN, Brock	1	0	0	0	E	0	PIT 2023
McLEOD, Cody	1	0	0	0	-1	4	COL 2016
McLEOD, Ryan	1	0	0	0	Ē	0	EDM 2023
McNABB, Brayden	2	0	0 0	0	-1	2	LAK 2015, VGK 2024
McQUAID, Adam	1	1	Õ	1	Ē	2	BOS 2016
,			-				

			_	_			
Skater	GP	G	A	P	+/-	PIM	Team(s)
MERRILL, Jon	1	0	0	0	-1	0	MIN 2022
MESZAROS, Andrej	1	0	0	0	-1	0	PHI 2012
METHOT, Marc	1 1	0 0	0 1	0 1	-1 E	0 0	OTT 2014 OTT 2014
MICHALEK, Milan MICHALEK, Zbynek	1	0	0	0	-1	0	PIT 2014
MIKHEYEV, Ilya	1	0	0	0	-1	10	TOR 2022
MIKKOLA, Niko	1	0	0	0	1	2	STL 2022
MILANO, Sonny	1	õ	1	1	Ē	0	WSH 2023
MILLER, Drew	2	0	0	0	-1	0	DET 2014, DET 2017
MILLER, J.T.	1	1	1	2	1	0	NYR 2018
MILLER, Kevan	2	0	0	0	-2	2	BOS 2016, BOS 2019
MITCHELL, John	2	0	2	2	1	0	NYR 2012, COL 2016
MITCHELL, Torrey	1	0	0	0	2	0	MTL 2016
MITCHELL, Willie	1	0	0	0	-1	0	LAK 2014
MITTELSTADT, Casey	1	0	0	0	-1	0	BUF 2022
MOEN, Travis MONAHAN, Sean	1 1	0 0	0 1	0 1	E E	0 4	MTL 2011 CGY 2019
MOORE, Dominic	3	1	2	3	E	4	NYR 2014 (x2), TOR 2018
MOORE, John	4	0	3	3	1	0	NYR 2014 (x2), BOS 2019, BOS 2021
MOORE, Trevor	1	Õ	Ő	0 0	Ē	0 0	LAK 2020
MOREAU, Ethan	1	Õ	Õ	Õ	-1	Õ	EDM 2003
MORIN, Samuel	1	0	0	0	-1	0	PHI 2021
MORRIS, Derek	1	0	1	1	Е	0	BOS 2010
MORRISON, Brendan	1	0	2	2	1	0	CGY 2011
MORRISSEY, Josh	2	1	0	1	-1	0	WPG 2016, WPG 2019
MORROW, Joe	1	0	0	0	-3	0	BOS 2016
MOSS, David	1	0	0	0	E	0	CGY 2011
MOTTE, Tyler	1	0	0	0	-1	0	CHI 2017
MURPHY, Connor MUZZIN, Jake	1 2	0 0	0 1	0 1	1 E	0 2	CHI 2019 LAK 2014, LAK 2015
MYERS, Philippe	3	0	0	0	-2	2	PHI 2019, PHI 2021, NSH 2022
MYERS, Tyler	1	0	0	0	Ē	2	WPG 2016
NASH, Rick	3	1	Õ	1	Ē	2	NYR 2014 (x2), NYR 2018
NEAL, James	1	1	0	1	1	0	PIT 2014
NECAS, Martin	1	1	2	3	2	0	CAR 2023
NEIL, Chris	1	0	1	1	1	4	OTT 2014
NELSON, Brock	1	1	0	1	E	0	NYI 2014
NICHUSHKIN, Valeri	2	0	0	0	E	0	COL 2020, COL 2021
NIEDERREITER, Nino	1	1	1	2	3	0	MIN 2016
NIELSEN, Frans NIETO, Matt	2 2	0 0	0 0	0 0	-2 E	0 0	NYI 2014, DET 2017 SJS 2015, COL 2020
NIEVES, Boo	1	0	1	1	1	0	NYR 2018
NISKANEN, Matt	3	0	0	0	3	4	PIT 2014, WSH 2015, WSH 2018
NOESEN, Stefan	1	0	0	0	Ē	0	CAR 2023
NOLAN, Jordan	3	0	0	0	1	0	LAK 2014, LAK 2015, BUF 2018
NORDSTROM, Joakim	1	0	0	0	Е	0	BOS 2019
NOSEK, Tomas	1	0	0	0	E	0	BOS 2023
NUGENT-HOPKINS, Ryan	2	0	2	2	3	2	EDM 2016, EDM 2023
NURSE, Darnell	2	1	0	1	3	4	EDM 2016, EDM 2023
NYLANDER, William NYQUIST, Gustav	3 3	0	2 1	2 2	E 2	2	TOR 2017, TOR 2018, TOR 2022
ODUYA, Johnny	3	1 0	0	0	1	0 4	DET 2014, DET 2016, DET 2017 CHI 2014, CHI 2015, OTT 2017
OKPOSO, Kyle	3	0	3	3	É	4	NYI 2014, BUF 2018, BUF 2022
OLEKSIAK, Jamie	2	Õ	0 0	Ő	1	0	DAL 2020, SEA 2024
OLOFSSON, Victor	1	Ō	0	Ō	-1	0	BUF 2022
O'REILLY, Ryan	2	0	2	2	1	0	BUF 2018, STL 2022
ORLOV, Dmitry	2	0	1	1	-1	2	WSH 2018, WSH 2023
ORPIK, Brooks	5	0	0	0	-3	0	PIT 2008, PIT 2011, PIT 2014, WSH 2015, WSH 2018
ORR, Colton	1	0	0	0	E	0	TOR 2014
OSHIE, T.J.	2	0	0	0	-1	0	WSH 2018, WSH 2023
OTT, Steve	1	0	0	0	E	5	DET 2017
OUELLET, Xavier	1 3	0 2	1 1	1	E E	0	DET 2017 WSH 2011, WSH 2015, WSH 2018
OVECHKIN, Alex PACHAL, Brayden	3 1	2	0	3 0	Ē	0 0	VGK 2024
PACIORETTY, Max	4	1	1	2	-3	2	MTL 2011, MTL 2016, MTL 2017, VGK 2021
PAETSCH, Nathan	1	0	0	0	Ĕ	0	BUF 2008
PAGEAU, Jean-Gabriel	1	1	0	1	2	0	OTT 2017

		_	_	_			
Skater	GP	G	A	P	+/-	PIM	Team(s)
PAILLE, Daniel	2	0 <i>0</i>	1 <i>0</i>	1	1 <i>E</i>	0	BUF 2008, BOS 2010
PALAT, Ondrej PALMIERI, Kyle	1	0	1	0 1	1	0 4	TBL 2022 ANA 2014
PANARIN, Artemi	2	0	1	1	-3	2	CHI 2016, CHI 2017
PANIK, Richard	2	0	0	0	-2	0	CHI 2016, CHI 2017
PARAYKO, Colton	2	Ő	0	0	Ē	2	STL 2017, STL 2022
PARISE, Zach	1	Ő	0	0	Ē	2	MIN 2016
PASTRNAK, David	3	4	1	5	5	2	BOS 2019, BOS 2021, BOS 2023
PATRICK, Nolan	2	0	1	1	E	0	PHI 2019, PHI 2021
PAVELSKI, Joe	2	0	0	0	2	0	SJS 2015, DAL 2020
PEARSON, Tanner	1	0	0	0	Е	0	PIT 2019
PENNER, Dustin	1	0	0	0	1	0	ANA 2014
PERLINI, Brendan	1	1	0	1	E	0	CHI 2019
PERREAULT, Mathieu	3	0	0	0	-1	2	WSH 2011, WPG 2016, WPG 2019
PERREAULT, Yanic	1	2	0	2	1	0	MTL 2003
PERRON, David	2	1	0	1	-1	0	STL 2017, STL 2022
PERRY, Corey	3	1 0	0 0	1 0	1	15	ANA 2014, DAL 2020, TBL 2022 STL 2022
PERUNOVICH, Scott PESCE, Brett	1	0	0	0	E E	0 0	CAR 2023
PETERS, Andrew	1	0	0	0	E	0	BUF 2008
PETRY, Jeff	2	0	0	0	-3	0	MTL 2016, MTL 2017
PETTERSSON, Marcus	2	0	0	0	-1	0	PIT 2019, PIT 2023
PHANEUF, Dion	2	õ	2	2	3	2	TOR 2014, OTT 2017
PHILLIPS, Chris	1	Ō	0	0	2	2	OTT 2014
PIETRANGELO, Alex	3	Ō	1	1	-2	4	STL 2017, VGK 2021, VGK 2024
PIONK, Neal	1	0	1	1	1	0	WPG 2019
PISANI, Fernando	1	0	0	0	-1	0	EDM 2003
PITLICK, Rem	1	1	0	1	1	2	MIN 2022
PITLICK, Tyler	1	0	0	0	E	0	EDM 2016
PLEKANEC, Tomas	4	0	2	2	1	2	MTL 2011, MTL 2016, MTL 2017, TOR 2018
POINT, Brayden	1	1	0	1	E	0	TBL 2022
POLAK, Roman	3	0	1	1	E	0	TOR 2017, TOR 2018, DAL 2020
POMINVILLE, Jason	3	1	2	3	E	0	BUF 2008, MIN 2016, BUF 2018
POOLMAN, Tucker	1	0	0 0	0 0	E E	0 0	WPG 2019 WPG 2016
POSTMA, Paul POULIOT, Benoit	1 5	0 1	2	3	⊑ 2	0	MTL 2011, NYR 2014 (x2), EDM 2016, BUF 2018
POWE, Darroll	1	0	0	0	Ē	0	PHI 2010
PRONGER, Chris	1	0	0	0	E	0	PHI 2010
PROVOROV, Ivan	3	Õ	1	1	-4	2	PHI 2017, PHI 2019, PHI 2021
PRUST, Brandon	1	Ō	2	2	2	0	NYR 2012
PULJUJARVI, Jesse	1	0	0	0	Е	0	EDM 2016
PYATT, Taylor	1	0	0	0	-3	0	PIT 2014
PYATT, Tom	1	0	1	1	1	0	OTT 2017
PYSYK, Mark	1	0	0	0	1	0	BUF 2022
QUINCEY, Kyle	2	0	0	0	1	0	DET 2014, DET 2016
QUINE, Alan	1	0	0	0	E	0	CGY 2019
QUINTAL, Stephane	1	0	0	0	-2	0	MTL 2003
RADDYSH, Taylor	1	0	0	0	E	0	TBL 2022
RADULOV, Alexander RAFALSKI, Brian	1	1 1	0 2	1 3	E 2	0 0	DAL 2020 DET 2009
RAFFL, Michael	3	0	0	0	-4	0	PHI 2017, PHI 2019, PHI 2021
RAKELL, Rickard	1	0	0	0	- 4 -1	0	PIT 2023
RANGER, Paul	1	0	Ö	0	-1	0	TOR 2014
RANTANEN, Mikko	2	Õ	3	3	Ē	Õ	COL 2020, COL 2021
RASK, Victor	1	0	1	1	Е	0	MIN 2022
RASMUSSEN, Dennis	2	0	0	0	Е	0	CHI 2016, CHI 2017
RAYMOND, Mason	1	0	0	0	-1	0	TOR 2014
READ, Matt	2	0	0	0	-1	0	PHI 2012, PHI 2017
REAVES, Ryan	2	0	0	0	Е	2	STL 2017, VGK 2021
RECCHI, Mark	1	1	0	1	E	0	BOS 2010
REGEHR, Robyn	3	0	0	0	-1	2	CGY 2011, LAK 2014, LAK 2015
REGIN, Peter	1	0	0	0	E	0	NYI 2014
REILLY, Mike	1	0	1	1	E	0	MIN 2016
REINHART, Sam RIBEIRO, Mike	1	1 0	0 1	1 1	-1 1	0 0	BUF 2018 MTL 2003
RICHARDS, Brad	1 5	2	0	2	E	0 4	MTL 2003 NYR 2012, NYR 2014 (x2), CHI 2015, DET 2016
RICHARDS, Mike	2	0	0	0	-3	4	PHI 2010, LAK 2014
	£	0	0	5	U	Ū	

-		-	_	_			_ / \
Skater	GP	G	A	P	+/-	PIM	Team(s)
RICHARDSON, Brad	1	0	0	0	E	2	VAN 2014
RIEDER, Tobias	1	0	0	0	E	0	CGY 2019
RIELLY, Morgan	4 1	0 0	1 0	1	-4	0	TOR 2014, TOR 2017, TOR 2018, TOR 2022
RINALDO, Zac RISTOLAINEN, Rasmus	1	1	1	0 2	-3 1	0 <i>0</i>	BOS 2016 BUF 2018
RITCHIE, Nick	1	1	1	2	2	0	BOS 2021
RIVET, Craig	1	0	1	1	1	0	MTL 2003
RODRIGUES, Evan	1	0	0	0	-1	0	BUF 2018
ROSLOVIC, Jack	1	Õ	0 0	Õ	Ē	Õ	WPG 2019
ROY, Derek	1	Õ	Õ	Õ	Ē	Õ	BUF 2008
ROY, Matt	1	0	0	0	1	0	LAK 2020
ROY, Nicolas	2	0	0	0	-2	0	VGK 2021, VGK 2024
ROZSIVAL, Michal	3	0	1	1	2	17	CHI 2014, CHI 2015, CHI 2016
RUHWEDEL, Chad	3	1	0	1	-2	0	PIT 2017, PIT 2019, PIT 2023
RUNDBLAD, David	1	0	0	0	Е	0	CHI 2015
RUPP, Mike	2	2	0	2	2	5	PIT 2011, NYR 2012
RUSSELL, Kris	1	0	0	0	1	0	EDM 2016
RUST, Bryan	2	0	0	0	-3	0	PIT 2019, PIT 2023
RUTTA, Jan	2	0	0	0	Е	0	TBL 2022, PIT 2023
RUUTU, Jarkko	1	0	0	0	E	0	PIT 2008
RYAN, Bobby	2	1	0	1	1	0	OTT 2014, OTT 2017
RYAN, Derek	2	0	1	1	E	0	CGY 2019, EDM 2023
RYAN, Joakim	1	0	1	1	2	0	LAK 2020
RYAN, Michael	1	0	0	0	E	0	BUF 2008
RYDER, Michael	3	0 1	1	1	-2	0	MTL 2003, BOS 2010, NJD 2014
SAAD, Brandon	5 1		1	2	6 -3	2	CHI 2014, CHI 2015, CHI 2019, COL 2021, STL 2022
SALVADOR, Bryce SAMUELSSON, Mattias	1	0 0	0 1	0 1	-3 2	0 0	NJD 2014 BUF 2022
SAMUELSSON, Matilas	1	1	0	1	Ē	0	DET 2009
SANDIN, Rasmus	1	0	0	0	-1	0	TOR 2022
SANHEIM, Travis	2	0	1	1	-2	0	PHI 2019, PHI 2021
SARICH, Cory	1	0	1	1	2	0	CGY 2011
SAVARD, Marc	1	õ	0	0 0	-1	Õ	BOS 2010
SCANDELLA, Marco	3	Õ	2	2	2	Õ	MIN 2016, BUF 2018, STL 2022
SCHEIFELE, Mark	2	0	1	1	-2	0	WPG 2016, WPG 2019
SCHENN, Brayden	2	1	1	2	Е	0	PHI 2012, PHI 2017
SCHLEMKO, David	1	0	0	0	-2	0	MTL 2017
SCHULTZ, Jeff	1	0	0	0	1	0	WSH 2011
SCHULTZ, Justin	3	1	0	1	1	0	PIT 2017, PIT 2019, SEA 2024
SCHWARTZ, Jaden	1	0	0	0	1	0	STL 2017
SCOTT, John	1	0	0	0	E	0	SJS 2015
SCUDERI, Rob	2	0	0	0	-3	0	PIT 2008, PIT 2014
SEABROOK, Brent	6	0	1	1	-9	2	CHI 2009, CHI 2014, CHI 2015, CHI 2016, CHI 2017, CHI 2019
SEDIN, Daniel	1	0	0	0	E	0	VAN 2014
SEDIN, Henrik	1	0	0	0	-1	0	VAN 2014
SEGUIN, Tyler SEIDENBERG, Dennis	1	0 0	0	0 0	E -1	2	DAL 2020 BOS 2016
SEKERA, Andrej	2	1	0 0	1	-1	0 2	EDM 2016, DAL 2020
SELANNE, Teemu	- 1	0	1	1	1	0	ANA 2014
SEMIN, Alexander	1	0	0	0	-1	0	WSH 2011
SERGACHEV, Mikhail	1	0	0	0	Ē	0	TBL 2022
SESTITO, Tom	1	Õ	0 0	Õ	-1	2	VAN 2014
SHARANGOVICH, Yegor	1	Õ	Õ	Õ	-1	0	CGY 2023
SHARP, Patrick	3	2	2	4	3	0	CHI 2009, CHI 2014, CHI 2015
SHATTENKIRK, Kevin	2	0	1	1	2	0	STL 2017, NYR 2018
SHAW, Andrew	4	0	0	0	-2	4	CHI 2014, CHI 2015, CHI 2016, MTL 2017
SHEAHAN, Riley	2	0	1	1	2	0	DET 2016, DET 2017
SHEARY, Conor	1	0	0	0	Е	0	WSH 2023
SHEPPARD, James	1	0	0	0	Е	0	SJS 2015
SHORE, Nicholas	1	0	0	0	Е	0	LAK 2015
SIKURA, Dylan	1	0	1	1	1	0	CHI 2019
SIMMONDS, Wayne	4	0	0	0	E	4	PHI 2012, PHI 2017, PHI 2019, TOR 2022
SISSONS, Colton	1	0	1	1	E	0	NSH 2022
SKILLE, Jack	1	0	0	0	-1	0	COL 2016
SKINNER, Jeff	1	0	0	0	E	0	BUF 2022
SKJEI, Brady	2 1	0	0 0	0 0	1	2	NYR 2018, CAR 2023
SLAVIN, Jaccob	I	0	U	U	E	0	CAR 2023

Skater	GP	G	Α	Р	+/-	PIM	Team(s)
SMITH, Ben	2	0	0	0	-1	0	CHI 2014, CHI 2015
SMITH, Brendan	3	0	1	1	4	4	DET 2014, DET 2017, NYR 2018
SMITH, Craig	3	0	2	2	1	0	NSH 2020, BOS 2021, BOS 2023
SMITH, Jason	1	0	0	0	1	0	EDM 2003
SMITH, Reilly	1	0	0	0	Е	0	VGK 2021
SMITH, Ty	1	0	0	0	Е	0	PIT 2023
SMITH, Zack	2	0	1	1	2	0	OTT 2014, OTT 2017
SMITH-PELLY, Devante	1	0	0	0	Е	0	WSH 2018
SMYTH, Ryan	1	0	0	0	Е	2	EDM 2003
SOBOTKA, Vladimir	1	0	0	0	Е	0	BOS 2010
SODERBERG, Carl	1	0	0	0	-1	0	COL 2016
SOLOVYOV, Ilya	1	0	0	0	-3	0	CGY 2023
SOSHNIKOV, Nikita	1	0	0	0	Е	0	TOR 2017
SOURAY, Sheldon	1	0	1	1	-1	0	MTL 2003
SPACEK, Jaroslav	1	0	0	0	Е	0	BUF 2008
SPEZZA, Jason	2	0	1	1	-1	0	OTT 2014, TOR 2022
SPOONER, Ryan	1	0	1	1	Е	0	BOS 2016
SPURGEON, Jared	1	0	0	0	3	0	MIN 2016
STAAL, Jordan	3	0	0	0	-2	0	PIT 2008, PIT 2011, CAR 2023
STAAL, Marc	4	1	1	2	6	0	NYR 2012, NYR 2014 (x2), NYR 2018
STAFFORD, Drew	1	0	0	0	-1	0	WPG 2016
STAIOS, Steve	2	1	2	3	2	0	EDM 2003, CGY 2011
STAJAN, Matt	1	0	0	0	1	0	CGY 2011
STAMKOS, Steven	1	1	2	3	1	0	TBL 2022
STANTON, Ryan	1	0	0	0	Е	2	VAN 2014
STASTNY, Paul	2	1	0	1	1	0	STL 2017, CAR 2023
STECKEL, David	1	0	0	0	Е	0	WSH 2011
STEEN, Alexander	1	1	1	2	1	0	STL 2017
STEPAN, Derek	4	1	1	2	2	0	NYR 2012, NYR 2014 (x2), CAR 2023
STEPHENSON, Chandler	3	0	1	1	1	2	WSH 2018, VGK 2021, VGK 2024
STOLL, Jarret	4	1	2	3	1	0	EDM 2003, LAK 2014, LAK 2015, MIN 2016
STONE, Mark	3	0	1	1	1	4	OTT 2017, VGK 2021, VGK 2024
STRAIT, Brian	1	0	0	0	-1	0	NYI 2014
STRALMAN, Anton	3	0	2	2	5	0	NYR 2012, NYR 2014 (x2)
STREIT, Mark	1	0	0	0	-2	0	PHI 2017
STROME, Dylan	2	0	0	0	-3	0	CHI 2019, WSH 2023
STUART, Brad	1	0	0	0	1	0	DET 2009
STUDNICKA, Jack	1	0	1	1	1	0	BOS 2021
STURM, Marco	1	1	0	1	Е	0	BOS 2010
STURM, Nico	1	0	0	0	-2	2	MIN 2022
SUBBAN, P.K.	2	0	1	1	1	2	MTL 2011, MTL 2016
SUNDQVIST, Oskar	1	0	0	0	-1	0	STL 2022
SUNDSTROM, Niklas	1	0	1	1	Е	0	MTL 2003
SUSHKO, Maksim	1	0	0	0	-1	0	PHI 2021
SUTER, Ryan	1	0	0	0	3	0	MIN 2016
SUTTER, Brandon	1	0	0	0	-1	0	PIT 2014
SVECHNIKOV, Andrei	1	0	0	0	Е	0	CAR 2023
SVEDBERG, Viktor	1	0	0	0	-1	0	CHI 2016
SYDOR, Darryl	1	0	0	0	E	0	PIT 2008
SYKORA, Petr	1	0	0	0	Е	0	PIT 2008
SYVRET, Danny	1	1	0	1	1	0	PHI 2010
TAFFE, Jeff	1	0	0	0	Е	0	PIT 2008
TALBOT, Max	3	0	1	1	-4	6	PIT 2011, PHI 2012, BOS 2016
TALLINDER, Henrik	1	0	0	0	Е	0	BUF 2008
TANEV, Brandon	2	0	0	0	Е	0	WPG 2016, SEA 2024
TANEV, Chris	2	0	0	0	-3	0	VAN 2014, CGY 2023
TANGUAY, Alex	2	2	1	3	1	0	CGY 2011, COL 2016
TARASENKO, Vladimir	2	3	0	3	3	0	STL 2017, STL 2022
TATAR, Tomas	4	1	3	4	4	0	DET 2014, DET 2016, DET 2017, SEA 2024
TAVARES, John	2	0	1	1	-3	0	NYI 2014, TOR 2022
TERAVAINEN, Teuvo	2	1	1	2	2	0	CHI 2016, CAR 2023
THEODORE, Shea	1	0	0	0	-2	0	VGK 2021
THOMAS, Robert	1	0	2	2	Е	0	STL 2022
THOMPSON, Nate	1	1	0	1	1	0	OTT 2017
THOMPSON, Tage	1	1	1	2	1	10	BUF 2022
THORNTON, Joe	1	0	0	0	-2	0	SJS 2015
THORNTON, Shawn	1	0	0	0	E	5	BOS 2010
•							

		-		_			- ()
	GP	G	A	P	+/-	PIM	Team(s)
TIMMINS, Conor TIMONEN, Kimmo	1 2	0 0	0 0	0 0	-1 1	0 4	COL 2021 PHI 2010, PHI 2012
TKACHUK, Matthew	1	0	0	0	-1	4	CGY 2019
TOEWS, Devon	1	1	1	2	1	0	COL 2021
TOEWS, Jonathan	6	2	5	7	-2	6	CHI 2009, CHI 2014, CHI 2015, CHI 2016, CHI 2017, CHI 2019
TOFFOLI, Tyler	2	3	0	3	3	0	LAK 2015, LAK 2020
TOLVANEN, Eeli	2	1	1	2	1	0	NSH 2022, SEA 2024
TOMASINO, Philip	1	0	1	1	Е	0	NSH 2022
TOOTOO, Jordin	1	0	0	0	-1	0	CHI 2017
TORRES, Raffi	1	0	0	0	-1	0	EDM 2003
TRENIN, Yakov	1	0	0	0	E	0	NSH 2022
TUCH, Alex	2	1	0	1	2	2	VGK 2021, BUF 2022
TURRIS, Kyle	2	0	0	0	E	0	OTT 2014, NSH 2020
UPSHALL, Scottie VAAKANAINEN, Urho	1	0 0	0 1	0 1	E E	0 0	STL 2017 BOS 2021
van RIEMSDYK, James	7	3	3	6	-1	2	PHI 2010, PHI 2012, TOR 2014, TOR 2017, TOR 2018, PHI 2019, PHI 2021
van RIEMSDYK, Trevor	3	0	1	1	-2	0	CHI 2016, CHI 2017, WSH 2023
VANDEVELDE, Chris	1	Õ	0 0	0	Ē	Õ	PHI 2017
VANEK, Thomas	4	1	1	2	-1	4	BUF 2008, NYI 2014, MIN 2016, DET 2017
VARONE, Phil	1	0	0	0	Е	0	PHI 2019
VATRANO, Frank	1	0	0	0	-1	0	BOS 2016
VERSTEEG, Kris	3	2	1	3	-1	0	CHI 2009, CHI 2014, CHI 2015
VESEY, Jimmy	1	0	0	0	E	0	NYR 2018
VISNOVSKY, Lubomir	1	0	0	0	-1	0	NYI 2014
VITALE, Joe	1	0	0	0	-2	0	PIT 2014
VLASIC, Marc-Edouard	1	0	0	0	-1	0	SJS 2015
VOLCHENKOV, Anton	1 3	0 2	0 2	0 4	-2 2	0 0	NJD 2014 PHI 2012 PHI 2017 PHI 2010
VORACEK, Jakub VOYNOV, Slava	1	0	0	4	-1	2	PHI 2012, PHI 2017, PHI 2019 LAK 2014
VRANA, Jakub	1	1	0	1	1	0	WSH 2018
WAGNER, Austin	1	0	Õ	0	Ē	Ő	LAK 2020
WAGNER, Chris	2	Õ	1	1	Ē	Õ	BOS 2019, BOS 2021
WALKER, Matt	1	0	0	0	-1	0	CHI 2009
WALKER, Sean	1	0	0	0	-1	0	LAK 2020
WARD, Joel	1	0	0	0	-1	0	WSH 2015
WATSON, Austin	1	0	0	0	-2	0	NSH 2020
WEAL, Jordan	1	0	0	0	-1	0	PHI 2017
WEBER, Shea	1	0 0	0 0	0 0	E -1	0 0	MTL 2017
WEBER, Yannick WEEGAR, MacKenzie	1	0	2	2	-1 -2	0	MTL 2011 CGY 2023
WEISE, Dale	2	0	1	1	-1	2	MTL 2016, PHI 2017
WENNBERG, Alex	1	Õ	0	0	Ē	0	SEA 2024
WHEELER, Blake	3	0	0	0	-2	0	BOS 2010, WPG 2016, WPG 2019
WHITE, Ryan	1	0	0	0	Е	0	MTL 2011
WHITECLOUD, Zach	2	0	1	1	Е	0	VGK 2021, VGK 2024
WHITNEY, Ryan	1	0	0	0	E	0	PIT 2008
WIDEMAN, Dennis	1	0	0	0	E	0	BOS 2010
WIERCIOCH, Patrick	1	0	0	0	1 -1	0	OTT 2014
WILLIAMS, Justin WILSON, Garrett	2 1	0 0	0 0	0 0	E	0 2	LAK 2014, LAK 2015 PIT 2019
WILSON, Scott	1	0	1	1	1	0	PIT 2017
WILSON, Tom	3	1	1	2	1	4	WSH 2015, WSH 2018, WSH 2023
WINGELS, Tommy	1	0	1	1	1	Ō	SJS 2015
WINNIK, Daniel	1	0	0	0	Е	0	ANA 2014
WISNIEWSKI, James	2	0	0	0	-1	2	CHI 2009, MTL 2011
YAMAMOTO, Kailer	1	0	0	0	1	0	SEA 2024
YORK, Mike	1	0	0	0	-1	0	EDM 2003
ZACHA, Pavel	1	0	0	0	E	0	BOS 2023
ZADOROV, Nikita	2	0	0	0	-2	0	COL 2020, CGY 2023
ZAITSEV, Nikita	2	0	0	0	-3 Г	0	TOR 2017, TOR 2018
ZAJAC, Travis ZEDNIK, Richard	1	1 2	0 0	1 2	E 2	0 0	NJD 2014 MTL 2003
ZETTERBERG, Henrik	4	2	7	2 7	2 4	0	DET 2003 DET 2009, DET 2014, DET 2016, DET 2017
ZIBANEJAD, Mika	2	0	0	0	-1	0	OTT 2014, NYR 2018
ZIDLICKY, Marek	- 1	0	1	1	-2	2	NJD 2014
ZOLNIERCZYK, Harry	1	Õ	0	0	-1	0	PHI 2012
ZUBRUS, Dainius	1	0	0	0	-2	0	NJD 2014

Skater	GP	G	A	P	+/-	PIM	Team(s)
ZUCCARELLO, Mats	4	2	3	5	2	2	NYR 2014 (x2), NYR 2018, MIN 2022
ZUCKER, Jason	2	0	0	0	-1	0	MIN 2016, PIT 2023

* * * * *

57

Cooltondor	CD	14/		т	от	C A A	C)/0/	80	Teem(e)
Goaltender ALLEN, Jake	GP 1	W 1	L 0		от 0	GAA 1.00	SV% .957	SO 0	Team(s) STL 2017
ANDERSEN, Frederik	3	2	1		0	3.88	.885	0	ANA 2014, TOR 2017, TOR 2018, CAR 2023
ANDERSON, Craig	3	3	0		0	1.33	.958	1	OTT 2014, OTT 2017, BUF 2022
AULD, Alex	Ũ	0	0		. DNP	1.00	.000	•	MTL 2011
BERNIER, Jonathan	1	1	0		0	1.85	.953	0	TOR 2014
BIBEAU, Antoine	-	•	Ū		. DNP			U U	TOR 2017
BINNINGTON, Jordan	1	1	0		0	4.00	.879	0	STL 2022
BIRON, Martin					- DNP				NYR 2012
BISHOP, Ben	1	1	0		0	2.00	.939	0	DAL 2020
BOBROVSKY, Sergei	1	0	1		0	3.07	.909	0	PHI 2012
BOUCHER, Brian					- DNP				PHI 2010
BRODEUR, Martin	1	0	1		0	9.00	.714	0	NJD 2014
BROSSOIT, Laurent					DNP				WPG 2019
BRYZGALOV, Ilya					DNP				PHI 2012
CAMPBELL, Jack			•		· DNP	4.00	004	•	EDM 2023
CONDON, Mike	1	1	0		0	1.00	.964	0	MTL 2016, OTT 2017
CONKLIN, Ty	3 1	2	1	0	0	2.94	.907	0	EDM 2003, PIT 2008, DET 2009
COREAU, Jared CRAWFORD, Corey	4	0 1	0 3		1 0	4.90 3.03	.821 .911	0 0	DET 2017
DACCORD, Joey	4	1	0		0	0.00	1.000	1	CHI 2014, CHI 2015, CHI 2016, CHI 2017 SEA 2024
DANSK, Oscar	1	,	0		· DNP	0.00	1.000	1	VGK 2021
DARLING, Scott	1	0	0		0	3.11	.889	0	CHI 2016, CHI 2017
DELIA, Collin		0	0		. DNP	0.11	.000	0	CHI 2019
DeSMITH, Casey	1	0	1		0	2.81	.905	0	PIT 2019, PIT 2023
DRIEDGER, Chris		÷			. DNP			-	SEA 2024
DUBNYK, Devan	1	1	0		0	1.00	.969	0	MIN 2016
ELLIOTT, Brian	2	1	0		0	3.01	.927	0	PHI 2019, PHI 2021, TBL 2022
FLEURY, Marc-Andre	3	0	3		0	3.72	.901	0	PIT 2011, PIT 2014, PIT 2017, VGK 2021
FRANCOUZ, Pavel	1	0	1		0	3.54	.857	0	COL 2020
GARON, Mathieu									MTL 2003
GRUBAUER, Philipp	2	1	0		0	1.76	.932	0	WSH 2018, COL 2020, COL 2021
GUSTAVSSON, Jonas					DNP				BOS 2016, EDM 2016
HALAK, Jaroslav		-			- DNP			-	BOS 2019, BOS 2021
HART, Carter	1	0	1		0	9.00	.739	0	PHI 2021
HELLEBUYCK, Connor	2	1	1		0	2.04	.935	0	WPG 2016, WPG 2019
HILLER, Jonas HOLTBY, Braden	1 2	1 2	0 0		0	0.00 2.00	1.000 .938	1	ANA 2014
HOWARD, Jimmy	2 1	2	0		0 1	2.00 1.85	.938 .923	0 0	WSH 2015, WSH 2018 DET 2014, DET 2016
HUET, Cristobal	1	0	1		0	8.29	.800	0	CHI 2009
HUSSO, Ville		0			. DNP	0.20	.000	0	STL 2022
HUTCHINSON, Michael					DNP				WPG 2016
HUTTON, Carter					DNP				STL 2017
JARRY, Tristan	1	0	0		0	0.00	1.000	0	PIT 2023
JOHNSON, Brent					DNP				PIT 2011
JOHNSON, Chad					DNP				BUF 2018
JONES, Martin					- DNP				LAK 2014, LAK 2015
KAHKONEN, Kaapo	1	0	0		0	0.00	1.000	0	MIN 2022
KALLGREN, Erik					DNP				TOR 2022
KARLSSON, Henrik		0	•		• DNP		4 000	•	CGY 2011
KHABIBULIN, Nikolai	1	0	0		0	0.00	1.000	0	CHI 2009
KHUDOBIN, Anton	4		0		• DNP	0.00	4 000	4	DAL 2020
KIPRUSOFF, Miikka	1	1	0 1		0 0	0.00	1.000 .886	1	CGY 2011 MIN 2016 WSH 2022
KUEMPER, Darcy LACK, Eddie	1	0 0	1		0	4.00 3.06	.889	0 0	MIN 2016, WSH 2023 VAN 2014
LEHNER, Robin	1	0	0		1	2.87	.889	0	OTT 2014, BUF 2018
LEIGHTON, Michael	1	0	0		1	1.94	.923	0	PHI 2010
LINDGREN, Charlie		0	0		DNP	1.01	.020	0	WSH 2023
LUNDQVIST, Henrik	4	4	0		0	1.98	.934	0	NYR 2012, NYR 2014 (x2), NYR 2018
LUONGO, Roberto			-		DNP			-	VAN 2014
MARKSTROM, Jacob	1	0	1		0	4.13	.875	0	CGY 2023
MASON, Steve					- DNP				PHI 2017
McELHINNEY, Curtis	1	0	0		0	0.00	1.000	0	TOR 2018
MILLER, Ryan	1	0	0		1	0.92	.960	0	BUF 2008
MRAZEK, Petr	2	1	1		0	3.55	.891	0	DET 2014, DET 2016, DET 2017, TOR 2022
MURRAY, Matt	2	1	0		1	2.95	.920	0	PIT 2017, PIT 2019
NABOKOV, Evgeni	1	0	1		0	2.04	.941	0	NYI 2014
NEUVIRTH, Michal	1	0	1		0	4.00	.862	0	WSH 2011, PHI 2017

Goaltender	GP	W	L	т	от	GAA	SV%	SO	Team(s)
NIEMI, Antti	1	0	1		0	2.04	.931	0	SJS 2015, MTL 2017
OSGOOD, Chris					DNP				DET 2009
PATERA, Jiri					DNP				VGK 2024
PAVELEC, Ondrej					DNP				NYR 2018
PETERS, Justin					DNP				WSH 2015
PETERSEN, Cal					DNP				LAK 2020
PICKARD, Calvin		COL 2016							
POULIN, Kevin					DNP				NYI 2014
PRICE, Carey	2	0	2		0	3.06	.919	0	MTL 2011, MTL 2017
QUICK, Jonathan	3	2	1		0	1.34	.953	0	LAK 2014, LAK 2015, LAK 2020
RAANTA, Antti					DNP				CHI 2014, CHI 2015, CAR 2023
RASK, Tuukka	3	2	1		0	3.34	.885	0	BOS 2010, BOS 2016, BOS 2019, BOS 2021
REIMER, James	Ū.	_	•		DNP	0.0.		Ũ	TOR 2014
RINNE, Pekka	1	0	1		0	4.18	.886	0	NSH 2020
RITTICH, David	1	0	0		1	1.90	.956	0	CGY 2019, NSH 2022
SABOURIN, Dany		÷	-		DNP			-	PIT 2008
SAROS, Juuse	1	0	1		0	3.10	.909	0	NSH 2020, NSH 2022
SCHNEIDER, Cory	1	0	0		0	3.00	.800	0	NJD 2014
SCRIVENS, Ben					DNP				MTL 2016
SKINNER, Stuart	1	1	0		0	2.01	.923	0	EDM 2023
STALOCK, Alex			-		DNP			-	SJS 2015
SWAYMAN, Jeremy					DNP				BOS 2023
TALBOT, Cam	2	1	1		0	3.60	.898	1	NYR 2014 (x2), EDM 2016, PHI 2019, CGY 2019, MIN 2022
THEODORE, Jose	1	1	0	0	0	3.00	.919	0	MTL 2003
THIBAULT, Jocelyn					DNP				BUF 2008
THOMAS, Tim	1	1	0		0	0.97	.960	0	BOS 2010
THOMPSON, Logan	1	0	1		0	3.16	.889	0	VGK 2024
TOKARSKI, Dustin					DNP				BUF 2022
ULLMARK, Linus	1	1	0		0	1.01	.963	0	BOS 2023
VALIQUETTE, Steve					DNP				EDM 2003
VARLAMOV, Semyon	2	1	1		0	2.51	.917	0	WSH 2011, COL 2016
VASILEVSKIY, Andrei	1	1	0		0	2.00	.929	0	TBL 2022
VLADAR, Dan					DNP				CGY 2023
WARD, Cam	1	0	1		0	3.06	.914	0	CHI 2019
WERNER, Adam					DNP				COL 2021
ZATKOFF, Jeff					DNP				PIT 2014
-									

* * * *

*

BABCOCK, Mike 4 2 1 1 .625 DET 2009, DET 2014, TOR 2017, TOR 2018 BEDNAR, Jared 2 1 1 0 .500 COL 2020, COL 2021 BERUBE, Craig 1 1 0 0 1.000 STL 2022 BLASHILL, Jeff 2 1 0 0 1.000 OTT 2017 BOUCHER, Guy 1 1 0 0 1.000 WSH 2011, ANA 2014 BOWNESS, Rick 1 1 0 0 1.000 DAL 2020 BRIND'AMOUR, Rod 1 1 0 0 1.000 CAR 2023 BYLSMA, Dan 2 0 2 0 .000 NY1 2014 CARUAN, Jaremy 1 0 0 1.000 TOR 2014 CARLYLE, Randy 1 0 0 .000 NJ1 2014 COLTON, Jaremy 1 <td< th=""></td<>
BERUBE, Craig 1 1 0 0 1.000 STL 2022 BLASHILL, Jeff 2 1 0 1 .750 DET 2016, DET 2017 BOUCHER, Guy 1 1 0 0 1.000 OTT 2017 BOUDREAU, Bruce 2 2 0 0 1.000 DAL 2020 BRIND'AMOUR, Rod 1 1 0 0 1.000 DAL 2020 BRIND'AMOUR, Rod 1 1 0 0 1.000 CAR 2023 BYLSMA, Dan 2 0 2 0 1.000 TOR 2014 CARUAN, Jack 1 0 1 0 1.000 TOR 2014 CARLYLE, Randy 1 1 0 0 1.000 TOR 2014 CASIDY, Bruce 3 2 1 0 1.000 TBL 2022 DeBOER, Peter 2 0 2 0 1.000 TBL 2014, VGK 2021 EVASON, De
BLASHILL, Jeff 2 1 0 1 .750 DET 2016, DET 2017 BOUCHER, Guy 1 1 0 0 1.000 OTT 2017 BOUDREAU, Bruce 2 2 0 0 1.000 WSH 2011, ANA 2014 BOWNESS, Rick 1 1 0 0 1.000 DAL 2020 BRIND'AMOUR, Rod 1 1 0 0 1.000 CAR 2023 BYLSMA, Dan 2 0 2 0 .000 PIT 2011, PIT 2014 CAPUANO, Jack 1 0 1 0 .000 NY1 2014 CARLYLE, Randy 1 1 0 0 .000 TOR 2014 CASSIDY, Bruce 3 2 1 0 .000 CHI 2019 COOPER, Jon 1 1 0 0 .000 MIN 2022 DeBOER, Peter 2 0 2 0 .000 MIN 2022 GORNATO,
BOUCHER, Guy 1 1 0 0 1.000 OTT 2017 BOUDREAU, Bruce 2 2 0 0 1.000 WSH 2011, ANA 2014 BOWNESS, Rick 1 1 0 0 1.000 DAL 2020 BRIND'AMOUR, Rod 1 1 0 0 1.000 CAR 2023 BYLSMA, Dan 2 0 2 0 .000 PIT 2011, PIT 2014 CAPUANO, Jack 1 0 1 0 .000 NYI 2014 CARLYLE, Randy 1 1 0 0 .000 CNR 2014 CASSIDY, Bruce 3 2 1 0 .000 CHI 2019 COOPER, Jon 1 0 1 0 .000 MIZ 2022 DeBOER, Peter 2 0 2 0 .000 MIX 2022 GORDON, Scott 1 1 0 0 .000 MIX 2022 GRANATO, Don
BOUDREAU, Bruce 2 2 0 0 1.000 WSH 2011, ANA 2014 BOWNESS, Rick 1 1 0 0 1.000 DAL 2020 BRIND'AMOUR, Rod 1 1 0 0 1.000 CAR 2023 BYLSMA, Dan 2 0 2 0 .000 PIT 2011, PIT 2014 CAPUANO, Jack 1 0 1 0 .000 NYI 2014 CARLYLE, Randy 1 1 0 0 1.000 TOR 2014 CASSIDY, Bruce 3 2 1 0 1.000 TOR 2014 COLLITON, Jeremy 1 0 1 0 1.000 TBL 2022 DeBOER, Peter 2 0 2 0 .000 NJD 2014, VGK 2021 EVASON, Dean 1 0 0 .000 MIN 2022 GORDON, Scott 1 1 0 0 1.000 PHI 2019 GRANATO, Don
BOWNESS, Rick 1 1 0 0 1.000 DAL 2020 BRIND'AMOUR, Rod 1 1 0 0 1.000 CAR 2023 BYLSMA, Dan 2 0 2 0 1.000 PIT 2011, PIT 2014 CAPUANO, Jack 1 0 1 0 0.000 NYI 2014 CARLYLE, Randy 1 1 0 0 1.000 TOR 2014 CASSIDY, Bruce 3 2 1 0 667 BOS 2019, BOS 2021, VGK 2024 COLLITON, Jeremy 1 0 1 0 1.000 TBL 2022 DeBOER, Poter 2 0 2 0 1.000 MIN 2022 GORDON, Scott 1 1 0 0 1.000 BUF 2019 GRANATO, Don 1 1 0 0 1.000 BUF 2017, SEA 2024 HITCHCOCK, Ken
BOWNESS, Rick 1 1 0 0 1.000 DAL 2020 BRIND'AMOUR, Rod 1 1 0 0 1.000 CAR 2023 BYLSMA, Dan 2 0 2 0 .000 PIT 2011, PIT 2014 CAPUANO, Jack 1 0 1 0 .000 NYI 2014 CARLYLE, Randy 1 1 0 0 1.000 TOR 2014 CASSIDY, Bruce 3 2 1 0 .000 CHI 2019 COULITON, Jeremy 1 0 1 0 .000 CHI 2019 COOPER, Jon 1 1 0 0 .000 NJD 2014, VGK 2021 EVASON, Dean 1 0 1 0 .000 MIN 2022 GORDON, Scott 1 1 0 0 1.000 BUF 2017, SEA 2024 HITCHCOCK, Ken 1
BYLSMA, Dan 2 0 2 0 .000 PIT 2011, PIT 2014 CAPUANO, Jack 1 0 1 0 .000 NYI 2014 CARLYLE, Randy 1 1 0 0 1.000 TOR 2014 CASSIDY, Bruce 3 2 1 0 .667 BOS 2019, BOS 2021, VGK 2024 COLLITON, Jeremy 1 0 1 0 .000 CHI 2019 COOPER, Jon 1 1 0 0 .000 NJD 2014, VGK 2024 COPER, Jon 1 1 0 0 1.000 TBL 2022 DeBOER, Peter 2 0 2 0 .000 MIN 2022 GORDON, Scott 1 1 0 0 1.000 BUF 2022 HAKSTOL, Dave 2 1 1 0 1.000 STL 2017 HOUSLEY, Phil 1 0 0 1.000 STL 2017 HUSKA, Ryan
CAPUANO, Jack1010.000NYI 2014CARLYLE, Randy11001.000TOR 2014CASSIDY, Bruce3210.667BOS 2019, BOS 2021, VGK 2024COLLITON, Jeremy1010.000CHI 2019COOPER, Jon11001.000TBL 2022DeBOER, Peter2020.000NJD 2014, VGK 2021EVASON, Dean1010.000MIN 2022GORDON, Scott11001.000PHI 2019GRANATO, Don11001.000BUF 2022HAKSTOL, Dave2110.500PHI 2017, SEA 2024HITCHCOCK, Ken11001.000STL 2017HOUSLEY, Phil1001.500BUF 2018HUSKA, Ryan1010.000NSH 2022
CAPUANO, Jack1010.000NYI 2014CARLYLE, Randy11001.000TOR 2014CASSIDY, Bruce3210.667BOS 2019, BOS 2021, VGK 2024COLLITON, Jeremy1010.000CHI 2019COOPER, Jon11001.000TBL 2022DeBOER, Peter2020.000NJD 2014, VGK 2021EVASON, Dean1010.000MIN 2022GORDON, Scott11001.000PHI 2019GRANATO, Don11001.000BUF 2022HAKSTOL, Dave2110.500PHI 2017, SEA 2024HITCHCOCK, Ken11001.000STL 2017HOUSLEY, Phil1001.500BUF 2018HUSKA, Ryan1010.000NSH 2022
CASSIDY, Bruce3210.667BOS 2019, BOS 2021, VGK 2024COLLITON, Jeremy1010.000CHI 2019COOPER, Jon11001.000TBL 2022DeBOER, Peter2020.000NJD 2014, VGK 2021EVASON, Dean1010.000MIN 2022GORDON, Scott11001.000PHI 2019GRANATO, Don11001.000BUF 2022HAKSTOL, Dave2110.500PHI 2017, SEA 2024HITCHCOCK, Ken11001.000STL 2017HOUSLEY, Phil1001.500BUF 2018HUSKA, Ryan1010.000NSH 2022HYNES, John1010.000NSH 2022
COLLITON, Jeremy1010.000CHI 2019COOPER, Jon11001.000TBL 2022DeBOER, Peter2020.000NJD 2014, VGK 2021EVASON, Dean1010.000MIN 2022GORDON, Scott11001.000PHI 2019GRANATO, Don11001.000BUF 2022HAKSTOL, Dave2110.500PHI 2017, SEA 2024HITCHCOCK, Ken11001.000STL 2017HOUSLEY, Phil1001.500BUF 2018HUSKA, Ryan1010.000NSH 2022HYNES, John1010.000NSH 2022
COOPER, Jon 1 1 0 0 1.000 TBL 2022 DeBOER, Peter 2 0 2 0 .000 NJD 2014, VGK 2021 EVASON, Dean 1 0 1 0 .000 MIN 2022 GORDON, Scott 1 1 0 0 1.000 PHI 2019 GRANATO, Don 1 1 0 0 1.000 BUF 2022 HAKSTOL, Dave 2 1 1 0 1.000 BUF 2017, SEA 2024 HITCHCOCK, Ken 1 1 0 0 1.000 STL 2017 HOUSLEY, Phil 1 0 0 1 .500 BUF 2018 HUSKA, Ryan 1 0 1 0 .000 CGY 2023 HYNES, John 1 0 1 0 .000 NSH 2022
DeBOER, Peter 2 0 2 0 .000 NJD 2014, VGK 2021 EVASON, Dean 1 0 1 0 .000 MIN 2022 GORDON, Scott 1 1 0 0 1.000 PHI 2019 GRANATO, Don 1 1 0 0 1.000 BUF 2022 HAKSTOL, Dave 2 1 1 0 .500 PHI 2017, SEA 2024 HITCHCOCK, Ken 1 1 0 0 1.000 STL 2017 HOUSLEY, Phil 1 0 0 1 .500 BUF 2018 HUSKA, Ryan 1 0 1 0 1.000 STL 2017 HYNES, John 1 0 1 0 .000 CGY 2023
EVASON, Dean1010.000MIN 2022GORDON, Scott11001.000PHI 2019GRANATO, Don11001.000BUF 2022HAKSTOL, Dave2110.500PHI 2017, SEA 2024HITCHCOCK, Ken11001.000STL 2017HOUSLEY, Phil1001.500BUF 2018HUSKA, Ryan1010.000CGY 2023HYNES, John1010.000NSH 2022
GORDON, Scott11001.000PHI 2019GRANATO, Don11001.000BUF 2022HAKSTOL, Dave2110.500PHI 2017, SEA 2024HITCHCOCK, Ken11001.000STL 2017HOUSLEY, Phil1001.500BUF 2018HUSKA, Ryan1010.000CGY 2023HYNES, John1010.000NSH 2022
GRANATO, Don 1 1 0 0 1.000 BUF 2022 HAKSTOL, Dave 2 1 1 0 .500 PHI 2017, SEA 2024 HITCHCOCK, Ken 1 1 0 0 1.000 STL 2017 HOUSLEY, Phil 1 0 0 1 .500 BUF 2018 HUSKA, Ryan 1 0 1 0 .000 CGY 2023 HYNES, John 1 0 1 0 .000 NSH 2022
HAKSTOL, Dave2110.500PHI 2017, SEA 2024HITCHCOCK, Ken11001.000STL 2017HOUSLEY, Phil1001.500BUF 2018HUSKA, Ryan1010.000CGY 2023HYNES, John1010.000NSH 2022
HITCHCOCK, Ken11001.000STL 2017HOUSLEY, Phil1001.500BUF 2018HUSKA, Ryan1010.000CGY 2023HYNES, John1010.000NSH 2022
HOUSLEY, Phil1001.500BUF 2018HUSKA, Ryan1010.000CGY 2023HYNES, John1010.000NSH 2022
HUSKA, Ryan1010.000CGY 2023HYNES, John1010.000NSH 2022
HYNES, John 1 0 1 0 .000 NSH 2022
JULIEN, Claude 4 2 2 0 0 .500 MTL 2003, BOS 2010, BOS 2016, MTL 2017
KEEFE, Sheldon 1 0 1 0 .000 TOR 2022
LAVIOLETTE, Peter 4 0 3 1 .125 PHI 2010, PHI 2012, NSH 2020, WSH 2023
MacLEAN, Paul 1 1 0 0 1.000 OTT 2014
MacTAVISH, Craig 1 0 1 0 0 .000 EDM 2003
MARTIN, Jacques 1 0 1 0 .000 MTL 2011
MAURICE, Paul 2 1 1 0 .500 WPG 2016, WPG 2019
McLELLAN, Todd 3 2 1 0 .667 SJS 2015, EDM 2016, LAK 2020
MONTGOMERY, Jim 1 1 0 0 1.000 BOS 2023
PETERS, Bill 1 0 0 1 .500 CGY 2019
QUENNEVILLE, Joel 5 1 4 0 .200 CHI 2019, CHI 2014, CHI 2015, CHI 2016, CHI 2017
ROY, Patrick 1 0 1 0 .000 COL 2016
RUFF, Lindy 1 0 0 1 .500 BUF 2008
SULLIVAN, Mike 3 1 1 1 .500 PIT 2017, PIT 2019, PIT 2023
SUTTER, Brent 1 1 0 0 1.000 CGY 2011
SUTTER, Darryl 2 1 1 0 .500 LAK 2014, LAK 2015
THERRIEN, Michel 2 2 0 0 1.000 PIT 2008, MTL 2016
TORCHETTI, John 1 1 0 0 1.000 MIN 2016
TORTORELLA, John 2 1 1 0 .500 NYR 2012, VAN 2014
TROTZ, Barry 2 2 0 0 1.000 WSH 2015, WSH 2018
VIGNEAULT, Alain 4 3 1 0 .750 NYR 2014 (x2), NYR 2018, PHI 2021
WOODCROFT, Jay 1 1 0 0 1.000 EDM 2023

OUTDOOR NHL GAME STANDINGS AND TRENDS

2024 Navy Federal Credit Union NHL Stadium Series in Red/Italics

Franchise	GP	w	L	т	от	GF	GA	Outdoor Games Played
Anaheim Ducks	1	1	0		0	3	0	2014 SS-LA
Boston Bruins	5	4	1		0	16	12	2010 WC, 2016 WC, 2019 WC, 2021 LT-SUN, 2023 WC
Buffalo Sabres	3	1	0		2	8	7	2008 WC, 2018 WC, 2022 HC
Calgary Flames	3	1	1		1	7	7	2011 HC, 2019 HC, 2023 HC
Carolina Hurricanes	1	1	0		0	4	1	2023 SS
Chicago Blackhawks	6	1	5		0	15	24	2009 WC, 2014 SS-CHI, 2015 WC, 2016 SS-MIN, 2017 WC, 2019 WC
Colorado Avalanche	3	1	2		0	7	10	2016 SS-COL, 2020 SS, 2021 LT-SAT
Dallas Stars	1	1	0		0	4	2	2020 WC
Detroit Red Wings	4	2	0		2	17	15	2009 WC, 2014 WC, 2016 SS-COL, 2017 CC
Edmonton Oilers	3	2	1	0	0	11	6	2003 HC, 2016 HC, 2023 HC
Los Angeles Kings	3	2	1		0	5	5	2014 SS-LA, 2015 SS, 2020 SS
Minnesota Wild	2	1	1		0	10	7	2016 SS-MIN, 2022 WC
Montreal Canadiens	4	2	2	0	0	9	11	2003 HC, 2011 HC, 2016 WC, 2017 NC
Nashville Predators	2	0	2		0	4	7	2020 WC, 2022 SS
New Jersey Devils	1	0	1		0	3	7	2014 SS-NY
New York Islanders	1	0	1		0	1	2	2014 SS-NY
New York Rangers	4	4	0		0	15	8	2012 WC, 2014 SS-NY (2 GP), 2018 WC
Ottawa Senators	2	2	0		0	7	2	2014 HC, 2017 NC
Philadelphia Flyers	5	1	3		1	12	19	2010 WC, 2012 WC, 2017 SS, 2019 SS, 2021 LT-SUN
Pittsburgh Penguins	6	2	3		1	12	17	2008 WC, 2011 WC, 2014 SS-CHI, 2017 SS, 2019 SS, 2023 WC
San Jose Sharks	1	0	1		0	1	2	2015 SS
Seattle Kraken	1	1	0		0	3	0	2024 WC
St. Louis Blues	2	2	0		0	10	5	2017 WC, 2022 WC
Tampa Bay Lightning	1	1	0		0	3	2	2022 SS
Toronto Maple Leafs	4	2	2		0	12	16	2014 WC, 2017 CC, 2018 SS, 2022 HC
Vancouver Canucks	1	0	1		0	2	4	2014 HC
Vegas Golden Knights	2	0	2		0	2	6	2021 LT-SAT, 2024 WC
Washington Capitals	4	3	1		0	12	9	2011 WC, 2015 WC, 2018 SS, 2023 SS
Winnipeg Jets	2	1	1		0	2	4	2016 HC, 2019 HC

TRENDS

* Home teams are 20-16-3 in the League's 39 outdoor games to date, including a 15-4-1 record in the last 20 such contests. Road teams are 19-16-4 overall.

* Teams that score first are 22-12-5 in the NHL's 39 outdoor games, including a 17-6-3 record in the last 26 such contests.

* Nineteen of the League's 39 outdoor games have featured a comeback win (48.7%), including eight of the last 14.

* Seven of the NHL's 39 outdoor games have required overtime, with five decided in the 5-minute extra session and two determined in a shootout.

BUILDING AN ICE RINK FOR AN OUTDOOR NHL GAME

Constructing an NHL-caliber ice rink outdoors at a facility designed for a sport other than hockey is a unique challenge. Much more than taking a garden hose into your backyard and flooding an area, for its outdoor games, the National Hockey League uses special equipment, expertise and technology to create an ice rink fit for the best hockey players in the world.

The most important aspects of making outdoor ice for an NHL game are ensuring the conditions meet all of the safety standards required for the players and providing all of the tools necessary for an NHL game. To accommodate its outdoor games, **the NHL designed and built a one-of-a-kind mobile refrigeration unit and rink system**.

The main function of the 53-foot, 300-ton capacity refrigeration unit is to perform the key function of making a great sheet of ice – to remove heat from the surface and stabilize the temperature.

To do this, the unit pumps as much as 3,000 gallons of glycol coolant into custom-made aluminum trays that are configured on the field of the stadium. Running through a series of hoses from the refrigeration unit to the field, the glycol chills the trays in order to keep the ice near its ideal surface temperature of 22°F/ 6°C. Following the placement of the ice trays, the rink boards are installed.

Once the boards are up and the ideal surface temperature is attained, the actual process of building the ice begins. In an NHL arena, the ice is built to a thickness of approximately 1-1.25 inches. An outdoor rink, however, requires up to 2 inches of ice thickness to help withstand the more extreme elements. While many speculate that it takes special water to create the ice, the water used is the same tap water provided into everyone's homes.



Water is added as slowly as possible, in as fine a mist as the process will allow. Workers pass the spray wand over the ice rink hundreds of times, providing a more-even freeze and better-quality playing surface. Each inch of ice thickness requires approximately 10,000 gallons of water. For finishing touches, the ice surface is whitened using approximately 350 gallons of water-soluble paint. The lines and logos then are painted and placed on the surface, with more ice built on top.

Once constructed, monitoring the status of the ice is a 24-hour job. To help this process, a high-tech system called "Eye on the Ice" is embedded in the surface. The technology provides updates on temperatures at different areas of the ice, signaling an alert prompting the need to pump more glycol or engage the in-line heating system in case the weather gets too cold.

#####