



2019 Remodeling Catalog

Transform Your Ordinary Door Into A Grand Entrance With A Retrofit Double Door!



The Peachtree Series

FIRST IMPRESSIONS ARE EVERYTHING!

First impressions start at the front door. A new front door ranks #1 in bringing the best return based on its cost and value added to your home.

Specifically crafted for the remodeling market to replace commonly found sidelight and double door systems, **The Peachtree Series retrofit double doors will instantly transform your outdated sidelight or double door unit into a grand entrance without the high cost of altering the existing door opening!**

Replacing Your Front Door with one of the Finest Entry Doors in the World!

MaxGreen[™] Wood-Fiberglass Hybrid

Featuring mahogany veneer permanently bonded to the interior of a fiberglass door, our **patented** MaxGreen mahogany-fiberglass hybrid doors offer the **BEST OF BOTH WORLDS** by providing the beauty of natural mahogany and the performance of fiberglass. **These extraordinary HYBRID doors won't warp, bow or rot.**

American-Classic[™] Fiberglass

Our flush-glazed American-Classic fiberglass doors are designed to stand up to harsh climate and extreme exposures with minimum maintenance. Available in Mahogany and Douglas Fir grains.

IronMax-Classic[™] Fiberglass

Our black smooth fiberglass IronMax-Classic doors with operable non rusting external grilles offer you a superb entry door that provides the luxury of wrought iron doors with the high performance of fiberglass doors.

NOMINAL DOOR HEIGHT	BEFORE Your Existing Door Configuration	ACTUAL UNIT SIZE Before and After	AFTER Your New Double Door
6/8	3/0 x 6/8 door with 2 x 10" sidelights 3/0 x 6/8 door with 2 x 12" sidelights	60 1/2" x 81 1/2" 64 1/2" x 81 1/2"	Existing sidelight system is replaced by a 6/8 retrofit double door
	5/0 x 6/8 double door	62" x 81 1/2"	Existing old 6/8 double door is replaced by a new 6/8 double door
8/0	3/0 x 6/8 door with 2 x 10" sidelights and 10" transom	60 1/2" x 93 1/4"	Existing 6/8 sidelight unit with a rectangular transom is replaced by an 8/0 retrofit
	3/0 x 6/8 door with 2 x 12" sidelights and 12" transom	64 1/2" x 95 1/4"	double door

Quick Ship Doors

Notes: Actual unit size: actual unit width is measured from one edge of the jamb to the opposite edge of the jamb; actual unit height is measured from the bottom of the sill to the edge of the head


OTHER SIZES & SHAPES: MaxCraft can custom make fiberglass doors of most common sizes & shapes. Contact your dealer and order your dream door through our SPECIAL ORDERS PROGRAM.

Prehung Features

- ▶ 4 9/16" or 6 9/16" composite jamb and 2" composite brick mould can be stained or painted
- ▶ Ball bearing hinges provide lasting smooth operation; Available in oil rubbed bronze (ORB) and satin nickel
- ► Adjustable sill with composite substrate. Available in bronze and mill finish
- ► Double bore on active panel is standard. Single or double bore on the inactive panel is optional
- > Doors come unfinished from the manufacturer. Finished colors shown in this literature are for illustration purpose only
- ► IronMax-Classic doors come primed black and ready to paint. They may be used as they are or top painted a color of your choice

LIFETIME LIMITED WARRANTY

Glass Privacy Rating Scale



6/8 DOUBLE DOORS

MG = MaxGreen Mahogany

AM = American-Classic Mahogany

AF = American-Classic Fir



MG78206DD

Glass: Low-E Clear Bevels Privacy Rating: 1 Unit Size: 60 1/2" x 81 1/2"

TDL



Glass: Low-E Clear Bevels Privacy Rating: 1 Unit Sizes: 60 1/2", 62", 64 1/2" x 81 1/2"



SDL

AM28206DD

Glass: Low-E Clear Privacy Rating: 1 Unit Sizes: 60 1/2", 64 1/2" x 81 1/2"



SDL

AM28306DD

Glass: Low-E Hammered Privacy Rating: 9 Unit Sizes: 60 1/2", 64 1/2" x 81 1/2"



Glass: Ice Crystal Bevels w. Patina Caming Privacy Rating: 8 Unit Sizes: 60 1/2", 62", 64 1/2" x 81 1/2"



Glass: Decorative w. Patina Caming Privacy Rating: 6 Unit Sizes: 60 1/2", 62", 64 1/2" x 81 1/2"

DOUBLE 6/8 DOORS

MG = MaxGreen Mahogany

AM = American-Classic Mahogany

IC = IronMax-Classic



FRANKLIN **MG1520DD** Glass: Decorative w. Patina Caming Privacy Rating: 7 Unit Sizes: 60 1/2", 62", 64 1/2" x 81 1/2"



Glass: Decorative w. Patina Caming Privacy Rating: 7 Unit Sizes: 60 1/2", 62", 64 1/2" x 81 1/2"



MANCHESTER MG7020DD Glass: Low-E Ice Crystal w. Internal Grille Privacy Rating: 9 Unit Sizes: 60 1/2", 62", 64 1/2" x 81 1/2"



Glass: Low-E Ice Crystal w. External Grille Privacy Rating: 9 Unit Sizes: 60 1/2", 62" x 81 1/2"



Glass: Low-E Ice Crystal w. External Grille Privacy Rating: 9 Unit Sizes: 60 1/2", 62" x 81 1/2"





Glass: Low-E Hammered w. External Grille Privacy Rating: 9 Unit Sizes: 60 1/2", 62" x 81 1/2"

Options: AM9020DD and AM9120DD

DOUBLE **DOORS** 8 0

MG = MaxGreen Mahogany

AM = American-Classic Mahogany



MG78706DD

Glass: Low-E Clear Bevels Privacy Rating: 1 Unit Size: 60 1/2" x 93 1/4"

TDL



Glass: Low-E Clear Bevels Privacy Rating: 1 Unit Sizes: 60 1/2" x 93 1/4", 64 1/2" x 95 1/4"



Glass: Low-E Clear Privacy Rating: 1 Unit Sizes: 60 1/2" x 93 1/4", 64 1/2" x 95 1/4"



AM28736DD

Glass: Low-E Hammered Privacy Rating: 9 Unit Sizes: 60 1/2" x 93 1/4", 64 1/2" x 95 1/4"



Glass: Ice Crystal Bevels w. Patina Caming Privacy Rating: 8 Unit Sizes: 60 1/2" x 93 1/4", 64 1/2" x 95 1/4"



Glass: Ice Crystal Bevels w. Patina Caming Privacy Rating: 8 Unit Sizes: 60 1/2" x 93 1/4", 64 1/2" x 95 1/4"

8/0 DOUBLE DOORS

MG = MaxGreen Mahogany

AM = American-Classic Mahogany

IC = IronMax-Classic



KINGSVILLEMG1170DDGlass: Decorative Glass w. Patina CamingPrivacy Rating: 6Unit Sizes: 60 1/2" x 93 1/4", 64 1/2" x 95 1/4"



Glass: Low-E Ice Crystal w. Internal Grille Privacy Rating: 9 Unit Sizes: 60 1/2" x 93 1/4", 64 1/2" x 95 1/4"



Glass: Low-E Ice Crystal w. Internal Grille Privacy Rating: 9 Unit Sizes: 60 1/2" x 93 1/4", 64 1/2" x 95 1/4"



Glass: Low-E Ice Crystal w. External Grille Privacy Rating: 9 Unit Size: 60 1/2" x 93 1/4"

Option: AM9670DD



Glass: Low-E Hammered w. External Grille Privacy Rating: 9

Unit Sizes: 60 1/2" x 93 1/4", 64 1/2" x 95 1/4"



Glass: Low-E Hammered w. External Grille Privacy Rating: 9 Unit Sizes: 60 1/2" x 93 1/4", 64 1/2" x 95 1/4" Option: IC9170DD

6/8 SIDELIGHT UNITS

MG = MaxGreen Mahogany

AM = American-Classic Mahogany

AF = American-Classic Fir

We know every house is different and a grand double door may not look good on all houses. That's why we have designed a few gorgeous sidelight units to suit your architentural style or your personal preference.



TDLAM78206SDSGlass: Low-E Clear BevelsPrivacy Rating: 1Door Size: 36"Sidelight Sizes: 10", 12", 14"



Glass: Low-E Ice Crystal Privacy Rating: 9 Door Size: 36" Sidelight Sizes: 10", 12"



TDLAF78206SDSGlass: Low-E Clear BevelsPrivacy Rating: 1Door Size: 36"Sidelight Sizes: 10", 12", 14"

Doors shown in the sidelight units are also available as single doors. Matching transoms are also available through SPECIAL ORDERS.



RICHMOND MG1920SDS

Glass: Decorative w. Patina Caming Privacy Rating: 7 Door Size: 36" Sidelight Sizes: 10", 12"



LANDMARK MG3620SDS Glass: Ice Crystal Bevels w. Patina Caming Privacy Rating: 8 Door Size: 36" Sidelight Sizes: 10", 12"




KINGSVILLE MG1120SDS Glass: Decorative w. Patina Caming Privacy Rating: 6 Door Size: 36" Sidelight Sizes: 10", 12"

4 EASY STEPS TO A GRAND ENTRANCE


- 1. Let our dealer measure your existing door
- 2. Select a door design that complements your home and your personal style
- 3. Let our dealer take out the existing door and install the new door
- 4. Choose your favorite color and let our dealer or your own contractor finish your door



Sidelight unit replaced by a double door AM28306DD (QUICK SHIP)



Outdated double door replaced by a new double door AF78206DD (SPECIAL ORDER)



Sidelight unit w. rectangular transom replaced by a double door MG3671DD (QUICK SHIP)



Sidelight unit w. segment transom replaced by an arch top double door IC9178DD (SPECIAL ORDER)