

# Introduction to Mollusca and the Class Gastropoda

#### **Mark Pyron**

Department of Biology, Ball State University, Muncie, IN, USA

#### Kenneth M. Brown

Department of Biological Sciences, Louisiana State University, Baton Rouge, LA, USA

#### **Chapter Outline**

Introduction to Freshwater Members of the Phylum	
Mollusca	383
Diversity	383
General Systematics and Phylogenetic Relationships	
of Mollusca	384
Mollusc Anatomy and Physiology	384
Shell Morphology	384
General Soft Anatomy	385
Digestive System	386
Respiratory and Circulatory Systems	387
Excretory and Neural Systems	387
Environmental Physiology	388
Reproductive System and Larval Development	388
Freshwater Members of the Class Gastropoda	388
Constal Systematics and Phylogenetic Polationships	200
General Systematics and Phylogenetic Relationships	389
Recent Systematic Studies	389 391
Recent Systematic Studies	391
Recent Systematic Studies Evolutionary Pathways	391 392
Recent Systematic Studies Evolutionary Pathways Distribution and Diversity	391 392 392
Recent Systematic Studies Evolutionary Pathways Distribution and Diversity Caenogastropods	391 392 392 393
Recent Systematic Studies Evolutionary Pathways Distribution and Diversity Caenogastropods Pulmonates	391 392 392 393 393
Recent Systematic Studies Evolutionary Pathways Distribution and Diversity Caenogastropods Pulmonates Reproduction and Life History	391 392 392 393 396 397
Recent Systematic Studies Evolutionary Pathways Distribution and Diversity Caenogastropods Pulmonates Reproduction and Life History Caenogastropoda	391 392 392 393 396 397 398
Recent Systematic Studies Evolutionary Pathways Distribution and Diversity Caenogastropods Pulmonates Reproduction and Life History Caenogastropoda Pulmonata	391 392 393 393 396 397 398 398

Snail Diets	399
Effects of Snail Feeding	401
Dispersal	402
Population Regulation	402
Food Quality	402
Parasitism	402
Production Ecology	403
Ecological Determinants of Distribution and	
Assemblage Structure	404
Watershed Connections and Chemical Composition	404
Biogeographic Factors	404
Flow and Hydroperiod	405
Predation	405
Competition	405
Snail Response to Predators	405
Flexibility in Shell Architecture	408
Conservation Ecology	408
Ecology of Pleuroceridae	409
Ecology of Hydrobiidae	410
Conservation and Propagation	410
Invasive Species	411
Collecting, Culturing, and Specimen Preparation	412
Collecting	412
Culturing	413
Specimen Preparation and Identification	413
References	413

### INTRODUCTION TO FRESHWATER MEMBERS OF THE PHYLUM MOLLUSCA

#### Diversity

Molluscs (also called mollusks) are soft-bodied, unsegmented animals, with a body organized into a muscular foot, a head, a visceral mass containing most of the organ systems, and a fleshy mantle that secretes the calcareous shell. The phylum Mollusca has about 100,000 described species and potentially 100,000 species yet to be described (Strong et al., 2008). It is divided among seven classes (Ruppert et al., 2004) and is present on nearly every continent. Freshwater molluscs are classified into gastropods (snails and freshwater "limpets") and several groups of bivalves (mussels and clams) that have repeatedly colonized freshwater. Gastropods have a univalve shell and possess a

Thorp and Covich's Freshwater Invertebrates. http://dx.doi.org/10.1016/B978-0-12-385026-3.00018-8 Copyright © 2015 Elsevier Inc. All rights reserved. file-like radula used in feeding on the periphyton coverings of rocks or plants (Figure 18.1). Mussels and clams have a hinged, bivalved shell and are generally suspension and/or deposit feeders.

Freshwater molluscs are common animals in lakes and streams. The worldwide diversity is estimated at somewhat over 5000 species. Freshwater gastropods comprise ~4000 species (Strong et al., 2008), whereas bivalves number about 1200 species in total (Bogan, 2008) and include ~900 unionid mussels (Graf and Cummings, 2007), ~196 clams in the family Sphaeriidae, and several less speciose orders.

#### General Systematics and Phylogenetic Relationships of Mollusca

Evolutionary hypotheses for the major groups of molluscs are controversial largely because of the extreme diversity in the phylum. Morphological hypotheses generally placed the Caudofoveata and Solenogastres as plesiomorphic based on their simple worm-like body plan and lack of a shell (Kocot et al., 2011). More recent attempts that combine morphology and molecular systematics did not result in robust relationships (Kocot et al., 2011). Kocot et al. (2011) used sequences from 308 genome and transcriptome genes and considered gastropoda and bivalvia as more recent sister taxa (Figure 18.2). The freshwater gastropods and bivalves are buried within these lineages because of multiple instances of colonizing freshwater. The gastropods and



**FIGURE 18.1** A freshwater gastropod. *Photograph courtesy of Chris Lukhaup.* 

Helisoma Biomphalaria Lymnaea Melanoides	Euthyneura Caenogastropoda	Gastropoda
Dreissena	Heteroconchia	Bivalvia
Loligo		Cephalopoda

**FIGURE 18.2** Composite phylogeny for molluscs. *From Kocot et al.* (2011).

bivalves share common ancestors that are united by a single pair of foot retractor muscles and neuron cell bodies concentrated in paired ganglia (Ruppert et al., 2004). Gastropods and cephalopods (e.g., squids) are sister taxa with an ancestor possessing a high, conical shell. Gastropods underwent torsion to develop a coiled, asymmetric shell and anterior mantle cavity. Cephalopods diverged into pelagic predators with advanced neuromuscular systems. Gastropods can be further divided between pulmonates, which breathe with a lung and evolved from terrestrial snails, and caenogastropods, which respire with a gill and evolved from marine gastropods. Throughout the chapter we will contrast the anatomy and ecology of these two gastropod groups.

#### Mollusc Anatomy and Physiology

A generic description of mollusc anatomy reveals a bilaterally symmetric body with a ventral foot. The dorsal portion of the body is covered by a shell that protects internal organs. The shell is lined by an epidermis, the mantle that secretes the shell. Muscles along the shell allow the animal to pull down the shell to the substratum to isolate the animal. This generic mollusc has gills (ctenidia) that are heavily lined with blood vessels, muscles, and nerves. Gills are positioned to allow water movements between their filaments, resulting in diffusion into and out of the blood vessels. The generic mollusc has a mouth containing a radula, a scraping organ that is lined with teeth. The radula can be moved out of the mouth to allow scraping the substrate, to remove material from a substratum and bring it into the mouth. The mouth is connected to a stomach by a tube, the esophagus. Digestive enzymes are secreted into the stomach from adjacent digestive glands. The pH of the stomach is reduced, allowing mucus decreased viscosity for moving food particles. A coiled intestine forms remaining particles into fecal pellets that are released into the posterior portion of the mantle cavity and carried out by an exhalant current.

#### Shell Morphology

Freshwater molluscs possess a shell that is a single shell in gastropods, or two shells in bivalves. The shell is composed of an outer periostracum of organic (mostly protein) material that may limit shell abrasion or dissolution of shell calcium carbonate by acid waters. Beneath the periostracum is a thick layer of crystalline calcium carbonate with some protein material interlaced. Calcium carbonate is either absorbed directly from water or is sequestered from food.

#### **Bivalve Shells**

Bivalve molluscs have two shells connected by ligaments and muscles. External shell characteristics are used in identification of taxa. Although freshwater mussels are predominately elongate-oval, shell variation is immense within and among species. A mantle that lines the shell is present, and isolates the internal organs from extravisceral water. The mantle attaches to and produces the shell. See Chapter 19 for details of mussel anatomy and physiology.

#### **Gastropod Shells**

All gastropods have a single shell, but the shape varies considerably among major groups. Freshwater "limpets" have a simple conical shell and the planorbid gastropods have a planospiral shell with the whorls all in one plane (Figure 18.3). The whorls are elevated in a spire in the pulmonate families Physidae and Lymnaeidae and in caenogastropod families. Gastropod shell terminology can be illustrated with a spiral shell (Figure 18.3). The pointed end of the shell opposite the aperture is the apex. Shell length in spiral shells is measured form the apex to the lower tip of the aperture, while the greatest diameter is used in planospiral shells. The spire is separated into a number of whorls by sutures. The initial shell of a newly hatched snail is the most apical whorl. The final whorl represents the most recent growth and ends in the aperture from which the foot protrudes. Whorls can be rounded and have deep sutures as in a typical lymnaeid shell (Figure 18.3), or whorls can be flattened with shallow sutures as in the Pleuroceridae (Figure 18.3). If whorls are flat, the shell is termed "cone-shaped." Moderately inflated whorls produce a sub-globose shell, and shells that are almost circular are globose. There is a continuum between these three shell shapes. Shell thickness

varies from thin and fragile, as in many pulmonates, to thick and resistant-to-crushing, as in the caenogastropods.

Part of the aperture is often reflected over the body whorl (Figure 18.3) to form an inner lip. The presence of a channel between the inner lip and the body whorl results in the terminology of umbilicate or perforate (the opening of the channel is called the umbilicus and leads up and inward to the columella). Shells can have spines, ridges along the margins of the whorls called "carina," colored bands, or small malleations or hammerings on the surface. Ridges at right angles to the whorls are called "costae," and smaller ridges running spirally along the whorls are "lirae." The growth lines of the operculum are used for classification of caenogastropods. Growth lines that are completely within each other produce a concentric operculum. A paucispiral or multispiral operculum has lines that are arranged in a spiral (Figure 18.3).

#### General Soft Anatomy

Molluscs have soft parts that consist of a head, foot, visceral mass, and mantle (Figure 18.4). The mantle epidermis secretes proteins, calcium salts, and mucus, and contains sensory elements (Ruppert et al., 2004). Aquatic pulmonates and caenogastropods have eyes at the base of their tentacles, unlike terrestrial gastropods whose eyes are at the tips of the tentacles. The muscular foot has cilia and a secretory epithelium to secrete mucus for locomotion. Pedal muscles produce waves of contraction to push the

Protoconch (apical whorl) (d) Concentric Suture Body whorl (e) Parietal wall Paucispiral Columllar Shell fold or plait length Aperture (f) Columellar lip Umbilicus Multispiral (g)

**FIGURE 18.3** Basic anatomy of the shell, including shell architecture (conical, a; planospiral, b; spiral c, d); major features of the shell (d); and three types of opercula (e, concentric; f, paucispiral; and g, multispiral).

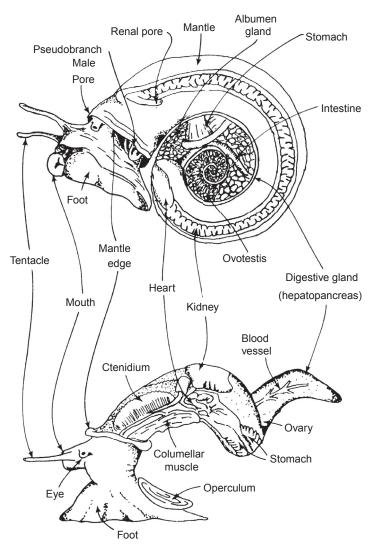


FIGURE 18.4 Basic internal anatomy of a planorbid pulmonate (above, after Burch (1989)), and a Pleurocerid coenogastropod (below, after Pechenik (1985)).


animal forward. The visceral hump includes most organs of digestion and reproduction. The mantle covers the visceral mass, and underlays the shell, which it secretes. The anterior mantle, over the head, possesses a mantle cavity where the gill or ctenidium is located in caenogastropods. Gastropods have ganglia innervating each of these areas. Detailed information on internal anatomy can be found various texts (e.g., Pechenik, 1985; Barnes, 1987).

#### Digestive System

In snails, food is brought into the mouth by rasping movements of the radula, a file-like structure (Figure 18.5) resting on a cartilage (the odontophore) to which muscles that extend and retract the radula are attached. When the radula is extended, it contacts the substrate, and algal particles are scraped off when retractors pull the radula back into the mouth. The radula may also pulverize food particles by grinding them against the roof of the mouth. A long esophagus leads to the stomach, located in the visceral mass. Some gastropods possess a specialized crop where sand grains further abrade food particles. Digestive enzymes are produced by the digestive gland, the hepatopancreas. Snails are one of the few animal groups to possess cellulases (Kesler, 1983; Kesler et al., 1986) that degrade algal cell walls.

In bivalves, water containing particles is pulled into the incurrent siphon by water movements created by cilia that cover the ctenidia surfaces (Pechenik, 1985). Particles are captured by ctenidia and carried to labial palps and into the mouth for further sorting and digestion. Particles are trapped in mucus and carried through the esophagus to a stomach. The stomach contains a rotating crystalline style that begins digestion. The crystalline style is composed of proteins including digestive enzymes, and rubs against a

#### Chapter | 18 Introduction to Mollusca and the Class Gastropoda



**FIGURE 18.5** Scanning electron microscope photographs of radular teeth of (a) *Pseudosuccinea columella* and (b) Physella vernalis. *From Kesler et al.*, *1986*. Note the lymnaeid has fairly large teeth with few cusps. These teeth, along with large, cropping jaws in the buccal mass, a grinding gizzard equipped with sand, and high cellulose levels allow it to specialize on filamentous green algae (Kesler et al., 1986). *Physella* has many small teeth with long cusps, arrange in chevron-shaped rows, useful for piercing detritus and attached bacteria.

chitinous gastric shield to begin crushing and digesting of food particles. A digestive gland is adjacent and connected to the stomach. The stomach empties into an intestine that winds through the digestive gland and gonad to a rectum. The intestine is lined with cilia and additional digestion may occur here. Waste particles are compacted into fecal pellets. Additional details for bivalves are given in Chapter 19.

#### Respiratory and Circulatory Systems

Molluscs possess circulatory systems with a heart and blood vessels. The heart pumps blood that is drained from the gills into an aorta that carries blood to smaller branching vessels and eventually to tissue spaces and sinuses surrounding the viscera. Blood is collected by veins and routed to nephridia and then transported back to the gills and the heart.

The respiratory system of gastropods differs radically between caenogastropods and pulmonates. Freshwater caenogastropods have a single ctenidium or gill (Aldridge, 1983). The ctenidium, usually in the mantle cavity, has leaf-like triangular plates richly supplied with blood vessels. Oxygenpoor blood passes across the plates in the direction opposite to oxygen-rich water currents (generated by ctenidal cilia). This countercurrent mechanism assures diffusion of oxygen from water into the blood. Pulmonates lost their gill during their intermediate terrestrial phase and have a vascularized pocket in the mantle used as a lung (hence their name). The opening of the lung is the pneumostome. Pulmonates either rely on surface breathing or have a limited capacity for oxygen transfer across their epithelial tissues (McMahon, 1983). Some physids and lymnaeids fill the mantle pocket with water and use it as a derived gill (Russell-Hunter, 1978). Ancylids and planorbids have readapted further to aquatic conditions by using a conical extension of epithelium as a gill, and planorbids also have a respiratory pigment, hemoglobin, which increases the efficiency of oxygen transport (McMahon, 1983).

Respiration in bivalves is achieved by gas exchange in the ctenidia (gills) with circulatory fluid. External water is moved across the ctenidia surface by the action of cilia. Freshwater bivalves carry oxygen dissolved in the circulatory fluid, without using respiratory pigments. Additional details for bivalves are given in Chapter 19.

#### Excretory and Neural Systems

The excretory organs of molluscs are metanephridial organs called kidneys. Tubules in the kidneys are where wastes are removed from blood and then are secreted through the tubule wall and into renal pores that drain to the outer mantle cavity.

The nervous system of a generic mollusc is a nerve ring that encircles the esophagus and is connected to two pairs of nerve cords that extend posteriorly. These innervate the foot muscles, the mantle and the visceral organs. Most molluscs other than bivalves have sensory organs including a pair of eyes, and tentacles. Mussels lack these but may have statocysts and sensory osphradia that are chemoreceptors adjacent to gills.

Freshwater molluscs have a permeable epidermis and are subject to osmotic inflow of water from their hypoosmotic surroundings. Thus, they must pump out excess water in their urine. The gastropod coelom is little more than a small cavity (pericardium) surrounding the heart. The coelomic fluid is largely a filtrate of the blood, containing waste molecules such as ammonia that are filtered across the wall of the heart. Additional wastes are actively secreted into the coelom by the walls of the pericardium. The coelomic fluid then enters a metanephridial tubule (the coelomoduct), where selective resorption of salts and further secretion of wastes occurs. The urine is then discharged into the mantle cavity. Freshwater gastropods excrete nitrogen both as ammonia and as urea. Ammonia is adaptive in aquatic environments because, although it is toxic, it is extremely soluble and readily diffuses away. Pulmonate

gastropods often produce urea, which is better in terrestrial situations or during hibernation or estivation, because it is relatively nontoxic and can be stored in the blood until able to be excreted (McMahon, 1983).

#### Environmental Physiology

Freshwater molluscs are restricted to waters with sufficient calcium concentrations for shell construction. Although it may not take much energy to absorb calcium from water, assuming adequate water hardness, it may be energetically costly to secrete calcium into the shell against an electrochemical gradient. McMahon (1983) and Lodge et al. (1987) discussed the degree of calcium regulation, and the relationship of external calcium level to shell thickness and growth. Shell accretion may lag behind rapid tissue growth in eutrophic habitats, producing thinner-shelled individuals (McMahon, 1983).

Increased water temperature increases oxygen consumption and impacts metabolic activity of all freshwater molluscs. Freshwater invertebrates are strongly impacted by temperature regimes that provide developmental cues, rates of egg development, and juvenile growth (Olden and Naiman, 2010). Water temperature is a cue for release of glochidia (Watters and O'Dee, 2000), seasonal movements (Amyot and Downing, 2003), and other attributes of glochidia (Golladay et al., 2004) for bivalves.

Pulmonate gastropods usually face wider extremes of temperature variation than do most caenogastropods (McMahon, 1983). Most temperate pulmonates, for example, can withstand temperatures near 0°C for extended periods. This is undoubtedly adaptive because of the seasonal and diurnal variation in temperature in many pond habitats. Pulmonates better regulate changes in metabolic rate with changing temperature than do caenogastropods. For example, Q10 values for 18 pulmonates were less (mean of 2.2) than values in 13 caenogastropods (mean of 2.8) (McMahon, 1983). As mean temperature increases, snails grow faster and reproduce at an earlier age, with more generations per year. Increasing water temperature is also the cue for onset of reproduction in many temperate pulmonates. The ability of pulmonates to reproduce in cold water allows them to breed early in the spring, and juveniles to grow rapidly to adult size before the end of the summer. Pulmonates can secrete a mucus covering, called an epiphragm, to retard moisture loss during dry periods (Boss, 1974; Jokinen, 1978).

In terms of adaptation to hypoxia, pulmonates (1) tolerate greater variation in dissolved oxygen than do caenogastropods (possibly because caenogastropods rarely experience hypoxia in the fast-flowing rivers they inhabit) and (2) also regulate oxygen consumption at varying levels of dissolved oxygen better than caenogastropods, which are oxyconformers (Hershler et al., 2007). Pulmonates apparently withstand lower oxygen tensions by surface breathing or by reliance on anaerobic metabolism (McMahon, 1983).

#### Reproductive System and Larval Development

Molluscs have extreme variation in reproductive characteristics. A generic mollusc is dioecious with paired gonads. Eggs or sperm are released into the coelomic cavity and carried outside by ducts. Fertilization is external and the zygote develops into a gastrula and then a free-swimming trochophore larva. Trochophore larvae develop into a veliger in marine taxa. The veliger larvae have a welldeveloped foot, shell, and other structures. A veliger will settle on the bottom of the water body and metamorphose into the adult form. In freshwater unionid bivalves, larvae develop into glochidia that are brooded and later released to attach to fish hosts used for dispersal; others have direct development into adults (Sphaeriidae or pill clams); while some retain the veliger larval form (e.g., Dreissena or zebra mussels). Freshwater gastropods also have great variation in developmental patterns. Gastropods can be oviparous, ovoviviparous, or viviparous. Larval forms are present in some taxa. For example, the neritids are oviparous and deposit eggs on substrates that hatch into a swimming larval form. The larvae undergo metamorphosis into the adult form. Oviparous taxa have direct development, while ovoviviparous species brood their young and release them at a larger size.

# FRESHWATER MEMBERS OF THE CLASS GASTROPODA

Snails are among the most common organisms along the margins of lakes and streams. They feed on detritus, graze on the periphyton covering of macrophytes or cobble, or even float upside down at the water surface, supported by the surface tension, and feed on algae trapped in the same fashion (Figure 18.6). In fact, gastropods often control




FIGURE 18.6 Thiara winteri gastropods grazing on glass. Photograph courtesy of Chris Lukhaup.

the amount and composition of periphyton in both lotic and lentic environments. They are also the basis of food chains dominated by sport fish. Predators, by controlling snail populations, may indirectly facilitate algal producers. Another intriguing aspect of freshwater snails is their extensive intraspecific variation in life histories, productivity, morphology, and feeding habits that adapt them to live in uncertain freshwater habitats. Unfortunately, several groups of freshwater gastropods in North America and elsewhere have a large number of species at risk of extinction (Figure 18.7(a); *Balanocochlis* from Malaysia).

#### General Systematics and Phylogenetic Relationships

Gastropod systematics have been revised with modern phylogenetic methods into classifications that differ drastically from a few decades ago. Table 18.1 describes the classification of freshwater gastropods using taxonomy that reflects evolutionary relationships. Freshwater gastropods are dominated by Caenogastropoda and Heterobranchia (pulmonate heterobranchs). Additional heterobranchs that invaded freshwater include members of Valvatidae, Glacidorbidae, and Acochlidiida. Groups of gastropods that are exclusively freshwater are Viviparoidea, Glacidorboidea, and Hygrophila (Strong et al., 2008, Figure 18.7(b) and (c); *Bellamya angularis* and *Bellamya purificata*).

The most diverse group of living gastropods is the Caenogastropoda, which includes several groups that have independently colonized freshwater habitats. This group has been a topic of recent systematic revision, as summarized in the following few paragraphs. This group includes about 60% of living gastropod species. Architaenioglossa is a nonmarine grouping that is sister to other living caenogastropods and includes two freshwater families, the Ampullariidae and Viviparidae (Ponder et al., 2008). Sorbeoconcha includes freshwater Thiaridae and related families. The Hypsogastropoda includes freshwater Hydrobiidae and related families.



**FIGURE 18.7** (a) *Balanocochlis glandiformis* is an example of a freshwater gastropod at risk of extinction. *Photograph courtesy of Martin Kohl.* (b) *Belamya angularis* is a Viviparid example of freshwater gastropods that are exclusively freshwater. *Photograph courtesy of Martin Kohl.* (c) *Bellamya purificata* is a Viviparid example of freshwater gastropods that are exclusively freshwater. *Photograph courtesy of Martin Kohl.* (d) *Io fluvialis* is a Pleurocerid example of freshwater gastropods that evolved to inhabit freshwater independently. *Photograph courtesy of Alan Covich.* 

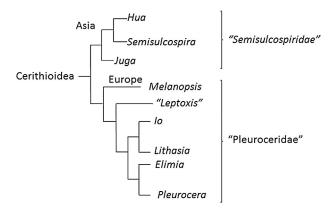
**TABLE 18.1** Classification of North AmericanGastropods in the Context of Current EvolutionaryRelationships Hypothesized for the Gastropoda

• /• •
Neritimorpha
Superfamily Neritoidea
Family Neritidae
Caenogastropoda
Architaenioglossa
Superfamily Ampullarioidea
Family Ampullariidae
Superfamily Viviparoidea
Family Viviparidae
Sorbeoconcha
Superfamily Cerithioidea
Family Pleuroceridae
Hypsogastropoda
Superfamily Rissooidea
Family Amnicolidae
Family Assimineidae
Family Cochliopidae
Family Hydrobiidae
Family Lithoglyphidae
Family Pomatiopsidae
Heterobranchia
Superfamily Valvatoidea
Family Valvatidae
Pulmonata
Basommatophora
Hygrophila
Superfamily Acroloxoidea
Family Acroloxidae
Superfamily Lymnaeoidea
Family Lymnaeidae
Superfamily Planorboidea
Family Planorbidae <sup>1</sup>
Family Ancylidae <sup>1</sup>
Family Physidae

<sup>1</sup>Current evidence indicates that Ancylidae should be placed within the family Planorbidae.

Cerithoidea includes about 14 families and more than 200 genera that are mostly marine species (Lydeard et al., 2002). Three groups of Cerithoidea evolved to inhabit freshwater separately (Pleuroceridae (Figure 18.7(d); Io fluvialis), Melanopsidae, and Thiaridae). The phylogenetic relationships of these families were polyphyletic in the mitochondrial rDNA sequence analyses of Lydeard et al. (2002). Pleuroceridae occur in the eastern United States, and the subfamily Semisulcospirinae occurs in the western United States with a single genus, Juga (Holznagel and Lydeard, 2000; Lydeard et al., 2002; Minton and Lydeard, 2003). Juga is more closely related to East Asian taxa than to pleurocerids (Holznagel and Lydeard, 2000; Lydeard et al., 2002; Strong, 2005; Strong and Frest, 2007). Although no comprehensive phylogeny for the Pleuroceridae has been published, several studies provide some information. A composite phylogeny showing the placement of North American Pleuroceridae and Semisulcospirinae is shown in Figure 18.8. Nomenclatural changes and new or re-descriptions are likely for these taxa.

Evolutionary relationships among the higher caenogastropod taxa were examined by Ponder et al. (2008). Although there is little phylogenetic resolution for the Hypsogastropoda, other sister taxa have monophyletic hypotheses based on morphology and molecular evidence (Ponder and DeKeyzer, 2008). The Rissooidea (Truncatelloidea) is the most diverse group of Hypsogastropoda and has evolved to occupy niches including freshwater, marine, and terrestrial habitats (Ponder and DeKeyzer, 1998). The rissooideans include Hydrobiidae, Pomatiopsidae, and Assimineidae in North America. The Hydrobiidae are the most diverse family with several thousand species and more than 300 genera distributed around the world. Hershler and coauthors have studied the systematics of North American hydrobiids, which includes multiple spring endemics of conservation concern (Hershler et al., 2002b, 2010).



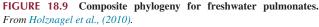
**FIGURE 18.8** A composite phylogeny of Pleuroceridae and Semisulcospiridae of North America derived from Holznagel and Lydeard (2000), Lydeard et al. (2002), Minton and Lydeard (2003). Pleuroceridae as depicted includes taxa from Europe formerly from the family Melanopsidae. Quotations refers to polyphyletic taxa.

The Architaenioglossa is sister to all other living caenogastropods and includes two freshwater families, the Ampullariidae and Viviparidae (Ponder et al., 2008). Sorbeoconcha includes caenogastropods excluding architaenioglossans, with freshwater groups of Thiaraidae and related families (Lydeard et al., 2002).

Basommatophora (pulmonate gastropods) is monophyletic and includes all pulmonate gastropods in five families: Acroloxidae, Chilinidae, Lymnaeidae, Physidae, and Planorbidae (including the Ancylidae) (Correa et al., 2010). The biogeography of this group spans Europe, Australia, Africa, North America, and South America. Correa et al. (2010) concluded that the Basommatophora has three old centers of diversification: North America Eurasia and the Indo-Pacific region. The nomenclature of many of these taxa needs to be updated.

Evolutionary relationships have been studied at local geographic scales for many taxa in lower taxonomic analyses. In North America, phylogenetic hypotheses exist for additional groups of freshwater gastropods. Holznagel et al. (2010) analyzed relationships of pulmonate gastropods using 2S rRNA sequences including several freshwater groups (Figure 18.9). These analyses allowed examination





of evolutionary transitions among freshwater, marine, and terrestrial habitats. Freshwater snails occur in the Hygrophila, Glacidorbidae, and Onchidiidae (Holznagel et al., 2010).

#### Recent Systematic Studies

Gastropod systematists are currently actively studying many disparate groups of freshwater taxa (Ponder and Lindberg, 2008). However, given the relatively low number of systematists who work with freshwater gastropods, few taxa have been studied in detail. We describe several taxa that have had recent detailed systematic studies.

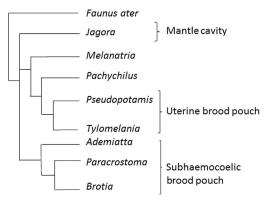
Lymnaeidae are worldwide in their distribution, with highest diversity in North America (Burch, 1980, 1982, 1988). Phylogenetic hypotheses for pulmonates demonstrated that Radix is a polyphyletic genus (see Correa et al., 2010), *Stagnicola caperata* (Say 1829) and *Fossaria* spp. are closely related, but *Lymnaea stagnalis* Linneaus likely has European origins (Remigio, 2002).

The Physidae are a globally distributed taxon with considerable morphological diversification, resulting in similarly high ecophenotypic plasticity (DeWitt et al., 2000; Dillon and Wethington, 2006). Experimental evidence demonstrated the ability for interbreeding among individuals in nominal species from widely separated geographic sources (Dillon et al., 2002).

In Africa, Wilson et al. (2004) verified high endemism (25–70 species of paludomid gastropods) in East African Lake Tanganyika (Wilson et al., 2004). The Pachychilidae group of Southeast Asia (Figure 18.10(a) and (b); *Faunus ater* and *Tylomelania sulawesi*) were used as models for evolution of viviparity by Köhler et al. (2004). Viviparity evolved multiple times and in freshwater lineages, suggesting a link for life-history traits and reproductive mode (Figure 18.11). Von Rintelen and Glaubrecht (2005) analyzed the evolution of anatomical characters



**FIGURE 18.10** (a) *Faunus ater* is from the Indo-West Pacific region. (*Photograph courtesy of Martin Kohl.*) (b) *Tylomelania sulawesi* is an example of an endemic from Southeast Asia. (*Photograph courtesy of Chris Lukhaup.*)



**FIGURE 18.11** Phylogenetic hypothesis for Pachychilidae gastropods with origins of different viviparity modes. *From Köhler et al.* (2004).

for an adaptive radiation of 34 described Pachychilidae taxa from Sulawesi, Indonesia. Glaubrecht and Köhler (2004) examined molecular and morphological diversity for seven endemic viviparous freshwater Cerithoidea species in *Brotia* from rivers of Thailand. The endemic species of *Brotia* were monophyletic; and although the morphotypes were distinctive morphologically, they had low levels of genetic variation, indicating recent reproductive isolation.

The systematics of freshwater gastropods is currently an active field of study that is necessary for recognition of unique lineages as primary conservation units (Perez and Minton, 2008). Pleuroceridae, for example, has 500 nominal species that were erected based on the immense phenotypic variation in shells (Dillon and Davis, 1980). Johnson et al. (2013) recognized 162 species of pleurocerids and suggested that the current classification requires substantial revision to reflect evolutionary history. In contrast, Dillon and colleagues have proposed synonymization of many of these taxa based on both genetic analyses and conclusions that observed shell variations are largely ecophenotypic or plastic (Dillon and Robinson, 2011; Dillon et al., 2013).

#### Evolutionary Pathways

Marine caenogastropods are ancestral to freshwater caenogastropods, terrestrial pulmonates, and freshwater pulmonates. Freshwater caenogastropods adapted to dilute osmotic conditions of estuaries and then rivers, and most modern families are widespread because their adaptive radiations predated continental breakups and drift. Davis (1979, 1982) and Clarke (1981) described how caenogastropod dispersal is limited to slow movement of adults along streams and rivers. Such populations are likely to become isolated, promoting chances of speciation and adaptive radiation. Examples include adaptive radiations of hydrobiids (Davis, 1982) and pleurocerids in lotic habitats (Burch, 1989; Lydeard et al., 1997). In contrast, pulmonates have more widespread distributions (including within North America), possibly due to their greater rates of passive dispersal on birds and insects. Pulmonates predominate in shallow, ephemeral habitats (temporary ponds) with durations less than 1000 years. Populations are not likely to persist in such locations for a sufficient time for speciation, and this has probably restrained pulmonate speciation in comparison to freshwater caenogastropods (Clark, 1981; Davis, 1982; Russell-Hunter, 1983).

Pulmonates apparently evolved from intertidal caenogastropods that relied less and less on aquatic respiration. Extant estuarine pulmonates like Melampus may resemble these ancestral species. Intermediate terrestrial pulmonates lost the ctenidium and gave rise to modern terrestrial pulmonates (order Stylommatophora) and aquatic pulmonates (order Basommatophora). Caveats for this description of the evolution of freshwater snails include issues with phylogenetic analyses; that is, the paucity of systematic information for many groups, and the poor fossil record (only shells are preserved, which often show convergence). Other explanations are available for current distributions, as in hydrobiids and pomatiopsids (Davis, 1982): (1) phylogenetic events such as centers of origin and adaptive radiation; (2) past history events such as continental drift and geological alteration of stream and river flow; (3) dispersal powers; and (4) ecological factors. Based on these explanations (Davis, 1982), one can rank gastropod groups from those with broad distributions but low diversity to the reverse: monoecious pulmonates > parthenogenetic caenogastropods > viviparous caenogastropods > oviparous caenogastropods.

#### **Distribution and Diversity**

Regional diversity patterns for freshwater gastropods are currently nearly impossible to determine reliably due to a lack of consistent taxonomy, including nominal taxa that inflate species richness (Strong et al., 2008). Strong et al. (2008; their Table 1) summarized currently recognized species of freshwater gastropods by zoogeographical region. They categorized global hotspots of diversity into four habitats: springs and groundwater, large rivers and their tributaries, ancient oligotrophic lakes, and monsoonal wetlands. Global diversity patterns for freshwater gastropods that emerge are depicted in Figure 18.12. Highest species richness is in the Palaearctic, followed by Nearctic, Australasian, Neotropical, Afrotropical, and Pacific Oceanic Islands. An additional complication to understanding regional distribution and diversity patterns is the lack of reviews at the scale of continents (e.g., Africa; Brown, 1980) or ecoregions.

Shell anatomy is used to classify genera, although many species show considerable variation in shell characters. Based on past descriptions of species distributions, however, it is apparent that species of pulmonate gastropods

#### Chapter | 18 Introduction to Mollusca and the Class Gastropoda

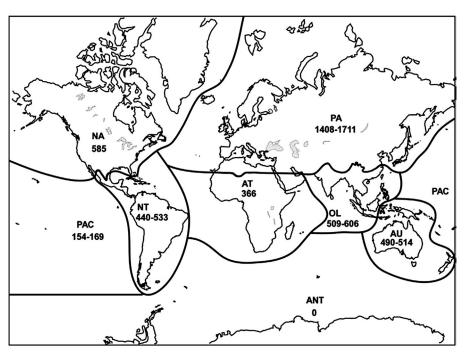


FIGURE 18.12 Hotspots of gastropod diversity. A–H. Springs and groundwater. I–Q. Lakes. R–X. Rivers. Y. Monsoonal wetlands. A. Southwestern USA. B. Cuatro Cienegas basin, Mexico. C. Florida, USA. D. Mountainous regions in southern France and Spain. E. Southern Alps and Balkans region; Northern Italy, Austria, former Yugoslavia, Bulgaria, Greece. F. Great Artesian basin, Australia. G. Western Tasmania, Australia. H. New Caledonia. I. Titicaca, Peru–Bolivia. J. Ohrid and Ohrid basin, former Yugoslavia. K. Victoria. Kenya, Sudan, Uganda. L. Tanganyika, Burundi, Tanzania, D.R. Congo. M. Malawi; Malawi, Mozambique. N. Baikal, Russia. O. Biwa, Japan. P. Inle. Burma. Q. Sulawesi lakes, Indonesia. R. Tombigbee-Alabama Rivers of the Mobile Bay Basin. S. Lower Uruguay River and Rio de la Plata; Argentina, Uruguay, Brazil. T. Western lowland forest of Guinea and Ivory Coast. U. Lower Zaire Basin. V. Zrmanja. W. Northwestern Ghats, India. X. Lower Mekong River; Thailand, Laos, Cambodia. Y. Northern Australia. *From Strong et al.* (2008).

are more widely distributed than species of caenogastropods, including the pleurocerids. The greater distribution of pulmonates may relate to life-history adaptations, such as shorter life-cycles and greater passive dispersal potential of air-breathing juveniles (Brown and Johnson, 2004). The shells of pleurocerids are generally more solid than in pulmonates, and the aperture may bear a shell canal anteriorly. Pleurocerid females may also be distinguished by their possession of an egg-laying sinus on the right side of the foot (Dazo, 1965; Strong, 2005).

#### Caenogastropods

The taxonomy and systematics of the family Pleuroceridae are poorly understood and are based on morphological characters that might mask true species delineations (Minton and Lydeard, 2003). Most of the recognized pleurocerid genera appear to be polyphyletic (Holznagel and Lydeard, 2000; Minton and Lydeard, 2003; Minton et al., 2005). Pleurocerids have a distribution centered in the southeastern and central United States, with greatest diversity in the Mobile basin and Ohio basin watersheds. Historically, diversity was highest in Alabama (100 species), followed by Tennessee (36 species), Georgia (20 species), and Kentucky (15 species) (Burch, 1989). The most species-rich river system was the Coosa River in Alabama (45 species), followed by the Tennessee River (29 species), and the Cahaba and Cumberland Rivers (15 species each). Elimia is the most diverse pleurocerid genus and has >100 species. Gyrotoma, known for its characteristic slit in the body whorl, had 6 species in Alabama rivers, but all are now extinct (Table 18.2). The taxonomy of pleurocerids is based on shell characters, although many species have plastic morphology. Many of the pleurocerids are polyphyletic. The systematics of this group will likely be modified with molecular and morphological information. Many of the pleurocerids of the southeastern United States are of conservation concern or are extinct (Table 18.3). Two pleurocerid subfamilies occur in Asia: oviparous Pleurocerinae and ovoviparous Lavigeriinae that includes Semisulcospira (Dudgeon, 1999). Semisulcospira occurs in northeast Asia and Japan and south into northern Vietnam and Guangdong Province, China (Liu et al., 1993). Asian Pleuroceridae are not well known (Dudgeon, 1999).

Viviparids are worldwide in distribution, and fairly diverse with 29 species in North America (Burch, 1989; Neves et al., 1998). As the name implies, they are ovoviviparous, holding their developing embryos in a brood pouch.

### TABLE 18.2 Number of Extinctions in Pleurocerid and Hydrobiid Genera and their Original Distributions (States)

Family	Genus	Number of Extinctions	Original Distribution
Pleuroceridae	Athearnia	1	Tennessee, Virginia
	Elimia	15	Alabama, Georgia
	Gyrotoma	6	Alabama
	Leptoxis	12	Alabama, Geor- gia, Kentucky, Ohio, Tennessee
Hydrobiidae	Clappia	1	Alabama
	Fluminicola	1	Georgia
	Marstonia	1	Alabama
	Pyrgulopsis	3	Nevada
	Somatogyrus	2	Arizona

Data were taken from NatureServe (2007), with additions by P. Johnson, Alabama Aquatic Biodiversity Center.

### TABLE 18.3 The Diversity of Freshwater Snail Families in North America<sup>1</sup>

	Higher Taxom <sup>2</sup>	Family	Number of Genera	Number of Species	Area of Greatest Diversity <sup>3</sup>
	Nerito- morpha	Neritidae	1	5	SE
	Caenogas-	Ampullaridae	2	4	SE
	tropoda	Bithyniidae	1	1	NE
		Hydrobiidae	28	306	U
		Micromelaniidae	1	1	ES
		Pleuroceridae	7	170	U
		Pomatiopsidae	1	6	ES, W
	Thiaridae	2	3	SW, SE	
		Viviparidae	5	29	SE, C
	Hetero-	Acroloxidae	1	1	NE
	branchia	Ancylidae	4	13	U
		Lymnaeidae	9	58	N
		Physidae	4	43	U
		Planorbidae	11	47	U
		Valvatidae	1	11	U

<sup>1</sup>Data compiled from Burch (1989) and Neves et al. (1998). <sup>2</sup>See Table 18.1.

 $^{3}N = North; E = East; W = West; S = South; U = Ubiquitous.$ 

Sexes are dimorphic, with females living longer and reaching larger sizes. Populations in northern states are biennial or perennial and iteroparous, while populations in southern states have shorter life-cycles. Males are recognized by an enlarged right tentacle used in copulation. *Campeloma, Lioplax*, and *Tulotoma* are endemic to North America. Although the first two genera are widespread, *Tulotoma* was once considered extinct and has only recently been rediscovered in Alabama rivers. *Viviparus* is quite common in rivers and lakes throughout eastern North America. Snails in the genus *Bellamya* occur in Africa, India, and Southeast Asia (Figure 18.7(b); *B. angularis*).

The Bithyniidae are the smallest of the Viviparaceae, usually less than 20 mm in shell height (Dudgeon, 1999). The habitat is usually standing water or slow-flowing streams. Eggs are laid by females in masses with each egg enclosed by a capsule. Genera in tropical Asia include *Bithynia*, *Digoniostoma*, *Mysorella*, *Parabithynia*, *Emmericiopsis*, *Hydrobioides*, *Mysorella*, *Parabithynia*, *Parafossarulus*, *Pseudovivipara*, *Sataria*, and *Wattebladia* (Dudgeon, 1999). A key for Bithyniidae of Thailand was developed by Chitramvong (1992).

Ampullarids (or apple snails) are a tropical, mostly amphibious family with a mantle cavity provided with both a gill and a lung. The Pilidae or "apple snails," including snails in the genus Pila, are the most common and widely distributed genus in tropical Asia (Dudgeon, 1999). An exotic from South America, Pomacea canaliculata Lamarck, occurs in polluted streams in Hong Kong and southern China (Dudgeon, 1999). The two genera present in Florida, Pomacea and Marisa, are quite large snails (50-60mm). The planospiralshelled Marisa has also been introduced to rivers in central Texas. Apple snails (Pomacea) lay calcareous eggs on emergent vegetation, evidently to escape aquatic egg predators. Adults can also use a siphon to route air to their lung while submerged to escape predation by avian predators. Marisa, in contrast, lays strings of gelatinous egg masses underwater. Apple snails are common in the aquarium trade, and escape into subtropical areas in the southern states has occurred, with invasive populations in many of the states bordering the Gulf of Mexico.

The Neritidae are primarily a marine, tropical group (Figure 18.13), but a few species have invaded estuarine and freshwater habitats—for example, *Neritina reclivata* (Say 1822) in some southern US states (Florida, Georgia, Alabama, and Mississippi). Their paucispiral, calcareous operculum has a pair of projections that lock the operculum against the teeth on the aperture, providing a stronger defense. Freshwater neritid gastropods occur in coastal streams of tropics and subtropics throughout the world.

The 11 North American valvatids are Holarctic in distribution (Table 18.3) and occur mostly in lakes in northern states. Valvatids are egg-laying hermaphrodites, with a single, feather-like gill carried on the left side and a pallial

#### Chapter | 18 Introduction to Mollusca and the Class Gastropoda



**FIGURE 18.13** *Clithon* is a Neritid. Neritidae are a marine, tropical group that moved into estuarine and freshwater habitats. *Photograph courtesy of Chris Lukhaup.* 

tentacle carried on the right side of the shell as the animal crawls. Valvatids have small (~5 mm diameter) dextral shells, with a corneous, slightly concave and thin, multispiral operculum. The spire is only slightly elevated, and the shells are sometimes carinated.

A single genus of Littorinidae occurs in tropical Asian streams, but higher diversity is in mangroves and brackish water (Dudgeon, 1999).

Davis et al. (1986) and Wilke et al. (2001) defined the Pomatiopsidae as distinct from Hydrobiidae. Additional information for a smaller group of Mediterranean Hydrobiinae was found by Wilke (2003), including a new genus, *Salenthydrobia*. Other molecular studies on hydrobiids include use of refugia by *Bythinella* spp. during the recent glaciation. European *Bythinella* species that inhabit springs survived the Pleistocene glaciation in small northern refugia (Benke et al., 2009). Tropical Asia genera include *Clenchiella*, *Rehderiella*, *Gluviopupa*, and *Tatea* (Dudgeon, 1999).

Hydrobiids are extremely diverse and widespread in freshwater, with brackish water and marine representatives as well. Their small size but thick shell protects them from fish predation, and they dominate the gastropod assemblage of many northern lakes (Brown, 1998). There are 103 genera worldwide (Burch, 1989), and they are diverse in North America (Table 18.3). The small, dextral shells have generally a paucispiral operculum. Because of the similarity of their shells, the structure of the verge (penis) is used in classification. The family Hydrobiidae is, in fact, the largest family of North American freshwater molluscs (Burch, 1989; Kabat and Hershler, 1993). *Amnicola* (8 species) is widespread and abundant in lakes and rivers and occurs in >40 US states and across the southern provinces of Canada (Burch, 1989). Other abundant genera include *Somatogyrus* (38 species), *Marstonia* (15 species), and *Fontigens* (11 species). *Pyrgulopsis* (Hershler and Sada, 2002) and *Tryonia* (Hershler, 2001; Hershler et al., 2005) have diversified extensively in the western United States and northern Mexico (Hershler, 1984; Hershler and Thompson, 1992; Liu and Hershler, 2005). Most western North America hydrobiids are endemic to isolated groundwater seeps, single springs, or spring complexes (Hershler, 2001; Hershler and Liu, 2004; Hershler et al., 2002a,b), in part because springs provide thermal stability and uniform flows.

Davis et al. (1986) described nine Pomatiopsids from Yunnan, China in the family Triculinae. Morphological shell variation is high. This family includes multiple species that transmit Asian Schistosoma parasites of humans. This is the largest coenogastropod family in tropical Asia, with extensive speciation in south and east Asia (Dudgeon, 1999). Endemics include the genera Delavaya, Fenouilia, Gamatricula, Guoia, Halewisia, Hydrorissoia, Jinhongia, Jullienia, Lithoglyphopsis, Lacunopsis, Neotricula, Pachydrobia, Paraprososthenia, Robertsiella, and Wuconchona (Dudgeon, 1999). The six North American pomatiopsids are similar in general anatomy to the hydrobiids. Pomatiopsids are, however, amphibious, inhabiting stream banks, while hydrobiids are truly aquatic (Burch, 1989). Systematics of worldwide pomatiopsids are discussed by Davis (1979), who suggested that Pomatiopsidae origins were Gondwanaland, with subsequent transfer to Asia with collision of plates that formed the Himalayas. The resulting stream captures produced the large rivers of Southeast Asia. Wilke et al. (2001) described systematics of several Pomatiopsidae taxa in their molecular treatment of Hydrobiids.

The Stenothyridae occur on wood or sandy or muddy substrates and feed on decomposing organic matter (Dudgeon, 1999). These are primarily brackish, but *Gangetica* and *Stenothyra* are freshwater genera (Dudgeon, 1999). They have separate sexes and are oviparous. Freshwater *Stenothyra* occur only in lotic habitats.

The Thiaridae family is taxonomically unstable, partly due to high intraspecific variation in shell morphology among some taxa (*Melanoides* and *Thiara*; Dudgeon, 1999). Widely distributed Asian genera include *Adamietta*, *Antimelania*, *Brotia*, *Neoradina*, *Paracrostoma*, *Sermyla*, *Stenomelania*, and *Sulcospira* (Dudgeon, 1999). An example of an endemic is *Tylomelania*, which occurs only in Sulawesi (Figure 18.10(b)). Thiarid females are parthenogenetic, brooding eggs in a pouch in the neck region, which opens on the right side. This primarily tropical genus has had some species invade North America. In contrast, the similar-shelled pleurocerids, discussed above, are dioecious and oviparous.

#### Pulmonates

Ancylids, or freshwater limpets, have a worldwide distribution, and all possess a simple cone-shaped shell. In North America, they have reached moderate diversity (Table 18.3). Ancylids have sinistral shells, with the apex inclined slightly to the right and the gill (pseudobranch) and many of the internal organs opening on the left side of the body. Their streamlined shape allows them to colonize fastflowing streams, where they are often common on rocks or macrophytes. Ancylus is distributed from northern Africa to the Caspian Sea and the Transcaucasian region, with isolated occurrences in Egypt, southern Arabia, and Turkestan (Soldatenko and Starobogatov, 2004). Albrecht et al. (2006) detected eight species of Ancylus they described as a species flock from Lake Ohrid, on the border of Albania and Macedonia. There are four families of freshwater pulmonates in Asian streams: Lymnaeidae, Physidae, Planorbidae, and Ancylidae (Dudgeon, 1999). Pulmonates are not as widespread and abundant as coenogastropods in Asia.

The family Acroloxidae occurs mainly in Eurasian lakes and ponds. Only one species of *Acroloxus* occurs in the United States (Colorado) and southeastern Canada. Since the apex in *Acroloxus* is tipped to the left, the aperture is considered to be dextral, unlike the ancylid limpets.

Lymnaeids are worldwide in distribution, and are the most diverse pulmonate group in the northern United States and Canada (Table 18.3). Lymnaeids have broad triangular tentacles and lay long, sausage-shaped egg masses. Lymnaeids have fairly uncomplicated, large teeth on their radula, which are useful for cropping long strands of filamentous algae. One group of lymnaeids, found along the Pacific coast of North America, has limpet-shaped shells, but they are larger than ancylids. Building on the earlier work of Baker (1911), Burch (1989) recognized 55 species of lymnaeids in seven genera: Acella, Bulimnea, Fossaria, Lymnaea, Pseudosuccinea, Radix, and Stagnicola. Acella haldemani (Binney) can be recognized by its extremely elongated shell and Bulimnea megasoma (Say) by its large size and extremely wide body whorl. L. stagnalis (adults  $\sim$ 5 cm in length) is a fairly common circumboreal species found in permanent ponds. Pseudosuccinea columella (Say 1817) is a common amphibious species with a large aperture and clear shell that is found just above the water's surface, while Galba (=Fossaria) are the smallest lymnaeids, with shell lengths <10 mm, and often occur in temporary habitats. Hubendick (1951) was more of a systematic "lumper" and only recognized 13 species of lymnaeids in North America and placed them in only one genus, Lymnaea.

Members of the widespread pulmonate genus *Physa* also have a worldwide distribution and are ubiquitous in North America (Table 18.3). Indeed, few aquatic environments lack natural or introduced populations of physids. Their shells are small, sinistral, with raised spires.

Their tentacles and foot are slender; they sometimes have finger-like mantle masses extending over the shell. Their radular teeth are smaller and more complicated in shape than those of the lymnaeids, and they are better at harvesting more tightly attached periphyton species like diatoms or in feeding on detritus. Their rate of crawling is much more rapid than most gastropods, and this along with their early age at maturity and high fecundity explains why they are so widespread (Brown et al., 1998). Recent research suggests that the species diversity of physids has, however, been exaggerated because of the eco-phenotypic plasticity in shell morphology that occurs in the group. For example, Britton and McMahon (2004) found considerable shell-shape variation in a single population of Physa virgata Gould (=acuta), where shell shape varied from fat (e.g., relatively large body whorl) to thin (acute spire angle and elongated shell) and had both a genetic and environmental basis. Thin shell shape probably has an adaptive basis for shell-invading predators like crayfish to consume, while fat shells are more difficult for molluscivorous fish to consume by crushing the shell. Physids may face a tradeoff, as evolving a rotund shell may increase susceptibility to crayfish, and an elongate shell to fish (DeWitt et al., 2000).

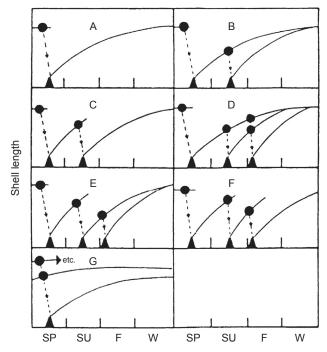
Recent systematic work based on molecular methods (Wethington and Lydeard, 2007) indicated, in fact, that many physid "species" are potentially ecophenotypic variants of two major species complexes. Physa gyrina (Say 1821) is fairly common and is the only physid where (1) adult shell length is >10 mm, (2) the shell spire is not elevated significantly above the body whorl, and (3) egg masses contain more than 20 eggs. The other major species complex belongs to Physa acuta Draparnaud, which subsumes several junior synonyms: P. virgata (Gould 1855), an ecomorph common in southern states; Physa heterostropha Say, in midwestern states; and Physa integra Haldeman, in northern states. This molecular data supports experimental work indicating reproductive isolation only between P. gyrina and P. acuta (Dillon et al., 2002, 2005).

Planorbids (ramshorn snails) are also widespread and fairly diverse snails (Table 18.3), and their planospiral shells range in size from minute (1 mm) to large (30 mm) in North America. They possess hemoglobin as a respiratory pigment, sometimes giving the tissue a red hue. Their egg cases are flat and circular, with harder membranes than those of the lymnaeids or physids. Their systematics were first treated by Baker (1945) and revised by Hubendick (1955), who also proposed linking planorbids to the ancylids (Hubendick, 1978). This latter proposal has recently received renewed support from studies of their molecular genetics. Burch (1989), however, revised their taxonomy, removing all but one species (*Helisoma anceps* Menke) from the genus *Helisoma*.

#### **Reproduction and Life History**

Freshwater snails are extremely interesting because of the variety of observed life-history patterns (Dillon, 2000). For example, freshwater pulmonates are oviparous (egg-laying) hermaphrodites, and are usually annual and semelparous (e.g., they reproduce once and die). On the other hand, almost all caenogastropods are dioecious, and are often iteroparous, with perennial life-cycles. Caenogastropods can be oviparous or ovoviviparous (Russell Hunter, 1978; Calow, 1978, 1983; Brown, 1983). Annual species have essentially a one-year life-cycle, whereas perennials often live and reproduce for 4–5 years.

Russell-Hunter (1978) and Calow (1978) classified life histories for freshwater gastropods (Figure 18.14). At one end are annual adults that reproduce in the spring and die (i.e., there is complete replacement of generations). Most pulmonates belong to this group, including species of *Lymnaea*, *Physa*, and *Aplexa* (the original studies are listed in Calow, 1978). In the second category (Figure 18.14), reproduction occurs in both spring and late summer, with both cohorts surviving the winter, or (Figure 18.14) where there again is complete replacement of generations. Figure 18.14 shows three reproductive intervals, with varying degrees of replacement of generations. These would predominantly be populations in subtropical or tropical environments. Finally,



**FIGURE 18.14** The variety of life-cycles in freshwater snails. Curves represent the growth of individual cohorts (in mm shell length), circles represent size at maturity, and triangles represent appearance of egg cases in samples. Panel A represents annual semelparity and B through F represent increasing numbers of cohorts per year, while panel G represents perennial iteroparity. See discussion in text. *From Calow, 1978.* 

there are populations that can truly be considered perennial and iteroparous (Figure 18.14), with most being caenogastropods. For example, the pleurocerid genus *Elimia* has lifecycles lasting from 6 to 11 years in Alabama steams, with several cohorts overlapping at any one time (Richardson et al., 1988; Huryn et al., 1994). Adults reproduce in the spring and summer and are more common in areas of low current velocity, while juveniles are common in the fall in high-flow areas (Huryn et al., 1994; Johnson and Brown, 1997).

Marine snails have enormous fecundity, but individual eggs are extremely small. Most marine snails are caenogastropods, and freshwater caenogastropods (their descendants) probably have retained small eggs as a result. In fact, viviparids and thiarids may have evolved ovoviviparity (and in some cases the production of larger embryos) to cope with the much more unpredictable conditions in freshwaters (Calow, 1978, 1983). Similarly, the loss of the planktonic veliger and shortening of the developmental period in oviparous freshwater snails have been attributed to the more variable physicochemical conditions (Calow, 1978).

Reproductive effort (percent of energy devoted to reproduction) is lower in iteroparous freshwater snails than in semelparous ones (Browne and Russell-Hunter, 1978). For example, pulmonate families are semelparous with relatively high reproductive output (Brown, 1983). Pulmonates also reproduce at smaller sizes and earlier ages, produce more eggs, and have larger clutch sizes, greater shell growth rates, shorter life-cycles, and smaller final shell sizes than viviparid caenogastropods.

The reduced fecundity but increased parental care found in viviparids (versus semelparous pulmonates) increases offspring survival. Life tables for *Viviparus georgianus* Lea (Jokinen et al., 1982) and for the pulmonate *Lymnaea elodes* Say (Brown et al., 1988) indicate that survival to maturity is indeed much less than 1% in all of the pulmonate populations, but over 40% in the ovoviviparous viviparid. Caenogastropods are also sexually dimorphic in life-history patterns. Female viviparids live longer (males usually survive for only one reproductive season) and reach larger sizes (Browne, 1978; Jokinen et al., 1982; Pace and Szuch, 1985; Brown et al., 1989).

Numerous studies have implicated periphyton productivity (Eisenberg, 1966, 1970; Burky, 1971; Hunter, 1975; Browne, 1978; Brown, 1985) in determining voltinism patterns, growth rates, fecundity, and gastropod secondary production (see review in Russell Hunter, 1983). Other important factors include water hardness and temperature. For example, populations of *Elimia* in limestone-substrate streams in Alabama have greater annual production than populations in relatively impermeable slate or sandstonesubstrate streams (Huryn et al., 1995), both because of the higher alkalinity, and greater buffering of low

temperatures in the winter by groundwater. Similarly, populations of *L. stagnalis* in Canada often take several seasons to complete their life-cycle (while populations are annual in the warmer waters of Iowa (Brown, 1979). As the photoperiod lengthens, the snails switch from storing energy to reproducing and using up energy stores (Ter Matt et al., 2007).

Lymnaea peregra Müller in wave-swept habitats in English lakes have r-selected life-history traits (e.g., early reproduction and high reproductive output) in comparison to populations in less-harsh habitats (Calow, 1981). However, other studies of life-history variation in molluscs do not agree as well with the predictions of r and K theory (see discussion in Burky, 1983). Transplant studies, where individuals from separate populations are reared in a common environment, have usually indicated that environmental effects on life histories are much more important than genetic differences between populations. For example, populations of *L. elodes* reared in more productive ponds lay nine times as many eggs, have an annual versus a biennial reproductive cycle, and reach larger individual sizes (Brown, 1985).

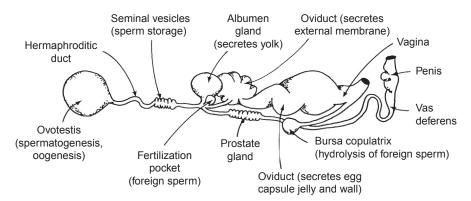
Although genetic polymorphism has been studied using gel electrophoresis in terrestrial pulmonates and freshwater caenogastropods more than in aquatic pulmonates, freshwater snails still appear to have levels of genetic polymorphism intermediate to terrestrial and marine species (Brown and Richardson, 1988). Terrestrial snails inhabit patchily distributed microclimates, which increases chances for low population densities and self-fertilization, resulting in little genetic polymorphism within populations. Freshwater snails decline to low densities because of seasonal bottlenecks and thus may also self-fertilize. Marine environments are less seasonal, and many marine snails have planktonic larvae, facilitating gene flow and increasing polymorphism.

#### Caenogastropoda

Caenogastropods are usually dioecious, and males either use the enlarged right tentacle as a copulatory organ (in the viviparids), possess a specialized penis or verge (in the hydrobiids, pomatiopsids, and valvatids), or have no copulatory organ (thiarids and pleurocerids). Many pleurocerids lay clutches of a few eggs, whereas viviparids lay eggs that hatch and develop in a fold of the anterior mantle (the pallial oviduct), and are born free living. Some viviparids in the genus Campeloma are parthenogenetic (Johnson, 1992). One group of native freshwater snails, family Valvatidae, is hermaphroditic. The invading hydrobiid, the New Zealand mud snail Potamopyrgus antipodarum Gray is parthenogenetic, with males rare or non-existent in populations. Thiarids are frequently parthenogenetic, but nominally parthenogenetic populations have males that may be sterile. Thiarid populations that are invasive are composed of parthenogenetic individuals (Dudgeon, 1999). Most thiarids are ovoviviparous with a cephalic brood pouch to incubate hatchlings. An exception is Stenomelania, with planktonic veliger larvae. F. ater (Figure 18.10(a)) is an oviparous Thiarid that is widely distributed and occurs in lower reaches of streams and rivers in fresh or brackish locations. Males produce spermatophores and females lay large eggs from a grooved "ovipositor" on the foot (Starmühlner, 1974).

#### Pulmonata

Adult pulmonates are generally simultaneous hermaphrodites, with the ability to self-fertilize with a fitness loss (Dillon, 2000). The diverse reproductive strategies include sperm storage, multiple insemination, sperm sharing, mixed mating, and aphally (Dillon, 2000). The basic components of the pulmonate reproductive system are shown in Figure 18.15. Sperm and eggs are produced in the ovotestis and exit via a common hermaphroditic duct in all pulmonates except



**FIGURE 18.15** Anatomy of the reproductive system of the monoecious pulmonate *Physa (after Duncan, 1975)*. Sperm are produced in the ovotestis, stored in the seminal vesicle, exit via vas deferens, and are inserted into the vagina of a second individual via the introvertible penis, or may fertilize the same individual's eggs in the hermaphroditic duct. Most foreign sperm are hydrolyzed in Physa in the bursa copulatrix, but some do fertilize eggs in the fertilization pocket. The albumen gland secretes yolk around the egg, and the oviduct wall secretes both the egg membrane and the jelly and external wall of the egg case.

ancylids, which have two openings and thus obligate crossfertilization. The albumen gland adds protein and nutrients to the eggs. Eggs are fertilized in the hermaphroditic duct near the junction of the hermaphroditic duct and the oviduct by either the same individual's sperm or by sperm from another individual. The external egg membranes are then secreted in the oviduct. Eggs are laid in gelatinous egg cases and attached to plants or rocks. Males have an introvertible penis and fertilization is internal. Duncan (1975) described details of egg and sperm formation, copulation and fertilization, and egg capsule deposition. Although pulmonates are simultaneous hermaphrodites, most species outcross when possible. Pulmonates that self-fertilize usually mature at later ages and have lower fecundity. For example, Physella heterostropha suffers a reduction of 65% in fecundity when not allowed to outcross (Wethington and Dillon, 1993). Snails act as males or females based on the amount of stored sperm that they possess (Wethington and Dillon, 1996). Similarly, the African snail Bulinus globosus (Morelet 1866) suffers a 50% reduction in fecundity and an 18% reduction in hatching rate under obligate self-fertilization, indicating a significant "genetic load" of recessive lethal genes (Jarne et al., 1991).

Why then does hermaphroditism occur at all in freshwater snails? Pulmonates are slow-moving and go through seasonal "bottlenecks" (precipitous declines in density). The chances of finding a mate in such situations are small, providing a selective advantage for monoecy. Pulmonates are dispersed passively as spat trapped in mud on birds' feet (Boag, 1986 and references therein), and solitary, monoecious immigrants have an obvious advantage. The cost of inbreeding depression is evidently less than not being able to reproduce at all. Parthenogenesis (being able to reproduce without males) may have a similar adaptive value for caenogastropod snails that are isolated in small headwater streams (Vail, 1978).

#### **GENERAL ECOLOGY AND BEHAVIOR**

#### Habitat and Food Selection and Effects on Producers

#### Habitat Choice

Habitat selection in gastropods seems based on shell shape, life history, and physiology, as illustrated by the ecology of pulmonates and caenogastropods (formerly Prosobranchia) (Brown et al., 1998). Pulmonates can use aerial respiration and have shells with higher drag coefficients. They have life-history characteristics such as higher reproductive rates, shorter life-cycles, and stronger dispersal abilities. Caenogastropods, in contrast, have gills and are limited to aquatic habitats. Their shells tend to be streamlined, and these snails have life-history characteristics that are the opposite of pulmonates. Habitats with increased disturbance, decreased predation pressure, and more abundant food resources are often characterized by dense populations of pulmonates.

Habitat selection varies among major groups and individual taxa. Slow-moving, silty habitats are occupied by pulmonates or detritivorous caenogastropods such as viviparids, whereas fast current areas are dominated by limpets or caenogastropod grazers like pleurocerids (Harman, 1972; Dudgeon, 1999). Greenwood and Thorp (2001) studied two caenogastropods in the Ohio River, a large river. They found substantial variation in distributions, diets, and substrate use of the two primary species. Campeloma decisum (Say 1817) is positively rheotactic (moves upstream) and aggregates at any barrier (e.g., logs, riffle zones, etc.; Boybjerg, 1952). P. integra and Lymnaea emarginata Say prefer cobble substrata with attached periphyton, while H. anceps and Campeloma rufrum prefer sand (Clampitt, 1973; Brown and Lodge, 1993). Most gastropods in northern Wisconsin lakes, however, prefer periphyton-covered cobble over sand or macrophytes (Brown and Lodge, 1993). Cobble, since it offers greater surface area and is present year-round, develops a richer periphyton coating. Substrate selection may even occur on a finer level; for instance, gastropods from an English pond prefer periphyton from the macrophytes on which the snails normally reside (Lodge, 1986). Snails often move among habitats as well. Migrations occur to deeper lake waters in the fall and back to the littoral zone in the spring (Boag, 1981). Pond pulmonates, on the other hand, burrow into the substrate with declining temperatures (Boerger, 1975).

#### Snail Diets

Freshwater gastropods are herbivores or detritivores, but occasionally ingest carrion (Bovbjerg, 1968) or small invertebrates associated with periphyton (Cuker, 1983). Periphyton is easier to scrape, and contains higher concentrations of nitrogen and other limiting nutrients than macrophyte tissue (Russell-Hunter, 1978; Aldridge, 1983). For example, periphyton carbon-to-nitrogen (e.g., carbohydrate-toprotein) ratios are below 10.1:1, while macrophytes have ratios of 24.1:1 (McMahon et al., 1974). Algal and diatom remains, therefore, are dominant in the guts of snails (Calow and Calow, 1975; Kesler et al., 1986). However, gastropods at high densities can exhaust periphyton and then consume macrophytes, suppressing macrophyte species richness (Sheldon, 1987). An additional feeding mechanism in Bithyniidae and Viviparidae is to trap food particles from their respiratory current in mucus, and then ingest the mucus (Dudgeon, 1999). Dudgeon and Yipp (1985) found diet overlap among ceanogastropods and pulmonates in Hong Kong streams. However, the diet specialists tend to use directed foraging behavior (not random) compared to generalist feeders.

Dillon (2000) summarized the diets and habitats for 13 freshwater gastropod families, including physids, planorbids, *Biomphalaria*, *Bulinus*, lymnaeids, and limpets. Dillon (2000) also summarized diets of caenogastropods including a neritid *Theodoxus*, multiple pleurocerids (*Elimia*, *Juga*, and *Leptoxis*), hydrobiids, (*Potamopyrgus*, *Amnicola*), ampullariids (*Pomacea*), viviparids (*Campeloma*, *Viviparus*), bithyniids, (*Bithynia*), and valvatids (*Valvata*).

Feeding preferences for the freshwater gastropod families are summarized in Table 18.4. Lymnaeids are classified as "micro-herbivores," scraping algae and diatoms from rocks or macrophytes. For example, although the lymnaeid *P. columella* is an omnivore, it still consumes more algae than the sympatric *Physa vernalis* Taylor & Jokinen (Kesler et al., 1986). The lymnaeid also possesses higher levels of cellulases, as well as a radula and jaws well adapted for cropping algae (Figure 18.5), and a gizzard filled with sand that can macerate food. The physid, a detritivore, lacks these adaptations.

Both the limpet family Ancylidae and the caenogastropod family *Pleuroceridae* also graze on periphyton (Table 18.4). *Ancylus fluviatilis* Müller selectively grazes diatoms, but this limpet has little effect on periphyton communities, due either to adaptations of algal and diatom species to grazing, or to relatively low limpet abundances (Calow, 1973a,b). Aldridge (1983) concluded that pleurocerid

TABLE 18.4         Feeding Preferences of Freshwater Snails			
Feeding Type	Family	Reference	
Algivores	Ancylidae	Calow (1973a,b), 1975	
(scrapers)	Lymnaeidae	Bovbjerg (1968), Brown (1982), Calow 1970, Cuker (1983), Hunter (1980), Kairesalo and Koskimies (1987), Kesler et al. (1986), Lodge (1986)	
	Neritidae	Jacoby (1985)	
	Pleuroceridae	Aldridge (1982, 1983); Dazo (1965), Goodrich (1945)	
	Viviparidae	Duch (1986), Jokinen et al. (1982)	
Detritivores or bacterial	Physidae	Brown (1982), Kesler et al. (1986), Townsend (1975)	
feeders	Planorbidae	Calow (1973b, 1974a,b)	
	Viviparidae	Chamberlain (1958), Pace and Szuch (1985), Reavell (1980)	
Filter feeders	Bithynidae	Tashiro (1982), Tashiro and Col- man (1982), Brendelberger and Jurgens (1993)	
	Viviparidae	Brown et al. (1989)	

grazers feed on periphyton rather than macrophyte tissue, again because of higher levels of nitrogen.

The caenogastropod *Bithynia tentaculata* Linnaeus both grazes on periphyton and uses its ctenidium to capture phytoplankton. The latter is consolidated into a mucus string that loops from the mantle cavity to the mouth (Brendelberger and Jurgens, 1993). Indeed, filter feeding may be more efficient than scraping as increasing levels of phytoplankton shade out periphyton; this may explain why this genus has become so abundant in nutrient-rich, eutrophic lakes in the state of New York (Tashiro, 1982; Tashiro and Colman, 1982).

Viviparus georgianus is a micro-algivore (Duch, 1976; Jokinen et al., 1982) or a detritivore (Pace and Szuch, 1985). Most viviparids, however, are probably detritivores or utilize bacteria associated with detritus (Table 18.4). As macrophytes decompose, nitrogen levels increase, again increasing their value as food resources. For example, Viviparus reaches extremely high densities (from 151 to 608/m<sup>2</sup>) in wooded streams in Michigan (Pace and Szuch, 1985) and in detritus-rich bayous in Louisiana (up to 1700/m<sup>2</sup>; Brown et al., 1989). Viviparaceae (Viviparidae, Ampullaridae, and Bithyniidae) supplement radula feeding by trapping and ingesting suspended particles by ciliary tract feeding (Dudgeon, 1999). Ampullaridae snails tend to be large (>10 cm in height or diameter) and occur in slow-flowing streams and ponds. Pila leaves streams to forage for plants, using a "lung" for respiration.

Both physids (Kesler et al., 1986) and planorbids (Calow, 1973b, 1974a) prefer detritus (Table 18.4). For example, although widely-spread species like *P. gyrina* and *Planorbella* (formerly *Helisoma*) *trivolvis* Say did not prefer detritus over periphyton in laboratory experiments, another physid, *Aplexa hypnorum* Linnaeus, much more common in wooded ponds with a rich detritus food base, did (Brown, 1982).

Originally, snail algivores were considered indiscriminate grazers, taking all components of the periphyton (Hunter, 1980; Russell-Hunter, 1983). However, limpets and planorbids are selective (Calow, 1973a,b), and *L. peregra* grazes selectively on filamentous green algae (Lodge, 1985). *Planorbis vortex* L. ingests diatoms in greater quantities than found in the periphyton, but is still predomnantly a detritivore.

Gastropods locate macrophytes through distant chemoreception (Croll, 1983). For example, *L. peregra* is positively attracted to *Ceratophylum demersum* L., because of dissolved organic materials excreted by the macrophyte (Brönmark, 1985). Similarly, *Potamopyrgus jenkinsi* (Gray 1843) orients toward both plant and animal extracts (Haynes and Taylor, 1984), while *Biomphalaria glabrata* Say either orients toward or away from specific macrophytes (Bousefield, 1979).

#### Effects of Snail Feeding

Freshwater snails are grazing omnivores that consume primarily periphyton or macrophytes. Exceptions include members of the predominantly marine Buccinidae, Marginellidae, and Acochlidiida and freshwater Glacidorbidae, which are predators (Strong et al., 2008). The Viviparidae and Bithyniidae are in part ctenidial suspension feeders, and the Ampullariidae feed on bryozoans and planorbid eggs (Strong et al., 2008). Although diet studies exist for several species, there is little thorough coverage of taxa. Rollo and Hawryluk (1988) showed that *L. elodes* Say and *P. gyrina* modified their feeding rate when supplied reduced-quality diets, to maintain growth and reproduction. Dillon (2000) reviewed diet studies for freshwater snails.

Almost all experimental manipulations have indicated snail grazers can decrease periphyton standing crops (Table 10.3; see review in Brönmark, 1989b). For example, *Physa* at high densities reduces algal biomass by 97%, and richness by 66% (Lowe and Hunter, 1988). In some cases snails also increase algal production, perhaps by decreasing total biomass and lowering algal competition for light or nutrients, removing senescent cells, or increasing rates of nutrient cycling. Pulmonate gastropods can also alter the quality (e.g., nitrogen to carbon ratios and chlorophyll-*a* levels) of periphyton (Hunter, 1980), as can caenogastropods in streams (Steinman et al., 1987). Although low levels

of grazing may stimulate production, higher snail densities decrease both biomass and production (McCormick and Stevenson, 1989; Swamikannu and Hoagland, 1989). Grazing may not, however, have as much of an impact on shaded streams, where light may be the primary limiting factor (Hill and Harvey, 1990). Even in unshaded steams, there may be little overall effect of grazers, because the loss of the algal over story to grazing is compensated for by the competitive release and increased growth of adnate forms (Hill and Harvey, 1990).

Snail grazers selectively remove larger filamentous green algae, and leave smaller, adnate species behind (Table 18.5). Under slight gastropod grazing pressure, periphyton assemblages are dominated by filamentous green algae, but more intensely grazed assemblages are dominated by more tightly adhering species or by toxic species such as cyanobacteria. Snail grazers may, in fact, indirectly facilitate macrophytes by eating the periphyton that limits macrophyte growth. For example, the growth of C. demersum increased when gastropod grazers were present (Brönmark, 1989a), although increased growth also occurred when plants were exposed only to snail-conditioned water, indicating increased nutrient recycling was the cause (Underwood, 1991). Similarly, when sunfish depress snail abundances and increase periphyton abundance in fish enclosures (Table 18.5), they may indirectly depress macrophytes (Martin et al., 1992). The molluscivorous tench can have similar cascading effects on European gastropods, periphyton, and macrophytes

**TABLE 18.5** The Effects of Experimental Manipulations of Gastropods on Periphyton Biomass, Production, and Assemblage Structure

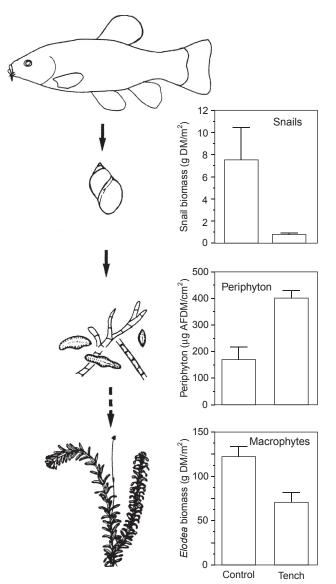
Group	Decreased Algal Species Biomass	Increased Algal Production?	Favored Adnate Species?	Studies
Caenogastropods				
Elimia or Juga (N=11)	73%	17%	100%	Mulholland et al. (1983), Steinman et al. (1987), Lamberti et al. (1987), Marks and Lowe (1989), McCormick and Stevenson (1989), Hill and Harvey (1990), Mulholland et al. (1991), Tuch- man and Stevenson (1991), Hill et al. (1991), Rosemond et al. (1993)
Theodoxus $(N=1)$	Υ	Ν	Υ	Jacoby (1985)
Amnicola $(N=1)$	Υ	N.M.	Υ	Kesler (1981)
Pulmonates				
Physella (N=3)	100%	N.M.	100%	Doremus and Harman (1977), Lowe and Hunter (1988), Swamikannu and Hoagland (1989)
Promenetus (N=1)	Ν	Ν	Ν	Doremus and Harman (1977)
Lymnaea, Physella, and Helisoma	Y	Y	Y	Hunter (1980)

Percentages refer to the number of studies noting an effect. For Single studies, Y = effect, N = no effect, N.M = not measured.

(Figure 18.16). Thus, interactions between gastropod predators, snails, periphyton, and macrophytes may be very complex in natural systems.

#### Dispersal

A tropical family of gastropods, the Neritidae, includes several freshwater genera that occur in coastal streams (Figure 18.13; Pace, 1973; Ford and Kinzie, 1982; Schneider and Frost, 1986; Pyron and Covich, 2003; Blanco and Scatena, 2005). Growth rates and fecundity were studied by Shigemiya and Kato (2001) in Japan. The life histories of these snails includes reproduction in freshwater with eggs masses deposited on



**FIGURE 18.16** Cascading effects of a molluscivorous fish (the tench) on gastropods, periphyton, and macrophytes, based on a field manipulation (*from* Brönmark and Vermaat, 1998). Note how snails are depressed, periphyton increases, and macrophytes are shaded and decrease.

stone surfaces. Following hatching, veliger larvae are washed downstream to estuarine reaches where pediveligers settle (Shigemiya and Kato, 2001). Small adults remain in the estuary or marine environment or migrate upstream to freshwater flowing environments (Shigemiya and Kato, 2001). Migration patterns vary among taxa and location with seasonal migrations and migrations that coincide with increased discharge events (Blanco and Scatena, 2005). Neritid snails have been studied in streams of Central America (Schneider and Frost, 1986), the Caribbean (Pyron and Covich, 2003; Blanco and Scatena, 2005, 2006; Ferney and Blanco, 2012), and Pacific islands of Hawaii (Way et al., 1993), Japan (Nishiwaki et al., 1991), and French Polynesia (Resh et al., 1990). Genetic studies of neritids demonstrated considerable marine dispersal of larvae among rivers on the same island, indicating constant recolonization of streams (Cook et al., 2009).

#### **Population Regulation**

#### Food Quality

One of the first demonstrations of population regulation under field conditions was with L. elodes (Eisenberg, 1966, 1970). When the density of adult snails in pens in a small pond was increased, adult fecundity declined, as did juvenile survival. With addition of a high-quality resource, spinach, an increase in the number of eggs per mass occurred. Evidently, the availability of micronutrients in periphyton was the crucial variable (Eisenberg, 1970). Brown (1985) provided additional evidence by transferring juvenile L. elodes among a series of ponds differing in periphyton productivity. There was an exponential increase in growth with increasing pond productivity, and snails in the most productive pond laid nine times as many eggs as snails in the two less productive ponds. A number of field studies also provide indirect evidence for the importance of resource abundance. For example, populations in more eutrophic habitats have more generations a year, more rapid shell growth, and lay more eggs (Burky, 1971; Hunter, 1975; McMahon, 1975; Eversole, 1978). Highly eutrophic sites may however be detrimental to gastropods, as gastropod diversity declined over a 50-year period as Lake Oneida, New York, became highly productive (Harman and Forney, 1970). In lotic systems, manipulation of periphyton resources and the abundances of caenogastropod grazers have indicated both that food resources can control snail density and size distributions, and that the snails can in turn control their food resources (Hill et al., 1991; Rosemond et al., 1993).

#### Parasitism

Although less studied than the role of periphyton, the parasitic larvae of trematode worms may also impact snail population dynamics and evolution (Holmes, 1983; Dillon, 2000). The adult worm produces eggs that are expelled in the feces of

the final host and hatch into an infectious larval stage called a miracidium. Once inside the snail host, miracidia asexually produce several stages (redia and sporocysts), which eventually produce thousands of cercaria that infect the final host or another intermediate host. Infections either accelerate or decelerate snail growth (Brown, 1978; Anderson and May, 1979; Holmes, 1983, see discussion in Minchella et al., 1985). Immediately after infection or exposure, snail egg production rates increase dramatically (Minchella and Loverde, 1981), evidently to lessen the eventual costs to fitness. As parasites consume the ovitestis and hepatopancreas, however, both growth and egg production of "patent" snails (those infections in the final stage where cercaria are emerging from snails) drop below that of uninfected snails (Minchella et al., 1985). Infected snails are castrated, and frequently have increased mortality (Davies et al., 2002) and reduced growth (Hay et al., 2005). Snail invaders may also have dramatic impacts on final host populations. V. georgianus and Bythinia tentaculata have invaded upper midwestern lakes in the United States in recent years, and digenetic trematodes they harbor have subsequently caused massive die-offs in final waterfowl hosts (Hoeve and Scott, 1988).

The role of trematodes in controlling snail populations is unclear, as prevalence (percent of population infected) varies considerably (Brown, 1978; Holmes, 1983). For example, prevalence in *L. elodes* in Indiana ponds varied from as low as 4% to as high as 49% (Brown et al., 1988). Prevalence was higher in less productive ponds, evidently because food limitation caused longer snail life-cycles that increased chances for snails to be located by miracidia. Life-table models predicted that the number of offspring produced per adult in the next generation declined by 14% to 21% in parasitized populations of *L. elodes*. In the case of *Physa acuta*, trematode infections cause increases in grazing rates, and the trematodes, therefore, indirectly affect periphyton biomass and composition (Bernot and Lamberti, 2008).

Trematode parasites and their snail hosts are also extremely interesting from a coevolutionary viewpoint (Holmes, 1983; Minchella et al., 1985). Because invertebrates cannot easily acquire resistance to parasites, frequency-dependent selection may operate to ensure the fitness of any genotype less vulnerable to a particular trematode (Holmes, 1983). Parasites may also cause a shift in investment of resources from costly reproduction to growth and maintenance, and thus even increase survivorship of infected snails (see also Baudoin, 1975; Minchella et al., 1985; Sandland and Minchella, 2004). One evolutionary model, called the "red queen" hypothesis, suggests that gastropods are constantly evolving new phenotypes merely to stay ahead of their trematode parasites. For example, the New Zealand mud snail *Potamopyrgus* has both sexual morphs (able to produce genetically more variable offspring through recombination) and parthenogenetic morphs. The frequency of sexual reproduction is positively correlated with trematode prevalence, as one would expect if sexual morphs have an advantage (Lively, 1987). Sexual morphs are also more common in shallow water, where waterfowl (the final hosts) occur (Lively and Jokela, 1995). Infected snails are also more likely to forage during the day than uninfected snails or gravid females, suggesting parasites may modify snail behavior so they are more likely to be consumed by waterfowl, to complete the life-cycle (Levri and Lively, 1996). Experimental studies have suggested trematode populations are locally adapted to better infect their own host populations than snails from different lakes (Lively, 1989). Gene flow has not swamped such local adaptation, even though rates of gene flow are greater among parasite populations than among their snail hosts (Dybdahl and Lively, 1996). However, sexual reproduction may not be favored in all snail-trematode systems. In Campeloma, trematode metacercaria actually feed on sperm, and parthenogenetic morphs thus have an advantage (Johnson, 1992).

Caenogastropod taxa (e.g., *Melanoides, Oncomelania, Semisulcospira, Tricula*) tend to be intermediate hosts for trematode parasites that infect birds and mammals (Dudgeon, 1999). The systematics and ecology of these taxa are well-studied largely because of directed research toward parasitology.

#### Production Ecology

Average standing crop biomass, productivity, and turnover times differ between caenogastropods and pulmonates (Table 18.6). Standing crops are greater on the average for

**TABLE 18.6** Comparison of Average Standing Stocks, Productivity, and Turnover times for Populations of Pulmonate and Prosobranch Snails

Taxon	Mean Biomass±SE (gCm <sup>-2</sup> , N) <sup>1</sup>	Mean Production ± SE (mgCm <sup>-2</sup> day <sup>-1</sup> )	Mean Turnover time (days) ± SE ( <i>N</i> ) <sup>1</sup>	
Pulmonata	$0.98 \pm 0.50$ (6)	5.71±2.44 (10)	98.0±9.46 (10)	
Caenogastropoda	4.64±1.80 (4)	3.56±0.51 (5)	385.3±33.5 (4)	
<sup>1</sup> N=Number of species averaged. Reported in Russell-Hunter and Buckley (1983).				

caenogastropods than for pulmonates, although caenogastropod populations studied to date have not included genera with smaller individuals such as *Amnicola* and *Valvata*.

Even if pulmonates have lower standing stocks, their rapid growth and short life-cycles still result in higher average production rates and shorter turnover times (Table 18.6). For example, two pleurocerid grazers in an Alabama stream, Elimia cahawbensis (Lea 1861) and Elimia clara (Anthony 1845), have considerable biomasses of 2–5g ash-free dry mass (=AFDM) per  $m^2$ , but slow growth rates and long life-cycles result in relatively low rates of secondary production  $(0.5-1.5 \text{ g AFDM m}^2)$ . The combination of high biomass and low production results in a low production to biomass ratio of 0.3 (Richardson et al., 1988). Caenogastropod detritivores may, however, have higher production rates. Viviparus subpurpureus (Say 1829) and C. decisum, with high densities and short life-cycles in Louisiana bayous, have high standing crop biomasses  $(10-20 \text{ g AFDM/m}^2)$  and production rates  $(20-40 \text{ g AFDM/m}^2)$ m<sup>2</sup>/yr), among the highest known for freshwater molluscs (Richardson and Brown, 1989).

# Ecological Determinants of Distribution and Assemblage Structure

Snails in freshwater ecosystems are nonrandom species assemblages (Pyron et al., 2009; Hoverman et al., 2011) that are strongly influenced by predators and competitors (Turner et al., 2007). Lodge et al. (1987) concluded that at large, biogeographic scales, the variables that controlled assemblage structure were colonization ability and water chemistry; while disturbance regime, competition, and predation were stronger explanatory variables at local scales. Although water chemistry variables contribute to freshwater snail distribution and abundance patterns, a minimal level of water hardness (calcium concentration) is required to support snail physiology. Briers (2003) showed that calcium requirement of British freshwater gastropods was a strong predictor of range size. Species that were classified as calciphiles that require high levels of environmental calcium had smaller range sizes than species able to use a wider range of environmental calcium. Dussart (1979) studied snail assemblages (B. tentaculata, Gyraulus albus Müller, Planorbis planorbis Linnaeus, and L. peregra) in northwest England and found that substrate composition was more important than water chemistry in determining abundance patterns. Local environmental variables (substrate composition, water conductivity) were predictors of local assemblage composition for assemblages in Indiana in the United States (Pyron et al., 2009). Smaller drainage water bodies had higher abundances of pulmonates than caenogastropods (Brown et al., 1998; Pyron et al., 2009). Brown et al. (1998) predicted that abundance differences are due to physiological adaptations of pulmonates. Caenogastropods occur in

larger rivers because of their ability to withstand competition, and inability to withstand harsh physicochemical variation in smaller streams.

## Watershed Connections and Chemical Composition

Although relatively few studies have examined the structure of freshwater snail communities (Hoverman et al., 2011), some have predicted species richness using environmental and biotic variables (Lodge et al., 1987). The number of lake connections (inlets and outlets that act as dispersal corridors) was correlated with species richness in northern highland lakes of Wisconsin and Michigan in the United States (Lewis and Magnuson, 2000). Species richness of pulmonates in individual watersheds increased with watershed size (Dillon and Benfield, 1982). Species turnover among lakes was important in the structure of snail assemblages of lakes in a Michigan preserve (Hoverman et al., 2011).

Water hardness and pH are often considered major factors determining the distributions of freshwater snails (Russell Hunter, 1978; Okland, 1983; Pip, 1986). However, in lake districts with adequate calcium (above about 5 mg/l CaCO<sub>3</sub>), or in the normal (nonacidified) range of pH, relationships between physicochemical parameters and gastropod diversity are less clear (Lodge et al., 1987). For example, species in New York lakes overlap broadly in the ranges of physicochemical variable they occur in (Harman and Berg, 1971). Physicochemical parameters therefore set the limits for gastropod distributions, but are not as important in explaining the relative abundance patterns and densities of gastropods in most hardwater, circum-neutral lakes.

#### **Biogeographic Factors**

On a biogeographic scale, a factor determining gastropod distributions is dispersal ability. For example, relatively isolated lakes in upper watersheds in Wisconsin have fewer species than lowland lakes that are well connected by river corridors to other lakes (Lewis and Magnusson, 2000). Studies have also indicated diversity increases with the area of lakes and ponds (Lassen, 1975; Browne, 1981; Brönmark, 1989a; Dillon, 2000). Since immigration rates generally increase and extinction rates decrease with habitat size, larger habitats, all else being equal, usually support more species (MacArthur and Wilson, 1967). After dispersal, successful colonization depends on the presence of suitable substrates. For example, a significant relationship exists between the number of gastropod species and the number of substrates in lakes and streams in New York in the United States (Harman, 1972). In fact, substrate preferences determined in the laboratory are good predictors of the types of ponds in which snails are common, such as algivores in open ponds and detritivores in wooded ponds (Brown, 1982). Gastropod diversity is also

**405** 

positively related to macrophyte biomass, probably because macrophytes increase surface area for periphyton colonization (Brown and Lodge, 1993).

Regional patterns for species richness at broad continental scales are shown in Figure 18.12. In tropical freshwaters, caenogastropods have higher species richness than pulmonates (Dudgeon, 1999). For example, 89% of freshwater gastropods in Java are caenogastropods and 11% are pulmonates (van Benthem Jutting, 1956). Canadian gastropods have the opposite pattern, with 16% caenogastropods and 84% pulmonates (Dudgeon, 1999).

#### Flow and Hydroperiod

Disturbance may also determine the assemblage of snails. In temporary ponds, diversity is lowered by frequent drying; and in habitats that go hypoxic, diebacks of macrophyte and gastropod populations will also occur (Lodge and Kelly, 1985; Lodge et al., 1987). Disturbance may also limit some species from disturbance-prone areas (wave-swept shores, littoral zones of reservoirs, etc.). In streams, current velocity may affect distribution and growth. For instance, adult *Elimia* avoid high-flow areas, perhaps because increased flow makes movement more difficult and lowers grazing rates or increases metabolic rates—both factors lowering adult size (Johnson and Brown, 1997). Juveniles are more common in fast-flowing areas because they are smaller and can exploit the boundary layer.

#### Predation

Predation is predicted to have a strong effect on local assemblages, and competition is predicted to be a strong influence in temporary ponds (Brown, 1982). The strength of competition in local assemblages appears to be slight compared to effects of disturbance regime and predation (Lodge et al., 1987). Brown et al. (1998) predicted that pulmonate taxa have increased competitive ability and caenogastropod taxa have decreased competitive ability at sites where food is a limiting factor.

Snail assemblage composition is not random as well across gradients of aquatic habitat permanence and predation risk. In northwestern Pennsylvania, vernal ponds have short hydroperiods but few predators; these systems are dominated by *P. vernalis*. Permanent ponds have the highest biomass of invertebrate predators, and are dominated by *Physa ancillaria* (Say 1825). Lakes have the highest biomass of fish predators, and are also dominated by *P. ancillaria*. *Physa acuta* is the only species that is a habitat generalist, evidently because of its high degree of phenotypic plasticity (Turner and Montgomery, 2009).

#### Competition

In large lakes, biotic interactions such as interspecific competition or predation are important in determining gastropod diversity and abundance (Lodge et al., 1987). In regards to competition, some evidence suggests it is rare in freshwater snails. For example, pulmonate pond snails in the midwestern United States overlap little on food and habitat dimensions of the niche, although some species do compete (Brown, 1982). Other studies also indicate differences in resource utilization. For example, the ancylid, A. fluviatilis prefers diatoms and is found on the top of cobble where periphyton is abundant, whereas the co-occurring planorbid, Planorbis contortus L. is a detritivore, and occurs more often under stones where detritus accumulates (Calow, 1973a,b; 1974a,b). Similarly, P. columella (Say 1817) and P. vernalis possess differences in their gut and radulae allowing coexistence in New England ponds (Kesler et al., 1986). Furthermore, niche partitioning may also be facilitated by differences among snails in enzymatic activity (Calow and Calow, 1975; Brendelberger, 1997) or radular morphology.

There is indirect evidence for competition. For instance, there are often fewer coexisting congeners in field samples than would be expected, based on mathematical simulations (Dillon, 1981, 1987). Second, competition has been inferred from changes in relative abundance of gastropod species through time, that is, by apparent competitive exclusion (Harman, 1968). Third, niche overlap can in fact be higher in more diverse snail assemblages found in large lakes. For example, the abundances of gastropod species in lakes are often positively associated in macrophyte beds, and experiments show most species have similar preferences for macrophytes (Brown, 1997). Finally, pulmonates are common in ponds or in vegetated areas of lakes, while caenogastropods are rare in ponds and common in lakes and rivers. One explanation could be competitive exclusion of pulmonates from lakes by caenogastropods, or exclusion of caenogastropods from ponds by the same mechanism. However, additional explanations include greater vulnerability of caenogastropods to hypoxic conditions in ponds, poorer dispersal abilities of caenogastropods, or the fact that thinshelled pulmonates are more vulnerable to shell crushing fish common in lakes or rivers (Brown et al., 1998).

#### Snail Response to Predators

Adaptations to predation by aquatic organisms include morphological and chemical defenses, modified behavior, and life-history modifications (Kerfoot and Sih, 1987). The study of predation using freshwater snails as a model has been instructive due to multiple predators that specialize on freshwater snails and influence populations, and the large variation in body size and degree of shell development (Rundle and Brönmark, 2001). Predators include fishes, decapod crustaceans, and leeches (Brönmark and Malmqvist, 1986; Brown and Strouse, 1988; Covich et al., 1994). Predators that crush shells have preferences for thin-shelled snails (Stein et al., 1984; Slootweg, 1987; Osenberg and Mittelbach, 1989; Alexander and Covich, 1991a; Nyström et al., 1999).

Behavioral responses to predators include reduced activity, remaining under cover, and crawling out of the water (Alexander and Covich, 1991b; Turner, 1997).

Snails with pseudo-lungs (the pulmonates), such as *Physa*, can partially avoid predation by leaving the water (Crowl and Covich, 1990; Mower and Turner, 2004). Gastropods that possess escape behaviors to avoid predators may experience reduced selection for morphological variation, compared to taxa that cannot escape by leaving the water (Ross et al., 2014). Exceptions to this pattern are species like Campeloma, a caenogastropod with reduced availability of shape variation. Species like Campeloma likely avoid predation by large body size, thick shell, presence of an operculum to cover the shell opening when the foot is withdrawn, and burrowing in sediments. Gastropods with taller shell spires are more susceptible to predation than gastropods with disc-like shells (Cotton et al., 2004). Thin-shelled species that are more vulnerable to predation thus use behavioral avoidance mechanisms, and thickershell species (e.g., Campeloma) tend to move under cover or have a mixed response (Rundle and Brönmark, 2001; Brönmark et al., 2011).

Physid gastropods have been excellent models for investigating predator-prey interactions. P. gyrina respond in different ways to crayfish and fish predators, using covered habitats in the presence of fish, or crawling above the water line when crayfish predators are active (Turner et al., 1999). The increased use of covered habitats, or habitats near the water surface, can also decrease periphyton biomass in those habitats (Turner et al., 2000). Smaller physids also tend to use behavioral avoidance like crawling out more than larger conspecifics that have thicker shells (DeWitt et al., 1999). Exposure to chemical cues from predators can also alter physid shell morphology. Elongate shells with narrow apertures decrease risk of crayfish predators, whereas a more rotund shell spreads crushing forces over a greater area and reduces risk from fish predators (DeWitt, 1998). These anti-predator responses in physids also have a spatial and temporal component, decaying over time or space. Snails do not respond to fish predators at greater than 1 m distance, nor to chemical cues older than about 40h (Turner and Montgomery, 2003). Physids are also much more likely to respond to predation on conspecifics or congenerics than more distantly related prey (Turner, 2008). Nor are these responses confined to physids alone. Hydrobiids of the genus Amnicola use periphyton-rich sand substrates in the spring, but switch to less-periphyton rich macrophytes in the summer, when crayfish predators are more abundant, resulting in a depression of snail growth rates (Lewis, 2001). The lymaneid Radix also responds morphologically to predator cues, with a rotund shell again more resistant to fish predation (Lakowitz et al., 2008). Small lymnaeids or thinshelled snails are also more vulnerable to crayfish predation (Brown, 1998; Nystrom and Perez, 1998). Physa acuta in

particular has been used as a model for predator effects (Crowl and Covich, 1990; DeWitt et al., 1999; Turner et al., 1999). Physa and many other gastropods detect predators by chemicals in the water (Covich et al., 1994). In the presence of crayfish—a size-selective shell-entry predator—*Physa* had fast growth and narrow apertures (Auld and Relyea, 2008). Auld and Relyea (2008) found increased shell thickness and delayed reproduction as a response to predator cues. However, increased shell thickness only occurred in *Physa* that had available mates. Auld and Relyea (2011) demonstrated that increases in shell thickness, mass, and shell dimension of snails induced by predator cues resulted in lower predation rates. Hoverman et al. (2005) also found delayed reproduction and fecundity in *Planorbella trivolvis* that were exposed to crayfish predators.

Indeed, Lodge et al. (1987) argued that predators determine the composition of gastropod assemblages in lakes. Indirect evidence includes the fact that gastropods have a number of anti-predator adaptations. These include thick shells to protect against shell-crushing predators (Vermeij and Covich, 1978; Stein et al., 1984; Brown and DeVries, 1985; Brown, 1998; DeWitt, 1998; Krist, 2002), as well as escape behaviors such as shaking the shell, crawling above the water to protect against shell-invading invertebrate predators (Townsend and McCarthy, 1980; Brönmark and Malmqvist, 1986; Brown and Strouse, 1988; Alexander and Covich, 1991a,b; Covich et al., 1994), or seeking underwater refugia (Turner, 1997). Molluscivores are common in lakes and rivers. For example, the pumpkinseed sunfish, Lepomis gibbosus L., and the redear or shell-cracker sunfish, L. microlophus (Guenther 1859), specialize on gastropod prey, and have pharyngeal teeth adapted to crush shells. Crayfish will select snails instead of grazing on macrophytes if given a choice (Covich, 1977), using their mandibles to chip shells back from the aperture, and selecting species with thinner shells (Brown, 1998).

Although Osenberg (1989) argued that lentic snail assemblages are limited by food resources, most experimental evidence supports a strong role for predators in determining snail diversity and abundance (Table 18.7). For example, the central mud minnow can significantly lower the density of relatively thin-shelled snails in permanent ponds. When fish densities were manipulated in pens, the number of eggs and juveniles of L. elodes was significantly less in the presence of fish. The small, gape-limited fish feed on eggs and juveniles and may restrict L. elodes from permanent habitats such as large marshes or lakes. Pumpkinseed sunfish also strongly prefer large, weak-shelled gastropod species in laboratory experiments, and thinshelled species also decline dramatically in pumpkinseed enclosures in lakes (see references in Table 18.7). Thus, most thin-shelled pulmonates should occur in lakes only in macrophyte beds, where they have a refuge from visual predators. Moreover, sandy areas should be dominated by

#### Chapter | 18 Introduction to Mollusca and the Class Gastropoda

<b>IABLE 18.7</b> Summary of Experimental Field Manipulations Testing the Role of Shail Predators in Controlling Their Prey					
Study	Prey	Predator	Conclusions		
Brown and Devries (1985)	Lymnaea elodes	Mud minnows	Decreased abundance of eggs and juveniles of thin shelled <i>L</i> . <i>elodes</i> .		
Sheldon (1987)	Assemblage	Sunfish	Removal of fish increased snails which decreased macrophytes through herbivory.		
Kesler and Munns (1988)	Assemblage	Belastomatid bugs	Decreased snail abundances in New England pond.		
Osenberg (1989)	Assemblage	Littoral sunfish	Fish controlled only rare, large snail species, competi- tion considered more important.		
Hershey (1990), Merrick et al. (1991)	Assemblage	Lake trout	Trout removed better competitor ( <i>L.elodes</i> ), favored poorer competitor, <i>Valvata</i> .		
Martin et al. (1992)	Assemblage	Smallmouth bass Largemouth bass	Fish decreased snails 10-fold, increased periphyton biomass 2-fold, decreased algal cell size, decreased macrophytes.		
Brönmark et al. (1992)	Assemblage	Pumpkinseed sunfish	Fish decreased snails, increased periphyton, favored adnate algae.		
Bronmark (1994)	Assemblage	Tench	Fish decreased snails, increased periphton, decreased macrophytes.		
Lodge et al. (1994)	Assemblage	Orconectes rusticus	Crayfish decreased snails and macrophytes, had no effect on periphyton.		
Daldorph and Thomas (1995)	Assemblage	Sticklebacks	Fish decreased thin-shelled snail species, increased periphyton.		
Brönmark and Weisner (1996)	Assemblage	Piscivores and mol- luscivores	Molluscivores did decrease snails, but piscivores did not control increase in snails indirectly.		
"Assemblard" refers to a patient community of postsonade					

 TABLE 18.7
 Summary of Experimental Field Manipulations Testing the Role of Snail Predators in Controlling Their Prev

"Assemblage" refers to a natural community of gastropods.

thicker-shelled pulmonates like *Planorbella*, or by caenogastropods. Indeed, gastropod distributions among habitats within Indiana and Wisconsin lakes follow these patterns (Lodge et al., 1987; Brown and Lodge, 1993; Lodge et al., 1998). In fact, fish predators may indirectly benefit poorer gastropod competitors by preferentially removing dominant species. Lake trout, for example, preferentially consume larger lymnaeids, releasing valvatids from competition in Arctic lakes (Hershey, 1990; Merrick et al., 1991). However, experimental manipulations suggest such indirect effects do not extend through four trophic levels. Piscivores in Swedish lakes cannot depress predators to the extent that interactions cascade down the food web to facilitate snails and negatively impact periphyton (Brönmark and Weisner, 1996).

Invertebrate, shell-invading predators may also limit snail populations, or cause shifts in gastropod relative abundances. Although some leeches, such as *Nephelopsis obscura* Verrill, have fairly low feeding rates (Brown and Strouse, 1988), crayfish can eat over a 100 snails per night. The crayfish *Orconectes rusticus* (Girard 1852) significantly reduced snail abundances in enclosure experiments in Wisconsin lakes (Table 18.7), and an inter-lake survey indicated that snail abundances were negatively correlated with crayfish catches. Crayfish also affect gastropod habitat selection. For instance, even though cobble habitat is preferred by many snails (see earlier discussion), it also provides refugia for crayfish from fish predators. Crayfish predation overrides the effects of rich food resources (Weber and Lodge, 1990). Crayfish predators also shift size distributions of P. virgata upwards in Oklahoma streams, due possibly both to size selective predation and to the snail's diversion of energy from reproduction to growth to reach a size-based refuge from predation (Crowl, 1990; Crowl and Covich, 1990). Interestingly, only snails in vulnerable size classes respond by crawling out of the water after predation by crayfish occurred (Alexander and Covich, 1991b). Other invertebrate predators may also be important. For example, belostomatid bugs can eat as many as five snails per bug per day in the laboratory (Kesler and Munns, 1989).

Fish predators may alter snail foraging behavior as well. In experiments, *Physa* selects refugia in the presence of sunfish predators, only leaving them when sufficiently starved (Turner, 1997). This behavioral interaction may provide an additional explanation for why periphyton biomass increases when fish predators are present. For example, use

of open habitats by snails decreases with increasing predation risk to sunfish with the result that periphyton biomass also increases (Turner, 1997). Interestingly, such indirect facilitation of periphyton does not occur upon experimental addition of crayfish, probably because crayfish are also omnivorous and graze on periphyton (Lodge et al., 1994). In fact, behavioral avoidance of predators may be a more successful strategy than thicker shells. Thus, *P. acuta*, although it is smaller and has a thinner shell than *L. elodes*, suffers less from fish predation because it resorts to habitat refugia in the presence of molluscivorous fish while the lymnaeid does not (Mower and Turner, 2004).

Anti-predator adaptations can include multiple predator responses in a species. Trait compensation and co-specialization were demonstrated in *Physa* spp. where more vulnerable, smaller snails used stronger anti-predator behavior than large snails (DeWitt et al., 1999). Larger snails with reduced aperture size (a response to predation) exhibited less anti-predator behavior.

The cues that snails release as a response to predation can affect species interactions in local communities. Turner et al. (2000), for example, found that nonlethal effects of predators on snail behavior resulted in reductions in snail grazing on periphyton. Parasites can also have indirect effects on communities. Bernot and Lamberti (2008) tested this hypothesis in an experiment by infecting *P. acuta* with a trematode and quantifying that snail grazing on algae increased compared with uninfected snails. The algal assemblage changed from diatoms and cyanobacteria to one dominated by *Cladophora*. These changes in the algal assemblage were predicted to have effects on ecosystem function.

#### Flexibility in Shell Architecture

Evolutionary responses of shell architecture thus occur due to selective pressures of predation (DeWitt et al., 2000; Covich, 2010) and local and regional environmental variables. DeWitt et al. (2000) identified morphological responses in Physa that differ with local fish and crayfish predation. Increased shell thickness in pleurocerid taxa that are susceptible to predation by large-bodied fishes (freshwater drum, suckers) is presumably an additional response to ecological selective pressures. Whether similar morphological responses to predators occur in other taxa is unknown, but likely. Fish, crayfish, and other invertebrates are potential predators of freshwater gastropods and likely influence shell evolution (Vermeij and Covich, 1978; DeWitt et al., 2000; Turner and Montgomery, 2009). Local environmental variables, including flow (Holomuzki and Biggs, 2006; Minton et al., 2008), resource availability (Hoverman et al., 2005), and substrate composition (Dunithan et al., 2012), also influence morphological variation in freshwater gastropods. Morphological variation in a mollusc resulting from flow variation was first described by Ortmann (1920) for unionid mussels, called Ortmann's law (Goodrich, 1937; Minton et al., 2010; Dillon, 2011; Dillon et al., 2013). Similar morphological patterns were identified at a smaller scale of hundreds of meters for the pleurocerid *Elimia potosiensis* Pilsbryi (Minton et al., 2010).

Brönmark et al. (2011) demonstrated that shell shape in *Radix balthica* Linnaeus was also flexible. Snails from populations without fish had narrow shells with well-developed spires. Snails from populations exposed to fish had more rotund shells with a low spire, characteristics that increase survival rate from predators that crush shells. Brönmark et al. (2011) used common garden experiments where snails were exposed to fish cues, resulting in a rounder body shape compared to control snails. The round body shape characteristic was thus phenotypically plastic and responded to predator cues, reinforcing the evolutionary importance of phenotypic plasticity.

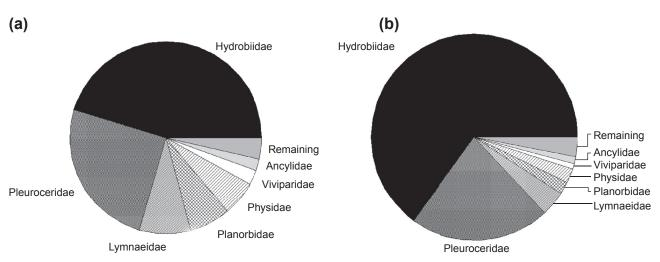
Parasite infection can also influence body size or shell morphology. Although many additional studies exist (Żbikowska and Żbikowska, 2005), we present only a few examples here. Krist (2000) experimentally induced shell size variation with infections from the digenean *Proterometra macrostoma* Horsfall in *Elimia livescens* Menke. The shell morphology of the mud snail *Zeacumantus subcarinatus* (Sowerby 1855) was altered by infection of trematode parasites (Hay et al., 2005). These and others suggest that morphological modifications of shell shape with parasite infection are a selective host response rather than a parasite modification (Levri et al., 2005; Lagrue et al., 2007).

This phenotypic plasticity in shell morphology in response to biotic and abiotic environmental factors has also become highly controversial because it calls into question the identification of some taxa, including federally listed species (http://fwgna.blogspot.com, accessed 2/20/2013). This contentious issue will likely demand resolution soon.

#### **Conservation Ecology**

The need for conservation of freshwater snails worldwide is as urgent as for North American taxa (Lydeard et al., 2004; Brown et al., 2008). Similar to declines seen in unionid mussels, freshwater snail diversity has also declined in the United States in the last 100 years (Neves et al., 1998; Stewart, 2006). The quite diverse gastropod assemblages in rivers in the southeastern United States have been seriously affected by habitat alteration. Pleurocerids are quite common in shallow riffles, where water is warm and welloxygenated, and rough substrates provide refugia from flow and sedimentation. Impoundments often change these habitats to hypoxic, cold water habitats with little periphyton food. Some gastropod species are threatened because they also limited to geographically isolated springs, whose existence is increasingly threatened by rising demands for groundwater.

#### Chapter | 18 Introduction to Mollusca and the Class Gastropoda



**FIGURE 18.17** (a) Relative diversity of families of freshwater snails. (b) Fraction of snail species at risk of extinction that belong to each family. Remaining refers to remaining families (*Valvatidae*, Potamiopsidae, Neritinidae, Ampullaridae, and *Acroloxidae*) that are not as diverse. At-risk is defined as having a global ranking of G2 or less, indicating only a few populations remain. Note that the two most diverse families, Pleuroceridae and Hydrobiidae, also have the most at-risk species, because their populations are often fragmented between different rivers or springs.

North American pleurocerid and hydrobiid gastropods are highly endangered (Lydeard and Mayden, 1995; Neves et al., 1998; Brown et al., 2008; Perez and Minton, 2008). In the United States, ~74% of the species of Hydrobiidae and ~45% of the Pleuroceridae (the two largest snail families in North America; Figure 18.17) are considered at risk, with a Nature Conservancy rank of  $\leq$ G2, indicating these species have few remaining populations and therefore face imminent risk of extinction (Figure 18.17). The pleurocerid Elimia has experienced the greatest number of extinctions, all in river systems in Alabama and Georgia (Table 18.2), followed in order by the pleurocerid genera Leptoxis, Gyrotoma, and Athearnia. A smaller number of hydrobiids have become extinct, but the fact that many species in the western and southeastern United States are found at only a few isolated springs puts them at considerable risk. At the current time, 21 species of gastropods are listed as endangered or threatened (Table 18.8). Nine of the species are hydrobiids from western states or Alabama. Five of the species are pleurocerids found in the Mobile River watershed in the Southeast. Three species are viviparids from Alabama watersheds. However, the only listed physid has been recently recognized to be a junior synonym of *P. acuta* (Rogers and Wethington, 2007), and two more of the species are currently under study to be de-listed, based on the discovery of additional populations (see footnotes in Table 18.8). Because the families Pleuroceridae and Hydrobiidae have the most at-risk species in North America, we will briefly discuss their ecology.

### Ecology of Pleuroceridae

Pleurocerids are perennial, with life-cycles ranging from 2–10 years (Richardson et al., 1988; Huryn et al., 1994; Dillon, 2000; Brown and Johnson, 2004). Life-history

variation in the pleurocerid *Elimia* is affected by both local and landscape-level factors (Huryn et al., 1995).

Food availability limits individual growth rates in *Elimia* although considerable urban development and nutrient enrichment might be occurring now in streams in the southeastern United States. High current velocity also alters pleurocerid abundances, feeding, and growth. For example, flow refugia are important during spates (Stewart and Garcia, 2002), and *Elimia* orients upstream to minimize drag on the shell (Huryn and Denny, 1997). Johnson and Brown (1997) found that adult *Elimia* density and size decreased in higher flow. Considerable variation in shell anatomy occurs in pleurocerids, and the role of shell shape in the ability to withstand high flows is in need of further study.

Pleurocerids are major players in stream ecology within the southeastern United States. Periphyton abundance is regulated by nutrients (bottom-up) and snail grazing (topdown) in these streams (Rosemond et al., 1993; see earlier discussion). Snails reduced periphyton production by half under ambient nutrient conditions and by two-thirds when nutrients were added. The role of competitive interactions within the fairly diverse pleurocerid assemblages in southeastern rivers has received less study, although Brown et al. (1998) studied competition between the pulmonate P. trivolvis and the pleurocerid Lithasia obovata Say and found the pleurocerid was a better competitor. Similarly, two co-occurring species of Elimia in Alabama streams were both affected by competition, but neither was competitively dominant, allowing co-existence (Cross and Benke, 2002). Lotic gastropods also might be important competitors with insects (Hawkins and Furnish, 1987; Harvey and Hill, 1991). If competition is important, the distribution of pleurocerids in rivers could be due to niche partitioning. For example, pulmonates are common in headwaters or littoral

they are Found		
Family	Species	States
Assiminidae	Assiminea pecos (E)	Texas, New Mexico
Hydrobiidae	Jutumia kosteri (E), Pyrgulopsis bruneauensis (E), Pyrgulopsis neomexicana (E), Pyrgulopsis ogmoraphe (E), Pyrgulopsis pachyta (E), Pyrgulopsis roswellensis (E), Taylorconcha serpenticola (T), Tyronia alamosae (E)	New Mexico, Idaho, Tennessee, Alabama
Lymnaeidae	Lanx sp. (E)	Idaho
Pleuroceridae	Athernia anthoni (E), Elimia crenatella (T), Leptoxis taeniata (T), Leptoxis plicata (E), Leptoxis ampla (T)	Tennessee, Alabama, Georgia
Physidae	Physa natricina (E)	Idaho
Valvatidae	Valvata utahensis (E)	Idaho
Viviparidae	Campeloma decampi (E), Lioplax cyclostomatiformis (E), Tulotoma magnifica (E)	Alabama
"E" refers to species	isted as endangered and "T" to species listed as threatened.	

 TABLE 18.8
 Federally Listed Species of Gastropods in the United States as of Early 2008, Along with the States in which

 they are Found
 Federally Listed Species of Gastropods in the United States as of Early 2008, Along with the States in which

zones of the Salt River in Kentucky, but are replaced by pleurocerids in higher-order reaches (Brown et al., 1998). Similarly, in the Ohio River, *L. obovata* is common in shallow littoral areas because its relatively large foot adapts it to wave action, while the thick shell of *Pleurocera canaliculum* Say protects it from most fish, and this snail occurs at all depths (Greenwood and Thorp, 2001).

The heavily armored shells of most pleurocerids reduce mortality from predators (Vermeij and Covich, 1978; Stein et al., 1984; Hawkins and Furnish, 1987), although darters feed on juvenile *Elimia* when they are abundant in spring and summer (Haag and Warren, 2006). Crayfish also may affect pleurocerids, as *E. livescens* reared in effluent from crayfish-fed conspecific snails alters shell anatomy to deter crayfish from chipping the shell at the aperture (Krist, 2002).


#### Ecology of Hydrobiidae

The ecology of hydrobiids has received less study than pleurocerids, but factors that influence the abundance of hydrobiids include substrate size, stream shading, water velocity, and flood frequency (Richards, 2004). Martinez and Rogowski (2011) found that density of a springsnail in Arizona springs varied with water depth, distance from a springhead, and pH. Hydrobiids are relatively resistant to flow in large rivers because they burrow into sediments (Holomuzki and Biggs, 1999; Holomuzki and Biggs, 2000). Hydrobiids are annual and recruitment is continuous in warm springs or seasonal in cold systems (Hershler, 1984). Native North American hydrobiids are sexual, sexual dimorphism is pronounced (females larger than males), and sex ratios commonly are skewed toward females (Hershler, 1984). Hydrobiids can occur at high densities, and community– level interactions seem possible but remain virtually unexplored. In the western United States, the high diversity of hydrobiids may be due the absence of other gill-breathing snails (i.e., viviparids, pleurocerids). Sympatry of congeneric hydrobiids in most springs is rare, but habitat segregation facilitates coexistence in large springs with greater habitat heterogeneity (Hershler, 1984). The role of predators in controlling hydrobiid populations is also relatively unknown, although *Cyprinodon pecosensis, Gambusia affinis*, and cichlids are known predators (Hershler, 1984).

#### Conservation and Propagation

Successful conservation of extant populations, propagation of at-risk species, and re-introduction of locally extirpated species to stream and spring systems will require more basic research on the life histories and ecology of pleurocerids and hydrobiids (Johnson and Brown, 1997; Brown et al., 2008). For pleurocerids, little is known of reproductive patterns and longevities for Lithasia, Leptoxis, Pleurocera, and Io in rivers in Tennessee and Alabama where they are common. Studies that assess the relative roles of periphyton and spates in determining snail population dynamics are needed, as well as more studies of the role of competition and predators. More information is also needed on successful propagation and re-introduction techniques. Captive rearing of pleurocerids is less complicated than for unionid mussels because of the simpler life-cycle, and snails can be induced to reproduce relatively easily in the laboratory (Figure 18.18). Hydrobiids are difficult to identify, and future studies should use molecular and protein markers, shell morphology, and soft anatomy. Biogeographic studies should address how drainage patterns influence spring

#### Chapter | 18 Introduction to Mollusca and the Class Gastropoda



**FIGURE 18.18** Close-up of two *Leptoxis foremani* ovipositing on the walls of a glass aquarium in the laboratory. The egg masses are the brown circles just above the water. Aquatic gastropods are easier to propagate in the laboratory because they do not have a larval stage dependent on fish for dispersal, like endangered unionid mussels. *Photograph courtesy of Paul Johnson.* 

habitats, as well as basic information on life history, feeding ecology, population dynamics, and habitat requirements of hydrobiids. Finally, further collaboration is needed among geneticists, taxonomists, and agency staff to develop guidelines for use of genetic data when deciding whether at-risk species, subspecies, and unique population units of pleurocerids and hydrobiids merit protection under state and federal laws (Perez and Minton, 2008).

Successful conservation of extant populations, propagation of at-risk species, and re-introduction of locally extirpated species to stream and spring systems will require more basic research on the life histories and ecology of pleurocerids and hydrobiids (Brown and Johnson, 1997; Brown et al., 2008). For pleurocerids, little is known of reproductive patterns and longevities for Lithasia, Leptoxis, Pleurocera, and Io in rivers in Tennessee and Alabama where they are common. Studies that assess the relative roles of periphyton and spates in determining snail population dynamics are needed, as well as more studies of the role of competition and predators. More information is also needed on successful propagation and re-introduction techniques. Captive rearing of pleurocerids is less complicated than for unionid mussels because of the simpler life-cycle, and snails can be induced to reproduce relatively easily in the laboratory (Figure 18.18). Hydrobiids are difficult to identify, and future studies should use molecular and protein markers, shell morphology, and soft anatomy. Biogeographic studies should address how drainage patterns influence spring habitats, as well as basic information on life history, feeding ecology, population dynamics, and habitat requirements of hydrobiids. Finally, further collaboration is needed among geneticists, taxonomists, and agency staff to develop guidelines for use of genetic data when deciding whether at-risk species, subspecies, and unique population units of pleurocerids and hydrobiids merit government protection (Perez and Minton, 2008).

#### **Invasive Species**

Conservation of native snails also requires understanding threats from invasive snail species. Invasive snails affect native snails directly through competition for food (Carlsson et al., 2004) or indirectly through changes in ecosystem function or parasite populations. Thirty-seven nonnative freshwater gastropod species representing nine families are found in North America (NatureServe.org, accessed 2007). Approximately three dozen examples of invasion and transport snails among states are recognized in the United States (Brown et al., 2008). These species have frequently reduced the abundance of native snails and altered ecosystem function, as can be illustrated by two well-known invasive snails: apple snails and the New Zealand mud snail.

Apple snails (family Ampullaridae), especially *P. canaliculata*, originated in temperate Argentina, and have been introduced to various Asian countries (Dudgeon, 1999) and to US states along the Gulf of Mexico as well. Although they take two years to mature in their native habitat, they take only 10 months in Hawai'i and as little as 2 months in Asia, where they lay their characteristic, calcareous egg masses above the water line to avoid predation (Lach et al., 2000). Apple snails are voracious herbivores that can shift wetland food webs away from a macrophyte base to turbid, phytoplankton-based systems (Carlsson et al., 2004).

Pomacea canaliculata has also damaged endangered species and ecosystems (Hall et al., 2003; Carlsson et al., 2004). The channeled apple snail lays bright pink egg masses just above the water's surface (Figure 18.19). The channeled apple snail aggressively feeds on macrophytes and can convert rapidly to bare substrates (Carlsson et al., 2004). In comparison, the invasive ampullarid Bellamya (Cingopaludina) japonica von Martens has invaded eastern states but does not have as much impact as the invasive apple snails because it filter-feeds and increases water clarity rather than feeding on macrophytes. Ladd and Rogowski (2012) showed that the prosobranch Melanoides tuberculata Müller impacts native snail communities in desert spring systems by direct displacement and introducing foreign trematodes. More work is needed on how invaders interact with native gastropod communities and on mechanisms to control the spread of invasive snails.

However, the most prolific invader is the New Zealand mud snail, *P. antipodarum* (family Hydrobiidae). This species was evidently held in check in its native range by trematode infections. Trematode larvae in New Zealand are locally adapted to parasitize host mud snail populations (see discussion above), and may again explain why sexually reproducing individuals are maintained in populations,



**FIGURE 18.19** The channeled apple snail (*P. canaliculata*) is an ampullarid native to South America that has invaded Florida in recent years. The pink egg cases have a calcareous shell to limit dessication. *Photograph courtesy of Katasha Cornwell.* 

due to their genetically variable offspring, or why parthenogenetic morphs cycle in abundance as trematodes adapt to parasitize them (Jokela et al., 2009). In the 1980s, P. antipodarum from New Zealand colonized the Snake River in Idaho, in the United States, where it now reaches densities up to  $800,000/m^2$  (Figure 18.20), with the highest secondary production values ever recorded for an aquatic invertebrate (Hall et al., 2006). Brenneis et al. (2011) found that invasive New Zealand mud snails altered food webs. New Zealand mud snails consume up to 93% of primary production and alter energy flow (Hall et al., 2006). Their invasive success stems from their rapid growth, early maturity, high reproductive rate, resistance to stresses like desiccation during inadvertent transport between sites, and lack of biological enemies in their invasive range (Alonso and Castro-Diez, 2008). Resource consumption rates are no higher than native species, but enclosure experiments suggest asymmetric competitive effects, with resident species at a disadvantage (Riley et al., 2000). Richards (2004) found that the endangered hydrobiid Taylorconcha serpenticola was negatively affected by P. antipodarum. This invasive snail also depressed the abundance of other macroinvertebrates in western US rivers (Kerans et al., 2005). The New Zealand mud snail continues to expand its distribution, with additional populations reported recently in estuarine bays in Oregon and in Lake Ontario. Similarly, P. canaliculata has recently invaded Florida and several other southeastern states, is larger than the native P. paludosa, and may be replacing some populations of the native ampullarid snail.

Other taxa that are extremely vulnerable include the springsnails of Australia and western United States and



**FIGURE 18.20** The invading New Zealand mud snail (*Potamopyrgus antipodarum*) reaches high densities in the Snake River in the Western United States, and has impacted other populations of native hydrobiids. *Photograph courtesy of D.L. Gustafson.* 

Mexico (Lydeard et al., 2004). Many of the possibly susceptible hydrobiid taxa are, unfortunately, not yet described. They are vulnerable because of invasive species and habitat destruction, including by cattle grazing and numerous human impacts on small spring ecosystems. Habitat modification likely results in population declines, changes in habitat use, and extirpations of freshwater gastropods. Similarly, Van Bocxlaer et al. (2012) found that gastropods in Lakes Malawi and Tanganyika shifted habitat use to shallower water or have been extirpated, probably as a result of increased surface runoff, eutrophication, and surface-water warming.

### COLLECTING, CULTURING, AND SPECIMEN PREPARATION

#### Collecting

A number of sampling techniques exist (reviewed in Russell-Hunter and Buckley, 1983; Dillon, 2000), although some are not quantitative. The least quantitative technique, but one that often gives large numbers of individuals and a good idea of species composition, is sweep netting with a net of 1 mm mesh (Brown, 1979, 1997). In soft sediments or sand, quantitative samples can be collected with Ekman grabs or corers. When sampling macrophytes, the sampler must collect both plants with attached snails, and the substrate with any bottom-dwelling species. Examples of such samplers are described in Gerking (1957), Savino and Stein (1982), and Lodge et al. (1994). In coarse sand, Ponar dredges are the best alternative. In cobble, little recourse to direct counts of given areas by visual search is available. You can estimate densities by covering the rocks with aluminum foil and then estimating the area from weight to area regressions for the foil.

The best sorting technique for gastropods is hand sorting. Large adults can be removed visually and samples washed through a graded series of sieves ( $\geq 0.5$  mm mesh) to remove mud but retain smaller snails. Place those samples in shallow water on flat white trays, tease the vegetation apart, and then examine the whole tray in a systematic fashion to remove small gastropods and egg cases.

#### Culturing

Temperate gastropods will grow well at 15-20 °C, while subtropical species grow better at 20-25 °C. Any hard substrate with a dense periphyton covering can be added for food, although artificial foods such as lettuce, cereal, or spinach are sometimes used. Provide food as needed to avoid fouling containers. Detritivores should be fed leaf litter colonized with bacteria and fungi (i.e., held for at least two weeks in a pond or stream). Avoid crowding of snails, as growth and reproduction are sensitive to density. An approximate rule is one snail per liter. Water should be recirculated through a gravel or charcoal filter, or at least be changed weekly. Caenogastropod and pulmonate snails should be paired with conspecifics so that mating can occur. Culturing of "weedy" species like physids is best done at low temperatures to retard egg production, and constant removal of egg cases is necessary to prevent population explosions. Adequate lighting (with a 12L:12D cycle) is necessary to promote periphyton growth in aquaria ("gro lites" work well).

#### **Specimen Preparation and Identification**

Identification of freshwater gastropods requires patience and some familiarity with general differences among gastropod groups. For example, individuals should be collected alive if possible so that the presence of an operculum can correctly indicate the specimen is a caenogastropod. In general, gross shell characteristics can initially be used before determining whether an operculum is present. However, some confusion between pulmonate and pleurocerid snails, for example, is a common mistake if novice students use preserved specimens and do not correctly note the presence or absence of an operculum. While there is undoubtedly much eco-phenotypic variation in shell morphology, understanding the basic shell shapes and morphology is still very important in using a dichotomous key, at least at higher levels. If at all possible, a range of shell sizes should be collected, as size is used as a classification trait in several instances. In the case of hydrobiids, little recourse exists to dissecting the snail and observing penial morphology under a dissecting microscope. We hope progress will be made in the future in using molecular characteristics in identification

of gastropods, to help solve the problem with phenotypic plasticity or convergence of shell shapes. However, at the current time, no sophisticated (e.g., using both molecular and morphological traits) overall study of species determination has been done for caenogastropods. Although pulmonate species are somewhat easier to discern, there is still controversy about higher taxonomic levels (genus and above).

#### REFERENCES

- Albrecht, C., Trajanovski, S., Kuhn, K., Streit, B., Wilke, T., 2006. Rapid evolution of an ancient lake species flock: freshwater limpets (Gastropoda: Ancylidae) in the Balkan Lake Ohrid. Org. Divers. Evol. 6, 294–307.
- Aldridge, D.W., 1982. Reproductive tactics in relation to life cycle bioenergetics in three natural populations of the freshwater snail, *Leptoxis carinata*. Ecology 63, 196–208.
- Aldridge, D.W., 1983. Physiological ecology of freshwater prosobranchs. In: Russell-Hunter, W.D. (Ed.), The Mollusca, vol 6. Academic Press, Orlando, FL, pp. 329–358.
- Alexander Jr, J.E., Covich, A.P., 1991a. Predator avoidance by the freshwater snail *Physella virgata* in response to the crayfish *Procambarus simulans*. Oecologia 87, 435–442.
- Alexander Jr, J.E., Covich, A.P., 1991b. Predation risk and avoidance behavior by two freshwater snails. Biol. Bull. 180, 387–393.
- Alonso, A., Castro-Diez, P., 2008. What explains the invading success of the aquatic mud snail *Potamopyrgus antipodarum* (Hydrobiidae, Mollusca). Hydrobiology 614, 107–116.
- Amyot, J.P., Downing, J., 2003. Seasonal variation in vertical and horizontal movement of the freshwater bivalve *Elliptio complanata* (Mollusca: Unionidae). Freshw. Biol. 37, 345–354.
- Anderson, R.M., May, R.M., 1979. Prevalence of Schistosome Infections within Molluscan.
- Auld, J.R., Relyea, R.A., 2008. Are there interactive effects of mate availability and predation risk on life history and defence in a simultaneous hermaphrodite? J. Evol. Biol. 21, 1371–1378.
- Auld, J.R., Relyea, R.A., 2011. Adaptive plasticity in predator-induced defenses in a common freshwater snail: altered selection and mode of predation due to prey phenotype. Evol. Ecol. 25, 189–202.
- Baker, F.C., 1911. The lymnaeidae of North and Middle America. Recent and fossil. Chic. Acad. Sci. Spec. Publ. 3, 1–539.
- Baker, F.C., 1945. The Molluscan Family Planorbidae. Collation, Revision, and Additions by Van Cleave, H.J.. University of Illinois Press, Urbana, IL.
- Barnes, R.D., 1987. Invertebrate Zoology, fifth ed. Saunders Publishing, Philadelphia, PA.
- Baudoin, M., 1975. Host castration as a parasite strategy. Evolution 29, 335–352.
- Benke, M., Brändle, M., Albrecht, C., Wilke, T., 2009. Pleistocene phylogeography and phylogenetic concordance in cold-adapted spring snails (*Bythinella* spp.). Mol. Ecol 18, 890–903.
- Bernot, R.J., Lamberti, G.A., 2008. Indirect effects of a parasite on a benthic community: an experiment with trematodes, snails and periphyton. Freshw. Biol. 53, 322–329.
- van Benthem Jütting, W.S.S., 1956. Systematic studies on the non-marine Mollusca of the Indo-Australian archipelago, V. Critical revision of the Javanese freshwater gastropods. Treubia 23, 259–477.

- Blanco, J.F., Scatena, F.N., 2005. Floods, habitat hydraulics and upstream migration of *Neritina virginea* (Gastropoda: Neritidae) in northeastern Puerto Rico. Caribb. J. Sci. 41, 55–74.
- Blanco, J.F., Scatena, F.N., 2006. Hierarchical contribution of river-ocean connectivity, hydraulics, and substrate to the distribution of diadromous snails in Puerto Rico streams. J. North Am. Benthol. Soc. 25, 82–98.
- Boag, D.A., 1981. Differential depth distribution among freshwater pulmonate snails subjected to cold temperatures. Can. J. Zool. 9, 733–737.
- Boag, D.A., 1986. Dispersal in pond snails: potential role of waterfowl. Can. J. Zool. 64, 904–909.
- Boerger, H., 1975. Movement and burrowing of *Helisoma trivolvis* (Say) (Gastropoda: Planorbidae) in a small pond. Can. J. Zool. 53, 456–464.
- Bogan, A.E., 1998. Freshwater molluscan conservation in North America: problems and practices. J. Conchol. Special Publ. 2, 223–230.
- Bogan, A.E., 2008. Global diversity of freshwater mussels (Mollusca, Bivalvia) in freshwater. Hydrobiologia 595, 139–147.
- Boss, K.J., 1974. Oblomovism in the Mollusca. Trans. Am. Microsc. Soc. 93, 460–481.
- Bovbjerg, R.V., 1952. Ecological aspects of dispersal of the snail *Campeloma decisum*. Ecology 33, 169–176.
- Bovbjerg, R.V., 1968. Responses to food in lymnaeid snails. Physiol. Zool. 41, 412–423.
- Brendelberger, H., 1997. Determination of digestive enzyme kinetics: a new method to define trophic niches in freshwater snails. Oecologia 109, 34–40.
- Brendelberger, H., Jurgens, S., 1993. Suspension feeding in *Bithynia ten-taculata* (Prosobranchia: Bithynidae) as affected by body size, food and temperature. Oecologia 94, 36–42.
- Brenneis, V.E.F., Sih, A., de Rivera, C.E., 2011. Integration of an invasive consumer into an estuarine food web: direct and indirect effects of the New Zealand mud snail. Oecologia 167, 169–179.
- Briers, R.A., 2003. Range size and environmental calcium requirements of British freshwater gastropods. Global Ecol. Biogeogr. 12, 47–51.
- Britton, D.K., McMahon, R.F., 2004. Environmentally and genetically induced shell-shape variation in the freshwater pond snail *Physa (Physella) virgata* (Gould, 1855). Am. Malacol. Bull. 19, 93–100.
- Brönmark, C., 1985. Freshwater snail diversity: effects of pond area, habitat heterogeneity and isolation. Oecologia 67, 127–131.
- Brönmark, C., 1989a. Interactions between macrophytes, epiphytes, and herbivores: an experimental approach. Oikos 45, 26–30.
- Brönmark, C., 1989b. Interactions between epiphytes, macrophytes and freshwater snails: a review. J. Molluscan Stud. 55, 299–311.
- Brönmark, C., 1994. Effects of tench and perch on interactions in a freshwater benthic food chain. Ecology 75, 1818–1824.
- Brönmark, C., Malmqvist, B., 1986. Interactions between the leech Glossiphoniacomplanata and its gastropod prey. Oecologia 69, 268–276.
- Brönmark, C., Vermaat, J.E., 1998. Complex fish-snail-epiphyton interactions and their effects on submerged freshwater macrophytes.
  In: Jeppesen, E., Sondergaard, M., Sondergaard, M., Cristofferson, K. (Eds.), The Structuring Role of Submerged Macrophytes in Lakes. Springer-Verlag, New York, NY, pp. 47–68.
- Brönmark, C., Weisner, S.E.B., 1996. Decoupling of cascading trophic interactions in a freshwater, benthic food chain. Oecologia 108, 534–541.
- Brönmark, C., Klosiewski, S.P., Stein, R.A., 1992. Indirect effects of predation in a freshwater, benthic food chain. Ecology 73, 1662–1674.
- Brönmark, C., Lakowitz, T., Hollander, J., 2011. Predator-induced morphological plasticity across local populations of a freshwater snail. PLoS ONE 6, e21773.

- Brown, D.S., 1980. Freshwater Snails of Africa and Their Medical Importance. Taylor and Francis, London. 487 pp.
- Brown, D.S., Gallagher, M.D., 1985. Freshwater snails of Oman, South Eastern Arabia. Hydrobiologia 127, 125–149.
- Brown, K.M., 1979. The adaptive demography of four freshwater pulmonate snails. Evolution 33, 417–432.
- Brown, K.M., 1982. Resource overlap and competition in pond snails: an experimental analysis. Ecology 63, 412–422.
- Brown, K.M., 1983. Do life history tactics exist at the intra-specific level? Am. Nat. 121, 871–879.
- Brown, K.M., 1985. Intraspecific life history variation in a pond snail: the roles of population divergence and phenotypic plasticity. Evolution 39, 387–395.
- Brown, K.M., 1997. Temporal and spatial patterns of abundance in the gastropod assemblage of a macrophyte bed. Am. Malacol. Bull 14, 27–33.
- Brown, K.M., 1998. The role of shell strength in the foraging of crayfish for gastropod prey. Freshw. Biol. 40, 1–6.
- Brown, K.M., Devries, D.R., 1985. Predation and the distribution and abundance of a pulmonate pond snail. Oecologia 66, 93–99.
- Brown, K.M., Johnson, P.D., 2004. Comparative conservation ecology of pleurocerid and pulmonate gastropods of the United States. Am. Malacol. Bull. 19, 57–62.
- Brown, K.M., Lodge, D.M., 1993. The importance of specifying null models: are invertebrates really more abundant in vegetated habitats? Limnol. Oceanogr. 38, 217–225.
- Brown, K.M., Richardson, T.D., 1988. Genetic polymorphism in gastropods: a comparison of methods and habitat scales. Am. Malacol. Bull. 6, 9–17.
- Brown, K.M., Strouse, B.H., 1988. Relative vulnerability of six freshwater gastropods to the leech *Nephelopsis obscura* (Verrill). Freshw. Biol. 19, 157–166.
- Brown, K.M., Alexander, J.E., Thorp, J.H., 1998. Differences in the ecology and distribution of lotic pulmonate and prosobranch gastropods. Am. Malacol. Bull. 14, 91–101.
- Brown, K.M., Leathers, B.K., Minchella, D.J., 1988. Trematode prevalence and the population dynamics of freshwater pond snails. Am. Midl. Nat. 120, 289–301.
- Brown, K.M., Varza, D.E., Richardson, T.D., 1989. Life cycles and population dynamics of two subtropical viviparid snails (Prosobranchia: Viviparidae). J. North Am. Benthol. Soc. 8, 222–228.
- Brown, K.M., Lang, B., Perez, K.E., 2008. The conservation ecology of North American Pleurocerid and Hydrobiid gastropods. J. North Am. Benthol. Soc. 27, 484–495.
- Browne, R.A., 1978. Growth, mortality, fecundity, and productivity of four lake populations of the prosobranch snail, *Viviparus georgianus*. Ecology 59, 742–750.
- Browne, R.A., 1981. Lakes as islands: biogeographic distribution, turnover rates, and species composition in the lakes of central New York. J. Biogeogr. 8, 75–83.
- Browne, R.A., Russell-Hunter, W.D., 1978. Reproductive effort in molluscs. Oecologia 27, 23–27.
- Burch, J.B., 1980. North American freshwater snails. Species list, ranges and illustrations. Walkeriana 1, 81–215.
- Burch, J.B., 1982. North American freshwater snails. Identification keys, generic synonymy, supplemental notes, glossary, references, index. Walkeriana 1, 217–365.
- Burch, J.B., 1988. North American freshwater snails. Walkeriana 2, 1-80.
- Burch, J.B., 1989. North American Freshwater Snails. Malacological Publications, Hamburg, MI.

#### Chapter | 18 Introduction to Mollusca and the Class Gastropoda

- Burky, A.J., 1971. Biomass turnover, respiration, and interpopulation variation in the stream limpet *Ferrissia rivularis*. Ecol. Monogr. 41, 235–251.
- Burky, A.J., 1983. Physiological ecology of freshwater bivalves. In: Russell-Hunter, W.E. (Ed.), The Mollusca. Ecology, vol. 6. Academic Press, Orlando, FL, pp. 281–327.
- Calow, P., 1970. Studies on the natural diet of *Lymnaea peregra obtusa* (Kobelt) and its possible ecological implications. Proc. Malacol. Soc. Lond 39, 203–215.
- Calow, P., 1973a. Field observations and laboratory experiments on the general food requirements of two species of freshwater snail, *Planorbis contortus* (Linn.) and *Ancylus fluviatilis*. Proc. Malacol. Soc. Lond. 40, 483–489.
- Calow, P., 1973b. The food of *Ancylus fluviatilis* (Mull.), a littoral, stone dwelling herbivore. Oecologia 13, 113–133.
- Calow, P., 1974a. Evidence for bacterial feeding in *Planorbis contortus* Linn. (Gastropoda: Pulmonata). Proc. Malacol. Soc. Lond. 41, 145–156.
- Calow, P., 1974b. Some observations on the dispersion patterns of two species populations of littoral, stone-dwelling gastropods (Pulmonata). Freshw. Biol. 4, 557–576.
- Calow, P., 1975. The respiratory strategies of two species of freshwater gastropods (*Ancylus fluviatilis* Mull. and *Planorbis contortus* Linn.) in relation to temperature, oxygen concentration, body size, and season. Physiol. Zool 48, 114–129.
- Calow, P., 1978. The evolution of life-cycle strategies in fresh-water gastropods. Malacologia 17, 351–364.
- Calow, P., 1981. Adaptational aspects of growth and reproduction in *Lymnaea peregra* from exposed and sheltered aquatic habitats. Malacologia 21, 5–13.
- Calow, P., 1983. Life cycle patterns and evolution. In: Russell-Hunter, W.D. (Ed.), The Mollusca. Ecology, vol. 6. Academic Press, Orlando, FL, pp. 649–680.
- Calow, P., Calow, L.J., 1975. Cellulase activity and niche separation in freshwater gastropods. Nature 255, 478–480.
- Carlsson, N., Brönmark, C., Hansson, L.A., 2004. Invading herbivory: the golden apple snail alters ecosystem functioning in Asian wetlands. Ecology 85, 1575–1580.
- Chamberlain, N.A., 1958. Life history studies of *Campeloma decisum*. Nautilus 72, 22–29.
- Chitramvong, Y.P., 1992. The bithyniidae (Gastropoda: Prosobranchia) of Thailand: comparative external morphology. Malacol. Rev. 25, 21–38.
- Clampitt, P.T., 1973. Substratum as a factor in the distribution of pulmonate snails in Douglas Lake, Michigan. Malacologia 12, 379–399.
- Clampitt, P.T., 1974. Seasonal migratory cycle and related movements of the fresh-water pulmonate snail. Physa integra. Am. Midl. Nat. 92, 275–300.
- Clarke, P.H., 1981. The Freshwater Molluscs of Canada. National Museum of Natural Sciences, Ottawa, Canada.
- Cook, B.D., Bernays, S., Pringle, C.M., Hughes, J.M., 2009. Marine dispersal determines the genetic population structure of migratory stream fauna of Puerto Rico: evidence for island-scale population recovery processes. J. North Am. Benthol. Soc. 28, 709–718.
- Correa, A.C., Escobar, J.S., Durand, P., Renaud, F., David, P., Jarne, P., Pointier, J.-P., Hurtrez-Boussès, S., 2010. Bridging the gaps in the molecular phylogeny of the Lymnaeidae (Gastropoda: Pulmonata), vectors of Fascioliasis. BMC Evol. Biol. 10, 381.
- Cotton, P.A., Rundle, S.D., Smith, K.E., 2004. Trait compensation in marine gastropods: shell shape, avoidance behavior, and susceptibility to predation. Ecology 85, 1581–1584.
- Covich, A.P., 1977. How do crayfish respond to plants and mollusca as alternate food resources? Freshwater Crayfish 3, 165–169.

- Covich, A.P., 1994. Predator-avoidance responses in freshwater decapodgastropod interactions mediated by chemical stimuli. J. North Am. Benthol. Soc. 13, 283–290.
- Covich, A.P., 2010. Winning the biodiversity arms race among freshwater gastropods: competition and coexistence through shell variability and predator avoidance. Hydrobiologia 653, 191–215.
- Covich, A.P., Crowl, T.A., Alexander Jr, J.E., Vaughn, C.C., 1994. Predator-avoidance responses in freshwater decapod – gastropod interactions mediated by chemical stimuli. J. North Am. Benthol. Soc. 13, 283–290.
- Crowl, T.A., 1990. Life-history strategies of a freshwater snail in response to stream permanence and predation: balancing conflicting demands. Oecologia 84, 238–243.
- Crowl, T.A., Covich, A.P., 1990. Predator-induced life-history shifts in a freshwater snail. Science 247, 949–951.
- Cross, W.F., Benke, A.C., 2002. Intra- and interspecific competition among coexisting lotic snails. Oikos 96, 251–264.
- Cuker, B.E., 1983. Competition and coexistence among the grazing snail *Lymnaea*, Chironomidae, and microcrustacea in an arctic epilithic lacustrine community. Ecology 64, 10–15.
- Daldorph, P.W., Thomas, J.D., 1995. Factors influencing the stability of nutrient-enriched freshwater macrophyte communities: the role of sticklebacks *Pungitius pungitius* and freshwater snails. Fresh. Biol 33, 271–289.
- Davies, C.M., Fairbrother, E., Webster, J.P., 2002. Mixed strain schistosome infections of snails the evolution of parasite virulence. Parasitology 124, 31–38.
- Davis, G.M., 1979. The origin and evolution of the Pomatiopsidae, with emphasis on the Mekong River hydrobioid gastropods. Monogr. Acad. Nat. Sci. 20, 1–120.
- Davis, G.M., 1982. Historical and ecological factors in the evolution, adaptive radiation, and biogeography of freshwater molluscs. Am. Zool. 22, 375–395.
- Davis, G.M., Guo, Y.H., Hoagland, K.E., Chen, P.L., Zheng, L.C., Yang, H.M., Chen, D.J., Zhou, Y.F., 1986. Anatomy and systematics of Triculini (Prosobranchia: Pomatiopsidae: Triculinae), freshwater snails from Yunnan, China, with descriptions of new species. Proc. Acad. Nat. Sci. Philadelphia 138, 466–575.
- Dazo, B.Z., 1965. The morphology and natural history of *Pleurocera acuta* and *Goniobasis livescens*. Malacologia 2, 1–80.
- DeWitt, T.J., 1998. Costs and limits of phenotypic plasticity and tests with predator-induced morphology and life history in a freshwater snail. J. Evol. Biol. 11, 465–480.
- DeWitt, T.J., Sih, A., Hucko, J.A., 1999. Trait compensation and cospecialization in a freshwater snail: size, shape and antipredator behavior. Anim. Behav. 58, 397–407.
- DeWitt, T.J., Robinson, B.W., Wilson, D.S., 2000. Functional diversity among predators of a freshwater snail imposes and adaptive trade-off for shell morphology. Evol. Ecol. Res. 2, 129–148.
- Dillon, R.T., 1981. Patterns in the morphology and distribution of gastropods in Oneida Lake, New York, detected using computer-generated null hypotheses. Am. Nat. 118, 83–101.
- Dillon, R.T., 1987. A new monte carlo method for assessing taxonomic similarity within faunal samples: reanalysis of the gastropod community of Oneida Lake, New York. Am. Malacol. Bull. 5, 101–104.
- Dillon Jr, R.T., 2000. The Ecology of Freshwater Molluscs. Cambridge University Press. 509 pp.
- Dillon Jr, R.T., 2011. Robust shell phenotype is a local response to stream size in the genus *Pleurocera* (Rafinesque, 1818). Malacologia 53, 265–277.

- Dillon Jr, R.T., Davis, G.M., 1980. The *Goniobasis* of southern Virginia and northwestern North Carolina: genetic and shell morphometric relationships. Malacologia 20, 83–98.
- Dillon Jr, R.T., Benfield, E.F., 1982. Distribution of pulmonate snails in the New River of Virginia and North Carolina, USA: interaction between alkalinity and stream drainage area. Freshw. Biol. 12, 179–186.
- Dillon Jr, R.T., Robinson, J.D., 2011. The opposite of speciation: genetic relationships among the populations of *Pleurocera* (Gastropoda: Pleuroceridae) in central Georgia. Am. Malacol. Bull. 29, 159–168.
- Dillon Jr, R.T., Wethington, A.R., 2006. The Michigan Physidae revisited: a population genetic survey. Malacologia 48, 133–142.
- Dillon Jr, R.T., Wethington, A.R., Rhett, J.M., Smith, T.P., 2002. Populations of the European freshwater pulmonate *Physa acuta* are not reproductively isolated from American *Physa heterostropha* or *Physa integra*. Invertebr. Biol. 121, 226–234.
- Dillon Jr. R.T., Robinson, J.D., Smith, T.P., Wethington, A.R., 2005. No reproductive isolation between freshwater pulmonate snails *Physa virgate and P. acuta*. Southwest. Nat 50, 415–422.
- Dillon, R.T., Jr, S.J. Jacquemin & M. Pyron, 2013. Cryptic phenotypic plasticity in populations of the freshwater prosobranch snail, *Pleurocera canaliculata*. Hydrobiologia 709, 117–127.
- Doremus, C.M., Harman, W.N., 1977. The effects of grazing by physid and planorbid freshwater snails on periphyton. Nautilus 91, 92–96.
- Duch, T.M., 1976. Aspects of the feeding habits of *Viviparus georgianus*. Nautilus 90, 7–10.
- Dudgeon, D., 1999. Tropical Asian Streams: Zoobenthos, Ecology and Conservation. Hong Kong University Press, Hong Kong.
- Dudgeon, D., Yipp, M.W., 1985. The diets of Hong Kong freshwater gastropods. In: Morton, B., Dudgeon, D. (Eds.), Proceedings of the Second International Workshop on the Malacofauna of Hong Kong and Southern China, Hong Kong, 1983. Hong Kong University Press, Hong Kong, pp. 491–509.
- Duncan, C.J., 1975. Reproduction. In: Fretter, V., Peake, J. (Eds.), Pulmonates. Functional Anatomy and Physiology, vol. 1. Academic Press, Orlando, FL, pp. 309–366.
- Dunithan, A., Jacquemin, S., Pyron, M., 2012. Morphology of *Elimia livescens* (Mollusca: Pleuroceridae) in Indiana, USA Am. Malacol. Bull. 30, 127–133.
- Dussart, G.B.J., 1979. Life cycles and distribution of the aquatic gastropod molluscs *Bithynia tentaculata* (L.), *Gyraulus albus* (Muller), *Planorbis planorbis* (L.), and *Lymnaea peregra* (Muller) in relation to water chemistry. Hydrobiologia 67, 223–239.
- Dybdahl, M.F., Lively, C.M., 1996. The geography of coevolution: comparative population structures for a snail and its trematode parasite. Evolution 50, 2264–2275.
- Eisenberg, R.M., 1966. The regulation of density in a natural population of the pond snail, *Lymnaea elodes*. Ecology 47, 889–906.
- Eisenberg, R.M., 1970. The role of food in the regulation of the pond snail, *Lymnaea elodes*. Ecology 51, 680–684.
- Eversole, A.G., 1978. Life cycles, growth and population bioenergetics in the snail *Helisoma trivolvis* (Say). J. Molluscan Stud. 44, 209–222.
- Ferney, O.L., Blanco, J.F., 2012. Distribution of the mangrove gastropods *Neritina virginea* (Neritidae) and *Littoraria angulifera* (Littorinidae) within the Colombian Caribbean Darien Ecoregion. Rev. Biol. Trop. 60, 219–232.
- Ford, J.I., Kinzie III, R.A., 1982. Life crawls upstream. Nat. Hist. 91, 60–67.
- Gerking, S.D., 1957. A method of sampling the littoral macrofauna and its application. Ecology 38, 219–225.

- Glaubrecht, M., Köhler, F., 2004. Radiating in a river: systematics, molecular genetics and morphological differentiation of viviparous freshwater gastropods endemic to the Kaek River, central Thailand (Cerithioidea, Pachychilidae). Biol. J. Linn. Soc. 82, 275–311.
- Golladay, S.W., Gagnon, P., Keanrs, M., Battle, J.M., Hicks, D.W., 2004.
  Response of freshwater mussel assemblages (Bivalvia: Unionidae) to a record drought in the Gulf Coastal Plain of southwestern Georgia.
  J. North Am. Benthol. Soc. 23, 494–506.
- Goodrich, B., 1945. Goniobasis livescens of Michigan. Misc. Publ. Mus. Zool. Univ. Mich 64, 1–26.
- Goodrich, C., 1937. Studies of the Gastropod Family Pleuroceridae VI. Occasional Papers of the Museum of Zoology. University of Michigan 347. 1–12.
- Graf, D.L., Cummings, K.S., 2007. Review of the systematics and global diversity of freshwater mussel species (Bivalvia: Unionioda). J. Molluscan Stud. 73, 291–314.
- Greenwood, K.S., Thorp, J.H., 2001. Aspects of ecology and conservation of sympatric, prosobranch snails in a larger river. Hydrobiologia 455, 229–236.
- Hall, R.O., Tank, J.L., Dybdahl, M.F., 2003. Exotic snails dominate nitrogen and carbon cycling in a highly productive stream. Front. Ecol. Env 1, 407–411.
- Hall, R.O., Dybdahl, M.F., Vanderloop, M.C., 2006. Extremely high secondary production of introduced snails in rivers. Ecol. Appl. 16, 1121–1131.
- Haag, W.R., Warren, M.L., 2006. Seasonal feeding specialization on snails by river darters (*Percina shumardi*) with a review of snail feeding by other darter species. Copeia 2006, 604–612.
- Harman, W.N., 1968. Replacement of pleurocerids by *Bithynia* in polluted waters of central New York. Nautilus 81, 77–83.
- Harman, W.N., 1972. Benthic substrates: their effect on fresh-water mollusca. Ecology 53, 271–277.
- Harman, W.N., Forney, J.L., 1970. Fifty years of change in the molluscan fauna of Oneida Lake, New York. Limnol. Oceanogr. 15, 454–460.
- Harman, W.N., Berg, C.O., 1971. The freshwater snails of Central New York: with illustrated keys to the genera and species. Search. Cornell Coll. Agric. 1, 1–68.
- Harvey, B.C., Hill, W.R., 1991. Effects of snails and fish on benthic invertebrate assemblages in a headwater stream. J. North Am. Benthol. Soc. 10, 263–270.
- Hawkins, C.P., Furnish, J.K., 1987. Are snails important competitors in stream ecosystems? Oikos 49, 209–220.
- Hay, K.B., Fredensborg, B.L., Poulin, R., 2005. Trematode-induced alterations in shell shape of the mud snail *Zeacumantus subcarinatus* (Prosobranchia: Batillariidae). J. Mar. Biol. Assoc. UK. 85, 989–992.
- Haynes, A., Taylor, B.J.R., 1984. Food finding and food preference in *Potamopyrgus jenkensi* (E. A. Smith) (Gastropoda: Prosobranchia). Arch. Hydrobiol. 100, 479–491.
- Hershey, A.E., 1990. Snail populations in arctic lakes: competition mediated by predation? Oecologia 82, 26–32.
- Hershler, R., 1984. The Hydrobiid snails (Gastropoda: Rissoacea) of the Cuatro Cienegas Basin: systematic relationships and ecology of a unique fauna. J. Arizona-Nevada Acad. Sci. 19, 61–76.
- Hershler, R., 2001. Systematics of the North and Central American aquatic snail genus *Tryonia* (Rissooidea: Hydrobiidae). Smithsonian Contributions to Zoology Number 612.
- Hershler, R., Liu, H.-P., 2004. Taxonomic reappraisal of species assigned to the North American freshwater gastropod subgenus *Natricola* (Rissooidea: Hydrobiidae). Veliger 47, 66–81.

#### Chapter | 18 Introduction to Mollusca and the Class Gastropoda

- Hershler, R., Sada, D.W., 2002. Biogeography of Great Basin aquatic snails of the genus *Pyrgulopsis*. Smithson. Contrib. Earth Sci. 33, 255.
- Hershler, R., Thompson, F.G., 1992. A review of the aquatic gastropod subfamily Cochliopinae (Prosobranchia: Hydrobiidae). Malacol. Rev. Suppl. 5.
- Hershler, R., Liu, H.-P., Landye, J.J., 2002a. A new species of *Eremopyrgus* (Hydrobiidae: Cochliopinae) from the Chihuahuan Desert, Mexico: phylogenetic relationships and biogeography. J. Molluscan Stud. 68, 7–15.
- Hershler, R., Liu, H.-P., Stockwell, C.A., 2002b. A new genus and species of aquatic gastropod (Rissooidea: Hydrobiidae) from the North American Southwest: phylogenetic relationships and biogeography. Proc. Biol. Soc. Wash. 115, 171–188.
- Hershler, R., Mulvey, M., Liu, H.-P., 2005. Genetic variation in the desert springsnail (*Tryonia porrecta*): implications for reproductive mode and dispersal. Mol. Ecol. 14, 1755–1765.
- Hershler, R., Liu, H.P., Frest, T.J., Johannes, E.J., 2007. Extensive diversification of pebblesnails (Lithoglyphidae: Fluminicola) in the upper Sacramento River basin, northwestern USA. Zool. J. Linn. Soc. 149, 371–422.
- Hershler, R., Liu, H.-P., Lang, B.K., 2010. Transfer of *Cochliopa texana* to *Pyrgulopsis* (Hydrobiidae) and description of a third congener from the lower Pecos River basin. J. Molluscan Stud. 76, 245–256.
- Hill, W.R., Harvey, B.C., 1990. Periphyton responses to higher trophic levels and light in a shaded stream. Can. J. Fish. Aquat. Sci. 47, 2307–2314.
- Hill, W.R., Boston, H.L., Steinman, A.D., 1991. Grazers and nutrients simultaneously limit lotic primary productivity. Can. J. Fish. Aquat. Sci. 49, 504–512.
- Hoeve, J., Scott, M.E., 1988. Ecological studies on *Cyathocotyle bushiensis* (Digenea) and *Sphaerydiotrema globosis* (Digenea), possible pathogens of dabbling ducks in southeastern Quebec. J. Wildl. Dis. 74, 407–421.
- Holmes, J.C., 1983. Evolutionary relationships between parasitic helminthes and their hosts. In: Futuyma, D.J., Slatkin, M. (Eds.), Coevolution. Sinnauer, Sunderland, MA, pp. 161–185.
- Holomuzki, J.R., Biggs, B.J.F., 1999. Distributional responses to flow disturbance by a stream dwelling snail. Oikos 87, 36–47.
- Holomuzki, J.R., Biggs, B.J.F., 2000. Taxon-specific responses to high flow disturbance in streams: implications for population persistence. J. North Am. Benthol. Soc. 19, 670–679.
- Holomuzki, J.R., Biggs, B.J.F., 2006. Habitat-specific variation and performance trade-offs in shell armature of New Zealand mudsnails. Ecology 87, 1038–1047.
- Holznagel, W.E., Lydeard, C., 2000. A molecular phylogeny of North American Pleuroceridae (Gastropoda: Cerithioidea) based on mitochondrial 16S rDNA sequences. J. Molluscan Stud. 66, 233–257.
- Holznagel, W.E., Colgan, D.J., Lydeard, C., 2010. Pulmonate phylogeny based on 28S rRNA gene sequences: a framework for discussing habitat transitions and character transformation. Mol. Phylogenet. Evol. 57, 1017–1025.
- Hoverman, J.T., Auld, J.R., Relyea, R.A., 2005. Putting prey back together again: integrating predator-induced behavior, morphology, and life history. Oecologia 144, 481–491.
- Hoverman, J.T., Davis, C.J., Werner, E.E., Skelly, D.K., Relyea, R.A., Yurewicz, K.L., 2011. Environmental gradients and the structure of freshwater snail communities. Ecography 34, 1049–1058.
- Hubendick, B., 1951. Recent Lymnaeidae, their Variation, Morphology, Taxonomy, Nomenclature and Distribution. Kungl. Svenska Vetenskapskademiens Handlingar. Fjarde Serien Band 3. No. 1. Almquist and Wiksells Boktryckeri AB, Stockholm, Sweden.

- Hubendick, B., 1955. Phylogeny in the Planorbidae. Trans. Zool. Soc. Lond 28, 453–542.
- Hubendick, B., 1978. Chapter 1: systematics and comparative morphology of the Basommatophora. In: Fretter, V., Peake, J.F. (Eds.), Pulmonates. Systematics, Evolution and Ecology, vol. 2A. Academic Press, London, pp. 1–47.
- Hunter, R.D., 1975. Growth, fecundity, and bioenergetics in three populations of *Lymnaea palustris* in upstate New York. Ecology 56, 50–63.
- Hunter, R.D., 1980. Effects of grazing on the quantity and quality of freshwater Aufwuchs. Hydrobiologia 69, 251–259.
- Huryn, A.D., Denny, M.W., 1997. A biomechanical hypothesis explaining upstream movements by the freshwater snail *Elimia*. Funct. Ecol. 11, 472–483.
- Huryn, A.D., Koebel, J.W., Benke, A.C., 1994. Life history and longevity of the Pleurocerid snail *Elimia*: a comparative study of eight populations. J. North Am. Benthol. Soc. 13, 540–556.
- Huryn, A.D., Benke, A.C., Ward, G.M., 1995. Direct and indirect effects of geology on the distribution, biomass, and production of the freshwater snail *Elimia*. J. North Am. Benthol. Soc. 14, 519–534.
- Jacoby, J.M., 1985. Grazing effects on periphyton by *Theodoxus fluviatilis* (Gastropoda) in a lowland stream. J. Fresh. Biol. 3, 265–274.
- Jarne, P., Finet, L., Delay, B., Thaler, L., 1991. Self-fertilization versus cross fertilization in the hemaphroditic freshwater snail *Bulinus globosus*. Evolution 45, 1136–1146.
- Johnson, P.D., Brown, K.M., 1997. The role of current and light in explaining the habitat distribution of the lotic snail *Elimia semicarinata*. J. North Am. Benthol. Soc. 15, 344–369.
- Johnson, P.D., Bogan, A.E., Brown, K.M., Burkhead, N.M., Cordeiro, J.R., Garner, J.T., Hartfield, P.D., Lepitzki, D.A.W., Mackie, G.L., Pip, E., Tarpley, T.A., Tiemann, J.S., Whelan, N.V., Strong, E.E., 2013. Conservation status of freshwater Gastropoda of Canada and the United States. Fisheries 38, 247–282.
- Johnson, S.G., 1992. Parasite-induced parthenogenesis in a freshwater snail: stable, persistent patterns of parasitism. Oecologia 89, 533–541.
- Jokela, J., Dybdahl, M.F., Lively, C.M., 2009. The maintenance of sex, clonal dynamics, and host-parasite coevolution in a mixed population of sexual and asexual snails. Am. Nat. 174, 43–73.
- Jokinen, E.H., 1978. The aestivation pattern of a population of *Lymnaea elodes*. Am. Midl. Nat. 100, 43–53.
- Jokinen, E.H., Guerette, J., Kortmann, R.W., 1982. The natural history of an ovoviviparous snail, *Viviparus georgianus* (Lea), in a soft-water eutrophic lake. Freshw. Invertebr. Biol. 1, 2–17.
- Kabat, A.R., Hershler, R., 1993. The Prosobranch Snail Family Hydrobiidae (Gastropoda: Rissooidae): Review of Classification and Supraspecific Taxa. Smithsonian Contributions to Zoology Number 547.
- Kairesalo, T., Koskimies, I., 1987. Grazing by oligochaetes and snails on epiphytes. Fresh. Biol 17, 317–324.
- Kerans, B.L., Dybdahl, M.F., Gangloff, M.M., Jannot, J.E., 2005. Macroinvertebrate assemblages and the New Zealand mud snail, a recent invader to streams of the Greater Yellowstone ecosystem. J. N. Am. Benthol. Soc. 24, 123–138.
- Kerfoot, W.C., Sih, A., 1987. Predation: Direct and Indirect Impacts in Aquatic Communities. University Press of New England, Hanover, NH. 386 pp.
- Kesler, D.H., 1981. Periphyton grazing by *Amnicola limosa*: an enclosureexclosure experiment. J. Fresh. Ecol 1, 51–59.

- Kesler, D.H., 1983. Cellulase activity in gastropods: should it be used in niche separation? Freshw. Invertebr. Biol. 2, 173–179.
- Kesler, D.H., Jokinen, E.H., Munns Jr, W.R., 1986. Trophic preferences and feeding morphology of two pulmonate snail species from a small New England pond, USA. Can. J. Zool. 64, 2570–2575.
- Kesler, D.H., Munns Jr, W.R., 1989. Predation by *Belostoma flumineum* (Hemiptera): an important cause of mortality in freshwater snails. J. North Am. Benthol. Soc. 8, 342–350.
- Kocot, K.M., Cannon, J.T., Todt, C., Citarella, M.R., Kohn, A.B., Meyer, A., Santos, S.R., Schander, C., Moroz, L.L., Lieb, B., Halanych, K.M., 2011. Phylogenomics reveals deep molluscan relationships. Nature 477, 452–456.
- Köhler, F., von Rintelen, T., Meyer, A., Glaubrecht, Y.M., 2004. Multiple origin of viviparity in southeast Asian gastropods (Cerithioidea: Pachychilidae) and its evolutionary implications. Evolution 58, 2215–2226.
- Krist, A.C., 2000. Morphology in the freshwater snail *Elimia livescens*. J. Parasitol. 86, 262–267.
- Krist, A.C., 2002. Crayfish induce a defensive shell shape in a freshwater snail. Invert. Zool 121, 235–242.
- Lach, L., Britton, D.K., Rundell, R.J., Cowie, R.H., 2000. Food preference and reproductive plasticity in an invasive freshwater snail. Biol. Invasions 2, 279–288.
- Ladd, H.L.A., Rogowski, D.L., 2012. Egg predation and parasite prevalence in the invasive freshwater snail, *Melanoides tuberculata* (Müller, 1774) in a west Texas spring system. Aquat. Invasions 7, 287–290.
- Lagrue, C., McEwan, J., Poulin, R., Keeney, D.B., 2007. Co-occurrences of parasite clones and altered host phenotype in a snail-trematode system. Int. J. Parasitol. 37, 1459–1467.
- Lakowitz, T., Brönmark, C., Nystrom, P., 2008. Tuning in to multiple predators: conflicting demands for shell morphology in a freshwater snail. Freshw. Biol. 53, 2184–2191.
- Lamberti, G.A., Ashkenas, L.R., Gregory, S.V., 1987. Effects of three herbivore on periphyton communities in laboratory streams. J. N. Am. Benthol. Soc. 6, 92–104.
- Lassen, H.H., 1975. The diversity of freshwater snails in view of the equilibrium theory of island biogeography. Oecologia 19, 1–8.
- Levri, E.P., Lively, C.M., 1996. The effects of size, reproductive condition, and parasitism on foraging behavior in a freshwater snail, *Potamopyr-gus antipodarum*. Anim. Behav. 51, 891–901.
- Levri, E.P., Dillard, J., Martin, T., 2005. Trematode infection correlates with shell shape and defence morphology in a freshwater snail. Parasitology 130, 699–708.
- Lewis, D.B., 2001. Tradeoffs between growth and survival: responses of freshwater snails to predaceous crayfish. Ecology 82, 758–765.
- Lewis, D.B., Magnuson, J.J., 2000. Landscape spatial patterns in freshwater snail assemblages across Northern Highland catchments. Freshw. Biol. 43, 409–420.
- Liu, H.-P., Hershler, R., 2005. Molecular systematics and radiation of western North American nymphophiline gastropods. Mol. Syst. Evol. 34, 284–298.
- Liu, Y.Y., Zhang, W.Z., Wang, Y.X., 1993. Medical Malacology. China Ocean Press, Beijing. 157 pp.
- Lively, C.M., 1987. Evidence from a New Zealand snail for the maintenance of sex by parasitism. Nature 328, 519–521.
- Lively, C.M., 1989. Adaptation by a parasitic trematode to local populations of its host. Evolution 43, 1663–1671.
- Lively, C.M., Jokela, J., 1995. Spatial variation in inflection by digenetic trematodes in a population of freshwater snails (*Potamopyrgus antipodarum*). Oecologia 103, 509–517.

- Lodge, D.M., 1985. Macrophyte-gastropod associations: observations and experiments on macrophyte choice by gastropods. Freshw. Biol. 15, 695–708.
- Lodge, D.M., 1986. Selective grazing on periphyton: a determinant of freshwater gastropod microdistributions. Freshw. Biol. 16, 831–841.
- Lodge, D.M., Kelly, P., 1985. Habitat disturbance and the stability of freshwater gastropod populations. Oecologia 68, 111–117.
- Lodge, D.M., Brown, K.M., Klosiewski, S.P., Covich, A.P., Leathers, B.K., Brönmark, C., 1987. Distribution of freshwater snails: spatial scale the relative importance of physicochemical and biotic factors. Am. Malacol. Bull. 5, 73–84.
- Lodge, D.M., Kershner, M.W., Aloi, J.E., Covich, A.P., 1994. Effects of an omnivorous crayfish (*Orconectes rusticus*) on a freshwater littoral food web. Ecology 75, 1265–1281.
- Lodge, D.M., Stein, R.A., Brown, K.M., Covich, A.P., Brönmark, C., Garvey, J.E., Klosiewski, S.P., 1998. Predicting impact of freshwater exotic species on native biodiversity: challenges in spatial scaling. Aust. J. Ecol. 23, 53–67.
- Lowe, R.L., Hunter, R.D., 1988. Effects of grazing by Physa integra on periphyton community structure. J. North Am. Benthol. Soc. 7, 29–36.
- Lydeard, C., Mayden, R.L., 1995. A diverse and endangered aquatic ecosystem of the southeast United States. Conserv. Biol. 9, 800–805.
- Lydeard, C., Holznagel, W.E., Garner, J., Hartfield, P., Pierson, M., 1997. A molecular phylogeny of Mobile River drainage basin pleurocerid snails (Caenogastropoda: Cerithioidea). Mol. Phylogenet. Evol. 7, 117–128.
- Lydeard, C., Holznagel, W.E., Glaubrecht, M., Ponder, W.F., 2002. Molecular phylogeny of a circum-global, diverse gastropod superfamily (Cerithioidea: Mollusca: Caenogastropoda): pushing the deepest phylogenetic limits of Mitochondrial LSU rDNA sequences. Mol. Phylogenet. Evol. 22, 399–406.
- Lydeard, C., Cowie, R.H., Ponder, W.F., Bogan, A.E., Bouchet, P., Clark, S.A., Cummings, K.S., Frest, T.J., Garbominy, O., Herbert, D.G., Hershler, R., Perez, K.E., Roth, B., Seddon, M., Strong, E.E., Thompson, F.G., 2004. The global decline of nonmarine mollusks. Bioscience 54, 321–330.
- MacArthur, R.H., Wilson, E.O., 1967. The Theory of Island Biogeography. Princeton University Press, Princeton, NJ. 203 pp.
- Marks, J.C., Lowe, R.L., 1989. The independent and interactive effects of snail grazing and nutrient enrichment on structuring periphyton communities. Hydrobiologia 185, 9–17.
- Martin, T.H., Crowder, L.B., Dumas, C.F., Burkholder, J.M., 1992. Indirect effects of fish on macrophytes in Bayes Mountain Lake: evidence for a littoral trophic cascade. Oecologia 89, 476–481.
- Martinez, M.A., Rogowski, D.L., 2011. Use and apparent partitioning of habitat by an imperiled springsnail (Hydrobiidae) and a cosmopolitan pond snail (Physidae). Southwest. Nat. 56, 216–223.
- McCormick, P.V., Stevenson, R.J., 1989. Effects of snail grazing on benthic algal community structure in different nutrient environments. J. North Am. Benthol. Soc. 8, 162–172.
- McMahon, R.F., 1975. Growth, reproduction, and bioenergetic variation in three natural populations of a freshwater limpet *Laevapex fuscus*. Proc. Malacol. Soc. Lond. 41, 331–352.
- McMahon, R.F., 1983. Physiological ecology of freshwater pulmonates. In: Russell-Hunter, W.D. (Ed.), The Mollusca. Ecology, vol. 6. Academic Press, Orlando, FL, pp. 359–430.
- McMahon, R.F., Hunter, R.D., Russell-Hunter, W.D., 1974. Variation in aufwuchs at six freshwater habitats in terms of carbon biomass and of carbon:nitrogen ratio. Hydrobiologia 45, 391–404.

#### Chapter | 18 Introduction to Mollusca and the Class Gastropoda

- Merrick, G.W., Hershey, A.E., McDonald, M.E., 1991. Lake trout (*Salvelinus namaycush*) control of snail density and size distribution in an arctic lake. Can. J. Fish. Aquat. Sci 48, 498–502.
- Minchella, D.J., Loverde, P.T., 1981. A cost of increased early reproductive effort in the snail *Biomphalaria glabrata*. Am. Nat. 118, 876–881.
- Minchella, D.J., Leathers, B.K., Brown, K.M., McNair, J.K., 1985. Host and parasite counter-adaptations: an example from a freshwater snail. Am. Nat. 126, 843–854.
- Minton, R.L., Lydeard, C., 2003. Phylogeny, taxonomy, genetics and global heritage ranks of an imperiled, freshwater snail genus *Lithasia* (Pleuroceridae). Mol. Ecol. 12, 75–87.
- Minton, R.L., Savarese Jr, S.P., Campbell, D.C., 2005. A new species of "*Lithasia*" (Mollusca: Caenogastropoda: Pleuroceridae) from the Harpeth River, Tennessee, USA. Zootaxa 1054, 31–42.
- Minton, R.L., Norwood, A.P., Hayes, D.M., 2008. Quantifying phenotypic gradients in freshwater snails: a case study in *Lithasia* (Gastropoda: Pleuroceridae). Hydrobiologia 605, 173–182.
- Minton, R.L., Lewis, E.M., Netherland, B., Hayes, D.M., 2010. Large differences over small distances: plasticity in the shells of *Elimia potosiensis* (Gastropoda: Pleuroceridae). Int. J. Biol. 3, 23–32.
- Morton, J.E., 1955. The evolution of the Ellobiidae with a discussion on the origin of the Pulmonata. Proc. Zool. Soc. Lond. 125, 127–168.
- Mower, C.M., Turner, A.M., 2004. Behavior, morphology, and the coexistence of two pulmonate snails with molluscivorous fish: a comparative approach. Am. Malacol. Bull. 19, 39–46.
- Mulholland, P.J., Newbold, J.D., Elwood, J.W., Horn, C.L., 1983. The effect of grazing intensity on phosphorus spiraling in autotrophic streams. Oecologia 58, 358–366.
- Mulholland, P.J., Steinman, A.D., Palumbo, A.V., Elwood, J.W., Kirschtel, D.B., 1991. Role of nutrient cycling and herbivory in regulating periphyton communities in laboratory streams. Ecology 72, 966–982.
- NatureServe, 2007. NatureServe Explorer: An Online Encyclopedia of Life. Version 6.1. natureServe, Arlington, VA. http://www.natureserve.org/explorer.
- Neves, R.J., Bogan, A.E., Williams, J.D., Ahlstedt, S.A., Hartfield, P.W., 1998. Status of aquatic mollusks in the southeastern United States: a downward spiral of diversity. In: Benz, G.W., Collins, D.E. (Eds.), Aquatic Fauna in Peril: The Southeastern Perspective. Southeast Aquatic Research Institute, Special Publication 1. Lentz Design and Communications, Decatur, GA, pp. 43–85.
- Nishiwaki, S., Hirata, T., Hueda, H., Tsuchiya, Y., Sato, T., 1991. Studies in the migratory direction of *Clithon retropictus* (Prosobranchia: Neritidae) by marking-recapture method. Venus 50, 202–210.
- Nystrom, P., Perez, J.R., 1998. Crayfish predation on the common pond snail (*Lymnaea stagnalis*): the effect of habitat complexity and snail size on foraging efficiency. Hydrobiologia 368, 201–208.
- Nyström, P., Brönmark, C., Granéli, W., 1999. Influence of an exotic and a native crayfish species on a littoral benthic food web. Ecology 75, 1265–1281.
- Okland, J., 1983. Factors regulating the distribution of freshwater snails (Gastropoda) in Norway. Malacologia 24, 277–288.
- Olden, J.D., Naiman, R.J., 2010. Incorporating thermal regimes into environmental flows assessments: modifying dam operations to restore freshwater ecosystem integrity. Freshw. Biol. 55, 86–107.
- Ortmann, A., 1920. Correlation of shape and station in freshwater mussels (naiades). Proc. Am. Philos. Soc. 59, 269–312.
- Osenberg, C.W., 1989. Resource limitation, competition and the influence of life history in a freshwater snail community. Oecologia 79, 512–519.

- Osenberg, C.W., Mittelbach, G.G., 1989. Effects of body size on the predatorprey interaction between pumpkinseed sunfish and gastropods. Ecol. Monogr. 59, 405–432.
- Pace, G.L., 1973. Freshwater snails of Taiwan (Formosa). Malacol. Rev. Suppl. 1, 1–118.
- Pace, G.L., Szuch, E.J., 1985. An exceptional stream population of the banded apple snail, *Viviparus georgianus*, in Michigan. Nautilus 99, 48–53.
- Pechenik, J.A., 1985. Biology of the Invertebrates. Prindle, Weber & Schmidt, Boston.
- Perez, K.E., Minton, R.L., 2008. Practical applications for systematics and taxonomy in North American freshwater gastropod conservation. J. North Am. Benthol. Soc. 27, 471–483.
- Pip, E., 1986. The ecology of freshwater gastropods in the central Canadian region. Nautilus 100, 56–66.
- Ponder, W.F., DeKeyzer, R.G., 1998. Superfamily Rissooidea. In: Beesley, P.L., Ross, G.J.B., Wells (Eds.), Mollusca: The Southern Synthesis Fauna of Australia, vol. 5. CSIRO Publishing, Canberra, Australia. pp. 745–766.
- Ponder, W.F., Lindberg, D.R., 2008. Phylogeny and Evolution of the Mollusca. University of California Press, Berkeley, CA.
- Ponder, W.F., Colgan, D.J., Healy, J.M., Nützel, A., Simone, L.R.L., Strong, E.E., 2008. Caenogastropoda. In: Ponder, W.F., Lindberg, D.R. (Eds.), Phylogeny and Evolution of the Mollusca. University of California Press, Berkeley, CA, pp. 331–383.
- Pointier, J.-P., Théron, A., Borel, G., 1993. Ecology of the introduced snail *Melanoides tuberculata* (Gastropoda: Thiaridae) in relation to *Biomphalaria glabrata* in the marshy forest zone of Guadeloupe, French West Indies. J. Molluscan Stud. 59, 421–428.
- Pyron, M., Covich, A.P., 2003. Migration patterns, densities and growth of *Neritina punctulata* snails in Rio Espiritu Santo and Rio Mameyes, northeastern Puerto Rico. Caribb. J. Sci. 39, 338–347.
- Pyron, M., Beugly, J., Martin, E., Spielman, M., 2008. Conservation of the freshwater gastropods of Indiana: historic and current distributions. Am. Malacol. Bull. 26, 137–151.
- Pyron, M., Beugly, J., Spielman, M., Jacquemin, S., 2009. Habitat variation among aquatic gastropod assemblages of Indiana, USA. Open. Zool. J. 2, 8–14.
- Reavell, P.E., 1980. A study of the diets of some British freshwater gastropods. J. Conchol. 30, 253–271.
- Remigio, E., 2002. Molecular phylogenetic relationships in the aquatic snail genus *Lymnaea*, the intermediate host of the causative agent of fascioliasis: insights from broader taxon sampling. Parasitol. Res. 88, 687–696.
- Resh, V.H., Barnes, J.R., Craig, D.A., 1990. Distribution and ecology of benthic invertebrates in the Opunohu river catchment, Moorea, French Polynesia. Ann. Limnol. 26, 195–214.
- Richards, D.C., 2004. Competition between the threatened Bliss Rapids snail *Taylorconcha serpenticola* (Hershler et al.) and the invasive, aquatic snail, *Potamopyrgus antipodarum* (Gray). Ph.D. dissertation, Montana State University, Bozeman, Montana.
- Richardson, T.D., Scheiring, J.F., Brown, K.M., 1988. Secondary production of two lotic snails (Pleuroceridae: Elimia). J. North Am. Benthol. Soc. 3, 229–236.
- Richardson, T.D., Brown, K.M., 1989. Secondary production of two subtropical viviparid prosobranchs. J. North Am. Benthol. Soc. 8, 229–236.
- Riley, L.A., Dybdahl, M.F., Hall Jr, R.O., 2000. Invasive species impact: assymetric interactions between invasive and endemic freshwater snails. J. North Am. Benthol. Soc. 27, 1509–1520.

- Rogers, D.C., Wethington, A.R., 2007. *Physa natricina* Taylor 1988, junior synonym of *Physa acuta* Draparnaud, 1805 (Pulmonata: Physidae). Zootaxa 1662, 45–51.
- Rollo, C.D., Hawryluk, M.D., 1988. Compensatory scope and resource allocation in two species of aquatic snails. Ecology 69, 146–156.
- Rosemond, A.D., Mulholland, P.J., Elwood, J.W., 1993. Top-down and bottom-up control of stream periphyton: effects of nutrients and herbivores. Ecology 74, 1264–1280.
- Ross, B., Jacqemin, S.J., Pyron, M., 2014. Does variation in morphology correspond with variation in habitat use in freshwater gastropods? Hydrobiologia 736, 179–188.
- Rundle, S.D., Brönmark, C., 2001. Inter- and intraspecific trait compensation of defence mechanisms in freshwater snails. Proc. R. Soc. Lond. B 268, 1463–1468.
- Ruppert, E.E., Fox, R.S., Barnes, R.D., 2004. Invertebrate Zoology. Thomson Learning, Inc, Belmont, California.
- Russell-Hunter, W.D., 1978. Ecology of freshwater pulmonates. In: Fretter, V., Peake, J. (Eds.), The Pulmonates. Systematics, Evolution and Ecology, vol. 2A. Academic Press, Orlando, FL, pp. 335–383.
- Russell-Hunter, W.D., 1983. Ecology of freshwater pulmonates. In: Russell-Hunter, W.D. (Ed.), The Mollusca. Ecology, vol. 6. Academic Press, Orlando, FL, pp. 334–383.
- Russell-Hunter, W.D., Buckley, D.E., 1983. Actuarial bioenergetics of nonmarine molluscan productivity. In: Russell-Hunter, W.D. (Ed.), The Mollusca. Ecology, vol. 6. Academic Press, Orlando, FL, pp. 463–503.
- Sandland, G.J., Minchella, D.J., 2004. Life-history plasticity in hosts (*Lymnaea elodes*) exposed to differing resources and parasitism. Can. J. Zool. 82, 1672–1677.
- Savino, J.F., Stein, R.A., 1982. Predator-prey interaction between largemouth bass and bluegills as influenced by submerged vegetation. Trans. Am. Fish. Soc. 111, 255–266.
- Schneider, D.W., Frost, T.M., 1986. Massive upstream migration of two species of tropical freshwater snails. J. North Am. Benthol. Soc. 12, 3–16.
- Sheldon, S.P., 1987. The effects of herbivorous snails on submerged macrophyte communities in Minnesota lakes. Ecology 68, 1920–1931.
- Shigemiya, Y., Kato, M., 2001. Age distribution, growth, and lifetime copulation frequency of a freshwater snail, *Clithon retropictus* (Neritidae). Popul. Ecol. 43, 133–140.
- Slootweg, R., 1987. Prey selection by molluscivorous cichlids foragin on a schistosomiasis vector snail, *Biomphalaria glabrata*. Oecologia 74, 193–202.
- Soldatenko, E.V., Starobogatov, Y.I., 2004. Genus *Ancylus* Müller, 1774 (Gastropoda, Planorbidae). Ruthenica 14, 37–56.
- Solomon, C.T., Olden, J.D., Johnson, P.T.J., Dillon Jr, R.T., Van der Zanden, M.J., 2010. Distribution and community-level effects of the Chinese mystery snail (*Bellamya chinensis*) in northern Wisconsin lakes. Biol. Invasions 12, 1591–1605.
- Starmühlner, F., 1974. Results of the Austrian-Ceylonese hydrobiological mission, 1970 of the 1st Zoological Institute of the University of Vienna (Austria) and the Department of Zoology of the Vidyalankara University of Ceylon, Kelanihya. Part XVII. The freshwater gastropods of Ceylon. Bull. Fish. Res. Stn. Sri Lanka (Ceylon) 25, 97–181.
- Stein, R.A., Goodman, C.G., Marshall, E.A., 1984. Using time and energetic measures of cost in estimating prey value for fish predators. Ecology 65, 702–715.
- Steinman, A.D., McIntire, C.D., Gregory, S.V., Lamberti G.A., & Ashkenas, L.R., 1987. Effects of herbivore type and density on taxonomic structure and physiognomy of algal assemblages in laboratory streams. J. North Am. Benthol. Soc. 6, 175–188.

- Stewart, T.W., 2006. The freshwater gastropods of Iowa (1821-1998): species composition, geographic distributions, and conservations concerns. Am. Malacol. Bull. 21, 54–75.
- Stewart, T.W., Garcia, J.E., 2002. Environmental factors causing local variation in density and biomass of the snail *Leptoxis carinata* in Fishpond Creek, Virginia. Am. Midl. Nat. 148, 172–180.
- Strong, E.E., 2005. A morphological reanalysis of *Pleurocera acuta* Rafinesque, 1831, and *Elimia livescens* (Menke, 1830) (Gastropoda: Cerithioidea: Pleuroceridae). Nautilus 119, 119–132.
- Strong, E.E., Frest, T.J., 2007. On the anatomy and systematics of *Juga* from western North America (Gastropoda: Cerithioidea: Pleuroceridae). Nautilus 121, 43–65.
- Strong, E.E., Gargominy, O., Ponder, W.F., Bouchet, P., 2008. Global diversity of gastropods (Gastropoda; Mollusca) in freshwater. Hydrobiologia 595, 149–166.
- Swamikannu, X., Hoagland, K.D., 1989. Effects of snail grazing on the diversity and structure of a periphyton community in a eutrophic pond. Can. J. Fish. Aquat. Sci. 46, 1698–1704.
- Tashiro, J.S., 1982. Grazing in *Bithynia tentaculata*: age specific bioenergetics patterns in reproductive partitioning of ingested carbon and nitrogen. Am. Midl. Nat. 107, 133–150.
- Tashiro, J.S., Colman, S.D., 1982. Filter feeding in the freshwater prosobranch snail *Bithynia tentaculata*: bioenergetic partitioning of ingested carbon and nitrogen. Am. Midl. Nat. 107, 114–132.
- Ter Matt, A., Zonneveld, C., de Visser, A.G.M., Janzen, R.F., Montagne-Wajer, K., Koene, J.M., 2007. Food intake, growth, and reproduction as affected by day length and food availability in the pond snail *Lymnaea stagnalis*. Am. Malacol. Bull. 23, 113–120.
- Townsend, C.R., 1975. Strategic aspects of time allocation in the ecology of a freshwater pulmonate snail. Oecologia 19, 105–115.
- Townsend, C.R., McCarthy, T.K., 1980. On the defense strategy of *Physa fontinalis* (L.), a freshwater pulmonate snail. Oecologia 46, 75–79.
- Tuchman, N.C., Stevenson, P.J., 1991. Effects of selective grazing by snails on benthic algal succession. J. N. Am. Benthol. Soc. 10, 430–443.
- Turner, A.M., 1997. Contrasting short-term and long-term effects of predation risk on consumer habitat use and resources. Behav. Ecol. 8, 120–125.
- Turner, A.M., 2008. Predator diet and prey behavior: freshwater snails discriminate among closely related prey in a predator's diet. Anim. Behav. 76, 1211–1217.
- Turner, A.M., Fetterolf, S.A., Bernot, R.J., 1999. Predator identity and consumer behavior: different effects of fish and crayfish on the habitat use of a freshwater snail. Oecologia 118, 242–247.
- Turner, A.M., Bernot, R.J., Boes, C.M., 2000. Chemical cues modify species interactions: the ecological consequences of predator avoidance by freshwater snails. Oikos 88, 148–158.
- Turner, A.M., Montgomery, S.L., 2003. Spatial and temporal scales of predator avoidance: experiments with fish and snails. Ecology 84, 616–622.
- Turner, A.M., Montgomery, S.L., 2009. Hydroperiod, predators and the distribution of physid snails across the freshwater habitat gradient. Freshw. Biol. 54, 1189–1201.
- Turner, A.M., Turner, R.R., Ray, S.R., 2007. Competition and intraguild predation among freshwater snails: re-examining the mechanism of interspecific interactions. Oikos 116, 1895–1903.
- Underwood, G.J.C., 1991. Growth enhancement of the macrophyte *Ceratophylum demersum* by the presence of the snail *Planorbus planorbus*: the effects of grazing and chemical conditioning. Freshw. Biol. 26, 325–334.
- Van Bocxlaer, B., Schultheis, R., Plisnier, P.-D., Albrecht, C., 2012. Does the decline of gastropods in deep water herald ecosystem change in Lakes Malawi and Tanganyika? Freshw. Biol. 57, 1733–1744.

#### Chapter | 18 Introduction to Mollusca and the Class Gastropoda

- Vail, V.A., 1978. Seasonal reproductive patterns in three viviparid gastropods. Malacologia 17, 73–97.
- Van Cleave, H.J., Altringer, D.A., 1937. Studies on the life cycle of *Campeloma rufrum*, a freshwater snail. Am. Nat. 71, 167–184.
- Van Cleave, H.J., Lederer, L.G., 1932. Studies on the life cycle of the snail, Viviparus contectoides. J. Morphol. 53, 499–522.
- Vermeij, G.J., Covich, A.P., 1978. Coevolution of freshwater gastropods and their predators. Am. Nat. 112, 833–843.
- Von Rintelen, T., Glaubrecht, M., 2005. Anatomy of an adaptive radiation: a unique reproductive strategy in the endemic freshwater gastropod *Tylomelania* (Cerithioidea: Pachychilidae) on Sulawesi, Indonesia and its biogeographical implications. Biol. J. Linn. Soc. 85, 513–542.
- Watters, G.T., O'Dee, S.H., 2000. Glochidial release as a function of water temperature: beyond bradyticty and tachyticty. In: Proceedings of the Conservation, Captive Care, and Propagation of Freshwater Mussels Symposium, 1998. Ohio Biological Survey, Columbus, OH, pp. 135–140.
- Way, C.M., Burky, A.J., Lee, M.T., 1993. The relationship between shell morphology and microhabitat flow in the endemic Hawaiian stream limpet (Hihiwai), *Neritina granosa* (Prosobranchia: Neritidae). Pac. Sci. 47, 263–275.
- Weber, L.M., Lodge, D.M., 1990. Periphytic food and predatory crayfish: relative roles in determining snail distribution. Oecologia 82, 33–39.

- Wethington, A.R., Dillon Jr, R.T., 1993. Selfing, outcrossing, and mixed mating in the freshwater snail *Physa heterostropha*: lifetime fitness and inbreeding depression. Invertebr. Biol. 116, 192–199.
- Wethington, A.R., Dillon Jr, R.T., 1996. Gender choice and gender conflict in a non-reciprocally mating simultaneous hermaphrodite, the freshwater snail, Physa. Anim. Behav. 51, 1107–1118.
- Wethington, A.R., Lydeard, C., 2007. A molecular phylogeny of Physidae (Gastropoda: Basommatophora) based on mitochondrial DNA sequences. J. Molluscan Stud. 73, 241–257.
- Wilke, T., 2003. Salenthydrobia gen. nov. (Rissooidea: Hydrobiidae): a potential relict of the Messinian salinity crisis. Zool. J. Linn. Soc. 137, 319–336.
- Wilke, T., Davis, G.M., Falniowski, A., Guisti, F., Bodon, M., Szarowska, M., 2001. Molecular systematics of Hydrobiidae (Mollusca: Gastropoda: Rissooidea): testing monophyly and phylogenetic relationships. Proc. Acad. Nat. Sci. Phila. 151, 1–21.
- Wilson, A.B., Glaubrecht, M., Meyer, A., 2004. Ancient lakes as evolutionary reservoirs: evidence from the thalassoid gastropods of Lake Tanganyika. Proc. R. Soc. Lond. B 271, 529–536.
- Žbikowska, E., Žbikowska, J., 2005. Differences in shell shape of naturally infected *Lymnaea stagnalis* (L.) individuals as the effect of the activity of digenetic trematode larvae. J. Parasitol. 91, 1046–1051.