



NetBenefits® User Guide

To help you prepare for the upcoming University of Nebraska Retirement Plans Investment Option changes, use this guide to help you make investment elections for your Retirement Plan accounts at Fidelity.

This guide will help you navigate Fidelity NetBenefits® and how to:

- o Access your plan accounts online
- o Change your investment options for the 401(a), 457(b) and Pre-90 Basic Plans
- o Select your investment options for the new 403(b) Supplement Plan
- o Participate in the one-time transfer in-kind to BrokerageLink®

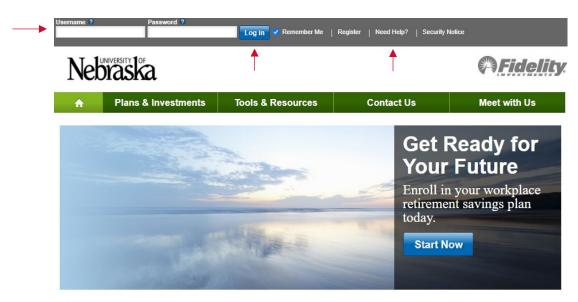
Fidelity is here to help!

If you need any assistance, please call the Fidelity Retirement Service Center at **800-343-0860** from 7:30 a.m. to 11 p.m. Monday through Friday.

HOW TO ACCESS YOUR PLAN ACCOUNTS

To access your University of Nebraska Retirement Plan accounts at Fidelity log on to Fidelity NetBenefits at **www.netbenefits.com/universityofnebraska**. You may also access your accounts by calling the Fidelity Retirement Service Center at **800-343-0860**, 7:30 a.m. to 11 p.m. Monday through Friday.

1. At the top of the page, enter your username and password and click *Log in*. If you have forgotten your password, click Need Help? and follow the prompts.



HOW TO CHANGE YOUR INVESTMENT OPTIONS

for the 401(a), 457(b) and 403(b) Pre-90 Basic Plans

Follow simple steps to change your investment options for the University of Nebraska 401(a) Basic Retirement Plan, 457(b) Deferred Compensation Plan and the Pre-90 Basic Retirement Plan.


You can also use these steps to make changes to the current 403(b) Supplement Plan, however the new investment lineup change does not apply to the plan. Please refer to the following section to select investments in the new 403(b) Supplemental Plan that will be effective November 8, 2022.

Any changes to your investment elections for future contributions will be effective for contributions received following your changes. Any exchanges to existing balances are effective as of the next market close (generally 3 p.m. Central time).

1. Log on to your account at www.netbenefits.com/universityofnebraska, enter your username and password at the top of the website, and click *Log in*.

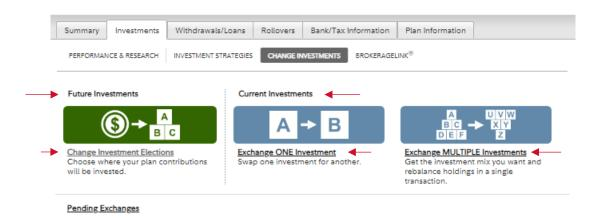


2. On the NetBenefits home page, from the Quick Links menu click *Change Investments* for the Plan in which you wish to make investment changes.



3. Choose the action you wish to take. Select *Change Investment Elections* to change how future contributions are directed. Select *Exchange ONE or MULTIPLE Investments* to move balances between investment options.

Please note, Changes to *Future Investments* and *Current Investments* are two separate elections. *Change Investment Elections* applies to only future contributions. *Exchanging Investments* applies to moving existing balances between investment options. If you change future investments, it will not affect existing balances and if you exchange balances, it will not affect future investments.



HOW TO SELECT YOUR INVESTMENT OPTIONS

for the new 403(b) Supplemental Plan

Follow simple steps to select your investment options for the new University of Nebraska 403(b) Supplemental Plan effective November 8, 2022. The elections you make in the new *Nov 2022 403B Plan* will be effective for contributions made on or after November 8, 2022. Until then, investment elections and account balances in the current 403(b) Supplemental Plan will continue to be directed according to your elections on file. The current 403(b) Supplemental Plan will not be affected by the investment lineup changes.

1. Log on to your account at www.netbenefits.com/universityofnebraska, enter your username and password at the top of the website, and click *Log in*.



2. On the NetBenefits home page, click *Enroll* for the NOV 2022 403B PLAN.



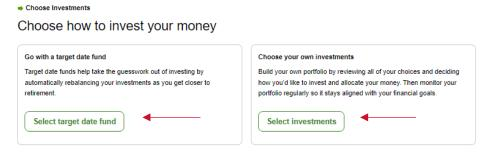
3. Click Begin to get started.

Let's get started

We'll help you understand your options and provide the information you need. You'll be able to change your elections at any time after you are enrolled in the plan.



4. Choose how you want your future contributions directed. Keep in mind, elections made in this Plan will be effective for contributions made on or after November 8, 2022. Follow the remaining steps for your elections.



HOW TO PARTICIPATE IN THE ONE-TIME TRANSFER IN-KIND

To BrokerageLink®

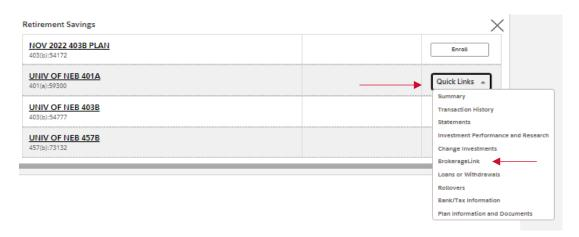
If you would like your mutual funds at Fidelity to be transferred in-kind to the same fund(s) within Fidelity BrokerageLink®, you must open a BrokerageLink account before October 7, 2022. Doing so will serve as your request to transfer all your mutual funds in-kind into the brokerage account. This offer is available to the 401(a) Basic Plan, 457(b) Deferred Compensation Plan and the Pre-90 Basic Plan.

You can open a BrokerageLink account online or by completing a paper form. For assistance establishing a BrokerageLink account online or via paper form, call the Fidelity Retirement Service Center at **800-343-0860**.

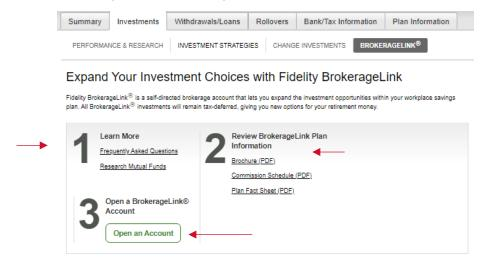
1. Log on to your account at www.netbenefits.com/universityofnebraska, enter your username and password at the top of the website, and click *Log in*. If you have forgotten your password, click on *Need Help?* and follow the prompts.



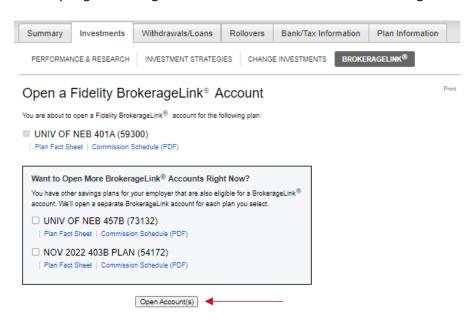
2. On the NetBenefits home page, from the Quick Links menu click *BrokerageLink* for the Plan in which you wish open a brokerage account.



3. Follow the three steps and then click Open an Account.



4. Select additional plans if you'd like to open a brokerage account for more than one plan. After you select *Open Account(s)* the account setup is complete and the new account number(s) will be provided directly on the screen. You will receive communications about the new account(s) and may begin receiving these communications while the Plan changes are still in process.



Please note, you should not "Fund the Account" if you want your balances to transfer in-kind. Select *Return to the Account Summary* page. Otherwise, you may choose to Fund the Account if you'd like to exchange investments from your standard plan lineup or start making contributions into the BrokerageLink account.

Screenshots are for illustrative purposes only.

Investing involves risk, including risk of loss.

BrokerageLink includes investments beyond those in your plan's lineup. You should compare investments and share classes that are available in your plan's lineup with those available through BrokerageLink and determine the available investment and share class that is appropriate for your situation. The plan fiduciary neither evaluates nor monitors the investments available through BrokerageLink. It is your responsibility to ensure that the investments you select are suitable for your situation, including your goals, time horizon, and risk tolerance.

Fidelity Brokerage Services LLC, Member NYSE, SIPC 900 Salem Street, Smithfield, RI 02917

© 2022 FMR LLC. All rights reserved. 1047126.1.0