Rhynchospora capillacea

Capillary Beaked-rush

Cyperaceae



Rhynchospora capillacea by Pat Deacon, 2022

Rhynchospora capillacea Rare Plant Profile

New Jersey Department of Environmental Protection State Parks, Forests & Historic Sites State Forest Fire Service & Forestry Office of Natural Lands Management New Jersey Natural Heritage Program

> 501 E. State St. PO Box 420 Trenton, NJ 08625-0420

Prepared by: Jill S. Dodds jsdodds@biostarassociates.com

May, 2023

For: New Jersey Department of Environmental Protection Office of Natural Lands Management New Jersey Natural Heritage Program natlands@dep.nj.gov

This report should be cited as follows: Dodds, Jill S. 2023. *Rhynchospora capillacea* Rare Plant Profile. New Jersey Department of Environmental Protection, State Parks, Forests & Historic Sites, State Forest Fire Service & Forestry, Office of Natural Lands Management, New Jersey Natural Heritage Program, Trenton, NJ. 17 pp.

Life History

Rhynchospora capillacea (Capillary Beaked-rush) is a tuft-forming sedge with thin (1.5 mm diameter) stoloniferous rhizomes. The wiry stems may be 10–40 cm tall. The leaves are bristle-like and less than 0.5 mm wide, rolling inward along the edges. The inflorescence consists of one or two (occasionally three) small clusters of spikelets at the top of the stem. The spikelets point upward so each cluster is less than 1 cm wide, and small bracts are present at the base of the clusters. The spindle-shaped spikelets of *R. capillacea* are brown and 6–7 mm in length. One or more of the lowest scales is empty, and only five or fewer scales per spikelet are fertile. The achenes are 1.5–2 mm long and half as wide, narrowing to stalk-like bases, and they are topped with slender, triangular tubercles 0.8–1.7 mm long. Six bristles surround the base of each achene, nearly reaching the top of the tubercle. In most plants the bristles have backwardpointing barbs but a smooth-bristled form can occur throughout the range of the species. (See Britton and Brown 1913, Gale 1944, Fernald 1950, Fassett 1957, Godfrey and Wooten 1981, Gleason and Cronquist 1991, Arsenault et al. 2013, Kral 2020). The blooming period of *Rhynchospora capillacea* begins in July and fruits may be present until late September or October (Hough 1983, Weakley et al. 2022).



Left: Illustration from Britton and Brown 1913, courtesy USDA NRCS 2023a. <u>Right</u>: Carl-Adam Wegenschimmel, 2020.

Rhynchospora capitellata is very similar to *R. capillacea* and it can sometimes grow in the same habitat. Unlike *Rhynchospora capillacea*, *R. capitellata* has flat leaves that are 1.5–3.5 mm

wide, denser more widely-spreading spikelet clusters, and achenes that are broader than half their length (Arsenault et al. 2013, Kral 2020, Weakley et al. 2022).

Pollinator Dynamics

Most species in the Cyperaceae are wind-pollinated but insect pollination has also been documented in several sedge genera, including *Rhynchospora*. Nearly all of the insect-pollinated sedges are also pollinated by wind (Goetghebeur 1998). Wind is the prevailing pollination mechanism for the majority of *Rhynchospora* species except for those in section *Dichromena*: The flowers of plants in that group have pale, leafy involucral bracts, white glumes, and sticky pollen and use insects as their primary means of cross-fertilization (Lucero et al. 2014). Some New Jersey *Rhynchospora* species, including *R. alba* and *R. pallida*, utilize a combination of insect and wind pollination. However, the floral morphology of *Rhynchospora capillacea*, exemplified by inconspicuous brown spikelets in small clusters, is indicative of wind pollination (da Costa et al. 2021).

Seed Dispersal and Establishment

Potential vectors of *Rhynchospora* seeds include both wind and water, and species with barbed bristles are also likely to be transported by animals via attachment to feathers or fur (Leck and Schütz 2005). Farnsworth and Ogurcak (2008) characterized *R. capillacea* as a wind-dispersed plant but Ferren et al. (2013) emphasized the role of the bristles in dispersing the species' achenes. *R. capillacea* seeds might sometimes be dispersed following consumption by birds or small mammals, as *Rhynchospora* achenes are known to occasionally be eaten by waterfowl (McAtee 1918, Mabbott 1920, Fassett 1957), and the small propagules could also be relocated by adherence to animals' muddy feet (Bryson and Carter 2008). The longevity of *R. capillacea* seeds has not been evaluated, but many other species in the genus are known to maintain seed banks (Leck and Schütz 2005).

Initial results from *Rhynchospora capillacea* seed germination trials conducted by the New England Wild Flower Society indicated that the seeds require a period of stratification before they can germinate (Cullina 2002). The sedge appears to establish most successfully on bare soil and it is generally an early successional species in the communities where it occurs (Seischab and Bernard 1985, Cullina 2002, Farnsworth and Ogurcak 2008). Many sedges are known to form mycorrhizal associations, including some species of *Rhynchospora* (Wang and Qiu 2006), although it is not clear whether that is the case for *R. capillacea*.

<u>Habitat</u>

Rhynchospora capillacea is a calciphile, growing almost exclusively over limestone or other calcareous substrates. Habitats where pH was measured were found to be slightly basic, with reported averages of 7.4 and 7.66 (Heibert et al. 1986, Altricher et al. 2018). Capillary Beaked-rush occurs at elevations ranging from1–1000 meters above sea level in wet habitats such as

bogs, fens, marshes, meadows, springs, and seeps. Some seepage areas are situated alongside rivers or streams, while others may be on dripping cliffs or wet ledges (Hough 1983, Orzell et al. 1985, Ogle 1989a, Jones and Jones 1990, Allison and Stevens 2001, Cullina 2002, Rhoads and Block 2007, Arsenault et al. 2013, Kral 2020, Weakley et al. 2022). In a North Dakota fen complex, *R. capillacea* was growing in floating mat communities that were characterized by short, fine-textured vegetation and standing water for most of the growing season (Altricher et al. 2018). One Virginia population was found in a site that had been heavily pastured (Ogle 1989b). All of New Jersey's extant populations are located in calcareous fens (Johnson and Walz 2013, NJNHP 2022).

Throughout its range there are a variety of communities where *Rhynchospora capillacea* has been noted as a characteristic or dominant species. At one spring-fed elevated bog in Indiana, *R. capillacea* was described as sod-forming due to its extremely dense growth around the springs, stream beds, and shallow pools (Starcs 1961). *R. capillacea* was also cited as a typical species of Indiana's interdunal pannes, which are ponded depressions in wet, calcareous sand situated on the lee side of lakeshore dunes (Homoya et al. 1985, Heibert et al. 1986). Lundholm and Larson (2003) identified *R. capillacea* as one of the dominant species in a limestone pavement alvar (a plant community on shallow soils over limestone bedrock) in southern Ontario, while a Texas community where the sedge was prevalent was labeled as a Sawgrass—Spikesedge—Beakrush/Whitetop—Black Bogrush—Aparejograss Herbaceous Vegetation Association (Singhurst et al. 2010).

In New Jersey, Capillary Beaked-rush is a significant component of Lakeshore Marl Fen (*Dasiphora fruticosa* ssp. *floribunda / Rhynchospora capillacea—Scleria verticillata* Shrub Herbaceous Vegetation Association), a community that is critically imperiled (S1) in the state. The sedge may also be found in the imperiled (S2) Northern Piedmont Rich Fen (*Morella pensylvanica—Dasiphora fruticosa* ssp. *floribunda / Carex sterilis—Carex flava* Shrub Herbaceous Vegetation Association), or in certain communities dominated by *Cladium mariscoides* such as the Twig-rush Seasonally Flooded Herbaceous Alliance (Breden et al. 2001).

Within the communities where *Rhynchospora capillacea* occurs, the sedge favors particular positions that suggest a high requirement for light and little tolerance for competition. The plants usually establish on open substrate or areas of microdisturbance, persisting only in sites with low-growing vegetation (Sorrie 1987, Nekola 1994, MANHESP 2019). At one Ohio site, Choesin and Boerner (2000) observed that *R. capillacea* was abundant on the open marl and had a lesser presence in the sedge meadow. In an Iowa fen, *R. capillacea* dominated the sedge mat, where the majority of plants were between 25–35 cm in height, but was a minor species in the outer border zone where most plants were considerably taller (Van Der Valk 1975).

Hydrologic gradient probably has a strong influence on microsite suitability. Heibert et al. (1986) noted that the *Rhynchospora capillacea* plants in the Indiana pannes grew in the zone between seasonal high and low water levels where they had to survive periodic inundation. A study by Janssens and Johnson (2001) documented the expansion of Capillary Beaked-rush in two communities following relatively minor changes in water levels. In a short sedge-*Triglochin* patterned fen where *R. capillacea* was already well established, the species expanded its range

when a lower water table opened up microsites that had previously been pools or pool margins covered by bryophytes. In a nearby *Scirpus pungens* fen, *R. capillacea* appeared after the site conditions became wetter. At the latter location, the authors were not certain whether the sedge had already been present in the seed bank or whether it had established from seeds that originated in the patterned fen.

Wetland Indicator Status

Rhynchospora capillacea is an obligate wetland species, meaning that it almost always occurs in wetlands (U. S. Army Corps of Engineers 2020).

USDA Plants Code (USDA, NRCS 2023b)

RHCA11

Coefficient of Conservatism (Walz et al. 2018)

CoC = 10. Criteria for a value of 9 to 10: Native with a narrow range of ecological tolerances, high fidelity to particular habitat conditions, and sensitive to anthropogenic disturbance (Faber-Langendoen 2018).

Distribution and Range

The global range of *Rhynchospora capillacea* includes portions of the United States and Canada (POWO 2023). The map in Figure 1 depicts the extent of *R. capillacea* in North America.

The USDA PLANTS Database (2023b) shows records of *Rhynchospora capillacea* in two New Jersey counties: Sussex and Warren (Figure 2). Records from Mid-Atlantic Herbaria (2023) indicated that specimens have also been collected in Atlantic, Burlington, Camden, Middlesex, and Monmouth counties. The data include historic observations and do not reflect the current distribution of the species.

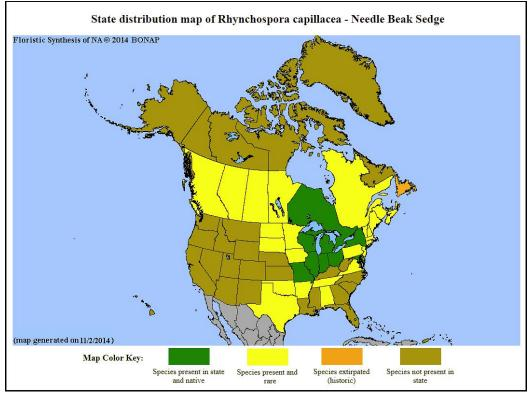


Figure 1. Distribution of R. capillacea in North America, adapted from BONAP (Kartesz 2015).

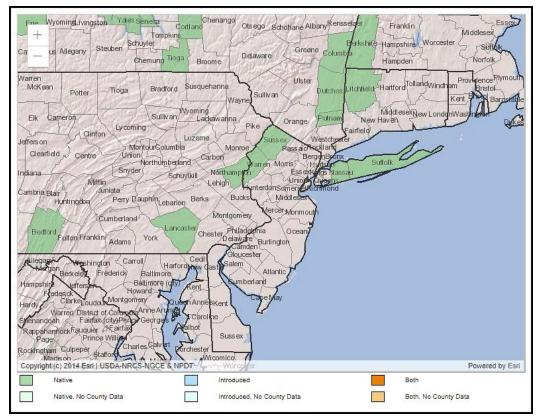


Figure 2. County records of R. capillacea in New Jersey and vicinity (USDA NRCS 2023b).

Conservation Status

Rhynchospora capillacea has a global rank of G4G5, meaning there is some uncertainty as to whether it should be considered apparently secure or secure. A G4 species has a fairly low risk of extinction or collapse due to an extensive range and/or many populations or occurrences, although there is some cause for concern as a result of local recent declines, threats, or other factors. A G5 species has a very low risk of extinction or collapse due to a very extensive range, abundant populations or occurrences, and little to no concern from declines or threats (NatureServe 2023). The map below (Figure 3) illustrates the conservation status of *R. capillacea* throughout its range. The sedge is vulnerable (moderate risk of extinction) in two provinces, imperiled (high risk of extinction) in three provinces and five states, critically imperiled (very high risk of extinction) in twelve states and two provinces, and possibly extirpated in Newfoundland. *R. capillacea* is apparently secure in New York and Ontario, and it has not been ranked in six states.

In North America, *Rhynchospora capillacea* has also been identified as a plant species of highest conservation priority for the North Atlantic region, which includes four Canadian provinces and twelve U. S. states. The species has a regional rank of R2 (imperiled), signifying a high risk of extinction (Frances 2017).

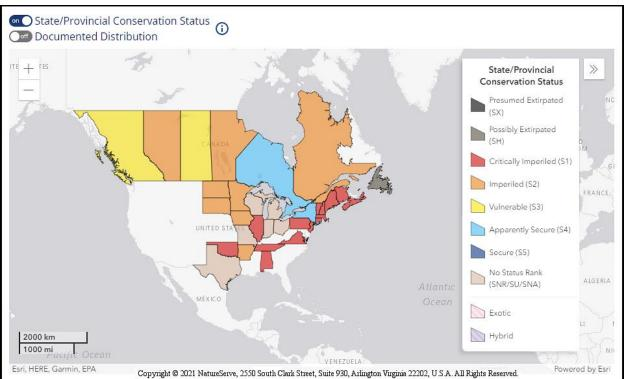


Figure 3. Conservation status of R. capillacea in North America (NatureServe 2023).

Rhynchospora capillacea is critically imperiled (S1) in New Jersey (NJNHP 2022). The rank usually signifies five or fewer occurrences in the state. A species with an S1 rank is typically either restricted to specialized habitats, geographically limited to a small area of the state, or significantly reduced in number from its previous status. *R. capillacea* is also listed as an

endangered species (E) in New Jersey, meaning that without intervention it has a high likelihood of extinction in the state. Although the presence of endangered flora may restrict development in certain communities such as wetlands or coastal habitats, being listed does not currently provide broad statewide protection for the plants. Additional regional status codes assigned to the sedge signify that the species is eligible for protection under the jurisdictions of the Highlands Preservation Area (HL) and the New Jersey Pinelands (LP) (NJNHP 2010).

Britton (1889) reported a single occurrence of *Rhynchospora capillacea* in New Jersey, and that population is still extant (NJNHP 2022). Nine additional occurrences are presently tracked in the Natural Heritage Database: Six extant or possibly so, one historical, and two extirpated. All of the tracked populations are located in either Sussex or Warren County. Both Taylor (1915) and Hough (1983) indicated that those were the only two counties where *R. capillacea* occurred, but sites in Burlington and Camden County were reported by Stone (1911). Stone's record, along with other reports of the species from central and southern counties (Mid-Atlantic Herbaria 2023), raises a question as to whether *R. capillacea* could establish in parts of New Jersey outside of the limestone district, which is mainly restricted to the northwestern counties (NJGWS 2016). A Cretaceous-era band of sand, silt and clay that stretches across the lower part of the state contains significant deposits of lime marl (Tedrow 2002), and in some places the soils are slightly alkaline (Wherry 1920). Calciphilic plants have also been known to establish on calcium-rich anthropogenic habitats such as coastal shell middens (Eleuterius and Otvos 1979, McAvoy and Harrison 2012). It is equally possible that some of the old reports of *R. capillacea* in New Jersey were based on misidentified specimens.

Threats

Loss of habitat and curtailment of the natural disturbance regimes that deter succession are the primary threats to *Rhynchospora capillacea* throughout its range (Cullina 2002, MANHESP 2019). The fen communities favored by Capillary Beaked-rush are relatively rare in New Jersey and they face an assortment of threats as a result of regional development, overbrowsing, and natural succession. Activities on adjacent land, or even at other locations in the watershed, can result in changes to hydrology or water quality that make the sites more accessible to native and non-native plant species that would not otherwise be able to establish there. The sensitive habitats can also be damaged by impacts from all-terrain vehicles or foot traffic (Moore et al. 1989, Johnson and Walz 2013).

A former New Jersey population of *Rhynchospora capillacea* was eradicated by the construction of a dam that left the site permanently flooded (Breden et al. 2006), and two other populations currently face possible impacts from offsite activities—one due a nearby housing development and one because of an agricultural field (NJNHP 2022). At two locations direct damage from deer trails and/or foot traffic was noted as a concern (NJNHP 2022). However, while trampling may harm individual plants, such small-scale disturbances could benefit the population as a whole by creating bare soil where *R. capillacea* can regenerate (Seischab and Bernard 1985).

Because *Rhynchospora capillacea* requires open space to establish and is seldom found growing amongst taller plants it is thought to be a poor competitor. During a study of an Iowa fen complex, Van Der Valk (1976) observed a difference in the height of *R. capillacea* plants growing in two different vegetation zones. The beaked-rush was dominant on a sedge mat where growing conditions appeared to be harsh in comparison to other zones in the complex, but had a reduced presence in the border zone where growing conditions seemed to be more favorable. However, *R. capillacea* plants growing in the border zone had an average height of 30 cm while those on the sedge mat had an average height of 17cm. The author attributed the greater abundance of *R. capillacea* in the less favorable habitat to the presence of fewer competitors. In New Jersey fens, *R. capillacea* can face competition from both native and non-indigenous species. Loss of habitat due to the encroachment of woody plants was noted at two sites. The spread of invasives, particularly *Lythrum salicaria, Carlina vulgaris*, and *Phragmites australis* ssp. *australis*, has been identified as a threat to multiple occurrences (NJNHP 2022).

Heavy deer browsing has been reported in two New Jersey fens supporting *Rhynchospora capillacea* (NJHP 2022), although the extent of its impact on the sedge was not clear. The rhizomatous plants might be able to recover from occasional browsing but frequent incidents could deplete their belowground resources, and at certain times of year herbivory could prevent completion of the reproductive cycle.

More than two dozen kinds of smut fungi are known to occur on *Rhynchospora* species and infections can prevent the development of flowers or fruits (Vánky 2010). There does not appear to be any documentation of a smut fungus on *R. capillacea*, and no other reports of disease in the species were found.

Some New Jersey populations of *Rhynchospora capillacea* are already facing multiple threats, and the problem could be exacerbated by climate change. Shifting climactic conditions in New Jersey are resulting in higher temperatures, more frequent and intense precipitation events, and increasing periods of drought (Hill et al. 2020). An assessment of the potential effects of climate change on *R. capillacea* concluded that the species was moderately vulnerable in the state (Ring et al. 2013). New Jersey's fens are highly vulnerable to climate change at the community level because changing weather patterns can alter natural hydrologic regimes, making the habitats become less suitable for specialist species and more susceptible to generalist or invasive species (Johnson and Walz 2013).

Management Summary and Recommendations

Calcareous fens are fragile communities in need of protection, particularly in New Jersey's highly urbanized landscape. Conservation of fen habitats in the state would benefit *Rhynchospora capillacea* as well as a number of other rare plant species. Efforts might include land preservation, the establishment of buffers to maintain stable hydrology and water quality, and site-specific management planning for the control of succession and invasive species.

Seven presumably extant populations of *Rhynchospora capillacea* are tracked in New Jersey but several of the occurrences have not been observed for many years, including one where close

monitoring of succession was recommended more than three decades ago. At three sites that were visited more recently an urgent need for the control of invasive plants was identified. Although *R. capillacea* has been characterized as an early successional species, established populations can persist for a long time when habitat conditions remain favorable—as evidenced by the fact that hundreds of plants were observed just a short time ago at a location where the beaked-rush was first collected in 1884 (NJNHP 2022). It might be prudent to select a few of the more exemplary occurrences for an investment of limited management resources.

Much of the current understanding regarding the sedge's habitat requirements and community interactions is based on anecdotal evidence rather than formal studies. There are several areas where additional data could inform more effective planning for long-term management of *Rhynchospora capillacea* populations: Some examples include seed banking capacity, mycorrhizal relationships, or herbivory impacts. It would also be interesting to know whether *R. capillacea* can colonize other calcium-rich environments in New Jersey outside of the northwestern counties.

Synonyms

The accepted botanical name of the species is *Rhynchospora capillacea* Torr. Orthographic variants, synonyms, and common names are listed below (ITIS 2021, POWO 2023, USDA NRCS 2023b).

Botanical Synonyms

Rhynchospora capillacea var. leviseta E. J. Hill ex A. Gray Rhynchospora capillacea f. leviseta (E. J. Hill ex A. Gray) Fernald Rhynchospora setacea MacMill. Rhynchospora smallii Britton Phaeocephalum capillaceum (Torr.) Farw. Phaeocephalum capillaceum var. levisetum Farw.

Common Names

Capillary Beaked-rush Horned Beakrush Needle Beak Sedge

References

Allison, James R. and Timothy E. Stevens. 2001. Vascular flora of Ketona dolomite outcrops in Bibb County, Alabama. Castanea 66(1/2): 154–205.

Altrichter, K. M., E. S. DeKeyser, B. Kobiela, and C. L. M. Hargiss. 2018. A comparison of five wetland communities in a North Dakota fen complex. Natural Areas Journal 38(4): 275–285.

Arsenault Matt, Glen H. Mittelhauser, Don Cameron, Alison C. Dibble, Arthur Haines, Sally C. Rooney, and Jill E. Weber. 2013. Sedges of Maine: A Field Guide to Cyperaceae. University of Maine Press, Orono, ME. 712 pp.

Breden, Thomas F., Yvette R. Alger, Kathleen Strakosch Walz, and Andrew G. Windisch. 2001. Classification of Vegetation Communities of New Jersey: Second iteration. Association for Biodiversity Information and New Jersey Natural Heritage Program, Office of Natural Lands Management, Division of Parks and Forestry, NJ Department of Environmental Protection, Trenton, NJ. 230 pp.

Breden, T. F., J. M. Hartman, M. Anzelone and J. F. Kelly. 2006. Endangered Plant Species Populations in New Jersey: Health and Threats. New Jersey Department of Environmental Protection, Division of Parks and Forestry, Office of Natural Lands Management, Natural Heritage Program, Trenton, NJ. 198 pp.

Britton, N. L. 1889. Catalogue of plants found in New Jersey. Geological Survey of New Jersey, Final report of the State Geologist 2: 27–642.

Britton, N. L. and A. Brown. 1913. An Illustrated Flora of the Northern United States and Canada in three volumes: Volume I (Ferns to Buckwheat). Second Edition. Reissued (unabridged and unaltered) in 1970 by Dover Publications, New York, NY. 680 pp.

Bryson, Charles T. and Richard Carter. 2008. The significance of Cyperaceae as weeds. In Robert Francis Cox Naczi, Bruce Austin Ford, et al. (eds). Sedges: Uses, Diversity and Systematics of the Cyperaceae. Missouri Botanical Garden Press, St. Louis, MO. Available at https://www.researchgate.net/profile/Richard-Carter-15/publication/43280564 The significance of Cyperaceae as weeds/links/5491ad530cf2f3c6657b7141/The-significance-of-Cyperaceae-as-weeds.pdf

Choesin, Devi N. and R. E. J. Boerner. 2000. Vegetation and ground water alkalinity of Betsch Fen, a remnant periglacial fen in south central Ohio. Castanea 65(3): 193–206.

Cullina, Melissa Dow. 2002. *Rhynchospora capillacea* Torr., Capillary Beak Rush. Conservation and Research Plan prepared for the New England Wild Flower Society, Framingham, MA. Available at <u>http://www.newfs.org</u>

da Costa, Ana Carolina Galindo, William Wayt Thomas, Artur Campos D. Maia, Daniela Maria do Amaral Ferraz Navarro, Paulo Milet-Pinheiro, and Isabel Cristina Machado. 2021. A continuum of conspicuousness, floral signals, and pollination systems in *Rhynchospora* (Cyperaceae): Evidence of ambophily and entomophily in a mostly anemophilous family. Annals of the Missouri Botanical Garden 106(1): 372–391.

Deacon, Pat. 2022. Cover photo of *Rhynchospora capillacea* from Ontario. Shared via iNaturalist at <u>https://www.inaturalist.org/observations/133859893</u>, licensed by <u>https://creativecommons.org/licenses/by-nc/4.0/</u>

Eleuterius, Lionel N. and Ervin G. Otvos, Jr. 1979. Floristic and geologic aspects of Indian middens in salt marshes of Hancock County, Mississippi. SIDA 8(1): 102–112.

Faber-Langendoen, D. 2018. Northeast Regional Floristic Quality Assessment Tools for Wetland Assessments. NatureServe, Arlington, VA. 52 pp.

Farnsworth, Elizabeth J. and Danielle E. Ogurcak. 2008. Functional groups of rare plants differ in levels of imperilment. American Journal of Botany 95(8): 943–953.

Fassett, Norman C. 1957. A Manual of Aquatic Plants. Second Edition. University of Wisconsin Press, Madison, WI. 405 pp.

Fernald, M. L. 1950. Gray's Manual of Botany. Dioscorides Press, Portland, OR. 1632 pp.

Ferren, Wayne R. Jr., G. Russell Juelg, and William Olson. 2013. Rare plants of the New Jersey Pine Barrens: New insights into a unique botanical heritage. New Jersey Flora Project, Chrysler Herbarium, Rutgers University, New Brunswick, NJ. 16 pp.

Frances, Anne (Principal Investigator). 2017. Prioritization and Conservation Status of Rare Plants in the North Atlantic - Final Report. Report prepared for NatureServe by the North Atlantic Landscape Conservation Cooperative, Hadley, MA. Available at <u>https://www.natureserve.org/publications/prioritization-and-conservation-status-rare-plantsnorth-atlantic-final-report</u>

Gale, Shirley. 1944. *Rhynchospora*, section *Eurhynchospora*, in Canada, the United States, and the West Indies. Rhodora 46(544): 89–134.

Gleason, H. A. and A. Cronquist. 1991. Manual of Vascular Plants of Northeastern United States and Adjacent Canada. Second Edition. The New York Botanical Garden, Bronx, NY. 910 pp.

Godfrey, R. K. and J. W. Wooten. 1981. Aquatic and Wetland Plants of Southeastern United States: Monocotyledons. The University of Georgia Press, Athens, GA. 728 pp.

Goetghebeur, P. 1998. Cyperaceae. In Klaus Kubitzki and T. Stuzel (eds). The Families and Genera of Vascular Plants, Volume 4: Flowering Plants, Monocotyledons: Alismatanae and Commelinanae (Except Gramineae). Springer-Verlag, Berlin. 521 pp.

Heibert, Ronald D., Douglas A. Wilcox, and Noel B. Pavlovic. 1986. Vegetation patterns in and among pannes (calcareous intradunal ponds) at the Indiana Dunes National Lakeshore, Indiana. American Midland Naturalist 116(2): 276–281.

Hill, Rebecca, Megan M. Rutkowski, Lori A. Lester, Heather Genievich, and Nicholas A. Procopio (eds.). 2020. New Jersey Scientific Report on Climate Change, Version 1.0. New Jersey Department of Environmental Protection, Trenton, NJ. 184 pp.

Homoya, Michael A., D. Brian Abrell, James R. Aldrich, and Thomas W. Post. 1985. The natural regions of Indiana. Indiana Natural Heritage Program, Indiana Department of Natural

Resources, Indianapolis, IN. Available at <u>http://journals.iupui.edu/index.php/ias/article/view/8352</u>

Hough, Mary Y. 1983. New Jersey Wild Plants. Harmony Press, Harmony, NJ. 414 pp.

ITIS (Integrated Taxonomic Information System). Accessed November 13, 2021 at <u>http://www.itis.gov</u>

Janssens, Joannes A. and Teresa A. Johnson. 2001. Status report on the vegetation of the Sioux Nation fen complex, Yellow Medicine County, Minnesota: Year 2000. Report to the Minnesota Department of Natural Resources, Division of Waters. 32 pp.

Johnson, Elizabeth A. and Kathleen Strakosch Walz. 2013. Integrated Management Guidelines for Four Habitats and Associated State Endangered Plants and Wildlife Species of Greatest Conservation Need in the Skylands and Pinelands Landscape Conservation Zones of the New Jersey State Wildlife Action Plan. Report prepared for NatureServe #DDCF-0F-001a, Arlington, VA. 140 pp.

Jones, Stanley D. and Gretchen D. Jones. 1990. *Rhynchospora capillacea* (Cyperaceae), new to Texas. SIDA, Contributions to Botany 14(1): 134–135.

Kartesz, J. T. 2015. The Biota of North America Program (BONAP). Taxonomic Data Center. (http://www.bonap.net/tdc). Chapel Hill, NC. [Maps generated from Kartesz, J. T. 2015. Floristic Synthesis of North America, Version 1.0. Biota of North America Program (BONAP) (in press)].

Kral, Robert. Page updated November 5, 2020. *Rhynchospora capillacea* Torrey. In: Flora of North America Editorial Committee, eds. 1993+. Flora of North America North of Mexico [Online]. 22+ vols. New York and Oxford. Accessed May 2, 2023 at http://floranorthamerica.org/Rhynchospora_capillacea

Leck, M. A. and W. Schütz. 2005. Regeneration of Cyperaceae, with particular reference to seed ecology and seed banks. Perspectives in Plant Ecology, Evolution and Systematics 7: 95–133.

Lucero, Leandro E., Abelardo C. Vegetti, and Renata Reinheimer. 2014. Evolution and development of the spikelet and flower of *Rhynchospora* (Cyperaceae). International Journal of Plant Science 175(2): 186–201.

Lundholm, Jeremy T. and Douglas W. Larson. 2003. Relationships between spatial environmental heterogeneity and plant species diversity on a limestone pavement. Ecography 26: 715–722.

Mabbott, Douglas C. 1920. Food Habits of Seven Species of American Shoal-water Ducks. United States Department of Agriculture Bulletin No. 862. 67 pp.

MANHESP (Massachusetts Natural Heritage and Endangered Species Program). 2019. *Rhynchospora capillacea*. Species profile available at <u>https://www.mass.gov/doc/capillary-beaksedge/download</u>

McAtee, W. L. 1918. Food Habits of the Mallard Ducks of the United States. United States Department of Agriculture Bulletin No. 70. 36 pp.

McAvoy, W. A. and J. W. Harrison. 2012. Plant community classification and the flora of Native American shell-middens on the Delmarva Peninsula. Maryland Naturalist 52: 1–34.

Mid-Atlantic Herbaria. 2023. <u>https://midatlanticherbaria.org/portal/index.php</u>. Accessed on May 2, 2023.

Moore, Dwayne R. J., Paul A. Keddy, Connie L. Gaudet, and Irene C. Wisheu. 1989. Conservation of wetlands: Do infertile wetlands deserve a higher priority? Biological Conservation 47: 203–217.

NatureServe. 2023. NatureServe Explorer [web application]. NatureServe, Arlington, VA. Accessed May 2, 2023 at <u>https://explorer.natureserve.org/</u>

Nekola, J. C. 1994. The environment and vascular flora of northeastern Iowa fen communities. Rhodora 96: 121–169.

NJGWS (New Jersey Geological and Water Survey). 2016. Bedrock geologic map of New Jersey. N. J. Department of Environmental Protection. Available at https://www.state.nj.us/dep/njgs/enviroed/freedwn/psnjmap.pdf

NJNHP (New Jersey Natural Heritage Program). 2010. Special Plants of NJ - Appendix I - Categories & Definitions. Site updated March 22, 2010. Available at <u>https://nj.gov/dep/parksandforests/natural/docs/nhpcodes_2010.pdf</u>

NJNHP (New Jersey Natural Heritage Program). 2022. Biotics 5 Database. NatureServe, Arlington, VA. Accessed February 1, 2022.

Ogle, Douglas W. 1989a. Barns Chapel Swamp: An unusual Arbor-vitae (*Thuja occidentalis* L.) site in Washington County, Virginia. Castanea 54(3): 200–202.

Ogle, Douglas W. 1989b. Rare vascular plants of the Clinch River Gorge Area in Russell County, Virginia. Castanea 54(2): 105–110.

Orzell, Steve L., Edwin L. Bridges, and S. Lance Peacock. 1985. Additions and noteworthy vascular plants from Arkansas, with some ecological notes. SIDA, Contributions to Botany 11(2): 226–231.

POWO. 2023. Plants of the World Online. Facilitated by the Royal Botanic Gardens, Kew. Accessed May 2, 2023 at <u>http://www.plantsoftheworldonline.org/</u>

Rhoads, Ann Fowler and Timothy A. Block. 2007. The Plants of Pennsylvania. University of Pennsylvania Press, Philadelphia, PA. 1042 pp.

Ring, Richard M., Elizabeth A. Spencer, and Kathleen Strakosch Walz. 2013. Vulnerability of 70 Plant Species of Greatest Conservation Need to Climate Change in New Jersey. New York Natural Heritage Program, Albany, NY and New Jersey Natural Heritage Program, Department of Environmental Protection, Office of Natural Lands Management, Trenton, NJ, for NatureServe #DDCF-0F-001a, Arlington, VA. 38 pp.

Seischab, Franz K. and John M. Bernard. 1985. Early plant succession on marl beds in the Byron-Bergen Swamp. Bartonia 51: 58–64.

Singhurst, Jason R., Laura L. Hansen, Jeffrey N. Mink, Bill Armstrong, Donnie Frels, Jr., and Walter C. Holmes. 2010. The vascular flora of Kerr Wildlife Management Area, Kerr County, Texas. Journal of the Botanical Resource Institute of Texas 4(1): 497–521.

Sorrie, B. A. 1987. Notes on the rare flora of Massachusetts. Rhodora 89: 113–196.

Starcs, Helene. 1961. Notes on vascular plants of the Cabin Creek raised bog. Journal of the Indiana Academy of Science 71: 302–304.

Stone, Witmer. 1911. The Plants of Southern New Jersey. Quarterman Publications, Boston, MA. 828 pp.

Taylor, Norman. 1915. Flora of the vicinity of New York - A contribution to plant geography. Memoirs of the New York Botanical Garden 5: 1–683.

Tedrow, J. C. F. 2002. Greensand and Greensand Soils of New Jersey: A Review. Rutgers University Cooperative Extension, New Brunswick, NJ. 39 pp.

U. S. Army Corps of Engineers. 2020. National Wetland Plant List, version 3.5. <u>https://cwbi-app.sec.usace.army.mil/nwpl_static/v34/home/home.html</u> U. S. Army Corps of Engineers Research and Development Center, Cold Regions Research and Engineering Laboratory, Hanover, NH.

USDA, NRCS (U. S. Dept. of Agriculture, Natural Resources Conservation Service). 2023a. *Rhynchospora capillacea* illustration from Britton, N. L. and A. Brown, 1913, An illustrated flora of the northern United States, Canada and the British Possessions, 3 vols., Kentucky Native Plant Society, New York, Scanned By Omnitek Inc. Image courtesy of The PLANTS Database (<u>http://plants.usda.gov</u>). National Plant Data Team, Greensboro, NC.

USDA, NRCS (U. S. Dept. of Agriculture, Natural Resources Conservation Service). 2023b. PLANTS profile for *Rhynchospora capillacea* (Needle Beaksedge). The PLANTS Database, National Plant Data Team, Greensboro, NC. Accessed May 2, 2023 at <u>http://plants.usda.gov</u>

Van Der Valk, A. G. 1975. Floristic composition and structure of fen communities in northwest Iowa. Proceedings of the Iowa Academy of Science 82(10): 113–118.

Van Der Valk, A. G. 1976. Zonation, competitive displacement and standing crop of northwest Iowa fen communities. Proceedings of the Iowa Academy of Science 83(4): 51–54.

Vánky, Kálmán. 2010. The smut fungi (*Ustilaginomycotina*) of *Rhynchospora* (Cyperaceae). Mycologia Balcanica 7: 93–104.

Walz, Kathleen S., Linda Kelly, Karl Anderson and Jason L. Hafstad. 2018. Floristic Quality Assessment Index for Vascular Plants of New Jersey: Coefficient of Conservativism (CoC) Values for Species and Genera. New Jersey Department of Environmental Protection, New Jersey Forest Service, Office of Natural Lands Management, Trenton, NJ. Submitted to United States Environmental Protection Agency, Region 2, for State Wetlands Protection Development Grant, Section 104(B)(3); CFDA No. 66.461, CD97225809.

Wang, B., and Y. L. Qiu. 2006. Phylogenetic distribution and evolution of mycorrhizas in land plants. Mycorrhiza 16(5): 299–363.

Weakley, A. S. and Southeastern Flora Team. 2022. Flora of the Southeastern United States. University of North Carolina Herbarium, North Carolina Botanical Garden, Chapel Hill, NC. 2022 pp.

Wegenschimmel, Carl-Adam. 2020. Photo of *Rhynchospora capillacea* from Ontario. Shared via iNaturalist at <u>https://www.inaturalist.org/observations/55325745</u>, licensed by <u>https://creativecommons.org/licenses/by-nc/4.0/</u>

Wherry, Edgar T. 1920. Observations on the soil acidity of Ericaceae and associated plants in the middle Atlantic states. Proceedings of the Academy of Natural Sciences of Philadelphia 72(1): 84–111.