

Lophozia lantratovae Bakalin new to northern Europe

Authors: Söderström, Lars, Hassel, Kristian, and Prestø, Tommy

Source: Lindbergia, 2022(1)

Published By: Dutch Bryological and Lichenological Society and Nordic

Bryological Society

URL: https://doi.org/10.25227/linbg.01167

BioOne Complete (complete.BioOne.org) is a full-text database of 200 subscribed and open-access titles in the biological, ecological, and environmental sciences published by nonprofit societies, associations, museums, institutions, and presses.

Your use of this PDF, the BioOne Complete website, and all posted and associated content indicates your acceptance of BioOne's Terms of Use, available at www.bioone.org/terms-of-use.

Usage of BioOne Complete content is strictly limited to personal, educational, and non - commercial use. Commercial inquiries or rights and permissions requests should be directed to the individual publisher as copyright holder.

BioOne sees sustainable scholarly publishing as an inherently collaborative enterprise connecting authors, nonprofit publishers, academic institutions, research libraries, and research funders in the common goal of maximizing access to critical research.

Subject Editor and Editor-in-Chief: Nils Cronberg Accepted 14 September 2022

Lophozia lantratovae Bakalin new to northern Europe

Lars Söderström, Kristian Hassel and Tommy Prestø

L. Söderström (https://orcid.org/0000-0002-9315-4978), Dept of Biology, Norwegian Univ. of Science and Technology, Trondheim, Norway. – K. Hassel (https://orcid.org/0000-0002-1906-8166)

⟨ (kristian.hassel@ntnu.no) and T. Prestø (https://orcid.org/0000-0003-3770-6296), NTNU Univ. Museum, Norwegian Univ. of Science and Technology, Trondheim, Norway.

Lophozia lantratrovae is reported for the first time from Europe outside northern Caucasus. It is found in several places in central Norway, in wet places in pre- to subalpine areas.

Keywords: Lophozia, new record, Norway

Lophozia lantratovae Bakalin was described by Bakalin (2003) from Yakutia in Siberia and later shown to be widespread in Siberia and Russian Far East and also reported from China (Jilin, Sichuan, Yunnan) and Korea (Choi et al. 2021). It is also shown to be fairly common in Caucasus, reported both from Georgia (Bakalin and Tigishvili 2013) and on the northern, European, side in Russian Karachevo-Cherkess (Konstantinova and Savchenko 2008) and North Ossetia (Konstantinova et al. 2021; Fig. 4). It is thus expected to occur in more places in Europe. In the original description of the species the name was spelled as Lophozia 'lantratoviae' but as it is named after a female (A. S. Lantratrova) the spelling must be corrected to Lophozia lantratrovae (cf. ICN Art. 60.8, Turland et al. 2018; A. Hagborg, pers. comm.).

On a field excursion to Trollheimen in central Norway, specimens that seemed to be *Lophoziopsis longidens* (Lindb.) Konstant. et Vilnet were found growing in an uncommon habitat, epiphytic among other bryophytes on mountain birches in mire landscapes at altitudes of 700–900 m a.s.l. Under microscope it was seen that those specimens had biconcentric oil bodies, a character not known in *Lophoziopsis longidens*. The only known *Lophozia*-like taxon with red to brown gemmae that should have biconcentric oil bodies is *Lophozia lantratrovae* which thus was confirmed as new to Norway and the whole Europe outside the northern slope of Caucasus.

Molecular studies places *Lophozia lantratrovae* in a clade with *Lophozia ascendens* (Warnst.) R.M. Schust. and the recently

This work is licensed under the terms of a Creative Commons Attribution 4.0 International License (CC-BY) http://creativecommons.org/licenses/by/4.0/. The license permits use, distribution and reproduction in any medium, provided the original work is properly cited.

described *Lophozia svalbardensis* Konstant., Vilnet et Mamontov (Bakalin and Vilnet 2019, Konstantinova et al. 2020).

Description

A full description of the species is found in Bakalin (2003). Lophozia lantratrovae is characterized by reddish-brown to brownish gemmae (colorless when immature; Fig. 1) and leaf cells with a high proportion of biconcentric oil bodies (Fig. 2). It may be confused with Lophoziopsis longidens but mature gemmae of the latter are bright gemmae (when fresh) and the leaves are rectangular. The upper leaves of Lophozia lantratrovae are often also rectangular but become more ovate further down the shoot Fig. 3).

Lophozia lantratrovae can also resemble Barbilophozia sudetica (Nees ex Huebener) L.Söderstr., De Roo et Hedd. in coloration of gemmae but differs in oil bodies and the absence of the rusty-brown shoots characteristic of the latter. Barbilophozia sudetica has also frequently small to moderately sized underleaves, which are totally lacking in Lophozia lantratrovae.

In old herbarium material of *Lophoziopsis longidens* the gemmae also often turn brownish and can be difficult to separate from *Lophozia lantratrovae*. However, after re-wetting samples, the gemmae of the two taxa often regain their coloration. Additional characters to separate them are the rectangular leaves in *Lophoziopsis longidens* while the leaves in *Lophozia lantratrovae* (at least a bit down the shoot), is more ovate. Perianth mouth in *Lophoziopsis longidens* is also ciliate while it is dentate in *Lophozia lantratrovae*.

Occurrence in Norway

In Norway, Lophozia lantratrovae is found in boreal mixed forests at mid-altitude, epiphytic in cushions on mainly



Figure 1. Lophozia lantratovae growing on a boulder in mixed mountain birch forest.

birches in moist to wet areas, often together with species like *Lophozia silvicola* H.Buch, *Ptilidium pulcherrimum* (Weber) Vain. and *Dicranum montanum* Hedw. We have seen material from 310 to 730 m a.s.l.

The species is confirmed from Møre og Romsdal and Sør-Trøndelag provinces although examination of older herbarium material and further field studies certainly will expand its distribution area. Examined material where biconcentric oil bodies are found as follows (Fig. 4).

Norway, Møre og Romsdal, Rindal, Fossdalen, E of Trøsetra, S of Tuva, 430 m a.s.l. (63°09′44″N, 9°16′19″E), base of large *Betula pubescens*, partly dead, in moist forest dominated by small ferns, 2020.07.28 T. Prestø, det. L. Söderström (TRH B-112694).

Norway, Sør-Trøndelag, Storlidalen, Ångardslia, W of Sandåa, 600 m a.s.l. (62°39′52″N, 9°10′50″E), on stem of large, standing, dead *Betula pubescens* in moist tall-herb forest, 2020.08.07 T. Prestø, det. L. Söderström (TRH B-112693).

Norway, Sør-Trøndelag, Oppdal, Storlidalen, Sandøyvegen, 601 m a.s.l. (62°39′41″N, 9°12′27″E), base of *Betula pubescens*, 2020.07.21 L. Söderström, det. L. Söderström (herb. LS).

Norway, Sør-Trøndelag, Oppdal, E of Gravbekken, 730 m a.s.l. (62°42′30″N, 9°22′58″E), base of *Betula pubescens* log, 2020.08.06 K. Hassel, det. K. Hassel (TRH B-112600).

Norway, Sør-Trøndelag, Trondheim, Kongsliin Nature Reserve, 310 m a.s.l. (63°16′45″N, 10°36′13″E), on stand-

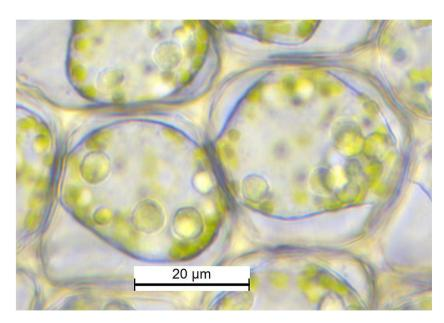


Figure 2. Oil bodies of Lophozia lantratovae (TRH B-112600).




Figure 3. Lophozia lantratovae shoot with leaves below shoot apex (TRH B-112600).

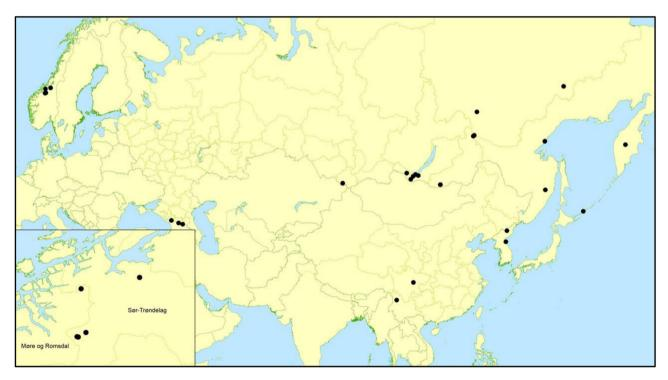


Figure 4. Confirmed distribution of *Lophozia lantratovae* globally and in central Norway (inset map).

ing, dead *Betula pubescens*, 35 cm dbh in *Picea abies*-dominated *Vaccinium myrtillus* forest., 2021.08.21 T. Prestø, det. T. Prestø (TRH B-116253).

Acknowledgements – We thank Anders Hagborg, Chicago, for comments on the spelling of the specific epithet. The first specimens were found during field work of the project 'Alpine Bryophytes 22-19' funded by the Norwegian Species Initiative.

References

Bakalin, V. A. 2003. Notes on *Lophozia*. IV. Some new taxa of *Lophozia* sensu stricto. – Ann. Bot. Fenn. 40: 47–52.

Bakalin, V. A. and Tigishvili, K. 2013. Notes of *Lophozia*. VII. On the distribution of some species of *Lophozia* in Georgia (Caucasus). – Arctoa 22: 121–123.

Bakalin, V. A. and Vilnet, A. 2019. *Lophozia fuscovirens* sp. nov. (Lophoziaceae, Marchantiophyta): the second taxon with brown gemmae within *Lophozia* s.s. – Nord. J. Bot. 2019: e02294.

- Choi, S. S., Bakalin, V. and Park, S. J. 2021. Integrated continental mainland and island in temperate East Asia: liverworts and hornworts of the Korean Peninsula – PhytoKeys 176: 131–226.
- Konstantinova, N. A. and Savchenko, A. N. 2008. Additions to the hepatic flora of the Russian part of Caucasus. – J. Bryol. 30: 306–308.
- Konstantinova, N. A., Vilnet, A. and Mamontov, Y. S. 2020. A new species of the genus *Lophozia* (Lophoziaceae) from the Svalbard Archipelago. Arctoa 29: 124–134.
- Konstantinova, N. A., Vilnet, A. A. and Rumyantseva, A. V. 2021. Contribution to the liverwort flora of the Republic of North Ossetia (North Caucasus). – Arctoa 30: 71–78.
- Turland, N. J., Wiersema, J. H., Barrie, F. R. et al. (eds) 2018. International Code of Nomenclature for algae, fungi and plants (Shenzhen Code), adopted by the Nineteenth International Botanical Congress Shenzhen, China, July 2017. Regnum Vegetabile 159. – Koeltz Botanical Books, pp. 1–254.