Aeronautical Engineering A Continuing Bibliography with Indexes NASA SP-7037 (107) March 1979

# CASE FILE COPY

National Aeronautics and Space Administration

Aeronautical Engineering Aer nautical E Ae ngin 2 AY 21 9 Ineel 501 1 <u>Ae</u> ee neer rginee

#### ACCESSION NUMBER RANGES

Accession numbers cited in this Supplement fall within the following ranges.

STAR (N-10000 Series) N79-11995 – N79-13996 IAA (A-10000 Series) A79-12977 – A79-16980

This bibliography was prepared by the NASA Scientific and Technical Information Facility operated for the National Aeronautics and Space Administration by Informatics Information Systems Company.

0

## AERONAUTICAL ENGINEERING

### A Continuing Bibliography

### **Supplement 107**

A selection of annotated references to unclassified reports and journal articles that were introduced into the NASA scientific and technical information system and announced in February 1979 in

- Scientific and Technical Aerospace Reports (STAR)
- International Aerospace Abstracts (IAA)

This Supplement is available from the National Technical Information Service (NTIS), Springfield, Virginia 22161, at the price code EO2 (\$4.75 domestic, \$9 50 foreign)

~

## **INTRODUCTION**

Under the terms of an interagency agreement with the Federal Aviation Administration this publication has been prepared by the National Aeronautics and Space Administration for the joint use of both agencies and the scientific and technical community concerned with the field of aeronautical engineering The first issue of this bibliography was published in September 1970 and the first supplement in January 1971 Since that time, monthly supplements have been issued

This supplement to Aeronautical Engineering -- A Continuing Bibliography (NASA SP-7037) lists 439 reports, journal articles, and other documents originally announced in February 1979 in Scientific and Technical Aerospace Reports (STAR) or in International Aerospace Abstracts (IAA)

The coverage includes documents on the engineering and theoretical aspects of design, construction, evaluation, testing, operation, and performance of aircraft (including aircraft engines) and associated components, equipment, and systems It also includes research and development in aerodynamics, aeronautics, and ground support equipment for aeronautical vehicles

Each entry in the bibliography consists of a standard bibliographic citation accompanied in most cases by an abstract The listing of the entries is arranged in two major sections, IAA*Entries* and *STAR Entries*, in that order The citations, and abstracts when available, are reproduced exactly as they appeared originally in IAA and STAR, including the original accession numbers from the respective announcement journals This procedure, which saves time and money, accounts for the slight variation in citation appearances

Three indexes -- subject, personal author, and contract number -- are included An annual cumulative index will be published.

## AVAILABILITY OF CITED PUBLICATIONS

#### IAA ENTRIES (A79-10000 Series)

All publications abstracted in this Section are available from the Technical Information Service American Institute of Aeronautics and Astronautics, Inc (AIAA), as follows Paper copies of accessions are available at \$6 00 per document up to a maximum of 20 pages. The charge for each additional page is \$0.25 Microfiche<sup>(1)</sup> of documents announced in *IAA* are available at the rate of \$2.50 per microfiche on demand and at the rate of \$1.10 per microfiche for standing orders for all *IAA* microfiche. The price for the *IAA* microfiche by category is available at the rate of \$1.25 per microfiche plus a \$1.00 service charge per category per issue. Microfiche of all the current AIAA Meeting Papers are available on a standing order basis at the rate of \$1.35 per microfiche

Minimum air-mail postage to foreign countries is \$1.00 and all foreign orders are shipped on payment of pro-forma invoices

All inquiries and requests should be addressed to AIAA Technical Information Service. Please refer to the accession number when requesting publications.

#### STAR ENTRIES (N79-10000 Series)

One or more sources from which a document announced in *STAR* is available to the public is ordinarily given on the last line of the citation. The most commonly indicated sources and their acronyms or abbreviations are listed below. If the publication is available from a source other than those listed the publisher and his address will be displayed on the availability line or in combination with the corporate source line.

Avail NTIS Sold by the National Technical Information Service Prices for hard copy (HC) and microfiche (MF) are indicated by a price code followed by the letters HC or MF in the STAR citation Current values for the price codes are given in the tables on page viii

Documents on microfiche are designated by a pound sign (#) following the accession number. The pound sign is used without regard to the source or quality of the microfiche

Initially distributed microfiche under the NTIS SRIM (Selected Research in Microfiche) is available at greatly reduced unit prices. For this service and for information concerning subscription to NASA printed reports, consult the NTIS Subscription Section. Springfield, Va 22161

NOTE ON ORDERING DOCUMENTS When ordering NASA publications (those followed by the \* symbol), use the N accession number NASA patent applications (only the specifications are offered) should be ordered by the US-Patent-Appl-SN number Non-NASA publications (no asterisk) should be ordered by the AD, PB, or other *report* number shown on the last line of the citation, not by the N accession number. It is also advisable to cite the title and other bibliographic identification.

- Avail SOD (or GPO) Sold by the Superintendent of Documents U.S. Government Printing Office, in hard copy The current price and order number are given following the availability line (NTIS will fill microfiche requests, at the standard \$3.00 price, for those documents identified by a # symbol.)
- (1) A microfiche is a transparent sheet of film 105 by 148 mm in size containing as many as 60 to 98 pages of information reduced to micro images (not to exceed 26.1 reduction)

- Avail NASA Public Document Rooms Documents so indicated may be examined at or purchased from the National Aeronautics and Space Administration, Public Documents Room (Room 126), 600 Independence Ave, SW, Washington, DC 20546, or public document rooms located at each of the NASA research centers, the NASA Space Technology Laboratories, and the NASA Pasadena Office at the Jet Propulsion Laboratory
- Avail DOE Depository Libraries Organizations in U.S. cities and abroad that maintain collections of Department of Energy reports, usually in microfiche form, are listed in *Energy Research Abstracts* Services available from the DOE and its depositories are described in a booklet, *DOE Technical Information Center - Its Functions and Services* (TID-4660), which may be obtained without charge from the DOE Technical Information Center
- Avail Univ Microfilms Documents so indicated are dissertations selected from *Dissertation Abstracts* and are sold by University Microfilms as xerographic copy (HC) and microfilm All requests should cite the author and the Order Number as they appear in the citation
- Avail USGS Originals of many reports from the US Geological Survey, which may contain color illustrations, or otherwise may not have the quality of illustrations preserved in the microfiche or facsimile reproduction, may be examined by the public at the libraries of the USGS field offices whose addresses are listed in this introduction. The libraries may be queried concerning the availability of specific documents and the possible utilization of local copying services, such as color reproduction.
- Avail HMSO Publications of Her Majesty's Stationery Office are sold in the US by Pendragon House, Inc (PHI), Redwood City, California The US price (including a service and mailing charge) is given, or a conversion table may be obtained from PHI
- Avail BLL (formerly NLL) British Library Lending Division, Boston Spa, Wetherby, Yorkshire, England Photocopies available from this organization at the price shown (If none is given, inquiry should be addressed to the BLL)
- Avail ZLDI Sold by the Zentralstelle fur Luftfahrtdokumentation und -Information, Munich, Federal Republic of Germany, at the price shown in deutschmarks (DM)
- Avail Issuing Activity, or Corporate Author, or no indication of availability Inquiries as to the availability of these documents should be addressed to the organization shown in the citation as the corporate author of the document
- Avail U.S. Patent and Trademark Office. Sold by Commissioner of Patents and Trademarks, U.S. Patent and Trademark Office, at the standard price of 50 cents each, postage free
- Other availabilities If the publication is available from a source other than the above, the publisher and his address will be displayed entirely on the availability line or in combination with the corporate author line

#### **GENERAL AVAILABILITY**

All publications abstracted in this bibliography are available to the public through the sources as indicated in the *STAR Entries* and *IAA Entries* sections. It is suggested that the bibliography user contact his own library or other local libraries prior to ordering any publication inasmuch as many of the documents have been widely distributed by the issuing agencies, especially NASA A listing of public collections of NASA documents is included on the inside back cover

#### SUBSCRIPTION AVAILABILITY

This publication is available on subscription from the National Technical Information Service (NTIS) The annual subscription rate for the monthly supplements is \$45.00 domestic, \$75.00 foreign All questions relating to the subscriptions should be referred to NTIS, Attn Subscriptions, 5285 Port Royal Road, Springfield Virginia 22161

#### ADDRESSES OF ORGANIZATIONS

American Institute of Aeronautics and Astronautics Technical Information Service 750 Third Ave New York, N Y 10017

British Library Lending Division, Boston Spa, Wetherby, Yorkshire, England

Commissioner of Patents and Trademarks U S Patent and Trademark Office Washington, D C 20231

Department of Energy Technical Information Center P O Box 62 Oak Ridge, Tennessee 37830

ESA-Information Retrieval Service ESRIN Via Galileo Galilei 00044 Frascati (Rome) Italy

Her Majesty's Stationery Office P O Box 569, S E 1 London, England

NASA Scientific and Technical Information Facility P O Box 8757 B W I Airport, Maryland 21240

National Aeronautics and Space Administration Scientific and Technical Information Branch (NST-41) Washington, D C 20546

National Technical Information Service 5285 Port Royal Road Springfield, Virginia 22161 Pendragon House, Inc 899 Broadway Avenue Redwood City, California 94063

Superintendent of Documents U S Government Printing Office Washington, D C 20402

University Microfilms A Xerox Company 300 North Zeeb Road Ann Arbor, Michigan 48106

University Microfilms, Ltd Tylers Green London, England

U S Geological Survey 1033 General Services Administration Building Washington, D C 20242

U S Geological Survey 601 E Cedar Avenue Flagstaff, Arizona 86002

U S Geological Survey 345 Middlefield Road Menlo Park, California 94025

U S Geological Survey Bidg 25. Denver Federal Center Denver, Colorado 80225

Zentralstelle fuer Luft Raumfahrt Dokumentation U Information c/o Fachinformationszentrum E P M Attn Library Kernforschungszentrum 7514 Eggenstein Leopoldsaffen Federal Republic of Germany

#### NTIS PRICE SCHEDULES

#### Schedule A

#### STANDARD PAPER COPY PRICE SCHEDULE

(Effective October 1 1977)

Price	Page Range	North American	Foreign
Code		Price	Price
A01	Microfiche	\$ 3 00	\$ 450
A02	001 025	4 00	8 00
A03	026 050	4 50	9 00
A04	051 075	5 2 5	10 50
A05	076 100	6 00	12 00
A06	101 125	6 50	13 00
A07	126 150	7 25	14 50
A08	151 175	8 00	16 00
A09	176 200	9 00	18 00
A10	201 225	9 25	18 50
A11	226 250	9 50	19 00
A12	251 275	10 75	21 50
A13	276 300	11 00	22 00
A14	301 325	11 75	23 50
A15	326 350	12 00	24 00
A16	351 375	12 50	25 00
A17	376 400	13 00	26 00
A18	401 425	13 25	26 50
A19	426 450	14 00	28 00
A20	451 475	14 50	29 00
A21	476 500	15 00	30 00
A22	501 525	15 25	30 50
A23	526 550	15 50	31 00
A24	551 575	16 25	32 50
A25	576 600	16 50	33 00
A99	601 up	1/	-

1/ Add \$2.50 for each additional 100 page increment from 601 pages up

2/ Add \$5.00 for each additional 100 page increment from 601 pages up

#### Schedule E

#### EXCEPTION PRICE SCHEDULE

#### Paper Copy & Microfiche

Price	North American	Foreign
Code	Price	Price
EO1	\$ 325	\$ 650
E02	4 75	9 50
E03	6 25	12 50
E04	7 50	15 00
E05	9 00	18 00
E06	10 50	21 00
E07	12 50	25 00
EO8	15 00	30 00
E09	17 50	35 00
E10	20 00	40 00
E11	22 50	45 00
E12	25 00	50 00
E13	28 00	56 00
E14	31 00	62 00
E15	34 00	68 00
E16	37 00	74 00
E17	40 00	80 00
E18	45 00	90 00
E19	50 00	100 00
E20	60 00	120 00
E99 Write for quote		
NO1	28 00	40 00

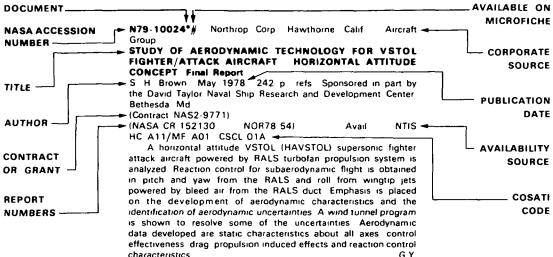
•

## TABLE OF CONTENTS

IAA Entries		•••						••		 	• • •		 . 51
STAR Entries	• • •	•	•••	•••		• • •	•••	•••	• • •	 ••	• • •	••	 . 85
Subject Index										 			 . A-1
Personal Author Index													 B-1
Contract Number Index				• • •	• •				•••	 			 . C-1

## TYPICAL CITATION AND ABSTRACT FROM STAR

#### NASA SPONSORED



## TYPICAL CITATION AND ABSTRACT FROM IAA

NASA SPONSORED	•	
AIAA ACCESSION	An experimental study of three-dimensional	
NUMBER	turbulent boundary layer and turbulence characteristics inside a	
	turbomachinery rotor passage A K Anand and B Lakshminarayana 🛥	AUTHORS
	(Pennsylvania State University, University Park, Pa). (American	
	Society of Mechanical Engineers, Gas Turbine Conference and	
	Products Show, London, England, Apr 9 13, 1978, Paper	AUTHOR'S
TITLE OF	78 GT-114) ASME, Transactions, Journal of Engineering for Power,	AFFILIATION
PERIODICAL	vol 100, Oct 1978, p 676-687, Discussion, p 688-690 19 refs	
	Grant No NGL 39 009 007	DUBLICATION
	Three dimensional boundary layer and turbulence measurements	PUBLICATION
	of flow inside a rotating helical channel of a turbomachinery rotor	DATE
	are described. The rotor is a four bladed axial flow inducer operated	
	at large axial pressure gradient. The mean velocity profiles, turbu-	
	lence intensities and shear stresses, and limiting stream-line angles are	
	measured at various radial and chordwise locations, using rotating	
	triaxial hot wire and conventional probes. The radial flows in the	
	rotor channel are found to be higher compared to those at zero or	
	small axial pressure gradient. The radial component of turbulence	
	intensity is found to be higher than the streamwise component due	
	to the effect of rotation. Flow near the annulus wall is found to be	
	highly complex due to the interaction of the blade boundary layers	
	and the annulus wall resulting in an appreciable radial inward flow	
	and a large defect in the mainstream velocity. Increased level of	
	turbulence intensity and shear stresses near the midpassage are also	
	observed near this radial location (Author)	

## AERONAUTICAL ENGINEERING

A Continuing Bibliography (Suppl. 107)

#### **MARCH 1979**

## IAA ENTRIES

A79-12977 Alternative hydrocarbon fuels Combustion and chemical kinetics, SQUID Workshop, Loyola College, Columbia, Md, September 7-9, 1977, Technical Papers Workshop sponsored by the US Navy, US Air Force, and US Department of Energy, Project SQUID Edited by C T Bowman (Stanford University, Stanford, Calif) and J Birkeland (US Department of Energy, Washington, D C) New York, American Institute of Aeronautics and Astronautics, Inc (Progress in Astronautics and Aeronautics Volume 62), 1978 476 p Members, \$20, nonmembers, \$35

The considered topics are related to alternative fuel availability and anticipated combustion problems, critical processes in the combustion of alternative fuels, pyrolysis and oxidation kinetics of alternative fuels, pollutant emissions considerations for alternative fuel combustion, and questions of alternative fuels policy and technology Attention is given to alternative fuels and combustion problems, future fuels in gas turbine engines, alternative fuels for reciprocating internal combustion engines, the use of alternative fuels in stationary combustors, alternative fuels in gas turbine combustors, combustion and chemical kinetics problems in internal combustion engines, the combustion of droplets and sprays of some alternative fuels, flame emissivities in the case of a use of alternative fuels, the pyrolysis and oxidation of aromatic compounds, the combustion chemistry of chain hydrocarbons, liquid phase reactions of vaporizing hydrocarbon fuels, the role of aromatics in soot formation, the kinetics of nitric oxide formation in combustion, and emission control techniques for alternative fuel combustion G R

A79-12979 # Future fuels in gas turbine engines W S Blazowski (Exxon Research and Engineering Co., Linden, NJ) and L Maggitti (US Naval Air Propulsion Test Center, Trenton, NJ) In Alternative hydrocarbon fuels Combustion and chemical kinetics, SQUID Workshop, Columbia, Md, September 7.9, 1977, Technical Papers New York, American Institute of Aeronautics and Astronautics, Inc., 1978, p. 21-72, Discussion p. 72, 73.92 refs

A review is conducted of potential combustion problems associated with the utilization of future fuels in gas turbine engines, and prospects for coping with these difficulties are considered Increased cost and reduced availability of jet fuels, along with the potential future depletion of world-wide petroleum resources, has created an interest in the feasibility of obtaining jet fuel from nonpetroleum resources Crude oils from coal, oil shale, and tar sands, alone or in mixtures with petroleum crudes, are likely possibilities Because of basic chemical differences in these crudes, and processing economics, future fuels may have properties that are different from those of current fuels. Programs are necessary to provide the information base for future specifications. The end objective is to optimize the factors of availability, cost, aircraft performance, and safety.

A79 12982 ",' Ignition/stabilization/atomization - Alternative fuels in gas turbine combustors: A H Lefebvre, A M Mellor, and J E Peters (Purdue University, West Lafayette, Ind.) In Alternative hydrocarbon fuels: Combustion and chemical kinetics, SQUID Workshop, Columbia, Md, September 7.9, 1977, Technical Papers New York, American Institute of Aeronautics and Astronautics, Inc., 1978, p. 137 158, Discussion, p. 158, 159 25

refs Research supported by the Ford Motor Co , Grant No DAAE07 76 C-0063

It is pointed out that fuel preparation, ignition flame spreading, and flame stabilization are important considerations in the design of gas turbine engines. It is discussed how changes in the major properties of alternative fuels will affect atomization, ignition, flame spread, and lean blowoff in gas turbine burners. It is found that it is primarily the physical properties of the fuel which influence the performance parameters. Studies have shown that ignition is strongly dependent on fuel volatility and viscosity. A graph showing the influence of atomization quality on ignition limits is presented. For all fuels considered the atomization quality is found to be markedly inferior to that of normal kerosine, indicating that problems of ignition and lean blowoff will be more severe. The correlations predict that jet fuels derived from shale oils, tar sands, and coal syncrudes will pose more serious problems of atomization than similar petroleum based fuels G R

A79 12984 "Flame emissivities Alternative fuels A F Sarofim (MIT, Cambridge, Mass.) In Alternative hydrocarbon fuels Combustion and chemical kinetics, SQUID Workshop, Columbia, Md, September 7.9, 1977, Technical Papers

New York, American Institute of Aeronautics and Astronautics, Inc., 1978, p. 199-227, Discussion, p. 227-229-72 refs

An understanding of radiative heat transfer from combustion products is needed for the prediction of thermal efficiency and heat flux distribution in furnaces and for the estimation of the thermal punishment of the confining walls in internal combustion engines and gas turbines. The emissivities of combustion products are considered, taking into account carbon dioxide, water vapor, the overlap correction factor, soot, carbonaceous particles, the emissivi ties of mixtures of solids and gases, furnaces fired with low or intermediate Btu gas, the effect of H/C ratio on the nonluminous contribution to emissivity, the emissivity of coal combustion products, Diesel engines and gas turbines. It is found that the expected shift from pertroleum-derived oils to coal-derived liquids would have only a modest effect on the nonluminous contribution to radiation in a large-scale combustor. The greatest potential impact of increases in radiation anticipated with increases in the C/H ratio of GR fuels is in the design of gas turbine combustors

A79-13077 # Impact of fuel availability and other cost trends on air carrier operations J D Smith (United Air Lines, Inc., Chicago, III) In Radio Technical Commission for Aeronautics, Annual Assembly, Washington, D C, November 17 19, 1977, Proceedings Washington, D C, Radio Technical Commission for Aeronautics, 1977, p 17 36

The paper reviews fuel-cost trends with reference to the airline and industry point of view Consideration is given to questions of fuel supply, conservation, future fuel requirements, productivity, and equipment procurement. It is noted that the use of new technology and alternative fuels may be able to hold fuel-cost and other inflation factors to levels that will not price air travel out of the transportation market.

A79-13078 # Impact of fuel availability and other cost trends on general aviation J H Winant (National Business Aircraft Association, Inc, Washington, D C) In Radio Technical Commission for Aeronautics, Annual Assembly, Washington, D C, November 17-19, 1977, Proceedings Washington, D C, Radio Technical Commission for Aeronautics, 1977, p. 37-41

The response of general aviation to the 'energy crisis' and to the need for the creation of a national energy policy is considered. It is emphasized that a national energy policy should stress the development of new energy sources as well as conservation. A bright future is forecast for general aviation, given a national policy which will aim for the elimination of government regulation, for intensified conservation, for the development of new petroleum sources, and for alternative fuel sources.

A79-13079 \* # Resource conservation through airborne elec tronics L W Taylor, Jr (NASA, Electronics Div, Washington, D C) In Radio Technical Commission for Aeronautics, Annual Assembly, Washington, D C, November 17-19, 1977, Proceedings Washington, D C, Radio Technical Commission

for Aeronautics, 1977, p 43 50 9 refs

Avionics can play a significant role in making aircraft more fuel-efficient through active controls and the accompanying structural and aerodynamic configuration changes. In addition, avionics can make aircraft operations more efficient through advanced guidance systems. This paper discusses some of these techniques, reviews their potential benefits, and examines certain related NASA programs. B J

A79-13080 # Resource conservation through air traffic control F L Cunningham (FAA, Air Traffic Service, Atlantic City, NJ) In Radio Technical Commission for Aeronautics, Annual Assembly, Washington, D C, November 17 19, 1977, Proceedings Washington, D C, Radio Technical Commission

for Aeronautics, 1977, p 51-57 Ongoing FAA programs concerned with fuel conservation through the modification of ATC operations are briefly reviewed Consideration is given to programs designed to combat excessive or unnecessary fuel burn. These programs are directed primarily toward (1) more efficient airspace utilization, (2) reduction of engine run time, (3) procedural modification to accommodate more

efficient flight paths and profiles, and (4) relocation of unavoidable airborne delays to higher, more economical altitudes B J A79-13082 # ARINC Communications Addressing and Re porting System /ACARS/ - The data link that got implemented and why N D Steele, Jr (Aeronautical Radio, Inc., Annapolis, Md.) In

Radio Technical Commission for Aeronautics, Annual Assembly, Washington, D.C., November 17 19, 1977, Proceedings Washington, D.C., Radio Technical Commission for

Aeronautics, 1977, p 79 84 The development program of the ACARS data link is reviewed ACARS is characterized more as an augmentation of ARINC's and airlines' communications and information processing capabilities than as a distinct new system. The immediate impact of ACARS on ARINC's domestic air/ground/air communications service is to reduce the requirement for voice communications and the personnel resources involved in handling voice transactions. Economic factors associated with ACARS are discussed.

A79-13083 # Technological advancements in general aviation avionics C B Husick (Narco Scientific Industries, Narco Avionics, Fort Washington, Pa) In Radio Technical Commission for Aeronautics, Annual Assembly, Washington, D C, November 17 19, 1977, Proceedings Washington, D C, Radio Technical Commission for Aeronautics, 1977, p 93-103

Some areas for improvement in conventional applications of general aviation avionics are discussed, including (1) reduction in avionic systems weight and size, (2) reduction in systems cost, (3) improvement in system performance and reliability, and (4) improvement in navigational techniques. Future prospects in the field are also discussed, including (1) computer aided flight planning, (2) propulsion system management and control, (3) system diagnosis interconnect for maintenance, and (4) a new approach to future system design.

A79-13084 # The evolving air transport avionics B C Hainline (Boeing Commercial Airplane Co, Renton, Wash) In Radio Technical Commission for Aeronautics, Annual Assembly, Washington, D.C., November 17-19, 1977, Proceedings

Washington, D.C., Radio Technical Commission for Aeronautics, 1977, p. 115-138

Avionics system design and evolution are discussed in the framework of the total air transportation system Operational environment considerations are examined with reference to ATC systems, navigation aids, and energy conservation. In a review of current systems configurations, attention is given to Cat III Autoland capabilities, inertial reference systems, primary thrust control, functional modularity, the digital technology baseline, and functional partitioning. Diagrams illustrating the basic configurations are presented.

A79 13085 # Pilot's view of the evolving air transport H R Lahr (United Airlines, Inc., Chicago, III, Air Line Pilots Association, Washington, D C ) In Radio Technical Commission for Aeronautics, Annual Assembly, Washington, D C, November 17 19, 1977, Proceedings Washington, D C, Radio Technical Commission for Aeronautics, 1977, p 139-145

The pilot's role in conserving energy is described and attention is given to the impact of energy conservation efforts on evolving air transport. Some proposals for conserving fuel during various phases of the flight operation are discussed.

A79-13150 Measurements in three-dimensional turbulent boundary layer on a yawed flat plate induced by leading edge vortex N V C Swamy, B H L Gowda, and V R Lakshminath (Indian Institute of Technology, Madras, India) In Structure and mechanisms of turbulence I, Proceedings of the Symposium ori Turbulence, Berlin, West Germany, August 1-5, 1977 Berlin, Springer-Verlag, 1978, p 217-221

Results of the mean velocity and turbulence measurements in a three-dimensional turbulent boundary layer developing on a yawed flat plate with two different leading edge configurations are presented, compared and discussed. The autocorrelation function and the integral length scales obtained at several points within the boundary layer are described. (Author)

A79-13151 Measurements in an axisymmetric turbulent boundary layer with weak and strong three-dimensional disturbances H H Fernholz and J -D Vagt (Berlin, Technische Universitat, Berlin, West Germany) In Structure and mechanisms of turbulence I, Proceedings of the Symposium on Turbulence, Berlin, West Ger many, August 1-5, 1977 Berlin, Springer-Verlag, 1978, p 222-233 19 refs

The paper investigates the turbulent boundary layer developing on a constant-radius blunt circular cylinder located axially in a uniform flow. The cylinder forms the inner wall of an annulus whose Outer wall is a porous metal cylinder. An end plate at the exit of the 155-m long test section allows variation of the pressure gradient both in axial and in circumferential directions. Nonuniformities in the spanwise distribution of skin friction and velocity in the viscous sublayer of the nominally axisymmetric turbulent boundary layer are observed just downstream of the elliptical nose cone used in the test Weak and strong disturbances are considered. Attention is given to the strong effect of the axial and spanwise pressure distribution in the downstream part of the test section on skin friction, mean velocity, and Reynolds shear stresses

A79-13155 Development of turbulence through nonsteady boundary layer Y Kobashi and M Hayakawa (Hokkaido University, Sapporo, Japan) In Structure and mechanisms of turbulence I, Proceedings of the Symposium on Turbulence, Berlin, West Germany, August 1-5, 1977 Berlin. Springer Verlag, 1978, p 277-288 10 refs

The paper examines the development of turbulence through the oscillating boundary layer of a flat plate in a wind tunnel in which the plate is driven sinusoidally along the flow. It is found that a turbulent patch of free turbulence structure appears suddenly in a wave packet which soon after its occurrence adheres to the surface of the wall and starts to reorganize into a wall turbulence, thereafter, it grows just like the turbulent spot in a steady boundary layer, the main differences between the two being the regular appearance of the patch and its two-dimensional structure. Space time correlation measurements point to the existence of large scale turbulence, whose most pronounced feature is the deformation of the eddy into an oblique structure when it travels through the transition region SD

A79-13158 Experimental study of an asymmetric thermal wake R Morel, M Awad, J P Schon, and J Mathieu (Lyon, Ecole Centrale, Ecully, Rhône, France) In Structure and mechanisms of turbulence II, Proceedings of the Symposium on Turbulence, Berlin, West Germany, August 15, 1977 Berlin, Springer-Verlag, 1978, p 36-45 7 refs Research supported by the Electricite de France

Results are presented for a wind-tunnel study of the asymmetric thermal wake generated in a symmetric kinematic field by heating only one side of a flat plate. The longitudinal behavior of the profiles of mean velocity, mean temperature, turbulent intensities and turbulent fluxes is discussed. The development of mean squared temperature which becomes negative in certain regions is examined It is shown that the distance between the axis of the kinematic wake and the position where temperature is maximum increases with increasing downstream separation, and that diffusion processes are important especially near the trailing edge. A small region exists where the thermal flux is more linked to the large-scale structures than to the local temperature gradient SD

A79-13173 The effect of shear layer instability on jet exhaust noise C J Moore (Rolls-Royce, Ltd., Advanced Research Laboratory, Derby, England) In Structure and mechanisms of turbulence II, Proceedings of the Symposium on Turbulence, Berlin, West Germany, August 1-5, 1977 Berlin. Springer-Verlag, 1978, p 254 264 6 refs

Evidence for the variation of the broadband noise of a jet by modification of the large-scale instability wave structure in the shear layer is presented. The objective is to provide a new insight into the jet noise mechanism which could account for some of the current jet exhaust noise anomalies. Attention is given to a discussion of the large-scale jet structure, the behavior of broadband noise, and the location of broadband noise source. The broadband noise from the excited jet appears to come from the same position at all frequencies Sufficient evidence exists to show that the large-scale structure of a jet is important in the mixing noise generation mechanism, not as a direct radiator of acoustic energy, but because of the turbulent stresses generated by the vortex interaction. The strongest evidence is

that the broadband noise can be modified by changing the strength of the structure S D

A79-13180 Density changes and turbulence production in the expansion or compression of a turbulent flow at supersonic speed J P Dussauge, J Gaviglio, and A Favre (Aix-Marseille I, Université, Marseille, ONERA, Paris, France) In Structure and mechanisms of turbulence II, Proceedings of the Symposium on Turbulence, Berlin, West Germany, August 15, 1977

Berlin, Springer Verlag, 1978, p 385-395 10 refs

Turbulence production in supersonic compressible flows subjected to acceleration or deceleration is studied. According to physical considerations, turbulence production is separated into three parts isovolumetric production, enthalpic production, and dilatation production. The effect of each production part on turbulent energy and on Reynolds stresses is assessed. Furthermore, the three production parts are numerically compared for two cases a compressed shear layer for which isovolumetric production prevails, and an expanded shear layer for which the dilatation and enthalpic productions prevail SD

A79-13200 Better utilization of SAR dynamic range E J Dragavon (Hughes Aircraft Co., Culver City, Calif.) In Human Factors Society, Annual Meeting, 21st, San Francisco, Calif, October 17 20, 1977, Proceedings Santa Monica, Calif, Human Factors Society, Inc., 1977, p 235 240 7 refs

Improvement of the dynamic range capacities of display media in a single stimulus dimension will not improve utilization of the synthetic aperture radar (SAR) dynamic range. Rather, the problem is one of selecting the most useful portion(s) of the SAR dynamic range in terms of relevant information content and mapping that data onto the available dynamic range of the display medium. In the present paper, three general classes of image enhancement techniques for SAR video were studied through non real time computer simula tion. The general categories were monochromatic adaptive gray shade transformations pseudocolor encoding, and feature analytic methods. The class of feature analytic methods was found to have the greatest potential for improving the operational utility of SAR imagery V P

A79-13201 Enhancement of radar imagery by maximum entropy processing C E Mancill (Hughes Aircraft Co, Culver City, Calif) In Human Factors Society, Annual Meeting, 21st, San Francisco, Calif, October 17-20, 1977, Proceedings

Santa Monica, Calif, Human Factors Society, Inc., 1977, p 241-243

The maximum entropy spectrum (MES), a sampled data power spectrum estimator, is applied to the enhancement of imagery obtained by synthetic array radar (SAR) imaging systems MES offers better frequency resolution than conventional Fourier transform methods for certain signal classes. Since azimuth ground resolution in SAR systems is obtained by Doppler frequency measurement of the radar return, the method is capable of enhancing the resolution of SAR maps. The principal signal requirement is adequate signal-to-noise ratio. The maximum entropy method has been tested using data obtained by the Hughes FLAMR radar system The super-resolution capabilities of the method are demonstrated using FLAMR images of corner reflector arrays (Author)

A79 13220 The air combat maneuvering range /ACMR/, a new approach to aircrew training J M Ketchel (SRI International, Menlo Park, Calif) In Human Factors Society, Annual Meeting, 21st, San Francisco, Calif., October 17-20, 1977, Proceedings Santa Monica, Calif, Human Factors Society,

Inc , 1977, p 421 425 The ACMR/I system discussed in the present paper was

developed to improve aircrew training in air combat maneuvering, by combining actual flying with instrumentation to provide both realism and objective measurement. The system provides realistic missile simulations while flying ACM, immediate knowledge of results of missile shots and envelope entry or exit, objective measurement of maneuvering performance, capability for trainees to observe their own performance, and to document and track their own progress, means of effective collaboration between airborne and ground instructors during training sessions, and means of establishing objective norms and performance criteria. In addition to these training advantages, the ACMR/I system is well suited for the operational testing and evaluation of new aircraft and weapon systems.

A79 13227 International Conference on Electronic Navigational Aid Systems for Aircraft, Paris, France, November 14-18, 1977, Proceedings (Colloque International sur les Systemes Electroinques d'Aide à la Navigation Aérienne, Paris, France, November 14-18, 1977, Proceedings) Conference sponsored by the Secretariat d'Etat aux Transports, Direction Generale de l'Aviation Civile, Direction des Industries Electroniques et de l'Informatique, et al Paris, Federation des Industries Electroniques et Electroniques 1977 341 p. In French and English \$20.92

Papers are presented on the automation of air traffic control, the operational requirements of general aviation, and radio electric pollution of air navigation aids Consideration is given to the development of FAA advanced systems, the application of advanced flight-path prediction techniques to air traffic control, and the development of distance measuring equipment A simple integrated navigation system based on VOR and DME is described along with Loran C and the application of the Omega system to air navigation The use of satellites for aviation mobile services, a spread spectrum navigation receiver, the design of warning systems, and the development of surveillance and control systems are described Various types of landing systems are reviewed and attention is given to an electronically scanned Tacan antenna and an all solid-state Tacan beacon SCS

A79 13232 Adaptation of electronic aid systems to the requirements of air traffic controllers (L'adaptation des systemes d'aide electronique aux besoins des contrôleurs du trafic aerien). J Y Valin (Centre d'Etudes de la Navigation Aerienne, Orly Aerogaie, Val de Marne, France). In International Conference on Electionic Navigational Aid Systems for Alicraft, Pails, France, November 14.18, 1977, Proceedings Paris, Federation des Industries Electriques et Electroniques, 1977, p. 23.25. In French

The diverse tasks of the air traffic controller are briefly outlined Recommendations are made for adapting electronic aids, particularly display systems, to controller needs Suggestions are also made for reducing controller workload by dividing the tasks among several operators and adjusting the flow of heavy air traffic SCS

A79-13234 Ground-air and air ground communications links - Voice and data link in different systems (Charge en communications sol-air et air-sol Phonie et data link dans les différents systemes) L Milosevic (Thomson CSF Division Systemes Electroniques, Bagneux, Hauts de Seine, France) In International Conference on Electronic Navigational Aid Systems for Aircraft, Paris, France, November 14-18, 1977, Proceedings

Paris, Federation des Industries Electriques et Electroniques, 1977, p. 31.40. In French

Ground-to aii and air to ground communications are discussed noting those which require voice transmission and those which may be effected via automated processes. Three types of systems are described (1) secondary surveillance radar techniques (noting VOR DME, and a VHF data link), (2) an ADSEL/DABS system, and (3) an integrated SINTAC system. The operation, transmission parameters, and capacities of each system are considered.

A79-13241 Theory and experiments on precision L band DME F Chiarini (Fabbrica Apparecchiature per Comunicazioni Elettriche Standard, Laboratorio Centrale, Pomezia, Italy), G Falciasecca (Centro Onde Millimetriche, Bologna, Italy), and D Graziani (Fabbrica Apparecchiature per Comunicazioni Elettriche Standard, Milan, Italy) In International Conference on Electronic Navigational Aid Systems for Aircraft, Paris, France, November 14.18, 1977, Proceedings Paris, Federation des Industries Electriques et Electroniques, 1977, p. 83.88.6 refs

A preliminary report is given on the studies and the experiments conducted on the problems of increasing the accuracy on the present distance measuring equipment system for enabling the use with MLS. The studies made on the multipath errors suggested the use of a computer adopting a model which includes the area, the airport and the receiver model. A mathematical expression of the receiver model is given. Separate mathematical calculations demonstrate that the adoption of the averaging in the measurement does not give advantages nor improvements in the accuracy. The relationship between shape and frequency spectrum of a pulse has being analyzed. For the purpose mention is made of a pulse synthesizer built with the aim of facilitating the generation of special pulse shapes. Some examples of the results of these investigations are given.

A79-13242 A simple integrated navigation system on VOR-DME basis K Fricke and H Hurrass (Deutsche Forschungsund Versuchsanstalt für Luft und Raumfahrt, Institut für Flugführung, Braunschweig, West Germany) In International Confer ence on Electronic Navigational Aid Systems for Aircraft, Paris, France, November 14 18, 1977, Proceedings

Paris, Federation des Industries Electriques et Electroniques, 1977, p. 89.94. 5 refs

VOR and DME are used today for short range navigation. Since digital computers have been relatively cheap for some time, and since they will become even cheaper in future, such computers should also be installed in the smaller types of aircraft. Thus the navigation accuracy could be improved by the integration of VOR/DME and onboard navigation systems. In this lecture, Doppler radar and heading, as well as true air speed (TAS) and heading, are treated as onboard navigation systems. Both systems have been tested by the DFVLR in Braunschweig. The integration was carried out by a Kalman filter A DO 28 and a HFB 320 were used as measuring aircraft. The navigation error of the whole system is 33 percent to 50 percent of the VOR/DME position error.

A79-13243 Loran C as an international aid to navigation J P Van Etten (ITT, ITT Avionics Div, Nutley, NJ) In International Conference on Electronic Navigational Aid Systems for Aircraft, Paris, France, November 14 18, 1977, Proceedings

Paris, Federation des Industries Electriques et Electroniques, 1977, p. 95-102-11 refs

Loran C is recognized today as a leading candidate to satisfy international aid to navigation requirements. This paper reviews applications and navigation requirements of marine, airborne and land users. It summarizes the fundamentals of the Loran-C system, reviews early Loran C system and equipment drawbacks and limita itons, particularly for airborne use, and evaluates the impact of system and technology improvements that have been accomplished in the last decade. A typical modern Loran C airborne navigation equipment is described. Finally, the paper examines the only significant technical impediment to global acceptance of Loran-C as an international aid to navigation and summarizes the positive actions in process to deal with this problem.

A79-13244 Implementation of the Omega system for air navigation (L'exploitation du reseau OMEGA pour la navigation aerienne) C Jaeger (Crouzet, Valence Drome, France) and G Nard (Sercel, Carquefou, Loire Atlantique, France) In International Conference on Electronic Navigational Aid Systems for Aircraft, Paris, France, November 14-18, 1977, Proceedings

Paris, Federation des Industries Electriques et Electroniques, 1977, p. 103-109. In French

The development of the Omega air navigation system is outlined and the basic principles of operation are discussed noting the locations of the eight Omega ground stations. The equipment and techniques used for processing Omega signals are described with reference to antenna parameters and corrections for propagation effects. The present status of Omega equipment is discussed and recommendations are made for future developments. SCS

A79-13245 Precision DME at L-band using phase-coded transmission K Kelly, F G Overbury, and A Lang (Standard Telecommunication Laboratories, Ltd, Harlow, Essex, England) In International Conference on Electronic Navigational Aid Systems for Aircraft, Paris, France, November 14 18, 1977, Proceedings

Paris, Federation des Industries Electriques et Electroniques, 1977, p. 111.116 Research supported by the Civil Aviation Authority

Precision distance measuring equipment (PDME) is outlined noting that the substructure of the proposed pulse contains a binary code modulated onto the RF carrier by simple differential phase shift keying The PDME system accommodates 200 channels by using 100 NAV-DME frequency allocations and two airborne interrogation codes Attention is given to the effects of PDME transmissions on the NAV-DME ground transponder and on NAV DME/Tacan airborne interrogators The influence of NAV-DME transmissions on a representative PDME receiver is also evaluated

SCS

A79-13247 Considerations on the airborne use of DME interrogators or SSR transponders for ground derived landing and surveillance systems G Hofgen (Standard Elektrik Lorenz AG, Stuttgart, West Germany) In International Conference on Electronic Navigational Aid Systems for Aircraft, Paris, France, Novem ber 14 18, 1977, Proceedings Paris, Federation des Industries Electriques et Electroniques, 1977, p. 121-125

Recent developments in various countries have been showing a tendency to employ the SSR transponder as the airborne part of ground derived monitoring and surveillance systems. The DLS, on the other hand, is based on the use of the airborne DME. The paper discusses pros and cons of both approaches. Starting from the fundamental difference of both types of equipment one being used for ATC and the other for navigation - technical properties and growth potential of them is analyzed. After discussing the basic operational requirements, a comparison of all relevant features of both approaches will be made. The paper coldudes with an assessment of their capabilities with regard to landing and surveil lance systems. (Author)

A79-13248 Design of a spread-spectrum navigation receiver /Navstar/ C R Cahn and E H Martin (Magnavox Government and Industrial Electronics Co, Advanced Products Div, Torrance, Calif ) In International Conference on Electronic Naviga tional Aid Systems for Aircraft, Paris, France, November 14-18, 1977, Proceedings Paris, Federation des Indus tries Electroniques et Electroniques, 1977, p. 127 134. 10 refs

Spread spectrum modulation provides significant advantages for a satellite based passive navigation system, such as the Navstar Global Positioning System Reception and appropriate processing of timesynchronized spread spectrum signals from four satellites in known orbits enables a user to derive continuous position and velocity fixes in three dimensions, along with a real time clock calibration. The benefits of the spread spectrum modulation are single frequency allocation via spread spectrum multiple access, precision ranging measurement on the code modulation, multipath discrimination, and processing gain against interference. This paper discusses some of the design considerations for implementing a time-sequenced navigation receiver intended for low cost avionic and other applications.

#### (Author)

A79-13250 Man-machine interface (Interface hommemachine) M Legrand (Thomson CSF, Issy les-Moulineaux, Hauts-de-Seine, France) In International Conference on Electronic Navigational Aid Systems for Aircraft, Paris, France, November 14-18, 1977, Proceedings Paris, Federation des Industries Electriques et Electroniques, 1977, p. 141-146 In French

The problem of the man-machine interface for aircraft of growing complexity is discussed. New possibilities opened up to pilot in the way of new displays and control instruments which lessen his work load and provide him better communication with the machine are described  $$\rm P\,T\,H$$ 

A79-13251 Onboard navigation and flight control integrated system architecture (Architecture d'un système integré de pilotage et navigation embarqué) J Y Begeault (ISPENA, Paris, France) In International Conference on Electronic Navigational Aid Systems for Aircraft, Paris, France, November 14-18, 1977, Proceedings Paris, Federation des Industries Electriques et Electroniques, 1977, p 147-155 In French

The paper presents the architecture of an integrated Navigation and Guidance System This system will be flight tested in 1979 The integration concept has been defined and the level of utilization of digital processors, multiplex buses and electronic displays chosen The data processing partitioning and the boxes interconnect principles based on the use of multiplex buses and of concentrating units have an influence on the system architecture A mix of electronic (head-up and head-down displays) and conventional electromechani cal instruments is used to interface the integrated system and the crew Flexibility has been introduced in the system design allowing easy adaptation, throughout the aircraft operational life, of different system requirements or new technologies (Author)

A79-13252 Considerations on the design of warning systems A Vanderschraaf (Fokker VFW, Schiphol Airport, Netherlands) In International Conference on Electronic Navigational Aid Systems for Aircraft, Paris, France, November 14-18, 1977, Proceed ings Paris, Federation des Industries Electriques et Electroniques, 1977, p. 157-159

Present day warning systems are described noting that it is unrealistic to expect pilots to analyze all warnings, irrespective of their expressly designated significance, at critical phases of the flight Recommendations for alleviating this problem are made including (1) a multiple-light solution with four modes of urgency, and (2) the phase-adapted warning system (PAWS) in which a computer is employed to assess the relative urgency of a warning in relation to the phase of the flight SCS

A79-13254 Flight and navigation instruments for general aviation (Les equipements de pilotage et de navigation de l'aviation genérale) M Vittecoq (Badin-Crouzet, Buc, Yvelines, France) In International Conference on Electronic Navigational Aid Systems for Aircraft, Paris, France, November 14-18, 1977, Proceedings

Paris, Federation des Industries Electriques et Electroniques, 1977, p. 167-169. In French

The numerous restricted areas on the territory of France and the existing complicated procedures even under VFR (visual flight rule) conditions necessitate the development of adequate instruments to enhance expansion of general aviation. The current status of general-aviation autopilots, basic flight instruments, and radio navigation equipment is reviewed, and developments in these fields are noted.

A79-13257 FAA's development program for Aircraft Separation Assurance /ASA/ S B Poritzky (FAA, Washington, D C) In International Conference on Electronic Navigational Aid Systems for Aircraft, Paris, France, November 14 18, 1977, Proceed ings Paris, Federation des Industries Electriques et Electroniques, 1977, p. 185-191

The aim of the program discussed in the present paper is to develop and integrate effective ASA concepts as a means of reducing risk. Since limitation of risk cannot be achieved by airborne collision avoidance systems alone, FAA's Automatic Traffic Advisory and Resolution Service (ATARS) has introduced new concepts, such as Terminal Control Areas, Radar Sequencing, and Separation Service for VFR aircraft, lowering of Positive Control Airspace to 18,000 feet, and requirements for carriage of Mode C transponders and encoding altimeters in aircraft operating above 12,500 feet FAA has implemented the Conflict Area service in oute, has extended surveillance system coverage, and is in the process of developing

three DABS/IPS systems Several independent collision avoidance systems have been flight tested and evaluated VP

A79-13258 Collision avoidance in an integrated system 1-Advantages of the capability (Anticollision dans le système intégré 1 - Intérêt de la fonction) L Milosevic (Thomson-CSF, Division Systemes Electroniques, Bagneux, Hauts-de Seine, France) In Inter national Conference on Electronic Navigational Aid Systems for Aircraft, Paris, France, November 14-18, 1977, Proceedings

Paris, Federation des Industries Electriques et Electroniques, 1977, p. 193-198. In French

The paper reviews the problems presented by collision avoidance and the responsibilities of the pilot and the air traffic controller as a function of the flight configuration. It discusses the procedures, information exchanges, necessary equipment as well as the general principles within an integrated system. Two types of emissions are described periodic emissions during the surveillance and warning phase, and bilateral exchanges in case of possible danger of collision. These exchanges are needed to determine the exact conditions of the crossing. The detailed messages, the transmission time slots, the range and the system capacity for both phases are given. The problems of the moment of decision, the time of access to communications as well as the synchronization between aircraft are examined. The operational use of the system and the split of the responsibilities between pilot and controller are discussed. (Author)

A79-13259 Collision avoidance in the integrated system II - Characteristics (Anticollision dans le systeme integre II - Caracteristiques) L Milosevic and M Doux (Thomson CSF, Division Systemes Electroniques, Bagneux, Hauts-de Seine, France) In International Conference on Electronic Navigational Aid Systems for Aircraft, Paris, France, November 14 18, 1977, Proceedings

Paris, Federation des Industries Electriques et Electroniques, 1977, p. 199-204. In French

The described collision avoidance system establishes a two way connection between the two approaching aircraft and permits calculation of the closest point of approach (CPA) and the time to the CPA. In the case that danger of collision is indicated, an avoidance maneuver, construed in a horizontal plane, is planned, and the resulting distance separating the aircraft is determined as a function of the CPA and the time to CPA. Errors in these two parameters at the time of decision for the avoidance maneuver are discussed in terms of the systematic and random errors made in the measurement of the distance separating the aircraft. Continuous control of the maneuver allows possible correction and, if necessary, a decision as to maneuvering in the vertical plane Data on the positions of other aircraft in the vicinity are transmitted at a slower rate.

A79-13260 Cat III landing operations at Air Inter (Les operations de Categorie III a Air Inter) A Roland Billecart (Air Inter, Orly Aerogare, Val de Marne, France) In International Conference on Electronic Navigational Aid Systems for Aircraft, Paris, France, November 14 18, 1977, Proceedings

Paris, Federation des Industries Electriques et Electroniques, 1977, p. 205.208. In French

The paper reviews Cat III landing experience at Air Inter obtained with three different systems Caravelle III and XII, Mercure, and the A 300 B Airbus Maintenance considerations for Cat III are discussed, and attention is given to operational experience with Cat III for a typical day of Air Inter flights Landing success statistics are presented for Caravelle XII and Mercure B J

A79-13261 Coupling of ILS and inertial data in all weather approach and landing operations (Traitements et filtrages des informations inertielles et ILS en vue d'assurer l'atterrissage tous temps) P Lloret (Societe d'Applications Generales d'Electricite et de Mecanique, Paris, France) In International Conference on Electronic Navigational Aid Systems for Aircraft, Paris, France, November 14 18, 1977, Proceedings Paris, Federation des Industries Electriques et Electroniques, 1977, p 209 212 In French

The LIS 30 digital system is described, which processes ILS data (LOC and GLIDE deviations), inertial data (North and East components of ground speed) and radio altitude, in order to provide distance from aircraft to GLIDE emitter and filtered or extrapolated lateral deviation. The computer is inserted between the ILS receiver and the autopilot. No change is required in the transfer functions of the autopilot. The main characteristics of the filtered lateral deviation provided by the computer are (1) a good attenuation of the ILS beam distortions (2.5 at least, and up to 5 or 7 for very poor ILS beams), and (2) the extrapolation of the LOC signal, in case it disappears, during a time period which warrants a safe landing when ILS loss occurs under the 100 feet height. The system described in this paper has been flight tested, particularly on board the A 300 B (Author).

A79-13262 System for confirming ILS or MLS for Cat III type landing without decision height (Système de confirmation de l'ILS ou du MLS pour atterissage CAT III sans hauteur de decision) R Strauch and M Riffiod (Telecommunications Radioelectriques et Telephoniques, Le Plessis Robinson, Hauts de-Seine, France) In International Conference on Electronic Navigational Aid Systems for Aircraft, Paris, France, November 14-18, 1977, Proceedings

Paris, Federation des Industries Electriques et Electroniques, 1977, p. 213 222. In French

The paper describes a confirmation system which determines the lateral deviation in meters from the runway centerline when the aircraft is within a space centered at 30 meters of the ILS  $a_{XIS}$  A standard onboard FM/CW radio altimeter is linked with two ground based beacons which measure the angular deviation and transmit it back to the aircraft Multiplying by the altitude of the altimeter yields the lateral deviation. In flight tests show that the rms accuracy of lateral deviation measurements is 1 meter over a plus or minus 20 meter lateral range.

A79-13263 MLS in the United States S B Poritzky (FAA, Washington, D C ) In International Conference on Electronic Navigational Aid Systems for Aircraft, Paris, France, November 14-18, 1977, Proceedings Paris, Federation des Industries Electriques et Electroniques, 1977, p. 223 230

The paper deals with some aspects of the development of the Microwave Landing System (MLS) in the USA. It is shown how the Time Reference Scanning Beam (TRSB) MLS developed from the combined effort of a comprehensive development program and a competitive selection process in which the TRSB technique emerged as technically superior to the Doppler system. Testing and evaluation showed that the TRSB MLS meets all the FAA and ICAO statements and requirements.

A79-13264 The AGDLS - A multipurpose system for in-flight evaluation of new ATC techniques (L'AGDLS - Systeme multi-fonction pour l'evaluation en vol des nouvelles techniques de contrôle du trafic) A Michel (Service Technique de la Navigation Aerienne, Paris, France) In International Conference on Electronic Navigational Aid Systems for Aircraft, Paris, France, November 14 18, 1977, Proceedings Paris, Federation des Industries Electriques et Electroniques, 1977, p 231-240 In French

The AGDLS (Air Ground Data Link System) discussed in the present paper was initially developed for studying c oblems asso clated with data uplinks and downlinks and problems associated with guidance in the approach to landing. The system has been subsequently used to perform such ATC functions as communication, surveillance, and navigation. The superiority of the AGDLS over other existing systems is noted. The application of the system to the evaluation of an aircraft in flight environments arising in ATC is demonstrated.

A79-13265 Expansion of the 960 to 1 215 MHz band use -Aspects, achievements, goals M Bohm (Standard Elektrik Lorenz AG, Stuttgart, West Germany) In International Conference on Electronic Navigational Aid Systems for Aircraft, Paris, France, November 14-18, 1977, Proceedings Paris, Federation des Industries Electriques et Electroniques, 1977, p 241-246 6 refs

Methods for increasing function density in allocated frequency bands are discussed with reference to described SETAC, DLS, and SEFAN systems. The integration of communication, navigation, and identification systems to form ICNI systems for mobile and availon users is considered. Examples of wasteful use of available frequencies are noted, and techniques for increasing the efficiency of frequency band use are considered.

A79-13266 Integrated communication, navigation and identification in the 1980's and beyond using low duty distributed time-frequency-phase code technology J B Kennedy (ITT, ITT Avionics Div, Nutley, NJ) In International Conference on Electronic Navigational Aid Systems for Aircraft, Paris, France, November 14.18, 1977, Proceedings Paris, Federation des Industries Electriques et Electroniques, 1977, p. 247 251

The development of integrated communication, navigation, identification systems is discussed noting low-duty pulse technology, spread-spectrum methods, and frequency hopping techniques. It is shown that low duty time-frequency phase code division multiple-access technology, which uses low-duty pulse signals distributed in time and frequency- and phase code, permits high levels of operational and functional procedures, multipath access, and signal protection. The technology is applicable to interconnected mobile platforms such as ships, arcraft, tanks, and missiles.

A79-13267 Integrated navigation, traffic control, collision avoidance and communication system SINTAC-C2 (Systeme integré de navigation, contrôle du trafic, anticollision et communications -SINTAC-C2) L Milosevic (Thomson-CSF, Division Systemes Electroniques, Bagneux, Hauts de Seine, France) In International Conference on Electronic Navigational Aid Systems for Aircraft, Paris, France, November 14-18, 1977, Proceedings

Paris, Federation des Industries Electriques et Electroniques, 1977, p 253 268 In French Research supported by the Service Technique des Telecommunications de l'Air and Direction des Recherches, Etudes et Techniques

The civil aviation SINTAC-C2 system, an integrated system for navigation, traffic control, collision avoidance, and communication, is described Spread spectrum modulation permits a high degree of discrimination for the localization function and a high data output rate as well as a fast access time in a frequency band as narrow as possible for the total amount of communication. The integrated system uses an omnidirectional antenna for the ground stations, synchronous transmissions (alternating ground stations and aircraft), the 3 R process for localization, and time organized transmissions for the ground stations, direct random access transmission capability is reserved for airborne initiative. The system is not compatible with the presently used system.

A79-13268 The wake Vortex Advisory System J N Hallock, W D Wood, and E A Spitzer (U S Department of Transportation, Transportation Systems Center, Cambridge, Mass) In International Conference on Electronic Navigational Aid Systems for Aircraft, Paris, France, November 14-18, 1977, Proceedings Paris, Federation des Industries Electriques et

Electroniques, 1977, p. 269 273 The vortices from over 50,000

The vortices from over 50,000 landing aircraft have been monitored at Kennedy, Stapleton, O'Hare, and Heathrow International Airports Using this data base, a wind criterion has been defined which can be used as a vortex condition indicator, by measuring the wind velocity in the runway approach zone and comparing the velocity with the wind criterion, the times when the aircraft spacing may be reduced safely to three nautical miles for all aircraft are delineated A Vortex Advisory System has been implemented at the Chicago O'Hare International Airport and will be fully operational in December 1977 (Author) A79-13269 New-generation Tacan equipment (Nouvelles générations de matériels TACAN) J C Joguet (Le Materiel Télephonique, Boulogne-Billancourt, Hauts-de Seine, France) In International Conference on Electronic Navigational Aid Systems for Aircraft, Paris, France, November 14 18, 1977, Proceedings

Paris, Fedération des Industries Electriques et Electroniques, 1977, p. 275-279. In French

The paper reviews such advances in navigation equipment as the use of programmed-logic (i.e. microprocessor) processing of video signals and the utilization of UHF power transistors. For Tacan, the changeover from wired logic to programmed logic will result in the following improvements (1) effective data smoothing by means of self adaptive control loops, and (2) RNAV computations. The software is divided into four parts three for the actual processing (azimuth, distance, and navigation) and one a control monitor part for the various operating modes. The main advantage of the new transistorized equipment is the considerable reduction in power dissipation, making forced air cooling unnecessary.

A79-13270 Sea-air rescue and offshore aerial navigation using Loran C L W Speelman (Teledyne Systems Co , Northridge, Calif) In International Conference on Electronic Navigational Aid Systems for Aircraft, Paris, France, November 14 18, 1977, Proceedings Paris, Federation des Industries Electriques et Electroniques, 1977, p. 281-287 8 refs

The work reported in the present paper shows that the Loran C system is a high accuracy navigation aid for offshore and air rescue operations. User hardware is now available to permit economical offshore operations, using a single RF navigation aid for en-route, terminal, and final approach phases of flight. Overland uses of the system are rapidly becoming apparent Expansion of Loran coverage to meet increased signal coverage demands is presently assured Low cost data link equipment provides user flexibility in monitoring and recording flights to increase operation efficiency and safety. V P

A79-13271 Fail-soft output stage for navigation transmit ters D Graziani (Fabbrica Apparecchiature per Comunicazioni Elettriche Standard, Milan, Italy) In International Conference on Electronic Navigational Aid Systems for Aircraft, Paris, France, November 14-18, 1977, Proceedings Paris, Federation des Industries Electriques et Electroniques, 1977, p 289-291

The paper describes the use of four triodes in parallel to function as a fail-soft device for generating the (several kilowatt) L band power Deterioration of one or more triodes will reduce output power proportionately but will not affect other parameters such as the shape of the pulse and the frequency spectrum Advantages in using a few low-power devices instead of one high power device are considered, the four-triode design is reported, and the importance of the Tacan power amplifier for reliability is indicated M L

A79-13272 Electronically scanned Tacan antenna G Scherer (ITT, ITT Avionics Div, Nutley, NJ) In International Conference on Electronic Navigational Aid Systems for Aircraft, Paris, France, November 14 18, 1977, Proceedings

Paris, Federation des Industries Electriques et Electroniques, 1977, p 293-297

The Tacan antenna system and its performance are described The system, developed for shipboard use, is a high performance all-band lightweight unit complete with an integral monitoring system and built in fault location capabilities. Electronic generation of bearing information overcomes bandwidth limitations inherent in mechanical rotating antennas, and electronic scanning of diodecontrolled parasitic elements permits increased system performance and flexibility. The system allows continuous monitoring of radiated signal quality as well as simple fault isolation and identification Overall antenna system azimuth accuracy of one degree is provided with a mast mounted antenna weight of less than 100 pounds. M L A79-13273 \* Development of a microwave multilateration system for VTOL landing guidance C L Britt, Jr and S L Wheelock (Research Triangle Institute, Research Triangle Park, N C) In International Conference on Electronic Navigational Ard Systems for Aircraft, Paris, France, November 14 18, 1977, Proceed ings Paris, Federation des Industries Electriques et Electroniques, 1977, p 299-306 Contracts No NAS1 12910, No NAS1-13707

An experimental microwave multilateration system has been developed by NASA to provide highly accurate position and velocity measurements during the approach and landing phase of VTOL aircraft. The system uses an angle modulated ranging signal to provide both range and range rate measurements between an aircraft transponder and multiple ground stations. Range and range rate measurements are converted to coordinate measurements, and the coordinate information is transmitted via an integral data link to the aircraft. This paper describes the development of the multilateration system and the associated digital signal processing techniques. Advantages and disadvantages of several processing techniques are discussed. The operation and accuracy of the system as determined from both analytical studies and flight experiments will be described (Author)

A79-13274 Spread spectrum modulation I - Benefit resulting from application to an integrated system (Modulation a étalement du spectra I - Interêt d'application au systeme integre) L Milosevic (Thomson CSF, Division Systemes Electroniques, Bagneux, Hauts-de-Seine, France) In International Conference on Electronic Navigational Aid Systems for Aircraft, Paris, France, November 14-18, 1977, Proceedings Paris, Federation des Industries Electriques et Electroniques, 1977, p. 307 311. In French

Characteristics of spread spectrum modulation are discussed and compared to baseband modulation characteristics. The advantages of spread spectrum modulation for civilian systems, in particular in applications in an integrated system, are examined with attention to reliability, efficient use of the overall frequency band, reduction of ambiguity 'areas', and the use of the same modulation for localiza tion and communications. Spread spectrum modulation protects against interference and multipath, and its high discrimination ability provides higher channel capacity when the random access procedure is used.

A79-13275 Spread spectrum modulation II - Characteristics (Modulation a étalement du spectre II - Caracteristiques) C Sinnassamy, P Laurent, M Vandroux, and J C Charavit (Thomson CSF, Division Systemes Electroniques, Bagneux, Hauts de Seine, France) In International Conference on Electronic Navigational Ard Systems for Aircraft, Paris, France, November 14 18, 1977, Proceed ings Paris, Federation des Industries Electriques et Electroniques, 1977, p 313 319 In French

The main characteristics of the PSK/PN and MSK modulations are given signal format, spectra, low response from filters outside the band, and separation as a function of frequency. The following curves are discussed usable number of codes according to their intercorrelation, error rate as a function of the signal/noise ratio as a function of the level of interference, the nonacquisition probability versus the admissible false alarm rate. Finally, the comparative curves between binary and M ary modulation are given. (Author)

A79-13276 The AN/ARN-132 Navstar navigator L J Jacobson and R Eastwood (Magnavox Government and Industrial Electronics Co, Advanced Products Div, Torrance, Calif) In International Conference on Electronic Navigational Aid Systems for Aircraft, Paris, France, November 14-18, 1977, Proceedings

Paris, Federation des Industries Electriques et Electroniques, 1977, p. 321-326

The paper describes characteristics of the AN/ARN-132 aircraft navigation equipment designed for incorporation in USAF aircraft to permit use of the Navstar Global Positioning System The AN/ARN-132 equipment is a preproduction prototype, and topics considered include its design-to-cost goals, system architecture tradeoffs, mechanical design features, hardware module tradeoffs, and software tradeoffs The equipment is designed to meet the basic navigation requirements at the minimum life cycle cost. The main life cycle cost savings features are single frequency operation, C/A code operation only, and single channel sequential satellite acquisition and tracking M L

A79-13277 Multifunctional potentials of present-day radio navigation systems (Les possibilités multifonctionnelles des systemes actuels de radionavigation) J Bertrais (Federation des Industries Electriques et Electroniques, Paris, France) Colloque International sur les Systemes Electroniques d'Aide a la Navigation Aerienne, Paris, France, Nov 14-18, 1977, Paper 6 p In French

The paper proposes a technique for combining several radio navigation functions (aircraft detection, air traffic control, collision avoidance, etc.) into one system. Existing systems differ only in the information processing technique and in the carrier frequency. The proposed technique would locally extract this information, convert it into a 'fictive' frequency suitable for processing, and thus combine the advantages of existing systems. In other words, an aircraft can receive the signal, extract the information, and process it as needed. Mobile position lines are created and used to sequentially interrogate aircraft in the area.

A79-13295 Calculation of the flow with separation for airfoils and multi-element airfoil systems placed in proximity of the ground or in closed tunnels (Berechnung der Strömung mit Ablosung fur Profile und Profilsysteme in Bodennahe oder in geschlössenen Kanalen) D Steinbach (Deutsche Forschungs- und Versuchsanstalt fur Luft- und Raumfahrt, Institut für Strömungsmechanik, Gottingen, West Germany) Zeitschrift für Flugwissenschaften und Weltraumforschung, vol 2, Sept-Oct 1978, p 293-305 28 refs In German

A method is described for the calculation of the incompressible flow with simple rear separation for airfoils and multi-element airfoil systems placed in proximity of ground or in closed tunnels. The method consists of two parts, namely the calculation of the potential flow including a model flow for a dead air, based on a surface singularity method and the calculation of the profile boundary layers by an integral method. With the aid of the principle of reflection the effects of the ground and the tunnel walls are taken into account. The method is primarily applied to such profile configurations where the profile flow is partly separated. The calculations show that there exists a close relation between wall influence and flow separation and that for this interaction the Reynolds number becomes an important quantity. (Author)

A79-13296 Viscous transonic flows about 3-D wings W Kordulla (Deutsche Forschungs- und Versuchsanstalt für Luft- und Raumfahrt, Institut für angewandte Gasdynamik, Cologne, West Germany) Zeitschrift für Flugwissenschaften und Weltraumforschung, vol 2, Sept-Oct 1978, p 306-312 18 refs

A finite-difference solution for Prandtl's boundary-layer equations is combined with the transonic small-disturbance relaxation solution of Bailey and Ballhaus for inviscid flows in order to include viscous effects in the prediction of pressure and lift distributions on finite 3-D wings The inviscid-viscous interaction is modeled by means of the displacement surface which can be thought of as the effective body surface seen by the inviscid oncoming flow Displacement thickness, lift and pressure distributions resulting from the combined solution are presented for transonic flows about the RAE 101 A wing and a Lockheed transport wing, both at small angles of attack Lift and pressure distributions are compared with experimental values. The influence of changing arbitrarily the start of laminar-turbulent transition on displacement surface, lift and pressure distributions is discussed for the flow about the RAE 101 A wina (Author)

A79-13367 Distributed time division multiple access /DTDMA/ - An advanced communication technique with application to CCC and integrated CNI J Rubin (ITT, Avionics Div, Nutley, NJ) In NTC '77, National Telecommunications Conference, Los Angeles, Calif , December 5-7, 1977, Conference Record Volume 3 New York, Institute of Electrical and Electronics Engineers, Inc., 1977, p 35 6-1 to 35 6-5 Contract No

N62269-76-C0105 The DTDMA concept is based on the premise of maximizing the full utility of time, frequency, and code This multidimensional approach contributes to efficient multiple access, antijamming, and low probability of intercept system solutions. The utility of the DTDMA technique is shown in its application to a CCC/ICNI (Command, Control, Communication/Integrated Communication, Navigation, Identification) system. This is highlighted in the common information medium (band/channel) usage of a large number of 'statistically orthogonal' time-frequency-phase code cell patterns. It is shown that a large number of CCC/ICNI users can simultaneously and Independently access the information channel with an acceptably low probability of mutual interference.

A79-13664 A systematic procedure for generating useful conformal mappings D A Caughey (Cornell University, Ithaca, NY) International Journal for Numerical Methods in Engineering, vol 12, no 11, 1978, p 1651-1657 14 refs

The paper outlines a method for generating the conformal transformation which maps a geometry with boundary containing a limited number of high curvature regions to a near rectangle, or, in the case of infinite domains, to an infinite or semi-infinite strip of slowly varying width. The method is based on the standard Schwarz-Christoffel technique and makes use of an auxiliary half-plane. Two examples are presented. The first is a derivation of the mapping suggested by Caughey and Jameson (1976) for use in calculating transonic flow past an airfoil in a wind tunnel, the second is a recently devised mapping to treat the geometry of an axisymmetric inlet nacelle with a blunt center hub.

A79-13672 Cross-country salplane flight as a dynamic optimization problem B L Pierson (Iowa State University of Science and Technology, Ames, Iowa) and J L De Jong (Eindhoven, Technische Hogeschool, Eindhoven, Netherlands) International Journal for Numerical Methods in Engineering, vol 12, no 11, 1978, p 1743-1759 16 refs Research supported by the Iowa State University of Science and Technology

A minimum time, thermal-to-thermal sailplane trajectory optimization problem is formulated as a nonlinear optimal control problem Numerical solutions are obtained using a gradient projection algorithm which incorporates conjugate directions of search Further insight into the nature of the solutions and the computational process is obtained through an analysis of the linearized sailplane dynamics and the necessary conditions for optimality Numerical results are presented for two sailplane types and various values of thermal strength and distance between thermals An additional problem is formulated and solved for the case of bounded control rate (Author)

A79-13944 Optimization of body shape at small Reynolds numbers A A Mironov (PMTF - Zhurnal Prikladnoi Mekhaniki i Tekhnicheskoi Fiziki, Jan Feb 1978, p 87 93) Journal of Applied Mechanics and Technical Physics, vol 19, no 1, July 1978, p 70-74 6 refs Translation

In the present analysis, the optimality conditions for a profile in Stokes flow are written in the form of an expansion in series of the Reynolds number, treating the latter as a small parameter Boundary value problems for determining small corrections to the optimal configuration obtained in the Stokes approximation are formulated It is shown that a profile which is optimal in the Stokes approximation remains optimal at small Reynolds numbers, provided only the first terms are taken into consideration in the corresponding expansions V P

A79-13955 A probability estimate of the long-term strength of aviation gas-turbine rotor blades A N Vetrov (Kievskii Institut Inzhenerov Grazhdanskoi Aviatsii, Kiev, Ukrainian SSR) (Problemy Prochnosti, Mar 1978, p 25 29) Strength of Materials, vol 10, no 3, Nov 1978, p 274-280 8 refs Translation The method proposed in the present paper for calculating the time to failure of gas-turbine rotor blades under random static loads is based on a probabilistic treatment of the hypothesis of linear fatigue damage accumulation. The method is illustrated by calculating the service life of rotor blades for an actual gas turbine.

VP

A79-13975 # Fundamentals of the electrical equipment of flight vehicles Parts 1 & 2 (Osnovy elektrooborudovanila letatel' nykh apparatov Parts 1 & 2) D E Bruskin, N T Koroban, V T Morozovskii, I M Sindeev, and V A Shumikhin Moscow, Izdatel' stvo Vysshaia Shkola, 1978 Pt 1, 304 p, pt 2 280 p 54 refs In Russian

The first part of the book deals with the general aspects of the electrical equipment of aircraft, helicopters, winged rockets, and guided and nonguided missiles. The electrical circuits and power supplies are examined, along with the automatic current frequency and voltage control for aircraft dc and ac generators. Means of providing in-phase operation of dc and ac generators are discussed. The second part is focused on power transmission and distribution systems, auxiliary power sources, electric drives, and gas turbine engine starting systems. Attention is given to aircraft lighting systems and to means of providing ieliable operation of electrical equipment.

A79-13976 # Oscillating airfoils II - Newtonian flow theory and application to power-law bodies in hypersonic flow R M Barron (Windsor, University, Windsor, Canada) and P Mandl (Carleton University, Ottawa, Canada) AIAA Journal, vol 16, Nov 1978, p 1132-1138 10 refs

A theoretical investigation of the hypersonic flow past twodimensional airfoils oscillating with arbitrary frequency is undertaken An unsteady Newtonian flow theory is developed which includes the contributions due to centrifugal force by considering gasdynamic theory in the limit where gamma tends to unity and freestream Mach number tends to infinity. The theory is valid for both sharp- and blunt nosed curved bodies, provided the shock wave remains attached at the nose. The case of airfoils supporting power-law shocks and pitching about a pivot on its axis of symmetry is examined in light of this theory. It is seen that pivot positions ahead of h = (3 m 1)squared/9 times m square (m = power law exponent) tend to destabilize the airfoil, while those behind it have a stabilizing effect. (Author)

A79-13978 # Experimental investigation of noise reduction from two parallel-flow jets W V Bhat (Boeing Commercial Airplane Co, Seattle, Wash) (American Institute of Aeronautics and Astronautics, Aeroacoustic Conference, 4th, Atlanta, Ga, Oct 3-5, 1977, Paper 77-1290) AIAA Journal, vol 16, Nov 1978, p 1160-1167

The acoustic characteristics of two parallel-flow jets have been investigated as a fundamental study aimed at understanding jet noise suppression mechanisms. Model-scale tests were conducted in an anechoic environment. Acoustic measurements were made in the plane containing the axis of the two jets using a far-field microphone array The effect of tube geometry was studied with the same flow through both tubes. The effect of flow parameters was investigated using twin coplanar jets. Detailed acoustic test results were evaluated in terms of engineering and subjective units. The following general conclusions were drawn (1) two coplanar parallel-flow jets with dissimilar unmixed flow can be quieter than an equivalent fully mixed single-flow jet, (2) two parallel-flow jets with the same flow can be up to 3 dB quieter than the equivalent single-flow jet, (3) two parallel-flow jets become quieter when lateral spacing is reduced, the nozzle near the observer is staggered upstream, or a smaller nozzle is placed near the observer, and (4) for two parallel-flow jets with dissimilar flows, the noise at 90 to 110 deg from the inlet axis depends mainly on the peak jet velocity, and noise at 120 to 160 deg depends very strongly on only that part of velocity profile which the observer can 'see' directly (Author) A79-13979 # Nonlinear unsteady potential flow calculations for three-dimensional oscillating wings W Geissler (Aerodynamische Versuchsanstalt, Gottingen, West Germany) AIAA Journal, vol 16, Nov 1978, p 1168-1174 14 refs

A numerical method is presented for calculating the steady and unsteady pressure distributions on oscillating three dimensional wings of arbitrary planform and thickness in incompressible flow for a variety of oscillation modes and frequencies. The real surface is represented by a source-sink distribution as well as by a doublet distribution, the doublet emanates from the trailing edge into the wake of given geometry. The kinematic boundary condition is fulfilled on the real wing surface. The doublet strengths are determined by applying the Kutta condition at the trailing edge of the wing Results obtained by this method are compared with existing mean surface theories and experimental data. The results point to the significance of the effects of the wing thickness and steady mean angle of incidence. The boundary-layer correction shows clearly the major effects of viscosity, particularly in the trailing edge region of the wing S D

A79-13980 # Aerodynamic forces in finite wings in oscillatory flow - An experimental study M H Patel (University College, London, England) AIAA Journal, vol 16, Nov 1978, p 1175-1180 11 refs Research supported by the Ministry of Defence (Procurement Executive)

This report describes aerodynamic lift and pitching moment measurements on finite wings in oscillating vertical gusts of varying frequency parameter and gust amplitude A set of six conventional wings with varying aspect ratio, sweep angle, and taper are tested The results show that the variation of aerodynamic force per unit gust amplitude with frequency parameter is independent of freestream velocity, wing incidence, and gust amplitude but is considerably influenced by wing sweep. These experimental results are compared with a lifting surface theory for two of the test planforms and show good agreement. The effect on the aerodyamic forces of allowing free transition on the wing surfaces is also investigated.

(Author)

#### A79-13982 # Optimum operating techniques of two-state hypersonic gun tunnel T Kimura, C Kuwate (Kobe University, Kobe, Japan), and Y Nadai AIAA Journal, vol 16, Nov 1978, p 1185-1188 13 refs

An operating technique of a two-stage hypersonic gun tunnel is presented. The two-stage gun tunnel differs from a conventional gun tunnel in that a free-piston compressor is used as a high-pressure source. Although the free-piston technique has previously been applied successfully to ballistic ranges, shock tubes, and shock tunnels, it has been difficult to adapt it to operate a gun tunnel. In this paper, an optimum operating condition of the two-stage gun tunnel is obtained by matching the gun tunnel diaphragm rupture with the position of the heavy piston in the compressor. It is concluded that the stagnation pressure and temperature become higher by 60% and 10%, respectively, than those of a conventional gun tunnel. (Author)

A79-13988 \* # Lifting-line theory of oblique wings H K Cheng (Southern California, University, Los Angeles, Calif ) AIAA Journal, vol 16, Nov 1978, p 1211-1213 9 refs Contract No N00014-75 C-0520, Grant No NCA2-OR730-601

The study extends Prandtl's lifting-line theory to planar wings involving swept and curved centerlines. Attention is focused on distinct features of such a theory, with special emphasis on an oblique wing in a steady incompressible potential flow. The analysis presented is compared with exact solutions derived from an inverse method and with results from a panel method.

A79 13989 \* # Comparative study of the convergence rates of two numerical techniques A Kumar (Old Dominion University, Norfolk, Va) and R A Graves, Jr (NASA, Langley Research Center, Space System Div, Hampton, Va) AIAA Journal, vol 16, Nov 1978, p 1214-1216 7 refs The paper examines the applicability of the three-step Stetter (1968) method to the problem of hypersonic viscous flow over a blunt axisymmetric body used for planetary entry probes at zero angle of attack. The flow-field results using the two-step finite difference MacCormack (1969) method are reported by Kumar and Graves (1977) Only the computational efficiency of Stetter's method is compared with that of MacCormack's in terms of the iterative time steps and computing time required for the steady-state solution. Advantages of Stetter's method over MacCormack's are established.

A79-13991 Aerodynamic field induced by a jet penetrating a cross flow at subsonic velocities (Champ aérodynamique induit par un jet pénétrant dans un écoulement transversal, en régime subsonique) E Le Grives (ONERA, Châtillon-sous-Bagneux, Hautsde Seine, France) Journal de Mécanique, vol 17, no 1, 1978, p 23-52 14 refs In French (ONERA TP No 1978-81)

A simplified model, based on a scheme used earlier to analyze penetration of jet into a subsonic flow, is adopted in order to represent the regular turbulent structure associated with jet penetration. This approach leads to an explicit formulation of the laws of intensity and spacing of counterrotating vortices, and accounts for experimental results on the induced velocity fields and wall pressure distributions observed in the vicinity of an injection orifice.

A79-14061 # New technologies for transport aircraft - Expectations and hopes of the air transportation industry (Neue Technologien bei Verkehrsflugzeugen - Erwartungen und Hoffnungen des Luftverkehrs) E Simon (Deutsche Lufthansa AG, Hamburg, West Germany) Deutsche Gesellschaft für Luft und Raumfahrt and Hermann-Oberth-Gesellschaft, Deutscher Luft- und Raumfahrtkon gress, Darmstadt, West Germany, Sept 19-23, 1978, DGLR Paper 78-099 12 p In German

The paper considers the impact of advanced aircraft technolo gies on the direct operating costs of the air transportation industry. It is expected that the development of such technologies as advanced composites, advanced aerodynamic controls, digital control technology, and improved engines can lead to substantial economic benefits for the industry BJ

A79-14069 # Study of the integration of active control elements in the high lift system of a transport aircraft into maneuver control, gust-load control, and direct control of lift (Untersuchungen zur Integration aktiver Steuerelemente in das Hochauftriebssystem eines Transporterflugels zur Manover, Boenlast- und direkten Auftriebssteuerung) H Anders (Messerschmitt-Bolkow-Blohm GmbH, Ottobrunn, West Germany) Deutsche Gesellschaft für Luft- und Raumfahrt and Hermann-Oberth-Gesellschaft, Deutscher Luft- und Raumfahrtkongress, Darmstadt, West Germany, Sept 19-23, 1978, DGLR Paper 78-111 48 p In German

The paper describes the basic design philosophy of a high lift system which attempts to integrate three types of lift control maneuver control, gust-load control, and direct control. The Boeing YC-14 prototype is taken as the base configuration. Wing design with high-lift control surfaces implemented on the basis of this integrated technology is considered. Particular attention is given to wing-flap modifications and to the aerodynamic characteristics of flap systems A theoretical model for investigating the dynamic response of this configuration is presented. The particular application of the control techniques to terrain following aircraft is discussed. B J

A79-14070 Parametric investigation of vertical canards at large incidence angles (Parametrische Untersuchungen zur Anwendbarkeit von Kinnrudern bei grosseren Anstellwinkeln) W Sonnleitner (Messerschmitt Bolkow-Blohm GmbH, Ottobrunn, West Germany) Deutsche Gesellschaft für Luft- und Raumfahrt and Hermann-Oberth-Gesellschaft, Deutscher Luft- und Raumfahrtkongress, Darmstadt, West Germany, Sept 19-23, 1978, DGLR Paper 78-112 29 p 7 refs in German

The paper presents an analysis of the flight stability and control of vertical canard configurations. Variations of lateral and longi-

tudinal stability with incidence angle are investigated, and attention is given to the effectiveness of single and double control surfaces in different positions. Lift and directional stability are correlated, and variations of longitudinal stability with control deflection are examined. Tail modifications for ensuring stability are discussed. BJ

A79-14071 Aerodynamic characteristics of combat aircraft at large angles of attack (Aerodynamische Eigenschaften von Kampfflugzeugen bei hohen Anstellwinkeln) W Kraus and H John (Messerschmitt-Bolkow-Blohm GmbH, Ottobrunn, West Germany) Deutsche Gesellschaft fur Luft- und Raumfahrt and Hermann-Oberth-Gesellschaft, Deutscher Luft- und Raumfahrtkongress, Darmstadt, West Germany, Sept 19-23, 1978, DGLR Paper 78-113 49 p 5 refs In German

The wind tunnel experiments discussed were carried out to study the limiting angle of attacks for delta and canard poststall configurations. The control limits for combat maneuvers are established for a number of models. The stability and controllability of the principal model versions in pitch, roll, and yaw at high angles of attack are identified.

A79-14072 # The high-lift characteristics in the case of the V-wing concept (Das Hochauftriebsverhalten beim Rautenflugelkonzept) H Zimmer (Dornier GmbH, Friedrichshafen, West Germany) Deutsche Gesellschaft für Luft- und Raumfahrt and Hermann-Oberth-Gesellschaft, Deutscher Luft- und Raumfahrtkongress, Darmstadt, West Germany, Sept 19-23, 1978, DGLR Paper 78-114 43 p 14 refs In German Bundesministerium der Verteidigung Contract No T-RF 41-80412-61433

The novel V wing concept considered by Letcher (1972) has been studied by a German aerospace company in theoretical and experimental investigations since 1975 Experimental results have been obtained for two models in two low-velocity and two high-velocity tunnels. A number of parameters were varied in the tests The expected reduction of the induced drag and the wave drag and an increase in maximum lift were confirmed by the experimental data. The first structural calculations regarding a hypothetical large-scale design were also performed. It appears on the basis of the obtained stresses and deformations that the considered wing concept is also feasible with respect to the material strength requirements involved.

A79-14073 # Determination of the dynamic derivatives of lengthwise and side movement with the mobile oscillating derivative balance and systematic studies of the influence of several parameters on the results (Ermittlung von dynamischen Derivativen der Langsund Seitenbewegung mit der Mobilen Oszillierenden Derivativwaage und systematische Untersuchungen zum Einfluss einiger Parameter auf die Ergebnisse) O Determann (Darmstadt, Technische Hochschule, Darmstadt, West Germany) Deutsche Gesellschaft fur Luftund Raumfahrt and Hermann Oberth-Gesellschaft, Deutscher Luftund Raumfahrtkongress, Darmstadt, West Germany, Sept 19-23, 1978, DGLR Paper 78-115 13 p 10 refs In German

Procedures for interpreting data obtained by the mobile oscillating derivative balance, a measuring system for a 3-m lowvelocity wind tunnel, are considered. The balance utilizes the principle of forced harmonic vibrations, and the derivative is determined from linear motion equations obtained from stūdies of models in wind and without wind. The use of Fourier analysis and a regression analysis to process data is examined, and the determination of the minimum amount of data required for reproducible results is explained. The effects of variation in movement parameters is considered with reference to example cases.

A79-14077 Engine requirements for the next generation of fighter aircraft (Anforderungen an die Antriebsanlage der nachsten Kampfflugzeug-Generation) W Biehl (Messerschmitt-Bolkow-Blohm GmbH, Ottobrunn, West Germany) Deutsche Gesellschaft für Luftund Raumfahrt and Hermann-Oberth-Gesellschaft, Deutscher Luftund Raumfahrtkongress, Darmstadt, West Germany, Sept 19-23, 1978, DGLR Paper 78 124 38 p 7 refs In German Fighter aircraft requirements are discussed with reference to poststall capability. Topics examined include inflow mechanism, power consumption, flight attitude, oil system, steering, jet shape, tail shape, and engine regulation. Main developmental goals for achieving poststall capability are indicated. M.L.

A79-14078 # New technologies as basis for development of propulsion systems for future fighter aircraft (Neue Technologien als Basis fur die Entwicklung von Triebwerken fur zukunftige Kampffligzeuge) L Schweikl (Motoren und Turbinen-Union Munchen GmbH, Munich, West Germany) Deutsche Gesellschaft fur Luft- und Raumfahrt and Hermann-Oberth-Gesellschaft, Deutscher Luft- und Raumfahrtkongress, Darmstadt, West Germany, Sept 19-23, 1978, DGLR Paper 78-125 32 p 6 refs In German

Examples of high pressure compressors, high-pressure turbines, and thrust vector controls are discussed in order to show how requirements on the propulsion system of new fighter aircraft can be satisfied through the use of new technologies. It is shown how progress in aerodynamics and power increases can be obtained through use of new materials and processing techniques and by means of new structural solutions. New concepts in cooling and deflectable nozzles are discussed.

A79-14079 # Propulsion concepts for future fighter aircraft (Antriebskonzeptionen für zukunftige Kampfflugzeuge) H Grieb (Motoren- und Turbinen-Union Munchen GmbH, Munich, West Germany) Deutsche Gesellschaft für Luft- und Raumfahrt and Hermann-Oberth-Gesellschaft, Deutscher Luft- und Raumfahrtkongress, Darmstadt, West Germany, Sept 19-23, 1978, DGLR Paper 78-126 30 p In German

The requirements which the propulsion systems of future fighter aircraft will have to satisfy are briefly examined and a description is presented of the aero/thermodynamic possibilities available for increasing aircraft performance, taking into account the existing technological limits. The available scope for improvements which can be obtained by introducing new technology is illustrated with the aid of examples. Particular attention is given to approaches for simplifying propulsion units. A comparison is conducted of the effectiveness of various propulsion system concepts. The reported investigation shows that further developments in the area of fighter aircraft engines within the next decade will hardly involve the introduction of basically new propulsion system concepts. It is expected that developments related to a use of improved components in two-cycle engines with afterburner will provide very significant advances. G R

A79-14080 Effect of forward speed on noise emission and thrust of small aircraft propellers (Einfluss der Vorwartsgeschwindigkeit auf Larmemission und Schub von Kleinflugzeug Propellern) P Bartels (Dornier GmbH, Friedrichshafen, West Germany) Deutsche Gesellschaft fur Luft- und Raumfahrt and Hermann-Oberth-Gesellschaft, Deutscher Luft- und Raumfahrtkongress, Darmstadt, West Germany, Sept 19-23, 1978, DGLR Paper 78 127 48 p 31 refs In German

Experimental and numerical studies of the effect of forward speed on noise and performance are reported for rigid and variable-pitch propellers in the range from 75 to approximately 150 kW (100 to 200 hp) range Thrust-performance relationships and noise spread characteristics for a conventional propeller are described, and the narrow-band spectra which are presented show the higher harmonics in the propeller noise Salient noise and performance characteristics are analyzed.

A79-14085 # Impact of new navigation methods on flight guidance in the terminal maneuvering area (Auswirkungen neuer Navigationsverfahren auf die Flugfuhrung im Flughafen-Nahbereich) G Schanzer (Braunschweig, Technische Universität, Braunschweig, West Germany) Deutsche Gesellschaft für Luft- und Raumfahrt and Hermann-Oberth-Gesellschaft, Deutscher Luft- und Raumfahrtkongress, Darmstadt, West Germany, Sept 19-23, 1978, DGLR Paper 78-135 27 p 37 refs In German

It is noted that the new navigation methods involving microwave landing systems and satellite navigation systems will lead to improved navigation accuracy and curved flight path profiles This paper reviews various aspects of the implementation of advanced flight control techniques and evaluates their potential impacts in such areas as flight safety, flight guidance, human factors engineering, and data processing Particular attention is given to the development of digital flight control systems, the realization of curved flight profiles, and problems associated with the pilot/control system interface B J

A79-14086 # MILECS - An integrated navigation and air traffic control system for the future needs of international aviation (MILECS - Ein integriertes Navigations- und Flugsicherungssystem fur den zukunftigen Bedarf der internationalen Luftfahrt) A Becker (Deutsche Forschungs- und Versuchsanstalt fur Luft- und Raumfahrt, Institut fur Flugfuhrung, Braunschweig, West Germany) Deutsche Gesel/schaft fur Luft- und Raumfahrt and Hermann-Oberth-Gesel/schaft, Deutscher Luft- und Raumfahrtkongress, Darmstadt, West Germany, Sept 19-23, 1978, DGLR Paper 78-136 20 p 7 refs In German

The paper demonstrates the suitability of the DME-based Landing System (DLS) for the basis of an integrated navigation and flight control system An essential feature of an integrated system is that all functions are carried out on a single frequency channel. The functions of DLS can be easily extended to include hemispheric azimuth covering and elevation covering, ground-derived DME, ground-derived difference DME, ground tracking, and selective ground-air/air-ground data links. The proposed Microwave Integrated Landing/Enroute Navigation and Air Traffic Control system (MILECS) makes use of the following subsystems DLS, DME-based enroute navigation system, DME-based roll and guidance system, and DME-based air traffic control system Signal flows and structure for these systems are described. PTH

A79-14087 # DAS for TMA navigation (DAS zur TMA-Navigation) K D Eckert (Standard Elektrik Lorenz AG, Stuttgart, West Germany) Deutsche Gesellschaft fur Luft- und Raumfahrt and Hermann-Oberth-Gesellschaft, Deutscher Luft- und Raumfahrtkongress, Darmstadt, West Germany, Sept 19-23, 1978, DGLR Paper 78-137 17 p In German

The international competition involving the selection of a microwave landing system is briefly reviewed with particular attention given to DLS (DME Landing System) and TRSB (Time Reference Scanning Beam system) The bulk of the paper, however, is concerned with the development of DAS (DME Azimuth System) for navigation in the terminal maneuvering area (TMA) The structural organization plan for the DAS program is presented BJ

A79-14088 Design of the TKF system in relation to experience with the CCV-F104 program and functional redundancy (Auslegung der Systeme des TKF unter Berucksichtigung der Erkenntnisse aus dem CCV-F104-Programm und der Funktionsredundanz) G Kissel (Messerschmitt-Bolkow-Blohm GmbH, Ottobrunn, West Germany) Deutsche Gesellschaft fur Luft- und Raumfahrt and Hermann-Oberth-Gesellschaft, Deutscher Luft- und Raumfahrtkongress, Darmstadt, West Germany, Sept 19-23, 1978, DGLR Paper 78-139 37 p In German

The paper reviews various problems associated with the development of digital flight control systems for tactical fighter aircraft (TKF - Taktische Kampflugzeuge) with reference to experience gained with the CCV-F104 program Particular attention is given to problems of functional redundancy, error detection concepts, parallel redundancy, and software testing A systems approach is taken to the discussion of such problems and features as skewing, the data buses, the interface units, the display subsystem, and the allocation of display and control functions B J

A79-14089 # Automatic failure detection systems in commercial aircraft (Automatische Fehlererkennungssysteme in Verkehrsflugzeugen) H Hauser (Messerschmitt Bolkow-Blohm GmbH, Ottobrunn, West Germany) Deutsche Gesellschaft fur Luftund Raumfahrt and Hermann-Oberth-Gesellschaft, Deutscher Luftund Raumfahrtkongress, Darmstadt, West Germany, Sept 19-23, 1978, DGLR Paper 78-140 28 p In German The paper describes the master warning system and the built-in test equipment which function as an automatic system for detecting aircraft system malfunction and warning crews Characteristics of the digital master warning system and the automatic fault identification system (AFIS) used in Airbus A310 are examined AFIS uses a microcomputer to provide a text printout for the failure report The supplemental relationship between master warning system and AFIS is considered, failure indications and automatic failure detection are discussed, and the problem of limitation in system design modification is noted.

A79-14095 # Synthetic image generation for visual simulation in training simulators using the Tornado visual simulator as an example (Synthetische Bilderzeugung für die Sichtsimulation in Trainingssimulatoren dargestellt am Beispiel des Tornado-Sichtsimulators) W Metze (Messerschmitt Bolkow Blohm GmbH, Ottobrunn, West Germany) Deutsche Gesellschaft für Luft und Raumfahrt and Hermann-Oberth-Gesellschaft, Deutscher Luft und Raumfahrtkongress, Darmstadt, West Germany, Sept 19-23, 1978, DGLR Paper 78-150 10 p In German

The paper reviews the principles of synthetic image generation and presents a general procedure for this process. Consideration is then given to the application of synthetic image generation using the CGI (Computer Generated Imagery) system in the training simulator of the MRCA ('Tornado') aircraft. The technical characteristics of the MRCA visual simulator are described, and some system variants of the CGI technique are discussed.

A79-14105 # Lightning protection from aircraft (Probleme des Blitzschutzes bei Luftfahrzeugen) D Jaeger (Messerschmitt-Bolkow-Blohm GmbH, Ottobrunn, West Germany) Deutsche Gesellschaft fur Luft- und Raumfahrt and Hermann-Oberth Gesellschaft, Deutscher Luft und Raumfahrtkongress, Darmstadt, West Germany, Sept 19-23, 1978, Paper 35 p 8 refs In German

Protection of metal aircraft, partly plastic aircraft, and helicopters from lightning is discussed with attention to the nature of lightning and its interaction with an aircraft. The relation between lightning parameters and lightning effects is considered. It is suggested that satisfactory procedures have been developed for protecting metal aircraft from lightning, but new aircraft, made partly from plastic and containing complicated avionics, will require the development of new systems for protection against lightning

ML

A79-14136 \* Technology for aircraft energy efficiency J M Klineberg (NASA, Washington, D C ) In International Air Transportation Conference, Washington, D C , April 4 6, 1977, Proceedings New York, American Society of Civil Engineers, 1977, p 127-171

Six technology programs for reducing fuel use in U.S. commercial aviation are discussed. The six NASA programs are divided into three groups. Propulsion - engine component improvement, energy efficient engine, advanced turboprops, Aerodynamics - energy efficient transport, laminar flow control, and Structures - composite primary structures. Schedules, phases, and applications of these programs are considered, and it is suggested that program results will be applied to current transport derivatives in the early 1980s and to all-new aircraft of the late 1980s and early 1990s. M L

A79-14137 Very large aircraft - Technology and operational implications R L Foss (Lockheed-California Co, Burbank, Calif) In International Air Transportation Conference, Washington, D C, April 4-6, 1977, Proceedings New York, American Society of Civil Engineers, 1977, p. 172, 196

This paper discusses future growth trends of commercial aircraft, starting with historical patterns that indicate the changes in airplane physical dimensions and weight that have occurred over the last several decades Reasons for the observed growth are reviewed Size of today's large aircraft is summarized for reference Projections of commercial needs for the future are outlined Their potential

impact on future aircraft growth patterns is shown in terms of added range, payload, and change in cruise speed. The consequences and benefits of switching to alternate fuels, returning to turboprop power plants, adopting airships, or revitalizing sea planes is examined Benefits of advanced technology considering new structural materials, laminar flow control, and advanced flight control systems is discussed. Typical aircraft of the future are illustrated. From this collection, a likely list of candidates that may be operational in 1995 is offered, together with the rationale for their selection. (Author)

A79-14138 \* Alternate aircraft fuels prospects and operational implications R D Witcofski (NASA, Langley Research Center, Hampton, Va) In International Air Transportation Conference, Washington, D C, April 4 6, 1977, Proceedings

New York, American Society of Civil Engineers, 1977, p 197-241 14 refs

The paper discusses NASA studies of the potentials of coalderived aviation fuels, specifically synthetic aviation kerosene, liquid methane, and liquid hydrogen Topics include areas of fuel production, air terminal requirements for aircraft fueling (for liquid hydrogen only), and the performance characteristics of aircraft designed to utilize alternate fuels. Energy requirements associated with the production of each of the three selected fuels are determined, and fuel prices are estimated Subsonic commercial air transports using liquid hydrogen fuel have been analyzed, and their performance and the performance of aircraft which use commercial aviation kerosene are compared Environmental and safety issues are considered.

A79-14139 Meeting airport ground access demands for the 1980's at Los Angeles International Airport S Yee (Los Angeles, Dept of Airports, Dept of Aviation, Los Angeles, Calif) In International Air Transportation Conference, Washington, D C, April 4-6, 1977, Proceedings New York, American Society of Civil Engineers, 1977, p 245-255

Major roads used for access to and circulation within the Los Angeles International Airport are described, and procedures for improving traffic flow and accessibility are examined Recent improvements include the addition of a traffic lane, the reversal of traffic flow on another street, the creation of a metered parking lot, and the use of illuminated tram stop signs (to identify stops for different tram services) Future improvements will involve major and minor road construction programs, dispersed parking lots, shuttle buses, and public transportation systems ML

A79 14140 An overview of airfield pavement design C L , Monismith (California, University, Berkeley, Calif) In International Air Transportation Conference, Washington, D C, April 4-6, 1977, Proceedings New York, American Society of Civil Engineers, 1977, p 256-324, 75 refs

Physical data relevant to airport pavement construction, maintenance, and rehabilitation are presented, and the management of airport design is discussed. Five categories of information required for design and rehabilitation are examined, the categories are traffic (load), environment, construction influences, available materials and layer thicknesses, and maintenance and rehabilitation consideration Physical characteristics of pavement materials are reported, pavement models are described, and forms of pavement distress are analyzed M L

A79-14143 New aircraft technology and its impact on the airport - An airline viewpoint R J Linn (American Airlines, Inc., New York, N.Y.) In International Air Transportation Conference, Washington, D.C., April 4-6, 1977, Proceedings

New York, American Society of Civil Engineers, 1977, p 363-376 The economic effect of the FAR Part 36 noise limits on a major airline is examined with respect to the capital required to replace or modify aircraft which do not meet noise requirements The traditional aircraft replacement strategy is described and contrasted with the phased compliance schedule of FAR Part 36 It is recommended that aircraft incorporating high-bypass-ratio engines be introduced and that the SAM retrofit not be used Constraints imposed by airport characteristics on the design of new aircraft are considered  $$\rm ML$$ 

A79-14183 Principle of operation of Navstar and system characteristics R J Milliken and C J Zoller (Rockwell Inter national Corp., Space Div., Downey, Calif.) Navigation, vol. 25, Summer 1978, p. 95-106

The paper describes the operation of the Navstar/Global Positioning System (GPS) Users will obtain three dimensional position and velocity information by measuring the transit time of RF signals from four satellites from among the 24 in the total system The signals are modulated with two codes P, which provides for precision time measurement, and C/A, which provides for easy lock-on to the desired signal. The signal structure is presented, and an evaluation of system accuracy is given The GPS navigation solution is worked out.

A79-14189 GPS receiver operation B G Glazer (Magna vox Government and Industrial Electronics Co., Advanced Products Div., Torrance, Calif.) *Navigation*, vol. 25, Summer 1978, p 173 178

The paper describes some of the equipment needed by the users of the Global Positioning System (GPS) and describes in general the measurements, position computation, and navigation computation The Z-set, an example of a near minimal GPS user leceiver for noncombat military aircraft, is presented The process of determining the four satellites to be used, locking in on their signals measuring arrival times, getting the satellite position from its ephemeris, calculating position, and estimating accuracy is briefly described

РТН

A79-14190 Texas Instruments Phase I GPS user equipment M J Borel, J N Damoulakis, D R Delzer, T D Fuchser, J H Hinderer, C R Johnson, and D J Pinkos (Texas Instruments, Inc, Dallas, Tex.) Navigation, vol 25, Summer 1978, p 179 194

To achieve a balance between utility and affordability, an approach to the design of Global Positioning System (GPS) user equipment based on common modules was taken. The receiver has one to five channels. Each channel contains two or three narrowband modules and one wideband, output, code, and frequency synthesizer module. The navigation filter configuration optimizes the processing of pseudorange and pseudorange-rate measurements. A detailed description of the filter is given and some simulation results are discussed. PTH

A79-14191 Performance enhancements of GPS user equipment N B Hemesath (Rockwell International Corp., Collins Radio Group, Cedar Rapids, Iowa) Navigation, vol. 25, Summer 1978, p 195 200

Techniques for improving the performance of GPS user equip ment are discussed. Attention is given to tracking errors under dynamics, beam steering, inertial aiding, and special processing techniques such as jammer estimation. PTH

A79-14192 Test and evaluation procedures for the GPS user equipment S K Gupta (Rockwell International Corp., Collins Radio Group, Cedar Rapids, Iowa) *Navigation*, vol. 25, Summer 1978, p. 211 216 6 refs

Laboratory testing of GPS user equipment is described Design considerations for a satellite vehicle simulator system are discussed Simple models of ionospheric delay and tropospheric delay are used Overall development and testing of a system involves offline simulation and test, closed-loop simulation and test, and full up integration and test PTH

A79-14193 GPS Phase I user equipment field tests R Denaro (USAF, Space and Missile Systems Organization, Los Angeles, Calif), V G Harvester, and R L Harrington (General Dynamics Corp, Electronics Div, San Diego, Calif) *Navigation*, vol 25, Summer 1978, p 217-223 The program for field testing the GPS Phase I user equipment involves performance evaluation consisting of tests in a wide variety of environments and dynamics A helicopter, a transport aircraft, a truck, a long range patrol aircraft, and a fighter/bomber have been used as host vehicles during the tests performed on the Inverted Range Some navigation sequences are shown Tests have shown improvements in unguided bomb placement with the aid of GPS

PTH

A79-14194 Integration of GPS with inertial navigation systems D B Cox, Jr (Charles Stark Draper Laboratory, Inc., Cambridge, Mass ) Navigation, vol 25, Summer 1978, p 236-245 51 refs

GPS and inertial navigation system have complementary features which can be exploited in an integrated system to create synergistic improvements in navigation performance. The improvements are most pronounced when the GPS signal-to-noise ratios are low and the vehicle is undergoing high-dynamic maneuvers. Ways in which varying degrees of integration might logically evolve from stand alone GPS and inertial systems are examined. The simplest way to integrate the two is to provide a channel for delivering the position and velocity data from the GPS navigation solution to the INS navigation processor. Better results can be obtained by supplying, with proper GPS INS time tags, raw GPS data and data from the INS mechanization algorithms, together with auxiliary sensor data, to an integrate GPS inertial navigation filter. Use of an aided signal in a tracking loop is discussed.

A79-14200 Optimum two dimensional wings in supersonic flows H N V Dutt and A K Sreekanth (Indian Institute of Technology, Madras, India) *Journal of the Astronautical Sciences*, vol 26, July-Sept 1978, p 279-287

The problem of maximizing the lift-to-drag ratio of a slender two-dimensional airfoil in moderate supersonic flows is considered, and a general theory which includes constraints on all the geometrical characteristics of the airfoil is developed Results are presented for the case in which the chord is a prescribed quantity Linear and nonlinear cases are contrasted with respect to the point of maximum thickness and the possibility of a camber ML

A79-14209 On mechanics of gyroscopes in gimbal suspension A lu Ishlinskii (Akademiia Nauk SSSR, Institut Problem Mekhaniki, Moscow, USSR) In Dynamics of multibody systems, Proceedings of the Symposium, Munich, West Germany, August 29-September 3, 1977 Berlin, Springer Verlag, 1978, p 87-96 16 refs

The paper surveys research on the mechanics of gyroscopes in gimbal suspensions from 1939 to 1976 Particular attention is given to the work of Nikolai (1939) on the motion of a balanced gyroscope on a fixed support under the assumption of negligible friction in the gimbal suspension axis, and to the work of Magnus (1955) on the systematic component of the angular velocity of the external gyroscope ring during nutation on a fixed support Later work is also reviewed, with emphasis on Ishlinskii's study (1952) of the behavior of a gyroscope on a moving support BJ

A79-14212 Dynamics of nonideal gyroscopic systems D M Klimov (Akademiia Nauk SSSR, Institut Problem Mekhaniki, Moscow, USSR) In Dynamics of multibody systems, Proceedings of the Symposium, Munich, West Germany, August 29-September 3, 1977 Berlin, Springer Verlag, 1978, p 144-157 8 refs

The paper reviews recent research carried out at the Institute for Problems in Mechanics of the USSR Academy of Sciences in the field of nonideal gyroscopic systems. Two problems regarding the motion of a gyroscope in gimbal suspension with nonideal ball bearings are considered (1) gyroscope dynamics with nonideal ball bearings of the rotor, and (2) gyroscope motion with nonideal ball bearings on the gimbal axes BJ A79-14232 Band spread effect of a Doppler miss distance measurement system A S Hu (New Mexico State University, Las Cruces, N Mex.) In International Telemetering Conference, Los Angeles, Calif, October 18 20, 1977, Proceedings

Pittsburgh, Pa , Instrument Society of America, 1977, p 87 92 Grant No DAAG39 73-C 0011

A computer simulation method and a hardware-in-the-loop simulation method are used to study the band spread effect at short miss distances for single path. Doppler missile scoring systems Computer simulation results indicated that the receiver bandwidth requirement is not critical because the Doppler frequency spectrum is dominated by receiver signal strength fluctuations. System errors were larger for computer simulation results than for hardware simulation results. This was due to the high gain receiver limiting property. B J

A79-14233 ACMR/I system J J Parker (Cubic Corp., Defense Systems Div, San Diego, Calif.) In International Telemetering Conference, Los Angeles, Calif., October 18.20, 1977, Proceedings Pittsburgh, Pa., Instrument Society of America, 1977, p. 95-103

The Air Combat Maneuvering Range/Instrumentation (ACMR/I) system is designed for the training and analysis of fighter pilots in high-performance missile-equipped aircraft. It provides real-time attitude and position data on eight high dynamic fighter aircraft and position data on 12 additional cooperative targets. Digital data is transmitted to and from the target by FSK of the ranging carrier A multiprocessor ground computer using Kalman filter techniques provides a total state vector for each participant at a rate of 10 per second. The Display and Debriefing Subsystem provides real time computer-drawn pseudo-three-dimensional display of the aircraft, total replay capability, and control of the entire system from the operator's console.

A79-14247 JTIDS modular design to use SAW devices C L Grasse (Teledyne MEC, Pało Alto, Calif) In International Telemetering Conference, Los Angeles, Calif, October 18 20, 1977, Proceedings Pittsburgh, Pa, Instrument Society of America, 1977, p 325 335 5 refs

The Joint Tactical Information Distribution System (JTIDS) concept is designed to integrate the military's needs for communica tion, navigation and identification equipments into a cost effective avionic suite A key element to be used in achieving these goals is the surface acoustic wave (SAW) bandpass filter. In order to satisfy the JTIDS requirements of today, as well as the Tactical Information Exchange Systems (TIES) of the future, it is necessary to utilize state of the art SAW resonator/filter designs in conjunction with more conventional SAW bandpass filter technology. Attention is given to the JTIDS architecture, the SAW modular filter bank, the realization of the JTIDS ultranarrow band filters with the aid of a three pole SAW resonator filter, a 350 kHz withdrawal weighted transducer which satisfies JTIDS TACAN requirements, and a 7 MHz wideband communications channel filter

A79-14291 A low cost blade design for a Darrieus-type vertical-axis wind turbine D K Ai (Alcoa Research Laboratories, Pittsburgh, Pa) *Wind Technology Journal*, vol 2, Spring-Summer 1978, p 18-23 13 refs

A brief description of the Darrieus type vertical-axis wind turbine (VAWT) is given, followed by a short history of its development Blade characteristics for the Sandia 5 m and 17 m research turbines are also shown With the mass-balance condition removed, a low cost blade based on a single piece of aluminum extrusion became feasible A set of 6 in chord blades of all airfoil section is used for Sandia's 5 m research wind turbine This blade is now commercially available Other VAWTs using this blade include the 5 m Dynergy machine and the Clarkson College/Alcoa/Agway/ Niagara Mohawk machine Blades of larger chords of a similar design are in the planning. It is expected that an 11 in chord blade will be used for the DOE 8 kW machine to be installed at Rocky Flats, Colorado, and a 24 in chord blade for the DOE's low cost 17 m machines. It is believed that within the size limitation of the existing extrusion presses, the all-aluminum single piece extrusion blade represents the most cost-effective blade for the Darrieus-type VAWT (Author)

A79-14322 The total energy cost of freight transport D B Reister (Oak Ridge Associated Universities, Inc., Oak Ridge, Tenn ) Energy (UK), vol 3, Aug 1978, p 493-498 5 refs

The average total energy required directly and indirectly to ship one ton of freight one mile by rail is estimated. It is found that the average energy cost was about 1500 Btu per ton-mile in 1971, while the cost for a unit train was about 1000 Btu per ton-mile. The total energy costs of freight transport by domestic water, local and intercity trucks, and air are also estimated RI

A79-14401 SAFE Association, Annual Symposium, 15th, Las Vegas, Nev, December 5-8, 1977, Proceedings Canoga Park, Calif , SAFE Association, 1977 308 p \$15

The human factor in safety is considered along with USAF life support equipment costs, problems in contracting for system safety, the development of an automatic nerve agent alarm for chemical defense, regenerative life support systems for nuclear shelters, a pyrotechnic air generator, heat transfer principles in personal protection applications, and design considerations for inflatable head/neck restraint systems. Attention is given to the design of aircraft emergency devices for emergency use, an objective look at disaster exercises, an inflatable restraint system, a microwave radiometric attitude reference system for a rocket-powered pilot escape seat, a relative motion analysis of horizontal collision avoidance, the effectiveness of pilot warning instruments, a performance evaluation of the experimental beacon collision avoidance system, the prevention of helicopter mid-air collisions with the proximity warning device, the development of anti-G valves for high performance aircraft, and an economical approach to an accident information retrieval system GR

A79-14403 Can government specified reliability and maintainability requirements for complex aircrew escape systems be met. R M Sineath (Stencel Aero Engineering Corp., Asheville, N.C.) In SAFE Association, Annual Symposium, 15th, Las Vegas, Nev, December 5-8, 1977, Proceedings Canoga Park, Calif, SAFE Association, 1977, p 8-12

The report summarizes a contractor's experience in complying with Naval Air Systems Command (NAVAIR) Reliability and Maintainability requirements for Aircrew Escape Systems. It provides background and insight into the methodology needed to ensure reliable and easy-to maintain escape systems. Key elements of Reliability (R) and Maintainability (m) Programs are discussed, and how those elements fit with NAVAIR requirements and were effectively implemented. This R/m Program resulted in an aircrew escape system which has been successful in all ejections attempted, and has exceeded all R/m requirements in over two years of in-service use. The author recommends these government specified R/m requirements be applied to all safety equipment rather than just Aircrew Escape Systems (Author)

A79-14410 A relative motion analysis of horizontal collision avoidance J W Andrews (MIT, Lexington, Mass) In SAFE Association, Annual Symposium, 15th, Las Vegas, Nev, December 5-8, 1977, Proceedings Canoga Park, Calif, SAFE Association, 1977, p 58-61 U.S. Department of Transportation Contract No FA77WA-1432, Contract No F19628-78-C 0002

In the design of automated collision avoidance systems, it is difficult to devise resolution strategies which are valid for the wide range of aircraft speeds and collision geometries which may be encountered in normal flight. This is especially true with regard to collision avoidance in the horizontal plane. This paper discusses a technique for the analysis of horizontal relative motion between aircraft and applies the results to the collision avoidance problem By expressing the projected miss distance as a fraction of range, a set of miss distance contours may be constructed which allow determination of the effect of heading changes upon the ultimate closest approach Inspection of these contours allows identification of geometries in which specific resolution strategies are appropriate (Author)

The effectiveness of pilot warning instruments - An engineering model based upon flight test data J W Andrews

(MIT, Lexington, Mass.) In SAFE Association, Annual Symposium, 15th, Las Vegas, Nev, December 5-8, 1977, Proceedings Canoga Park, Calif, SAFE Association, 1977, p

A79-14411

62-67 8 refs US Department of Transportation Contract No FA77WA-1432, Contract No F19628-78-C-0002

'See-and-avoid' is the primary means of assuring safe separation between aircraft for the large fleet of general aviation aircraft which operate under visual flight rules (VFR) For many reasons, however, see-and-avoid as currently practiced offers only limited reliability as a means of separation assurance. Recently serious efforts have been directed toward the development of a pilot warning (or proximity warning) instrument (PWI) which would alert the pilot to the presence of a collision hazard and assist him in visually locating the aircraft in question. In particular, PWI is an integral part of the Automatic Traffic Advisory and Resolution Service (ATARS) which the FAA is developing for possible implementation in the next decade ATARS is an automated ground-based collision avoidance system which utilizes the radar position reports of the Discrete Address Beacon System in order to detect potential collision hazards A description is presented of an investigation involving the study of the effectiveness of the ATARS system GR

A79-14412 Performance evaluation of the experimental BCAS /Beacon Collision Avoidance System/ J Vilcans, J Raudseps, and R W Wisleder (US Department of Transportation, Transporta tion Systems Center, Cambridge, Mass.) In SAFE Association, Annual Symposium, 15th, Las Vegas, Nev, December 5-8, 1977, Proceedings Canoga Park, Calif, SAFE Associa tion, 1977, p 68-72 FAA-supported research

The FAA to date has not endorsed any collision avoidance system (CAS) for airline use. The reasons for this include the incompatibility of the CAS systems tested with the air traffic control (ATC) equipment and procedures, as well as their measured high false alarm rates An alternative system concept, the BCAS, based explicitly on the reception of the Air Traffic Control Radar Beacon System (ATCRBS) signals in space, has been evaluated and shows significant promise of being suitable for becoming an implemented system Analyses and flight test data show that BCAS is a technically feasible concept. Accurate range and bearing can be computed for the passive mode. There is no perceptible interference effect upon ATCRBS surveillance GR

A79-14413 Preventing helicopter mid-air collisions with the proximity warning device O Schoenberger (US Army, Avionics Research and Development Activity, Fort Monmouth, NJ) In SAFE Association, Annual Symposium, 15th, Las Vegas, Nev, December 5-8, 1977, Proceedings Canoga Park, Calif, SAFE Association, 1977, p 73-76

An analysis has been conducted of 105 mid-air collision accidents involving commercial and general aviation aircraft. With the majority of collisions occurring at convergence angles of 0 to 10 degrees, the fact that tail-on collision is very likely in an aircraft environment of large speed differentials is validated. In the late 1960's the mid-air collision problem at U.S. Army Helicopter pilot training bases reached proportions, where the need for an airborne device to reduce the mid-air collision rate became very apparent. In response to this requirement, the Proximity Warning Device (PWD) was developed. The PWD provides a visual and oral warning to the helicopter pilot whenever another helicopter equipped with the same device is within a pilot selected range of 1000, 3000, or 5000 feet and within a relative altitude of plus or minus 300 feet. This provides a 'protective volume' around the helicopter. In an investigation it was found that the PWD was capable of handling extremely high traffic densities without saturation or deterioration of its performance GR

A79-14414 Development of anti-G valves for high performance aircraft R M Shaffstall and R R Burton (USAF, School of Aerospace Medicine, Brooks AFB, Tex.) In SAFE Association, Annual Symposium, 15th, Las Vegas, Nev, December 5-8, 1977, Proceedings Canoga Park, Calif, SAFE Association, 1977, p 77-79 5 refs

The anti-G suit and inflation valve currently in use in the F-15 remained basically unchanged since the 1940's The possibility that improvements would be required was suggested by test pilots in April 1976 Thus, studies were undertaken at the USAF School of Aerospace Medicine to develop an anti G valve which will meet the requirements of today's high performance aircraft. In 1975, Burton et al evaluated the effect of early suit pressurization and various pressurization levels in relaxed, rapid onset acceleration profiles. The results of this study indicated that some early increase in suit pressurization over the standard inflation rate could improve relaxed G tolerances The development of an operational anti-G valve for high performance fighter aircraft is discussed G R

A79 14417 Explosive removal of egress panels for emergency escape from helicopters underwater J L Hinds (US Navy, Ordnance Systems Command, Indian Head, Md ) and D B Moore (Explosive Technology, Inc , Fairfield, Calif ) In SAFE Association, Annual Symposium, 15th, Las Vegas, Nev, December 5-8, 1977, Proceedings Canoga Park, Calif, SAFE Association, 1977, p 116 119

In 1973, a study was conducted to determine the cause of a high number of passenger fatalities occurring in what appeared to be routine egress from helicopters after water ditchings. Survivors of these accidents reported in-rushing water as the main problem in escaping from the aircraft Based on the findings of the study, it was recommended that large troop carrying helicopters need more escape routes A program was in this connection initiated to ascertain the feasibility of using explosive severance techniques in close proximity to human beings underwater. The conducted investigations demonstrated conclusively that explosive charges may be used to obtain large egress hatches in submerged and flooded aircraft compartments with no significant damage to human occupants GR

A systemized approach to helicopter safety A A79-14418 S Hellman, G P Gillespie (US Naval Material Command, Naval Air Development Center, Warminster, Pa ), and M Sloane (Sanders and Thomas, Inc., Pottstown, Pa.) In SAFE Association, Annual Symposium, 15th, Las Vegas, Nev, December 58, 1977, Proceed-Canoga Park, Calif, SAFE Association, ings 1977, p 120-126 5 refs

The paper describes the systemized approach used by the US Navy to develop a mission-specific functionally integrated system of clothing and equipment for each member of a military helicopter air crew Two systems are described in detail. The first system involves inflatable survival systems to enhance chances of survival in a water ditching emergency, emphasis is placed on the investigative processes used to select the most feasible systems for aircraft incorporation The second system described involves an integrated helmet system suitable for the various missions performed by the mobile aircrew-MI men in helicopters

A79-14419 An economical approach to an accident information retrieval system /AIRS/ L T Burrows (US Army, Applied Technology Laboratory, Fort Eustis, Va) In SAFE Association, Annual Symposium, 15th, Las Vegas, Nev, December 5-8, 1977, Proceedings Canoga Park, Calif, SAFE Association, 1977, p 127 130

Aircraft accident prevention and design for crashworthiness would be enhanced by a better knowledge of the accident causes and crash impact forces. Accordingly, the Army established a program for the definition of an economical Accident Information Retrieval

System (AIRS) that would record flight and crash impact data Hamilton-Standard performed the design under contract. The AIRS resulting from this program embodies advanced electronic technol ogy and has an installed weight and cost of approximately 15 pounds and \$10,000 This represents a significant step towards the realization of a compact low cost system that could have application to civil aircraft as well as military helicopters and fighters (Author)

Paracone ejection seat R T Kendall (US A79-14420 Army, Washington, D.C.) In SAFE Association, Annual Symposium, 15th, Las Vegas, Nev, December 5-8, 1977, Proceedings Canoga Park, Calif, SAFE Association, 1977, p

131-135

The Paracone ejection seat system is described, and it is suggested that the system offers many advantages over present parachutes The Paracone inflatable structure consists of a 12-inch diameter tubular plenum gas distribution/flotation chamber that inflates in 1 to 3 sec to 3 psi plus or minus 1 psi. This structure surrounds and attaches to the periphery of the seat structure in the aircraft. One gas generator inflates the torus, and a second generator inflates the plenum/flotation chamber and the distribution ducts Advantages of the Paracone ejection seat with respect to high speed ejection, the terminal velocity impact, and the survival potential after impact are discussed, and the feasibility of constructing Paracone ejection seats is considered ML

A79-14423 Aerodynamics and performance of a gliding parachute with landing brakes H G Heinrich (Minnesota, University, Minneapolis, Minn.) In SAFE Association, Annual Symposium, 15th, Las Vegas, Nev, December 5-8, 1977, Proceedings Canoga Park, Calif, SAFE Association, 1977, p 161-168

Aerodynamic characteristics of gliding parachutes are presented in form of coefficients. Design features of a new gliding parachute are described which has a stagnation chamber for rigidizing the leading edge and aerodynamic brakes for glide angle variation A wind tunnel model and full-sized parachutes have reached glide angles between 30 and 35 deg and showed steady vertical descent with fully deployed brakes (Author)

A79-14424 Parachute partial inversions R B Calkins (USAF, Aerial Delivery and Parachute Branch, Wright-Patterson AFB, Ohio) In SAFE Association, Annual Symposium, 15th, Las Vegas, Nev, December 5-8, 1977, Proceedings Canoga Park, Calif, SAFE Association, 1977, p 176-179

Ever since the personnel parachute was first used, malfunctions and damage from partial inversions have been, and still are, common Damage caused by partial inversion includes friction burns, blown section and gores, broken suspension lines, and broken skirt bands Partial inversions occur when part of the skirt of one section passes under the skirt band of another section and opens inside out, or inverted The popular idea that 'Mae Wests' are caused by 'line overs' is a misunderstanding of what is actually a partial inversion. Ways to reduce or eliminate partial inversion malfunctions have been investigated and a barrier below the skirt has been successfully used

(Author)

A79-14426 A system for survival N F Pooler (USAF, Aeronautical Systems Div, Wright Patterson AFB, Ohio), F B Burkdoll, and N C Gardner (Explosive Technology, Inc., Fairfield, Calif ) In SAFE Association, Annual Symposium, 15th, Las Vegas, Nev, December 5-8, 1977, Proceedings Canoga Park, Calif , SAFE Association, 1977, p 215, 216

A set of passenger aircraft escape systems, employing explosive or pyrotechnic methods, has been designed. The major components are (1) electromechanical mechanisms located in the crew or cockpit areas, (2) interior and exterior initiation handles located at emergency exits, (3) shielded mild detonating cords, and (4) flexible linear shaped cutting charges. Filmed operations have shown that the system opens aircraft emergency exits in less than one thousandth of

a second, automatically deploys slides and/or liferafts, cannot be jammed shut, always jettisons doors outward, can be built into existing structures, and cannot ignite fuels or fuel vapors occurring in survivable crashes S C S

A79 14427 A new dimension in 'SAR' R J Perchard In SAFE Association, Annual Symposium, 15th, Las Vegas, Nev, December 5-8, 1977, Proceedings Canoga Park, Calif, SAFE Association, 1977, p 217 219

The poncho-like covering that protects the occupant of a one man life raft designed for use by astronauts is described. The material used is a film and nylon laminate which offers radar reflection up to 100%, depending upon sea state and the height and distance of the search aircraft. With regard to visual reflectivity, the covering is described as a film which sparkles in the sun like a million orange mirrors. The laminate is light weight, water proof, rot proof, nonporous, and heat reflecting. The evolution of raft design and the limited radar reflectivity of some rafts are considered.

A79-14430 An air launched test vehicle for ejection seat parachutes D R Dennis (Royal Aircraft Establishment, Farn borough, Hants, England) In SAFE Association, Annual Sym posium, 15th, Las Vegas, Nev, December 5-8, 1977, Proceedings Canoga Park, Calif, SAFE Association, 1977, p

#### 227-231

A bomb-like test vehicle has been designed at the Royal Aircraft Establishment, Farnborough, in collaboration with Martin-Baker Aircraft Co Ltd, for determining the performance and ultimate strength, over a range of altitudes, of escape parachutes used with Martin-Baker ejection seats. The vehicle is carried in the bomb bay of a Canberra aircraft and released at speeds up to 400 kn Seat stabilising drogues are then deployed, in the same manner as on the ejection seat system, to extract the escape parachute under test By varying the aircraft release speed and altering the vehicle system time delays the test parachute can be deployed at any selected trajectory speed in the range 150-280 kn EAS. Parachute break up speed is determined by increasing the deployment speed on successive drops until significant parachute damage occurs. The test vehicle is described in detail, together with some typical parachute test data obtained on the GQ Aeroconical escape parachute (Author)

A79-14431 A parachute that goes up R E Rychnovsky (Sandia Laboratories, Livermore, Calif) In SAFE Association, Annual Symposium, 15th, Las Vegas, Nev, December 5-8, 1977, Proceedings Canoga Park, Calif, SAFE Association, 1977, p 232-235 Contract No AT(29-1)-789

A two-stage lifting parachute system has been developed for very low-altitude subsonic and transonic deliveries. The system reduces the impact energy of a payload to one tenth that of a single-stage system. Tests have been conducted from Mach 0.45 to 1.25 with deliveries as low as 85 feet above ground level. Computer simulations indicate that the system can lift a payload over 500 feet for high subsonic deployment velocities. The lifting parachute may be used for recovering the crew and passengers and for removing the instrumentation and/or equipment in cases of emergency. SCS

A79 14439 Clear air turbulence accidents A I Brunstein (National Transportation Safety Board, Washington, D C) In SAFE Association, Annual Symposium, 15th, Las Vegas, Nev, December 5-8, 1977, Proceedings Canoga Park, Calif, SAFE Association, 1977, p 272-274

National Transportation Safety Board air carrier records for 1964-1975 show 68 accidents involving clear air turbulence (CAT) One hundred eighty-four persons were injured and there were thirty-six fatalities Most aircraft involved were jets and most accidents occurred between 31,000 and 35,000 ft in normal cruise CAT forecasting was not particularly accurate. The airlines have suffered severe economic penalties, probably in excess of \$23,000,000 annually. It is concluded that more accurate and timely CAT forecasts are needed, CAT detection systems, airborne and ground-based are needed, and real time weather data are required on the ground and particularly in the cock pit (Author)

A79-14475 # Flight simulators (Aviatsionnye trenazhery) V A Bodner, R A Zakirov, and I I Smirnova Moscow, Izdateľ stvo Mashinostroenie, 1978 190 p 31 refs In Russian

The book deals with the fundamentals of flight-simulator designing and with the mathematical modeling of aircraft systems. The problem of determining dynamic similarity criteria for flight simulators is studied by analyzing the equations of aircraft motion. Some psychophysiological properties of the human operator which must be taken into consideration in the formulation of informational similarity criteria are examined. A method of synthesizing flight-simulator characteristics is outlined, along with mathematical models of an aircraft and its onboard systems. The software of digital and analog flight simulators is reviewed.

A79-14517 # Design of two-dimensional external compression supersonic inlets M D N Rao (Hindustan Aeronautics, Ltd, Bangalore, India), T S Ramamurthy, and B Dattaguru (Indian Institute of Science, Bangalore, India) Aeronautical Society of India, Journal, vol 28, Nov 1976 (Sept 1978), p 391-398 7 refs

The analysis and design of two-dimensional externalcompression inlets with two shock and three shock configurations are reported Consideration is given to variations in inlet geometry (ramp translation and/or rotation) for several engine parameters A computer program, designed to develop an optimal inlet configuration for two turbojet engines, is presented SCS

A79-14550 # Automatic stabilization of helicopters (Avtomaticheskaia stabilizatsiia vertoleta) V A Kozhevnikov Moscow, Izdatel'stvo Mashinostroenie, 1977 152 p 35 refs In Russian

The mathematical model of the helicopter is examined, and the equations of motion are analyzed. The principal topics covered include the dynamic properties of the helicopter rotor, methods of allowing for rotor dynamics in the determination of control forces and moments, autopilots for helicopter stabilization with respect to the center of mass and for stabilizing the center of mass itself, and general synthesis methods for helicopter control systems. Some aspects of the numerical simulation of atmospheric turbulence are discussed.

A79-14613 A miniature air sonar altimeter C W Ross (Plessey Marine, Templecombe, Somerset, England) In Ultrasonics international 1977, Proceedings of the Conference, Brighton, England, June 28-30, 1977 Guildford, Surrey, England, IPC Science and Technology Press, Ltd , 1977, p 448 455 5 refs

An air sonar echo ranging device was developed in prototype form to demonstrate the effectiveness of a single-transducer system, requiring little adjustment for optimum performance. The device is intended primarily as an altimeter for use on miniature remotely piloted aircraft for terrain following applications. This paper describes the single-transducer system design and the associated electronics. Particular attention is given to limitations of near range in the transducer system due to the inherent high Q of the transducer and reverberation in the back mass. B J

A79-14662 Comparison of typical gyro-errors for strapdown applications D K Joos (Bodenseewerk Geratetechnik GmbH, Uberlingen, West Germany) In Symposium on Gyroscope Technology, Stuttgart, West Germany, September 28, 29, 1977, Proceedings Dusseldorf, Deutsche Gesellschaft für Ortung und Navigation, 1978, p 2 0 2 23

Analysis of dynamic errors of strapdown gyrosystems is carried out First, an exact mathematical model of the behavior of a single degree of-freedom floated gyro is developed and the resulting static and dynamic gyro errors are estimated. Since the strapdown system will be sensitive to the rotational and translational vibrations of the vehicle, an anisoinertia term is added, which produces a torque about the output axis if simultaneous oscillations about the spin and Input axis are present. On the basis of measured parameters of the vibrational environment of an actual launch vehicle, gyro drift rates due to dynamic errors are estimated. Error compensation methods for a tuned gyro are discussed. PTH

A79-14663 Inertial measuring unit for strapdown application W Ebert (Litton Technische Werke Freiburg im Breisgau, West Germany) In Symposium on Gyroscope Technology, Stuttgart, West Germany, September 28, 29, 1977, Proceedings

Dusseldorf, Deutsche Gesellschaft für Ortung und Navigation, 1978, p. 3.0-3.24

The basic configuration of an inertial grade strapdown navigation system - the LN 50 consists of the inertial measuring unit (IMU), the computer, and the control and display unit. The inertial measuring unit consists of (1) the mechanical sensor block carrying the three degree of-freedom dry tuned gyros and three single axis dry pendulous accelerometers, and (2) the convection cooled housing containing the sensor block and the electronics consisting of sensor rebalancing electronics, built in test electronics, and power supply The rebalance circuit is based on the forced limit cycle method. The structure of the IMU outputs and inputs is summized, and some navigational test results are presented. PTH

A79-14668 Application of a north seeking heading and attitude reference for the autonomous navigation of helicopters V Held and H Wilhelm (Elektronik System GmbH, Munich, West Germany) In Symposium on Gyroscope Technology, Stuttgart, West Germany, September 28, 29, 1977, Proceedings

Dusseldorf, Deutsche Gesellschaft für Ortung und Navigation, 1978, p. 10.0-10.31

Several concepts for self contained navigation systems for helicopters are available (1) systems with magnetically slaved heading and attitude reference set and Doppler radar, (2) inertial navigation system (INS), and (3) system with north-seeking heading and attitude reference (NHARS) and Doppler radar Simple error models were used to evaluate these three types of systems Factors most heavily influencing the errors of the systems were identified For an assumed straight flight at 120 n mi /hr, a self contained navigation system based on NHARS/Doppler gave errors with reference to the flight distance that were only half those of an inertial navigation system PTH

A79-14671 Considerations on optimal self-alignment of gyrostabilized platforms A Truckenbrodt and P C Muller (Munchen, Technische Universität, Munich, West Germany) In Symposium on Gyroscope Technology, Stuttgart, West Germany, September 28, 29, 1977, Proceedings Dussel-dorf, Deutsche Gesellschaft für Ortung und Navigation, 1978, p 15 0-15 17 7 refs

Optimal self alignment control systems of gyrostabilized inertial platforms are considered. The control system has to fulfill the demands of a short alignment time and of a good alignment accuracy also in the presence of internal and external disturbances. In general, conventional control techniques, such as leveling and gyrocompassing, cannot satisfy these demands simultaneously. Therefore, methods of modern control theory, such as disturbance rejection control and optimal observer design, are applied to the design of self-alignment control systems to improve alignment time as well as alignment accuracy. (Author)

A79-14796 \* # Correlation of combustor acoustic power levels inferred from internal fluctuating pressure measurements U H von Glahn (NASA, Lewis Research Center, Cleveland, Ohio) Acoustical Society of America, Meeting, 96th, Honolulu, Hawaii, Nov 26-Dec 1, 1978, Paper 24 p 12 refs

Combustion chamber acoustic power levels inferred from internal fluctuating pressure measurements are correlated with operating conditions and chamber geometries over a wide range. The variables include considerations of chamber design (can, annular, and reverse-flow annular) and size, number of fuel nozzles, burner staging and fuel split, airflow and heat release rates, and chamber inlet pressure and temperature levels. The correlated data include those obtained with combustion component development rigs as well as engines. (Author)

A79-14834 Influence of liquid oscillations in fuel line on head of pump operating in regimes without reverse flow V G Kinelev (Aviatsionnaia Tekhnika, vol 20, no 3, 1977, p 52 57) Soviet Aeronautics, vol 20, no 3, 1977, p 40-43 Translation

Consideration is given to the effect of fluid self-oscillations in a fuel line on the pressure-head and cavitation-flow characteristics of the pump. These oscillations are conditioned by the formation of separated vortex regions in the screw pump. As pressure drops in the pump entrance, vortex regions become visible due to the appearance of cavitation in the centers of the vortices that produce these regions. Experimental data are examined for the case of a centrifugal screw-pump.

A79-14844 Representation of compressor characteristics in coordinates convenient for computer calculation of GTE parameters V I Bakulev, K A Malinovskii, and V S lakushev (Aviatsionnaia Tekhnika, vol 20, no 3, 1977, p 114-117) Soviet Aeronautics, vol 20, no 3, 1977, p 86-89 Translation

A79-14845 Influence of some factors on GTE turbine blade vibrational energy dissipation A I Bezhenov (Aviatsionnaia Tekhnika, vol 20, no 3, 1977, p 117-121) Soviet Aeronautics, vol 20, no 3, 1977, p 90-93 Translation

Experimental results are presented on the vibration damping characteristics of a turbine blade Particular emphasis is placed on three aspects of the damping problem (1) determination of the magnitude of structural damping as a function of the means of fastening the blades to the footing, (2) investigation of the effect of the transverse force of blades pressing against the footing on structural damping, and (3) study of the conditions of vibrational-energy dissipation into the foundation Graphs are presented describing the dependence of the logarithmic decrement of blade vibrations on the aforementioned factors BJ

A79-14847 Determination of ejector nozzle starting parameters I N Denisov and V F Sivirk in *(Aviatsionnaia Tekhnika,* vol 20, no 3, 1977, p 125 129 ) *Soviet Aeronautics,* vol 20, no 3 1977, p. 98-101 5 refs Translation

A physical flow picture involving the transition from a separated to self-similar (nozzle start up) flow regime is used to develop a model for determining inlet pressure and secondary-contour pressure in a supersonic ejector nozzle at start-up. The method is based on the assumption that at the beginning of start-up, the active-flow boundary layer streamline is tangent to the supersonic nozzle casing, this being the streamline at which total pressure is equal to ambient pressure Computational results are shown to be in good accord with experimental results.

A79-14848 Influence of stator vane canting on alternating stress level in turbine rotor blades A A Kovalev, V A Strunkin, and I I Kurtseva (Aviatsionnaia Tekhnika, vol 20, no 3, 1977, p 129-131) Soviet Aeronautics, vol 20, no 3, 1977, p 102-104 Translation

A79-14849 On calculating the temperature state of filmcooled turbine vanes V I Lokai, E I Gunchenko, and A V Shchukin (Aviatsionnaia Tekhnika, vol 20, no 3, 1977, p 132-135) Soviet Aeronautics, vol 20, no 3, 1977, p 105-108 11 refs Translation

An analysis of experimental data is used to derive boundary conditions of the third kind (stipulating a local heat transfer coefficient for film cooling and an adiabatic wall temperature) for a turbine blade with film cooling These boundary conditions were used to calculate the thermal stress state (temperature distributions) for such a blade A comparison of computational and experimental results shows that recommendations in the literature on the establishment of boundary conditions for this problem are inadequate for calculating the thermal states of such blades with required accuracy BJ

A79-14850 Statistical evaluation of reverser influence on bypass turbojet engine parameters in the forward thrust regime E D Nesterov, I I Plakhova, and E L Simkin (Aviatsionnaia Tekhnika, vol 20, no 3, 1977, p. 135-139) Soviet Aeronautics, vol 20, no 3, 1977, p 109-112 Translation

A79-14858 Basic problem of controlling non-Newtonian fluid flow in roll clearance V I Elizarov (Aviatsionnaia Tekhnika, vol 20, no 4, 1977, p 39-45) Soviet Aeronautics, vol 20, no 4, 1977, p 26 31 Translation

The paper considers the problem of controlling the motion of a non-Newtonian fluid (including such aircraft structural materials as plastics, rubber and heat-insulating materials) in the gap between rotating cylinders. The controls are parameters of a process in which are satisfied inequality constraints on values of functionals characterizing the pressure of flattening produced by the cylindrical rollers and the deviation of temperature in the gap from a specified temperature A minimax approach is taken to the problem of determining controls.

A79-14859 Unmanned flight vehicle design parameter selection N G Zaripov and T K Sirazetdinov (Aviatsionnaia Tekhnika, vol 20, no 4, 1977, p 46-52) Soviet Aeronautics, vol 20, no 4, 1977, p 32-36 6 refs Translation

The paper considers the analytical design of a hypothetical unpiloted flight-vehicle, the problem is posed in terms of a system of ordinary differential equations with inequality constraints on the phase coordinates and controlling parameters. The controlling parameters examined are initial thrust conditions, initial load on the vehicle and the operational time of the engine B J

A79-14863 Controller T K Sirazetdinov and V K Ivanov (Aviatsionnaia Tekhnika, vol 20, no 4, 1977, p 73-79) Soviet Aeronautics, vol 20, no 4, 1977, p 53 58 Translation

The paper considers the analytical design of a system for the automatic control of the longitudinal motion of an aircraft that has feedback with respect to angular velocity of pitch and normal acceleration-loading. The analysis is based on examination of specific technical constraints on the short-period longitudinal motion of the aircraft. An algorithm for realizing the design of the control system is presented.

A79-14865 Airplane wing self-oscillatory bending-torsion vibrations V I Safronov (Aviatsionnaia Tekhnika, vol 20, no 4, 1977, p 87 91) Soviet Aeronautics, vol 20, no 4, 1977, p 66 69 8 refs Translation

Safronov's analytical imitation method (1972) is used to investigate the bending-torsional self-oscillations of a wing system that has at least two degrees of freedom. It is shown that wing-flutter self-oscillations may undergo synphase self-synchronization. B J

A79-14868 Aircraft manufacturing quality assurance A S Shevelev (Aviatsionnaia Tekhnika, vol 20, no 4, 1977, p 103-108) Soviet Aeronautics, vol 20, no 4, 1977, p 79-83 Translation

The paper investigates the problem of establishing relationships between geometrical and physicomechanical functional parameters and technical factors during the machining of aircraft parts by means of allowance-removal from surfaces. The allowance is considered under two aspects as a determinate design-variable and as a random variable. This allows refinement of structural formulas for the allowances as well as calculation of operational dimensions. Consideration is given to the effect of nonuniformity of the allowance on part quality. A79-14869 Automatic resonance condition maintenance during multipoint flight vehicle vibration excitation E A Zharov and V I Smyslov (Aviatsionnaia Tekhnika, vol 20, no 4, 1977, p 111-114) Soviet Aeronautics, vol 20, no 4, 1977, p 87-89 7 refs Translation

Resonance tests involving multipoint excitation of flight vehicles are performed to measure the frequencies, natural modes, and damping coefficients required in dynamic-strength and aeroelasticity computations. A specific feature of such tests is the sustainment of resonance conditions. In the present paper, a system which will au tomatically sustain the resonance conditions is described, and the characteristics of the system's elements are examined. Some test results obtained with the system are reviewed. V P

A79-14870 Optimizing finned pilotless flight vehicle design parameters N G Zaripov (Aviatsionnaia Tekhnika, vol 20, no 4, 1977, p 115-118) Soviet Aeronautics, vol 20, no 4, 1977, p 90-93 5 refs Translation

The paper deals with the problem of optimizing the parameters of finned rockets during the preliminary design phase, when the dimensions of the airframe and the power characteristics of the propulsion system have not been definitively established. The problem of minimizing the relative fuel mass is solved using a minimax approach. The limiting values of the control parameters are determined for specific conditions at the end of the trajectory, which are given in the form of inequalities. V P

A79-14871 Optimizing linear flight vehicle stabilization systems with orthogonal filters A | Kaverin (Aviatsionnaia Tekhnika, vol 20, no 4, 1977, p 118-122) Soviet Aeronautics, vol 20 no 4 1977, p 94 97 6 refs Translation

Optimization of rocket stabilization systems involves difficulties associated with satisfying the stability conditions for an optimal system (factorization and separation of spectral characteristics and transfer functions) and with the actual implementation of optimal filters. The problem is further aggravated when several disturbances are applied to the system. In the present paper, it is shown that these difficulties can be surmounted by approximating the required optimal characteristics of the filter by known orthogonal functions with unknown coefficients, and determining the coefficients from the condition of least rms error. The rms error is minimized on a digital computer. Numerical calculations are carried out for a system with a fourth-order filter, minimizing the rms error with respect to six parameters.

A79-14873 Optimal control of helicopter longitudinal motion on the basis of an operational algorithm B F Mishnev (Aviatsionnaia Tekhnika, vol 20, no 4, 1977, p 128 131) Soviet Aeronautics, vol 20, no 4, 1977, p 104 107 Translation

For a helicopter, automatic pitch control during landing approach is associated with difficulties arising due to considerable changes in the helicopter's aerodynamic performance during this maneuver Linear description of flight dynamics during landing approach does not provide a satisfactory agreement between the model and the actual process. In view of this, an attempt is made to develop an automatic pitch control system on the basis of a sufficiently complete nonlinear description of helicopter dynamics. An operational algorithm for solving the synthesis problem for an optimal automatic pitch control system is proposed, and its adaptation of an onboard digital computer is examined. The transient response of the synthesized system is analyzed.

A79-14874 Airplane takeoff from unpaved airdromes. V J. Pentiukhov (Aviatsionnaia Tekhnika, vol 20, no 4, 1977, p 131 136) Soviet Aeronautics, vol 20, no 4, 1977, p 108-111 Translation

The motion of an aircraft rolling on toroidal wheels along soft plastic ground is analyzed. An expression for calculating the depth of penetration of the wheels, the resistance to rolling, and the take-off distance as a function of the state of the ground and the load acting on the wheels is derived within the framework of Babkov et al (1959) theory of the motion of wheeled vehicles along unpaved ground  $$\rm V\ P$$ 

A79-14876 Optimization of high-aspect-ratio multiweb wing structure A P Timofeev (Aviatsionnaia Tekhnika, vol 20, no 4, 1977, p 139-142) Soviet Aeronautics, vol 20, no 4, 1977, p 115-118 Translation

A method of minimum-weight design is proposed for the system of bulkheads in a large-aspect-ratio monocoque wing The optimal law for varying the thickness of the upper and lower panels is formulated The strength of the structure is analyzed within the framework of beam theory Stresses in structural members operating in the plastic range are calculated, along with the permissible stresses in compressed elements A formal-search algorithm for solving the optimization problem is proposed V P

A79-14974 Aircraft aerodynamic coefficient estimation N K Gupta, W E Hall, and R L Mohr (Systems Control, Inc, Palo Alto, Calif) In Conference on Decision and Control, and Symposium on Adaptive Processes, 16th, and Special Symposium on Fuzzy Set Theory and Applications, New Orleans, La, December 7-9, 1977, Proceedings Volume 1 Piscataway, N J, Institute of Electrical and Electronics Engineers, Inc, 1977, p 296-302 22 refs Navy supported research

The paper reviews advanced statistical and computational techniques used during the last decade to estimate aircraft aerodynamic coefficients from flight test data Topics considered include system identification for aircraft aerodynamic coefficient estimation, preflight test design, post-flight data processing, and model verification Data reconstruction, model structure estimation, and parameter identification are discussed. Examples involving input design, instrument analysis, and post-flight data processing are presented. M L

A79-14977 \* An information matrix approach for aircraft parameter-insensitive control D L Kleinman and P K Rao (Connecticut, University, Storrs, Conn.) In Conference on Decision and Control, and Symposium on Adaptive Processes, 16th, and Special Symposium on Fuzzy Set Theory and Applications, New Orleans, La, December 7-9, 1977, Proceedings Volume 1

Piscataway, N J , Institute of Electrical and Electronics Engineers, Inc., 1977, p 316 325 13 refs Contract No NAS1-14476

The Fisher Information Matrix provides the nucleus of a design procedure for obtaining parameter-insensitive feedback gains in Linear-Quadratic-Gaussian problems. The procedure minimizes a sum of performance and closed loop sensitivity costs, the latter being related to the information content of the system response. Analytical expressions for the appended cost functional and its gradient with respect to the feedback gains are derived. These derivatives serve as the basis of a computationally efficient iterative algorithm that finds the optimal gains. Application of the technique is made to determine low sensitivity feedback gains for a C-5A wing loading alleviation system that has 15 states and three uncertain parameters. (Author)

A79-14978 \* Information distribution in distributed microprocessor based flight control systems R C Montgomery (NASA, Langley Research Center, Flight Dynamics and Control Div, Hampton, Va ) and P S Lee (Virginia Polytechnic Institute and State University, Blacksburg, Va ) In Conference on Decision and Control, and Symposium on Adaptive Processes, 16th, and Special Symposium on Fuzzy Set Theory and Applications, New Orleans, La, December 7-9, 1977, Proceedings Volume 1

 $$P_{iscataway},\,N$  J , Institute of Electrical and Electronics Engineers, Inc , 1977, p  $\,326{\text -}335$ 

This paper presents an optimal control theory that accounts for variable time intervals in the information distribution to control effectors in a distributed microprocessor based flight control system. The theory is developed using a linear process model for the aircraft dynamics and the information distribution process is modeled as a variable time increment process where, at the time that information is supplied to the control effectors, the control effectors know the

time of the next information update only in a stochastic sense. An optimal control problem is formulated and solved that provides the control law that minimizes the expected value of a quadratic cost function. An example is presented where the theory is applied to the control of the longitudinal motions of the F8 DFBW aircraft. Theoretical and simulation results indicate that, for the example problem, the optimal cost obtained using a variable time increment. Markov information update process where the control effectors know only the past information update intervals and the Markov transition mechanism is almost identical to that obtained using a known uniformation update interval.

A79-15016 A nonlinear approach to the design of jet engine control systems B Sridhar and A J Calise (Dynamics Research Corp, Wilmington, Mass) In Conference on Decision and Control, and Symposium on Adaptive Processes, 16th, and Special Symposium on Fuzzy Set Theory and Applications, New Orleans, La, December 7-9, 1977, Proceedings Volume 1

Piscataway, NJ, Institute of Electrical and Electronics Engineers, Inc , 1977, p. 1181-1185 5 refs

This paper uses a multiple time scaling analysis of jet engine dynamics to derive a nonlinear minimum time control law. The ideas are based on concepts taken from singular perturbation theory Further reductions in model order are permitted by this approach, which results in feedback form for the control solution. Numerical results are given which compare the accuracy of the solution with open-loop solutions obtained using conjugate gradient and dynamic programming methods. (Author)

A79-15018 Application of an extended Kalman filter to an advanced fire control system P S Maybeck (USAF, Institute of Technology, Wright-Patterson AFB, Ohio) and R N Lutter (USAF, Avionics Laboratory, Wright Patterson AFB, Ohio) In Conference on Decision and Control, and Symposium on Adaptive Processes, 16th, and Special Symposium on Fuzzy Set Theory and Applications, New Orleans, La, December 7-9, 1977, Proceedings Volume 1 Piscataway, N J, Institute of Electrical and Electronics Engineers, Inc., 1977, p. 1192 1195 12 refs

An extended Kalman filter is developed to aid the tracking of an air-to-air missile from a maneuvering target aircraft. The filter exploits knowledge of the dominant aerodynamically induced lift and drag forces of a non-thrusting missile employing proportional navigation guidance. The filter provides both dynamic tracking estimates in a local inertial frame and estimates of pertinent parameters including the proportional navigation constant linitial research has established the feasibility of this modeling approach to tracking filter development, and current efforts are fully exploring its performance capabilities. The objective is a filter that will provide both accurate, robust tracking estimates and meaningful threat predictive capabilities. (Author)

A79-15020 High angle of attack flight control using stochastic model reference adaptive control R B Asher (Texas Tech University, Lubbock, Tex.) and D Goebel (BAKWVT, Mannheim, West Germany) In Conference on Decision and Control, and Symposium on Adaptive Processes, 16th, and Special Symposium on Fuzzy Set Theory and Applications, New Orleans, La, December 7-9, 1977, Proceedings Volume 1 Piscataway, NJ, Institute of Electrical and Electronics Engineers, Inc., 1977, p 1203-1210. 12 refs

High angle of attack flight control is of utmost importance to military aircraft in air combat maneuvering Flight in this regime have in recent years caused many high performance aircraft to be lost due to departure of the aircraft. The aerodynamics in this regime are highly nonlinear. The problem is compounded by the fact that the aerodynamics are not well known. This paper considers the use of adaptive control in order to perform model following of an 'ideal' aircraft in the presence of uncertain aerodynamic coefficients. In particular, the partitioning approach of adaptive control is extended to the implicit model following problem. This is then used to solve the problem of high angle of attack flight control (Author)

A79-15085 \* Development and evaluation of a helicopterborne water-quality monitoring system J W Wallace (NASA, Langley Research Center, Hampton, Va), R A Jordan (Virginia Institute of Marine Science, Gloucester Point, Va), J Flynn (Hydrolab Corp, Austin, Tex), and R W Thomas (US Environmental Protection Agency, Las Vegas, Nev) In Joint Conference on Sensing of Environmental Pollutants, 4th, New Orleans, La, November 6-11, 1977, Proceedings Washington, D C, American Chemical Society, 1978, p 493-499

A small, helicopter-borne water-quality monitoring package is being developed by the NASA/EPA using a combination of basic in situ water quality sensors and physical sample collector technology The package is a lightweight system which can be carried and operated by one person as a passenger in a small helicopter typically available by rental at commercial airports. Real time measurements are made by suspending the water quality monitoring package with a cable from the hovering helicopter. Designed primarily for use in rapidly assessing hazardous material spills in inland and coastal zone water bodies, the system can survey as many as 20 data stations up to 1.5 kilometers apart in 1 hour. The system provides several channels of sensor data and allows for the addition of future sensors The system will also collect samples from selected sites with sample collection on command An EPA Spill Response Team member can easily transport, deploy, and operate the water quality monitoring package to determine the distribution, movement, and concentration of the spilled material in the water body (Author)

A79-15152 360 deg non-programmed visual display F J Oharek (U S Naval Training Equipment Center, Orlando, Fla ) In Electro Optics/Laser Conference and Exposition, Anaheim, Calif, October 25 27, 1977, Proceedings Chicago, Industrial and Scientific Conference Management, Inc., 1977, p 115 119

The design approach for a large spherical screen laser display system is described Topics considered include the creation of annular images with a probe, the dissection and transmission of annular images, and the reconstruction and projection of annular images to give a nonprogrammed 360 deg visual display. The system uses a probe and model board for input imagery The annular projection lens utilized by the system consists of two confocal hyperbolic reflectors to eliminate astigmatism as well as a series of lens groups to eliminate other aberrations. Twelve laser channels are scanned with one 24 facet laser scanner operating at 45,000 rpm A hardware feasibility demonstration will test the operation of some features of the system.

A79-15153 Visual simulation systems P R Marr (General Electric Co, Ground Systems Dept, Daytona Beach, Fla) In Electro-Optics/Laser Conference and Exposition, Anaheim, Calif, October 25-27, 1977, Proceedings Chicago, Industrial and Scientific Conference Management, Inc, 1977, p 120-130 5 refs

The paper describes visual image generators and display devices used for visual simulation in the training of vehicle operators Systems considered include the computer image generator in conjunction with visual simulation software, camera model genera tion, film image generation, and the hybrid image generator Advantages of virtual image display systems and real image display systems are compared ML

A79-15154 Radar simulation from optical photography B H Freund (Martin Marietta Aerospace, Orlando, Fla.) In Electro-Optics/Laser Conference and Exposition, Anaheim, Calif, October 25 27, 1977, Proceedings Chicago, Industrial and Scientific Conference Management, Inc, 1977, p 131-141

Area correlator navigational guidance systems are described, and the production of scene prediction maps is discussed with attention

to the use of radar cross-section as the sensed variable Topics examined include radar prediction maps, reference data base materials, photographic reconnaissance, terrain slope information, reference generation, data base requirements, geometric reconstruction, and feature detection and modification Each image is digitalized by a precision scanning microdensitometer, and feature detection and modification is performed by a specially configured digital image processing system consisting of a computer with 12 million words of disk storage, a digital coordinagraph, and a high-resolution digital television monitor ML

A79-15156 Multiple laser tracker operations W W Steele (U S Army, Yuma Proving Ground, Ariz) In Electro-Optics/Laser Conference and Exposition, Anaheim, Calif, October 25-27, 1977, Proceedings Chicago, Industrial and Scientific Conference Management, Inc., 1977, p 151-158

Three laser tracking systems called precision aircraft tracking systems (PATS) comprise the basic position or trajectory measuring instrumentation in the described real-time data collection system PATS are discussed with attention to maintenance, safety, calibra tion, major sources of errors, and data reduction techniques Real time and batch data reduction schemes are characterized PATS is found to be a useful tracking device for helicopters, fixed wing aircraft, and ground vehicles Applications to the Navstar Global Positioning System, artillery projectile tracking, and tracking at clifferent wave lengths are considered ML

A79-15159 General principles of automatic video trackers II - Area trackers F J Thomas and C A Winsor (Martin Marietta Aerospace, Orlando, Fla) In Electro Optics/Laser Conference and Exposition, Anaheim, Calif, October 25-27, 1977, Proceedings Chicago, Industrial and Scientific Conference Management, Inc, 1977, p. 184-193

The principles, structure, and applications of automatic video trackers are discussed Techniques for synthesizing tracking signatures from raster scanned video are described, and algorithms for deriving estimates of tracking errors by comparing real time tracking signatures with stored reference signatures are introduced and illustrated with laboratory data The effect of change in sensor footprint (resulting from range closure) upon tracking accuracy is examined, and techniques for minimizing these errors are considered The performance of automatic trackers in tests is indicated ML

A79-15178 Acousto-optic methods of character generation for aircraft laser displays H J Aronson (Harmon J Aronson Associates, Wayne, N J) and H Green (U S Naval Material Command, Naval Air Development Center, Warminster, Pa) In Electro Optics/Laser Conference and Exposition, Anaheim, Calif, October 25-27, 1977, Proceedings Chicago, Industrial and Scientific Conference Management, Inc, 1977, p 375-379

A versatile laser display system has been developed as a high intensity device to be used along with a diffractive collimatorcombiner lens for a pilot's head up display. The system overcomes the lack of brightness inherent in the CRT displays under conditions of high ambient light. The system scans a laser beam over a 4 x 4 inch screen with 500 x 500 spot resolution and a position accuracy of 0.0076 inches. The maximum scanning rate is about 100,000 inches/sec. This rate is achieved during raster scanning at television rates. A high performance acoustooptic modulator and deflectors are used as the active elements to control the laser beam. Various types of character generation are described including stroke writing, raster, dot matrix, and hybrid character generation.

A79-15205 Assembly and repair of aircraft engine parts using pulsed YAG lasers R W Beall (Bendix Corp , Energy Controls Div , South Bend, Ind ) In Electro Optics/Laser Conference and Exposition, Anaheim, Calif , October 25-27, 1977, Proceedings Chicago, Industrial and Scientific Conference Management, Inc , 1977, p 780-784

Welding small parts of nickel base alloys such as the various inconels 600 and 700 series, hastelloys, Rene 41 and waspalloy, can present difficulties because of thermal distortion and cracking The purpose of this paper is to familiarize the manufacturing engineer with some commercially available types of pulsed YAG laser welding equipment and its application to these problems (Author)

A79-15211 Application of shock-tube technology to the measurement of heat-transfer rate to gas turbine components M G Dunn and F J Stoddard (Calspan Corp , Buffalo, N Y ) In Shock tube and shock wave research, Proceedings of the Eleventh International Symposium, Seattle, Wash , July 11-14, 1977

Seattle, Wash , University of Washington Press, 1978, p 56-65 17 refs Contract No F33615-76-C-2092

A portion of the first-stage stationary inlet nozzle of the TFE-731-2 engine has been instrumented and tested. The experimental apparatus consisted of a helium-driven shock tube (as a short-duration source of high-temperature) and a high-pressure gas, driving a nozzle-test-section device mounted near the exit of a primary shock-tunnel nozzle and extending into the shock-tunnel receiver tank. The nozzle-test-section device consists of a forward transition section with a circular opening facing the supersonic primary nozzle flow and with the external shape of a frustum of a cone Internal contouring is provided to transform the circularsection subsonic intake flow into one filling a 176-degree annular segment having a geometry approximating that of the entrance to the turbine stator stage in a turbojet. Detailed measurements of static pressure in the test section and heat-transfer rate on the stator sector have been obtained (Author)

A79-15351 Annual Reliability and Maintainability Symposium, Los Angeles, Calif, January 17-19, 1978, Proceedings Symposium sponsored by IEEE, IES, ASME, ASQC, System Safety Society, AIAA, AIIE, and SOLE New York, Institute of Electrical and Electronics Engineers, Inc., 1978 557 p. Members, \$16, nonmembers, \$24

Models of reliability and maintainability of systems are studied, and reliability concepts, attitudes, and policies are described Topics discussed include logistics supportability testing, Air Force experience with reliability improvement warranties (RIW), time series analysis of failure data, contractor risk associated with RIWs, mechanical reliability for low cycle fatigue, effects of on-off cycling on equipment reliability, a life-cycle management cost model, fault-tree analysis with probability evaluation, computer-graphic design for human performance, and early identification of highmaintenance helicopters PTH

A79-15359 Tacan RIW program A J Hauter and C W Strempke (Rockwell International Corp., Collins Avionics Group, Cedar Rapids, Iowa) In Annual Reliability and Maintainability Symposium, Los Angeles, Calif, January 17-19, 1978, Proceedings New York, Institute of Electrical and Electronics Engineers, Inc., 1978, p. 62.65

For Tacan, the reliability improvement warranty (RIW) program means a fixed price per unit delivered, a field MTBF requirement, and a fixed price to repair all returned equipment for a period of five years from date of first equipment delivery for two years from date of last delivery. In addition to the penalty of additional repair cost to the contractor if the MTBF was not achieved, there are also the additional penalties of (1) consignment of spares if the guaranteed MTBF is not met and (2) price adjustments for repair turnaround time greater than specified. The paper summarizes the reliability demonstration tests and field MTBF results for the Tacan program PTH

A79-15360RIW data collection and reporting method RC Day and L EMcIntyre (Lear Siegler, Inc, Instrument Div,Grand Rapids, Mich )In Annual Reliability and MaintainabilitySymposium, Los Angeles, Calif, January 17 19, 1978, Proceedings<br/>New York, Institute of Electrical and ElectronicsEngineers, Inc, 1978, p 66-72

RIW Programs with or without an MTBF guarantee usually contain a requirement for RIW data This paper explains the different types of reports that can be beneficial to both the contractor and the military A description of raw data requirements, their sources, and the formulas used to produce the summary reports will be given Operation of the USAF's Autodin System will be explained (Author)

A79-15369 Designing-in reliability - A new approach J A Tazartes (Litton Systems, Inc., Woodland Hills, Calif.) In Annual Reliability and Maintainability Symposium, Los Angeles, Calif, January 17-19, 1978, Proceedings New York, Institute of Electrical and Electronics Engineers, Inc., 1978, p 130 135

This paper describes the new approach used to design reliability, maintainability and producibility in the Litton F 18 Inertial Naviga tion System The principles and operation of the In-Process Design Analysis concept are described. Particular emphasis is placed on the fact that reliability and maintainability cannot be considered as isolated disciplines, but instead are to be regarded as part of a complete body of interrelated disciplines to be implemented as a complete package The role of the Design Analysis group (Design guidelines, Designer R&M education, Past Problem avoidance, Tradeoffs, Analysis definition and Approval) is discussed. Three design phases are then successively examined for goals, procedures and results Results of the In-Process Design Analysis phase indicate that the hundreds of improvements already introduced in the design by this procedure will lead to a considerably more reliable and more maintainable system (Author)

A79-15371 Flight control safety - A total systems approach J W Davison, G L Fileccia (USAF, Flight Dynamics Laboratory, Wright-Patterson AFB, Ohio), K A Fudge, L S Gephart (Dayton, University, Dayton, Ohio), and H G Tinsley (FAA, Washington, D C ) In Annual Reliability and Maintainability Symposium, Los Angeles, Calif, January 17-19, 1978, Proceedings New York, Institute of Electrical and Electronics

Engineers, Inc., 1978, p. 143 150

A total systems analysis procedure is developed for the identification of the safety hazards or risks associated with the use of a defined flight control system for a low visibility (Category III) approach and landing The analysis includes the ground transmitting system with monitoring, the airborne automatic flight control system, and both the pilot and crew procedures Probabilistic estimates of the overall safety for the example of the C 141 test aircraft were determined via a basic decision tree model and a sensitivity analysis B J

A79-15373 Analysis of the economic benefits of utility helicopter safety design features J E Hicks (US Army, Agency for Aviation Safety, Fort Rucker, Ala) In Annual Reliability and Maintainability Symposium, Los Angeles, Calif, January 17 19, 1978, Proceedings New York, Institute of Electrical and Electronics Engineers, Inc, 1978, p 157-161 6 refs

An analysis of the economic benefits of providing crashworthiness and other flight safety improvements within future Aimy utility helicopters is discussed. The analysis is based on a study of Army/Bell Helicopter UH-1H aircraft accident reports and projects future accident losses for a number of candidate utility helicopter designs. Losses are projected for a twenty year period of peacetime operation. Projections are derived based on each candidate's design features and the effectiveness of these features in accident/injury prevention under the particular circumstances in each UH-1H accident. (Author)

A79-15374 Economics of commercial aviation safety H W Wynholds (ECON, Inc., San Jose, Calif.) and L Rass (Caputo, Liccardo, Rossi and Sturges, San Jose, Calif.) In Annual Reliability and Maintainability Symposium, Los Angeles, Calif., January 17-19, 1978, Proceedings New York, Institute of Electrical and Electronics Engineers, Inc., 1978, p. 162-166. 29 refs This paper addresses the fundamental issues of commercial aviation safety and economics for an industry that provides a service (transportation) for which there is a cost of production and a value of that service. The issue of just which level of safety best promotes the public interest can then be argued it is shown that fundamental societal value judgements must be solved in order to determine the degree of commercial aviation safety that is socially optimal. It is also suggested that considerable care is required to arrive at an optimal social policy due to the complexity presented by the interaction of the regulated airlines and the relatively unregulated aircraft manufacturers. Highly simplified models may be useful in delineating some of the issues in these more complex and realistic problems of safety, economics and regulation.

A79-15379 Time-dependent failure rates for jet aircraft M B Shurman (Boeing Aerospace Co, Logistics Support and Services Div, Seattle, Wash ) In Annual Reliability and Maintainability Symposium, Los Angeles, Calif, January 17-19, 1978, Proceedings New York, Institute of Electrical and Electronics Engineers, Inc., 1978, p. 198-203. 10 refs

Extensive field experience data show that airplane failure rates decrease with sortie elapsed flight time. The data are used to develop an empirical failure rate equation. The time dependent behavior may be explained by the changing environment, especially in a sortie's initial phases, and occurs on every sortie. This failure rate model is used to derive new equations for reliability, probability density function, expected number of failures after thouis of flight, MTBF, availability, and expected time of failures (given that a failure occurred) The model's realism is demonstrated by comparing its predictions with newly acquired E 3A (AWACS) and B-52 field experience data. Finally, there is a discussion of the model's implications on reliability flight test demonstrations, the phrasing of reliability and reliability related requirements in RFPs and specifications, the formulation of environmental test requirements for gualification and burn-in of airplanes and their subsystems, life cycle cost models, and reliability improvement warranties (Author)

A79-15382 Operational influences on maintainability L J Phaller (Westinghouse Electric Corp., Baltimore, Md.) In Annual Reliability and Maintainability Symposium, Los Angeles, Calif, January 17-19, 1978, Proceedings New York, Institute of Electrical and Electronics Engineers, Inc., 1978, p 218-221

Historical data collected by both DOD and its equipment suppliers on ground-based electronic equipment has shown that a large disparity exists between predicted and field recorded maintenance times. A study conducted on four ground electronic equipments demonstrated that there are two general categories of influences that cause this disparity those attributable to the manufacturer and those attributable to the operational environment It is found that operational factors comprise as much as 84% of the total disparity B J

A79-15385 Operational influence on avionics reliability G A Kern (Hughes Aircraft Co., Culver City, Calif) In Annual Reliability and Maintainability Symposium, Los Angeles, Calif, January 17 19, 1978, Proceedings New York, Institute of Electrical and Electronics Engineers, Inc., 1978, p 231-242 11 refs USAF sponsored research

The effect of operational influences on the reliability of airborne avionics equipment was studied. The primary objectives were (1) to identify the significant factors that influence the reliability of USAF avionics equipment, and (2) to develop mathematical models which relate these factors to the demonstrated, required, and field-operational reliability results. Developmental and operational performance histories of 16 different avionics equipments were examined, several of the equipments had been used on two or more aircraft, so that performance differences could be compared. Recommendations for more consistent reliability assessment methods are presented, and the mathematical models are described.

A79-15391 RPM - A recent real life case history J M Clarke and W P Cougan (General Electric Co., Aerospace Electronic Systems Dept, Utica, N Y ) In Annual Reliability and Maintainability Symposium, Los Angeles, Calif, January 17-19, 1978, Proceedings New York, Institute of Electrical and Electronics Engineers, Inc., 1978, p. 279-285

This paper presents a result-oriented case history of a reliability growth and demonstration test program conducted for a complex airborne surveillance radar processing system under Combined Environmental Reliability Test (CERT) conditions The reliability growth or Test Analyze-And Fix (TAAF) test plan was dimensioned in accordance with the methodologies presented by Selby and Miller (1970) and by Duane (1964) The paper describes in detail the significant elements of the test program including TAAF planning methods, the actual time-related pattern of growth test failure precipitation and the effects of changing CERT conditions, the method of implementing an effective closed-loop corrective action system, approaches taken to determine the achieved reliability growth level, and finally, the reliability demonstration test results

(Author)

A79-15402 The F/A-18 challenge - Readiness and low total cost C M Mitchell (US Naval Air Systems Command, Washington, D C), J P Capellupo, and R L McGee (McDonnell Douglas Corp, St Louis, Mo) In Annual Reliability and Maintainability Symposium, Los Angeles, Calif, January 17-19, 1978, Proceedings New York, Institute of Electrical and Electronics Engineers, Inc., 1978, p 412-416

The F/A-18 'Hornet' strike fighter represents the next generation aircraft to be introduced into the Navy inventory. This paper summarizes some of the reliability and maintainability activities of the program with attention given to Hornet design and program decisions, the stores management set, the inertial navigation set, the HUD, ground power switching, the radar, and the engines. The integrated test plan for the Hornet is described along with the operational mission environment and demonstration testing. B J

A79-15403 Cost and operational effectiveness of R&M improvements S J Blewitt (Boeing Vertol Co, Philadelphia, Pa) In Annual Reliability and Maintainability Symposium, Los Angeles, Calif, January 17-19, 1978, Proceedings New York, Institute of Electrical and Electronics Engineers, Inc., 1978, p 417 421

The Boeing Vertol Company completed a study under contract to the U S Army Air Mobility Research and Development Laboratory (USAAMRDL), to develop a technique for evaluating the cost and operational effectiveness of potential aircraft modifications that affect reliability and maintainability. The methodology considers the vehicle changes in the context of a task accomplishment approach, that is, the change is evaluated in terms of its effect on the aircraft's ability to perform a specific mission. The evaluation technique is easily usable by those involved in the decision-making process.

(Author)

A79-15404 Cost effective improvement of the timeless C-130 Hercules ainlifter J J Duhig, Jr and J L South (Lockheed-Georgia Co, Marietta, Ga) In Annual Reliability and Maintainability Symposium, Los Angeles, Calif, January 17-19, 1978, Proceedings New York, Institute of Electrical and Electronics Engineers, Inc. 1978, p 422 427 6 refs

The program used for identifying and implementing cost effective technology improvements for the C-130 Hercules is described Improvement goals encompassing reliability, maintainability, productivity, and mission capability are defined, and a four step product upgrading plan is outlined. The methods and techniques used in developing and evaluating improvement alternatives are discussed and examples of recent modernization changes are presented. Tracking charts display the effectiveness of the C-130 upgrading effort. Significant progress towards achievement of cost effective improvement goals is shown. (Author) A79-15410 Maintainability by design J M Wellborn and G W Lawson (General Electric Co, Lynn, Mass) In Annual Reliability and Maintainability Symposium, Los Angeles, Calif, January 17-19, 1978, Proceedings New York, Institute of Electrical and Electronics Engineers, Inc, 1978, p 478-485

The planning of maintainability for the T700-GE-700 turboshaft engine is described Evolution and design for maintainability are traced from the demonstrator program through the official model qualification test demonstration Attention is directed to maintainability management and to management treatment of quantitative and qualitative requirements. It is suggested that the development of a truly maintainable engine requires that maintainability be given a consistent high priority.

A79-15411 Early identification of high-maintenance helicopters T R McCreary (Bell Helicopter Textron, Fort Worth, Tex.) In Annual Reliability and Maintainability Symposium, Los Angeles, Calif. January 17 19, 1978, Proceedings New York, Institute of Electrical and Electronics Engineers, Inc., 1978, p 486-491 10 refs

This study describes a method of predicting which helicopters within a given fleet will require an unusually large amount of maintenance during the life cycle. Parameters have been identified which, when combined into a 'cluster analysis' type of algorithm, correlate with those helicopters that will require high maintenance (Author).

A79-15460 Bearing errors in the VHF omnirange due to scattering from wires H Gruenberg (Syracuse University, Syracuse, N Y) *IEEE Transactions on Antennas and Propagation*, vol AP-26, Nov 1978, p 810 819 7 refs U S Department of Transportation Contract No FA73WA-3272, Contract No F30602-C 0121

Scattering from obstacles in the vicinity of a VHF omnirange can cause bearing errors in aircraft receivers A general formula is developed for the bearing error due to an arbitrary scatterer in terms of its scattering radiation pattern. The theory is then applied to get specific results for a long horizontal wire. The current distribution on the wire, the scattered field, and the bearing error are computed by a transform method, and all integrals are evaluated asymptotically by the saddle point method. The final result clearly shows the dependence of the bearing error on all system parameters. The theoretical conclusions are all found to be consistent with the results of numerous experiments carried out by the Federal Aviation Administration (FAA). Some results and speculations are presented for multivire lines. (Author)

A79-15540 # Fibre composite reinforcement of cracked aircraft structures A A Baker and M M Hutchison (Department of Defence, Aeronautical Research Laboratories, Melbourne, Australia) In Reinforced Plastics/Composites Institute, Annual Conference, 33rd, Washington, D C, February 7 10, 1978, Proceedings

New York, Society of the Plastics Industry, Inc , 1978, p 17-E 1 to 17-E 8

The fatigue performance of a range of commercially available adhesive materials has been examined to enable the selection of an adhesive system suitable for bonding of fibre composite reinforcements to cracked aircraft structures. Small constant stress cantilever 7075-T6 aluminum alloy fatigue specimens were used to evaluate the characteristic of the adhesives and also to examine the feasibility of using fibre composites to control crack propagation. The adhesives selected for the repair application required curing at 130 C which, due to the low thermal expansion of the composite, induced residual tensile stresses in the aluminum at room temperature Wedge-loaded, precracked stress-corrosion specimens were used to show that these internal stresses do not significantly limit the practical usefulness of the proposed repair schemes. Finally, three practical aircraft repairs are described, two of which are currently being evaluated under operating conditions (Author) A79-15559 California airport monitor noise data S R Lane (Science Applications, Inc., McLean, Va.) and R Procunier (U.S. Environmental Protection Agency, San Francisco, Calif.) In Inter noise 78 Designing for noise control, Proceedings of the International Conference, San Francisco, Calif., May 8 10, 1978 Poughkeepsie, N.Y., Noise Control Foundation,

#### 1978, p 739-742

The study determines whether noise level readings vary from one monitoring system to another, given that the same acoustic event occurs at each system Another major objective is to compare the average operational noise level for a particular aircraft type with the type certification data often used as a basis for predicting average aircraft noise levels in airport communities. The study is conducted for the DC 9 aircraft at five airports currently operating automatic noise monitoring systems, but the comparative study is restricted to San Jose and Orange County. The question is raised as to whether certification flight operations and thus certificated noise levels represent the in-service operations and the real noise exposure at airports, or whether the aircraft delivered to the airlines are equivalent to the particular aircraft that is certified.

A79-15569 Boeing's noise technology facilities C D Simcox (Boeing Commercial Airplane Co., Seattle, Wash.) In Internoise 78 Designing for noise control, Proceedings of the International Conference, San Francisco, Calif., May 8-10, 1978 Poughkeepsie, N.Y., Noise Control Foundation,

1978, p 983 998 6 refs

The paper describes the individual test facilities constituting a complete laboratory for supporting the entire spectrum of noise technology development and testing associated with modern com mercial transport aircraft. The capability exists to conduct research and development on noise reduction techniques for isolated noise components, to evaluate and demonstrate suppression concepts on engine and aircraft, to support customer related problems, and to conduct flyover and certification testing. Attention is given to the large anechoic test chamber, turbomachinery test facility, acoustic material test center, anechoic/reverberant chambers, quiet air facility, model jet flow facility, low-speed acoustic wind tunnel, glider airframe noise facility, and full scale demonstrators. The schematic of the acoustic data processor system is briefly discussed. P.T.H.

A79-15664 Stability and pressure measurements in the Naval Surface Weapons Center hypervelocity tunnel J A F Hill (US Navy, Naval Surface Weapons Center, Silver Spring, Md) In ICIASF '77, International Congress on Instrumentation in Aerospace Simulation Facilities, 7th, Shrivenham, England, September 6-8, 1977, Record New York, Institute of Electrical and Electronics Engineers, Inc., 1977, p 113-124 5 refs

The hypervelocity tunnel at the Naval Surface Weapons Center (White Oak Laboratory) is a new facility designed to provide a unique capability for hypersonic tests at high Reynolds numbers The run time is about 1.5 seconds of which 0.5-0.7 seconds represent usable test time. Techniques are described for obtaining both stability and pressure-distribution data while pitching the model up to 30 degrees during this time. Conventional strain-gage balances are used to obtain stability data The principal problem is to eliminate the effects of sting-balance-model oscillations from the data record Experiences with both analog and digital filters are reported. Pressure measurements are made with transducers mounted inside the models and connected to the pressure orifices with short lengths of tubing. A criterion has been developed for selecting tubing diameters which produce a fast but nonoscillatory response. Stability and pressure data obtained on sharp and blunted cones are presented Excellent agreement has been obtained both with theory and with data obtained at fixed incidence (Author)

A79-15665 \* A dynamic calibrating apparatus for cross derivative experiments E S Hanff (National Aeronautical Establishment, Ottawa, Canada) In ICIASF '77, International Congress on Instrumentation in Aerospace Simulation Facilities, 7th, Shrivenham, England, September 6-8, 1977, Record New York, Institute of Electrical and Electronics Engineers, Inc., 1977, p 125-134 5 refs Contract No NASw-2780

A calibrating apparatus intended to verify the validity of the methodology employed for the determination of aerodynamic cross and cross-coupling moment derivatives has been developed and successfully tested. It has so far been used in the cases of pitching, yawing and plunging oscillation and is soon to be utilized to verify the approach employed in the determination of cross derivatives due to rolling. The apparatus is based on the substitution of generally unpredictable aerodynamic moments by accurately known electromagnetically induced ones that can then be used to verify the correctness of the methods used for the determination of derivatives (Author)

A79-15769 The implementation and practical verification of a superposition method for the solution of elastic crack problems P Bartholomew (Royal Aircraft Establishment, Farnborough, Hants, England) In Numerical methods in fracture mechanics, Proceedings of the First International Conference, Swansea, Wales, January 9-13, 1978 Swansea, Wales, University College of Swansea, 1978, p. 336 349, 14 refs

The paper demonstrates a superposition method which provides a practical and efficient method for the solution of linear elastic crack problems. The method approximates the linear elasticity solution over a substructure containing the crack tip by the superposition of appropriate singular stress fields and a relatively coarse finite element mesh. A hybrid variational principle is employed to ensure displacement compatibility between this substructure and adjoining ones employing finite elements alone. A key feature of the method is that it may be implemented by adding routines to existing finite element packages. The particular implementation discussed here is intended for use in the aircraft industry (Author)

A79-15794 # Finite element analysis of fatigue crack growth in aircraft components J Backlund and S Sjostrom (Linkoping Institute of Technology, Linkoping, Sweden) In Numerical methods in fracture mechanics, Proceedings of the First International Conference, Swansea, Wales, January 9-13, 1978

Swansea, Wales, University College of Swansea, 1978, p 787-797 8 refs

The growth of surface cracks in three-dimensional bodies subjected to spectrum loadings and the residual strength of such bodies have been computer-simulated Crack propagation was simulated using Forman's law on the basis of stress intensity factors deduced from FEM obtained strain energies Reasonable agreement with experimental data was obtained both for crack propagation and residual strength BJ

A79-16010 Topics in fluid film bearing and rotor bearing system design and optimization, Proceedings of the Design Engineering Conference, Chicago, III, April 17-20, 1978 Conference sponsored by the American Society of Mechanical Engineers Edited by S M Rohde (GM Research Laboratories, Warren, Mich.), P E Allaire (Virginia, University, Charlottesville, Va.), and C J Maday (North Carolina State University, Raleigh, N.C.) New York, American Society of Mechanical Engineers, 1978 277 p. Members, \$15, nonmembers, \$30

Studies ranging from bearing analysis to shaft optimization in rotating machinery are considered. The discussion focuses on fluid film bearing analysis, squeeze film damper analysis, rotor-bearing systems, and optimization of rotor-bearing systems. Papers are presented which reflect the emphasis in the current literature on the dynamics of journal bearings. Studies of the stiffness and damping coefficients as well as general dynamic shaft motions are described. Several papers address the design of fluid film bearings for minimum parasitic power loss. Sophisticated analyses of squeeze film dampers used in both large-scale industrial turbomachinery and high-speed jet aircraft-type engines are presented which allow their performance in real machinery to be predicted with confidence A high level of modeling capability is being reached in the analysis of complex rotor bearing systems S D

A79-16012 The influence of tilting pad bearing characteristics on the stability of high speed rotor-bearing systems. J C Nicholas, E J Gunter, and L E Barrett (Virginia, University, Charlottesville, Va) In Topics in fluid film bearing and rotor bearing system design and optimization, Proceedings of the Design Engineering Conference, Chicago, III, April 17 20, 1978

New York, American Society of Mechanical Engineers, 1978, p 55-78 20 refs

This work develops a computer design optimization for tilt pad bearings A stability analysis is carried out for an 11-stage centrifugal compressor supported by eight geometrically different pairs of 5-pad tilt pad bearings. The compressor represents a typical class of machine with a relatively flexible shaft often encountered in industry. The zero preloaded, centrally pivoted, load on pad bearing design provides the best stability characteristics to the compressor Increasing preload and/or offset from this design decreases stability. Pad loading makes little difference at high Sommerfeld numbers. From the results of the stability analysis, a stability parameter is deduced that provides a quick design guide to machine stability for tilt pad bearings. A critical speed and unblance response analysis is undertaken for the compressor with the zero preload, centrally pivoted, load on pad bearings. This bearing design also provides good unblance response characteristics to the compressor system.

(Author)

A79-16078 # Development of an environmental design and test guide for Army rotary-wing aircraft D R Artis, Jr (U S Army, Applied Technology Laboratory, Fort Eustis, Va) In Combined environments Technology interrelations, Proceedings of the Twenty fourth Annual Technical Meeting, Fort Worth, Tex, April 18 20, 1978 Mount Prospect, III, Institute of Environmental Sciences, 1978, p 10-15 6 refs

The first draft of an environmental design and test guide for Army rotary wing aircraft will be prepared and coordinated with professional societies. The guide will elaborate upon the following general observations (1) the single most influential environmental elements affecting mission aborts are rain and low temperature for attack aircraft, icing for cargo aircraft, low temperature for observation aircraft, and icing for utility aircraft, and (2) the single most influential environmental elements affecting flight safety were rain for attack aircraft, rain, soil particles, and low temperature for observation aircraft, and soil particles for utility aircraft BJ

A79-16087 # The perils and pitfalls of low-cost vibration alternatives - Practical experience with pneumatic exciters for production screening H Caruso (Westinghouse Product Qualification Laboratory, Pittsburgh, Pa) In Combined environments Technology interrelations, Proceedings of the Twenty-fourth Annual Technical Meeting, Fort Worth, Tex, April 18-20, 1978 Mount Prospect, III, Institute of Environmental Sciences, 1978, p 66-69 5 refs

A79-16092 # The integration of airport planning and environmental assessment - A focus on air quality analysis K M Ching (Bolt Beranek and Newman, Inc., Cambridge, Mass.) and K B Alschuler (Skidmore, Owings and Merrill, Boston, Mass.) In Combined environments Technology interrelations, Proceedings of the Twenty-fourth Annual Technical Meeting, Fort Worth, Tex., April 18-20, 1978 Mount Prospect, III, Institute of Environmental Sciences, 1978, p. 139-148.6 refs

The paper describes the opportunities for the effective use of environmental information at all levels of airport planning and focuses on specific examples in the area of air quality assessment and air pollution mitigation. The environmental assessment is performed in terms of a problem-oriented approach to the transportation planning process. Pollution prediction models are discussed for such specific emission sources as aircraft, automobiles, service vehicles, and power plants and incinerators. Pollution abatement technology and mitigating measures are briefly reviewed.

A79-16111 # Aircraft structural reliability prediction based on dynamic loads and ultimate strength test data H B Chenoweth (Rockwell International Dynamics Laboratory, Los Angeles, Calif) In Combined environments Technology interrelations, Proceedings of the Twenty-fourth Annual Technical Meeting, Fort Worth, Tex, April 18-20, 1978 Mount Prospect, III, Institute of Environmental Sciences, 1978, p 352-356 8 refs

A method for predicting aircraft structural reliability is developed based on USAF static test records of major components between 1950 and 1970, and various selected dynamic load distributions. The prediction method uses the Lustig static test failure sample to derive a strength failure probability distribution. Predictions are analyzed using dynamic distributions derived from atmospheric turbulence and maneuver load information. The resulting data enable the reliability estimation of aircraft structures under actual or projected dynamic loads.

A79-16157 # Navigation planning - Need for a new direction W W Bailey (General Accounting Office, Washington, D C) In Air navigation - Today and in the year 2000, Proceedings of the National Aerospace Symposium, Atlantic City, N J, April 25-27, 1978 Washington, D C, Institute of Navigation, 1978, p 3-8

Consideration is given to various currently used navigation systems, such as VOR, Tacan, Loran A and D, Omega, and Doppler radar systems An alternative plan is developed where the 13 currently used navigation systems are divided into three categories needed systems, potentially needed systems, and unneeded systems The needed systems, i.e., Navstar, inertial and Doppler radar, and marine nondirectional beams, are described in terms of coverage and accuracy, reliability, military needs, and costs Recommendations are made for the development and implementation of a single, government-wide navigation planning agency.

A79-16158 # Aeronautical aspects of the DOT National Plan for Navigation A Goldsmith (US Department of Transportation, Washington, DC) In Air navigation Today and in the year 2000, Proceedings of the National Aerospace Symposium, Atlantic City, NJ, April 25-27, 1978 Washington, DC, Institute of Navigation, 1978, p 19-21

The National Plan for Navigation (NPN) of the Department of Defense is discussed noting the executive summary, the responsibilities of the associated government agencies, and the major navigation systems which will be incorporated. The primary federally provided systems for civil navigation are identified for marine, aeronautical, and land applications. Air navigation systems are further discussed noting inertial and Doppler radar systems supplemented by Loran-A or Omega, VOR DME/Tacan systems, radiobeacons, and instrument landing systems. Systems for off-airway operations are presented.

SCS

A79-16159 # Navigation systems for USAF aircraft through the year 2000 P J Logus and H W Underwood (USAF, Aeronautical Systems Div, Wright-Patterson AFB, Ohio) In Air navigation Today and in the year 2000, Proceedings of the National Aerospace Symposium, Atlantic City, N J, April 25-27, 1978 Washington, D C, Institute of Navigation, 1978,

#### p 27-31 22 refs

The types of inertial and radio navigation systems which will be used for the US Air Force through the year 2000 are discussed, noting the historical development of such systems. Inertial systems are considered with reference to accuracy and the required gravitational field information, reaction time, design, and equipment integration with other sensors. The Navstar/Global Positioning System is described with reference to its accuracy, areas of risk, and procedures for decreasing the potential for energy jamming Brief mention is also made of data-link systems, microwave landing systems, and VHF/UHF instrument landing systems SCS

A79-16160 # Helicopter navigation goals G A Gilbert In Air navigation - Today and in the year 2000, Proceedings of the National Aerospace Symposium, Atlantic City, N J, April 25-27, 1978 Washington, D C, Institute of Navigation, 1978, p 35-37

Helicopter operations are discussed with reference to basic weather criteria and areas and types of operations Airborne radar instrument approaches involved in helicopter operations are discussed, including operations at offshore oil rigs and production platforms, operations at surface and elevated heliports, operations in remote areas, and operations in disaster areas Procedures for determining the location of the touch-down zone of a landing area are noted such as radar imaging of a readily identifiable object, beacon installations, and mobile, self contained beacon systems Methods for augmenting airborne radar instrument approaches are suggested SCS

A79-16161 # VOR - Its past, present, and future R B Flint (FAA, National Aviation Facilities Experimental Center, Atlantic City, NJ) In Air navigation - Today and in the year 2000, Proceedings of the National Aerospace Symposium, Atlantic City, NJ, April 25-27, 1978 Washington, D C, Institute of Navigation, 1978, p 38-49 111 refs

The development of VHF Omnidirectional Range (VOR) is outlined with reference to system testing Polarization selection is discussed noting that vertical polarization was selected on 125 MHz Ground station equipment consists of a VHF transmitter, modulation eliminator, antenna system, and double-bridge circuit Several antenna systems (including elevated and stacked configurations) are described and calibration procedures are noted The design of Doppler VOR systems is presented SCS

A79-16162 # Flight profile investigation for microwave landing system T J Emerson (USAF, Flight Dynamics Laboratory, Wright-Patterson AFB, Ohio) In Air navigation - Today and in the year 2000, Proceedings of the National Aerospace Symposium, Atlantic City, NJ, April 25-27, 1978 Washington, D C, Institute of Navigation, 1978, p 50-57

The paper addresses pilot and aircraft interface with microwave landing systems A flight profile investigation program has been developed in three phases (1) pilot-in-the-loop simulation, (2) flight testing using two modified T-39 aircraft, and (3) flight experimentation emphasizing pilot acceptance of nonconventional instrument meteorological conditions Horizontal tracking performance has been analyzed in three parts (1) the initial approach segment, (2) the crosstrack or intermediate approach segment, and (3) the final approach segments and capture SCS

A79-16163 # Loran-C - A potential civil aviation navigation system R H Cassis, Jr (US Coast Guard, Office of Research and Development, Washington, D C) In Air navigation - Today and in the year 2000, Proceedings of the National Aerospace Symposium, Atlantic City, N J, April 25-27, 1978 Washington, D C, Institute of Navigation, 1978, p 58-70 9 refs

The paper discusses the Loran-C system, a pulsed hyperbolic navigation instrument operating in the 90-110 kHz band Position is determined on the basis of radiated power, atmospheric noise, and the geometric relationship of the transmitter and receivers. The Loran-C chain can provide geodetic accuracy to within 025 NM Two types of Loran-C user equipment are presently available a fully automatic receiver designed to transfer time and difference readings visually or digitally, and a complete navigation system incorporating a receiver and flight computer in the same equipment SCS A79-16164 # Automated OMEGA/VLF monitoring and forecasting for air traffic safety enhancement - A progress report E R Swanson (US Naval Ocean Systems Center, San Diego, Calif) and P H Levine (Megatek Corp, San Diego, Calif) In Air navigation - Today and in the year 2000, Proceedings of the National Aerospace Symposium, Atlantic City, NJ, April 25-27, 1978 Washington, D C, Institute of Navigation, 1978

p 71-78 10 refs

Attention is given to the use of OMEGA/VLF systems for monitoring and forecasting in order to increase air traffic safety. The conceptual design of an automated monitor system is presented. This concept is developed for a prototype system consisting of an Omega receiver, digital interface, digital processor, control display unit, and alerting display unit. The input/output procedures are presented and the archived data base and software structure are described. SCS

A79-16165 \* # Can low cost VOR and Omega receivers suffice for RNAV - A new computer-based navigation technique L A Hollaar (Illinois, University, Urbana, III.) In Air navigation Today and in the year 2000, Proceedings of the National Aerospace Symposium, Atlantic City, NJ, April 25-27, 1978

Washington, D.C., Institute of Navigation, 1978, p. 79-82. 5 refs Research supported by the University of Illinois, Contract No NAS1-15145

It is shown that although RNAV is particularly valuable for the personal transportation segment of general aviation, it has not gained complete acceptance. This is due, in part, to its high cost and the necessary special-handling air traffic control VOR/DME RNAV calculations are ideally suited for analog computers, and the use of microprocessor technology has been suggested for reducing RNAV costs. Three navigational difficulties, such as station geometry, siting errors, ground disturbances, and terminal area coverage. The Kalman filtering technique is described with reference to the disadvantages when using a system including standard microprocessor systems, is presented and current simulation studies are noted.

A79-16166 # GPS for civil aviation - A new approach to improved civil air operations J J Kishel (Teledyne Systems, Northridge, Calif) In Air navigation - Today and in the year 2000, Proceedings of the National Aerospace Symposium, Atlantic City, NJ, April 25-27, 1978 Washington, D C, Institute of Navigation, 1978, p 83.89

The future impact of the Global Positioning System (GPS) on civil air operations in the 1990s and beyond is considered GPS operation is outlined and compared to that of the Loran system. It is noted that GPS accuracy is based on the availability of low-cost, airworthy oscillators. Several applications of GPS in civil air operations are reviewed, including the phased introduction of GPS into air traffic control, GPS/RNAV systems, closed-loop air traffic control with GPS, and GPS as used for collision avoidance.

A79-16167 # GPS multipath error model M A Khalil (Mitre Corp, McLean, Va) In Air navigation Today and in the year 2000, Proceedings of the National Aerospace Symposium, Atlantic City, NJ, April 25-27, 1978 Washington, D C, Institute of Navigation, 1978, p 90-94 5 refs US Department of Transportation Contract No FA78WA-4075

A Global Positioning System (GPS) error model has been developed for estimating the potential performance of a low-cost arborne pseudo-random noise code sequential receiver used for civil aviation. The effective interaction of pseudo-random noise modulated waveforms with multipath in a noncoherent processor is characterized by the multipath amplitude and the phase characteristic functions. Multipath effects on signal acquisition and range tracking error are evaluated as functions of the signal-to-noise ratio, direct to-multipath ratio, multipath delay, and Doppler shift. Numerical results have been obtained for both en-route and terminal phases of flight for typical geometries and channels. The data show that strong multipath interference could cause significant delays in signal acquisition and large tracking errors if low-cost GPS receivers operate at marginal signal-to-noise levels SCS

A79-16169 # A technical update on satellites for aircraft communication and surveillance R E Anderson (General Electric Co., Schenectady, N Y) In Air navigation - Today and in the year 2000, Proceedings of the National Aerospace Symposium, Atlantic City, N J, April 25-27, 1978 Washington, D C, Institute of Navigation, 1978, p. 99-106 9 refs

The paper outlines aircraft equipment results obtained during the 1968-1971 period in conjunction with NASA's ATS-1 and ATS-3 satellites, FAA DC-6B and C-135 aircraft, and a commercial service aircraft Results are discussed in terms of transmission link reliability, ionospheric scintillation, and tone-code ranging at VHF Experiments conducted with an automobile equipped with a VHF transmitter and receiver and tone-code ranging responders are described with reference to two-way voice communications through satellite links Consideration is given to tone-code ranging studies and surveillance with a one-active-repeater satellite. Tone-code ranging and position determination at L-band, tested with the ATS-5 and ATS-6 satellites and compared to NASA's C-band tracking system is reviewed Observations of ionospheric effects on satellite-to-earth communications are briefly noted.

A79-16171 # Navigational systems requirements via collision risk model A Busch and B Colamosca (FAA, National Aviation Facilities Experimental Center, Atlantic City, NJ) In Air navigation - Today and in the year 2000, Proceedings of the National Aerospace Symposium, Atlantic City, NJ, April 25-27, 1978 Washington, DC, Institute of Navigation, 1978,

p 113-118 5 refs FAA-supported research

The derivation of the minimum navigational performance standard (MNPS) for the North Atlantic is discussed Attention is directed to the collision risk methodology used in its derivation. The risk associated with the system is described Implications of MNPS for navigation system design and certification are examined, and the extension of the North Atlantic region MNPS concept to other airspace is considered.

A79-16172 # Evolution of area navigation in the air traffic control system R Cassell (FAA, National Aviation Facilities Experimental Center, Atlantic City, NJ) In Air navigation - Today and in the year 2000, Proceedings of the National Aerospace Symposium, Atlantic City, NJ, April 25-27, 1978

Washington, D.C., Institute of Navigation, 1978, p 119-125 14 refs

A scenario for an increase of use of area navigation in the air traffic control system (ATC) is discussed Station referenced and self-contained systems are considered, and area navigation systems providing horizontal guidance only (referred to as RNAV), vertical as well as horizontal (VNAV), and time as well as space guidance (TNAV) are distinguished Results of area navigation studies, tests, and simulations are examined with attention to problems deterring widespread use of area navigation. Suggested operational interfaces with present and future ATC systems are described, and some examples of area navigation operational applications are presented.

A79-16174 # Cockpit displays for advanced navigation -Circa 2000 D Eldredge (FAA, National Aviation Facilities Experimental Center, Atlantic City, N J ) In Air navigation - Today and in the year 2000, Proceedings of the National Aerospace Symposium, Atlantic City, N J, April 25-27, 1978 Washington, D C, Institute of Navigation, 1978, p 135-140 9 refs

The paper deals with the present test work concerning the outline of air carrier cockpit and navigation system displays as they will appear by the year 2000 Electronic flight instruments and other displays for engine performance, aircraft systems, and presentation of warning and checklist information appear to be highly likely as replacements for the present multiplicity of display types, sizes, and

locations Multiple mode usage and interchangeability for redundancy will provide a major reduction in cockpit clutter, installation, and maintenance costs and pilot work loads. The most controversial aspect of future navigation displays relates to the terminal phase for which head-up displays have been advocated. V P

A79-16176 # Airlines long-range navigation assessment T G Angelos (United Air Lines Flight Training Center, Denver, Colo) In Air navigation - Today and in the year 2000, Proceedings of the National Aerospace Symposium, Atlantic City, NJ, April 25-27, 1978 Washington, DC, Institute of Navigation, 1978, p. 148-150

The Task Force formed by the US airlines is fully aware of the work now underway to develop a satellite based navigation system to replace the present Vortac system in fulfilling military requirements. It is recognized that military systems may offer navigational improvements, such as more accurate means of altitude measure ment, however, the system being developed for military long-range navigation need not be the most suitable long-term solution for civil navigation. The potential of the military navigation system for meeting certain stated civil navigation requirements should be investigated.

A79-16228 # Advanced turbine powerplants for future helicopter systems P P Peluso, Jr (Avco Corp., Avco Lycoming Div., Stratford, Conn.) In International Helicopter Forum, 12th, Bucke burg, West Germany, May 8, 9, 1978, Proceedings

Buckeburg, West Germany, Heeresflieger-Waffenschule, 1978 12 p

Significant advancements have been made since the mid-1960s by Avco Lycoming in small turbine engine design through component technology programs specifically addressed to the 5-10 pound per second airflow size. This paper reviews the development background, design criteria, performance objectives, and program status for two distinct engine configurations the LTS 101 turboshaft engine and ATDE (Advanced Technology Demonstrator Engine) The ATDE engine represents configuration tradeoff studies biased in favor of exceptional performance, while the design of the 101 engine family has evolved from tradeoff studies emphasizing simplicity, and minimum cost of ownership.

A79-16229 # Rotorcraft technology for the year 2000 R R Lynn and W G O Sonneborn (Bell Helicopter Textron, Fort Worth, Tex.) In International Helicopter Forum, 12th, Buckeburg, West Germany, May 8, 9, 1978, Proceedings

Buckeburg, West Germany, Heeresflieger-Waffenschule, 1978 11 p Consideration is given to rotorcraft R & D with reference to the following development goals improved aerodynamic performance, lower life-cycle cost/no scheduled maintenance, reduced vibrations, and mission-tailored handling qualities. In addition, attention is given to the projected design of helicopter transmissions for the year 2000 and to the STAR concept, in which quintuple actuators are used to position a rise/fall swashplate. The use of advanced composite materials and structures in helicopter design and the development of advanced VTOL configurations are also examined.

A79-16232 # New technological advances in the development of helicopter turbine powerplants for the 1980's (Neue technologische Forderungen an Turbinen-Triebwerken von Hubschraubern fur die 80er Jahre) W J Crawford, III (General Electric Co, Aircraft Engine Group, West Lynn, Mass and Cincinnati, Ohio) In International Helicopter Forum, 12th, Buckeburg, West Germany, May 8, 9, 1978, Proceedings Buckeburg, West Germany, Heeresflieger-Waffenschule, 1978 28 p In German

After a review of some system design considerations relating to helicopter powerplant design, the paper examines in detail the development of the T700 turbine powerplant Basic design goals for the T700 program are reviewed and the T700 system is compared with the older-generation T58 system in terms of overall design, intake system, compressor, combustion chamber, and gas generator Considerations relating to the reliability, maintainability, modularity of construction, ease of assembly, and fuel efficiency of the T700 system are presented B J

A79-16233 # Integrated computer-display system for modern anti-tank/combat helicopters T C Suvada (Kaiser Aerospace and Electronics Corp., Palo Alto, Calif.) In International Helicopter Forum, 12th, Buckeburg, West Germany, May 8, 9, 1978, Proceedings Buckeburg, West Germany, Heeresflieger-Waffenschule, 1978 15 p

The integrated display concept as it applies to antitank helicopters is described, with particular reference to the AH-64 advanced attack helicopter and the AH-1S Cobra helicopter CRT head down displays, head up displays, helmet displays, and helmet sighting systems, and their corresponding symbol generators, are used to display to the pilot integrated presentations of fire control, navigation, flight management, and symbolically annotated sensor information. The integrated presentations provide situation displays based on a multitude of input data, making the pilot a systems manager.

A79-16234 # MBB helicopters for the army (MBB - Hubschrauber fur das Heer) K Pfleiderer (Messerschmitt-Bolkow-Blohm GmbH, Ottobrunn, West Germany) In International Helicopter Forum, 12th, Buckeburg, West Germany, May 8, 9, 1978, Proceedings Buckeburg, West Germany, Heeresflieger-Waffenschule, 1978 25 p In German

Twenty-five years of development of army helicopters at MBB from 1955 to 1980 is reviewed, with attention given to three phases (1) preliminary research (1955-1965), (2) preparatory design (1965-1975), and (3) realization (1975-1980) Particular consideration is given to the development of the BO family (BO 105 M, BO 102 M, and BO 46 M) of observation and communications helicopters and to the development of antitank attack helicopters In reference to the future, attention is given to joint German French and German-Japanese ventures in military helicopter development

ΒJ

A79-16236 # Important criteria for the definition and design of future helicopter powerplants (Wichtige Kriterien fur die Definition und Auslegung zukunftiger Hubschraubertriebwerke) H Groenewald (Motoren- und Turbinen-Union Munchen GmbH, Munich, West Germany) In International Helicopter Forum, 12th, Buckeburg, West Germany, May 8, 9, 1978, Proceedings

Buckeburg, West Germany, Heeresflieger-Waffenschule, 1978 34 p In German

The paper discusses weight/performance tradeoffs in the development of powerplants for future military helicopters, with reference to the influence of a number of design and cost factors Particular consideration is given to relationships between weight and cycles of operation, specific fuel consumption as a function of initial powerplant weight, the effects of one- and two-engine designs, typical characteristics of unscheduled engine removal rate, and factors in the selection of multiengine helicopters Definitions of turbine powerplant performance ratings are presented and recent helicopter engine design advances are outlined B J

A79-16237 # The Rolls-Royce Gem turboshaft engine for helicopters and its future developments K R Davies (Rolls-Royce, Ltd, Aero Div, Leavesden, Herts, England) In International Helicopter Forum, 12th, Buckeburg, West Germany, May 8, 9, 1978, Proceedings Buckeburg, West Germany, Heeresflieger-Waffenschule, 1978 12 p

A general description of the Gem engine is presented and principal design features are discussed Particular consideration is given to modularity of design, installation features, condition monitoring, engine and accessory replacement, and engine sortie pattern tests. The Gem development history is reviewed with emphasis on experience with Gem-4.

A79-16238 # Chief features of future helicopter avionics (Schwerpunkte zukunftiger Hubschrauber-Avionik) G Peuker (Stan dard Elektrik Lorenz AG, Stuttgart, West Germany) In International Helicopter Forum, 12th, Buckeburg, West Germany, May 8, 9, 1978, Proceedings Buckeburg, West Germany, Heeresflieger Waffenschule, 1978 22 p In German

The paper reviews the design of sensor, display, and processor avionics for military (i.e., transport, observation, and antitank) helicopters Particular consideration is given to avionics for the functions of navigation/flight control/communications, target recognition/target acquisition, and early warning An integrated systems concept for helicopter avionics is proposed based on a multichannel BUS system with digital processing This integrated concept entails lower production and operating costs and assures better pilot/helicopter interaction, increased system safety and failure tolerance, and increased flexibility B J

A79-16239 # Development of the UH 60A helicopter R Zincone (United Technologies Corp., Sikorsky Aircraft Div., Strat ford, Conn.) In International Helicopter Forum, 12th, Buckeburg, West Germany, May 8, 9, 1978, Proceedings

Buckeburg, West Germany, Heeresflieger-Waffenschule, 1978 16 p The major elements of the advanced technology utilized in the UH 60A include (1) a composite titanium spar highly twisted rotor blade with advanced airfoils and swept tip, (2) a forged titanium hub elastometric main rotor, (3) a canted bearingless graphite tail rotor,
(4) a self-tuned bifilar vibration absorber, (5) a modularized transmission system, (6) a digital automatic flight control system, (7) an automatically programmed stabilizer, and (8) the broad use of composite materials in the airframe The UH 60A is also designed to provide improved crashworthiness and ballistic survivability

A79-16240 # Presentation of thermal or residual-light TV images on head-up displays for night or all-weather operations (Darstellung von Warme-bzw Restlicht-TV-Rasterbildern auf einem head-up display als Nacht-bzw Schlechtwettersehnlife) W Becker (Teldix GmbH, Heidelberg, West Germany) In International Helicopter Forum, 12th, Buckeburg, West Germany, May 8, 9, 1978, Proceedings Buckeburg, West Germany, Heeresflieger Waffenschule, 1978 6 p In German

The paper describes the operating modes of a head-up display system for a military helicopter designed for night and all-weather operations Particular attention is given to the integration of electrooptical sensors (i.e., the TV camera and the IR camera) with the HUD Block diagrams illustrating the implementation of head up displays in avionic systems are presented BJ

A79-16241 # The Lynx hingeless rotor system and flight characteristics A H Vincent (Westland Helicopters, Ltd., Yeovil, Somerset, England) In International Helicopter Forum, 12th, Buckeburg, West Germany, May 8, 9, 1978, Proceedings Buckeburg, West Germany, Heeresflieger-Waffenschule,

#### 1978 13 p

The design process which has led to the Lynx hingeless rotor system is briefly described. The principal design requirement was to develop a rotor system which was simpler and hence easier to maintain and more reliable than an equivalent articulated rotor. The system has been shown to be completely free from all forms of mechanical and aeroelastic instability, and all the dynamic components have fatigue lives of at least 2500 hours. In addition, the handling qualities conferred on the Lynx by virtue of the hingeless design of the rotor are highly desirable for NOE requirements.

A79-16242 # Lynx reliability and maintainability design and military service experience E Roadnight (Westland Helicopters, Ltd, Yeovil, Somerset, England) in International Helicopter Forum, 12th, Buckeburg, West Germany, May 8, 9, 1978, Proceedings Buckeburg, West Germany, Heeresflieger-Waffenschule, 1978 27 p

The specification for the two basic Lynx variants requires that, as a design aim, the helicopter have mission reliabilities of 96% for the Army variant and 95 5% for the more complex Navy variant, both to be achieved over a mission length of 1 5 hours. This paper discusses this requirement for Lynx design in terms of aircraft handling, modifications, arming, role change, and bay servicing. Designing to a maintainability target and designing to a reliability target are discussed separately and attention is given to aspects of proving.

A79 16243 # Improvement of safety for helicopter crews (Verbesserung der Sicherheit für Hubschrauberbesatzungen) R Scholz (Heeresflieger Waffenschule, Buckeburg, West Germany) Internationales Hubschrauberforum, 12th, Buckeburg, West Germany, May 8, 9, 1978, Paper 36 p. In German

A comparative evaluation shows that the flight safety of double-engine helicopters is improved over that of single-engine helicopters. Army helicopter safety is reviewed with reference to ballistic hit survivability, agility, resistance to destruction, and crew ejection after being hit Flight safety in relation to helicopter noise and pilot error is also considered.

A79-16244 # Trends in helicopter rotor head design A Cassier and J C Sieffer (Societe Nationale Industrielle Aerospatiale, Paris, France) Internationales Hubschrauberforum, 12th, Buckeburg, West Germany, May 8, 9, 1978, Paper 24 p

In the present paper, the various existing rotor head concepts are reviewed in an attempt to determine the effect of their aerodynamic and dynamic characteristics on helicopter performance. The analysis leads to the conclusion that an ideal solution that would suit all modes of helicopter operation does not exist. In view of this, the role of the designer is to seek the best tradeoffs V P

A79-16372 Calculation of supersonic flow past wings with consideration of tangential discontinuities shed from the edges within the scope of a model using a system of Euler equations A N Minailos (Akademia Nauk SSSR, Izvestiia, Mekhanika Zhidkosti i Gaza, Jan -Feb 1978, p 78-89.) Fluid Dynamics, vol. 13, no. 1, Sept. 1978, p 57-66. 14 refs Translation

A79-16431 # CITS - Tomorrow's test system today K Derbyshire (Rockwell International Corp., Los Angeles, Calif.) In Industry/Joint Services Automatic Test Conference and Workshop on Advanced Test Technology, Management, Acquisition Support, San Diego, Calif., April 3.7, 1978, Proceedings

Washington, D.C., National Security Industrial Association, 1978, p. 112 114

The Central Integrated Test System (CITS), developed for the B-1 aircraft, allows the B-1 to meet the requirements of self sufficiency and flight hours to maintenance of an advanced aircraft CITS continuously monitors all aircraft subsystems in flight and on the ground, and performs fault isolation to the LRU level Maintenance is accomplished through the use of CITS-supplied failure data and system operation is verified through the use of CITS active ground tests B J

A79-16432 # Shop test success is a function of the airborne system design G R England (General Dynamics Corp., Fort Worth, Tex.) In Industry/Joint Services Automatic Test Conference and Workshop on Advanced Test Technology, Management, Acquisition Support, San Diego, Calif., April 3-7, 1978, Proceedings

Washington, D.C., National Security Industrial Association, 1978, p. 115-117

Without an effective organizational level capability in avionics testing, the effectiveness of the intermediate shop is largely negated

In an effort to remedy this problem, the following elements considered essential in achieving a good organizational level fault detection and isolation capability have been introduced into the F-16 avionics (1) management emphasis, (2) mature equipments for good supportability and good performance, (3) a system partitioned for maintenance with simple interfaces, (4) secondary fault reporting capability within subsystems, (5) simplified fault detection and isolation mechanization, (6) early testing of fault detection and isolation capability, (7) comprehensive and unambiguous fault reporting, (8) adequate procedures for the aircrew and maintenance personnel, and (9) compatible support equipment B J

A79-16436 # Digital integrated test system improves testability C D Brown (Lear Siegler, Inc., Grand Rapids, Mich.) In Industry/Joint Services Automatic Test Conference and Workshop on Advanced Test Technology, Management, Acquisition Support, San Diego, Calif., April 3.7, 1978, Proceedings

Washington, D.C., National Security Industrial Association, 1978, p 133-135 Contract No. F33615 75-C 1275

Advancements in the sophistication of aircraft avionics require similar advancements in test capability to eliminate the need for very highly skilled maintenance personnel, to increase confidence in mission success, and to reduce test hardware requirements. When avionics subsystems and processors communicate on a multiplex data bus the integrated test system software performs preflight, inflight, and postflight tests to detect and diagnose system faults with high confidence at low cost.

A79-16439 # Adjustment diagnostics for gas turbine engine controls D C Thoman (Bendix Corp, Energy Controls Div, South Bend, Ind) In Industry/Joint Services Automatic Test Conference and Workshop on Advanced Test Technology, Management, Acquisition Support, San Diego, Calif, April 3 7, 1978, Proceedings Washington, D C, National Security Industrial

Association, 1978, p 162 164

Adjustment diagnostics as applied to gas turbine engine control calibration is described. The procedure embodies a mathematical model of the hydromechanical control system as well as a logic model for the test operator decision function. It brings a high speed digital computer to the service of test personnel for the adjustment process, eliminating much of the repetitive testing associated with manual calibration. For an automated test system application, adjustment diagnostics can provide significant reductions in test time with very little additional system costs. The ease of calibration allows relatively inexperienced test personnel to achieve high levels of productivity with minimal training. (Author)

A79-16440 # TF 41 condition monitoring system effectiveness study L R DeMott (General Motors Corp., Detroit Diesel Allison Div, Indianapolis, Ind.) In Industry/Joint Services Automatic Test Conference and Workshop on Advanced Test Technology, Management, Acquisition Support, San Diego, Calif, April 3.7, 1978, Proceedings Washington, D.C., National Security Industrial Association, 1978, p. 190.192 Navy supported research

The purpose of the Condition Monitoring System Effectiveness Study (CMSES) was to determine effectiveness versus cost relation ships for several system configurations adapted to the TF41 A 2 engine for the Navy A7E attack aircraft A total of nine systems were evaluated for effectiveness from both a maintenance action and flight safety standpoint. This paper discusses the systems studied, the methodology utilized, and the results of the study BJ

A79-16441 # Status of the FT9 engine condition monitor system /ECM/ H J Selfors (United Technologies Corp., Pratt and Whitney Aircraft Group, Hartford, Conn ) In Industry/Joint Services Automatic Test Conference and Workshop on Advanced Test Technology, Management, Acquisition Support, San Diego, Calif, April 3-7, 1978, Proceedings Washington, D C, National Security Industrial Association, 1978, p. 193-195

This report gives the current status of the NAVSEA development program on the FT9 Marine Gas Turbine Engine and the Engine Condition Monitor Emphasis is placed on events during the 5000 hour endurance test and their detectability by the ECM Hardware and software development problems as well as actual experience of the ECM with the engine are discussed Planned future evaluations of the system, including at-sea testing, are outlined

(Author)

A79-16442 # LM2500 condition and performance monitoring system R J E Dyson and E F Beeler (General Electric Co, Aircraft Engine Group, Loveland, Ohio) In Industry/Joint Services Automatic Test Conference and Workshop on Advanced Test Technology, Management, Acquisition Support, San Diego, Calif, April 3 7, 1978, Proceedings Washington, D C, National Security Industrial Association, 1978, p 196, 197 Navysupported research

The original and the redesigned LM2500 condition and performance monitoring systems, which consist of sensors, cables, data acquisition unit, data processing unit, power supply, and battery, are described. The redesigned system is being connected to a single engine (although it has the capability of monitoring four engines) and will be evaluated over a period of one year. While the original design incorporated 40 sensors, the new design, a simplification for shipboard use, utilizes only 14 sensors, all of which are external to the engine and none of which require engine rework. The goal of the monitoring system is to provide an indication of gas generation health without component fault isolation. M L

A79-16443 # The challenge of new technology for avionics testing P R Owens (USAF, Systems Command, Andrews AFB, Md) In Industry/Joint Services Automatic Test Conference and Workshop on Advanced Test Technology, Management, Acquisition Support, San Diego, Calif, April 3-7, 1978, Proceedings

Washington, D C, National Security Industrial Association, 1978, p 201 203

Existing US Air Force avionics technology, avionics test methods, and maintenance methods are briefly reviewed The electron-device technology that is being developed is discussed and related to problems and opportunities in test equipment and methodology Attention is given to various types of electrooptical equipment, microwave devices, and microelectronics systems These include forward-looking IR technology, fiber optics, integrated optical circuits, lasers and associated equipment, vacuum tubes, FETs, diodes, power combiners, millimeter-wave devices, SAW devices, magnetostatic surface-wave devices, large-scale integration, and microprocessors The need for better test methodologies that mesh with computer-aided design is emphasized FGM

A79-16446 # Operator and technician tasks for the heads-up display test set and versatile avionics shop test /VAST/ P E Van Hemel (U S Navy, Naval Training Equipment Center, Orlando, Fla ) In Industry/Joint Services Automatic Test Conference and Workshop on Advanced Test Technology, Management, Acquisition Support, San Diego, Calif, April 37, 1978, Proceedings

Washington, D C, National Security Industrial Association, 1978, p 392-394

Tasks performed by operators and technicians for two sets of automatic test equipment (ATE) are described and compared One set is the AN/AVM-11 (V), which is a test set for the USN A7-E Heads up Display Set, while the second set is the AN/USM 247 (V), the Versatile Avionics Shop Test (VAST) It is found that most of the tasks are common to the two sets and to ATE in general Nevertheless, it is suggested that some tasks, in particular tasks involving analysis of test program sets, might differ from traditional tasks. It is thought the number of such tasks might increase in future generations of ATE ML

A79-16494 # Positive tail loads for minimum induced drag of subsonic aircraft E V Laitone (California, University, Berkeley, Calif) Journal of Aircraft, vol 15, Dec 1978, p 837-842 10 refs By applying Prandtl's relation for the induced drag of a biplane to typical wing-tail combinations, it can be shown that the minimum induced drag occurs with a positive tail upload. This fact has been overlooked because the reduction in the total induced drag by a tail download was overestimated by using the total downwash of the wing on the tail, while neglecting the downwash produced on the wing by the tail. It is proved that, regardless of the relative size of the tail, the downwash produced by a tail download increases the induced drag of the wing so as to cancel the additional 'tail thrust, and keep the mutually induced drag of a wing-tail combination the same as that induced upon the tail alone when it is in the wing's Trefftz-plane At any finite tail length the bound circulation vortex of the wing produces a downwash that increases the induced drag of a tail upload. However, the circulation vortex system of the tail upload produces an upwash on the wing that results in a 'wing thrust' component that cancels the increased drag on the tail so that the total induced drag is a minimum with a positive tail load. In order to facilitate the calculation of the mutually induced drag of typical wing-tail combinations, an explicit relation is derived for the limiting case of a small-span tail at any distance above or below a large-span wing. (Author)

A79-16495 \* # Comparative study between two different active flutter suppression systems E Nissim (Technion - Israel Institute of Technology, Haifa, Israel) Journal of Aircraft, vol 15, Dec 1978, p 843 848 8 refs Grant No NsG 7072

An activated leading-edge (LE) tailing edge (TE) control system is applied to a drone aircraft with the objective of enabling the drone to fly subsonically at dynamic pressures which are 44% above the open loop flutter dynamic pressure. The control synthesis approach is based on the aerodynamic energy concept and it incorporates recent developments in this area. A comparison is made between the performance of the activated LE-TE control system and the performance of a TE control system, analyzed in a previous work. The results obtained indicate that although all the control systems achieve the flutter suppression objectives, the TE control system appears to be somewhat superior to the LE-TE control system, in this specific application. This superiority is manifested through reduced values of control surface activity over a wide range of flight conditions. (Author)

A79-16512 Applications of DS composites in aircraft gas turbines M Rabinovitch, T Khan, J-F Stohr, J M Hauser, and H Bibring (ONERA, Châtillon-sous-Bagneux, Hauts de Seine, France) In Advances in composite materials London, Applied Science Publishers, Ltd., 1978, p 289-317 18 refs

Two directionally cast (DC) composite 'families' for high temperature turbine blade applications are considered the 'Cotac' family developed at ONERA and the gamma/gamma prime delta-Ni-Ni3Al-Ni3Nb family developed at Pratt and Whitney The mechanical properties of these materials as compared to those of currently used superalloys are described. It is shown that these materials offer a net gain in high-temperature creep strength as compared to present day superalloys Examination of their response to thermal cycling points to composites relatively insensitive to thermal cycling damage. They exhibit an acceptable ductility and a good impact resistance. Fatigue toughness is much better than that of superalloys. Corrosion and oxidation behavior is equivalent to that of superalloys. However, since both materials are intended for operation at higher temperatures, the coatings should be improved and matched to DS composites S D

A79-16514 Composite materials in helicopters P Bellavita (Costruzioni Aeronautiche Giovani Agusta S.p.A., Gallarate, Italy) In Advances in composite materials London, Applied Science Publishers, Ltd., 1978, p. 357-381

The reasons for choosing helicopter rotor blades as one of the first components to be made from composite materials are discussed, along with the main advantages of using composite materials to meet the required tasks. The development of high-modulus fibers (graphite, boron, Kevlar) during the past ten years has been a substantial improvement over glass in a number of areas. Criteria used in helicopter technology for optimized selection between metals and

composites are described Attention is given to the best combination between fiber and matrix in composites A brief description of the advantages and disadvantages arising when choosing different fabrication techniques are outlined. In addition, typical helicopter components, besides the blades, made from composite materials are mentioned, including the main rotor hub, the tail boom, the transmission gearbox, and the torque transmission S D

A79-16537 A new L-band MLS/DME with high accuracy E O Kirner (Bendix Corp., Avionics Div., Fort Lauderdale, Fla.) In SOUTHEASTCON '78, Proceedings of the Southeast Region 3 Con ference, Atlanta, Ga, April 10-12, 1978 Piscataway, N.J., Institute of Electrical and Electronics Engineers, Inc., 1978, p. 121-123 FAA-sponsored research

The solid state DME airborne and ground equipment designed for high accuracy MLS requirements is described. The L-band DME is an active system whose principle is based on elapsed propagation time measurements between the transmission of an interrogation pulse pair and the reception of a corresponding reply from a groundbased transponder. Modern LSI technology and microprocessors are used for filtering and processing the digital data. In addition to range and range rate, terrain-independent height is computed from distance and MLS elevation and displayed in the cockpit.

A79-16550 Infrared resolution target system B H Colt (USAF, Eglin AFB, Fla ) In SOUTHEASTCON '78, Proceedings of the Southeast Region 3 Conference, Atlanta, Ga , April 10 12, 1978 Piscataway, NJ, Institute of Electrical and

Electronics Engineers, Inc., 1978, p. 402 404 The paper describes a USAF-developed mobile infrared resolution target system and its use in testing airborne 8-14 micron IR imaging systems. The computer controlled system arranges warm/ cool patterns on a 26-foot-square panel mounted on a 40-foot flatbed trailer. The target contains 28 separately controlled 1 foot by 7-foot heated panels or elements arranged in two rows of 14 elements each (a 6-foot wide border surrounds these elements). The target is also used for testing airborne lasers and laser seeker systems. M I

A79-16552 Radar applications of millimeter waves S L Johnston, Sr (US Army, Missile Research and Development Command, Redstone Arsenal, Ala) In SOUTHEASTCON '78, Proceedings of the Southeast Region 3 Conference, Atlanta, Ga, April 10-12, 1978 Piscataway, N J, Institute of Electrical and Electronics Engineers, Inc., 1978, p 409-412 27 refs Civilian and military applications of Ka band and millimeter wave radars are discussed The tendency to use higher frequencies for special applications is discussed, and applications which utilize

advantages of millimeter waves are considered Most of the millimeter band applications surveyed are shorter range applications than are Ka band applications and there is a greater diversity of military applications among the millimeter band applications M L

A79-16576 Reliability and quality in aeronautics and astronautics, Meeting, Hanover, West Germany, April 27, 28, 1978, Reports (Zuverlassigkeit und Qualitat in der Luft- und Raumfahrt, Tagung, Hanover, West Germany, April 27, 28, 1978, Vortrage) Meeting sponsored by the Verein Deutscher Ingenieure VDI-Berichte, no 307, 1978 93 p In German

Methods of analyzing, predicting, and improving reliability of products during design, production, and service are described. Topics studied include reliability requirements and large-scale projects, monitoring quality of guided missiles after delivery to user, design review in joint projects, error tree analysis for improving design, controlling software reliability during software design, systematic and statistical methods of obtaining reliability parameters of programs, and Airbus reliability record. PT H A79-16583 Reliability of aircraft structures (Die Zuverlassigkeit von Flugzeugstrukturen) H-J Zocher (Verein Deutscher Ingenieure, Tagung über Zuverlassigkeit und Qualität in der Luft- und Raumfahrt, Hanover, West Germany, Apr 27, 28, 1978) VDI-Berichte, no 307, 1978, p 33-42 24 refs In German

The paper sets forth constructive, computational, and experimental methods which, in conjunction with goal-specific maintenance and inspection measures, ensure operational safety and reliability of modern aircraft. The discussion covers the damage tolerant structure concept, computational methods of establishing the life of a structure, determination of residual life after crack phase sets in, and a methodology for laying out total-structure fatigue tests PTH

A79-16584 Inertial technology and reliability (Inertialtechnik und Zuverlassigkeit) E Handrich (Verein Deutscher Ingenieure, Tagung über Zuverlassigkeit und Qualität in der Luft- und Raumfahrt, Hanover, West Germany, Apr 27, 28, 1978) VDI-Berichte, no 307, 1978, p 43-48 In German

The paper describes the measurement techniques involved in some of the main forms of inertial navigation. Attention is given to conventional gyrosystems, consisting in general of two 2-axis gyros and a single-axis accelerometer, and strapdown systems. The failure modes of conventional gyros and dry gyros are identified. PTH

A79-16585 Application of the fault tree in fault testing and design improvement (Uber die Anwendung des Fehlerbaumes bei der Fehlersuche und Konstruktionsverbesserung) K Broschk and H Keller (Verein Deutscher Ingenieure, Tagung über Zuverlassigkeit und Qualität in der Luft- und Raumfahrt, Hanover, West Germany, Apr 27, 28, 1978) VDI-Berichte, no 307, 1978, p 49-54 5 refs In German

The method of fault tree analysis is illustrated on some simple systems such as a switchable electric circuit and an aircraft spoiler system. The technique of fault finding by means of the fault tree is described. An example of how fault tree analysis helps improve a design by revealing critical events with high probability that can be replaced by ones with lower probability is discussed. PT H

A79-16591 Reliability improvement program (Zuverlassigkeitsverbesserungsprogramm) C -P Klauser (Verein Deutscher Ingenieure, Tagung uber Zuverlassigkeit und Qualitat in der Luft- und Raumfahrt, Hanover, West Germany, Apr 27, 28, 1978) VDI-Berichte, no 307, 1978, p 83-86 In German

A program for improving the reliability of products is proposed which is aimed at equipment in the late development and testing stage or even during service. The program is oriented along the current knowledge of the failure behavior of electronic components and their possibilities for modification by changing their operating and environmental loads. Weak spots in a device are detected and located experimentally.

A79-16618 \* # Laser aircraft propulsion A Hertzberg and K Sun (Washington, University, Seattle, Wash.) In Radiation energy conversion in space, Conference, 3rd, Moffett Field, Calif, January 26-28, 1978, Technical Papers New York, American Institute of Aeronautics and Astronautics, Inc., 1978, p 243 263 23 refs Grant No NGL-49-002 044

The concept of using a high energy continuous wave laser beam from a power satellite in geosynchronous orbit to power a commercial air transport during cruise, i.e., a laser powered airplane, is examined. These studies indicate that a laser powered airplane is a nearly fuelless and pollution-free flight transportation system which is cost competitive with the fuel conservative air transport of the future. This laser flight system involves the integration of a conventional aircraft with a laser power satellite and a set of laser driven turbofans, all of which can be fabricated with existing or projected technology. The dominant cost of the laser-powered flight transportation system is the cost of the power satellite. (Author) A79-16619 # Laser-powered aircraft and rocket systems with laser energy relay units W S Jones (Lockheed Missiles and Space Co, Inc, Palo Alto, Calif) In Radiation energy conversion in space, Conference, 3rd, Moffett Field, Calif, January 26-28, 1978, Technical Papers New York, American Institute

of Aeronautics and Astronautics, Inc., 1978, p 264-270 8 refs

The transmission of laser energy between the upper atmosphere or low earth orbit and synchronous equatorial (syn eq) orbit requires very large transmitter apertures to maintain a reasonable size receiver on laser powered aircraft or rockets. The laser beam spot size at the receiver is a function of the diffraction-limited beam spread, the optical guality of the beam as it exits the laser, beam litter, the wavefront error as the beam leaves the transmitting aperture, the range of transmission, and atmospheric effects in the case of laser powered aircraft. The use of space-based Laser Energy Relay Units enhances laser powered aircraft and orbit-to-orbit rocket systems by reducing the size requirements of the transmitter aperture on the laser and the receivers on the aircraft and rockets by effectively reducing the range of transmission, i.e., the range of transmission between the relay and aircraft or rocket is much less than from the laser to the aircraft or rocket. Relays also reduce pointing and tracking requirements and they permit transmission of energy to aircraft and rockets that are not within the line-of-sight of the laser transmitter (Author)

A79-16679 Friction and wear of carbon-graphite materials for high-energy brakes R C Bill (US Army, Propulsion Laboratory, Cleveland, Ohio) In International Conference on Solid Lubrication, 2nd, Denver, Colo, August 15-18, 1978, Proceedings Park Ridge, III, American Society of Lubrication Engineers, 1978, p 268-280 11 refs

An experimental study was conducted on a caliper-type brake simulation apparatus to determine the friction and wear behavior of a series of carbon-graphite materials in a high-energy friction situation against a steel disk material and a carbon-graphite disk material. The materials selected were intended to show the effects of concentration of carbon binder, changes in filler constituents, addition of an oxidation inhibitor, and the presence of a graphite cloth reinforcement on high-energy friction and wear Optical microscopy and SEM were used to identify wear mechanisms Increased wear resulted from reductions in binder level, additions of B4C and additions of SiC respectively. The graphite-clothreinforced composite exhibited the lowest wear rate of all the carbon-graphite formulations against the steel disk material. However, heavy wear and erratic friction resulted for graphite-clothreinforced composite sliding against a disk of similar composition SiC additions up to 15% to graphite-based material are desirable for improved oxidation resistance SD

A79-16781 # Parametric method for diagnosing the state of aircraft engines on the basis of limited information (Parametricheskii metod diagnostiki sostolanii aviatsionnykh dvigatelei po ogranichennoi informatsii) A M Akhmedzianov, A P Tunakov, Kh S Gumerov, Iu D Degtlarev, and E I Morkovnikova Aviatsionnaia Tekhnika, vol 21, no 3, 1978, p 12 18 In Russian

A diagnostics algorithm is proposed for studying the state of the air fuel duct on the basis of limited information on the thermogasdynamic parameters. The mathematical model of the engine is used as the transmitting diagnostic channel.

A79-16787 # Experimental study of the gasdynamic characteristics of a nozzle guide vane row with air ejection onto the vane surface (Eksperimental'noe issledovanie gazodinamicheskikh kharakteristik soplovoi reshetki s vyduvom vozdukha na poverkhnosť lopatok) O N Emin, I I Kutysh, and P I Shvartsman Aviatsionnaia Tekhnika, vol 21, no 3, 1978, p. 46 53 8 refs. In Russian

A79-16789 # Determination of the deflection angle of a jet impinging on a deflector with an end plate (Opredelenie ugla povorota strui natekaiushchei na kovsh s kozyr'kom) L M Kotliar, S G Margulis, and E D Nesterov Aviatsionnaia Tekhnika, vol 21, no 3, 1978, p 58-62 6 refs In Russian The flow inside a symmetrical target-type thrust reverser is analyzed under the assumption of an imponderable fluid. The reverser ejection angle is calculated by Chaplygin's method of singular points. A technique for determining the ejection angle as a function of the deflector parameters is proposed. V P

#### A79-16792 # Influence of the pitch/chord ratio of a subsonic cascade of turbine blades (O vluanii otnositel'nogo shaga v dozvukovoi reshetke turbiny) V G Nesterenko and G L Podvidz Aviatsionnaia Tekhnika, vol 21, no 3, 1978, p 75-80 8 refs In Russian

The influence of varying the pitch/chord ratio from 0.8 to 1.5 on the performance of a subsonic cascade of turbine airfoils is analyzed for large flow angles. The flow of an ideal compressible fluid in the aperture between two blades is calculated and compared with the experiment. Two types of separated flow are identified which may arise at pitch/chord ratios above the critical value.

A79-16794 # Analytical designing of complex systems II (Analiticheskoe proektirovanie slozhnykh sistem II) T K Sirazetdinov and A I Bogomolov *Aviatsionnaia Tekhnika*, vol 21, no 3, 1978, p 85-91 16 refs In Russian

In the present paper, the problem of analytically designing complex systems is formulated and is placed in proper perspective with respect to the general process of systems design. An approach, based on control theory, is proposed to the analytical designing of complex systems. The application of this approach is demonstrated by examples. V P

A79 16802 # Analytical representation of turbine characteristics in a form convenient for computer-aided computation of gas-turbine engine parameters (Analiticheskoe predstavlenie kharakteristik turbin v vide, udobnom dlia rascheta parametrov GTD na EVM) V I Bakulev, K A Malinovskii, and V S lakushev Aviatsionnaia Tekhnika, vol 21, no 3, 1978, p 142 144 In Russian

The method proposed in the present paper makes it possible to describe the performance of a turbine in terms of two functions that can be well approximated by polynomials. This provides a simple means of determining the operational field of the turbine and calculating gas-turbine engine parameters.

A79-16806 # Operation of long-service-life gas-turbine engines as a function of the technical state (K voprosu ekspluatatsii GTD bol'shogo resursa po tekhnicheskomu sostoianiiu) A A Mukhin, A A Kovalev, and A A Kornoukhov Aviatsionnaia Tekhnika, vol 21, no 3, 1978, p 153 156 In Russian

The service life of a gas turbine engine depends primarily on the endurance of the turbine blades, which depends on the gasdynamic and centrifugal stresses, the nonuniformity of the temperature field, the gas temperature, the atmospheric conditions, and seasonal effects. In the present paper, the endurance of first stage blades prepared from ZhS6KP alloy is analyzed for the actual operating conditions of a modern long range airliner involving temperature variations from 725 to 775 torr. Methods of evaluating the technical state of turbine blades are discussed.

A79-16807 # Application of the method of alternating directions to the numerical analysis of the thermal states of a bladed turbine disk (Primenenie metoda peremennykh napravlenii pri chislennom issledovanii temperaturnykh sostoianii diska turbiny s lopatkami) A M Poliakov, V S Petrovskii, and V I Krichakin Awiatsionnaia Tekhnika, vol 21, no 3, 1978, p 156-160 In Russian

In the present paper, an economical scheme of integrating over two space variables is applied to the solution of the unsteady-state thermal problem for an axial-flow turbine disk with blades having elongated roots. The problem is reduced to a system of twodimensional unsteady-state heat equations for the blades and disk. The disk profile is defined by means of arbitrary functions which delimit the contour of the lateral surfaces By means of linearfractional transformation, the curvilinear contour of the disk is transformed into a rectangle. The problem then can be solved for coupled rectangular blade and disk regions connected by the boundary conditions. V P

A79-16808 # Characteristics of a turbojet bypass engine with afterburner during oxygen supply to the afterburner (Kharakteristiki TRDDF pri podache kisloroda v forsazhnulu kameru) B D Fishbein Aviatsionnaia Tekhnika, vol 21, no 3, 1978, p 160-164 6 refs In Russian

In the present paper, the thermodynamic effectiveness of thrust augmentation by supplying oxygen to the afterburner of a turbojet bypass engine is calculated for various modes of flight. The thermodynamic characteristics of air, air-oxygen mixtures, and combustion products of kerosene in air and in air-oxygen mixtures are tabulated. It is shown that for minimum excess oxidant (air oxygen) ratio, an oxygen supply of 10 to 20 percent of the rate of airflow results in thrust augmentation by factors of 1 18 to 1 2 at M = 0, and by factors of 1 8 to 2 2 at M = 3 2. The total specific fuel consumption increases by factors of 2 4 to 4 4 at M = 0, and by factors of 2 0 to 2 8 at M = 3 2. V P

A79-16976 # Why the ALAT chose the 'Gazelle/Hot' /SA-342 M/ as antitank helicopter (Pourquoi l'ALAT a choisi la 'Gazelle/Hot' /SA-342 M/ comme helicoptere anti-chars) Air et Cosmos vol 16, Dec 2, 1978, p 25 29 In French

The paper describes some of the characteristics of the SA-342 M, a 1 5 2 5 ton antitank helicopter, equipped with Hot missiles The geometry and technical definition of the SA 342 M are derived from the Gazelle 341, while the subassembly configuration and character istics are drawn from the Alouette III/SS 11. The aircraft is equipped with a single Astazou XIV engine modified to permit tactical flight at 1800 kg. The inside equipment features three radio units (VHF AM, UHF, and VHF/FM), an IFF, Doppler navigation system for forward navigation, digital display radio compass for backward navigation, two artificial horizons, a high precision radio altimeter, and an automatic pilot. The helicopter is capable of 2 5 hours of flight without refueling.

# STAR ENTRIES

#### N79-11996# European Space Agency Paris (France) LA RECHERCHE AEROSPATIALE BI-MONTHLY BULLETIN NO 1978-1

Aug 1978 125 p refs Transl into ENGLISH of La Rech Aerospatiale, Bull Bimestriel (Paris) no 1978-1, Jan -Feb 1978 p 1-52 Original French report available from ONERA Paris FF 36

(ESA-TT-491) Avail NTIS HC A06/MF A01

The following topics are discussed a new method for correcting two-dimensional wall interference, contribution of high-voltage electron microscopy to the study and improvement of refractory composites dynamic stability of a two-blade rotor, an experimental study of the dynamic forces acting on an airfoil, and creep prediction of directionally solidified Cotac\_74 composite

#### N79-11999 European Space Agency, Paris (France) DYNAMIC STABILITY OF A TWO-BLADE ROTOR

Cam Thuy Tran (ONERA) *In its* La Rech Aerospatiale Bi-monthly Bull No 1978-1 (ESA-TT-491) Aug 1978 p 63-96 refs Transl into ENGLISH from La Rech Aerospatiale Bull Bimestriel (Paris) no 1978-1, Jan-Feb 1978 p 25-40 Original report in FRENCH previously announced as A78-32037 Supported in part by the Aeronautical Test Centre Toulouse

#### HC A06/MF A01

An analytical method is presented in which Lagrange equations are simplified to a system of ordinary differential equations with constant coefficients in an evaluation of the dynamic stability of a two blade rotor at high tip speeds with negligible aerodynamic disturbance Attention is given to the parameterization of the divergence velocity it is noted that the coupling of the degrees of freedom of the rotating arm and of the flexibility degrees of freedom of the stand may provoke divergence Author (ESA)

#### N79-12000 European Space Agency Paris (France) AN EXPERIMENTAL STUDY OF THE DYNAMIC FORCES ACTING ON AN AEROFOIL

Edmond Szechenyi (ONERA) *In its* La Rech Aerospatiale, Bi-monthiy Bull No 1978-1 (ESA-TT-491) Aug 1978 p 97-112 refs Transl into ENGLISH from La Rech Aerospatiale, Bull Bimestriel (Paris) no 1978-1 Jan-Feb 1978 p 41-47 Presented at the 3d European Forum on Rotating Airfoils and Dyn Lift Aix-en-Provence France, 7-9 Sep 1977 Original report in FRENCH previously announced as A77-50995

#### HC A06/MF A01

Aerodynamic instabilities and random excitations occurring on two-dimensional airfoils at nonzero incidence angles and subsonic flow speeds were studied experimentally with particular attention devoted to stall flutter. For the purpose of investigating separately the buffeting phenomenon and the risk of aeroelastic instability at high incidence the random pressure field was measured on clamped airfoils while unsteady aerodynamic coefficients which reveal the possibility of instabilities for certain torsion modes were obtained from vibrating airfoils Shadowgraph flow visualizations were filmed at high speeds and show the flow conditions for random excitation (buffeting) and for two types of aerodynamic instability one of which is stall flutter the other being a shock instability on the lower surface of the airfoil Author (ESA) N79-12002# Michigan State Univ, East Lansing CORROSION TRACKING AND PREDICTION FOR C-141A AIRCRAFT MAINTENANCE SCHEDULING Final Report, Sep 1975 - Oct. 1977

Robert Summitt Wright-Patterson AFB Ohio AFML Apr 1978 242 p refs

(Contract F33615-75-C-5284)

(AD-A057984, AFML-TR-78-29) Avail NTIS HC A11/MF A01 CSCL 01/3

Analysis of corrosion maintenance and utilization histories of C-141A aircraft has shown that these records can be used to develop a corrosion-prediction model Exploitation of such a model could result in better efficiency in the use of aircraft maintenance facilities, and manpower since corrosion maintenance could be scheduled at the optimum time with respect to repairability need and available resources The USAF Maintenance Data Collection System does not generate sufficiently accurate and consistent records however, to base a prediction model on existing data A number of changes to the System would improve the quality of the data sufficiently so that an effective model could be developed Potential cost benefits are far larger than those needed to effect the changes hence the recommended changes should be implemented at an early date Author (GRA)

N79-12003# Naval Air Engineering Center, Lakehurst NJ Ground Support Equipment Dept

NON-DESTRUCTIVE EVALUATION SYSTEMS FOR THE NAVAL AVIATION MAINTENANCE ENVIRONMENT TECHNOLOGY ASSESSMENT Final Report, Aug 1972 -Sep 1977

 R Cahall
 5 Jul
 1978
 129 p
 refs

 (AD-A058146
 NAEC-GSED-120)
 Avail
 NTIS

 HC
 A07/MF
 A01
 CSCL
 01/5

Under NAVAIRSYSCOM direction NAEC-GSED conducted an investigation and analysis of the field of non-destructive evaluation as it relates to the Naval aviation community. This report finalizes that task Areas of discussion include general description of what NDE is and why it is practiced how inspection requirements are established and suggested methods for improvement assessment of the positive impact expanded utilization of NDE could provide discussion of present and future field inspection requirements technology base assessment/ projection and recommended research program options

Author (GRA)

#### N79-12010 Virginia Polytechnic Inst and State Univ , Blacksburg NONLINEAR STEADY AND UNSTEADY AERODYNAMICS OF WINGS AND WING-BODY-COMBINATIONS Ph D Thesis

Essam Harned Atta 1978 129 p

Avail Univ Microfilms Order No 7822718

A modified vortex lattice method was developed to solve the nonlinear, three dimensional, unsteady incompressible flow over delta wings Symmetric motions (pitching, heaving) and asymmetric motions (roll, yaw) were considered Then the method was generalized to treat the nonlinear three dimensional steady flow for bodies and wing body combinations. Numerical examples included a variety of shapes and comparison with existing experimental data and other numerical methods over a wide range of angle of attack showed good agreement. For bodies alone the results deteriorated downstream of the separation region while for wing-body combinations, the agreement with the experimental data was good, as long as the body separation effect was not large.

N79-12015\*# National Aeronautics and Space Administration Lewis Research Center Cleveland Ohio

EFFECT OF ROTOR TIP CLEARANCE AND CONFIGURA-TION ON OVERALL PERFORMANCE OF A 1277-CENTIMETER TIP DIAMETER AXIAL-FLOW TURBINE

Jeffrey E Haas (Army Aviation Research and Development Command) and Milton G Kofskey 1978 14 p refs To be presented at 24th Ann Intern Conf San Diego, Calif 11-15 Mar 1979, soonsored by Am Soc of Mech Engr

1979, sponsored by Am Soc of Mech Engr (NASA-TM-79025 E-9181-1 AVRADCOM-TR-78-54) Avail NTIS HC A02/MF A01 CSCL 01A

The rotor tip clearance was obtained by use of a recess in the casing above the rotor blades and also by use of a reduced blade height. For the recessed casing configuration, the optimum rotor blade height was found to be the one where the rotor tip diameter was equal to the stator tip diameter. The tip clearance loss associated with this optimum recessed casing configuration was less than that for the reduced blade height configuration

GG

N79-12016\*# National Aeronautics and Space Administration Lewis Research Center Cleveland Ohio

#### WIND TUNNEL TESTS OF A BLADE SUBJECTED TO MIDCHORD TORSIONAL OSCILLATION AT HIGH SUB-SONIC STALL FLUTTER CONDITIONS

D R Boldman and A E Buggele Oct 1978 33 p refs

(NASA-TM-78998 E-9782) Avail NTIS HC A03/MF A01 CSCL 01A

A mechanical drive system for oscillating blades in a wind tunnel at frequencies up to 767 hertz and amplitudes of + or - 12 deg is described High-speed motion pictures of schlieren images of the flow over a double-circular arc blade oscillating in harmonic motion about the midchord revealed extensive shock patterns at a nominal free stream Mach number of 0.7 a mean angle of attack of 4 deg, and reduced frequency of about 0.7 A phase lag resulting from the slow response of the flow to the motion of the blade increased with increasing reduced frequency. This phase lag based on the difference between the time the blade attained its maximum angle of attack and the time required for the normal shock to reach its extreme downstream position was nominally 100 deg at the above conditions Author

N79-12017\*# National Aeronautics and Space Administration Washington D C

#### FLOW-FIELD IN A VORTEX WITH BREAKDOWN ABOVE SHARP EDGED DELTA WINGS

Yoshio Hayashi and Teruomi Nakaya Nov 1978 117 p refs Transl into ENGLISH of 'Breakdown o Tomonau Sankaku-Yoku Zen-En Hakuri Uzu no Nagareba , Rept NAL-TR-423 Natl Aerospace Lab Tokyo Aug 1975 46 p Translation was announced as N76-21157 Transl by Kanner (Leo) Associates Redwood City Calif

(Contract NASw-3199)

(NASA-TM-75339 NAL-TR-423) Avail NTIS HC A06/MF A01 CSCL 01A

The behavior of vortex-flow accompanied with breakdown, formed above sharp-edged delta wings, was studied experimentally as well as theoretically Emphasis is placed particularly on the criterion for the breakdown at sufficiently large Reynolds numbers GG

#### N79-12018\*# National Aeronautics and Space Administration Ames Research Center Moffett Field Calif **EXPERIMENTAL INVESTIGATION OF WING FIN CONFIG**

URATIONS FOR ALLEVIATION OF VORTEX WAKES OF AIRCRAFT Vernon J Rossow Nov 1978 38 p refs

(NASA-TM-78520 A-7593) Avail NTIS HC A03/MF A01 CSCL 01A

A variety of fin configurations were tested on a model of the Boeing B747 in 40 by 80 foot wind tunnels. The test results confirmed that a reduction in wake rolling moment was brought about by the vortex shed by the fins so that a wide range of designs can be used to achieve wake alleviation. It was also found that the reduction in wake-induced rolling moments was especially sensitive to the location of the smaller fins on the wing and that the penalties in lift and drag can probably be JAM made negligible by proper fin design

N79-12019\*# National Aeronautics and Space Administration Ames Research Center Moffett Field, Calif COMPREHENSIVE HELICOPTER ANALYSIS A STATE OF THE ART REVIEW

Wayne Johnson Nov 1978 18 p refs Prepared in cooperation with Army Aviation Research and Development Command Moffett Field, Calif

(NASA-TM-78539, AVRADCOM-78-56(AM), A-7661) Avail NTIS HC A02/MF A01 CSCL 01A

An assessment of the status of helicopter theory and analysis is presented. The technology level embodied in available design tools (computer programs) is examined, considering the problem areas of performance, loads and vibration, handling qualities and simulation and aeroelastic stability. The effectiveness of the present analyses is discussed. The characteristics of the technology in the analyses are reviewed, including the aerodynamics technology induced velocity and wake geometry dynamics technology, and machine limitations Author

N79-12020\*# National Aeronautics and Space Administration Lewis Research Center Cleveland Ohio

AN APPROACH TO OPTIMUM SUBSONIC INLET DESIGN R W Luidens N O Stockman, and J H Diedrich 1978 14 p refs Proposed for presentation at the 24th Ann Intern Gas Turbine Conf and 1st Solar Energy Conf 11-15 Mar 1979, sponsored by Am Soc of Mech Engr

(NASA-TM-79051 E-9860) Avail NTIS HC A02/MF A01 CSCL 01A

Inlet operating requirements are compared with estimated inlet separation characteristics to identify the most critical inlet operating condition. This critical condition is taken to be the design point and is defined by the values of inlet mass flow, free-stream velocity and inlet angle of attack. Optimum flow distributions on the inlet surface were determined to be a high, flat top Mach number distribution on the inlet lip to turn the flow quickly into the inlet and a flat bottom skin-friction distribution on the diffuser wall to diffuse the flow rapidly and efficiently to the velocity required at the fan face. These optimum distributions are then modified to achieve other desirable flow characteristics Example applications are given GG

N79-12021\*# National Aeronautics and Space Administration Ames Research Center Moffett Field, Calif

#### CANARD-BODY-TAIL MISSILE TEST AT ANGLES OF ATTACK TO 50 DEG IN THE AMES 11-FOOT TRANSONIC WIND TUNNEL

Clyde Q Allen Richard G Schwind (Nielsen Eng and Res, Inc Mountain View, Calif), and Gerald N Malcolm Sep 1978 1217 p refs

(NASA-TM-78441) Avail NTIS HC A99/MF A01 CSCL 01A Blunted ogive cylinder missile models with a length-todiameter ratio of 10.4 were tested at transonic speeds and large angles of attack in an 11 foot transonic wind tunnel. The configurations are body body with tail panels, body with canards and body with canards and tails Forces and moments from the entire model and each of the eight fins were measured over the pitch range of 20 deg to 50 deg and roll angles of 0 deg to 45 deg and canard deflection angles between 0 deg and 15 deg The Reynolds number ranged from 39 x 10 to the 6th power per meter Large side forces and yawing moments were observed for some of the test cases involving a symmetric geometry **8** B

N79-12022# McDonnell-Douglas Research Labs , St. Louis, Mo. COMPRESSIBLE VISCOUS FLOWFIELDS AND AIRFRAME FORCES INDUCED BY TWO-DIMENSIONAL LIFT JETS IN GROUND EFFECT Interim Technical Report, 1 Feb 1977 -28 Feb 1978

W W Bower 1 Mar 1978 111 p refs (Contract N00014-76-C-0494 RR0141184) AD-A059231 ONR-CR-215-246-2) NTIS Avail HC A06/MF A01 CSCL 20/4

The interaction of the lift jets and the ground is an important consideration with regard to the design of VTOL aircraft. A key element of this ground effect problem is turbulent jet entrainment, which causes otherwise static air to be set into motion and leads to aerodynamic loads on airframe surfaces. To gain a better understanding of this phenomenon, a theoretical analysis of two-dimensional (planar) compressible turbulent jet impingement flowfields has been undertaken. Lift jets emanating from

flat and curved surfaces in close ground effect have been modeled using the compressible Reynolds equations in combination with a one-equation turbulence model Distributions of the flow properties are computed as functions of the Reynolds, Prandtl and Froude numbers and height of the jet exit plane above ground Author (GRA)

N79-12023# Dayton Univ Ohio

T,

#### THE AEROELASTIC ANALYSIS OF A TWO-DIMENSIONAL AIRFOIL IN TRANSONIC FLOW Final Report, Jul. 1977 -Sep 1977

 Donald P Rizzeta
 Dec
 1977
 56 p
 refs

 (Contract F33615-76-C-3146, AF Proj
 2307)
 (AD-A057505, AFFDL-TR-77-126)
 Avail
 NTIS

 HC A04/MF A01
 CSCL 20/4
 State
 Avail
 NTIS

A procedure is developed for the aeroelastic analysis of a two-dimensional airfoil in transonic flow. The fluid is assumed to be described by the unsteady low frequency small disturbance transonic potential equation for which a fully time implicit method of integration (LTRAN2) exists. Structural equations of motion for a three degree of freedom NACA 64A010 airfoil are integrated in time simultaneously with the unsteady potential equation using representative values of the structural parameters. The method is shown to be both stable and accurate, and the time response for several choices of initial conditions and reduced freestream density is presented. Oscillations with either increasing or decreasing amplitudes are found to result solely from the choice of initial conditions.

#### N79-12027# Grumman Aerospace Corp Bethpage, N Y AN AUTOMATED PROCEDURE FOR COMPUTING THE THREE-DIMENSIONAL TRANSONIC FLOW OVER WING-BODY COMBINATIONS, INCLUDING VISCOUS EFFECTS VOLUME 2 PROGRAM USER'S MANUAL AND CODE DESCRIPTION Final Report, May 1975 - Oct 1977

William H Mason, Donald Mackenzie Mark Stern William F Bailhaus, and Juanita Frick Wright-Patterson AFB Ohio AFFDL Feb 1978 476 p refs

(Contract F33615-75-C-3073 AF Proj 1476)

(AD-A054998, AFFDL-TR-77-122-Vol-2) Avail NTIS HC A21/MF A01 CSCL 01A

This volume provides the detailed information required to use the program described in Volume 1 of this report. This includes a description of the input data set, and the output results A complete sample case is included in order to illustrate the use of the program The full details of the method are described in Volume 1 however a brief description of the method is provided. The program is a numerical method that predicts the detailed pressure distribution on wing-body combinations at transonic Mach numbers less than one and integrates the pressures to obtain aircraft force and moment data. The code has been developed with the intent of providing the user with an easy to use and reliable tool. The basic inviscid prediction method is the modified transonic small disturbance theory program. In order to provide accurate surface pressure predictions on the wing several additional features of the typical transonic flowfield have been incorporated. These consist of the viscous displacement effect local strong viscous interaction at the shock wave foot and at the trailing edge (including an approximate treatment of local shallow separations) and finally the interaction effect of the fuselage GRA

N79-12028# Advisory Group for Aerospace Research and Development, Paris (France)

#### TECHNICAL EVALUATION REPORT ON THE FLUID DYNAMICS PANEL SYMPOSIUM ON UNSTEADY AERODY-NAMICS

H Bergh (Natl Aerospace Lab Amsterdam) Oct 1978 8 p Symp held at Ottawa 26-28 Sep 1977

(AGARD-AR-128 ISBN-92-835-1300-2) Avail NTIS HC A02/MF A01

The proceedings of a symposium on unsteady aerodynamics are presented and the following topics are discussed (1) unsteady subsonic and supersonic flow (2) unsteady transonic flow. (3) unsteady nonseparated and separated boundary layers (4) viscous-inviscid interactions, dynamic stall and (5) unsteady flows associated with rotors cascades, and turbornachinery B B

N79-12029\*# National Aeronautics and Space Administration Ames Research Center, Moffett Field, Calif CONFERENCE ON FIRE RESISTANT MATERIALS (FIRE-

CONFERENCE ON FIRE RESISTANT MATERIALS (FIRE-MEN) A COMPILATION OF PRESENTATIONS AND PAPERS

Demetrius A Kourtides ed Oct 1978 508 p refs Conf held at Ames Res Center Moffett Field, Calif 13-14 Apr 1978

(NASA-TM-78523 A-7605) Avail NTIS HC A23/MF A01 CSCL 13L

The proceedings of the NASA Fire Resistant Materials Engineering (FIREMEN) Program held at Ames Research Center on April, 13 14 1978 are reported The purpose of the conference was to discuss the results of NASA in the field of aircraft fire safety and fire resistant materials The program components include the following (1) large-scale testing (2) fire toxicology, (3) polymeric materials and (4) bibliography related and/or generated from the program

N79-12030\*# National Aeronautics and Space Administration Lyndon B Johnson Space Center Houston, Tex

THE 737 AIRCRAFT FLAMMABILITY TESTING

Richard W Bricker *In* NASA Arnes Res Center Conf on Fire Resistant Mater (FIREMEN) Oct 1978 p 14-38

Avail NTIS HC A23/MF A01 CSCL 13L

The FAA requested approximately 20 component and full-scale tests in a 737 fuselage to provide validation data or indicate changes that need to be made to a fire math model (Dayton Aircraft Cabin Fire Model) developed for the FAA Some preliminary tests were conducted to evaluate the adequacy of planned instrumentation. The objectives of the program were met in that it was verified that propagation of a fire could be determined from the sequential response of thermocouples located on a test specimen (such as a seat) and continuous weighing of the specimen during the test was accomplished. Two differenct techniques for measuring smoke density were found to be comparable.

#### N79-12031\*# Douglas Aircraft Co, Inc Long Beach, Calif DOUGLAS AIRCRAFT CABIN FIRE TESTS

David Klinck In NASA Ames Res Center Conf on Fire Resistant Mater (FIREMEN) Oct 1978 p 39-68

#### Avail NTIS HC A23/MF A01 CSCL 13L

Program objectives are outlined as follows (1) examine the thermal and environmental characteristics of three types of fuels burned in two quantities contained within a metal lavatory, (2) determine the hazard experienced in opening the door of a lavatory containing a developed fire (3) select the most severe source fuel for use in a baseline test and (4) evaluate the effect of the most severe source upon a lavatory constructed of contemporary materials All test were conducted in the Douglas Cabin Fire Simulator

#### N79-12032\*# Boeing Commercial Airplane Co Seattle Wash FIRE TESTING IN THE BOEING 707 CABIN SECTION

Everett A Tustin /n NASA Ames Res Center Conf on Fire Resistant Mater (FIREMEN) Oct 1978 p 69-96

Avail NTIS HC A23/MF A01 CSCL 13L

The goal of a FIREMEN funded contract is the definition of a laboratory test method ranking airplane interior materials by probable performance in post-crash and in-flight fires A major task is the relation of laboratory results to full scale data A large test facility for testing materials to the thermal threat of fuel fed and interior fires was developed with quartz lamps and a propane burner in a twenty foot fuselage section A method was developed to analyze full scale data for the apparent heat, smoke and toxicant release rates of the material tested Author

N79-12033\*# Boeing Commercial Airplane Co Seattle, Wash DEVELOPMENT OF LIGHTWEIGHT, FIRE-RETARDANT, LOW SMOKE, HIGH STRENGTH, THERMALLY STABLE AIRCRAFT FLOOR PANELING

Roy A Anderson and Richard T Karch In NASA Ames Res. Center Conf on Fire Resistant Mater (FIREMEN) Oct 1978 p 97-124

Avail NTIS HC A23/MF A01 CSCL 13L

Boeing's participation in a NASA funded program (FIREMEN) to develop materials for use as floor panels possessing flammability, smoke and toxicity characteristics superior to current materials is outlined. The objectives of the program are to develop an aircraft floor paneling suitable for high traffic areas eg aisle or galley and to install and certify the panel in a commercial aircraft for service evaluation Author

#### N79-12034\*# Lockheed-California Co, Burbank THERMOPLASTICS FOR AIRCRAFT INTERIORS Bernard Silverman In NASA Ames Res Center Conf on Fire

Resistant Mater (FIREMEN) Oct 1978 p 125-134

Avail NTIS HC A23/MF A01 CSCL 13L

The goal for this contract is the development of processes and techniques for molding thermally stable fire retardant low smoke emitting polymeric materials. Outlined in this presentation are (1) the typical molding types (2) a program schedule, (3) physical properties of molding types with the test methods to be used, (4) general properties of injection molding materials and (5) preliminary materials selection G Y

N79-12040\*# National Aeronautics and Space Administration Ames Research Center, Molfett Field Calif OVERVIEW OF FIREMEN PROGRAM AT AMES RESEARCH

# CENTER

Demetrius A Kourtides In its Conf on Fire Resistant Mater Oct 1978 p 247-282

#### Avail NTIS HC A23/MF A01 CSCL 13L

The Ames Firemen Program is described. The key elements of the program include (1) the development and evaluation of aircraft interior composite panels, (2) the thermochemical and flammability characterization of thermoset and thermoplastic resins, and (3) the evolution of fire resist aircraft seat components The first two elements are presented SES

#### N79-12041\*# Boeing Commercial Airplane Co Seattle, Wash DEVELOPMENT OF AIRCRAFT LAVATORY COMPART-MENTS WITH IMPROVED FIRE RESISTANCE CHARACTER-ISTICS

Roy A Anderson and Gerald A Johnson /n NASA A Res Center Conf on Fire Resistant Mater (FIREMEN) Ames Oct 1978 p 283-362

Avail NTIS HC A23/MF A01 CSCL 13L

The Boeing's participation in a NASA-funded program (FIREMEN) included developing materials for use as lavatory wall panels sidewall panels and ceiling panels possessing flammability, smoke, and toxicity (FS&T) characteristics superior to current materials of construction is described. A sandwich panel system is developed for improving FS&T characteristics and acceptable cost processing requirements aesthetic qualities abrasion resistance, strain resistance scuff resistance, and washability ŚES

#### N79-12042\*# Hughes Aircraft Co Culver City Calif PHOSPHORYLATED EPOXY ADHESIVES Norman Bilow In NASA Ames Res Center Conf on Fire Resistant Mater (FIREMEN) Oct 1978 p 363-373

Avail NTIS HC A23/MF A01 CSCL 07C

Fire retardant adhesives for aircraft interiors are developed Monomers epoxy synthesis diamine synthesis, acrylic modified epoxy and phosphorylated amine epoxy blends are examined SES

N79-12043\*# Solar Turbines International San Diego Calif DEVELOPMENT OF FIRE-RESISTANT, LOW SMOKE GENERATING, THERMALLY STABLE END ITEMS FOR AIRCRAFT AND SPACECRAFT

John Gagliani In NASA Ames Res Center Conf on Fire Resistant Mater (FIREMEN) Oct 1978 p 375-418

#### Avail NTIS HC A23/MF A01 CSCL 01C

A new approach to the problem of flammability by the use of materials obtained from foamy polyimide resins is developed The ability of these materials to provide fire protection is demonstrated The development of processes for producing resilient cell foam for use in aircraft seating, thermal acoustical insulation, floor and wall panels coated glass fabrics, and molded hardware SES

## N79-12044\*# Douglas Aircraft Co Inc Long Beach, Calif FIRE RESISTANT AIRCRAFT SEAT MATERIALS

Edward L. Trabold *In* NASA Arnes Res Center Conf on Fire Resistant Mater (FIREMEN) Oct 1978 p 421-432

#### Avail NTIS HC A23/MF A01 CSCL 01C

The establishment of a technical data base for individual seat materials in order to facilitate materials selections is reviewed The thermal response of multi-layer constructions representative of the basic functional layers of a typical future seat is examined These functional layers include (1) decorative fabric cover (2) slip sheet (topper) (3) fire blocking layer (4) cushion reinforcement, and (5) cushioning layer. The implications for material selection for full-scale seats are discussed SES

#### N79-12045\*# Massachusetts Inst of Tech Cambridge FABRICS FOR FIRE RESISTANT PASSENGER SEATS IN AIRCRAFT

Giuliana C Tesoro /n NASA Ames Res Center Conf on Fire Resistant Mater (FIREMEN) Oct 1978 p 433-456

## Avail NTIS HC A23/MF A01 CSCL 11E

The essential elements of the problem and of approaches to improved fire resistance in aircraft seats are reviewed. The performance requirements and availability of materials, delay in the ignition of upholstery fabric by a small source are considered a realistic objective. Results of experimental studies on the thermal response of fabrics and fabric/foam combinations suggest significant conclusions regarding (1) the ignition behavior of a commercial 90/10 wool/nylon upholstery fabric relative to fabrics made from thermally stable polymers (2) the role of the foam backing (3) the behavior of seams These results coupled with data from other sources, also confirm the importance of materials' interactions in multicomponent assemblies, and the need for system testing prior to materials selection. The use of an interlinear or thermal barrier between upholstery fabric and foam is a promising and viable approach to improved fire resistance of the seat assembly but experimental evaluation of specific combinations of materials or systems is an essential part of the selection process Author

N79-12046\*# Jet Propulsion Lab , Calif Inst of Tech Pasadena ENCLOSURE FIRE MODELING

Clifford D Coulbert /n NASA Ames Res Center Conf on Fire Resistant Mater (FIREMEN) Oct 1978 p 457-477 refs

#### (Contract NAS7-100)

Avail NTIS HC A23/MF A01 CSCL 13L

A fire characterization methodology is presented which for the first time provides a unified analysis framework for the integration of all fire tests data on a common basis. Fire temperatures, smoke densities toxic gas concentrations and heat fluxes to material properties, enclosure geometry, and ventilation factors are provided in this fire characterization approach. The fire characterization methodology was used to develop an enclosure fire hazards analysis procedure capable of predicting the probable course in fire prevention SES

N79-12047\*# Naval Ship Research and Development Center Annapolis, Md MODEL FIRE TESTS ON POLYPHOSPHAZENE RUBBER AND POLYVINYL CHLORIDE (PVC)/NITRILE RUBBER

FOAMS

William M Widenor In NASA Ames Res Center Conf on Fire Resistant Mater (FIREMEN) Oct 1978 p 479-491

#### Avail NTIS HC A23/MF A01 CSCL 07C

A video tape record of model room fire tests was shown, comparing polyphosphazene (P-N) rubber and polyvinyl chloride (PVC)/nitrile rubber closed-cell foams as interior finish thermal insulation under conditions directly translatable to an actual fire situation. Flashover did not occur with the P-N foam and only moderate amounts of low density smoke were formed, whereas with the PVC/nitrile foam, flashover occurred quickly and large volumes of high density smoke were emitted. The P-N foam was produced in a pilot plant under carefully controlled conditions. The PVC/nitrile foam was a commercial product A major phase of the overall program involved fire tests on P-N open-cell foam cushioning.

#### N79-12048\*# Douglas Aircraft Co., Inc. Long Beach, Calif STUDY TO DEVELOP IMPROVED FIRE RESISTANT AIRCRAFT PASSENGER SEAT MATERIALS, PHASE 2 Final Technical Report, 20 Sep 1977 - 30 Jun. 1978

Fred E Duskin, William H Shook, Edward L Trabold, and Howard H Spieth [1978] 379 p refs

(Contract NAS2-9337) (NASA-CR-152184) Avail NTIS HC A17/MF A01 CSCL

01C Fire tests are reported of improved materials in multilayered combinations representative of cushion configurations. Tests were conducted to determine their thermal, smoke, and fire resistance characteristics. Additionally, a source fire consisting of one and one-half pounds of newspaper in a tented configuration was developed. Finally a preliminary seat specification was written based upon materials data and general seat design criteria. G.G.

#### N79-12049# Federal Aviation Administration, Washington, D. C. ENGINEERING AND DEVELOPMENT PROGRAM PLAN: AIRCRAFT SAFETY

Jun 1978 40 p (AD-A058546, FAA-ED-18-1A)

(AD-A058546, FAA-ED-18-1A) Avail NTIS HC A03/MF A01 CSCL 01/3

The Aircraft Safety Program Engineering and Development Plan describes the objectives, the scope of work and the funding requirements to meet the Federal Aviation Administration's research need in aircraft safety for the 1978-85 period The plan covers work in fire safety, transport safety, and general aviation aircraft safety Author

#### N79-12050# Dayton Univ, Ohio Research Inst DAYTON AIRCRAFT CABIN FIRE MODEL VALIDATION, PHASE 1 Final Report, Jun 1976 - Nov. 1977

Charles D MacArthur and John F Myers Mar 1978 141 p refs

(Contract DOT-FA74WA-3532)

(AD-A058547 UDRI-TR-78-44, FAA-RD-78-57) Avail NTIS HC A07/MF A01 CSCL 01/3

Refinements were made to the Dayton University aircraft fire mathematical model following a comparison to seven full-scale cabin mock up fire tests. Changes include a generalization of the treatment of the cabin geometry to include of various widths, improved thermal radiation modeling computation of oxygen consumption, and a treatment of forced ventilation. A laboratory testing program to acquire flammability, smoke and gas generation data on the furnishing materials of the full-scale test is described Based on the results of the comparisons sections of the mathematical model which require further refinement are identified and some appropriate refinements are suggested. A R H

N79-12051# Aeronautical Systems Div , Wright-Patterson AFB, Ohio

AERONAUTICAL SYSTEMS TECHNOLOGY NEEDS ES-CAPE, RESCUE AND SURVIVAL Annual Report, calendar year 1978

Donald C Kittinger Apr 1978 20 p Supersedes ASD-TR-77-2

(AD-A058208, ASD-TR-78-21, ASD-TR-77-2) Avail NTIS HC A02/MF A01 CSCL 06/7 This report is a part of a compilation of formalized Technology Needs (TN) covering Equipment Subsystems as identified in the Aeronautical Systems Division. They are based on development/ operational experience systems studies and new concepts - all related to future system applications. Their presentation is to serve a threefold purpose, i.e. (1) guidance for technology program, (2) proven developmental potential and (3) engineering data/requirements essential for technology use in systems. The identified needs delineate progress desired in performance, control design flexibility, safety and cost.

N79-12052# Air Force Inst of Tech, Wright-Patterson AFB Ohio School of Systems and Logistics

A STATISTICAL ANALYSIS OF SELECTED HUMAN FACTORS INVOLVED IN AVIATION SAFETY MS Thesis James R Berry and Samuel L DeLoach Jun 1978 81 p refs

(AD-A059284 AFIT-LSSR-6-78A) Avail NTIS HC A05/MF A01 CSCL 01/2

This report presents a review of the biorhythm theory and performs a statistical analysis on over 2400 aviation accidents obtained from the Army Aviation Safety Center. Fort Rucker, Alabama The analysis was performed to determine if there was a statistically significant relationship between aviation accident dates and biorhythm caution days The Binomial Goodness-of-Fit Test was applied against the data. No significant relationship between the aviation accidents and biorhythm caution days was found. Author (GRA)

N79-12054\*# AVCON Aviation Consultants Boulder, Colo OPERATIONAL REQUIREMENTS FOR FLIGHT CONTROL AND NAVIGATION SYSTEMS FOR SHORT HAUL TRANS-PORT AIRCRAFT

John A Morrison May 1978 90 p (Contract NAS2-9028)

(NASA-CR-152208) Avail NTIS HC A05/MF A01 CSCL 17G

To provide a background for evaluating advanced STOL systems concepts a number of short haul and STOL airline operations in the United States and one operational procedures for an advanced STOL research airplane, the Augmented Wing Jet STOL Research Airplane, was conducted using the STOLAND simulation facility located at the Ames Changes to the advanced digital flight control system (STOLAND) installed in the Augmentor Wing Airplane are proposed to improve the mode sequencing to simplify pilot procedures and reduce pilot workload S B S

 $\ensuremath{\text{N79-12056}\xspmu}\xspmu}$  National Aviation Facilities Experimental Center, Atlantic City, N J

AN ANALYSIS OF RADIO NAVIGATION SENSOR AC-CURACIES ASSOCIATED WITH AREA NAVIGATION (RNAV) Final Report, Sep 1974 - Sep 1976

Thomas V Logue Aug 1978 83 p

(FAA Proj 044-326-500)

(AD-A058544 FAA-NA-77-45, FAA-RD-78-85) Avail NTIS HC A05/MF A01 CSCL 17/7

Flight test data gathered during a series of RNAV flight tests are presented Radio navigation sensor errors and the resulting errors in position determination are emphasized that are inherent in area navigation operation in the terminal area Statistical data as well as distributions of the errors are presented Also included is a comparison of the Advisory Circular 90-45A tangent point table calculated from regression equations. One standard deviation of 1.4 nautical miles for very high frequency omindirectional radio range (VOR) and 0.11 nautical mile for distance measuring equipment (DME) were computed from the flight test data. These statistics represent combined ground and airborne sensor errors G

N79-12056# Federal Aviation Administration Washington D C ATC Systems Div

#### ENGINEERING AND DEVELOPMENT PROGRAM PLAN CENTRAL FLOW CONTROL SYSTEM Aug 1978 98 p refs (AD-A058549, FAA-ED-11-1A) Avail NTIS HC A05/MF A01 CSCL 17/7

The central flow control system is being developed as a centralized automated air traffic prediction management system. It regulates the flow of traffic to an airport, allows for ground holding delays and minimizes airborne delays resulting in significant fuel savings and the smoothing of traffic flow to coincide with airport capacity.

#### N79-12057# Draper (Charles Stark) Lab Inc Cambridge, Mass MULTIFUNCTION INERTIAL REFERENCE ASSEMBLY TECHNOLOGY (MIRAT) SIMULATION DEVELOPMENT, CONFIGURATION EVALUATION, AND TEST PLAN DEVEL-OPMENT Final Report, 1 Feb - 31 Dec. 1977

Paul Motyka Roy Nurse and Kevin Daly Wright-Patterson AFB Ohio AFAL Mar 1978 105 p refs

(Contract F33615-77-C-1103)

(AD-A057324 R-1135, AFAL-TR-78-33) Avail NTIS HC A06/MF A01 CSCL 01/4

The significance of this research and development lies in the application of the developed simulation tools and techniques to the evaluation of potential Multifunction Inertial Reference Assembly (MIRA) sensor systems. These systems use a minimum number of inertial sensors to provide the inertial-reference information necessary to meet the aircraft requirements for weapon delivery, flight control, navigation, fire control, and flight safety. This contract considers development of real-time operation. and the addition of a navigation and attitude error-propagation algorithm Other models added to the simulation are two-degreeof-freedom gyros an air-data system an autopilot, and a transport vehicle Parametric studies and evaluations of potential MIRA configurations were conducted to support the definition of the long-term MIRA requirements, and to provide an independent evaluation of candidate configurations. The philosophy and details of a test and development plan, specifically geared to MIRA systems, are also discussed GRA

#### N79-12058# Draper (Charles Stark) Lab, Inc. Cambridge, Mass FUNCTIONAL REQUIREMENTS OF THE INTERFACE BETWEEN THE NAVSTAR GPS RECEIVER MODEL X AND THE ADVANCED INERTIAL REFERENCE SPHERE, VOLUME 2 Final Report

Bernard A Kriegsman, William M Stonestreet, and Duncan B Cox Dec 1977 99 p refs

(Contract F04701-75-C-0212)

(AD-A057656, R-981-Vol-2 SAMSO-TR-77-120-Vol-2) Avail NTIS HC A05/MF A01 CSCL 17/7

The performance requirements for the GPS X-set impose difficult and conflicting design problems on the receiver. To accurately track the incoming signals in a high-dynamics environment, a wide-bandwidth tracking loop is required with a high-order tracking network. For best performance in the presence of noise, on the other hand, a narrow bandwidth tracking loop is desired. Techniques for utilizing an Inertial Measurement Unit (IMU), such as the Advanced Inertial Reference Sphere (AIRS) to aid the receiver tracking loops are studied. The IMU can provide accurate information on translational accelerations and orientation changes experienced by the receiver. By properly using the IMU data, the receiver bandwidth can be reduced without increasing the dynamics-induced tracking error. The end result is an improvement in performance in noisy or jamming situa-GRA tions

#### N79-12059# Draper (Charles Stark) Lab Inc., Cambridge, Mass FEASIBILITY STUDY OF GPS-INERTIAL NAVIGATION FOR HELICOPTERS AND STUDY OF ADVANCED GPS SIGNAL PROCESSING TECHNIQUES, VOLUME 3 Final Report, Nov 1975 - Mar 1978

Duncan B Cox Jr Bernard A Kriegsman William M Stonestreet, John Kishel and Luigi V Calicchia Mar 1978 198 p refs (Contract F04701-75-C-0212)

(AD-A057659 R-981-Vol-3 SAMSO-TR-77-120-Vol-3) Avail NTIS HC A09/MF A01 CSCL 17/7

This report is presented in two parts Part 1 presents the results of a feasibility study of a low-cost integrated GPS-inertial (strapdown) navigation system for Army attack helicopters. The conclusion is reached that a GPS-Doppler navigation system can more easily attain the cost and performance goals It was also concluded that an integrated GPS-Doppler-inertial system might

be very attractive if it could be used for providing attitude and heading reference data as well as navigation data There would be a cost savings association with avoiding the need for the usual attitude and heading reference systems. Moreover, the integrated GPS-Doppler-inertial system would have excellent performance in the presence of aircraft dynamics and jamming Part 2 presents the results of a study of advanced GPS signal processing techniques. Covered in the study are data aiding, comparison of phase-locked loops with Costas loops, variable predetection bandwidths in code-tracking loops code loop dithering aided tracking, variable tracking bandwidths, and effective gains of detectors in the presence of noise. The results are from computer simulation and theoretical analysis.

Author (GRA)

#### N79-12060 Engineering Sciences Data Unit London (England) LOCAL BUCKLING AND CRIPPLING OF I, Z AND CHANNEL SECTION STRUTS Jul 1978 6 p

(ESDU-78020, ISBN-0-85679-222-5) For information on availability of series, sub-series and other individual data items write NTIS Attn ESDU Springfield, Va 22161 HC \$14650

All proportions of unlipped I Z and channel section struts of any length with flange to web thickness ratios from 0.5 to 4.0 manufactured from homogeneous isotropic materials are analyzed Author

N79-12061\* National Aeronautics and Space Administration Hugh L Dryden Flight Research Center Edwards Calif

FREE WING ASSEMBLY FOR AN AIRCRAFT Patent

Chester H Wolowicz inventor (to NASA) Issued 7 Nov 1978 9 p Filed 8 Sep 1977 Supersedes N77-31135 (15 - 22 p 2894)

(NASA-Case-FRC-10092-1 US-Patent-4 124 180

US-Patent-Appl-SN-831634, US-Patent-Class-244-82

US-Patent-Class-244-48 US-Patent-Class-244-90R) Avail US Patent and Trademark Office CSCL 01C

A free wing is attached to a fuselage of an aircraft in a manner such that the wing is free to pivot about a spanwise axis forward of its aerodynamic center. The wing is angularly displaced about the axis by aerodynamic pitching moments, resulting from lift and is trimmed through a use of a trimmable free stabilizer comprising a floating canard mounted on a strut rigidly connected to the wing and projected forward from it

Official Gazette of the U.S. Patent and Trademark Office

N79-12062\*# National Aeronautics and Space Administration, Washington D C

# TECHNICAL PROBLEMS ENCOUNTERED WITH THE LALA-1 FLYING LABORATORY

J Swidzinski Nov 1978 27 p Transl into ENGLISH from Tech Lotnicza i Astronautyczna (Poland) v 28, 1973 p 8-14 Original language document was announced as A73-26823 Transl by Kanner (Leo) Associates Redwood City Calif (Contract NASw-3199)

(NASA-TM-75585) Avail NTIS HC A03/MF A01 CSCL 01C A description is given of structural design changes necessitated by the conversion of the An-2R agricultural support aircraft into a flying test bed to be used in feasibility studies evaluating jet engines in agricultural support aircraft. The entire rear of the fuselage was radically modified to permit mounting of the Al-25 jet engine directly behind the trailing edge of the upper wing The standard piston engine was retained to permit comparison between the two types of power plants in typical agricultural support operations.

 $\textbf{N79-12063}^{\texttt{H}}$  National Aeronautics and Space Administration, Washington D C

#### THE M-15-AIRCRAFT (SAMOLOT M-15)

R Lenecki Nov 1978 11 p Transl into ENGLISH from Biuletyn Informacyjny (Poland) v 9 Nov - Dec 1972 p 5-6 Original language document was announced as A73-28026 Transl by Kanner (Leo) Associates Redwood City, Calif

(Contract NASw-3199)

(NASA-TM-75586) Avail NTIS HC A02/MF A01 CSCL 01C The M-15 is an all-metal semimonocoque, twin-tail-boom sesquiplane aircraft designed exclusively for agricultural support operations involving slow low-level flight it is powered by a single AI-25 bypass turbojet engine used in the Yak-40 aircraft Tanks for spraying chemicals are mounted between the lower and upper wings Dimensions weights and performance data are tabulated Author

#### N79-12064\*# Kansas Univ Center for Research Inc Lawrence INVESTIGATION OF THE CROSS-SHIP COMPARISON MONITORING METHOD OF FAILURE DETECTION IN THE HIMAT RPRV

James A Wolf Dec 1978 99 p refs

(Grant NSG-4012)

(NASA-CR-144879) Avail NTIS HC A05/MF A01 CSCL 01C

The Highly maneuverable aircraft technology (HiMAT) remotely piloted research vehicle (RPRV) uses cross-ship comparison monitoring of the actuator RAM positions to detect a failure in the aileron canard and elevator control surface servosystems Some possible sources of nuisance trips for this failure detection technique are analyzed A FORTRAN model of the simplex servosystems and the failure detection technique were utilized to provide a convenient means of changing parameters and introducing system noise. The sensitivity of the technique to differences between servosystems and operating conditions was determined. The cross-ship comparison monitoring method presently appears to be marginal in its capability to detect an actual failure and to withstand nuisance trips.

#### N79-12065\*# Boeing Co Wichita Kans B-528-008/DTV (DROP TEST VEHICLE) CONFIGURATION 1 (WITH AND WITHOUT FINS) FLIGHT TEST RESULTS -CAPTIVE FLIGHT AND DROP TEST MISSIONS

Delmar A Quade 20 Oct 1978 21 p refs (Contract NAS8-31805)

(NASA-CR-150855 D3-11220-3) Avail NTIS HC A02/MF A01 CSCL 01C

The 8-528-008 drop test consisted of one takeoff roll to 60 KCAS, two captive flights to accomplish limited safety of flight flutter and structural demonstration testing and seven drop test flights Of the seven drop test missions one flight was aborted due to the failure of the hook mechanism to release the drop test vehicle (DTV) but the other six flights successfully dropped the DTV Author

#### N79-12066\*# General Dynamics/Fort Worth Tex AERODYNAMIC CHARACTERISTICS OF FOREBODY AND NOSE STRAKES BASED ON F-16 WIND TUNNEL TEST EXPERIENCE VOLUME 2 DATA BASE Final Report, 1 Sep 1977 - 30 Sep 1978

C W Smith and I C Bhateley Sep 1978 757 p

(Contract NAS1-15006)

(NASA-CR-158922) Avail NTIS HC A99/MF A01 CSCL 01C

The YF-16 and F-16 developmental wind tunnel test program was reviewed and all force data pertinent to the design of forebody and nose strakes extracted A complete set of these data is presented without analysis J M S

#### N79-12067# Army Aviation Systems Command St Louis Mo PROCEEDINGS OF THE TECHNICAL CONFERENCE ON THE EFFECTS OF HELICOPTER DOWNWASH ON FREE PROJEC-TILES

Nov 1975 305 p refs Conf held at Bridgetown Mo 12-14 Aug 1975

(AD-A058123) Avail NTIS HC A14/MF A01 CSCL 19/4 Partial contents The Perturbed Flow Environment about Helicopters and its Effect on Free Rockets Some Practical Aspects of Rotor Wake Effects on Rocket Accuracy AH-1G Helicopter Field Flow Survey Total QE Component Variation under Hover Downwash Conditions for Long Range Targets (3-6km) The Effects of Rotor-Wake on Rockets Rotor-Wake Induced Flow along Helicopter Rocket Trajectories. Analysis of Effects of Calculated Downwash Distribution on Flight Performance of the 275 inch Rocket, Measurement of Helicopter Air Data Using Surveiling Pitot Static Pressure Probes, Correlation of Actual Induced Flow with Theory for Bell NUH-1M Helicopter Rotor General Requirements for Omni Directional Low Range Airspeed System LORAS Displays Ultrasonic Wind Vector Sensor Application of Remote Wind Sensors Effects of Airflow on Jettison of Multi-Track Launchers from Helicopters, and VA 210-220 Series Low Speed Indicator 1 to 150k and Air Speed/Directional Sensor 2 Axis VT1003 GRA

N79-12068# Naval Ship Research and Development Center, Bethesda Md Aviation and Surface Effects Dept

#### AN EXAMINATION OF THE FACTORS AFFECTING THE THRUST REQUIREMENTS AND THE HOVER AND SHORT TAKEOFF PERFORMANCE OF SEVERAL JET V/STOL FIGHTER CONCEPTS

Richard & Kuhn May 1978 69 p refs (zf61412001)

(AD-A058128 DTNSRDC/ASED-78/08) Avail NTIS HC A04/MF A01 CSCL 01/3

A study of five jet vertical takeoff and landing fighter concepts was made considering height and attitude control ground effect ingestion losses control bleed effects, installation losses component weights and short takeoff performance A fixed gross weight of 35 000 pounds was assumed for each of the following concepts studied Lift Plus Lift/Cruise Lift/Cruise Plus Remote Burner Lift/Cruise (bleed air for control), Vertical Attitude Takeoff and Landing and Tilt Wing Since total mission performance was not included in the study no conclusion as to the best concept is made, but rather some of the mission/concept tradeoffs are presented Author (GRA)

N79-12069# ARO Inc Arnold Air Force Station Tenn CORRELATION OF EXPERIMENTAL AND THEORETICAL STEADY-STATE SPINNING MOTION FOR A CURRENT FIGHTER AIRPLANE USING ROTATION-BALANCE AERO-DYNAMIC DATA Finel Report, 1 Jul 1976 - 30 Jun. 1977 T F Langham AEDC Jul 1978 64 p refs (AD-A058142 AEDC-TR-77-126) Avail NTIS

(AD-A058142 AEDC-TR-77-126) Avail NTIS HC A04/MF A01 CSCL 01/2

An analytical study has been conducted to determine the usefulness of rotation-balance aerodynamic data in calculating the steady-state spin motion of a current fighter aircraft configuration The analysis utilizes a nonlinear six-degree-offreedom digital computer program to generate time histories of airplane spinning motion. Three aerodynamic data models were formulated and used in the spin analysis. The first model represents the conventional use of static and forced-oscillation data the second model uses the static and forced-oscillation data but restricts the forced-oscillation data to that component of the total angular rate that is oscillatory, and the third model incorporates rotation-balance data from model 2 and restricts the rotation-balance data to that component of the total angular rate that is steady state. The results indicate a significantly different motion resulting from the three aerodynamic data models when compared to each other and to full-scale flight test steady-state spin motions. The motions produced by the rotation-balance aerodynamic model more closely simulate the motions exhibited during the flight tests Author (GRA)

N79-12070# Bendix Corp North Hollywood, Calif Electrodynamics Div

DEVELOPMENT OF A HIGH TEMPERATURE GOTARY ACTUATOR FOR AIRCRAFT HYDRAULIC SYSTEMS Final Report, Apr 1972 - Dec 1977

R K Vanausdal May 1978 204 p refs (Contract F33615-72-C-1187, AF Proj 3145) (AD-A057931, AFAPL-TR-78-26) Avail NTIS HC A10/MF A01 CSCL 13/7

This report describes the development program for a high temperature hydraulic rotary actuator based on the DYNAVECTOR concept included are illustrated results based on replies by six airframe companies to a Bendix survey that determined the projected 1975-80 horizontal tail and rudder actuator stiffness requirements for fighter/attack aircraft, as well as the critical design conditions relative to Mach number and altitude. Also reported are the results for the 800 F ambient testing of three different shaft seals designs (created for the program) that are presented in terms of leakage versus time temperature and

pressure Actuator test results -- with and without the epicyclic gear transmission -- and analyses included in the report reveal that the limitation imposed by the particular transmission disengagement concept used for load decoupling {actuator redundancy application) prohibitively detracts from the performance of the actuator for analog control Author (GRA)

#### N79-12071# Lockheed-Georgia Co Marietta C-130 WELDBONDED FUSELAGE PANEL FLIGHT EVALUA-TION PROGRAM Final Report, 15 Oct. 1974 - 15 Dec. 1977

J A Kizer Dec 1977 33 p refs (Contract F33615-75-C-3010 AF Proj 2401) (AD-A057928 LG77ER0218 AFFDL-TR-77-138) Avail NTIS HC A03/MF A01 CSCL 01/3

The objective of this program was to conduct an in-service evaluation of the C-130 weldbonded fuselage panel A total of seven nondestructive inspections were conducted during which all of the inspections included visual and ultrasonic inspection of the weldbonded joints. Three of the seven inspections included radiographic inspections of a portion of the spot-welds in the weldbonded fuselage panel. All inspections were conducted coincident with aircraft isochronal inspections. The fuselage panel performed in an operational environment with a minimum of problems as the only defects detected were some small breaks in the interior paint finish over the skin-to-ring frame sealed These small breaks were detected with the aid of a fillets pocket magnifier as they could not have been detected by the naked eye These small paint finish breaks were repaired and recurrence or additional breaks were not detected in the two subsequent inspections The Air Force will continue conducting periodic inspections on the weldbonded fuselage panel GRA

N79-12072# Air Force Flight Dynamics Lab Wright-Patterson AFB Ohio

#### A MINIMUM WEIGHT ANALYSIS OF AEROSPACE VEHICLE RECOVERY SYSTEMS Final Report, Nov 1974 - Jun 1975

Stephen R Mehaffie May 1977 127 p refs

(AF Proj 1964)

(AD-A058025 AFFDL-TR-77-26) NTIS Avail HC A07/MF A01 CSCL 01/3

This report presents an algorithm for determining the minimum weight of an aerospace vehicle recovery system The weight of the recovery system composed of parachute and impact attenuation subsystems is examined for the effects of advanced technologies including Kevlar materials and advanced attenuators The vehicle description for input to the algorithm consisting of recovered weight, maximum acceleration, and characteristic length allows the algorithm to be applied to a large variety of aerospace vehicles and payloads. The algorithm provides optimized component weights and operating characteristics Author (GRA)

#### N79-12073# Bihrle Applied Research Inc Jericho, N Y DESIGN CHARTS AND BOUNDARIES FOR IDENTIFYING DEPARTURE RESISTANT FIGHTER CONFIGURATIONS **Final Report**

William Bihrle Jr and Billy Barnhart Jul 1978 76 p refs (Contract N62269-77-C-0106 WF41421201) (AD-A058043 NADC-76154-30) NTIS Avail HC A05/MF A01 CSCL 01/3

A study is reported which generated design charts and developed associated boundaries for identifying departure and uncoordinated roll-reversal flight characteristics as a function of three aerodynamic parameters. This information should be valuable for specification, design and evaluation purposes The investigation utilized a large angle, six-degree-of-freedom digital computer program to simulate the motions of a fighter performing a severe air combat maneuver for different combinations of rolling and yawing coefficient and lateral control characteristics Author (GRA)

N79-12074# Army Research and Technology Labs Fort Eustis Va

TESTS TO DETERMINE THE ULLAGE EXPLOSION TOLER-ANCE OF HELICOPTER FUEL TANKS

Charles M Pedriani Jun 1978 42 p refs (DA Proj 1F2-62209-AH7600) (AD-A058188 USARTL-TN-29) Avail NTIS HC A03/MF A01 CSCL 13/4

Twenty-one ballistic tests were conducted on fuel tanks similar to those on US Army helicopters to determine their ability to withstand pressures generated during an ullage explosion. The tanks were filled with known JP-4/air gas mixtures and impacted with caliber 30 M1 incendiary projectiles at approximately 2000 feet per second The pressure rise was measured with transducers and the tank reponse was recorded with high-speed photography. The results indicated that noncrashworthy bladder tanks in honeycomb structure have an overpressure threshold of about 20 psig while crashworthy tanks in Z-bar reinforced aluminum structure can tolerate explosive pressure to about 60 psig. The results can be useful in the design of optimum ullage protection schemes for the armor piercing incendiary (API) combat threat Author (GRA)

#### N79-12075# Boeing Aerospace Co Seattle Wash INTEGRATION OF AIR CUSHION LANDING SYSTEM TECHNOLOGY INTO THE JINDIVIK REMOTELY PILOTED VEHICLE Final Report, Apr 1975 - Jan 1977

A J P Lloyd and V K Rajpaul Mar 1978 308 p refs (Contract F33615-75-C-3088, AF Proj 2402) AFFDL-TR-77-21) NTIS (AD-A058004 Avail HC A14/MF A01 CSCL 01/3

Studies have been conducted on an Air Cushion Landing System for the Australian Jindivik target drone aircraft Analyses

are presented of the airflow and yaw thruster control systems and the vehicle stability with a deployed recovery trunk is assessed The vehicle touchdown and slideout on a recovery trunk are presented and the design of an improved retention/release system is shown Author (GRA)

N79-12076# Naval Air Test Center, Patuxent River Md TESTING THE F-18 AT THE US NAVAL AIR TEST CENTER

Joe L Dunn 14 Aug 1978 16 p (AD-A058036 NATC-TM-78-5-SA) Avail NTIS HC A02/MF A01 CSCL 01/3

The U.S. Navy is procuring the F-18 as a replacement for the F-4 and A-7 aircraft starting in 1983 The F-18 design advancements include control-by-wire digital flight control system, cockpit designed for one man operability, state-of-the-art avionics integration by software/multiplex techniques and a high use of composite materials The unique aspect of the F-18 Full Scale Development program is that it will be principal sited at the Naval Air Test Center Patuxent River Maryland Author (GRA)

#### N79-12077# Mission Research Corp., Albuquerque N Mex. AIRCRAFT CABLE PARAMETER STUDY Final Report

H M Fowles L D Scott A K Agrawal, and K M Lee Oct 1977 175 p

(Contract F29601-76-C-0091)

(AD-A058267, AD-E200096, AMRC-R-92) Avail NTIS HC A08/MF A01 CSCL 17/2

This report describes experimental and analytical results obtained from a study of the transmission line properties of multiconductor cables commonly found on aircraft A method for the complete characterization of multiconductor transmission lines in inhomogeneous media is presented and verified experimentally Bulk transmission line properties of bundles containing up to 20 closely spaced wires were measured for cases of a bundle near a flat ground plane near a corner and in conduit. The results are compared with single wire handbook formulas and discussed Perturbations on transmission lines caused by bulkheads cable clamps and the ribbed interior of aircraft were measured for several cases. It was found that the perturbations could be treated as lumped capacitive loads on an otherwise uniform line Cable parameter measurements conducted on board an EC-135 aircraft are presented and discussed GRA

N79-12078# Army Aviation Engineering Flight Activity Edwards AFB Calif

AH-1G HELICOPTER MAIN ROTOR FLOW SURVEY Final Report, May 1975 - Oct. 1975

Barclay H Boirun Edward E Bailes, Robert P Jefferis James A Arnold and Joseph C Meiss Apr 1978 92 p refs (AD-A057443 USAAEFA-74-02) Avail NTIS HC A05/MF A01 CSCL 20/4

The Army requirement to fire unguided missiles from attack helicopters in hover and low-speed flight conditions has generated a need to accurately predict the rotor flow environment through which the missile must travel Representative flight test airflow data is presented with which to determine the launch behavior of missiles and assess the accuracy of theoretical flow field prediction models A UH-1M helicopter was previously used to develop instrumentation and test methodology for conducting the airflow survey which were applied to the AH-1G test program The general test objective was to define the rotor wake boundary and three-dimensional airflow velocity components as a function of forward speed GRA

#### N79-12079# AiResearch Mfg Co Torrance Calif LIFT PERFORMANCE INDICATOR SYSTEM FEASIBILITY STUDY Final Report W J Harris Jul 1978 212 p

(Contract DAAJ02-76-C-0036)

(AD-A059238, AIResearch-78-14821 USARTL-TR-78-5) Avail NTIS HC A10/MF A01 CSCL 01/2

This report presents the results of a study that was conducted to determine the feasibility of a helicopter lift performance indicator (LPI) system that would inform the pilot of the likelihood of a successful takeoff and landing before committing the aircraft to flight. The study includes the determination of the functional requirements (including accuracy) for an LPI system. Four specific helicopters were considered CH-47C CH-54B UH-1H and UH-60A (UTTAS) The LPI system should be capable of informing the pilot of the vehicle's hovering capabilities (both in and out of ground effect) vertical and best-airspeed climb capabilities and several other performance measures (essentially the same type of information as contained in the performance section of the operator's manual for the vehicle). This information should be selectable for real-time and remote-site conditions (input by the pilot), for both single and dual engine operation and for maximum and normal rated power conditions. Wind velocity effects should be included. Generating this information in advance of lift-off requires that actual vehicle weight be measured The system should also compute center of gravity from measured weight because of its impact on performance capability and its importance with respect to cargo positioning GRA

N79-12080# Advisory Group for Aerospace Research and Development, Paris (France)

#### TECHNICAL EVALUATION REPORT ON THE SPECIALISTS' MEETING OF THE FLIGHT MECHANICS PANEL ON PILOTED AIRCRAFT ENVIRONMENT SIMULATION TECH-NIQUES

K J Staples (RAE, Bedford, England) Oct 1978 18 p Meeting held at Brussels 24-27 Apr 1978

(AGARD-AR-126 ISBN-92-835-1299-5) Avail NTIS HC A02/MF A01

The proceedings of a meeting concerning the flight mechanics of and simulation techniques of piloted aircraft environments are presented Some of the following topics are discussed (1) requirements on simulation of the environment (2) simulation of the atmospheric environment and (3) out of the cockpit visual scenes B B

#### N79-12081\*# Milco International Inc. Huntington Beach Calif BASIC AVIONICS MODULE DESIGN FOR GENERAL AVIATION AIRCRAFT Final Report

Richard K Smyth and David E Smyth Aug 1978 155 p (Contract NAS1-15284)

(NASA-CR-158953) Avail NTIS HC A08/MF A01 CSCL 01D

The design of an advanced digital avionics system (basic avionics module) for general aviation aircraft operated with a single pilot under IFR conditions is described. The microprocessor based system provided all avionic functions, including flight management navigation and lateral flight control. The mode selection was interactive with the pilot. The system used a navigation map data base to provide operation in the current and planned air traffic control environment. The system design included software design listings for some of the required modules. The distributed microcomputer uses the IEEE 488 bus for interconnecting the microcomputer and sensors. JAM

N79-12082 Ohio State Univ, Columbus INTERACTION OF POLICY AND STOCHASTIC EFFECTS IN AN AIR FORCE REPARABLE ITEM PROCESS A MODEL OF AIRCRAFT ENGINE AGING AND REMOVAL OVER TIME Ph D. Thesis

Eugene Etheridge Jones 1978 196 p

Avail Univ Microfilms Order No 7819615

An integrated model was developed for jet aircraft engine aging and removal over calendar time which is applicable to Air Force engine management in areas such as engine maintenance scheduling and life cycle costing. This macrolevel model treats the jet engine as a generic reparable item and its removal whether specified by actual failure or policy, signifies a failure event for which the logistics system generates a demand. This unique model was based on the premise that the multi dimensional data generated by the jet engine (or other reparable item) in a strongly controlled logistics environment contain stochastic deterministic (policy-related) and other strongly biased components which need not be independent or distinguishable or yield to analysis with typical statistical methods.

N79-12083\*# National Aeronautics and Space Administration Lewis Research Center, Cleveland Ohio

PRELIMINARY STUDY OF OPTIMUM DUCTBURNING TURBOFAN ENGINE CYCLE DEBIGN PARAMETERS FOR SUPERSONIC CRUISING

Laurence H Fishbach Nov 1978 26 p refs

(NASA-TM-79047, E-9856) Avail NTIS HC A03/MF A01 CSCL 21E

The effect of turbofan engine overall pressure ratio, fan pressure ratio, and ductburner temperature rise on the engine weight and cruise fuel consumption for a mach 2.4 supersonic transport was investigated Design point engines, optimized purely for the supersonic cruising portion of the flight where the bulk of the fuel is consumed are considered Based on constant thrust requirements at cruise fuel consumption considerations would favor medium by pass ratio engines (1.5 to 1.8) of overall pressure ratio of about 16 Engine weight considerations favor low bypass ratio (0.6 or less) and low wverall pressure ratio (8) Combination of both effects results in bypass ratios of 0.6 to 0.8 and overall pressure ratio of 1.2 being the overall optimum A R H

N79-12084\*# Pratt and Whitney Aircraft Group, East Hartford, Conn Commercial Products Div ENERGY EFFICIENT ENGINE PRELIMINARY DESIGN AND

INTEGRATION STUDY D E Gray et al Nov 1978 362 p (Contract NAS3-20628)

(NASA-CR-135396 PWA-5500-18) Avail NTIS HC A16/MF A01 CSCL 21E

The technology and configurational requirements of an all new 1990's energy efficient turbofan engine having a twin spool arrangement with a directly coupled fan and low-pressure turbine a mixed exhaust nacelle and a high 38.6.1 overall pressure ratio were studied. Major advanced technology design features required to provide the overall benefits were a high pressure ratio compression system, a thermally actuated advanced clearance control system, lightweight shroudless fan blades, a low maintenance cost one-stage high pressure turbine a short efficient mixer and structurally integrated engine and nacelle. A conceptual design analysis was followed by integration and performance analyses of geared and direct-drive fan engines with separate or mixed exhaust nacelles to refine previously designed engine cycles Preliminary design and more detailed engine-aircraft integration analysis were then conducted on the more promising configurations. Engine and aircraft sizing, fuel burned and airframe noise studies on projected 1990's domestic and international aircraft produced sufficient definition of configurational and advanced technology requirements to allow

immediate initiation of component technology development A R H

N79-12085\*# National Aeronautics and Space Administration Lewis Research Center Cleveland Ohio

EFFECT OF FLIGHT LOADS ON TURBOFAN ENGINE PERFORMANCE DETERIORATION

E G Stakolich A Jay (Pratt and Whitney Aircraft East Hartford Conn) E S Todd (Pratt and Whitney Aircraft East Hartford Conn) P G Kafka (Boeing Com Airplane Co, Renton Wash), and J L White (Boeing Com Airplane Co Renton Wash) 1978 22 p refs Proposed for presentation at the 24th Ann Intern Gas Turbine Conf, San Diego Calif 11-15 Mar 1979 sponsored by the Am Soc of Mech Engr

(NASA-TM-79041 E-9844) Avail NTIS HC A02/MF A01 CSCL 21E

A significant percentage of high bypass ratio turbofan engine performance deterioration was caused by an increase in operating clearance between fan/compressor and turbine blades and their outer air seals. These increased clearances resulted from rubs induced by a combination of engine power transients and aircraft flight loads. An analytical technique for predicting the effect of quasi-steady state aircraft flight loads on engine performance deterioration was developed and is presented. Thrust aerodynamic and inertia loads were considered. Analytical results are shown and compared to actual engine test experience. JAM

N79-12086\*# National Aeronautics and Space Administration Lewis Research Center Cleveland, Ohio

# NASA RESEARCH ON GENERAL AVIATION POWER PLANTS

Warner L Stewart Richard J Weber Edward A Willis, and Gilbert K Sievers 1978 14 p refs Proposed for presentation at the 15th Ann Meeting and Tech Display Washington D C 6-8 Feb 1979 sponsored by AIAA

(NASA-TM-79031 E-9828) Avail NTIS HC A02/MF A01 CSCL 21A

Propulsion systems are key factors in the design and performance of general aviation airplanes NASA research programs that are intended to support improvements in these engines are described Reciprocating engines are by far the most numerous powerplants in the aviation fleet, near-term efforts are being made to lower their fuel consumption and emissions Longer-term work includes advanced alternatives such as rotary and lightweight diesel engines Work is underway on improved turbofans and turboprops Author

N79-12087\*# Battelle Columbus Labs Ohio

COMPUTER-AIDED ANALYSIS AND DESIGN OF THE SHAPE ROLLING PROCESS FOR PRODUCING TURBINE ENGINE AIRFOILS Final Report, 1 Oct 1976 - 30 Jun 1978

G D Lahoti N Akgerman and T Altan Dec 1978 251 p refs

(Contract NAS3-20380)

(NASA-CR-159445) Avail NTIS HC A12/MF A01 CSCL 21E

Mild steel (AISI 1018) was selected as model cold rolling material and Ti-6A1-4V and Inconel 718 were selected as typical hot rolling and cold rolling alloys respectively. The flow stress and workability of these alloys were characterized and friction factor at the roll/workpiece interface was determined at their respective working conditions by conducting ring tests Computer-aided mathematical models for predicting metal flow and stresses and for simulating the shape rolling process were developed These models utilized the upper bound and the slab methods of analysis and were capable of predicting the lateral spread roll separating force roll torque and local stresses strains and strain rates. This computer-aided design system was also capable of simulating the actual rolling process and thereby designing the roll pass schedule in rolling of an airfoil or a similar shape JAM

N79-12088\*# General Electric Co., Cincinnati Ohio

EXPERIMENTAL CLEAN COMBUSTOR PROGRAM PHASE 3 TURBULENCE MEASUREMENT ADDENDUM Final Report J R Taylor Nov 1978 40 p refs (Contract NAS3-19736) (NASA-CR-135422 R78AEG529) Avail NTIS HC A03/MF A01 CSCL 21E

Airflow turbulence parameters were measured in the high pressure, high temperature flow stream leaving the compressor of an operating gas turbine engine A water cooled hot film turbulence probe was used to determine the turbulence intensity and length scale in the compressor exit flow stream of the CF6-50 engine Data were obtained only at idle operating conditions At engine power levels above idle conditions, durability problems and erratic data readings were encountered with the turbulence measurement probes Turbulence measurements were made at three radial immersions at a point 155 cm downstream of the compressor outlet guide vanes in the compressor exit diffuser. The passage height at this point is 5.54 cm. Data reduction was accomplished with a time-data fast Fourier transform (FFT) system This system finds the power spectral density distribution (PSD) of a large number of data samples using a direct Fourier transform algorithm and finds the autocorrelation parameter for these data by doing an FFT analysis of Author the PSD curves for a series of time delay intervals

#### N79-12089# Mitre Corp McLean, Va Metrek Div ATC ACCOMMODATION OF FUEL CONSERVATIVE TURBOJET OPERATIONS Final Report

S C Mohleji R A Rucker B M Horowitz, and N O Eaddy May 1978 153 p refs

(Contract DOT-FA78WA-4075)

(AD-A059050 MTR-78-49, FAA-EM-78-14) Avail NTIS HC A08/MF A01 CSCL 21/5

Fuel savings potential of each of five fuel conservation ideas which if adopted would require significant changes to the Federal Air Regulations in the way the air traffic control system operates were estimated and compared The five ideas were (1) absorb landing delays before leaving en route airspace (2) permit cleaner, higher speed approach and landing procedures (3) lower the altitude restriction on the 250 knot speed limit in TCAs, (4) increase the number of flight levels above 29 000 feet, and (5) eliminate fixed cruise or crossing altitude restrictions Comparative estimates of the fuel saving potential of each of these ideas were developed both on a perflight basis and on an annual national basis. For three of the more promising ideas the potential implementation problems and possible solutions were identified and explored B B

N79-12090# Boeing Military Airplane Development, Seattle, Wash

#### AIRPLANE RESPONSIVE ENGINE SELECTION (ARES) VOLUME 1 ARES USER GUIDE Final Report, 15 Oct 1973 - 15 Jul 1977

Glenn J Eckard and Michael J Healy Apr 1978 240 p refs (Contract F33615-73-C-2084 AF Proj 3066)

(AD-A057392, AFAPL-TR-78-13-Vol-1) Avail NTIS HC A11/MF A01 CSCL 21/5

The objectives of the Airplane Responsive Engine Selection (ARES) program were to develop and apply improved analytical techniques for airplane and engine design selection and integration These objectives were attained in large part by the development of the ARES data management system, the use of which is described in this document. The ARES system allows the efficient management of multi-dimensional parametric analyses with sufficient accuracy for conceptual and preliminary design activities When used properly, along the guidelines described, it will prove to be a powerful analytical tool GRA

N79-12091# Dayton Univ Research Inst, Ohio IMPACT OF SOFT BODIES ON JET ENGINE FAN BLADES Interim Report, 1 Jan - 1 Jun 1976

John P Barber Philip F Fry John M Klyce and Henry R Taylor Apr 1977 28 p ref (Contract F33615-75-C-5052)

(AD-A058194 UDRI-TR-76-33 AFML-TR-77-29) Avail NTIS HC A02/MF A01 CSCL 21/5

The momentum transferred to J-79 jet engine fan blades through impact with soft body projectiles was measured impacts onto stainless steel disks mounted normal to and 25 deg to trajectory were also investigated. Elementary analytical models of the momentum transfer were constructed for each of the three configurations. Author (GRA)

N79-12092# United Technologies Corp Stratford Conn Sikorsky Aircraft Div

#### REVIEW OF ENGINE/AIRFRAME/DRIVE TRAIN DYNAMIC INTERFACE DEVELOPMENT PROBLEMS Final Report, Aug 1977 - Mar. 1978

W J Twomey and E H Ham Jun 1978 128 p

(Contract DAAJ02-77-C-0037 DA Proj 1L1-62209-AH-76)

(AD-A057932 SER-510003 USARTL-TR-78-13) Avail NT/S HC A07/MF A01 CSCL 21/5

The coupled interaction between two or more helicopter subsystems has often been the source of vibration problems problems often costly and time-consuming to correct because they have not surfaced until the design and development of the individual subsystems are far advanced. This report gives a review of Sikorsky experience with such problems over the past twenty years of developing gas turbine powered helicopters. It represents part of an overall Government effort to accumulate data which will eventually lead to solutions of generic problems of this type. The problems presented include forced vibration problems (wherein the excitations come from either aerodynamic loads on the main rotor, or mechanical imbalances in the engine/drive train), self-excited vibrations and a transient response problem.

#### N79-12093# Hamilton Standard Windsor Locks Conn TEST METHODOLOGY CORRELATION FOR FOREIGN OBJECT DAMAGE Technical Report, Mar 1976 - Dec 1977

T Wong and Robert W Cornell Wright-Patterson AFB Ohio AFAL Mar 1978 120 p refs

(Contract F33615-76-C-5211)

(AD-A057322 AFML-TR-78-16) Avail NTIS HC A06/MF A01 CSCL 21/5

The adaptation of advanced composite materials in fan blades requires the evaluation of their resistance to damage from foreign object impacts. An alternative approach to testing full-scale blades is to use laboratory material coupon impact tests and complimentary analysis methods to simulate and predict performance of composite materials in full-scale blades. This study provided an assessment and development of laboratory coupon tests for evaluating potential fan blade materials. Both simple and sophisticated elastic beam blade impact analyses and programs were used in the first phase, 24 impacted cantilevered and simply-supported specimens of different materials were analyzed, and the predicted maximum stressing and time history stressing and damage results were found to compare favorably with the test results. Because the local and gross spanwise critical stressing occurs at separate places in the cantilever specimen but at the same location in the the simply-supported specimen and because the support action of the latter is nonlinear, the cantilever specimen was found to be the better specimen to study the gross resistance of materials to impact. The second phase consisted of evaluating six rotating blade impact cases and comparing the theoretical and test results. The correlation was good for large missile impacts but only fair for small missile impacts GRA

#### N79-12084# Kaman Aerospace Corp Bloomfield, Conn ENGINE/AIRFRAME/DRIVE TRAIN DYNAMIC INTERFACE DOCUMENTATION Final Report

M A Bowes Jun 1978 24 p

(Contract DAAJ02-77-C-0039 DA Proj 1L2-62209-AH-76) (AD-A058197 R-1536 USARTL-TR-78-14) Avail NTIS HC A02/MF A01 CSCL 01/3

An historical review of Kaman Aerospace Corporation helicopter development effort was conducted Information pertaining to instances of engine/airframe/drive train incompatibility was extracted from the resulting review data. The details of each incompatibility problem and its solution are presented and discussed. These problems were found to be associated with normally occurring rotor and drive system vibratory excitations and resonance amplified rotor and drive system vibratory excitations. It is concluded that the type of incompatibility problems encountered in helicopter development programs can be expected in the future. For the most part these problems, and their solutions are an intrinsic part of the development process, and they will not be eliminated through the application of increasingly more sophisticated and complex analytical design tools. It is recommended that research in this area by directed towards improved dynamic testing methods which will enable more rapid efficient determination of the exact nature of future incompatibility problems, once they are encountered

Author (GRA)

#### N79-12095 Stanford Univ Calif

#### A DESIGN METHOD WITH APPLICATION TO PREFILTERS AND SAMPLING-RATE SELECTION IN DIGITAL FLIGHT CONTROL SYSTEMS Ph D Thesis Un Peled 1978 222 p

Avail Univ Microfilms Order No 7822557

The effect of prefilters on sampling rate selection is analyzed by comparing the noise response of several systems designed over a wide range of prefilter breakpoint frequencies and sampling rates, but all with the same response to output commands. A model-following design method was developed to match the step response of the system output to the step response of a model in the presence of deterministic disturbances and/or random process and measurement noise. This method was applied successfully to an integrator as a plant, the short period motion of the F-8 aircraft, and wing flutter control. Simple compensations achieve good performance Low noise response and good output command response are obtained at prefilter breakpoint frequencies as low as the bandwidth thereby reducing the sampling rate to as low as twice the bandwidth. Other factors determining low sampling rate are reviewed and related to a proposed low sampling rate selection procedure Dissert Abstr

N79-12096\*# National Aeronautics and Space Administration Flight Research Center Edwards Calif

# EFFECT OF SAMPLING RATE AND RECORD LENGTH ON THE DETERMINATION OF STABILITY AND CONTROL DERIVATIVES

Martin J Brenner Kenneth W Iliff and Robert K Whitman Dec 1978 140 p refs

(NASA-TM-72858 H-1077) Avail NTIS HC A07/MF A01 CSCL 01C

Flight data from five aircraft were used to assess the effects of sampling rate and record length reductions on estimates of stability and control derivatives produced by a maximum likelihood estimation method Derivatives could be extracted from flight data with the maximum likelihood estimation method even if there were considerable reductions in sampling rate and/or record length Small amplitude pulse maneuvers showed greater degradation of the derivative maneuvers than large amplitude pulse maneuvers when these reductions were made Reducing the sampling rate was found to be more desirable than reducing the record length as a method of lessening the total computation time required without greatly degrading the quantity of the estimates Author

N79-12097# Illinois Univ at Urbana-Champaign Urbana Decision and Control Lab

#### FEEDBACK CONTROLLED AIRCRAFT SENSITIVITY TO PARAMETER VARIATIONS M & Thesis

Robert Lea Jackson Aug 1977 75 p refs

(Contract DAAB07-72-C.0259 Grant AF-AF0SR-2570-73) (AD-A057643 DC-13 UILU-ENG-77-2252, R-806) Avail NTIS HC A04/MF A01 CSCL 01/3

This report is concerned with a sensitivity study of a flight control design using optimal control theory and observer theory A simplified model of an airplane s vertical motion is used. Hybrid computer simulation indicates that the linearized design is satisfactory only if the operating conditions are not too drastically different from the nominal, and that a multipoint design or an adaptive control design might be preferable.

N79-12098# Air Force Inst of Tech., Wright-Patterson AFB Ohio School of Engineering

AN ANALYSIS OF THE STABILITY OF AN AIRCRAFT EQUIPPED WITH AN AIR CUSHION RECOVERY SYSTEM M.S Thesis

Max Allen Stafford Mar 1978 222 p refs (AD-A057434, AFIT/GGC/EE-78M-5) HC A10/MF A01 CSCL 01/3 (AD-A057434,

NTIS

Avail

The stability of an aircraft equipped with an air cushion recovery system (ACRS) was investigated both in-flight and during the landing (slideout) phase of flight Digital computer simulations were used to identify unstable tendencies of a specific aircraft (the Jindivik drone) Control system designs are proposed to eliminate the instabilities A nonlinear six degree of freedom, aerodynamic model is developed based on available wind-tunnel data The model is used in a computer software package, EASY to simulate the vehicle in fight A model of the air cushion recovery system is also developed. The model is generated by matching experimental data obtained from an actual ACRS with 14 spring/damper units. The model is verified by computer simulation and the slideout simulations are performed. These simulations reveal a lateral-directional instability in the slideout An optimal control design is proposed and verified after which it is shown that the stability of the system is dramatically enhanced by the addition of an optimal controller GRA

N79-12099# Dunlay (William J., Jr.) Bala Cynwyd, Pa

AIRPORT IMPROVEMENT TASK FORCE DELAY STUDY DATA COLLECTION, REDUCTION AND ANALYSIS Final Report, 18 Aug - 22 Nov 1977 William J Dunlay Jr Nov 1977 53 p refs

Sponsored by FAA

(AD-A056201, FAA-EM-78-7) Avail NTIS HC A04/MF A01 CSCL 01/5

A plan is presented for the collection, reduction, and analysis of data in support of the validation of an airside delay simulation model. Data collection forms are presented along with the forms on which data are reduced and finally merged from several sources into a single summary format by aircraft. Detailed suggestions are given for the statistical analysis of model estimates and for a time series analysis of these estimates vis-a-vis corresponding observed data included are guidelines for interpreting the results of the statistical tests Author

N79-12100# Army Engineer Waterways Experiment Station Vicksburg Miss

LITERATURE REVIEW-ELASTIC CONSTANTS FOR AIR-PORT PAVEMENT MATERIALS Final Report

James L Green Mar 1978 140 p refs (Contract DOT-FA73WAI-377) FAA-RD-76-138) (AD-A056195

NTIS Avail HC A07/MF A01 CSCL 01/5

A literature review was made to support an ongoing study to develop a method for evaluating airport pavements based on the layered elastic theory and using constants as determined from vibratory test results. The review covered the definitions and relations between elastic constants, methods used by various researchers for measuring elastic constants and values of elastic constants found (or used) by various researchers. The review also included a study to determine the sensitivity of pavement responses to arbitrarily assigned values of elastic constants and an examination of the relationships between vibrator test results and elastic constants. The latter subject included a special preliminary examination of the relationship between the results from tests with the WES 16 kip vibrator and elastic constants A summary discussion was given of the findings from the literature review and the special preliminary examination Finally, recommendations were made to facilitate further planning and implementation of the ongoing study mentioned Author

#### N79-12101# Naval Postgraduate School, Monterey Calif AN EXPERIMENTAL INVESTIGATION OF TURBOJET TEST **CELL AUGMENTORS M S Thesis**

Charles Nim Sapp Jr Jun 1978 72 p refs (AD-A057903) Avail NTIS HC A04/MF A01 CSCL 14/2

A one-eighth scale turbojet test cell was used to investigate the effects of various design parameters on augmentor performance The augmentor inlet design nozzle-to-augmentor spacing engine flow rate nozzle total temperature and pressure and augmentor tube diameter were varied to determine what effect they had on augmentation ratio, total air pumped through the

system and pressure temperature, and velocity distributions within the augmentor tube. In addition, two augmentor tubes were combined in tandem to investigate the characteristics of a tertiary augmentor configuration Author (GRA)

N79-12102# Air Force Human Resources Lab Brooks AFB, Tex

#### EVALUATION OF A LOW FIDELITY SIMULATOR (LFS) FOR INSTRUMENT TRAINING Interim Report, Apr 1976 - Oct. 1977

John V Crosby, Lawrence D Pohlmann Barry Leshowitz, and Wayne L Waag Jul 1978 14 p refs (AF Proj 2313)

(AD-A058139) Avail NTIS HC A02/MF A01 CSCL 01/4 The objective of this study was to investigate the transfer of training from a low fidelity simulator (LFS) to a higher fidelity device and subsequently to the aircraft. An attempt was made to determine both the magnitude of transfer as well as the temporal duration of the effect A transfer of training design was employed using 14 students entering Undergraduate Pilot Training (UPT) Subjectives were divided into two equal groups (n = 7) One group received pretraining on the LFS while the other did not LFS training consisted of 10 hours of basic instrument instruction conducted over a 2 week period prior to UPT entry During LFS training students were advanced on a proficiency basis using objectively derived scoring procedures Author (GRA)

# N79-12103# Army Research Office Washington, D C **CALIBRATION OF THE AEDC-PWT 16-FOOT TUNNEL WITH** THE PROPULSION TEST SECTION AT VARIOUS REYNOLDS NUMBERS Final Report, Oct 1974 - Jun 1975 F M Jackson Aug 1978 103 p refs (AD-A057877 AEDC-TR-77-121) Ava

NTIS Avail HC A06/MF A01 CSCL 14/2

Tests were conducted in the AEDC Propulsion Wind Tunnel (16T) to determine the tunnel test section Mach number distributions and calibration at various Reynolds numbers. The calibration was conducted at Mach numbers from 0.2 to 1.6 and at Reynolds numbers from 400 000/ft to 6 400 000/ft The calibration was conducted using the propulsion test section (Test Section 1) and centerline pipe and wall pressure orifices to define the Mach number distributions. A quantitative evaluation of the effects of tunnel pressure ratio test section wall angle and Reynolds number on the centerline Mach number distributions was determined by analysis of the local Mach number deviations The results indicate that Mach number distributions of good quality are obtained for both zero and the optimum wall angle schedule For complete generality the Tunnel 16T calibration must be defined as a function of test section wall angle Reynolds number, and Mach number GRA

N79-12104# Aeronautical Systems Div Wright-Patterson AFB. Ohio

#### AERONAUTICAL SYSTEMS TECHNOLOGY NEEDS TEST FACILITIES AND TEST EQUIPMENT Annual Report, calendar vear 1978

Donald C Kittinger Apr 1978 47 p refs Supersedes ASD-TR-77-3

(AD-A058209, ASD-TR-78-22 ASDOTR-77-3) Avail NTIS HC A03/MF A01 CSCL 05/1

This report is a part of a compilation of formalized Technology Needs (TN) covering Equipment Subsystems as identified by the Aeronautical Systems Division They are based on development/ operational experience system studies and new concepts - all related to future system applications. Their presentation is to serve a threefold purpose, i.e. (1) guidance for technology program, (2) proven development potential, and (3) engineering data/requirements essential for technology use in systems GRA

N79-12151\*# Boeing Commercial Airplane Co Seattle Wash DEVELOPMENT OF AIRCRAFT LAVATORY COMPART-MENTS WITH IMPROVED FIRE RESISTANCE CHARACTER-ISTICS, PHASE 1 FIRE CONTAINMENT TEST OF A WIDE BODY AIRCRAFT LAVATORY MODULE Final Report

R A Anderson D B Arnold G A Johnson and E A Tustin Jul 1978 84 p

(Contract NAS2-8700)

(NASA-CR-152074, D6-44885) Avail NTIS HC A05/MF A01 CSCL 11D

A test was conducted to evaluate the fire containment characteristics of a Boeing 747 lavatory module Results showed that the fire was contained within the lavatory during the 30-minute test period with the door closed The resistance of the lavatory wall and ceiling panels and general lavatory construction to burn-through under the test conditions was demonstrated Author

N79-12156\*# National Aeronautics and Space Administration Langley Research Center, Hampton, Va

REPRODUCIBILITY OF STRUCTURAL STRENGTH AND STIFFNESS FOR GRAPHITE-EPOXY AIRCRAFT SPOILERS William E Howell and Charles D Reese (Kansas Univ., Lawrence) Nov 1978 23 p refs

(NASA-TM-78723) Avail NTIS HC A02/MF A01 CSCL 11D Structural strength reproducibility of graphite epoxy composite spoilers for the Boeing 737 aircraft was evaluated by statically loading fifteen spoilers to failure at conditions simulating aerodynamic loads Spoiler strength and stiffness data were statistically modeled using a two parameter Weibull distribution function. Shape parameter values calculated for the composite spoiler strength and stiffness were within the range of corresponding shape parameter values calculated for material property data of composite laminates. This agreement showed that reproducibility of full scale component structural properties was within the reproducibility range of data from material property tests. Author

N79-12204\*# National Aeronautics and Space Administration Lewis Research Center Cleveland, Ohio

#### WEAR OF SEAL MATERIALS USED IN AIRCRAFT PROPUL-SION SYSTEMS

Robert C Bill and Lawrence P Ludwig 1978 30 p refs Presented at the Mater and Processing Congr, Philadelphia, 7-9 Nov 1978 Prepared in cooperation with Army Aviation Research and Development Command St Louis, Mo

(NASA-TM-79003, E-9789 AVRADCOM-TR-78-47) Avail NTIS HC A03/MF A01 CSCL 11F

The various types of seal locations in a gas turbine engine are described, and the significance of wear to each type is reviewed Starting with positive contact shaft seals, existing material selection guidelines are reviewed, and the existing PV (contact pressure X sliding velocity) criteria for selecting seal materials are discussed along with the theoretical background for these criteria. Examples of wear mechanisms observed to operate in positive contact seals are shown. Design features that can extend the operating capabilities of positive contact seals, including pressure balancing and incorporation of hydrodynamic lift are briefly discussed. It is concluded that, despite the benefits arising from these design features improved positive contact seal materials from the standpoint of wear, erosion and oxidation resistance will be necessary for further improvements in seal performance and durability, and to meet stringent future challenges Author

N79-12207# Lockheed-California Co., Burbank Structures and Materials

#### COMPARISON OF ENGINEERING PROPERTIES OF 7050-T7E73 AND 7075-T6510 EXTRUSIONS FOR POTEN-TIAL P-3 APPLICATIONS Final Report, 30 Nov 1976 -27 Feb 1978

Roy W Brodie and Laon Bakow Feb 1978 111 p refs (Contract N62269-77-C-0024)

(AD-A 058002 LR-28499, NADC-76269-30) Avail NTIS HC A06/MF A01 CSCL 11/6

7050-T7E73 extrusion material was procured in P-3 wing spar cap and plank shapes for direct comparative testing with current 7075-T6510 production extrusions. Three lots of 7050-T7E73 were produced and processed in production facilities to be representative of actual part fabrication. Comparable 7075-T6 tensile strengths and improved exfoliation, and fatigue properties were obtained with the 7050-T7E73 material Significant improvements were obtained in crack propagation in approximately 40% R H and approximately 98% R H environments where the crack growth threshold showed an approximately 30% increase and the crack growth rate was approximately 67% slower for the 7050-T7E73 material The 7050-T7E73 also had a 60 to 70% improvement in fracture toughness at room temperature and -65 F over the 7075-T6510 material and the -65 F toughness of 7050-T7E73 was 30% higher than the room temperature toughness of 7075-T6510 Author (GRA)

N79-12223\*# National Aeronautics and Space Administration Lewis Research Center, Cleveland Ohio

#### DEVELOPMENT OF SPRAYED CERAMIC SEAL SYSTEMS FOR TURBINE GAS PATH SEALING

Robert C Bill (AVRADCOM Res and Technol Labs) L T Shiembob (Pratt and Whitney Aircraft Group East Hartford Conn), and O L Stewart (Pratt and Whitney Aircraft Group, East Hartford Conn) 1978 22 p refs Presented at the Winter Ann Meeting, San Francisco 10-15 Dec 1978 sponsored by Am Soc of Mech Engr

(NASA-TM-79022, E-9819 AVRADCOM-TR-78-52) Avail NTIS HC A02/MF A01 CSCL 11A

A ceramic seal system is reported that employs plasmasprayed graded metal/ceramic yttria stabilized zirconium oxide (YSZ) The performance characteristics of several YSZ configurations were determined through rig testing for thermal shock resistance, abradability, and erosion resistance. Results indicate that this type of sealing system offers the potential to meet operating requirements of future gas turbine engines G G

#### N79-12226# North Dakota State Univ Fargo WATERBORNE COATINGS FOR AIRCRAFT Interim Report, 1 Jun. - 31 Dec 1977

Loren W Hill May 1978 34 p refs (Contract F33615-77-C-5003 AF Proj 2422) (AD-A057783 AFML-TR-78-44) Avail NTIS HC A03/MF A01 CSCL 01/3

The purpose of this work was to determine the potential of waterborne polymers for use in high performance coatings for aircraft. The impetus for replacing current solvent-borne aircraft topcoats and primers is to reduce air pollution associated with solvent emissions. The approach was to obtain information on current waterborne technology by carrying out a literature search and by consultations with coatings scientists from coatings companies raw materials suppliers, and institutes. The information obtained was evaluated with regard to suitability of various waterborne coatings for use under conditions required in aircraft coating procedures such as spray application and ambienttemperature cure. It was concluded that none of the currently available waterborne systems are suitable for replacement of current Air Force topcoats and primers without additional research and development. Waterborne replacements under current development were ranked according to potential for achieving the high performance required of aircraft coatings and some of the problems anticipated for each type were identified

Author (GRA)

N79-12242# Civil and Environmental Engineering Development Office, Tyndall AFB Fla Environmental Sciences Research Div

#### OXIDATION OF HYDRAZINE IN AQUEOUS SOLUTIONS Interim Report, 6 Jan 1977 - 1 Jan 1978

Michael G MacNaughton Gregory A Urda, and Sue E Bowden Mar 1978 37  $\ensuremath{\text{p}}$  refs

(AD-A058239, CEEDO-TR-78-11) Avail NTIS HC A03/MF A01 CSCL 21/4

The expanded use of hydrazine type fuels throughout the Air Force makes it imperative that current and accurate data be available on the potential environmental impact of these compounds This report describes the chemistry of hydrazine in aqueous solutions under varying conditions of temperature, pH ionic strength, salinity, hydrazine concentration oxygen concentration and in the presence of catalysts, and solid substrates Results indicate that in the absence of Copper 2 as a catalyst the degradation of hydrazine is slow. In five days a 1 x ten to the minus 4th power molar solution of hydrazine degraded less than

2% in distilled water 40% in pond water and 20% in seawater The addition of oxide and clay solids did not change the rate of degradation increasing the concentration of Copper 2 caused a major increase in the oxidation rate as did increasing temperature. Salinity and ionic strength changes caused minor variations in rate. The maximum degradation rate occurs between pH8 and 9 Oxygen concentrations in the range 0.5 to 40 mg/l had no measurable effect Author (GRA)

#### N79-12245# Air Force Inst of Tech Wright-Patterson AFB School of Systems and Logistics Ohio

#### PREDICTION OF SELECTED JET FUEL TEST RESULTS USING ASTM TEST METHOD D2887 DATA WITH MULTI-PLE LINEAR REGRESSION ANALYSIS M S Thesis

Ronald W Roof and Harvey Yates Jun 1978 80 p refs (AD-A059185 AFIT-LSSR-26-78A) HC A05/MF A01 CSCL 21/4 NTIS Avail

At the present time to analyze a five gallon sample of JP-4 requires approximately 24 hours with over thirty separate tests to determine overall sample acceptability. The time required to ship the sample from bases and distribution points to central laboratory facilities and to disseminate the results is considerable This research attempted to identify those boiling points from the simulated distillation curve which could be used to predict other JP-4 test results such as API Gravity, Aniline Gravity Product RVP Water Separometer Index Modified without the requirement to perform these tests. The research used multiple linear regression techniques to obtain the algorithms for the above JP-4 tests Models developed by these techniques did not attain the level of accuracy needed to delete the requirement for physically completing the above tests. However, several ideas are presented for use by future teams performing research in predicting fuel properties from simulated distillation data Author (GRA)

N79-12465# Dayton Univ Ohio Research Inst

THE CHARPY IMPACT TEST AS A METHOD FOR EVALUA-TING IMPACT RESISTANCE OF COMPOSITE MATERIALS Technical Report, Sep 1976 - Sep. 1977 Dennis C Krinke, John P Barber and Theodore Nicholas Apr

1978 44 p refs

(Contract F33615-76-C-5124)

(AD-A057967 UDRI-TR-77-54, AFML-TR-78-54) Avail NTIS HC A03/MF A01 CSCL 11/4

A detailed analysis of the three point bend (Charpy Impact) test was conducted A simple strength of materials approach to the prediction of specimen response was extended to include shear deformation shear yielding and local loading tup deformation Load-deflection, energy absorbed and failure modes were predicted for graphite-epoxy, and two types of boron-aluminum composites Experiments were then conducted on these materials and the observations compared to the predictions. The analysis was unable to predict specimen response accurately, especially when significant shear deformation or yielding occurred GRA

N79-12585\*# National Aeronautics and Space Administration Ames Research Center, Moffett Field Calif

AIR POLLUTION FROM AIRCRAFT OPERATIONS AT SAN **JOSE MUNICIPAL AIRPORT, CALIFORNIA** Edward T Schairer Nov 1978 23 p refs (NASA-TM-78506 A-7523) Avail NTIS HC A03/MF A01

CSCL 13B

The amount of air pollution discharged by arriving and departing aircraft at the San Jose Municipal Airport was estimated These estimates were made for each one hour interval of a summer weekday in 1977 The contributions of both general aviation (personal and business aircraft) and certified air carriers (scheduled airliners) were considered. The locations at which the pollutants were discharged were estimated by approximating the flight paths of arriving and departing aircraft Three types of pollutants were considered carbon monoxide hydrocarbons and oxides of nitrogen SBS

N79-12593# National Technical Information Service Springfield Va

NITROGEN OXIDE AIR POLLUTION PART 3 ATMOS-PHERIC CHEMISTRY A BIBLIOGRAPHY WITH AB-STRACTS Progress Report, 1964 - Aug 1978

Diane M Cavagnaro Sep 1978 230 p Supersedes NTIS/PS-77/0853

(NTIS/PS-78/0973/4 NTIS/PS-77/0853) Avail NTIS HC \$28 00/MF \$28 00 CSCL 04A

Photochemical air pollution models smog chemistry and reactivity and SST exhaust effects are covered in the bibliography Auroral and upper atmospheric chemistry and photochemistry of naturally occurring nitrogen oxides are excluded. This updated bibliography contains 224 abstracts 52 of which are new entries to the previous edition GRA

## N79-12750# Naval Postgraduate School Monterey Calif MICROCOMPUTER BASED FLIGHT DATA RECORDER/ MONITOR WITH SOLID STATE MEMORY M & Thesis Darl Eugene Easton Jun 1978 145 p refs (AD-A057990) Avail NTIS HC A07/MF A01 CSCL 01/4

The design breadboard implementation and functional testing of a Digital Flight Data Recorder/Monitor prototype is reported Microcomputer interfacing to Magnetic Bubble Memory and a digital data bus was accomplished. The microcomputer is to be used to collect and analyze flight parameters and record only significant data for later use in an accident investigation or maintenance debriefings for accident prevention. The Magnetic Bubble Memory is the nonvolatile recording media. The digital data bus interface to the IEEE 488 instrument bus will allow operational testing of the recorder on an aircraft equipped with a complete data acquisition system Author (GRA)

# N79-12998 Washington Univ, Seattle EFFECT OF STRUCTURAL PARAMETERS ON THE FLAP-LAG FORCED RESPONSE OF A ROTOR BLADE IN FORWARD FLIGHT Ph.D Thesis

Daniel Patrick Schrage 1978 104 p Avail Univ Microfilms Order No 7823149

Research conducted to obtain a better understanding of the structural coupling parameters that contribute to rotor blade forced response and stability in forward flight is reported. A new analytical method, named eigenvalue and modal decoupling analysis, was developed to solve the flap-lag equations of motion with periodic coefficients An extension of the Floquet Transition Matrix Method, the eigenvalue and modal decoupling analysis is used to obtain the forced response of the flap-lag equations Application of this analysis to study four different rotor configurations has provided new insight into the stability and response problem The results obtained from an analysis that provides rotor loads and stability simultaneously give the rotor design engineer valuable guidelines to study the tradeoffs necessary during the design phase of new rotor systems Dissert Abstr

N79-13000\*# National Aeronautics and Space Administration Langley Research Center, Hampton, Va

EFFECTS OF THICKNESS ON THE AERODYNAMIC CHARACTERISTICS OF AN INITIAL LOW-SPEED FAMILY OF AIRFOILS FOR GENERAL AVIATION APPLICATIONS Robert J McGhee and William D Beasley Jun 1976 51 p refs

(NASA-TM-X-72843) Avail NTIS HC A04/MF A01 CSCL 01A

Wind tunnel tests were conducted to determine the effects of airfoil thickness-ratio on the low speed aerodynamic characteristics of an initial family of airfoils. The results were compared with theoretical predictions obtained from a subsonic viscous method The tests were conducted over a Mach number range from 0 10 to 0 28 Chord Reynolds numbers varied from about 20 x 1 million to 90 x 1 million GG

#### N79-13001\*# Lockheed-Georgia Co., Marietta ANALYSIS OF A THEORETICALLY OPTIMIZED TRANSONIC AIRFOIL

M E Lores, K P Burdges, and G D Shrewsbury Nov 1978 102 p refs

(Contract NAS2-8697) (NASA-CR-3065, LG78ER0212) Avail NTIS HC A06/MF A01 CSCL 01A

Numerical optimization was used in conjunction with an inviscid full potential equation transonic flow analysis computer code to design an upper surface contour for a conventional airfoil to improve its supercritical performance. The modified airfoil was tested in a compressible flow wind tunnel. The modified airfoil's performance was evaluated by comparison with test data for the baseline airfoil and for an airfoil developed by optimization of leading edge of the baseline airfoil. While the leading edge modification performed as expected the upper surface re-design did not produce all of the expected performance improvements Theoretical solutions computed using a full potential, transonic airfoil code corrected for viscosity were compared to experimental data for the baseline airfoil and the upper surface modification These correlations showed that the theory predicted the aerodynamics of the baseline airfoil fairly well but failed to accurately compute drag characteristics for the upper surface modification SRS

M70-120020 // Notional Acronautics and Speco Administration Longley Research Center, Hampton Va

EFFECTS OF WING LEADING-EDGE FLAP DEFLECTIONS ON CUDECHIC LOWSINGHMAL ALEXDANNIC CHARAC TERIOTICS OF A WING-FUCILAOB CONFIGURATION WITH A 45 DEC OWEPT WING

William P Handerson Nov 1978 38 p refs (NASA-TP-1351, L-12481) Avail NTIS HC A03/MF A01 CSCL 01A

An investigation was conducted to determine the effects of wing leading-edge flap deflections on the subsonic longitudinal aerodynamic characteristics of a wing-fuselage configuration with a 44 dag swept wing The tests were conducted at Mach numbers from 0.40 to 0.85, corresponding to Reynolds numbers (based on wing mean geometric chord) of 2 37 x 1,000 000 to 4 59 x 1,000,000 and at angles of attack from -3 deg to 22 deg The configurations under study included a wing-fuselage configuration and a wing-fuselage-strake configuration. Each configuration had multisegmented, constant-chord leading-edge flaps which could be deflected independently or in various combinations Author

M70-12000°// National Aeronautics and Space Administration Lawis Research Center, Cleveland, Ohio

AMALVERS OF SUPERCOMIC STALL DENDING FLUTTER IN ANIAL-FLOW COMPRESCOR DY ACTUATOR DISK 100304

John J Adamczyk Nov 1978 58 p refs

(NASA-TP-1345, E-9186) Avail NTIS HC A04/MF A01 CSCL 01A

An analytical model was developed for predicting the onset of supersonic stall bending flutter in axial-flow compressors. The analysis is based on two-dimensional, compressible, unsteady actuator disk theory it is applied to a rotor blade row by considering a cascade of airfoils. The effects of shock waves and flow separation are included in the model. Calculations show that the model predicts the onset, in an unshrouded rotor of a banding flutter mode that exhibits many of the characteristics of supersonic stall bending flutter. The validity of the analysis for predicting this flutter mode is demonstrated Author

N70-12000 // Northrop Corp., Hawthorne Calif Aircraft Div INVERTION OF STEADY AND FLUCTUATING PRES SURES ACCOGIATED WITH THE TRANCOMIC DUFFETING and wing nock of a one-ceventy scale model OF THE F-CA AIRGAAFT Find Among

Chintsun Hwang and ₩ S Pi Nov 1978 213 p refs (Contract NAS2-8734)

(NASA-CR-3081) Avail NTIS HC A10/MF A01 CSCL 01A A wind tunnel test of a 1/7 scale F-5A model is described The pressure, force, and dynamic response measurements during buffet and wing rock are evaluated Effects of Mach number, angle of attack, sideslip angle, and control surface settings were investigated The mean and fluctuating static pressure data are presented and correlated with some corresponding flight test data of a F-5A aircraft Details of the instrumentation and the specially designed support system which allowed the model to oscillate in roll to simulate wing rock are also described. A limit cycle mechanism causing wing rock was identified from this study, and this mechanism is presented GY

M70-12003°# Bell Helicopter Co., Fort Worth, Tex

EXPERIMENTAL INVESTIGATION OF THE SUDWING TIP AND ITS YORTHER STRUCTURE First Report

James L. Tangler Washington NASA Nov 1978 50 p refs (Contract NAS1-14465) (NASA-CR-3058) Avail NTIS HC A03/MF A01 CSCL 01A

A batter understanding of the subwing's vortex structure relative to a square tip for several angles of attack and yaw angles is provided. This comparison included subwings of various chord size and airfoil thickness. Flow visualization together with performance and wake measurements, provided a comparison batween the square tip and subwing tips during both a semi-span wind-tunnel test and a small-scale rotor hover-stand test GV

N70-120030# Old Dominion Univ Research Foundation, Norfolk, Va

AMALANCAL STUDIES OF GEPARATED VORTER FLOW ON MIGHLA BUTEPT WINGS FIRST RESEAR

John M Kuhlman Washington NASA Nov 1978 65 p (Grant MsG-1357)

(NASA-CR-3022) Avail NTIS HC A04/MF A01 CSCL 01A A subsonic potential flow mathematical model of the flow past slender aerodynamic surfaces with sharp edges and separated vortex flow is reported. Comparisons with experimental data are presented for overall forces and pressure distributions for a series of thin, low aspect ratio wings, including both flat and conically cambered ones A discussion is presented of the limitations of the current theory and some suggestions are made as to how the theory might be improved Details of program data input modifications for three-dimensional geometry are described in an appendix GG

M70-130000\*# Applied Research Lab, State College Pa MEASUREMENTS OF INLET FLOW DISTORTIONS IN AN ANIAL FLOW FAM (C AND S BLADE ROTOR) L C Barr 10 Oct 1978 551 p refs (Grant NsG-3031) (NASA-CR-157842, NTIS TM-78-252) Avail HC A24/MF A01 CSCL 01A

A large quantity of experimental data on inlet flow distortions in an axial flow fan were obtained. The purpose of the study was to determine the effects of design and operating variables and the type of distortion on the response of an axial flow turbomachinery rotor included are background information and overall trends observed in distortion attenuation and unsteady total pressure losses 66

N79-13011# Air Force Flight Dynamics Lab , Wright-Patterson AFB. Ohio

EXPERIMENTAL MEASUREMENT OF PARACHUTE CAN-OPY STRESS OURING INFLATION Final Report, 1 Jul. 1076 - 20 000 1076

Peggy M Wagner May 1978 185 p refs (AF Proj 6085) (AD-A058474. AFFDL-TR-78-53)

NTIS Avail HC A09/MF A01 CSCL 01/3

The Omega sensor was developed for measuring stress in textile and other flexible materials by the Department of Aerospace Engineering and Mechanics of the University of Minnesota and sponsored by the Air Force Flight Dynamics Laboratory Two studies were conducted by the University which indicated that the circumferential stresses of inflated parachute canopies indicated by Omega sensors agreed with theoretically predicted stresses and also that the stresses measured by an Omega sensor were not affected by dynamic loading. This particular study deals with an in-house test program, designed to measure the circumferential stresses of a model (five foot nominal diameter) ringslot parachute during inflation and at steady state using modified Omega sensors Slight modifications to the original Omega sensor had to be made due to complications of the tabs tearing during preliminary testing. Five sensors were attached strategically to the canopy of a ringslot parachute and put through a series of low speed wind tunnel tests. The results are presented in detail and provide for the first time actual measurement of circumferential stresses on the surface of a model ringslot parachute These results, however, can only present the general trend shown in the parachute's stress distribution and not actual stress values due to the inability to calibrate the sensor while attached to the canopy Author (GRA)

N70-12015# Goodyear Aerospace Corp Akron, Ohio FEASIDILITY DESIGN STUDY FOR SCALE MODEL OF ZPG-X AIRSMIP Find Recent

J W Lancaster Jun 1978 75 p refs (Contract N62269-77-M-4260, WF41411000)

(AD-A058624, GER-16558, NADC-77265-30) Avail NTIS HC A04/MF A01 CSCL 01/3

This report documents a Feasibility Design Study of a scale model of the ZPG-X airship which would demonstrate the VTOL and hover capability of this vehicle concept Author (GRA)

879-13010\*# Ohio Univ, Athens Avionics Engineering Center

INITIAL FUGHT TEST OF A LORAN-C RECEIVER/DATA COLLECTION SYSTEM

Joseph P Fischer and James D Nickum Nov 1978 46 p refs

(Grant NGR-36-009-017)

(NASA-CR-157629, TM-64) Avail NTIS HC A03/MF A01 CSCL 17G

Development of a low cost Loran C receiver for general aviation use is discussed. The preparation and procedure of a flight test conducted with a receiver design which utilizes a phase locked loop oscillator to track the Loran C signals is described. It is indicated that such a receiver is a viable alternative for future work in developing a low cost Loran-C navigator

J M S

N79-13019°# Ohio Univ, Athens Avionics Engineering Center

LORAN-C TIME DIFFERENCE CALCULATIONS

Joseph P Fischer Oct 1978 10 p refs (Grant NGR-36-009-017)

(NASA-CR-157957, TM-63) Avail NTIS HC A02/MF A01 CSCL 17G

Some of the simpler mathematical equations which may be used in Loran-C navigation calculations were examined A technique is presented to allow Loran-C time differences to be predicted at a location. This is useful for receiver performance work and a tool for more complex calculations, such as position fixina BR

N79-13021# Sperry Rand Corp., Great Neck, N Y SLIC-7 LASER GARO INVESTIGATIONS Final Tochrical Report Jul. - Dec 1077

John Abdale and Werner Drexel Mar 1978 88 p refs

(Contract F33615-77-C-1196)

(AD-A059028 SG-4240-1027, AFAL-TR-78-32) Avail NTIS HC A05/MF A01 CSCL 17/7

This program is the initial phase of an effort to develop laser gyro technology for application to low cost inertial missile guidance systems As part of the research and development effort two investigations of SLIC-7 laser gyro were conducted (1) thermal analysis and (2) storage and shelf life evaluation The key to quick reaction and performance stability is the design to minimize thermal gradients and therefore, thermal Test results disclose that the thermal gradients sensitivities across the discharge tubes are the key factors Analyses indicate that the SLIC-7 gyro can meet the low thermal sensitivity goals and the storage and shelf life requirements postulated for the missile guidance systems Author (GRA)

N70-13022# Arinc Research Corp Annapolis, Md DEAFTOSMENT AND EASTATION OF GETECTIAE VO-DRESS DEACON (SAD) SYSTEM Find Rogant

S H Kowalski Aug 1978 117 p ref

(Contract DOT-FA76WA-3788)

NTIS (AD-A058457. Rept-1326-11-2-1734) Avail HC A06/MF A01 CSCL 17/7

This report presents the results of the development and evaluation of a selective address beacon system intended to reduce or eliminate synchronous garble in dense airspace. Two concepts are developed and evaluated, depending on the expected application of SAB as either an interim or long-term solution of the synchronous garble problem. The degree of improvement expected from each concept is evaluated and the communications reliability is analyzed. Avionics designs supporting the concepts are developed and avionics cost estimated for the air carrier and general aviation classes of aircraft Author (GRA)

NTO-12023/ Arinc Research Corp., Annapolis, Md

INVESTIGATION OF THE FEASIDILITY OF USING THE Discrete address deacon system data uni for NON-ATC COMMUNICATIONS First Report

S H Kowalski, E R Carbone, W M Kolb, and D A Swann Aug 1978 77 p

(Contract DOT-FA76WA-3788)

Rept-1326-01-05-1792) (AD-A058453. NTIS Avail HC A05/MF A01 CSCL 17/7

This report presents the results of a study to investigate the suitability of the DABS to support airline industry private communications between aircraft in flight and ground operations The present proposed near future, and possible future communication traffic is identified. DABS models for uplink traffic, downlink traffic and message scheduling are developed and exercised over a broad spectrum of conditions for both en route and terminal area communications. A simulation is performed to determine the probable delays due to queuing for the various levels of implementation and with various numbers of aircraft

Author (GRA)

870-13026\*# General Dynamics/Convair, San Diego, Calif AEMICLE DESIGN EAVING LUOGUV (ADEL) COMPUTER PROGRAM FOR WEIGHT CIZING, ECONOMIC, Performance and miceon analysis of fuel Conservative Aircraft, multidodied Aircraft and large cargo aircraft using doth JP and ALVERMATIVE FUELS

B H Oman Jan 1977 426 p refs

(Contract NAS1-13285)

Avail NTIS HC A19/MF A01 CSCL (NASA-CR-145070) 01C

The NASA Langley Research Center vehicle design evaluation program (VDEP-2) was expanded by (1) incorporating into the program a capability to conduct preliminary design studies on subsonic commercial transport type aircraft using both JP and such alternate fuels as hydrogen and methane,(2) incorporating an aircraft detailed mission and performance analysis capability, and (3) developing and incorporating an external loads analysis capability The resulting computer program (VDEP-3) provides a preliminary design tool that enables the user to perform integrated sizing, structural analysis, and cost studies on subsonic commercial transport aircraft Both versions of the VDEP-3 Program which are designated preliminary Analysis VDEP-3 and detailed Analysis VDEP utilize the same vehicle sizing subprogram which includes a detailed mission analysis capability as well as a geometry and weight analysis for multibodied configurations ARH

870-13027# Army Aviation Engineering Flight Activity, Edwards AFB Calif

PRENIMARY ANNORTHINESS EVALUATION EN-IN MELICOPTER ONICE FIX, PHASE 1A Front Roport

Robert M Buckanin and Jerry R Guin Oct 1977 46 p refs USAAEFA-77-15) (AD-A058785. Avail MTIS HC A03/MF A01 CSCL 01/3

The United States Army Aviation Engineering Flight Activity conducted a Preliminary Airworthiness Evaluation of the EH-1H Helicopter Quick Fix Phase 1A to determine the effects of the installation of the AN/ARQ-33 radio countermeasures system and its associated equipment on aircraft handling qualities. The helicopter was tested from 18 through 23 August 1977 at Naval Air Station Pensacola, Florida During the tests nine flights totaling 85 productive flight hours were flown The handling qualities of the EH-1H helicopter were determined to be satisfactory with the exception of inadequate directional control in right sideward flight. An enhancing characteristic noted was the simultaneous antenna retraction systems. Inadequate directional control at right sideward velocities between 5 and 15 knots true airspeed was a deficiency Two shortcomings were noted the susceptibility to damage of the right FM 10-120 homing antenna during preflight/maintenance operations and the susceptibility to damage of the FM 10-242 communications antenna during running takeoff/landing maneuvers Author (GRA)

N70-13020// General Dynamics/Convair, San Diego, Calif BORON/ALUMINUM LANDING GEAR FOR NAVY AIR-CRAFT Finch Rogent, Jun. 1074 - Aug. 1077 Sep 1978 129 p refs (Contract N62269-74-C-0619) (AD-A058888 CASD-NADC-76-003) Avail NTIS HC A07/MF A01 CSCL 08/13

The program objective was to evaluate the application of boron/aluminum composite material to a typical Navy landing gear component with primary emphasis upon evaluation of component reliability A replacement composite drag link was designed using boron/aluminum tube construction to the required envelope ultimate loads, fatigue spectrum, and carrier environment for the A-7 nose gear lower drag link. The resulting composite link design was a 28-ply boron/aluminum tube diffusion bonded to titanium end fittings A test specimen was designed identical to the replacement composite drag link, except that simplified test end fittings replaced the complex flight fittings A comprehensive stress analysis was conducted for both the replacement drag link and the test specimen A finite-element computer analysis of the critical tube/fitting scarf joint was performed Boron/aluminum links that had been damaged by pebble impact then subjected to a corrosive environment and notched showed no reduction in static strength over an as-fabricated specimen and survived two lifetimes at 80% design fatigue load levels This compared favorably with a notched 300M steel production link which failed in fatigue after 11 lifetimes at 70% design fatigue load levels. Both the boron/ aluminum links and the 300M steel production link were notched and tested in the same sequence GRA

N79-13020/ Sikorsky Aircraft, Stratford, Conn PRELIMINARY DESIGN STUDY OF A TAIL ROTOR BLADE JETTIOON CONCEPT Find Roman Robert A Selleck Jul 1978 266 p (Contract DAAJ02-77-C-0004, DA Proj 1L2-62209-AH-76) (AD-A059239, SER-70280 USARTL-TR-78-28) Avail NTIS HC A12/MF A01 CSCL 01/3

Loss of a significant portion of a tail rotor blade will cause severe imbalance of the tail rotor that can lead to secondary damage to the helicopter and possible injury to the occupants A system that detects such blade loss and removes the imbalance by jettison of the residual portion of the damaged blade and its opposing blade can overcome the rotor imbalance and allow continued flight Using the performance characteristics of the UH-60A BLACK HAWK helicopter a prototype system was developed and its performance evaluated to determine the capability of the system to jettison rotor blades in a manner that would prevent secondary damage. Additionally, analyses were conducted to determine the dynamic stability characteristics of the UH-60A tail rotor in a two-bladed configuration and the ability of the helicopter to accommodate the loads developed during transition from four to two blades. Residual helicopter performance and the capability of the helicopter to be retrimmed following jettison of two opposing tail rotor blades was analyzed using the General Helicopter Flight Dynamic Model programmed on a PDP-10 Hybrid Computer GRA

N70-130000% Textron Bell Helicopter Ft Worth, Tex EFFECT OF OPERATIONAL ENVELOPE LIMITS ON TEETER-ING ROYOR FLAPPING Find Ropert, Jun 1976 - Aug 1977

L W Dooley and S W Ferguson, III Jul 1978 94 p refs (Contract DAAJ02-76-C-0043, DA Proj 1L2-62209-AH-76) (AD-A059187 USARTL-TR-78-9) Avail NTIS HC A05/MF A01 CSCL 01/3

The objectives of this study were to verify the accuracy of the hybrid computer version of the Rotorcraft Simulation

Program C81 as a flapping predictor to investigate the effect of operational envelope limits on flapping and to investigate methods of extending the recommended operational envelopes of the subject helicopter GRA

N7D-13332# Rockwell International Corp. Los Angeles, Calif NEW CONCEPTS IN COMPOSITE MATERIAL LANDING GEAR FOR MILITARY AIRCRAFT. VOLUME 1 TECMNICAL DISCUSSION Firm Roman, Am 1070 - Fob. 1070

V E Wilson Wright-Patterson AFB, Ohio AFFDL Feb 1978 164 p 2 Vol

(Contract F33615-76-C-3021, AF Proj 2402) (AD-A058529, AFFDL-TR-78-2-Vol-1) Avail NTIS HC A08/MF A01 CSCL 11/14

Phase 1 effort included the selection of the B-1 Nose Gear as the baseline landing gear system and the conceptual design and evaluation of three concepts using composite material hardware One concept was constrained by form, fit and function, one by fit and function and the third by function only The most effective gains in the use of composite material was when design freedom was increased and only the function constraint was used Phase 2 effort was redirected as a result of the Phase 1 results and the main landing gear for the ATS advanced fighter, which is in the preliminary design stage, was selected as the baseline since it required only the function constraint The scope of materials studied was increased, and Metal Matrix Composites and Advanced Metallics were studied, as well as Organic Advanced Composites Designs were made analyzed, and evaluated for each concept GRA

 $\&70\mathchar`12030/ {\mathchar`/} Rockwell International Corp., Los Angeles, Calif Aircraft Div$ 

MEW CONCEPTS IN COMPOSITE MATERIAL LANDING GEAR FOR MILITARY AIRCRAFT VOLUME 2 AP-PERDICES Firm Rogen, Apr. 1070 - Fob 1070 V E Wilson Wright-Patterson AFB. Ohio AFFDL Feb 1978 250 p refs 2 Vol (Contract F33615-76-C-3021, AF Proj 2402) (AD-A058672, AFFDL-TR-78-2-Vol-2) Avail NTIS HC A11/MF A01 CSCL 11/4

This report describes the effort conducted on Phase 1 of the two-phase Air Force Contract 'New Concepts in Composite Material Landing Gear for Military Aircraft' This Phase 1 section was structured to determine the maximum practical use of composite material for landing gear hardware under three specific sets of constraints GRA

NTO-130204/ Southwest Research Inst, San Antonio, Tex Development of a dlast simulator for testing Simulated Aircraft fuel tanks find roper, Cop. 1976 - Coc 1976

E D Esparza and A B Wenzel Jul 1978 54 p refs (Contract DAAD05-76-C-0726)

(AD-A058816, SwRI-02-4374, JTCG/AS-76-T-004) Avail NTIS HC A04/MF A01 CSCL 19/4

Anti-aircraft missile warheads pose a severe threat to aircraft even when the missile misses the aircraft. The threat from missile warheads can be divided into two primary areas for proximity detonation, fragments and blast. This report describes the development, calibration, and testing of a blast simulator capable of varying the blast parameters (i.e., pressure, impulse, and time duration) simulating those obtained at various standoff distances from a prototype warhead detonation. Author (GRA)

12020% Naval Avionics Center Indianapolis, Ind REPORT ON MODULAR AVIONIC PACKAGING (MAP) INDUSTRY DRIEFING AND RECPONCE Interim Report John R Kidwell 9 Aug 1978 182 p (WF54580000)

(AD-A059193 NAC-TR-2240) Avail NTIS HC A09/MF A01 CSCL 13/4

This report provides information related to a modular avionic packaging (MAP) concept presented to industry on 9 May 1978 at the Naval Avionics Center, Indianapolis, Indiana In attendance

at this meeting were 78 representatives of different divisions of 33 companies As major suppliers of avionics to the Navy, comments provided by these companies were anticipated to be verv useful in the further development of packaging approaches for future avionics. This report contains the responses provided by industry Although the companies responding are identified by name for reference a reasonable attempt has been made to render the comments anonymous by removing company names and product references. The comments have been grouped into categories and summarized, however, no attempt has been made in this report to resolve areas of conflicting opinion given by different companies. It is not intended to imply that the Navy or this Center endorses, agrees, or disagrees in any manner with the comments provided by industry Author (GRA)

# N79-13040# Telcom, Inc. Arlington, Va ANALYSIS OF THE PROJECTED OPERATIONAL EFFEC-TIVENESS OF DEVELOPMENTAL WEAPON CONTROL AVIONICS HARDWARE Finel Report

25 Jan 1978 20 p refs (Contract N00019-77-C-0110)

(AD-A058555) Avail NTIS HC A02/MF A01 CSCL 19/5 This project was in the formative stage throughout most of the period during which TSI carried out its analysis. These efforts were tailored toward the VAMX platform which was a conceptual all-weather attack aircraft. During the requirements determination phase of this effort, TSI created and presented a briefing on potential VAMX technical and operational problems. The principal focus of this briefing was the problems associated with the conduct of close air support/battlefield interdiction in a dense environment such as central Europe. There are a number of very complex problems associated with the close air support/ battlefield interdiction mission in a dense environment for which there are no solutions currently in hand. For instance, there is the problem of the extremely large number of targets and very dense ground-to-air defense environment which is associated with central Europe scenarios GRA

N79-13041# Army Aeromedical Research Lab, Fort Rucker, Ala

#### HEAD AIMING/TRACKING ACCURACY IN A HELICOPTER ENVIRONMENT

Robert W Verona May 1978 8 p (AD-A058444) Avail NTIS HC A03/MF A01 CSCL 01/3 This experiment was conducted to measure man's head aiming/tracking capability using a helmet mounted sighting device The influences of target speed helmet suspension types and helmet weighting parameters on head aiming/tracking were investigated If the aiming/tracking accuracy was sensitive to manipulation of these man-machine interface parameters, then it would seem to indicate that improved aiming/tracking accuracy could be obtained by improving the interface GRÁ

N79-13042# Human Engineering Labs, Aberdeen Proving Ground Md

# HEL PARTICIPATION IN THE PLAN FOR ASSISTING IN THE DEFINITION OF ARMY HELICOPTER ELECTRO-OPTICAL SYMBOLOGY Interim Report

Andrew T Buckler Jun 1978 53 p refs (AD-A058730, HEL-TN-1-78) Avail NTIS HC A04/MF A01 CSCL 01/3

This is an interim report on progress made thus far toward optimization of symbology for electro-optical flight displays in Army aircraft. The Army aviation community adopted a plan in late 1977 aimed at determining standardization requirements and optimal symbology formats At this time, a literature review, a task analysis and trade-off analysis have been completed while a time-line analysis, information conflict identification, an analysis of flight modes and evaluation criteria development are all in progress This report provides a summary of the program tasks listed above as well as a review of concurrent efforts toward defining symbology for the pilot night vision system in the Advanced Attack Helicopter Author (GRA)

N79-13043# Hughes Research Labs , Malibu, Calif HOLOGRAPHIC LENS FOR PILOT'S HEAD UP DISPLAY, PHASE 4 Final Report, 25 Mar. 1976 - 25 Mar. 1977 A Au, A Graube, and L G Cook Aug 1978 66 p refs

(Contract N62269-76-C-0188) (AD-A058660, NADC-78191-60) NTIS Avait

HC A04/MF A01 CSCL 14/5 This report describes work done to design and fabricate a

holographic lens for pilot's head up display A holographic head up display (HHUD) trade-off study was done to minimize weight and size of the HHUD. This led to a design for a 25 H x 18 V FOV system with a 3.5 in (89 mm) circular exit pupil at an eve relief of 26 in (660 mm) A new design concept was used to reduce the complexity of the relay lens system to a five element asymmetric design. Final system optimization reduced typical errors to 2-5 mrad Relayless HHUD and holographic relay lens designs were investigated and found to provide moderate FOV and performance, limited by uncorrected hologram aberra-GRA tions

N79-13044\*# National Aeronautics and Space Administration Flight Research Center, Edwards, Calif

# COMPARISON OF CALCULATED AND ALTITUDE-FACILITY-MEASURED THRUST AND AIRFLOW OF TWO PROTOTYPE F100 TURBOFAN ENGINES

Frank Kurtenbach Dec 1978 29 p refs (NASA-TP-1373, H-1015) Avail NTIS HC A03/MF A01 CSCL

21E

A comparison is made of the facility performance data for the two engines with an engine performance model, and it provides corrections that can be applied to the model so that it represents the test engines accurately over the flight envelope. Test conditions ranged from Mach numbers of 0.80 to 2.00 and altitudes from 4020 meters to 15,240 meters Two distortion screens were used to determine the effect of distortion on airflow Reynolds number effects were also determined Engine hysteresis is documented, as is an attempt to determine engine degradation The calibrated engine model had a twice standard deviation accuracy of approximately 1 24 percent for corrected airflow and 2 38 percent for gross thrust LS

N79-13045\*# National Aeronautics and Space Administration Hugh L. Dryden Flight Research Center, Edwards, Calif

#### MEASUREMENTS AND PREDICTIONS OF FLYOVER AND STATIC NOISE OF A 1730 AFTERBURNING TURBOFAN ENGIME

Frank W Burcham, Jr., Paul L. Lasagna, and Stanley C Oas (Boeing Com Airplane Co.) Dec 1978 94 p refs (NASA-TP-1372, H-1017) Avail NTIS HC A05/MF A01 CSCL 21E

The noise of the TF30 afterburning turbofan engine in an F-111 airplane was determined from static (ground) and flyover tests A survey was made to measure the exhaust temperature and velocity profiles for a range of power settings. Comparisons were made between predicted and measured jet mixing, internal, and shock noise. It was found that the noise produced at static conditions was dominated by jet mixing noise, and was adequately predicted by current methods. The noise produced during flyovers exhibited large contributions from internally generated noise in the forward arc. For flyovers with the engine at nonafterburning power, the internal noise, shock noise and jet mixing noise were accurately predicted During flyovers with afterburning power settings, however, additional internal noise believed to be due to the afterburning process was evident, its level was as much as 8 decibels above the nonafterburning internal noise. Power settings that produced exhausts with inverted velocity profiles appeared to be slightly less noisy than power settings of equal thrust that produced uniform exhaust velocity profiles both in flight and in static testing **B B** 

N79-13046\*# National Aeronautics and Space Administration Lewis Research Center, Cleveland Ohio LOW-CYCLE FATIGUE OF THERMAL-BARRIER COATINGS AT 982 DEG C

Albort Kaufman, Curt H Liebert, and Alfred J Nachtigall Dec 1978 20 p refs

(NASA-TP-1322, E-9688) Avail NTIS HC A02/MF A01 CSCL 21E

The low-cycle fatigue lives of ZrO2-NiCrAIY and Al2O3-ZrO2-NiCrAIY thermal-barrier coatings in air at 982 C were determined from cyclic flexural tests of coated TAZ-8A strips Strains were computed as a function of specimen displacements from a nonlinear, three-dimensional stress analysis program Fatigue resistances of thermal-barrier coatings applied to the strips were compared with those of uncoated and NiCrAIY-coated strips The results indicate that ZrO2 is about four times greater in fatigue life than TAZ-8A at 982 C that ZrO2 would probably retain that fatigue strength up to 1316 C and that adding an outer coat of Al2O3 to ZrO2 is neither beneficial nor detrimental to fatigue resistance Author

NTO-152277" Borst (Henry V) and Associates, Wayne, Pa A NEW DLAGE ELEMENT METHOD FOR CALCULATING THE PERFORMANCE OF NIGH AND INTERMEDIATE SOLIDITY ANIAL FLOW FAMB Henry V Borst Nov 1978 51 p refs

(Contract NAS2-9079)

(NASA-CR-3063) Avail NTIS HC A04/MF A01 CSCL 21E A method is presented to design and predict the performance of axial flow rotors operating in a duct. The same method is suitable for the design of ducted fans and open propellers. The unified method is based on the blade element approach and the vortex theory for determining the three dimensional effects, so that two dimensional airfoil data can be used for determining the resultant force on each blade element. Resolution of this force in the thrust and torque planes and integration allows the total performance of the rotor, fan or propeller to be predicted Three different methods of analysis, one based on a momentum flow theory, another on the vortex theory of propellers, and a third based on the theory of ducted fans agree and reduce cascade airfoil data to single line as a function of the loading and induced angle of attack at values of constant inflow angle The theory applies for any solidity from 01 to over 1 and any blade section camber. The effects of the duct and blade number can be determined so that the procedure applies over the entire range from two blade open propellers to ducted helicopter tail rotors, to axial flow compressors with or without guide varies, and to wind tunnel drive fans Author

NTO-13220<sup>5</sup> General Electric Co., Cincinnati, Ohio Aircraft Engine Group

DEFINITION STUDY FOR VARIABLE CYCLE ENGINE TECTDED ENGINE AND ASSOCIATED TEST PROGRAM Firm Research

John W Vdoviak Nov 1978 112 p

(Contract NAS3-20582A)

(NASA-CR-159459, R78AEG551) Avail NTIS HC A06/MF A01 CSCL 21E

The product/study double bypass vanable cycle engine (VCE) was updated to incorporate recent improvements. The effect of these improvements on mission range and noise levels was determined. This engine design was then compared with current existing high-technology core engines in order to define a subscale testbed configuration that simulated many of the critical technology features of the product/study VCE. Detailed preliminary program plans were then developed for the design fabrication and static test of the selected testbed engine configuration. These plans included estimated costs and schedules for the detail design, fabrication and test of the testbed engine and the definition of a test program, test plan, schedule, instrumentation, and test stand requirements.

N70-12030°# National Aeronautics and Space Administration Lewis Research Center, Cleveland, Ohio COLO-AIA PERFORMANCE OF FREE POWER TURBINE

Cold-air performance of free power turbine decigned for 112-kilowatt automotive gasturdine engine 3: Effect of Stator vane end clearances on performance

Milton G Kofskey and Kerry L. McLallin Dec 1978 41 p refs

(Contract EC-77-A-31-1011)

(NASA-TM-78956 DOE/NASA/1011-78/29) Avail NTIS HC A03/MF A01 CSCL 21A

An experimental investigation of a free power turbine designed for a 112-kW automotive gas turbine engine was made to determine the penalty in performance due to the stator vane end clearances Tests were made over a range of mean section stator vane angles from 26 deg to 50 deg (as measured from the plane of rotation) with the vane end clearances filled. These results were compared with test results of the same turbine with vane end clearances open. At design equivalent values of rotative speed and pressure ratio and at a vane angle of 35 deg, the mass flow with the vane and clearances filled was about 8 percent lower than mass flow with vane end clearances open The decrease in mass flow was mitigated by increasing the vane angle With the vane end clearances filled there was about a 66 percent reduction in mass flow when the vane angle was decreased from 40 deg to 26 deg. For the same decrease in vane angle the stator throat area decreased by about 50 percent This result indicates that the rotor losses were increasing with decreasing vane angle RR

120-120220°∦ Pratt and Whitney Aircraft Group, East Hartford, Conn Commercial Products Div

Analytical evaluation of the impact of didag Specification fuels on migh dypass tundofan Ingine comdustors fimi rater

R P Lohmann, E J Szetela, and A Vranos Dec 1978 161 p refs

(Contract NAS3-20802)

(NASA-CR-159454 PWA-5565-15) Avail NTIS HC A08/MF A01 CSCL 21E

The impact of the use of broad specification fuels on the design, performance durability emissions and operational characteristics of combustors for commercial aircraft gas turbine engines was assessed Single stage vorbix and lean premixed prevaporized combustors, in the JT9D and an advanced energy efficient engine cycle were evaluated when operating on Jet A and ERBS (Experimental Referee Broad Specification) fuels. Design modifications based on criteria evolved from a literature survey, were introduced and their effectiveness at offsetting projected deficiencies resulting from the use of ERBS was estimated The results indicate that the use of a broad specification fuel such as ERBS, will necessitate significant technology improvements and redesign if deteriorated performance, durability and emissions are to be avoided Higher radiant heat loads are projected to seriously compromise liner life while the reduced thermal stability of ERBS will require revisions to the engine-airframe fuel system to reduce the thermal stress on the fuel. Smoke and emissions output are projected to increase with the use of broad specification fuels. While the basic geometry of the single stage and vorbix combustors are compatible with the use of ERBS, extensive redesign of the front end of the lean premixed prevaporized burner will be required to achieve satisfactory operation and optimum emissions GG

N70-12031# Airesearch Mig Co., Phoenix Ariz Variadue Geometray torque converter Final Ropart, May 1070 - Nov. 1977

K W Benn and G L. Perrone 10 Apr 1978 159 p

(Contract F33615-76-C-2013, AF Proj 3145) (AD-A058603, ArResearch-31-2775A, AFAPL-TR-78-18) Avail NTIS HC A08/MF A01 CSCL 10/2

Program objective was to design and evaluate a breadboard variable reactor system using the B-1 secondary power system torque converter Results of the evaluation indicate that a variable reactor can be used in a small, high-speed torque converter to control input and output power schedules during an acceleration between speed ratios from zero to approximately 0.9 GRA

NTO-12032// Purdue Univ , Lafayette Ind School of Aeronautics and Astronautics

ANALYDIG OF WATER INGESTION EFFECTS IN ALIAL FLOW COMPRESSORS Find Rown, 1 Cop 1970 - New 1977

S N B Murphy, B A Reese, G T Arcangeli, and T Tsuchiya Jun 1978 99 p refs

(Contract F33615-74-C-2014, AF Proj 3048)

(AD-A059025, M-WPAFB-T-76-1, AFAPL-TR-78-35) Avail NTIS HC A05/MF A01 CSCL 13/7

In the study of the general problem of predicting performance and instability of installed jet engines during water ingestion (deliberate or accidental), the establishment of the behavior of the compressor in an engine is an important task. In continuation of an earlier study, this report includes (1) analysis of selected compressors with water ingestion and evaporation, (2) effect of bleed and/or injection, and (3) further development of a two-phase model with three droplet sizes for calculating compressor performance. An important result of investigations on selected compressors is the crucial influence of the location of water evaporation in the compressor and the blade loading A second significant outcome of the investigations is that in order to simulate the engine with two-phase flow component responses are required in great detail Author (GRA)

N70-12032/ Systems Control, Inc., Palo Alto Calif ADVANCED FAULT DETECTION AND ICOLATION METH-000 POR AIRCRAFT TURDING ENGINES Englacoring Testricel Repert. 1 Jen. 1070 - 1 May 1077

Ronald L. DeHoff and W Earl Hall, Jr 1 Feb 1978 95 p refs

(Contract N00014-76-C-0420)

(AD-A058891, ONR-CR215-245-1) Avail NTIS HC A05/MF A01 CSCL 21/5

Aircraft angine disgnostic methods are reviewed. The role of computer-aided diagnostic procedures for current and future engines is discussed from the aspects of performance monitoring, trending, and fault detection/isolation Development of advanced maximum likelihood or regression algorithms for each of these is presented. A methodology is developed for applying these algorithms to models derived from engine test stand or flight Specific computational results are given for a high data performance turbofan engine Author (GRA)

MTD-12030 Cornell Univ , Ithaca, N Y RECEARCH ON MELICOPTER ROTOR HOICE Find Roman. 1 Mar 1075 - 15 Jun 1070 A R Georgo 15 Aug 1978 19 p refs (Grant DAHCO4-75-G-0120)

(AD-A058388, ARO-12716 1-E) Avail NTIS HC A02/MF A01 CSCL 20/1

Research was conducted on aspect of noise generation by helicopters A general review of helicopter noise was prepared and published as one part of the work. Methods were developed for the analysis of high frequency broadband noise from rotors Physical and analytical approximations were devised which allow practical calculation of noise from various loading mechanisms Atmospheric turbulence noise was investigated including some effects of inflow distribution. A method for predicting trailing edge noise for rotors was developed. The results show that trailing edge noise can be quite important at high frequencies when the small scale components of ingested turbulence are weak compared to those of the blade boundary layer turbulence In the area of high speed noise from high Mach number advancing blades the research was primarily concentrated on the radiated sound from the Lighthill stress associated with the occurrence of unsteady shock formation and disappearance on advancing transonic rotor blades. A simplified model of an impulsively started and stopped shock was used as the known near field in order to find the far field radiation Author (GRA)

N7O-13036°# Franklin Research Center, Philadelphia, Pa DECIGN AND TEST OF THE 1724 FLUIDIC RUDDER Final Access, Apr. 1077 - Oct. 1078

Charles A Belsterling Oct 1978 44 p refs (Contract NAS1-14893)

(NASA-CR-158974, F-C4705) Avail NTIS HC A03/MF A01 CSCL 01C

Progress in the development of concepts for control of aircraft without moving parts or a separate source of power is described

The design and wind tunnel tests of a full scale fluidic rudder for a Cessna 172K aircraft, intended for subsequent flight tests were documented The 172K fluidic rudder was designed to provide a control force equivalent to 3.3 degrees of deflection of the conventional rudder. In spite of an extremely thin airfoil, cascaded fluidic amplifiers were built to fit, with the capacity for generating the required level of control force. Wind tunnel tests demonstrated that the principles of lift control using ram air power are sound and reliable under all flight conditions. The tests also demonstrated that the performance of the 172K fluidic rudder is not acceptable for flight tests until the design of the scoop is modified to prevent interference with the lift control phenomenon 88

M70-12000 National Aeronautics and Space Administration Hugh L. Dryden Flight Research Center, Edwards, Calif

FUGHT COMPARICON OF THE TRANCOMIC AGIUTY OF THE F-111A AIRPLACE AND THE F-111 SUPERCRITICAL wing airplane

Edward L. Friend and Glenn M. Sakamoto. Dec 1978 78 p. refs

(NASA-TP-1368, H-985) Avail NTIS HC A05/MF A01 CSCL 01C

A flight research program was conducted to investigate the improvements in maneuverability of an F-111A airplane equipped with a supercritical wing. In this configuration the aircraft is known as the F-111 TACT (transonic aircraft technology) airplane The variable-wing-sweep feature permitted an evaluation of the supercritical wing in many configurations. The primary emphasis was placed on the transonic Mach number region, which is considered to be the principal air combat arena for fighter aircraft An agility study was undertaken to assess the maneuverability of the F-111A aircraft with a supercritical wing at both design and off-dasign conditions. The evaluation included an assessment of aerodynamic and maneuver performance in conjunction with an evaluation of precision controllability during tailchase gunsight tracking tasks Author

N70-12037°# National Aeronautics and Space Administration Arnos Research Center, Moffett Field Calif

a nonunear trajectory command generator FOR A DIGITAL FLICHT-CONTROL SYSTEM

Luigi S Cicolani and Stein Weissenberger Nov 1978 114 p refs

(NASA-TP-1221 A-7074) Avail NTIS HC A08/MF A01 CSCL 01C

Operational application of the command generator (CG) was examined in detail in a simulation of a flight control system with the augmentor wing jet STOL research aircraft. The basic repartoire of single axis maneuvers and operational constraints are discussed, and the system behavior is tested on a rigorous STOL approach path and as affected by various approximations in the CG synthesis and types of disturbances found in the oparational environment. The simulation results indicate that a satisfactory nonlinear system with general maneuvering capabilities throughout the flight envelope was developed which satisfies the basic design objectives while maintaining a practicable degree of simplicity Author

M70-12030/ Honeywell, Inc., St. Louis Park, Minn Avionics DIA

investigation of a low-cost servoactuator for MYBAB Find Repart, Apr 1077 - Mer 1070 James O Hedeen Jul 1978 88 p

(Contract DAAJ02-77-C-0025, DA Proj 1L1-62114-AH-73)

(AD-A059188, HONEYWELL-W0597-FR, USARTL-TR-78-30) Avail NTIS HC A05/MF A01 CSCL 13/9

This document covers the design and testing of a fluidic input servoactuator to perform the series servoactuator function in a helicopter hydrofluidic stability augmentation system (HYSAS) The servoactuator consists of a two-stage fluidic amplifier cascado driving a conventional spool valve that positions a spring-centered cylinder Simplicity and minimum cost commensurate with essential servoactuator performance was the design goal. A breadboard model servoactuator was designed, fabricated, and bench tested to evaluate feasibility. Servoactuator performance objectives were met at nominal supply conditions, but not over the complete operational oil temparature range Author (GRA)

M70-12003 Air Force Inst of Tech, Wright-Patterson AFB, Ohio School of Engineering

STADILIZATION TECHNIQUES FOR IMPROVED RECPONCE

 
 OF THE F-10 AURCHAFT M.B. Them

 Steven Lew Whitemarsh Jun 1978 160 p refs

 (AD-A058514, AFIT/GGC/EE/78-6)

 HC A08/MF A01

 CSCL 01/1
 MTIS Avail

The purpose of this study was to show that by moving an aircraft's center-of-gravity aft of the aerodynamic neutral point, thus making it statically unstable, the use of a feedback control system produces a more responsive stable aircraft Pitch rate, normal acceleration and angle-of-attack rate were used as the feedback parameters in a pitch orientational control system having two feedback loops The inner loop was used to improve the dynamic response characteristics and the outer loop to stabilize the aircraft. While all three types of feedback control were able to improve the aircraft response, the pitch rate feedback system had the least response variation between five different flight test conditions and provided the best overall system improvement Author (GRA)

N70-12031°# National Aeronautics and Space Administration Langley Research Center, Hampton, Va

DESCRIPTION AND PREUMINARY CAUDRATION RE-SULTS FOR THE LANGULY HYPERCORIE CFA TURNEL R E Midden and C G Miller Nov 1978 48 p refs

(NASA-TM-78800) Avail NTIS HC A03/MF A01 CSCL 148 A detailed description of the hypersonic CF4 tunnal is presented along with discussion of the basic components, instrumentation, and operating procedure. Operational experience with the CF4 reclaimer and lead-bath heater is discussed Comparison of measured and predicted shock detachment distance on a sphere and pressure distributions measured on a sharp leading-edge flat plate revealed the absence of significant flow nonuniformity and lent creditability to predicted free stream flow conditions. The economic operation of this facility centers about the CF4 reclaimer, which was designed to operate at an efficiency of 90 to 95 percent A number of modifications were made to the reclaimer system to improve its performance, and presently, the system reclaims approximately 75 percent of the test gas Even with current budgetary constraints, this efficiency parmits the CF4 tunnel to be operated as a viable research wind GG tunnel

N70-12032# Royal Aircraft Establishment, Bedford (England) The uce of courd adcording walls to reduce damamic interference in which turned

Dennis G Mabay 30 Mar 1978 41 p refs Backup document for AIAA Synoptic scheduled for publication in AIAA Journal in Mar 1979

#### AVAIL NTIS HC A03/MF A01

A scheme for reducing dynamic interference at subsonic and transonic speeds was tested in two wind tunnels. Two types of dynamic interference were considered excitation of unwanted acoustic resonances within the working section, and flow unsteadiness The tests showed that both types of interference could be substantially reduced by replacing the conventional hard walls of a closed or a slotted working section by appropriate sound absorbing walls. The models used to establish the resonances in the working sections with hard walls were circular cylinders operating in the subcritical Reynolds number range (R sub d is less than 200 000) and thus generating discrete pressure fluctuations at the vortex shedding frequency. When the resonances were suppressed by the wall material the pressure fluctuations agreed well with previous measurements made in a much larger, low speed wind tunnel, and with predictions. The investigation in the larger tunnel also showed the superiority of sound absorbing walls for buffeting measurements Author

NTO-12322/ Naval Air Test Center, Patuxent River, Md. A PROCRAM FOR DETERMINING FUGMT CIMULATOR LIERO-OG-AIEM UEONIUEMENAS

R Yeend and D Canco 13 Sep 1978 13 p refs (AD-A058932. NATC-TH-78-18W) NTIS Avail HC A02/MF A02 CSCL 09/2

This memorandum discusses a test approach for determining the optimum field-of-view of a flight simulator visual system as a function of aircraft mission. The program is intended to provide the information needed to decide which portions of the aircraft's total field-of-view should be simulated and which can be disregarded The approach consists of three phases, drawing board evaluation, aircraft ground testing, and flight testing. The procedure is described using the CH-46 helicopter as an illustrative example but it is applicable directly to any aircraft, fixed or rotary wing Pilot qualitative ratings are obtained for each simulated visual configuration during specified flight maneuvers

M70-12200 // Naval Research Lab , Washington, D C COMPARATIVE NOZZLE STUDY FOR APPLYING AQUEOUS FILM FORMING FOAM ON LARGE-CCALE FIRES

العلم المراجع ال المراجع المراجع

(AFCEC Proj 77-018) (AD-A058562, NRL-6180-157-EJJ-NJS, CEEDO-TR-78-22) Avail NTIS HC A03/MF A01 CSCL 13/12

A large-scale fire test program was conducted to evaluate the relative fire-fighting effectiveness of applying aqueous film forming foams (AFFF) through commercially available air-aspirating and non air-aspirating nozzles The Navy MB-1 and P-4A and Air Force P-4 aircraft fire-rescue vehicles were used as nozzle test-bads Nozzles with rated capacities of 250 gpm and 750 to 800 gpm were tested and evaluated on 4000 square feet and 8000 square feet JP-4 fuel fires, respectively Eight of the 16 fires conducted contained an aircraft mock-up. The lower expansion, more fluid, longer reach aqueous film forming foams generated with the non air-aspirating type nozzles were found to provide superior fire extinguishing effectiveness compared to the air-aspirating type nozzles. Air-aspirated foams required approximately 50 percent longer to achieve 90 percent fire control than the non air-aspirated foams. No discernible difference in burnback resistance was found for either type of foam

Author (GRA)

MPO-12002/ Navai Air Development Center, Warminster, Pa Systems Directorate

INVECTIGATION OF MOTION DASE DRIVE TECHNIQUES M E Bitner 3 Mar 1978 153 p refs

NADC-77308-20) (AD-A053830. MTIS Avail HC A08/MF A01 CSCL 05/9

Motion base drive functions required for simulating helicopter and V/STOL aircraft were investigated, developed and evaluated on the NAVAIRDEVCEN three degree of freedom motion base Author (GRA)

M70-12000/ Air Force Human Resources Lab, Brooks AFB, Tex

CONTRIDUTIONS OF PLATFORM MOTION TO SIMULATOR TRAINING EFFECTIVENEES. STUDY 1 DASIC CONTACT Interim Report. Mar 1076 - Nov. 1977

Elizabeth L. Martin and Wayne L. Waag Jun 1978 39 p refs

(AF Proj 1123)

(AD-A058416. AFHRL-TR-78-15) NTIS Avail HC A03/MF A01 CSCL 05/9

A transfer-of-training design was used to evaluate the contributions of simulator training with a synergistic six-degree-offreedom platform motion system to the acquisition of basic contact, approach and landing skills Twenty-four Undergraduate Pilot Trainees were divided into three groups (1) Motion, (2) No Motion, and (3) Control The Motion and No-Motion groups received ten instructional sorties in the Advanced Simulator for Pilot Training (ASPT) on a large number of basic contact tasks ranging in complexity from Straight-and-Level to the normal Overhead Pattern and Traffic Pattern Stalls Both groups received the same amount of training on each task. All tasks were taught

using the full field-of-view available on the ASPT's computergenerated image visual system. The students in the Control group received the standard pre-flight training (i.e. no ASPT pretraining). Student performance during the simulator training phase was assessed by instructor Pilot ratings of task performance and automated objective performance measures. The major findings of the study are (1) no differences in simulator performance between the Motion and No-Motion groups (2) significant learning occurred during simulator training for both groups, (3) no difference in performance between the Motion and No-Motion groups for any of the tasks on the two special data sorties flown in the T-37 GRA

NTO-12237# Army Engineer Waterways Experiment Station, Vicksburg, Miss

NONDESTRUCTIVE EVALUATION PROCEDURE FOR MILITARY AIRFIELOS Ftm: Rccarr, 1 Jul. - 30 Ccp 1976 Jim W Hall, Jr Jul 1978 87 p refs (AD-A058736, WES-MP-S-78-7) Avail NTIS

(AU-AU58/36, WES-MP-5-78-7) Avail NTIS HC A05/MF A01 CSCL 01/5

This report presents a procedure for the nondestructive evaluation of military airfield pavements. Nondestructive testing is performed with a 16 kip electrohydraulic vibrator which measures the load-deflection response of pavements, and the results are reported as dynamic stiffness modulus (DSM). Correlations of the DSM to allowable single-wheel load are used with existing analytical relationships to give the allowable gross aircraft loads and required overlay thicknesses. The procedures described are based on findings from earlier research studies that are referenced Testing techniques, data reduction procedures computational methodology, and detailed examples were developed to satisfy the need for a rapid nondestructive test procedure Author (GRA).

N7D-12023/ Sandia Labs Livermore, Calif FLIGHT OVMACHICS LADORATORY AT SLL R G Marmon May 1978 58 p refs (Contract EY-76-C-04-0789)

(SAND-78-8240) Avail NTIS HC A04/MF A01

Missile flight mechanics are in multi-degree-of-freedom motion (simulated in real time) on the hybrid equipment Guidance and control hardware can be mounted on the Carco device and subjected to the angular rates and displacements encountered in full-scale flight. In addition to flight simulation, the hybrid computer can be used effectively for solution of a variety of engineering and scientific problems involving ordinary differential equations and, in some cases, partial differential equations A general description of the FDL is given, some software that is available is described and some past uses are summarized DOE

NTO-12002# Honeywell, Inc., Minneapolis, Minn Avionics Div

Composite Cimdal Materials Study First Report, Jen. - Oct. 1977

L V Grandchamp, R P Grosso, and T O Rue May 1978 76 p

(Contract DAAG48-77-C-0011, DA Proj 1L1-63102-D-071) (AD-A059089, A₩MRC-TR-78-25) Avail NTIS HC A05/MF A01 CSCL 11/4

This report describes a study of composite materials for fabrication of structural elements in airborne gimballed optical systems The particular system studied was the Pointing and Stabilization Element (POISE) gimballed platform as used for fire control and surveillance applications, and carried on remotely piloted vehicles (RPV) It was determined that the magnesium castings used for the two gimbals as well as the mounting base plate could be replaced with graphite-epoxy moldings, using a sandwich structure approach, with a foam core or an aluminum honeycomb core Specific stiffness was found to be 3-5 times higher than magnesium, even when using sandwich structure This results in a structural element of the same shape and size as the magnesium but which will be significantly lighter, while still being significantly stiffer, and projected to be less expensive A fabrication process was conceived and proved out permitting molding of complex precision shapes, utilizing simple and low Author (GRA) cost tooling

Ergmanger de rigt for a cright i der rigt. Ergmanger deot rigt factor

Raymond J Delfosse Aug 1978 31 p ref

(AD-A058744, NAPC-PE-11) Avail NTIS HC A03/MF A01 CSCL 21/4

A single tuba heat exchanger test rig was utilized to establish the effects of fuel heating upon fuel degradation. Fuel degradation effects were determined by weighing fuel deposits within the heat exchanger tube and measuring the change in heat exchanger effectiveness ratio. Fuels of varying thermal oxidative stability characteristics were tested and a relationship was developed between those characteristics and the performance of the fuels in the heat exchanger rig. Author (GRA)

 $\aleph 3 0.13 \bar{1} 0.2 \#$  Advisory Group for Aerospace Research and Development, Paris (France)

Congenation Congenation Congenation

Sep 1978 188 p refs Lecture Series held at Munich, 16-17 Oct 1978 and London, 19-20 Oct 1978 (AGABD-I S-96 ISBN-92-835-1297-9) Avail NTIS

(AGARD-LS-96, ISBN-92-835-1297-9) Avail NTIS HC A09/MF A01

Current and forecasted world energy demands, growth, and supply are reviewed in perspective to the status and outlook for future aviation fuels to meet NATO needs The special problems associated with the refining of aviation fuels from lower quality feedstocks (including fuel refined from coal oil shale and tar sands) and techniques for reducing energy consumption in refining processes are examined. Special attention is given to the chemistry and combustion characteristics of future hydrocarbon fuels and the impact of using these fuels in aircraft engines and fuel systems. An assessment is made as to what technology advancements are currently underway and what other advancements are needed with reference to engine components engine systems, aircraft designs and operational procedures to help conserve fuel resources

N70-13109# Imperial Coll of Science and Technology, London (England) Dept of Mechanical Engineering

FUTURE FUELS FOR AVIATION

J J MacFarlane /n AGARD Aircraft Eng Future Fuels and Energy Conserv Sep 1978 12 p refs

#### Avail NTIS HC A09/MF A01

The historical background of the current aviation gas turbine fuel specification is described. Current local supply difficulties are discussed in relation to crude oil availability and the pattern of regional demand for petroleum products. The consensus of expert opinion on the effects of predicted future petroleum resource availability and of various trade and economic factors on future rates of production are described. Recent data on the demand for petroleum products and the crucial importance of future demand control are discussed. The prospects for petroleum based aviation fuel are evaluated. The long term sources of aviation fuel are described and the problem areas enumerated. The need for a research program on alternative fuels is demonstrated Previous work using model flames on the effects of fuel composition on rich flame chemistry is reviewed and the potential contribution of fundamental research in the alternative aviation fuels program is outlined JMS

N70-1310:3/ Shell Research Ltd , Chester (England) Thornton Research Centre

FUTURE AVIATION FUELS FUEL SUPPLIERS VIEWS

A Lewvis /n AGARD Aircraft Eng Future Fuels and Energy Conserv Sep 1978 22 p refs

#### Avail NTIS HC A09/MF A01

Developments in the potential future availability of aviation fuels from petroleum crude oils, shale oils, and coal are reviewed on the basis of published data. Much of the data were derived from statistics of the Organization for Economic Cooperation and Development and the Workshop on Alternative Energy Strategies. J M S

N70-131C3/ Imperial Coll of Science and Technology, London FUTURE AVIATION FUELS PROGRAM

J J MacFarlane /n AGARD Aircraft Eng Future Fuels and Energy Conserv Sep 1978 6 p refs

#### Avail NTIS HC A09/MF A01

Alternative fuels research using can type engine combustors is briefly summarized. This research stressed the overall response of the system to fairly arbitrary changes in fuel properties and fuel preparation observing such quantities as carbon deposit formation wall temperature, combustor outlet temperature distribution, and combustion efficiency. Flame research undertaken to study the way in which carbon is formed in gas turbine primary zones was described. This research utilized experimental model combustors, prevaporized and premixed C5 and C6 hydrocarbons and kerosene, and sprayed kerosene. Contour maps of soot formation as a function of pressure and equivalence ratios were presented. The mechanism of carbon formation in spray flames was discussed J M S

NTO-131C3\*# National Aeronautics and Space Administration Lewis Research Center, Cleveland, Ohio

CMARACTERISTICS AND COMPUSTION OF FUTURE MADUOCUDOU LAERO

R A Rudey and J S Grobman In AGARD Aircraft Eng Future Fuels and Energy Conserv Sep 1978 23 p refs

Avail NTIS HC A09/MF A01 CSCL 21D

Changes in fuel properties that are expected in future hydrocarbon fuels for aircraft are discussed along with the principal properties of 'syncrudes' and the fuels that can be derived from them. The impact that the resultant potential changes in fuel properties may have on combustion and thermal stability characteristics is illustrated and discussed in terms of ignition, soot formation, carbon deposition, flame radiation, and emis-JMS sions

M70-13107\*# National Aeronautics and Space Administration Lewis Research Center Cleveland Ohio

Impact of future fuel properties on Aircraft ENGINES AND FUEL SASTEMS

R A Rudey and J S Grobman In AGARD Aircraft Eng Future Fuels and Energy Conserv Sep 1978 29 p refs

#### Avail NTIS HC A09/MF A01 CSCL 21D

The effect of modifications in hydrocarbon jet fuels specifications on engine performance, component durability and maintenance, and aircraft fuel system performance is discussed Specific topics covered include, specific fuel consumption, ignition at relight limits exhaust emissions, combustor liner temperatures, carbon deposition gum formation in fuel nozzles, erosion and corrosion of turbine blades and vanes, deposits in fuel system heat exchangers, and pumpability and flowability of the fuel. Data that evaluate the ability of current technology aircraft to accept fuel specification changes are presented, and selected technological advances that can reduce the severity of the problems are described and discussed J M S

870-13103# Pratt and Whitney Aircraft Group, East Hartford, Conn

ENGINE COMPONENT IMPROVEMENT AND PERFORM-ANCE RETENTION

William H Sens /n AGARD Aircraft Eng Future Fuels and Energy Conserv Sep 1978 12 p

#### Avail NTIS HC A09/MF A01

The importance of improving the fuel consumption of current engines and their derivatives is addressed in terms of making significant savings in aircraft fuel consumption in this century Methods of reducing fuel consumption of current engines considered include (1) cycle improvement incorporated in growth and derivative engine models by changes in bypass ratio, overall pressure ratio, and turbine inlet temperature, (2) component performance improvements through design refinements incorporated into the existing engines during routine overhaul, and (3) improved engine performance retention through revised maintenance procedures and improved design JMS

N70-13100/ Pratt and Whitney Aircraft Group, East Hartford, Conn

LOW ENERGY CONSUMPTION ENGINES

William H Sens In AGARD Aircraft Eng Future Fuels and Energy Conserv Sep 1978 13 p refs

#### Avail NTIS HC A09/MF A01

Improvements in aircraft gas turbine engine economy over four decades are briefly reviewed. Possibilities for the evolution of the turbofan cycle to give improved engine performance are discussed with emphasis on the Energy Efficient Engine Program Alternative cycles are also considered These include Brayton cycle, regenerative cycle, compound, fan, shrouded propeller, and the prop-fan. The prop-fan is considered the most promis-JMS ina

N70-132000 Office National d'Etudes et de Recherches Aerospatiales, Paris (France)

EMERGY CONSERVATION AIRCRAFT DESIGN AND OPERATIONAL PROCEDURES

Philippe Poisson-Quinton In AGARD Aircraft Eng Future Fuels and Energy Conserv Sep 1978 47 p refs

Avail NTIS HC A09/MF A01

A review is given of studies and applications leading to improved fuel efficiency in the air transportation system. Major technological progress in aerodynamics, structures/materials, propulsion integration, and avionics is quantified for the subsonic transport aircraft as well as future VTOL, STOL, and SST It is shown that improvements on flight and ground operational procedures are in the developmental stage and that these improvements must strongly reduce the energy waste of the current civil and military air transportation system JMS

N70-192090/ Civil and Environmental Engineering Development Office, Tyndall AFB, Fla Detachment 1 ADTC an invertigation into the use of polymen-

Concrete for rapio repair of Airfield Pavements M.S. Therein. Phres Report. Jun. - Dec. 1077 Michael T McNerney Jan 1978 127 p refs

(AF Proj 2104)

(AD-A059121. CEEDO-TR-78-10) Avail NTIS HC A07/MF A01 CSCL 01/5

An investigation of a high-strength fast setting mixture of methyl methacrylate and dry aggregate was conducted. The resulting polymer-concrete (PC) was very strong, durable, and bonded excellently to concrete Tests were conducted to determine the variables affecting the polymerization time and strength of polymer-concrete Field tests were conducted to interstate highways and a major airport taxiway which demonstrated the feasibility of making rapid polymer-concrete repairs at a reasonable cost Laboratory tests of a 3-foot by 6-foot area repaired by PC and an individual PC slab under repeated loadings of simulated truck and aircraft traffic demonstrated the excellent strength and durability of the material A cost analysis found the cost of monomer to be approximately \$10/cubic foot for most repairs Author (GRA)

N70-13200/ Naval Surface Weapons Center, White Oak, Md IN-MOUCE EXPLORATORY DEAFTODMENT DUOGUUM ON MIGOOSTAIP ANTENNAS Final Report

J N McContile and L. M Black 28 Feb 1978 63 p refs (ZF61112001)

(AD-A058899. NSWC/WOL/TR-76-69) NTIS Avail HC A04/MF A01 CSCL 09/5

This report describes some of the basic forms of the microstrip patch antenna and gives a general theory of operation. It then goas into the derivation of a previously unpublished design procedure for the rectangular patch radiator. The computer aided design procedure is explained in detail Author (GRA) N70-19296/ Defence Research Establishment Ottawa (Ontario) Defence Electronics Section

Tracker Antenna Location Study J Glen Rumbold Jul 1978 117 p refs DREO-TN-78-4) (AD-A059026, MTIS **Avai** HC A08/MF A01 CSCL 17/9

This report details the antenna location study for the Tracker Aircraft refitment. Computer prediction of electromagnetic interference and antenna coupling in conjunction with antenna pattern measurements made on a scale model of the Tracker vielded suggested locations for the new antennas Author (GRA)

N79-13241∦ Ohio State Univ. Columbus Electroscience Lab

A MADDID LECHNIQUE LOU COMDINING THE MOMENT METHOD THEATMENT OF WINE ANTENNAS WITH THE GTO FOR CURVED SURFACES

Ernest P Ekelman Jr and Gary A Thiele Jul 1978 132 p refs

(Contract N00014-76-C-0573)

(AD-A058495 ESL-784372-5) Avail NTIS HC A07/MF A01 CSCL 09/5

The hybrid technique presented in this paper is a method for solving electromagnetic problems in which an antenna or other discontinuity is located on or near a conducting body, such as antennas on ships or aircraft. The technique solves these kinds of problems by properly analyzing the interaction between the antenna or scatterer and the conducting body The hybrid technique accomplishes this by casting the antenna structure in a moment method format then modifying that format to account for the effects of the conducting body via the geometrical theory of diffraction The technique extends the moment method to handle many problems that cannot be solved by GTD or the moment method alone. In general, arbitrary radiators located on or near canonical shapes or combinations thereof can be solved using the hybrid technique. Electromagnetic parameters for which the hybrid technique can solve include the near and far fields, current distributions, impedances and scattering data. In this paper wire antennas are analyzed to find their input impedance when they are located near perfectly-conducting circular cylinders The purpose of this paper is to present the technique and demonstrate some of its facility and its accuracy GRA

N79-13247# Air Force Academy Colo

PERFORMANCE OF GRAPHITE EPONY AS AN ANTENNA GROUND PLANE Final Report

John E Erickson and Oscar D Graham Aug 1978 63 p refs (AD-A058346 USAFA-TR-78-4) Avail NTIS HC A04/MF A01 CSCL 09/5

This final report describes work undertaken by members of the Department of Electrical Engineering at the USAF Academy Colorado for the Post Doctoral Program/Rome Air Development Center/Griffiss AFB, NY This effort involved a study of graphite epoxy composite material as an antenna ground plane at the frequencies of 370 and 837 MHz Five by five foot sheets of graphite epoxy were provided by the Composites Laboratory of the Air Force Flight Dynamics Laboratory at Wright-Patterson AFB Antenna impedance and antenna pattern measurements were made using these graphite epoxy sheets and also an identically sized sheet of aluminum These measurements were made with both monopole and dipole antennas and also with a UHF blade antenna from an F4 aircraft Results show that the 50 ply sheet of graphite epoxy behaves identically with an aluminum ground plane when used with a monopole or dipole receiving antenna at 370 and 837 MHz

Author (GRA)

N79-13010 Tennessee Univ , Knoxville A FINITE ELEMENT APPROACH TO THE PRODLEM OF SOUND PROPAGATION AND ATTENUATION IN JET ENGINE AIG INTAKES Ph.D Thools Ismail Abdelrahman Tag 1978 239 p Avail Univ Microfilms Order No 7823354

The general nonlinear three-dimensional equation for the acoustic velocity potential is derived by using a perturbation

technique. The nonlinear three-dimensional equation is then linearized and solved using a finite element algorithm based on Galerkin formulation for a harmonic time dependence. The solution is carried out in complex number notation for the acoustic velocity potential Sound pressure levels and acoustic velocities are calculated from post element solutions. A finite element computer program was developed. Exact solutions are compared with the finite element predictions for constant area duct geometries to assass the accuracy of the numerical technique. The finite element predictions are compared with experimental values for variable area ducts carrying high subsonic Mach number flows and subjected to plane waves and high order mode excitation

Dissart Ahetr

N70-12010\*# Bionetics Corp. Hampton, Va A VAUQUATORA STUDA OF THE SUBJECTIVE REGOODES TO MELICOPTER DLADE-SLAP NOISE Kevin P Shepherd Dec 1978 21 p refs (Contract NAS1-14970) (NASA-CR-158973) Avail NTIS HC A02/MF A01 CSCL

20A

The test stimuli recorded during a recent field study consisted of 16 sounds, each presented at 4 peak noise levels Two helicopters and a fixed-wing aircraft were used. The impulsive characteristics of one helicopter were varied by operating at different rotor speeds, whereas the other helicopter, the noise of which was dominated by the tail rotor, displayed little variation in blade-slap noise. Thirty-two subjects made noisiness judgments on a continuous, 11 point, numerical scale. Preliminary results indicate that proposed impulsiveness corrections provide no significant improvement in the noisiness predictive ability of Effective Perceived Noise Levels (EPNL) For equal EPNL, the two categories of helicopter stimuli, one of which was far more impulsive than the other showed no difference in judged noisiness Examination of the physical characteristics of the sounds presented in the laboratory highlighted the difficulty of reproducing acoustical signals with high-crest factors 66

N70-13020°# National Aeronautics and Space Administration Langley Research Center Hampton, Va

INITIAL RESULTS OF A POROUS PLUG MOZZLE FOR SUPERSONIC JET NOISE SUPPRESSION

Lucio Maestrello Nov 1978 21 p refs (NASA-TM-78802) Avail NTIS HC A02/MF A01 CSCL 20A As part of a continuing study of possible methods of jet noise reduction, some tests have been made on a porous plug type noise suppressor. Very little information exists on the aeroacoustic performance of jet nozzles having porous elements designed to eliminate the shock wave in the exhaust stream and by so doing to eliminate the shock associated noise and screech. Some initial results on the aeroacoustic performance of a model porous plug type jet noise suppressor are presented Included are shadowgraph pictures of the flow exhausting from the porous plug nozzle with the comparable acoustic far-field spectra and cross correlations which illustrate the benefits of the test device G Y

N70-13021\*# National Aeronautics and Space Administration Langley Research Center Hampton, Va

A THEORETICAL INVESTIGATION OF NOISE REDUCTION THROUGH THE CAUNDRICAL FUSELAGE OF A THIR. ENGINE, PROPELLER-DRIVEN AIRCRAFT

Rama B Bhat and John S Mixson Dec 1978 47 p refs

(NASA-TP-1325, L-12225) Avail NTIS HC A03/MF A01 CSCL 20A

Interior noise in the fuselage of a twin-engine, propeller-driven aircraft with two propellers rotating in opposite directions is studied analytically. The fuselage was modeled as a stiffened cylindrical shell with simply supported ends and the effects of stringers and frames were averaged over the shell surface. An approximate mathematical model of the propeller noise excitation was formulated which includes some of the propeller noise characteristics such as sweeping pressure waves around the sidewalls due to propeller rotation and the localized nature of the excitation

with the highest levels near the propeller plane Results are presented in the form of noise reduction which is the difference between the levels of external and interior noise. The influence of propeller noise characteristics on the noise reduction was studied. The results indicate that the sweep velocity of the excitation around the fuselage sidewalls is critical to noise reduction. G G

N79-13822# Toronto Univ (Ontario) Inst for Aerospace Studies

DIRECT CORRELATION OF NOISE AND FLOW OF A JET USING LASER DOPPLER

W G Richarz Jun 1978 112 p refs Sponsored in part by Natl Res Council of Canada (Grant AF-AFOSR-2808-75)

(UTIAS-230, CN-ISSN-0082-5255) Avail NTIS HC A06/MF A01

Cross-correlations and cross-spectral densities of the jet noise at 40 deg to the jet axis and the instantaneous turbulent jet flow self and shear source terms were measured at various source positions in the jet. Source distributions, inferred over slices of jet normal to the jet axis, were found to be strongly pear-shaped, rather than axisymmetric, with the small end of the pear pointing toward the observer. Self and shear noise spectra were constructed from the measured cross-spectral densities by a method consistent with the postulated self/shear noise formalism. The two spectra exhibit comparable amplitudes and virtually identical shapes but are displaced substantially in frequency Self and shear noise spectra extracted from far field jet noise intensities exhibit the same behavior. On the whole both sets of spectra, although derived from vastly different experimental procedures, are compatible ARH

#### N79-13861# Naval Ocean Systems Center, San Diego Calif MANUFACTURING TECHNOLOGY FOR FIBER OPTIC BUNDLE CABLING Technical Report, Dec 1975 - Feb 1978

G M Holma and R A Greenwell 10 Jul 1978 58 p (AD-A058954, NOSC/TR-274) Avail NTIS HC A04/MF A01 CSCL 20/6

A manufacturing process was developed for the cabling of bundle optical fibers for use on aircraft The process produces ruggedized optical fiber in large quantities, achieves production cost reduction, and meets the environmental requirements for military aircraft Specifications for the process are given

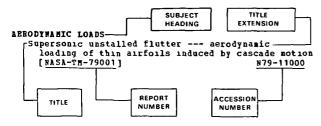
Author (GRA)

# SUBJECT INDEX

#### AERONAUTICAL ENGINEERING / A Continuing Bibliography (Suppl 107)

**MARCH 1979** 

## **Typical Subject Index Listing**



The title is used to provide a description of the subject matter. When the title is insufficiently descriptive of the document content a title extension is added separated from the title by three hyphens. The NASA or AIAA accession number is included in each entry to assist the user in locating the abstract in the abstract section of this supplement. If applicable, a report number is also included as an aid in identifying the document.

## Α

A-7 AIRCRAFT Boron/aluminum landing gear for Navy aircra	aft
A-7 aircraft nose wheel linkages [AD-A058888] ABSOBPTWITY	N79-13028
The use of sound absorbing walls to reduce interference in wind tunnels	dynamıc
ACCELERATION PROTECTION	N79-13062
Development of anti-G valves for high perfe aircraft	ormance
ACCIDENT PREVENTION	A79-14414
Preliminary design study of a tail rotor b jettison concept	lade
[AD-A059239] ACOUSTIC ATTENUATION	N79-13029
The use of sound absorbing walls to reduce interference in wind tunnels	dynamıc
ACOUSTO-OPTICS	N79-13062
Acousto-optic methods of character generation for	
aircraft laser displays	A79-15178
ACTUATOR DISKS Analysis of supersonic stall bending flutter in	
axial-flow compressor by actuator disk th [NASA-TP-1345]	heory N79-13003
ACTUATORS Development of a high temperature rotary ac	
for aircraft hydraulic systems	
[AD-A057931] Investigation of a low-cost servoactuator b	
[AD-A059188] Adaptive Control	N79-13059
High angle of attack flight control using stochastic model reference adaptive contr	rol A79-15020
Feedback controlled arrcraft sensitivity to parameter variations	
[AD-A057643] ADDRESSING	N79-12097
Development and evaluation of Selective Address Beacon (SAB) system	
[AD-A058457]	N79-13022
ADEESIVES Phosphorylated epoxy adhesives	
	N79-12042

ABROACOUSTICS Initial results of a porous plug nozzle for supersonic jet noise suppression [NASA-TN-78802] N79-13820 AERODYNAMIC BRAKES Aerodynamics and performance of a gliding parachute with landing brakes A79-14423 ABRODYNAMIC CHARACTERISTICS Aerodynamic field induced by a jet penetrating a cross flow at subsonic velocities [ONERA, TP NO. 1978-81] A79-139 Aerodynamic characteristics of combat aircraft at A79-13991 large angles of attack [DGLR PAPER 78-113] A79-14071 A low cost blade design for a Darrieus-type vertical-axis wind turbine A79-14291 Aerodynamics and performance of a gliding parachute with landing brakes X79-14423 Nonlinear steady and unsteady aerodynamics of wings and wing-body-combinations N79-12010 Comprehensive helicopter analysis: A state of the art review [NASA-TH-78539] N79-12019 Technical evaluation report on the Fluid Dynamics Panel Symposium on Unsteady Aerodynamics [AGARD-AR-128] N79-12028 Aerodynamic characteristics of forebody and nose strakes based on P-16 wind tunnel test experience. Volume 2: Data base [NASA-CR-158922] N79-12066 Effects of thickness on the aerodynamic characteristics of an initial low-speed family of airfoils for general aviation applications [NASA-TH-I-72843] N79-1 Effects of wing leading-edge flap deflections on N79-13000 subsonic longitudinal aerodynamic characteristics of a wing-fuselage configuration with a 44 deg swept wing [NASA-TP-1351] 879-13002 Flight comparison of the transonic agility of the F-111A airplane and the F-111 supercritical wing airplane [NASA-TP-1368] N79-13056 ABRODYNAMIC COBPFICIENTS Aircraft aerodynamic coefficient estimation 179-14974 ABBODYNAMIC CONFIGURATIONS Calculation of the flow with separation for airfoils and multi-element airfoil systems placed in proximity of the ground or in closed tunnels 13295 Optimization of body shape at small Reynolds numbers --- in Stokes flow A79-13944 Free wing assembly for an aircraft [NASA-CASE-PRC-10092-1] 179-12061 Design charts and boundaries for identifying departure resistant fighter configurations [AD-A058043] N79-12073 Peasibility design study for scale model of ZPG-I airship [AD-A058624] N79-13015 ABRODYNAMIC DRAG The high-lift characteristics in the case of the V-wing concept [DGLR PAPER 78-114] 179-14072 ABBODYNAMIC FORCES Aerodynamic forces in finite wings in oscillatory flow - An experimental study A79-13980

#### AERODYNAMIC INTERFERENCE

An experimental study of the dynamic forces acting on an aerofoil N79-12000 Investigation of steady and fluctuating pressures associated with the transonic buffeting and wing rock of a one-seventh scale model of the P-5A aircraft [NASA-CR-3061] N79-13004 AERODYNAMIC INTERPERENCE The use of sound absorbing walls to reduce dynamic interference in wind tunnels N79-13062 AFRODYNAMIC LOADS Positive tail loads for minimum induced drag of subsonic aircraft A79-16494 Compressible viscous flowfields and airframe forces induced by two-dimensional lift jets in ground effect [AD-A059231] N79-12022 Investigation of steady and fluctuating pressures associated with the transonic buffeting and wing rock of a one-seventh scale model of the F-5A aircraft [NASA-CR-3061] ABRODYNAMIC STABILITY N79+13004 Parametric investigation of vertical canards at large incidence angles [DGLR PAPER 78-112] Determination of the dynamic derivatives of 179-14070 lengthwise and side movement with the mobile oscillating derivative balance and systematic studies of the influence of several parameters on the results --- in low speed wind tunnel testing A79-14073 [DGLR PAPER 78-115] Optimizing linear flight vehicle stabilization systems with orthogonal filters A79-14871 An experimental study of the dynamic forces acting on an aerofoll N79-12000 Stabilization techniques for improved response of the F-15 aircraft [AD-A058514] N79-13060 ABBOBLASTICITY Resource conservation through airborne electronics A79-13079 The implementation and practical verification of a superposition method for the solution of elastic crack problems A79-15769 Wind tunnel tests of a blade subjected to midchord torsional oscillation at high subsonic stall flutter conditions [NASA-TM-78998] N79-12016 The aeroelastic analysis of a two-dimensional airfoil in transonic flow FAD-A0575051 N79-12023 ABBONAUTICAL ENGINEERING Assembly and repair of aircraft engine parts using pulsed MAG lasers A79-15205 Technical problems encountered with the LALA-1 flying laboratory [NASA-TM-75585] N79-12062 ABBOSPACE ENGINEERING Reliability and quality in aeronautics and astronautics; Meeting, Hanover, West Germany, April 27, 28, 1978, Reports 179-16576 ABROSPACE VEHICLES A minimum weight analysis of aerospace vehicle recovery systems [AD-A058025] N79-12072 AFTERBURBING Characteristics of a turbojet bypass engine with afterburner during oxygen supply to the afterburner A79-16808 Measurements and predictions of flyover and static noise of a TF30 afterburning turbofan engine [NASA-TP-1372] N79-1304 N79-13045 AGING (MATERIALS) Interaction of policy and stochastic effects in an Air Force reparable item process: A model of aircraft engine aging and removal over time N79-12082

#### SUBJECT INDEX

AIR COOLING Experimental study of the gasdynamic characteristics of a nozzle guide vane row with air ejection onto the vane surface A79-16787 AIR PLOW AB-1G helicopter main rotor flow survey [AD-A057443] Comparison of calculated and N79-12078 altitude-facility-measured thrust and airflow of two prototype P100 turbofan engines [NASA-TP-1373] N79-1304 N79-13044 AIR INTAKES A finite element approach to the problem of sound propagation and attenuation in jet engine air intakes N79-13818 AIR LAUBCHING An air launched test vehicle for ejection seat parachutes A79-14430 AIR NAVIGATION International Conference on Electronic iternational Conference of Electronic Navigational Aid Systems for Aircraft, Paris, France, November 14-18, 1977, Proceedings A79-13227 A simple integrated navigation system on VOR-DME basis A79-13242 Loran-C as an international and to navigation A79-13243 Implementation of the Omega system for air navigation A79-13244 Design of a spread-spectrum navigation receiver /Navstar/ A79-13248 Onboard navigation and flight control integrated system architecture A79-13251 Flight and navigation instruments for general aviation A79-13254 Integrated communication, navigation and identification in the 1980's and beyond using low duty distributed time-frequency-phase code technology --- for aircraft, missiles, and other mobile platforms A79-13266 Integrated navigation, traffic control, collision avoidance and communication system - SINTAC-C2 A79-13267 Sea-air rescue and offshore aerial navigation using Loran C A79-13270 Pail-soft output stage for navigation transmitters --- reliability design for TACAN equipment 179-13271 The AN/ARN-132 Navstar navigator A79-13276 Multifunctional potentials of present-day radio navigation systems 179-13277 Distributed time division multiple access /DTDMA/ - An advanced communication technique with application to CCC and integrated CNI ---Command, Control, Communication and integrated Communication, Navigation, Identification A79-13367 GPS receiver operation 179-14189 GPS Phase I user equipment field tests A79-14193 JTIDS modular design to use SAW devices --- Joint Tactical Information Distribution System for aircraft communications A79-14247 Application of a north seeking heading and attitude reference for the autonomous navigation of helicopters A79-14668 Designing-in reliability - A new approach --- for F-18 Inertial Navigation System x79-15369 Aeronautical aspects of the DOT National Plan for Navigation A79-16158 Helicopter navigation goals 179-16160

#### AIRCRAFT COMMUNICATION

Navigational systems requirements via collision risk model --- for aircraft 179-16171 Airlines long-range navigation assessment 179-16176 Inertial technology and reliability --- for navigation systems 179-16584 Operational requirements for flight control and navigation systems for short haul transport aircraft [NASA-CR-1522081 N79-12054 AIR POLLUTION Air pollution from aircraft operations at San Jose Bunicipal Airport, California
[NASA-TH-78506]
Nitrogen oxide air pollution. N79-12585 Part 3: Atmospheric chemistry. A bibliography with abstracts [NTIS/PS-78/0973/4] N79-12593 AIR OUALITY The integration of airport planning and environmental assessment - A focus on air quality analysis A79-16092 AIR TO AIR BISSILES Application of an extended Kalman filter to an advanced fire control system A79-15018 AIR TRAPPIC Operational requirements for flight control and navigation systems for short haul transport alrcraft [NASA-CR-152208] N79-12054 AIR TRAPPIC CONTROL Resource conservation through air traffic control A79-13080 Adaptation of electronic and systems to the requirements of air traffic controllers A79-13232 Theory and experiments on precision L band DME --for use with MLS in ATC A79-13241 Considerations on the airborne use of DME interrogators or SSR transponders for ground-derived landing and surveillance systems Å79-13247 FAA's development program for Aircraft Separation Assurance /ASA/ A79-13257 Collision avoidance in an integrated system. I -Advantages of the capability A79-13258 Collision avoidance in the integrated system. II -Characteristics A79-13259 The AGDLS - A multipurpose system for in-flight evaluation of new ATC techniques --- Air Ground Data Link System A79-13264 Integrated navigation, traffic control, collision avoidance and communication system - SINTAC-C2 A79-13267 The wake Vortex Advisory System --- used for safe aircraft landing A79-13268 Electronically scanned Tacan antenna A79-13272 Bultifunctional potentials of present-day radio navigation systems 179-13277 MILECS - An integrated navigation and air traffic control system for the future needs of international aviation A79-14086 [DGLE PAPER 78-136] A relative motion analysis of horizontal collision avoidance A79-14410 Performance evaluation of the experimental BCAS /Beacon Collision Avoidance System/ A79-14412 Automated OMEGA/VLF monitoring and forecasting for air traffic safety enhancement - A progress report A79-16164 Evolution of area navigation in the air traffic control system A79-16172

Engineering and development program plan: Central flow control system [AD-A058549] N79-12056 ATC accommodation of fuel conservative turbojet operations [AD-A059050] 979-12089 Development and evaluation of Selective Address Beacon (SAB) system [AD-A058457] N79-13022 AIR TRAPPIC CONTROLLERS (PERSONNEL) Adaptation of electronic aid systems to the requirements of air traffic controllers 13232 AIR TRANSPORTATION The evolving air transport avionics 179-13084 Alternate aircraft fuels prospects and operational implications A79-14138 AIRBORNE BOUIPEENT Vertex-guality monitoring system A79-15085 Operational influence on avionics reliability A79-15385 RPH - A recent real life case history ---Reliability Planning and Management test program for airborne surveillance radar A79-15391 Infrared resolution target system A79-16550 AIRBORNE SUBVETLLANCE BADAR Considerations on the airborne use of DME interrogators or SSR transponders for ground-derived landing and surveillance systems A79-13247 AIRBORNE/SPACEBORNE COMPUTERS New-generation Tacan equipment 179-13269 Optimal control of helicopter longitudinal motion on the basis of an operational algorithm 179-14873 Information distribution in distributed microprocessor based flight control systems 179-14978 AIRCEAPT ACCIDENT INVESTIGATION Microcomputer based flight data recorder/monitor with solid state memory [AD-A057990] N79-12750 AIRCEAFT ACCIDENTS An economical approach to an accident information retrieval system /AIRS/ A79-14419 Clear air turbulence accidents A79-14439 ATRCRAPT ANTENNAS In-house exploratory development program on microstrip antennas [AD-A058899] 879-13233 A hybrid technique for combining the moment method treatment of wire antennas with the GTD for curved surfaces [AD-A058495] N79-1324 Performance of graphite epoxy as an antenna ground N79-13241 plane [AD-A058346] AIRCENPT APPROACE SPACING N79-13247 FAM's development program for Aircraft Separation Assurance /ASA/ 179-13257 The wake Vortex Advisory System --- used for safe aircraft landing A79-13268 AIRCRAFT BRAKES Friction and wear of carbon-graphite materials for high-energy brakes A79-16679 AIRCEAPT CARRIERS Testing the F-18 at the US Naval Air Test Center [AD-A058036] N79-1 N79-12076 AIRCRAPT COMMUNICATION ARINC Communications Addressing and Reporting System /ACARS/ - The data link that got implemented and why A79-13082 Ground-air and air-ground communications links -Voice and data link in different systems A79-13234

## AIRCRAFT COMPARTMENTS

SUBJECT INDEX

Collision avoidance in an integrated system. I -Advantages of the capability A79-13258 The AGDLS - A multipurpose system for in-flight evaluation of new ATC techniques --- Air Ground Data Link System A79-13264 Expansion of the 960 to 1 215 MHz band use -Aspects, achievements, goals --- for integrated aircraft communication, navigation and identification systems A79-13265 Integrated communication, navigation and identification in the 1980's and beyond using low duty distributed time-frequency-phase code technology --- for aircraft, missiles, and other mobile platforms A79-13266 Integrated navigation, traffic control, collision avoidance and communication system - SINTAC-C2 A79-13267 Spread spectrum modulation. II - Characteristics A79-13275 Distributed time division multiple access /DTDMA/ - An advanced communication technique with application to CCC and integrated CNI ---Command, Control, Communication and integrated Communication, Navigation, Identification 179-13367 JTIDS modular design to use SAW devices --- Joint Tactical Information Distribution System for aircraft communications 14247 Bearing errors in the VHF omnirange due to scattering from wires --- in aircraft receiver A79-15460 A technical update on satellites for aircraft communication and surveillance A79-16169 AIRCRAFT COMPARTMENTS Douglas Aircraft cabin fire tests N79-12031 Fire testing in the Boeing 707 cabin section N79-12032 Development of aircraft lavatory compartments with improved fire resistance characteristics N79-12041 Development of fire-resistant, low smoke generating, thermally stable end items for aircraft and spacecraft N79-12043 Dayton aircraft cabin fire model validation, phase 1 fAD-A0585471 N79-12050 [AD-A058547] Technical evaluation report on the Specialists' Meeting of the Plight Mechanics Panel on Piloted Aircraft Environment Simulation Techniques [AGARD-AR-126] N79-12080 Development of aircraft lavatory compartments with improved fire resistance characteristics, phase 1: Fire containment test of a wide body aircraft lavatory module [NASA-CR-152074] N79-12151 AIRCRAFT CONFIGURATIONS Parametric investigation of vertical canards at large incidence angles [DGLR PAPER 78-112] A79-14070 Design charts and boundaries for identifying departure resistant fighter configurations [AD-A058043] N79-12073 Feedback controlled aircraft sensitivity to parameter variations [AD-A057643] N79-12097 AIRCRAFT CONSTRUCTION MATERIALS Lightning protection from aircraft A79-14105 Basic problem of controlling non-Newtonian fluid flow in roll clearance --- roll forming of aircraft plastics 179-14858 Composite materials in helicopters A79-16514 Study to develop improved fire resistant aircraft passenger seat materials, phase 2 [NASA-CR-152184] N79-12048 AIRCRAFT CONTROL Man-machine interface --- aircraft control and displays A79-13250

Onboard navigation and flight control integrated system architecture 179-13251 Considerations on the design of warning systems --- for aircraft flight malfunctioning A79-13252 Study of the integration of active control elements in the high lift system of a transport aircraft into maneuver control, gust-load control, and direct control of lift [DGLR PAPER 78-111] A79-14069 Analytic design of airplane automatic pitch controller 179-14863 An information matrix approach for aircraft parameter-insensitive control --- for C-5A wing loading alleviation 179-14977 Information distribution in distributed microprocessor based flight control systems A79-14978 Comparative study between two different active flutter suppression systems A79-16495 AIRCRAFT DESIGN Pilot's view of the evolving air transport A79-13085 A systematic procedure for generating useful conformal mappings --- application to transonic aerodynamics A79-13664 Study of the integration of active control elements in the high lift system of a transport aircraft into maneuver control, gust-load control, and direct control of lift [DGLE PAPER 78-111] A79-14069 The high-lift characteristics in the case of the V-wing concept [DGLR PAPER 78-114] 179-14072 Engine requirements for the next generation of fighter aircraft A79-14077 **FDGLR PAPER 78-1241** Design of the TKF system in relation to experience with the CCV-P104 program and functional redundancy --- digital flight control systems for tactical fighter aircraft [DGLR PAPER 78-139] A79-A79-14088 Technology for aircraft energy efficiency 179-14136 Very large aircraft - Technology and operational implications A79-14137 New aircraft technology and its impact on the airport - An airline viewpoint A79-14143 Unmanned flight vehicle design parameter selection --- control configured optimization 179-14859 Optimization of high-aspect-ratio multiweb wing structure A79-14876 Aircraft aerodynamic coefficient estimation A79-14974 Designing-in reliability - A new approach --- for F-18 Inertial Navigation System A79-15369 The F/A-18 challenge - Readiness and low total cost A79-15402 Development of an environmental design and test guide for Army rotary-wing aircraft A79-16078 Analytical designing of complex systems. II -for allcraft A79-16794 Overview of FIREMEN program at Ames Research Center N79-12040 Fire resistant aircraft seat materials N79-12044 Pabrics for fire resistant passenger seats in aircraft N79-12045 The M-15-aircraft (samolot M-15) [ NASA-TM-75586 ] N79-12063

## AIRCRAFT INSTRUMENTS

179-15178

Vehicle Design Evaluation Program (VDEP). A Computer program for weight sizing, economic, performance and mission analysis of fuel-conservative aircraft, multibodied aircraft and large cargo aircraft using both JP and alternative fuels [NASA-CR-145070] x79-13026 Energy conservation aircraft design and Operational procedures 879-13200 ATRCRAPT DETECTION Integrated communication, navigation and identification in the 1980's and beyond using low duty distributed time-frequency-phase code technology --- for aircraft, missiles, and other mobile platforms A79-13266 JTIDS modular design to use SAW devices --- Joint Tactical Information Distribution System for alrcraft communications A79-14247 Multiple laser tracker operations A79-15156 ATECRAPT ENGINES A probability estimate of the long-term strength of aviation gas-turbine rotor blades A79-13955 Engine requirements for the next generation of fighter aircraft [DGLR PAPER 78-124] A New technologies as basis for development of A79-14077 propulsion systems for future fighter aircraft [DGLR PAPER 78-125] A79-1 A79-14078 Propulsion concepts for future fighter arrcraft [DGLR PAPER 78-126] A79-140 Assembly and repair of arrcraft engine parts using pulsed TAG lasers A79-14079 179-15205 Applications of DS composites in aircraft gas turbines --- directional solidification A79-16512 Laser aircraft propulsion A79-16618 Laser-powered aircraft and rocket systems with laser energy relay units 179-16619 Parametric method for diagnosing the state of aircraft engines on the basis of limited 1hformation 179-16781 Operation of long-service-life gas-turbine engines as a function of the technical state A79-16806 Interaction of policy and stochastic effects in an Air Porce reparable item process: A model of aircraft engine aging and removal over time N79-12082 Energy efficient engine preliminary design and integration study [NASA-CR-135396] N79-12084 Airplane responsive engine selection (ARES). Volume 1: ARES user guide [AD-A057392] N79-12090 Variable geometry torgue converter [AD-A058603] N79-1309 Advanced fault detection and isolation methods for N79-13051 aircraft turbine engines [AD-A058891] N79-13053 Alrcraft Engine Future Fuels and Energy Conservation FAGARD-LS-961 N79-13192 Future fuels for aviation N79-13193 The role of fundamental combustion in the future aviation fuels program --- carbon formation in gas turbine primary zones N79-13195 Impact of future fuel properties on aircraft engines and fuel systems N79-13197 Engine component improvement and performance Tetention N79-13198 Low energy consumption engines 879-13199 AIRCRAFT BOUIPHENT PAN's development program for Aircraft Separation Assurance /ASA/ A79-13257

Collision avoidance in the integrated system. II -Characteristics **1**79-13259 The AN/AEN-132 Navstar navigator 179-13276 Fundamentals of the electrical equipment of flight vehicles. Parts 1 & 2 --- Russian book A79-13975 Performance evaluation of the experimental BCAS /Beacon Collision Avoidance System/ 179-14412 Multifunction Inertial Reference Assembly Technology (MIRAT) simulation development, configuration evaluation, and test plan development [AD-A057324] 879-12057 Aircraft cable parameter study [AD-A058267] N79-12077 Composite gimbal materials study [AD-A059089] N79-13083 Manufacturing technology for fiber optic bundle cabling --- electric cables for aircraft [AD-A058954] N79-N79-13861 AIRCRAFT FUEL SYSTEMS Development of a blast simulator for testing simulated aircraft fuel tanks [AD-A058816] N79-13034 AIRCRAFT FUELS Impact of fuel availability and other cost trends on air carrier operations A79-13077 Impact of fuel availability and other cost trends on general aviation A79-13078 Alternate aircraft fuels prospects and operational 1mplications A79-14138 Oxidation of hydrazine in aqueous solutions [ AD-A058239 ] x79-12242 Analytical evaluation of the impact of broad specification fuels on high bypass turbofan engine combustors [NASA-CR-159454] N79-13050 AIRCRAFT GUIDANCE Spread spectrum modulation. I - Benefit resulting from application to an integrated system A79-13274 Impact of new navigation methods on flight guidance in the terminal maneuvering area [DGLR PAPER 78-135] A79-14085 Navigation systems for USAF aircraft through the year 2000 179-16159 Helicopter navigation goals A79-16160 Evolution of area navigation in the air traffic control system A79-16172 ATECRAFT HAZARDS Air pollution from aircraft operations at San Jose Municipal Airport, California [NASA-TH-78506] N79-12585 AIRCRAFT INDUSTRY MBB helicopters for the army A79-16238 ATECRAFT INSTRUMENTS Better utilization of SAR dynamic range airborne display capacity improvement A79-13200 Man-machine interface --- aircraft control and displays **∆79-13250** Cat III landing operations at Air Inter --instrument landing system A79-13260 System for confirming ILS or MLS for Cat III type landing without decision height A79-13262 New-generation Tacan equipment A79-13269 The effectiveness of pilot warning instruments -An engineering model based upon flight test data 179-14411 Preventing helicopter mid-air collisions with the proximity warning device 179-14413 Acousto-optic methods of character generation for aircraft laser displays

## AIRCRAFT LANDING

SUBJECT INDEX

Cockpit displays for advanced navigation - Circa 2000 A79-16174 Integrated computer-display system for modern anti-tank/combat helicopters 179-16233 AIRCRAFT LANDING Considerations on the airborne use of DME interrogators or SSR transponders for ground-derived landing and surveillance systems Ā79-13247 Cat III landing operations at Air Inter --instrument landing system A79-13260 System for confirming ILS or MLS for Cat III type landing without decision height A79-13262 MLS in the United States --- using Time Reference Scanning Beam for aircraft landing A79-13263 Development of a microwave multilateration system for VTOL landing guidance A79-13273 Optimal control of helicopter longitudinal motion on the basis of an operational algorithm A79-14873 Integration of air cushion landing system technology into the JINDIVIK remotely piloted vehicle [AD-A058004] N79-12075 Lift performance indicator system feasibility study [AD-A059238] N79-12079 AIRCRAFT MAINTENANCE Tacan RIW program --- Reliability Improvement Warranty for avionics A79-15359 RIW data collection and reporting method --Reliability Improved Warranty for military aircraft A79-15360 The F/A-18 challenge - Readiness and low total cost A79-15402 Cost and operational effectiveness of R&M 1mprovements A79-15403 Maintainability by design --- turboshaft engine management A79-15410 Early identification of high-maintenance helicopters A79-15411 Fibre composite reinforcement of cracked aircraft structures A79-15540 Lynx reliability and maintainability design and military service experience --- helicopter performance A79-16242 Corrosion tracking and prediction for C-141Å aircraft maintenance scheduling [AD-A057984] N79-12002 Non-destructive evaluation systems for the naval aviation maintenance environment technology assessment [AD-A058146] N79-12003 AIRCRAFT HANBUVERS The air combat maneuvering range /ACMR/, a new approach to aircrew training A79-13220 Aerodynamic characteristics of combat aircraft at large angles of attack [DGLR PAPER 78-113] ACMR/I system --- Air Combat Haneuvering A79-14071 Range/Instrumentation A79-14233 A relative motion analysis of horizontal collision avoidance A79-14410 High angle of attack flight control using stochastic model reference adaptive control A79-15020 AIRCRAFT HODELS Enclosure fire modeling N79-12046 Tracker antenna location study [AD-A059026] N79-13235 AIRCRAPT NOISE Bffect of forward speed on noise emission and thrust of small aircraft propellers [DGLE PAPER 78-127] A79-14080

California airport monitor noise data 179-15559 Research on helicopter rotor noise [AD-A058388] N79-13054 Initial results of a porous plug nozzle for supersonic jet noise suppression [NASA-TH-78802] N79-13820 AIRCRAFT PARTS Aircraft manufacturing quality assurance A79-14868 Wear of seal materials used in aircraft propulsion systems [NASA-TM-79003] N79-12204 AIRCRAFT PERFORMANCE Airplane takeoff from unpaved airdromes A79-14874 Technical problems encountered with the LALA-1 flying laboratory [NASA-TH-75585] N79-N79-12062 AIRCRÀPT BBLIABILITY Time-dependent failure rates for jet aircraft A79-15379 The F/A-18 challenge - Readiness and low total cost A79-15402 Cost and operational effectiveness of R&M 1mprovements A79-15403 Cost effective improvement of the timeless C-130 Hercules airlifter A79-15404 Aircraft structural reliability prediction based on dynamic loads and ultimate strength test data A79-16111 Lynx reliability and maintainability design and military service experience --- helicopter performance A79-16242 Reliability of aircraft structures A79-16583 Application of the fault tree in fault testing and design improvement --- of aircraft components A79-16585 Reliability improvement program --- for military aircraft electronic components A79-16591 Preliminary airworthiness evaluation EH-1H helicopter quick fix, phase 1A [AD-A058785] N79-13027 AIRCRAPT SAPETY PAA's development program for Aircraft Separation Assurance /ASA/ A79-13257 Collision avoidance in the integrated system. II -Characteristics A79-13259 Lightning protection from aircraft A79-14105 SAFE Association, Annual Symposium, 15th, Las Vegas, Nev., December 5-8, 1977, Proceedings A79-14401 A systemized approach to helicopter safety A79-14418 A system for survival --- passenger aircraft escape systems utilizing pyrotechnics 179-14426 Clear air turbulence accidents A79-14439 Analysis of the economic benefits of utility helicopter safety design features A79-15373 Economics of commercial aviation safety A79-15374 Time-dependent failure rates for jet aircraft A79-15379 Improvement of safety for helicopter crews 179-16243 Reliability of aircraft structures A79-16583 Conference on Fire Resistant Materials (FIRBMEN): A compilation of presentations and papers [NASA-TH-78523] N79-12029 Douglas Aircraft cabin fire tests N79-12031 Engineering and development program plan: Allccraft safety [AD-A058546] N79-12049 Dayton arcraft cabin fire model validation, phase 1 [AD-A058547] N79-12050

A statistical analysis of selected human factors involved in aviation safety [AD-A059284] N79-12052 Investigation of the feasibility of using the discrete address beacon system data link for non-ATC communications [AD-A058453] N79-13023 AIRCEAPT STABILITY Automatic stabilization of helicopters --- Russian hook x79-14550 Airplane wing self-oscillatory bending-torsion vibrations A79-14865 An analysis of the stability of an aircraft equipped with an air cushion recovery system [AD-A057434] N79-12098 AIRCRAFT STRUCTURES Fibre composite reinforcement of cracked aircraft structures 179-15540 Pinite element analysis of fatigue crack growth in aircraft components 279-15794 Reliability of aircraft structures A79-16583 Waterborne coatings for aircraft [AD-A057783] AIRCRAFT SURVIVABILITY ₩79-12226 Development of the UH-60A helicopter A79-16239 Improvement of safety for helicopter crews A79-16243 AIRCRAFT WAKES The wake Vortex Advisory System --- used for safe aircraft landing A79-13268 Experimental investigation of wing fin configurations for alleviation of vortex wakes of aircraft [NASA-TH-785201 N79-12018 AIRPOIL PROPILES Calculation of the flow with separation for airfoils and multi-element airfoil systems placed in provinity of the ground or in closed tunnels A79-13295 A systematic procedure for generating useful conformal mappings --- application to transonic aerodynamics A79-13664 Optimization of body shape at small Reynolds numbers -- in Stokes flow A79-13944 Oscillating airfoils. II - Newtonian flow theory and application to power-law bodies in hypersonic flow A79-13976 Optimum two dimensional wings in supersonic flows 179-14200 A low cost blade design for a Darrieus-type vertical-axis wind turbine 179-14291 Influence of the pitch/chord ratio of a subsonic cascade of turbine blades A79-16792 AIRFOILS The aeroelastic analysis of a two-dimensional airfoil in transonic flow [AD-A057505] N79-12023 Computer-aided analysis and design of the shape rolling process for producing turbine engine airfoils [NASA-CR-159445] N79-12087 Effects of thickness on the aerodynamic characteristics of an initial low-speed family of airfoils for general aviation applications [NASA-TH-I-72843] N79-N79-13000 Analysis of a theoretically optimized transonic airfoil [ NASA-CR-30651 N79-13001 AIRPRANE MATERIALS Finite element analysis of fatigue crack growth in aircraft components A79-15794 ATRFRAMES Compressible viscous flowfields and airframe forces induced by two-dimensional lift jets in ground effect [ AD-A059231 ] 879-12022 Local buckling and crippling of I, Z and channel section struts [ ESDU-78020] N79-12060 Engine/airframe/drive train dynamic interface documentation FAD-A058197] ¥79-12094 AIRLINE OPERATIONS Impact of fuel availability and other cost trends on air carrier operations 179-13077 Resource conservation through air traffic control A79-13080 New technologies for transport aircraft -Expectations and hopes of the air transportation industry [DGLR PAPER 78-099] A79-14061 Meeting airport ground access demands for the 1980's at Los Angeles International Airport 379-14139 New aircraft technology and its impact on the airport ~ An airline viewpoint A79-14143 Economics of commercial aviation safety A79-15374 GPS for civil aviation - A new approach to improved civil air operations --- Global Positioning System 179-16166 Airlines long-range navigation assessment 179-16176 AIRPORT PLANNING Meeting airport ground access demands for the 1980's at Los Angeles International Airport A79-14139 An overview of airfield pavement design 179-14140 The integration of airport planning and environmental assessment - A focus on air quality analysis 179-16092 AIRPORTS New aircraft technology and its impact on the airport ~ An airline viewpoint A79-14143 California airport monitor noise data A79-15559 Airport improvement task force delay study: Data collection, reduction and analysis [AD-A056201] N79-12099 Air pollution from aircraft operations at San Jose Municipal Airport, California [ NASA-TH-78506 ] N79-12585 ATRSHIPS Peasibility design study for scale model of ZPG-X alrship [AD-A058624] N79-13015 AIRSPÀCE FAM's development program for Aircraft Separation Assurance /ASA/ A79-13257 Evolution of area navigation in the air traffic control system A79-16172 ALGORITHMS Optimal control of helicopter longitudinal motion on the basis of an operational algorithm A79-14873 ALL-WEATEBE AIR NAVIGATION Instantion of thermal or residual-light TV images on head-up displays for night or all-weather operations --- for military helicopters A79-16240 Analysis of the projected operational effectiveness of developmental weapon control avionics hardware [AD-A058555] N79-13040 ALL-WEATHER LANDING SYSTEMS Coupling of ILS and inertial data in all weather approach and landing operations x79-13261

.

## ALPHANUMBRIC CHARACTERS

ALPHANUMBRIC CHARACTERS Acousto-optic methods of character generation for aircraft laser displays A79-15178 ALTIMETERS A miniature air sonar altimeter --- for remotely piloted terrain following aircraft A79-14613 ALUMINUM ALLOYS Comparison of engineering properties of 7050-T7E73 and 7075-T6510 extrusions for potential P-3 applications [AD-A058002] N79-12207 A-7 alucraft nose wheel linkages [AD-A058888] N79-13 ANBCHOIC CHAMBERS N79-13028 Boeing's noise technology facilities A79-15569 ANGLE OF ATTACK Aerodynamic characteristics of combat aircraft at large angles of attack [DGLR PAPEB 78-113] High angle of attack flight control using 179-14071 stochastic model reference adaptive control A79-15020 Canard-body-tail missile test at angles of attack to 50 deg in the Ames 11-foot transonic wind tunnel [NASA-TM-78441] N79-12021 ANGULAR DISTRIBUTION Determination of the deflection angle of a jet impinging on a deflector with an end plate --for thrust reversers 179-16789 ANTENNA ARRAYS VOR - Its past, present, and future A79-16161 ANTENNA DESIGN Electronically scanned Tacan antenna A79-13272 ANTITANK MISSILBS Why the ALAT chose the 'Gazelle/Hot' /SA-342 M/ as antitank helicopter A79-16976 AOUBOUS SOLUTIONS Comparative nozzle study for applying aqueous film forming foam on large-scale fires [AD-A058562] N79-13064 AREA NAVIGATION Can low-cost VOR and Omega receivers suffice for RNAV - A new computer-based navigation technique 179-16165 Evolution of area navigation in the air traffic control system A79-16172 ARMED FORCES (UNITED STATES) Interaction of policy and stochastic effects in an Air Force reparable item process: A model of aircraft engine aging and removal over time N79-12082 ATMOSPHERIC CHEMISTRY Nitrogen oxide air pollution. Part 3: Atmospheric chemistry. A bibliography with abstracts [NTIS/PS-78/0973/4] N79-12593 ATHOSPHERIC TURBULENCE Experimental clean combustor program: Phase 3: Turbulence measurement addendum [NASA-CR-135422] N79-N79-12088 ATOMIZING Ignition/stabilization/atomization - Alternative fuels in gas turbine combustors A79-12982 ATTACK AIRCRAFT Development of a high temperature rotary actuator for aircraft hydraulic systems [AD-A057931] N79-120 N79-12070 Analysis of the projected operational effectiveness of developmental weapon control avionics hardware [AD-A058555] N79-13040 ATTITUDE INDICATORS Application of a north seeking heading and attitude reference for the autonomous navigation of helicopters 179-14668

#### SUBJECT INDEX

AUGNENTATION An experimental investigation of turbojet	+06+
cell augmentors	
[AD-A057903] Automata Theory	N79-12101
Analytic design of airplane automatic pitc controller	h
AUTOMATIC CONTROL	179-14863
Optimal control of helicopter longitudinal on the basis of an operational algorithm	
General principles of automatic video trac - Area trackers	A79-14873
Automated OMEGA/VLP monitoring and forecas air traffic safety enhancement - A progr	
AUTOMATIC FLIGHT CONTROL Automatic stabilization of helicopters book	Russian
	A79-14550
Analytic design of airplane automatic pitc controller	n A79-14863
A nonlinear trajectory command generator f digital flight-control system	
[NASA-TP-1221] AUTOMATIC LANDING CONTROL	N79-13057
Flight control safety - A total systems ap	proach A79-15371
AUTOMATIC PILOTS Automatic stabilization of helicopters	
book	A79-14550
AUTONATIC TEST EQUIPMENT	
Automatic resonance condition maintenance multipoint flight vehicle vibration exci	
CITS - Tomorrow's test system today Ce Integrated Test System for B-1 avionics	ntral
Shop test success is a function of the air system design in F-16 avionics	
Digital integrated test system improves te of avionics	A79-16432 stability
Adjustment diagnostics for gas turbine eng controls	<b>A79-16436</b> ine
Operator and technician tasks for the head	A79-16439
display test set and versatile avionics test /VAST/	
AUXILIARY POWER SOURCES	A79-16446
Variable geometry torque converter [AD-A058603]	N79-13051
AVIONICS Resource conservation through airborne ele	
Technological advancements in general avia	A79-13079
	13083
The evolving air transport avionics	A79-13084
Fundamentals of the electrical equipment o vehicles. Parts 1 & 2 Russian book	
Tacan BIW program Reliability Improvem Warranty for avionics	
Operational influence on avionics reliabil	
Cockpit displays for advanced navigation - 2000	A79-15385 Circa
Integrated computer-display system for mod- anti-tank/combat helicopters	A79-16174 ern
Chief features of future helicopter avionic	A79-16233
Presentation of thermal or residual-light images on head-up displays for night or	A79-16238
all-weather operations for military helicopters	
<b>•</b>	A79-16240

13151

CITS - Tomorrow's test system today --- Central Integrated Test System for B-1 avionics A79-16431 Shop test success is a function of the airborne system design --- in F-16 avionics 179-16432 Digital integrated test system improves testability -- of avionics A79-16436 The challenge of new technology for avionics testing U.S. Air Force assessment A79-16443 Operator and technician tasks for the heads-up display test set and versatile avionics shop test /VAST/ A79-16446 Reliability improvement program --- for military aircraft electronic components A79-16591 Basic avionics module design for general aviation aircraft [NASA-CR-158953] N79-12081 Report on Modular Avionic Packaging (MAP) industry briefing and response [AD-A059193] N79-13039 LAD-AU39133, Analysis of the projected operational effectiveness of developmental weapon control avionics hardware [AD-A058555] N79-13040 AXIAL PLON Measurements of inlet flow distortions in an axial flow fan (6 and 9 blade rotor) [NASA-CR-157842] N79-13009 A new blade element method for calculating the performance of high and intermediate solidity arial flow fans [NASA-CR-3063] AXISYMBTRIC BODIES N79-13047 Comparative study of the convergence rates of two Aumerical techniques A79-13989 AZIEUTH DAS for THA navigation --- DHE Azimuth System for

Terminal Haneuvering Area [DGLR PAPER 78-137] A79-14087

## В

B-1 17565188

DIALACANII	
CITS - Tomorrow's test system today Cer	tral
Integrated Test System for B-1 avionics	
•	A79-16431
New concepts in composite material landing	gear
for military aircraft. Volume 1: Techni	cal
discussion	
[AD-A058529]	N79-13032
New concepts in composite material landing	
for military aircraft. Volume 2: Append	
[AD-A058672]	N79-13033
Variable geometry torque converter	13033
[AD-A058603]	N79-13051
B-52 AIRCRAFT	
B-52B-008/DTV (Drop Test Vehicle) configura	tion 1
(with and without fins) flight test result	
Captive flight and drop test missions	115 -
[NASA-CR-150855]	N79-12065
BALL BRARINGS	N/9-12005
Dynamics of nonideal gyroscopic systems	
	A79-14212
BANDPASS FILTERS	
JTIDS modular design to use SAW devices	
Tactical Information Distribution System	for
aircraft communications	
	A79-14247
BANDWIDTH	
Band spread effect of a Doppler miss distan	
measurement system for missile scorin	
	À79-14232
BEACON COLLISION AVOIDANCE SYSTEM	
Performance evaluation of the experimental	BCAS
/Beacon Collision Avoidance System/	
•	179-14412
BBARING (DIRECTION)	
Bearing errors in the VHF cunirange due to	
scattering from wires in aircraft rec	eiver
····	179-15460

BENDING VIBRATION Airplane wing self-oscillatory bending-torsion vibrations A79-14865 BIBLIOGRAPHIES Literature review-elastic constants for airport pavement materials [AD-A056195] N79-12100 Nitrogen oxide air pollution. Part 3: Atmospheric chemistry. A bibliography with abstracts EIRD-AIRCRAFT COLLISIONS N79-12593 Impact of soft bodies on jet engine fan blades [AD-A058194] BLADE TIPS N79-12091 Bffect of rotor tip clearance and configuration on overall performance of a 12.77-centimeter tip diameter axial-flow turbine [NASA-TM-79025] N79-12015 BLADES Wind tunnel tests of a blade subjected to midchord torsional oscillation at high subsonic stall flutter conditions [NASA-TH-78998] N79-12016 Test methodology correlation for foreign object danage [AD-A057322] BLAST LOADS N79-12093 Development of a blast simulator for testing simulated aircraft fuel tanks [AD-A058816] N79-13034 BLOWDOWN WIND TUNNELS Description and preliminary calibration results for the Langley hypersonic CP4 tunnel [NASA-TH-78800] H79-N79-13061 BLUNT BODIES Comparative study of the convergence rates of two numerical techniques 179-13989 BODY-WING CONFIGURATIONS Viscous transonic flows about 3-D wings A79-13296 The high-lift characteristics in the case of the V-wing concept [DGLR PAPER 78-114] A79-14072 Nonlinear steady and unsteady aerodynamics of wings and wing-body-combinations N79-12010 An automated procedure for computing the three-dimensional transonic flow over wing-body combinations, including viscous effects. Volum 2: Program user's manual and code description Volume [AD-A054998] N79-12027 Free wing assembly for an aircraft [NASA-CASE-FRC-10092-1] N79-1: Effects of wing leading-edge flap deflections on subsonic longitudinal aerodynamic N79-12061 characteristics of a wing-fuselage configuration with a 44 deg swept wing [NASA-TP-1351] N79-13002 BOBING 707 AIRCRAPT Fire testing in the Boeing 707 cabin section N79-12032 BOEING 737 AIRCRAFT The 737 aircraft flammability testing N79-12030 Reproducibility of structural strength and stiffness for graphite-epoiy aircraft spoilers [NASA-TH-78723] N79-121 BOBING 747 AIRCRAFT Development of aircraft lavatory compartments with N79-12156 improved fire resistance characteristics, phase 1: Fire containment test of a wide body aircraft lawatory module [ NASA-CR-152074 ] N79-12151 BORON ALLOYS Boron/aluminum landing gear for Navy aircraft ---A-7 aircraft nose wheel linkages [AD-A058888] BEINFORCED MATERIALS N79-13028 BORON Fibre composite reinforcement of cracked aircraft structures A79-15540 BOUNDARY LAYER FLOW Measurements in an axisymmetric turbulent boundary layer with weak and strong three-dimensional disturbances

## BOUNDARY LAYER TRANSITION

SUBJECT INDEX

Nonlinear unsteady potential flow calculations for three-dimensional oscillating wings	
	13979-13979
BOUNDARY LAYER TRANSITION Development of turbulence through non-stea	a_
boundary layer	αÿ
	A79-13155
BOUNDARY VALUE PROBLEMS	
A systematic procedure for generating usef	
conformal mappings application to tr aerodynamics	ansonic
aerodynamics	<b>13664</b>
BUBBLE MEMORY DEVICES	A75 15004
Microcomputer based flight data recorder/m	onitor
with solid state memory	
[AD-A057990]	N79-12750
BUCKLING	<b>11</b>
Local buckling and crippling of I, Z and c section struts	nannei
[ ESDU-78020 ]	N79-12060
BUFPETING	
Investigation of steady and fluctuating pr	
associated with the transonic buffeting	
rock of a one-seventh scale model of the	F-5A
aırcraft [NASA-CR-3061]	N79-13004
BULKHEADS	175-15004
Optimization of high-aspect-ratio multiweb	wing
structure	-
	A79-14876
BUNDLES	
Manufacturing technology for fiber optic b cabling electric cables for aircraft	01016
[ AD-A058954 ]	N79-13861
BURNING RATE	
The 737 aircraft flammability testing	
	N <b>79-1</b> 2030

# С

C-5 AIRCRAFT An information matrix approach for aircraft parameter-insensitive control --- for C-5A wing loading alleviation A79-14977 C-130 AIRCRAFT Cost effective improvement of the timeless C-130 Bercules airlifter A79-15404 C-130 weldbonded fuselage panel flight evaluation program [AD-A057928] N79-12071 C-141 AIRCRAFT Corrosion tracking and prediction for C-141A aircraft maintenance scheduling [AD-A057984] N79-12002 CABLES (ROPES) Hanufacturing technology for fiber optic bundle cabling --- electric cables for aircraft [AD-A058954] N79-N79-13861 CALIBRATING Calibration of the AEDC-PWT 16-foot tunnel with the propulsion test section at various Reynolds numbers [AD-A057877] Description and preliminary calibration results for the Langley hypersonic CF4 tunnel [NASA-TE-78800] N79-N79-12103 N79-13061 CALIFORNIA Air pollution from aircraft operations at San Jose Municipal Airport, California [NASA-TH-78506] CANARD CONFIGURATIONS N79-12585 Parametric investigation of vertical canards at large incidence angles [DGLR PAPER 78-112] A79-14( Canard-body-tall missile test at angles of attack A79-14070 to 50 deg in the Ames 11-foot transonic wind tunnel [NASA-TH-78441] N79-12021 CANOPIES Experimental measurement of parachute canopy stress during inflation [AD-A058474] CARBON-CARBON COMPOSITES N79-13011 Friction and wear of carbon-graphite materials for high-energy brakes 179-16679

CARBONIZATION The role of fundamental combustion in the future aviation fuels program --- carbon formation in gas turbine primary zones N79-13195 CARGO The total energy cost of freight transport A79-14322 CARGO AIRCRAFT Vehicle Design Evaluation Program (VDEP). computer program for weight sizing, economic, performance and mission analysis of fuel-conservative allocraft, multibodied allocraft and large cargo allocraft using both JP and alternative fuels [NASA-CR-145070] N79-13026 CASCADE PLON Influence of the pitch/chord ratio of a subsonic cascade of turbine blades A79-16792 CAST ALLOYS Applications of DS composites in aircraft gas turbines --- directional solidification A79-16512 CAVITATION FLOW Influence of liquid oscillations in fuel line on head of pump operating in regimes without reverse flow A79-14834 CENTER OF GRAVITY Stabilization techniques for improved response of the F-15 aircraft [AD-A058514] N79-13060 CENTRIFUGAL COMPRESSORS The influence of tilting pad bearing characteristics on the stability of high speed rotor-bearing systems A79-16012 CENTRIFUGAL PUMPS Influence of liquid oscillations in fuel line on head of pump operating in regimes without reverse flow A79-14834 CERANIC COATINGS Development of sprayed ceramic seal systems for turbine gas path sealing [NASA-TM-79022] Low-cycle fatigue of thermal-barrier coatings at 982 deg C N79-12223 [ NA SA-TP-1322 ] N79-13046 [NASA-TR-1322] CESSNA 172 AIRCRAFT Design and test of the 172K fluidic rudder [NASA-CR-158974] N79-13055 CHANNELS (DATA TRANSFISSION) Digital integrated test system improves testability -- of avionics 179-16436 CHARPY IMPACT TEST The Charpy impact test as a method for evaluating impact resistance of composite materials N79-12465 [AD-A057967] CHOBDS (GEOMBTRY) Influence of the pitch/chord ratio of a subsonic cascade of turbine blades 179-16792 CIRCUIT PROTECTION Lightning protection from aircraft A79-14105 CIRCULAR CYLINDERS Measurements in an axisymmetric turbulent boundary layer with weak and strong three-dimensional disturbances 179-13151 CIVIL AVIATION Impact of fuel availability and other cost trends on air carrier operations 179-13077 Resource conservation through air traffic control A79-13080 ARINC Communications Addressing and Reporting System /ACARS/ - The data link that got implemented and why 179-13082 The evolving air transport avionics A79-13084 Pilot's view of the evolving air transport

179-13085

A-10

## COMPOSITE MATEBIALS

Integrated navigation, traffic control, collision avoidance and communication system - SINTAC-C2 A79-13267 New technologies for transport aircraft -Expectations and hopes of the air transportation industry [DGLE PAPER 78-099] A79-14061 Technology for alrcraft energy efficiency A79-14136 Alternate aircraft fuels prospects and operational 1mplications A79-14138 New aircraft technology and its impact on the airport - An airline viewpoint A79-14143 Economics of commercial aviation safety A79-15374 Loran-C - A potential civil aviation navigation system A79-16163 GPS for civil aviation - A new approach to improved civil air operations --- Global Positioning System A79-16166 GPS multipath error model --- Global Positioning System A79-16167 Evolution of area navigation in the air traffic control system 179-16172 CLEAR AIR TURBULENCE Clear air turbulence accidents A79-14439 CLEARANCES. Effect of rotor tip clearance and configuration on overall performance of a 12.77-centimeter tip diameter axial-flow turbine [NASA-TM-79025] N79-N79-12015 COCKPITS Cockpit displays for advanced navigation - Circa 2000 179-16174 COLLISION AVOIDANCE PAN's development program for Aircraft Separation Assurance /ASA/ A79-13257 Collision avoidance in an integrated system. I Advantages of the capability 179-13258 Collision avoidance in the integrated system. II -Characteristics A79-13259 Integrated navigation, traffic control, collision avoidance and communication system - SINTAC-C2 A79-13267 Multifunctional potentials of present-day radio navigation systems A79-13277 A relative motion analysis of horizontal collision avoidance A79-14410 The effectiveness of pilot warning instruments -An engineering model based upon flight test data 179-14411 Preventing helicopter mid-air collisions with the proximity warning device A79-14413 Navigational systems requirements via collision risk model --- for aircraft A79-16171 CONBAT The air combat maneuvering range /ACMR/, a new approach to aircrew training A79-13220 ACMR/I system --- Air Combat Maneuvering Range/Instrumentation A79-14233 COMBUSTION CHARBERS Ignition/stabilization/atomization - Alternative fuels in gas turbine combustors A79-12982 Correlation of combustor acoustic power levels inferred from internal fluctuating pressure neasurements A79-14796 Experimental clean combustor program: Phase 3: Turbulence measurement addendum [NASA-CR-135422] N79-12088

COMBUSTION BPFICIENCY Analytical evaluation of the impact of broad specification fuels on high bypass turbofan engine combustors [NASA-CE-159454] COMBUSTION PHYSICS N79-13050 The role of fundamental combustion in the future aviation fuels program --- carbon formation in gas turbine primary zones N79-13195 Characteristics and combustion of future hydrocarbon fuels 879-13196 CORRESTION PRODUCTS Puture fuels in gas turbine engines A79-12979 Plame emissivities - Alternative fuels 179-12984 COMBUSTION STABILITY Correlation of combustor acoustic power levels inferred from internal fluctuating pressure measurements A79-14796 COMMAND AND CONTROL Distributed time division multiple access /DTDMA/ - An advanced communication technique with application to CCC and integrated CNI ---Command, Control, Communication and integrated Communication, Navigation, Identification 179-13367 COMMERCIAL AIRCRAFT Automatic failure detection systems in commercial aircraft [DGLE PAPER 78-140] A79-14089 Technology for aircraft energy efficiency 179-14136 Very large aircraft - Technology and operational implications A79-14137 Alternate aircraft fuels prospects and operational implications A79-14138 Economics of commercial aviation safety 179-15374 Boeing's noise technology facilities A79-15569 Analytical evaluation of the impact of broad specification fuels on high bypass turbofan engine combustors [NASA-CR-159454] N79-13050 COMBUNICATION SATULLITES A technical update on satellites for aircraft communication and surveillance 179-16169 COMPLEX SYSTEMS Analytical designing of complex systems. II --for aircraft 179-16794 COMPONENT RELIABILITY CITS - Tomorrow's test system today --- Central Integrated Test System for B-1 avionics A79-16431 Inertial technology and reliability --- for navigation systems 179-16584 Reliability improvement program --- for military aircraft electronic components 179-16591 COMPOSITE MATERIALS Applications of DS composites in aircraft gas turbines --- directional solidification A79-16512 Composite materials in helicopters A79~16514 La Recherche Aerospatiale. Bi-monthly Bulletin No. 1978-1 [ESA-TT-491] N79-11996 Test methodology correlation for foreign object danage [AD-A057322] 879-12093 The Charpy impact test as a method for evaluating impact resistance of composite materials [AD-A057967] N79-12465 Boron/aluminum landing gear for Navy aircraft ---A-7 aircraft nose wheel linkages [AD-A058888] N79-13028

New concepts in composite material landing gear for military aircraft. Volume 1: Technical discussion [AD-A0585291 N79-13032 New concepts in composite material landing gear for military aircraft. Volume 2: Appendices [AD-A058672] N79-N79-13033 [AD-AUS80/2] N79-130 Composite gimbal materials study [AD-A059089] N79-130 An investigation into the use of polymer-concrete for rapid repair of airfield pavements [AD-A059121] N79-133 N79-13083 N79-13203 COMPOSITE STRUCTURES Reproducibility of structural strength and stiffness for graphite-epoxy aircraft spoilers [NASA-TH-78723] N79-1 N79-12156 COMPRESSIBLE PLOW Density changes and turbulence production in the expansion or compression of a turbulent flow at supersonic speed A79-13180 Compressible viscous flowfields and airframe forces induced by two-dimensional lift jets in ground effect AD-A059231] N79-12022 COMPRESSORS Optimum operating techniques of two-state hypersonic gun tunnel 179-13982 COMPUTER GRAPHICS Synthetic image generation for visual simulation in training simulators using the Tornado visual simulator as an example [DGLR PAPER 78-150] A7 Integrated computer-display system for modern A79-14095 anti-tank/combat helicopters 179-16233 COMPUTER PROGRAMS Cost and operational effectiveness of R&B 1mprovements A79-15403 Vehicle Design Evaluation Program (VDEP). computer program for weight sizing, economic, performance and mission analysis of fuel-conservative aircraft, multibodied aircraft and large cargo aircraft using both JP and alternative fuels [NASA-CR-145070] N79-13026 COMPUTER TECHNIQUES Representation of compressor characteristics in coordinates convenient for computer calculation of GTE parameters A79-14844 Can low-cost VOR and Omega receivers suffice for RNAV - A new computer-based navigation technique A79-16165 Analytical representation of turbine characteristics in a form convenient for computer-aided computation of gas-turbine engine parameters A79-16802 COMPUTERIZED DESIGN Design of two-dimensional external compression supersonic inlets A79-14517 Unmanned flight vehicle design parameter selection --- control configured optimization A79-14859 The influence of tilting pad bearing characteristics on the stability of high speed rotor-bearing systems A79-16012 The challenge of new technology for avionics testing --- U.S. Air Force assessment A79-16443 Comprehensive helicopter analysis: A state of the art review [NASA-TM-78539] N79-12019 Computer-aided analysis and design of the shape rolling process for producing turbine engine airfoils [NASA-CR-159445] N79-12087 Analysis of a theoretically optimized transonic airfoil [ NASA-CR-3065 ] N79-13001 COMPUTERIZED SINULATION Test and evaluation procedures for the GPS user equipment A79-14192

#### SUBJECT INDEX

Band spread effect of a Doppler miss distance measurement system --- for missile scoring system A79-14232 A parachute that goes up --- lift-devices for subsonic and transonic deliveries and recoveries 179-14431 Flight simulators --- Russian book A79-14475 Visual simulation systems --- for vehicle operator +raining A79-15153 Radar simulation from optical photography --- for scene prediction map in navigational guidance 179-15154 Dayton aircraft cabin fire model validation, phase 1 [AD-A058547] N79-12050 [AD-A058547] Multifunction Inertial Reference Assembly Technology (MIRAT) simulation development, configuration evaluation, and test plan development [AD-A057324] An analysis of the stability of an aircraft equipped with an air cushion recovery system N79-12057 [AD-A057434] N79-12098 Airport improvement task force delay study: Data collection, reduction and analysis [AD-A056201] N79-120 N79-12099 Plight Dynamics Laboratory at SLL [SAND-78-8240] N79-13068 CONPUTERS Advanced fault detection and isolation methods for aircraft turbine engines [AD-A058891] N79-13053 CONCRETES An investigation into the use of polymer-concrete for rapid repair of airfield pavements [AD-A059121] N79-13 N79-13203 CONDUCTIVE HEAT TRANSFER On calculating the temperature state of film-cooled turbine vanes A79-14849 CONFERENCES Alternative hydrocarbon fuels: Combustion and chemical kinetics; SQUID Workshop, Loyola College, Columbia, Md., September 7-9, 1977, Technical Papers A79-12977 International Conference on Electronic Navigational Aid Systems for Aircraft, Par France, November 14-18, 1977, Proceedings Paris. ⊼ ₩79-13227 A/9 SAFE Association, Annual Symposium, 15th, Las Vegas, Nev., December 5-8, 1977, Proceedings 9-14401 A7 Annual Reliability and Maintainability Symposium, Los Angeles, Calif., January 17-19, 1978, Proceedings A79-15351 Topics in fluid film bearing and rotor bearing system design and optimization; Proceedings of the Design Engineering Conference, Chicago, Ill., April 17-20, 1978 A79-16010 Reliability and quality in aeronautics and astronautics; Meeting, Hanover, West Germany, April 27, 28, 1978, Reports A79-16576 Technical evaluation report on the Pluid Dynamics Panel Symposium on Unsteady Aerodynamics [AGRD-AR-128] N79-120 Conference on Fire Resistant Materials (FIREMEN): N79-12028 A compulation of presentations and papers [NASA-TM-78523] N79-12029 Overview of FIREMEN program at Ames Research Center N79-12040 Proceedings of the Technical Conference on the Effects of Helicopter Downwash on Free Projectiles [AD-A058123] N79-12067 N79-12067 Technical evaluation report on the Specialists' Neeting of the Plight Mechanics Panel on Piloted Aircraft Environment Simulation Techniques [AGRD-AR-126] N79-1200 COMPORMAL MAPPING N79-12080 A systematic procedure for generating useful conformal mappings --- application to transonic aerodynamics A79-13664

```
CONTRACT MANAGEMENT
    Tacan RIW program --- Reliability Improvement
       Warranty for avionics
                                                         ▲79-15359
   RIW data collection and reporting method ---
Reliability Improved Warranty for military
      aircraft
                                                         A79-15360
CONTROL CONFIGURED VEHICLES
   Design of the TKP system in relation to experience
with the CCV-P104 program and functional
redundancy --- digital flight control systems
for tactical fighter aircraft
[DGLR PAPER 78-139]
                                                         A79-14088
    Unmanned flight vehicle design parameter selection
       --- control configured optimization
                                                         A79-14859
   Optimizing finned pilotless flight vehicle design
      parameters
                                                         A79-14870
CONTROL SURFACES
   Comparative study between two different active
      flutter suppression systems
                                                         A79-16495
CONTROL THEORY
    Analytical designing of complex systems. II --
      for aircraft
                                                         A79-16794
   A design method with application to prefilters and
sampling-rate selection in digital flight
      control systems
                                                         N79-12095
CONTROLLABILITY
   Effect of sampling rate and record length on the
determination of stability and control derivatives
      [NASA-TM-72858]
                                                         N79-12096
CONVERGENCE
   Comparative study of the convergence rates of two
      numerical techniques
                                                         A79-13989
CORROSION PREVENTION
   Corrosion tracking and prediction for C-141A
      aircraft maintenance scheduling (AD-A057984)
                                                         N79-12002
COST EFFECTIVENESS
    Analysis of the economic benefits of utility
      helicopter safety design features
                                                         A79-15373
   Cost and operational effectiveness of R&M
      improvements
                                                         A79-15403
   Cost effective improvement of the timeless C-130
Rercules airlifter
                                                         A79-15404
   TF 41 condition monitoring system effectiveness
      study
                                                         A79-16440
COST ESTIMATES
   Can low-cost VOR and Omega receivers suffice for
RNAV - A new computer-based navigation technique
                                                         A79-16165
COST REDUCTION
   The F/A-18 challenge - Readiness and low total cost
                                                         A79-15402
   The perils and pitfalls of low-cost vibration
alternatives - Practical experience with
      pneumatic exciters for production screening ---
      electronic equipment tests
                                                         A79-16087
COUPLERS
   Aircraft cable parameter study
      [AD-A058267]
                                                         N79-12077
CRACK PROPAGATION
    Finite element analysis of fatigue crack growth in
      aircraft components
                                                         A79-15794
CRACKING (PRACTURING)
   Fibre composite reinforcement of cracked aircraft
      structures
                                                         A79-15540
   The implementation and practical verification of a superposition method for the solution of elastic
      crack problems
                                                         A79-15769
CRASHES
   An economical approach to an accident information
      retrieval system /AIRS/
                                                         A79-10019
```

## CREEP ROPTORE STRENGTH A probability estimate of the long-term strength of aviation gas-turbine rotor blades 179-13955 CROSS CORRELATION Direct correlation of noise and flow of a jet using laser doppler [UTIÁS-230] CROSS COUPLING N79-13822 A dynamic calibrating apparatus for cross derivative experiments --- in high performance aırcraft design A79-15665 CROSS PLOW Aerodynamic field induced by a jet penetrating a CICOSS flow at subsonic velocities [ONERA, TP NO. 1978-81] CYLINDRICAL SHELLS A79-13991 A theoretical investigation of noise reduction through the cylindrical fuselage of a twin-engine, propeller-driven aircraft [NASA-TP-1325] N79-13821 D DATA ACQUISITION Multiple laser tracker operations 179-15156 RIW data collection and reporting method --Reliability Improved Warranty for military aircraft A79-15360 Stability and pressure measurements in the Naval Surface Weapons Center hypervelocity tunnel A79-15664 Initial flight test of a Loran-C receiver/data collection system [NASA-CR-157629] N79-13018 DATA CORBELATION Correlation of experimental and theoretical steady-state spinning motion for a current fighter airplane using rotation-balance aerodynamic data [AD-A058142] N79-12069 DATA LINKS ARINC Communications Addressing and Reporting System /ACARS/ - The data link that got implemented and why A79-13082 Ground-air and air-ground communications links -Voice and data link in different systems A79-13234 The AGDLS - A multipurpose system for in-flight evaluation of new ATC techniques --- Air Ground Data Link System A79-13264 Investigation of the feasibility of using the discrete address beacon system data link for non-ATC communications [AD-A058453] N79-13023 DATA PROCESSING Aircraft aerodynamic coefficient estimation 179-14974 Airplane responsive engine selection (ARES). Volume 1: ARES user guide [AD-A057392] N79-12090 Airport improvement task force delay study: Data collection, reduction and analysis [AD-A056201] N79-120 N79-12099 DATA SAMPLING A design method with application to prefilters and sampling-rate selection in digital flight control systems N79-12095 DEFECTS Advanced fault detection and isolation methods for

Advanced rault detection and isolation methods for aircraft turbine engines [AD-A058891] N79-13053 DELTA WINGS Nonlinear steady and unsteady aerodynamics of wings and wing-body-combinations N79-12010 Flow-field in a vorter with breakdown above sharp edged delta wings [NAA-TM-75339] N79-12017 Analytical studies of separated vorter flow on

highly swept wings [NASA-CR-3022] N79-13006

DEMAND (ECONOMICS) Future aviation fuels fuel suppliers views N79-13194 DENSITY (MASS/VOLUME) Density changes and turbulence production in the expansion or compression of a turbulent flow at supersonic speed A79-13180 DESTGN ANALYSTS Maintainability by design --- turboshaft engine management 179-15410 Development of the UH-60A helicopter A79-16239 Application of the fault tree in fault testing and design improvement --- of aircraft components 179-16585 An approach to optimum subsonic inlet design [NASA-TM-79051] N N79-12020 DTIGNOSTS Parametric method for diagnosing the state of aircraft engines on the basis of limited information 179-16781 DIGITAL COMPUTERS Adjustment diagnostics for gas turbine engine controls 179-16439 DIGITAL NAVIGATION A simple integrated navigation system on VOR-DME hasis A79-13242 Onboard navigation and flight control integrated system architecture A79-13251 Inertial measuring unit for strapdown application A79-14663 Application of a north seeking heading and attitude reference for the autonomous navigation of helicopters A79-14668 DIGITAL SIMULATION Application of an extended Kalman filter to an advanced fire control system A79-15018 DIGITAL SYSTEMS Coupling of ILS and inertial data in all weather approach and landing operations A79-13261 Design of the TKF system in relation to experience with the CCV-F104 program and functional redundancy --- digital flight control systems for tactical fighter aircraft [DGLR PAPER 78-139] A79-A79-14088 Automatic failure detection systems in connercial aircraft [DGLR PAPER 78-140] A79-14089 Digital integrated test system improves testability - of avionics A79-16436 A design method with application to prefilters and sampling-rate selection in digital flight control systems N79-12095 A nonlinear trajectory command generator for a digital flight-control system [NASA-TP-1221] N79-N79-13057 DIGITAL TECHNIQUES Investigation of the cross-ship comparison HINAT RPRV --- digital control techniques using airborne microprocessors [NASA-CR-144879] N79-12064 DIRECTIONAL SOLIDIFICATION (CRYSTALS) Applications of DS composites in aircraft gas turbines --- directional solidification A79-16512 DISCONTINUITY Calculation of supersonic flow past wings with consideration of tangential discontinuities shed from the edges within the scope of a model using a system of Euler equations A79-16372 DISPLAY DEVICES Better utilization of SAR dynamic range -airborne display capacity improvement A79-13200

#### SUBJECT INDEX

Man-machine interface --- aircraft control and displays A79-13250 Considerations on the design of warning systems --- for aircraft flight malfunctioning 179-13252 360-deg non-programmed visual display --- for flight training 179-15152 Visual simulation systems --- for vehicle operator training 179-15153 Acousto-optic methods of character generation for aircraft laser displays A79-15178 Cockpit displays for advanced navigation - Circa 2000 A79-16174 Integrated computer-display system for modern anti-tank/combat helicopters A79-16233 A program for determining flight simulator field-of-view requirements [AD-A058932] N79-13063 DISTANCE MEASURING BQUIPMENT Theory and experiments on precision L band DME --for use with MLS in ATC A79-13281 A simple integrated navigation system on VOE-DME basis A79-13242 Precision DNE at L-band using phase-coded transmission A79-13245 Considerations on the airborne use of DME interrogators or SSR transponders for ground-derived landing and surveillance systems A79-13247 DAS for THA navigation --- DHE Azimuth System for Terminal Maneuvering Area [DGLR PAPER 78-137] A79-1408 Band spread effect of a Doppler miss distance measurement system --- for missile scoring system A79-14087 A79-14232 A new L-band MLS/DME with high accuracy A79-16537 An analysis of radio navigation sensor accuracies associated with area navigation (RNAV) [ AD-A058544 ] N79-12055 DITCHING (LANDING) Explosive removal of egress panels for emergency escape from helicopters underwater 179-14417 DOPPIER NAVIGATION Band spread effect of a Doppler miss distance measurement system --- for missile scoring system ¥79-14232 DOPPLER RADAR Navigation planning - Need for a new direction --unnecessary redundancies between current navigation systems A79-16157 DOWNWASH Proceedings of the Technical Conference on the Effects of Helicopter Downwash on Free Projectiles [AD-A058123] N79-12067 DRAG REDUCTION Positive tail loads for minimum induced drag of subsonic aircraft A79-16494 DRONE AIRCRAFT Comparative study between two different active flutter suppression systems A79-16495 An analysis of the stability of an aircraft equipped with an air cushion recovery system [AD-A057434] N79 N79-12098 DROP TESTS B-52B-008/DTV (Drop Test Vehicle) configuration 1 (with and without fins) flight test results -captive flight and drop test missions [NASA-CR-150855] DYNANIC CHARACTERISTICS N79-12065 Dynamics of nonideal gyroscopic systems A79-14212 Review of engine/airframe/drive train dynamic interface development problems [AD-A057932] N79-12092

ENERGY CONSERVATION

DYNAMIC CONTROL Basic problem of controlling non-Newtonian fluid flow in roll clearance roll forming of	
aircraft plastics	
A79-14858 DYNABIC LOADS	
Aircraft structural reliability prediction based on dynamic loads and ultimate strength test data	
A79-16111 DYNAMIC PRESSURE	
Comparative study between two different active flutter suppression systems	
¥79-16495	
DYNAMIC PROGRAMMING	
A nonlinear approach to the design of jet engine control systems	
A79-15016	
DYNAMIC RESPONSE	
Investigation of steady and fluctuating pressures associated with the transonic buffeting and wing	
rock of a one-seventh scale model of the P-5A aircraft	
[NASA-CR-3061] N79-13004	
The use of sound absorbing walls to reduce dynamic interference in wind tunnels	
N79-13062	
DYNAMIC STRUCTURAL AWALYSIS Dynamic stability of a two-blade rotor	
N79-11999	

Ε

—	
ECONOMIC ANALYSIS	
Vehicle Design Evaluation Program (VDEP).	1
computer program for weight sizing, econd	
performance and mission analysis of	/ III ( )
performance and mission analysis of	
fuel-conservative aircraft, multibodied a	liccraft
and large cargo aircraft using both JP and	nd
alternative fuels	
[NASA-CR-145070]	N79-13026
ECONOMIC FACTORS	
Economics of commercial aviation safety	
permenter of competendial defactor parech	179-15374
BEBECHTER DEDCRITER MATCH These	R/J-1JJ/4
EFFECTIVE PERCEIVED NOISE LEVELS	
A laboratory study of the subjective respon	ise to
helicopter blade-slap hoise	
[NASA-CR-158973]	N79-13819
BJECTION SEATS	
Can government specified reliability and	
maintainability requirements for complex	alterey
escape systems be met	diffice
escape systems be met	170 10000
	A79-14403
EJECTORS	
Determination of ejector nozzle starting pa	arameters
	A79-14847
BLASTIC DEFORMATION	
The implementation and practical verificate	on of a
superposition method for the solution of	alactic
crack problems	erastru
CLACK PLODIERS	
	<b>1</b> 79-15769
BLASTIC PROPERTIES	
Literature review-elastic constants for all	rport
pavement materials	rport
	rport N79-12100
pavement materials	•
pavement materials [AD-A056195] BLECTRIC BQUIPMENT	N79-12100
pavement materials [AD-A056195] BLECTRIC RQUIPMENT Fundamentals of the electrical equipment of	N79-12100
pavement materials [AD-A056195] BLECTRIC BQUIPMENT	N79-12100 f flight
pavement materials [AD-A056195] BLECTRIC EQUIPMENT Fundamentals of the electrical equipment of vehicles. Parts 1 & 2 ~-~ Bussian book	N79-12100
pavement materials [AD-A056195] BLBCTRIC BQUIPMENT Fundamentals of the electrical equipment of vehicles. Parts 1 & 2 ~-~ Russian book ELECTRIC WIRE	N79-12100 f flight
pavement materials [AD-A056195] BLECTRIC EQUIPMENT Fundamentals of the electrical equipment of vehicles. Parts 1 & 2 Russian book ELECTRIC WIRE Bearing errors in the VHF omnirange due to	x79-12100 £flight x79-13975
pavement materials [AD-A056195] BLBCTRIC BQUIPMENT Fundamentals of the electrical equipment of vehicles. Parts 1 & 2 ~-~ Russian book ELECTRIC WIRE	x79-12100 £flight x79-13975
pavement materials [AD-A056195] BLECTRIC EQUIPMENT Fundamentals of the electrical equipment of vehicles. Parts 1 & 2 ~-~ Russian book ELECTRIC WIRE Bearing errors in the VHF omnirange due to scattering from wires ~ in aircraft red	x79-12100 f flight x79-13975 ceiver x79-15460
pavement materials [AD-A056195] BLECTRIC EQUIPMENT Fundamentals of the electrical equipment of vehicles. Parts 1 & 2 ~-~ Russian book ELECTRIC WIRE Bearing errors in the VHF omnirange due to scattering from wires ~ in aircraft red	x79-12100 f flight x79-13975 ceiver x79-15460
pavement materials [AD-A056195] BLECTRIC EQUIPMENT Fundamentals of the electrical equipment of vehicles. Parts 1 & 2 Russian book ELECTRIC WIBE Bearing errors in the VHP omnirange due to scattering from wires in aircraft rec A hybrid technique for combining the moment	N79-12100 f flight A79-13975 ceiver A79-15460 t method
pavement materials [AD-A056195] BLECTRIC EQUIPMENT Fundamentals of the electrical equipment of vehicles. Parts 1 & 2 ~ Russian book ELECTRIC WIRE Bearing errors in the VHF omnirange due to scattering from wires ~ in aircraft ree A hybrid technique for combining the moment treatment of wire antennas with the GTD of	N79-12100 f flight A79-13975 ceiver A79-15460 t method
pavement materials [AD-A056195] BLECTRIC EQUIPMENT Fundamentals of the electrical equipment of vehicles. Parts 1 & 2 ~ Russian book ELECTRIC WIEE Bearing errors in the VHP omnirange due to scattering from wires ~ in aircraft red A hybrid technique for combining the moment treatment of wire antennas with the GTD for curved surfaces	N79-12100 f flight A79-13975 seiver A79-15460 t method for
<pre>pavement materials [AD-A056195] BLECTRIC EQUIPMENT Fundamentals of the electrical equipment of vehicles. Parts 1 &amp; 2 ~-~ Bussian book ELECTRIC WIRE Bearing errors in the VHF omnirange due to scattering from wires ~ in aircraft red hybrid technique for combining the moment treatment of wire antennas with the GTD is curved surfaces [AD-A058495]</pre>	N79-12100 f flight A79-13975 ceiver A79-15460 t method
<pre>pavement materials [AD-A056195] BLECTRIC EQUIPMENT Fundamentals of the electrical equipment of vehicles. Parts 1 &amp; 2 ~~~ Russian book ELECTRIC WIEB Bearing errors in the VHP omnirange due to scattering from wires ~~~ in aircraft red A hybrid technique for combining the moment treatment of wire antennas with the GTD f curved surfaces [AD-A058495] BLECTRICAL IMPEDANCE</pre>	x79-12100 f flight A79-13975 ceiver A79-15460 t method for x79-13241
pavement materials [AD-A056195] BLECTRIC EQUIPMENT Fundamentals of the electrical equipment of vehicles. Parts 1 & 2 ~ Russian book ELECTRIC WIEE Bearing errors in the VHP omnirange due to scattering from wires ~ in aircraft red A hybrid technique for combining the moment treatment of wire antennas with the GTD f curved surfaces [AD-A058495] BLECTRICAL IMPEDANCE A hybrid technique for combining the moment	N79-12100 f flight A79-13975 ceiver A79-15460 t method for N79-13241 t method
<pre>pavement materials [AD-A056195] BLECTRIC BQUIPMENT Fundamentals of the electrical equipment of vehicles. Parts 1 &amp; 2 ~-~ Bussian book ELECTRIC WIRE Bearing errors in the VHF omnirange due to scattering from wires ~ in aircraft red A hybrid technique for combining the moment treatment of wire antehnas with the GTD i curved surfaces [AD-A058495] BLECTRICAL IMPEDANCE A hybrid technique for combining the moment treatment of wire antehnas with the GTD i curved surfaces [AD-A058495]</pre>	N79-12100 f flight A79-13975 ceiver A79-15460 t method for N79-13241 t method
<pre>pavement materials [AD-A056195] BLECTRIC EQUIPMENT Fundamentals of the electrical equipment of vehicles. Parts 1 &amp; 2 ~~~ Russian book ELECTRIC WIEB Bearing errors in the VHP committened due to scattering from wires ~~~ in ancraft red A hybrid technique for combining the moment treatment of wire antehnas with the GTD is curved surfaces A hybrid technique for combining the moment treatment of wire antehnas with the GTD is curved surfaces A bybrid technique for combining the moment treatment of wire antehnas with the GTD is curved surfaces</pre>	N79-12100 f flight A79-13975 ceiver A79-15460 t method for N79-13241 t method
<pre>pavement materials [AD-A056195] BLECTRIC BQUIPMENT Fundamentals of the electrical equipment of vehicles. Parts 1 &amp; 2 ~-~ Bussian book ELECTRIC WIRE Bearing errors in the VHF omnirange due to scattering from wires ~ in aircraft red A hybrid technique for combining the moment treatment of wire antehnas with the GTD i curved surfaces [AD-A058495] BLECTRICAL IMPEDANCE A hybrid technique for combining the moment treatment of wire antehnas with the GTD i curved surfaces [AD-A058495]</pre>	N79-12100 f flight A79-13975 ceiver A79-15460 t method for N79-13241 t method
<pre>pavement materials [AD-A056195] BLECTRIC EQUIPMENT Fundamentals of the electrical equipment of vehicles. Parts 1 &amp; 2 ~~~ Russian book ELECTRIC WIEB Bearing errors in the VHP committened due to scattering from wires ~~~ in ancraft red A hybrid technique for combining the moment treatment of wire antehnas with the GTD is curved surfaces A hybrid technique for combining the moment treatment of wire antehnas with the GTD is curved surfaces A bybrid technique for combining the moment treatment of wire antehnas with the GTD is curved surfaces</pre>	<pre>x79-12100 f flight A79-13975 ceiver A79-15460 t method for x79-13241 t method for</pre>
pavement materials [AD-A056195] BLECTRIC EQUIPMENT Fundamentals of the electrical equipment of vehicles. Parts 1 & 2 ~-~ Russian book ELECTRIC WIBE Bearing errors in the VHF omnirange due to scattering from wires ~ in aircraft red A hybrid technique for combining the moment treatment of wire antehnas with the GTD f curved surfaces [AD-A058495] BLECTRICAL IMPEDANCE A hybrid technique for combining the moment treatment of wire antehnas with the GTD f curved surfaces [AD-A058495] BLECTRO-OPTICS	N79-12100 f flight A79-13975 ceiver A79-15460 t method cor N79-13241 t method for N79-13241
<pre>pavement materials [AD-A056195] BLECTRIC EQUIPMENT Fundamentals of the electrical equipment of vehicles. Parts 1 &amp; 2 ~~~ Russian book ELECTRIC WIEB Bearing errors in the VHP omnirange due to scattering from wires ~~~ in aircraft red A hybrid technique for combining the moment treatment of wire antennas with the GTD i curved surfaces [AD-A058495] BLECTRCO-OPTICS HEL participation in the plan for assisting </pre>	<pre>N79-12100 f flight A79-13975 eiver A79-15460 t method for N79-13241 t method for N79-13241 t method for N79-13241 t method for N79-13241 t n the</pre>
<pre>pavement materials [AD-A056195] BLECTRIC EQUIPMENT Fundamentals of the electrical equipment of vehicles. Parts 1 &amp; 2 Russian book ELECTRIC WIBE Bearing errors in the VHP omnirange due to scattering from wires in aircraft red A hybrid technique for combining the moment treatment of wire antennas with the GTD f curved surfaces [AD-A058495] BLECTRICAL IMPEDANCE A hybrid technique for combining the moment treatment of wire antennas with the GTD f curved surfaces [AD-A058495] BLECTRO-OPTICS HEL participation in the plan for assisting definition of Army helicopter electro-opting </pre>	<pre>N79-12100 f flight A79-13975 eiver A79-15460 t method for N79-13241 t method for N79-13241 t method for N79-13241 t method for N79-13241 t n the</pre>
pavement materials [AD-A056195] BLECTRIC EQUIPMENT Fundamentals of the electrical equipment of vehicles. Parts 1 & 2 ~-~ Russian book ELECTRIC WIEE Bearing errors in the VHP omnirange due to scattering from wires ~ in aircraft red A hybrid technique for combining the moment treatment of wire antehnas with the GTD f curved surfaces [AD-A058495] BLECTRICAL IMPEDANCE A hybrid technique for combining the moment treatment of wire antehnas with the GTD f curved surfaces [AD-A058495] BLECTRICAL IMPEDANCE A hybrid technique for combining the moment treatment of wire antehnas with the GTD f curved surfaces [AD-A058495] BLECTRO-OPTICS HEL participation in the plan for assisting definition of Army helicopter electro-opt	N79-12100 f flight A79-13975 ceiver A79-15460 t method for N79-13241 t method for N79-13241 g in the tical
<pre>pavement materials [AD-A056195] BLECTRIC EQUIPMENT Fundamentals of the electrical equipment of vehicles. Parts 1 &amp; 2 ~~~ Russian book ELECTRIC WIES Bearing errors in the VHP committinge due to scattering from wires ~-~ in ancraft red hybrid technique for combining the moment treatment of wire antennas with the GTD is curved surfaces [AD-A058495] ELECTRICAL IMPEDANCE A hybrid technique for combining the moment treatment of wire antennas with the GTD is curved surfaces [AD-A058495] ELECTRO-OPTICS HEL participation in the plan for assisting definition of Army helicopter electro-opt symbology [AD-A058730]</pre>	<pre>N79-12100 f flight A79-13975 eiver A79-15460 t method for N79-13241 t method for N79-13241 t method for N79-13241 t method for N79-13241 t n the</pre>
<pre>pavement materials [AD-A056195] BLECTRIC EQUIPMENT Fundamentals of the electrical equipment of vehicles. Parts 1 &amp; 2 Russian book ELECTRIC WIRE Bearing errors in the VHP omnirange due to scattering from wires in aircraft red A hybrid technique for combining the moment treatment of wire antennas with the GTD f curved surfaces [AD-A058495] BLECTRICAL IMPEDANCE A hybrid technique for combining the moment treatment of wire antennas with the GTD f curved surfaces [AD-A058495] BLECTRO-OPTICS HEL participation in the plan for assisting definition of Army helicopter electro-opt symbology [AD-A058730] BLECTROAGMENTC POLSES</pre>	N79-12100 f flight A79-13975 ceiver A79-15460 t method for N79-13241 t method for N79-13241 g in the tical
<pre>pavement materials [AD-A056195] BLECTRIC EQUIPMENT Fundamentals of the electrical equipment of vehicles. Parts 1 &amp; 2 ~~~ Russian book ELECTRIC WIES Bearing errors in the VHP committinge due to scattering from wires ~-~ in ancraft red hybrid technique for combining the moment treatment of wire antennas with the GTD is curved surfaces [AD-A058495] ELECTRICAL IMPEDANCE A hybrid technique for combining the moment treatment of wire antennas with the GTD is curved surfaces [AD-A058495] ELECTRO-OPTICS HEL participation in the plan for assisting definition of Army helicopter electro-opt symbology [AD-A058730]</pre>	N79-12100 f flight A79-13975 ceiver A79-15460 t method for N79-13241 t method for N79-13241 g in the tical
<pre>pavement materials [AD-A056195] BLECTRIC EQUIPMENT Fundamentals of the electrical equipment of vehicles. Parts 1 &amp; 2 Russian book ELECTRIC WIRE Bearing errors in the VHP omnirange due to scattering from wires in aircraft red A hybrid technique for combining the moment treatment of wire antennas with the GTD f curved surfaces [AD-A058495] BLECTRICAL IMPEDANCE A hybrid technique for combining the moment treatment of wire antennas with the GTD f curved surfaces [AD-A058495] BLECTRO-OPTICS HEL participation in the plan for assisting definition of Army helicopter electro-opt symbology [AD-A058730] BLECTROAGMENTC POLSES</pre>	N79-12100 f flight A79-13975 ceiver A79-15460 t method for N79-13241 t method for N79-13241 g in the tical

ELECTROMAGNETIC SCATTBRING A hybrid technique for combining the moment method treatment of wire antennas with the GTD for curved surfaces [AD-A058495] N79-13241 ELECTRON HICROSCOPY La Recherche Aerospatiale. Bi-monthly Bulletin No. 1978-1 [ESA-TT-491] 879-11996 ELECTRONIC BQUIPEENT Adaptation of electronic and systems to the requirements of air traffic controllers A79-13232 ELECTRONIC EQUIPHENT TESTS RPH - A recent real life case history ---Beliability Planning and Management test program for airborne surveillance radar A79-15391 The perils and pitfalls of low-cost vibration alternatives - Practical experience with pneumatic exciters for production screening --electronic equipment tests A79-16087 Digital integrated test system improves testability -- of avionics A79-16436 The challenge of new technology for avionics testing --- U.S. Air Porce assessment A79-16443 Operator and technician tasks for the heads-up display test set and versatile avionics shop test /VAST/ A79-16446 Reliability improvement program --- for military aircraft electronic components 179-16591 ELECTRONIC MODULES Report on Modular Avionic Packaging (MAP) industry briefing and response [AD-A059193] N79-13039 BLECTRONIC PACKAGING Report on Modular Avionic Packaging (MAP) industry briefing and response [AD-A059193] N79-1303 N79-13039 BHISSIVITY Flame emissivities - Alternative fuels 179-12984 ENERGY CONSERVATION Impact of fuel availability and other cost trends on air carrier operations x79-13077 Impact of fuel availability and other cost trends on general aviation 179-13078 Resource conservation through airborne electronics A79-13079 Resource conservation through air traffic control A79-13080 Pilot's view of the evolving air transport A79-13085 Technology for aircraft energy efficiency 179-14136 Energy efficient engine preliminary design and integration study [NASA-CR-135396] N79-12084 ATC accommodation of fuel conservative turbojet operations [AD-A059050] N79-12089 Vehicle Design Evaluation Program (VDEP). ٨ computer program for weight sizing, economic, performance and mission analysis of fuel-conservative aircraft, multibodied aircraft and large cargo aircraft using both JP and alternative fuels [NASA-CR-145070] N79-13026 Aircraft Engine Future Fuels and Energy Conservation [AGARD-LS-96] N79-13192 Future fuels for aviation N79-13193 Engine component improvement and performance retention N79-13198 Low energy consumption engines N79-13199 Energy conservation aircraft design and operational procedures N79-13200

## ENERGY CONSUMPTION

SUBJECT INDEX

ENERGY CONSUMPTION The total energy cost of freight transport 179-14322 ENERGY DISSIPATION Influence of some factors on GTE turbine blade vibrational energy dissipation A79-14845 ENERGY POLICY Impact of fuel availability and other cost trends on general aviation A79-13078 ENERGY SOURCES Future aviation fuels fuel suppliers views N79-13194 ENGINE CONTROL Adjustment diagnostics for gas turbine engine controls A79-16439 BRGTNB DESTGN Engine requirements for the next generation of fighter aircraft [DGLE PAPER 78-124] A79-14077 New technologies as basis for development of propulsion systems for future fighter aircraft [DGLR PAPER 78-125] A79-1 A79-14078 Propulsion concepts for future fighter aircraft [DGLR PAPER 78-126] A79-Design of two-dimensional external compression A79-14079 supersonic inlets A79-14517 Representation of compressor characteristics in coordinates convenient for computer calculation of GTE parameters 179-14844 Influence of stator wane canting on alternating stress level in turbine rotor blades A79-14848 Maintainability by design --- turboshaft engine management A79-15410 Advanced turbine powerplants for future helicopter systems 179-16228 New technological advances in the development of helicopter turbine powerplants for the 1980's 179-16232 Important criteria for the definition and design of future helicopter powerplants A79-16236 The Rolls-Royce Gem turboshaft engine for helicopters and its future developments A79-16237 Preliminary study of optimum ductburning turbofan engine cycle design parameters for supersonic cruising [NASA-TM-79047] N79-12083 Energy efficient engine preliminary design and integration study [NASA-CR-135396] N79-12084 Cold-air performance of free power turbine designed for 112-kilowatt automotive gas-turbine engine 3: Effect of stator wane end clearances on performance [NASA-TM-78956] N79-13049 Analytical evaluation of the impact of broad specification fuels on high bypass turbofan engine combustors N79-13050 [NASA-CR-159454] Alrcraft Engine Future Fuels and Energy Conservation [AGARD-LS-96] N79-13192 Low energy consumption engines N79-13199 ENGINE INLETS An approach to optimum subsonic inlet design [NASA-TH-79051] N79-12020 Preliminary study of optimum ductburning turbofan engine cycle design parameters for supersonic Cruising [NASA-TH-79047] N79-12083 ENGINE HONITORING INSTRUMENTS TF 41 condition monitoring system effectiveness study A79-16440 Status of the FT9 engine condition monitor system /ECM/ A79-16441 LM2500 condition and performance monitoring system --- gas turbine for ship propulsion A79-16442

ENGINE NOISE Effect of forward speed on noise emission and thrust of small aircraft propellers [DGLR PAPER 78-127] A79 Correlation of combustor acoustic power levels A79-14080 inferred from internal fluctuating pressure measurements 179-14796 Boeing's noise technology facilities A79-15569 Measurements and predictions of flyover and static noise of a TF30 afterburning turbofan engine [NASA-TP-1372] N79-1304 N79-13045 ENGINE PARTS Assembly and repair of aircraft engine parts using pulsed YAG lasers 179-15205 Application of shock-tube technology to the measurement of heat-transfer rate to gas turbine components A79-15211 ENGINE TESTS LE2500 condition and performance monitoring system --- gas turbine for ship propulsion A79-16442 Parametric method for diagnosing the state of aircraft engines on the basis of limited information A79-16781 ENGINEERING MANAGEMENT Engineering and development program plan: Aircraft safety [AD-A058546] 179-12049 ENVIRONMENT EFFECTS The integration of airport planning and environmental assessment - A focus on air quality analysis A79-16092 ENVIRONMENT STRULATION Technical evaluation report on the Specialists' Meeting of the Flight Mechanics Panel on Piloted Aircraft Environment Simulation Techniques TAGARD-AR-126 1 N79-12080 ENVIRONMENT SIMULATORS Development of a blast simulator for testing simulated aircraft fuel tanks [AD-A058816] ENVIRONMENTAL MONITORING N79-13034 Development and evaluation of a helicopter-borne water-guality monitoring system A79-15085 California airport monitor noise data A79-15559 ENVIRONMENTAL TESTS Development of an environmental design and test guide for Army rotary-wing aircraft A79-16078 Status of the FT9 engine condition monitor system /ECM/ A79-16441 EPOXY RESINS Phosphorylated epoxy adhesives N79-12042 EQUIPMENT SPECIFICATIONS Description and preliminary calibration results for the Langley hypersonic CP4 tunnel [NASA-TH-78800] N79-N79-13061 BRROR ANALYSIS An analysis of radio navigation sensor accuracies associated with area navigation (RNAV) [AD-A058544] N79-12055 BRROR DETECTION CODES GPS multipath error model --- Global Positioning System A79-16167 ESCAPE SYSTEMS Can government specified reliability and maintainability requirements for complex aircrew escape systems be met A79-14403 Explosive removal of egress panels for emergency escape from helicopters underwater A79-14417 A system for survival --- passenger aircraft escape systems utilizing pyrotechnics A79-14426 Aeronautical systems technology needs: Escape,

N79-12051

ESTIMATING
Effect of sampling rate and record length on the
determination of stability and control derivatives
[NASA-TH-72858] N79-12096
EULEE BOUATIONS OF NOTION
Calculation of supersonic flow past wings with
consideration of tangential discontinuities shed
from the edges within the scope of a model using
a system of Euler equations
A79-16372
EXHAUST GASES
Air pollution from aircraft operations at San Jose
Hunicipal Airport, California
[NASA-TH-78506] N79-12585
BXHAUST NOZZLES
Determination of ejector nozzle starting parameters
A79-14847
EXPERIMENTAL DESIGN
Feasibility design study for scale model of ZPG-X
airship
[AD-A058624] N79-13015
EXPLOREE SATELLITES
Considerations on the airborne use of DME
interrogators or SSR transponders for
ground-derived landing and surveillance systems
Å79-13247
BIPLOSIONS
Tests to determine the ullage explosion tolerance
of helicopter fuel tanks
[AD-A058188] N79-12074
EXPLOSIVE DEVICES
Explosive removal of egress panels for emergency
escape from helicopters underwater
A79-14417
EXTREMELY HIGH PREQUENCIES
Radar applications of millimeter waves
Addit applications of millimeter waves

## F

Application of the fault tree in fault testing and design improvement --- of aircraft components A79-16585 PAILURE BODES Operational influences on maintainability A79-15382 PABS Test methodology correlation for foreign object damage [AD-Å057322] N79-12093 PATTGOR LIPE A probability estimate of the long-term strength of aviation gas-turbine rotor blades A79-13955 Operation of long-service-life gas-turbine engines as a function of the technical state 179-16806 Low-cycle fatigue of thermal-barrier coatings at 982 deg C [NASA-TP-1322] N79-13046 [NADA-17-1322] N/9-1. PEASIBILITY ANALYSIS Feasibility study of GPS-inertial navigation for helicopters and study of advanced GPS signal processing techniques, volume 3 [ND-A057659] N79-11 Job Processing advances contact for advances for the statement of N79-12059 Lift performance indicator system feasibility study [AD-A059238] N79-12079 Investigation of the feasibility of using the discrete address beacon system data link for non-ATC communications [AD-A058453] N79-13023 FEBDBACK CONTROL An information matrix approach for aircraft parameter-insensitive control --- for C-5A wing loading alleviation 179-14977 A nonlinear approach to the design of jet engine control systems A79-15016 Peedback controlled aircraft sensitivity to parameter variations [AD-A057643] N79-12097 PIBER OPTICS Manufacturing technology for fiber optic bundle cabling --- electric cables for aircraft cabling ---- e [AD-A058954] N79-13861 FIGHTER AIRCRAFT Parametric investigation of vertical canards at large incidence angles [DGLR PAPER 78-112] A79-14070 Aerodynamic characteristics of combat aircraft at large angles of attack [DGLR PAPER 78-113] A79-14071 Engine requirements for the next generation of fighter aircraft [DGLR PAPEB 78-124] 179-14077 New technologies as basis for development of New technologies as basis for development of propulsion systems for future fighter aircraft [DGLR PAPER 78-125] A79-14 Propulsion concepts for future fighter aircraft [DGLR PAPER 78-126] A79-14 Development of anti-G valves for high performance A79-14078 A79-14079 aircraft 179-14414 An examination of the factors affecting the thrust requirements and the hover and short takeoff performance of several jet V/STOL fighter concepts [AD-A058128] N79-12068 [AD-A058128] Correlation of experimental and theoretical steady-state spinning motion for a current fighter airplane using rotation-balance aerodynamic data [AD-A058142] N79-12 Development of a high temperature rotary actuator N79-12069 for aircraft hydraulic systems [AD-A057931] N79-12070 Design charts and boundaries for identifying departure resistant fighter configurations [AD-A058043] N N79-12073 FILE COOLING On calculating the temperature state of film-cooled turbine vanes A79-14849 PINISHES Waterborne coatings for aircraft [AD-A057783] N79-12226

A79-16552

#### FINITE DIFFERENCE THEORY

FINITE DIFFERENCE THEORY A systematic procedure for generating useful conformal mappings --- application to transonic aerodynamics A79-13664 Comparative study of the convergence rates of two numerical techniques A79-13989 PINITE ELEMENT METHOD Pinite element analysis of fatigue crack growth in alfcraft components A79-15794 A finite element approach to the problem of sound propagation and attenuation in jet engine air intakes N79-13818 FINNED BODTRS Optimizing finned pilotless flight vehicle design parameters 179-14870 FINS Experimental investigation of wing fin configurations for alleviation of vortex wakes of aircraft [NASA-TH-78520] N79-12018 FIRE CONTROL Application of an extended Kalman filter to an advanced fire control system A79-15018 General principles of automatic video trackers. II Area trackers A79-15159 Analysis of the projected operational effectiveness of developmental weapon control avionics hardware [AD-A058555] N79-13040 FIRE DANAGE Douglas Aircraft cabin fire tests N79-12031 FIRE FIGHTING Comparative nozzle study for applying agueous film forming foam on large-scale fires [AD-A058562] N79-1300 N79-13064 FIRE PREVENTION Conference on Fire Resistant Materials (FIREMEN): A compilation of presentations and papers [NASA-TM-78523] The 737 aircraft flammability testing N79-12029 N79-12030 Overview of FIREMEN program at Ames Research Center N79-12040 Development of aircraft lavatory compartments with improved fire resistance characteristics N79-12041 Development of fire-resistant, low smoke generating, thermally stable end items for aircraft and spacecraft N79-12043 Fire resistant aircraft seat materials N79-12044 Pabrics for fire resistant passenger seats in aircraft N79-12045 Enclosure fire modeling N79-12046 Model fire tests on polyphosphazene rubber and polyvinyl chloride (PVC)/nitrile rubber foams N79-12047 FIREPROOFTIG Development of lightweight, fire-retardant, low smoke, high strength, thermally stable aircraft floor paneling N79-12033 Thermoplastics for aircraft interiors N79-12034 Study to develop improved fire resistant aircraft passenger seat materials, phase 2 [NASA-CE-152184] N79-12 N79-12048 Development of aircraft lavatory compartments with improved fire resistance characteristics, phase
i: Pire containment test of a wide body
allcraft lawatory module [NASA-CR-152074] N79-12151 FIRES Conference on Fire Resistant Materials (FIREMEN): A compilation of presentations and papers [NASA-TH-78523] N79-12 N79-12029 Douglas Aircraft cabin fire tests

#### SUBJECT INDEX

Fire testing in the Boeing 707 cabin section N79-12032 Dayton aircraft cabin fire model validation, phase 1 fin-infigure N79-12050 [AD-A058547] PLANE STABILITY Ignition/stabilization/atomization - Alternative fuels in gas turbine combustors 179-12982 FLAMES Flame emissivities - Alternative fuels A79-12984 PLANNARTT.TTY The 737 aircraft flammability testing N79-12030 PLAPS (CONTROL SURPACES) Bffects of wing leading-edge flap deflections on subsonic longitudinal aerodynamic characteristics of a wing-fuselage configuration with a 44 deg swept wing [NASA-TP-1351] N79-13002 Effect of operational envelope limits on teetering rotor flapping [AD-A059187] N79-13030 FLAT PLATES Measurements in three-dimensional turbulent boundary layer on a yawed flat plate induced by leading edge vortex A79-13150 Experimental study of an asymmetric thermal wake A79-13158 FLIGHT CHARACTERISTICS The Lynx hingeless rotor system and flight characteristics --- military helicopter A79-16241 The M-15-aircraft (samolot M-15) [NASA-TM-75586] N79-12063 Preliminary airworthiness evaluation EH-1H helicopter quick fix, phase 1A [AD-A058785] N79-13027 Effect of operational envelope limits on teetering rotor flapping [AD-A059187] N79-13030 FLIGHT CONTROL Onboard navigation and flight control integrated system architecture A79-13251 Impact of new navigation methods on flight guidance in the terminal maneuvering area [DGLE PAPER 78-135] A79-144 MILECS - An integrated navigation and air traffic control control for the frame mode of 179-14085 control system for the future needs of international aviation International aviation [DGLR PAPER 78-136] Design of the TKF system in relation to experience with the CCV-F104 program and functional redundancy --- digital flight control systems for tactical fighter aircraft [DGLR PAPER 78-139] A79-1400 A79-14086 A79-14088 Information distribution in distributed microprocessor based flight control systems A79-14978 High angle of attack flight control using stochastic model reference adaptive control A79-15020 Flight control safety - A total systems approach A79-15371 Flight profile investigation for microwave landing system A79-16162 Operational requirements for flight control and navigation systems for short haul transport aircraft alfcraft N79-121 [NASA-CR-152208] N79-121 Investigation of the cross-ship comparison monitoring method of failure detection in the HIMAT RPRV --- digital control techniques using N79-12054 arborne microprocessors [NASA-CE-144879] N Design charts and boundaries for identifying N79-12064 departure resistant fighter configurations N79-12073 [AD-A0580431 A design method with application to prefilters and sampling-rate selection in digital flight control systems N79-12095 Feedback controlled aircraft sensitivity to parameter variations [AD-A057643] N79-12097

N79-12031

PLOW EQUATIONS

Design and test of the 172K fluidic rudder [NASA-CE-158974] N79-13055 FLIGHT CREWS The air combat maneuvering range /ACMB/, a new approach to aircrew training A79-13220 FLIGHT INSTRUMENTS Flight and navigation instruments for general aviation A79-13254 Chief features of future helicopter avionics A79-16238 Lift performance indicator system feasibility study [AD-A059238] FLIGET MECHANICS N79-12079 Technical evaluation report on the Specialists Meeting of the Plight Mechanics Panel on Ploted Alrcraft Environment Simulation Techniques N79-12080 I AGAED-AR-1261 FLIGHT OPTIMIZATION Cross-country sailplane flight as a dynamic optimization problem A79-13672 Unmanned flight vehicle design parameter selection --- control configured optimization 179-14859 Optimizing finned pilotless flight vehicle design parameters 179-14870 Optimizing linear flight vehicle stabilization systems with orthogonal filters 179-14871 FLIGHT RECORDERS An economical approach to an accident information retrieval system /AIRS/ 179-14419 Hicrocomputer based flight data recorder/monitor with solid state memory [AD-A057990] N79-12750 PLIGHT SAFETY Vegas, Nev., December 5-8, 1977, Proceedings A79-14401 Can government specified reliability and Maintainability requirements for complex aircrew escape systems be met A79-14403 Parachute partial inversions 179-10424 Flight control safety - A total systems approach 179-15371 Automated OMEGA/VLF monitoring and forecasting for air traffic safety enhancement - A progress report A79-16164 Navigational systems requirements via collision Fisk model --- for aircraft 179-16171 Improvement of safety for helicopter crews 179-16243 PLIGHT SIMULATION Flight profile investigation for microwave landing system 179-16162 Investigation of motion base drive techniques [AD-A053830] N79-13065 Flight Dynamics Laboratory at SLL [SAND-78-8240] N79-13068 PLIGHT SIMULATORS Flight simulators --- Russian book A79-14475 A dynamic calibrating apparatus for cross derivative experiments --- in high performance aırcraft design A79-15665 Evaluation of a Low Fidelity Simulator (LFS) for instrument training N79-12102 [AD-A058139] program for determining flight simulator field-of-view requirements A [AD-A058932] 879-13063 Contributions of platform motion to simulator training effectiveness. Study 1: Basic contact [AD-A058416] N79-13066 FLIGHT TEST VEHICLES An air launched test vehicle for ejection seat Parachutes A79-14930

FLIGHT TESTS GPS Phase I user equipment field tests 179-14193 The effectiveness of pilot warning instruments -An engineering model based upon flight test data 179-14411 Performance evaluation of the experimental BCAS /Beacon Collision Avoidance System/ 179-14412 Aircraft aerodynamic coefficient estimation . 14974 B-52B-008/DTV (Drop Test Vehicle) configuration 1 (with and without fins) flight test results -captive flight and drop test missions [ NASA-CR-1508551 N79-12065 C-130 weldbonded fuselage panel flight evaluation program [AD-A057928] N79-1 Testing the P-18 at the US Naval Air Test Center N79-12071 [AD-A058036] N79-12076 AB-1G helicopter main rotor flow survey N79-12078 FBD-20574431 Effect of structural parameters on the flap-lag forced response of a rotor blade in forward flight N79-12998 Initial flight test of a Loran-C receiver/data collection system [NASA-CR-157629] Design and test of the 172K fluidic rudder [NASA-CR-158974] N79-13018 N79-13055 program for determining flight simulator field-of-view requirements [AD-A058932] N79-13063 PLIGHT TRAINING The air combat maneuvering range /ACHE/, a new approach to aircrew training A79-13220 360-deg non-programmed visual display --- for flight training 179-15152 Evaluation of a Low Fidelity Simulator (LFS) for instrument training [AD-A058139] N79-12102 PLIGHT VEHICLES Fundamentals of the electrical equipment of flight vehicles. Parts 1 & 2 --- Russian book **X79-13975** Automatic resonance condition maintenance during multipoint flight vehicle vibration excitation A79-14869 Optimizing linear flight vehicle stabilization systems with orthogonal filters 179-14871 FLOORS Development of lightweight, fire-retardant, low smoke, high strength, thermally stable aircraft floor paneling N79-12033 FLOW DEFLECTION Determination of the deflection angle of a jet impinging on a deflector with an end plate ---for thrust reversers A79-16789 FLOW DISTORTION Reasurements of inlet flow distortions in an axial flow fan (6 and 9 blade rotor) [NASA-CR-157842] N79-1300 N79-13009 FLOW DISTRIBUTION Measurements in an axisymmetric turbulent boundary layer with weak and strong three-dimensional disturbances A79-13151 Aro-is Aerodynamic field induced by a jet penetrating a cross flow at subsonic velocities [ONERA, TP NO. 1978-81] A79-13 Plow-field in a vortex with breakdown above sharp A79-13991 edged delta wings [NASA-TH-75339] N79-12017 Compressible viscous flowfields and airframe forces induced by two-dimensional lift jets in ground effect [AD-A059231] N79-1 N79-12022 FLOW BOUNTIONS Calculation of the flow with separation for airfoils and multi-element airfoil systems placed in proximity of the ground or in closed tunnels A79-13295

FLOW GEOMETRY

SUBJECT INDEX

FLOW GEOMETRY Design of two-dimensional external compression supersonic inlets A79-14517 FLOW BEASUREMENT Measurements in three-dimensional turbulent boundary layer on a yawed flat plate induced by leading edge vortex A79-13150 FLOW STABILITY The use of sound absorbing walls to reduce dynamic interference in wind tunnels N79-13062 FLOW THEORY Oscillating airfoils. II - Newtonian flow theory and application to power-law bodies in hypersonic flow A79-13976 FLOW VISUALIZATION Experimental investigation of the subwing tip and its vortex structure [NASA-CR-3058] N79-13005 FLUID AMPLIFIERS Investigation of a low-cost servoactuator for HYSAS [AD-A059188] N79-13059 PLUID DYNAMICS Technical evaluation report on the Fluid Dynamics Panel Symposium on Unsteady Aerodynamics [AGARD-AR-128] PLUID FILES N79-12028 Topics in fluid film bearing and rotor bearing system design and optimization; Proceedings of the Design Engineering Conference, Chicago, Ill., April 17-20, 1978 A79-16010 FLUIDICS Design and test of the 172K fluidic rudder [NASA-CB-158974] N79-13055 FLUOBO COMPOUNDS Description and preliminary calibration results for the Langley hypersonic CF4 tunnel [NASA-TH-78800] N79-13061 PLUTTER ANALYSIS Influence of some factors on GTE turbine blade vibrational energy dissipation A79-14845 Influence of stator wane canting on alternating stress level in turbine rotor blades A79-14848 Airplane wing self-oscillatory bending-torsion vibrations 179-14865 Automatic resonance condition maintenance during multipoint flight vehicle vibration excitation A79-14869 Comparative study between two different active flutter suppression systems A79-16495 An experimental study of the dynamic forces acting on an aerofoil N79-12000 PLY BT WIRE CONTROL Testing the P-18 at the US Naval Air Test Center [AD-A058036] N79-12 N79-12076 PLYING EJECTION SEATS Paracone ejection seat --- evaluated and compared to present parachute system A79-14420 An air launched test vehicle for ejection seat parachutes 179-14430 FLYING PERSONNEL A systemized approach to helicopter safety A79-14418 FOREBODIES herodynamic characteristics of forebody and nose strakes based on F-16 wind tunnel test experience. Volume 2: Data base experience. Volu [NASA-CR-158922] N79-12066 FREE WING AIRCRAFT Free wing assembly for an aircraft [NASA-CASE-PRC-10092-1] N79-12061 FREIGHT COSTS The total energy cost of freight transport A79-14322 PREONENCIES Radar applications of millimeter waves 179-16552

PRECURECY ASSTGNEENT Expansion of the 960 to 1 215 MHz band use -Aspects, achievements, goals --- for integrated aircraft communication, navigation and identification systems A79-13265 FUEL CONBUSTION Alternative hydrocarbon fuels: Combustion and chemical kinetics; SQUID Workshop, Loyola College, Columbia, Hd., September 7-9, 1977, Technical Papers A79-12977 Future fuels in gas turbine engines A79-12979 Ignition/stabilization/atomization - Alternative fuels in gas turbine combustors A79-12982 Flame emissivities - Alternative fuels A79-12984 The role of fundamental combustion in the future aviation fuels program --- carbon formation in gas turbine primary zones N79-13195 Characteristics and combustion of future hydrocarbon fuels N79-13196 FUEL CONSUMPTION Resource conservation through airborne electronics A79-13079 Technology for aircraft energy efficiency A79-14136 Energy efficient engine preliminary design and integration study [NASA-CR-135396] N79-12084 Aircraft Engine Puture Puels and Energy Conservation [AGARD-LS-96] N79-13192 Future aviation fuels fuel suppliers views N79-13194 Engine component improvement and performance retention N79-13198 Low energy consumption engines N79-13199 Energy conservation aircraft design and operational procedures N79-13200 FUEL PLOW Influence of liquid oscillations in fuel line on head of pump operating in regimes without reverse flow A79-14834 Parametric method for diagnosing the state of aircraft engines on the basis of limited information A79-16781 FUEL PUMPS Influence of liquid oscillations in fuel line on head of pump operating in regimes without reverse flow A79-14834 FUEL SYSTERS Impact of future fuel properties on aircraft engines and fuel systems N79-13197 FUEL TANKS Tests to determine the ullage explosion tolerance of helicopter fuel tanks [AD-A058188] N79-12074 Development of a blast simulator for testing simulated aircraft fuel tanks FAD-A0588161 N79-13034 FUNCTION GENERATORS Acousto-optic methods of character generation for aircraft laser displays A79-15178 PUSELAGES A theoretical investigation of noise reduction through the cylindrical fuselage of a twin-engine, propeller-driven aircraft [NASA-TP-1325] N79-13821 G

GAS DYNAMICS Experimental study of the gasdynamic characteristics of a nozzle guide vane row with air ejection onto the vane surface \\179-16787

A-20

GROUND EFFECT

GAS EXPANSION Density changes and turbulence production in the expansion or compression of a turbulent flow at supersonic speed A79-13180 GAS TURBINE PHGINES Future fuels in gas turbine engines A79-12979 Ignition/stabilization/atomization - Alternative fuels in gas turbine combustors A79-12982 Flame emissivities - Alternative fuels A79-12984 A probability estimate of the long-term strength of aviation gas-turbine rotor blades A79-13955 Representation of compressor characteristics in coordinates convenient for computer calculation of GTE parameters A79-14844 Influence of some factors on GTE turbine blade vibrational energy dissipation \$79-14845 On calculating the temperature state of film-cooled turbine vanes A79-14849 Application of shock-tube technology to the measurement of heat-transfer rate to gas turbine components A79-15211 The Rolls-Royce Gem turboshaft engine for helicopters and its future developments A79-16237 Adjustment diagnostics for gas turbine engine controls A79-16439 Status of the FT9 engine condition monitor system /EC #/ A79-16441 LM2500 condition and performance monitoring system --- gas turbine for ship propulsion 179-16442 Applications of DS composites in aircraft gas turbines --- directional solidification A79-16512 Analytical representation of turbine characteristics in a form convenient for computer-aided computation of gas-turbine engine parameters A79-16802 Operation of long-service-life gas-turbine engines as a function of the technical state A79-16806 Experimental clean combustor program: Phase 3: Turbulence measurement addendum [NASA-CR-135422] N79-12088 Development of sprayed ceramic seal systems for turbine gas path sealing [NASA-TH-79022] N79-12223 Cold-air performance of free power turbine designed for 112-kilowatt automotive gas-turbine engine 3: Effect of stator vane end clearances on performance [NASA-TM-78956] N79-13049 Analytical evaluation of the impact of broad specification fuels on high bypass turbofan engine combustors [NASA-CR-159454] N79-13050 Puture fuels for aviation N79-13193 GAS TURBINES Analytical representation of turbine characteristics in a form convenient for computer-aided computation of gas-turbine engine parameters A79-16802 Wear of seal materials used in aircraft propulsion systems [NASA-TH-79003] N79-12204 GENERAL AVIATION AIRCRAFT Impact of fuel availability and other cost trends on general aviation A79-13078 Technological advancements in general aviation avionics A79-13083 Effect of forward speed on noise emission and thrust of small aircraft propellers [DGLR PAPER 78-127] A79-14080

Basic avionics module design for general aviation aircraft [ NASA-CE-158953] N79-12081 NASA research on general aviation power plants [NASA-TH-79031] N79 N79-12086 GINBALS On mechanics of gyroscopes in gimbal suspension A79-14209 Dynamics of nonideal gyroscopic systems A79-14212 Composite gimbal materials study [AD-A059089] N79-13083 GLASS FIBERS Manufacturing technology for fiber optic bundle cabling --- electric cables for aircraft [AD-A058954] N79-13861 GLIDE PATES Cross-country sailplane flight as a dynamic optimization problem A79-13672 GLIDERS Cross-country sailplane flight as a dynamic optimization problem A79-13672 GLOBAL POSITIONING SYSTEM Design of a spread-spectrum navigation receiver /Navstar/ A79-13248 The AN/ARN-132 Navstar navigator A79-13276 Principle of operation of Navstar and system characteristics A79-14183 GPS receiver operation A79-14189 Texas Instruments Phase I GPS user equipment A79-14190 Performance enhancements of GPS user equipment A79-14191 Test and evaluation procedures for the GPS user equipment A79-14192 GPS Phase I user equipment field tests A79-14193 Integration of GPS with inertial navigation systems 179-14194 GPS for civil aviation - A new approach to improved civil air operations --- Global Positioning System 179-16166 GPS multipath error model --- Global Positioning System A79-16167 Airlines long-range navigation assessment A79-16176 Functional requirements of the interface between the NAVSTAR GPS receiver model X and the advanced inertial reference sphere, volume 2 [AD-A057656] N79 N79-12058 Peasibility study of GPS-inertial navigation for helicopters and study of advanced GPS signal processing techniques, volume 3 [AD-A057659] N79-12059 GORES Parachute partial inversions A79-14424 GOVERBRENT/INDUSTRY RELATIONS Airlines long-range navigation assessment 179-16176 GRAPHITE Priction and wear of carbon-graphite materials for high-energy brakes 179-16679 GRAPHITE-BPOXY COMPOSITE MATERIALS Reproducibility of structural strength and stiffness for graphite-epory aircraft spoilers [NASA-TH-78723] N79-12 N79-12156 Performance of graphite epoxy as an antenna ground plane [AD-A058346] GROUND EFFECT N79-13247 Compressible viscous flowfields and airframe forces induced by two-dimensional lift jets in ground effect AD-A0592311 N79-12022

## GROUND EFFECT (ABRODYNAMICS)

GROUND EFFECT (AERODYNAMICS) Calculation of the flow with separation for airfoils and multi-element airfoil systems placed in proximity of the ground or in closed +unnale 179-13295 GROUND EFFECT MACHINES Integration of air cushion landing system technology into the JINDIVIK remotely piloted vehicle Venicle [AD-A058004] GROUND SUPPORT EQUIPMENT VOR - Its past, present, and future N70-12075 A79-16161 Performance of graphite epoxy as an antenna ground plane [AD-A0583461 N79-13247 GROUND TESTS Operator and technician tasks for the heads-up display test set and versatile avionics shop test /VAST/ A79-16446 GROUND-AIR-GROUND COMMUNICATIONS Ground-air and air-ground communications links -Voice and data link in different systems A79-13234 Collision avoidance in an integrated system. I Advantages of the capability A79-13258 The AGDLS - A multipurpose system for in-flight evaluation of new ATC techniques --- Air Ground Data Link System 179-13264 Sea-air rescue and offshore aerial navigation using Loran C 179-13270 GUIDANCE (MOTION) DANCE (BUILON) Contributions of platform motion to simulator training effectiveness. Study 1: Basic contact [ AD-A058416 ] N79-13066 GUTDE VANES Experimental study of the gasdynamic characteristics of a nozzle guide wane row with air ejection onto the wane surface 179-16787 GUST LOADS Aerodynamic forces in finite wings in oscillatory flow - An experimental study A79-13980 Study of the integration of active control elements in the high lift system of a transport aircraft into maneuver control, gust-load control, and direct control of lift [DGLR PAPER 78-111] A79-14 A79-14069 **GYROSCOPRS** Inertial technology and reliability --- for navigation systems A79-16584 SLIC-7 laser gyro investigations --- thermal and storage stability [AD-A059028] N79-13021 GYROSCOPIC STABILITY Comparison of typical gyro-errors for strapdown applications A79-14662 Inertial measuring unit for strapdown application A79-14663 **GYROSTABILIZEES** Considerations on optimal self-alignment of gyrostabilized platforms A79-14671

# Н

- HEAD-UP DISPLAYS Acousto-optic methods of character generation for aircraft laser displays A79-15178 Presentation of thermal or residual-light TV images on head-up displays for night or all-weather operations --- for military helicopters A79-16240 Operator and technician tasks for the heads-up display test set and versatile avionics shop test /VAST/
  - 179-16446

## ------

Head aiming throughing approach in a boligon	+
Head aiming/tracking accuracy in a helicop environment	
[AD-A058444] Holographic lens for pilot's head up displ	N79-13041 ay,
phase 4 [AD-A058660]	N79-13043
<b>HEAT RECHANGERS</b> Performance of hot fuel in a single tube h	eat
Performance of hot fuel in a single tube h exchanger test rig	N79-13183
[AD-A058744] HEAT FLUX	
Application of shock-tube technology to th measurement of heat-transfer rate to gas	
components	A79-15211
HEAT MEASUREMENT Application of shock-tube technology to th	e
measurement of heat-transfer rate to gas components	turbine
HELICOPTER CONTROL	A79-15211
Automatic stabilization of helicopters book	Russian
Application of a north seeking heading and	A79-14550
attitude reference for the autonomous na of helicopters	<b>v</b> igation
	A79-14668
Optimal control of helicopter longitudinal on the basis of an operational algorithm	
Integrated computer-display system for mod	A79-14873 ern
anti-tank/combat helicopters	A79-16233
Chief features of future helicopter avioni	cs 179-16238
HELICOPTER DESIGN Explosive removal of egress panels for eme	rgency
escape from helicopters underwater	λ79-14417
Analysis of the economic benefits of utili	
helicopter safety design features	<b>A79-15373</b>
Rotorcraft technology for the year 2000	A79-16229
MBB helicopters for the army	A79-16234
Important criteria for the definition and of future helicopter powerplants	design
Development of the UH-60A helicopter	A79-16236
Trends in helicopter rotor head design	A79-16239
Composite materials in helicopters	A79-16244
Why the ALAT chose the 'Gazelle/Hot' /SA-3	A79-16514
antitank helicopter	A79-16976
Head aiming/tracking accuracy in a belicop environment	
[AD-A058444]	N79-13041
HELICOPTER ENGINES Advanced turbine powerplants for future he	licopter
systems	A79-16228
New technological advances in the developm helicopter turbine powerplants for the 1	980's
Important criteria for the definition and	A79-16232 design
of future helicopter powerplants	A79-16236
The Rolls-Royce Gem turboshaft engine for helicopters and its future developments	
Review of engine/airframe/drive train dyna	A79-16237
interface development problems [AD-A057932]	N79-12092
Engine/airframe/drive train dynamic interfa	
documentation [AD-A058197]	N79-12094
HELICOPTER PERFORMANCE Preventing helicopter mid-air collisions w	1th the
proximity warning device	A79-14413
Barly identification of high-maintenance h	elicopters A79-15411

.

IMPACT STRENGTH

Lynx reliability and maintainability design and	
military service experience helicopter	
performance	
A79-16242	
Improvement of safety for helicopter crews	
A79-16243	
Lift performance indicator system feasibility study	
[AD-A059238] N79-12079	
Preliminary arrworthiness evaluation EH-1H	
helicopter guick fix, phase 1h	
[AD-A058785] N79-13027	
HELICOPTER PROPELLER DEIVE	
The Lynx hingeless rotor system and flight	
characteristics military helicopter	
۸79-16241 A	
Trends in helicopter rotor head design	
A79-16244	
A laboratory study of the subjective response to	
helicopter blade-slap noise	
[NASA-CR-158973] N79-13819	
HELICOPTERS	
Development and evaluation of a helicopter-borne	
water-quality monitoring system	
A 79-15085	
Helicopter navigation goals	
A79-16160	
Comprehensive helicopter analysis: A state of the	
art review	
[NASA-TH-78539] N79-12019	
Peasibility study of GPS-inertial navigation for	
helicopters and study of advanced GPS signal	
processing techniques, volume 3	
[AD-A057659] N79-12059	
Effect of operational envelope limits on testering	
rotor flapping	
[AD-A059187] N79-13030	
Research on helicopter rotor noise	
[AD-A058388] N79-13054	
Investigation of a low-cost servoactuator for HYSAS	
[AD-A059188] N79-13059	
HIGH TEMPEBATURE	
Development of a high temperature rotary actuator	
for aircraft hydraulic systems	
[AD-A057931] N79-12070	
HOLOGRAPHY	
BOLOGRAPHY Bolographic lens for pilot's head up display, phase 4	
Bolographic lens for pilot's head up display,	
Bolographic lens for pılot's head up dısplay, phase 4	
Holographic lens for pılot's head up dısplay, phase 4 [AD-A058660] N79-13043 HORIZONTAL PLIGHT	
Holographic lens for pılot's head up dısplay, phase 4 [AD-A058660] N79-13043	
Holographic lens for pılot's head up dısplay, phase 4 [AD-A058660] N79-13043 HORIZOHTAL FLIGHT A relatıve motion analysis of horizontal collision	
Holographic lens for pılot's head up dısplay, phase 4 [AD-A058660] N79-13043 HOBIZOWTAL FLIGHT A relatıve motion analysis of horizontal collision avoidance	
Eolographic lens for pılot's head up dısplay, phase 4 [AD-A058660] N79-13043 HORIZOWTAL FLIGHT A relative motion analysis of horizontal collision avoidance A79-14410 EOVERING	
Holographic lens for pılot's head up dısplay, phase 4 [AD-A058660] N79-13043 HOBIZONTAL FLIGHT A relative motion analysis of horizontal collision avoidance A79-14410 HOVERING An examination of the factors affecting the thrust	
Holographic lens for pılot's head up dısplay, phase 4 [AD-A058660] N79-13043 HOEIZONTAL PLIGHT A relatıve motion analysis of horizontal collision avoidance A79-14410 BOVERING An examination of the factors affecting the thrust reguirements and the hower and short takeoff	
Holographic lens for pılot's head up dısplay, phase 4 [AD-A058660] N79-13043 HOBIZONTAL FLIGHT A relative motion analysis of horizontal collision avoidance A79-14410 HOVERING An examination of the factors affecting the thrust	
Bolographic lens for pilot's head up display, phase 4         [AD-A058660]       N79-13043         HORIZOWTAL FLIGHT       A relative motion analysis of horizontal collision avoidance         A relative motion analysis of horizontal collision avoidance       N79-14410         HOVERING       An examination of the factors affecting the thrust reguirements and the hover and short takeoff performance of several jet V/STOL fighter concepts [AD-A058128]       N79-12068	
Holographic lens for pılot's head up dısplay, phase 4 [AD-A058660] N79-13043 HOEIZOBTAL PLIGHT A relative motion analysis of horizontal collision avoidance A79-14410 HOVERING An examination of the factors affecting the thrust reguirements and the hover and short takeoff performance of several jet V/STOL fighter concepts [AD-A058128] N79-12068 HUMAN FACTORS ENGINEERING	
Bolographic lens for pilot's head up display, phase 4         [AD-A058660]       N79-13043         HORIZOWTAL FLIGHT       A relative motion analysis of horizontal collision avoidance         A relative motion analysis of horizontal collision avoidance       N79-14410         HOVERING       An examination of the factors affecting the thrust reguirements and the hover and short takeoff performance of several jet V/STOL fighter concepts [AD-A058128]       N79-12068	
<ul> <li>Bolographic lens for pilot's head up display, phase 4 <ul> <li>[AD-A058660]</li> <li>N79-13043</li> </ul> </li> <li>HOBIZONTAL PLIGHT <ul> <li>A relative motion analysis of horizontal collision avoidance</li> <li>A79-14410</li> </ul> </li> <li>BOVERING <ul> <li>An examination of the factors affecting the thrust reguirements and the hover and short takeoff performance of several jet V/STOL fighter concepts [AD-A058128]</li> <li>N79-12068</li> </ul> </li> <li>HUMAN PACTORS PHGINEREING <ul> <li>SAFE Association, Annual Symposium, 15th, Las</li> </ul> </li> </ul>	
Eolographic lens for pılot's head up dısplay, phase 4 [AD-A058660] N79-13043 HORIZOWTAL PLIGHT A relative motion analysis of horizontal collision avoidance A79-14410 HOVERING An examination of the factors affecting the thrust reguirements and the hover and short takeoff performance of several jet V/STOL fighter concepts [AD-A058128] N79-12068 HUMAN PACTORS ENGINEBRING SAFE Association, Annual Symposium, 15th, Las Vegas, Nev., December 5-8, 1977, Proceedings	
Holographic lens for pılot's head up dısplay, phase 4 [AD-A058660] N79-13043 HOEIZOHTAL PLIGHT A relative motion analysis of horizontal collision avoidance A79-14410 HOVERING An examination of the factors affecting the thrust reguirements and the hover and short takeoff performance of several jet V/STOL fighter concepts [AD-A058128] N79-12068 HUMAN FACTORS ENGINEBEING SAFE Association, Annual Symposium, 15th, Las Vegas, Nev., December 5-8, 1977, Proceedings A79-14401	
<ul> <li>Bolographic lens for pilot's head up display, phase 4 <ul> <li>[AD-A058660]</li> <li>N79-13043</li> </ul> </li> <li>HOBIZONTAL PLIGHT <ul> <li>A relative motion analysis of horizontal collision avoidance</li> <li>A79-14410</li> </ul> </li> <li>HOVERING <ul> <li>An examination of the factors affecting the thrust reguirements and the hover and short takeoff performance of several jet V/STOL fighter concepts [AD-A058128]</li> <li>N79-12068</li> </ul> </li> <li>HUMAN FACTORS BUGINEBEING <ul> <li>SAFE Association, Annual Symposium, 15th, Las Vegas, Nev., December 5-8, 1977, Proceedings A79-14401</li> <li>Development of anti-G valves for high performance</li> </ul> </li> </ul>	
Holographic lens for pilot's head up display, phase 4 [AD-A058660] N79-13043 HOEIZOBTAL FLIGHT A relative motion analysis of horizontal collision avoidance A79-14410 HOVERING An examination of the factors affecting the thrust requirements and the hower and short takeoff performance of several jet V/STOL fighter concepts [AD-A058128] N79-12068 HUMAN PACTORS ENGINEERING SAFE Association, Annual Symposium, 15th, Las Vegas, Nev., December 5-8, 1977, Proceedings A79-14401 Development of anti-G valves for high performance aircraft A79-14414	
<ul> <li>Bolographic lens for pilot's head up display, phase 4 <ul> <li>[AD-A058660]</li> <li>N79-13043</li> </ul> </li> <li>HOBIZOBTAL PLIGHT <ul> <li>A relative motion analysis of horizontal collision avoidance</li> <li>A79-14410</li> </ul> </li> <li>BOVERING <ul> <li>An examination of the factors affecting the thrust reguirements and the hover and short takeoff performance of several jet V/STOL fighter concepts [AD-A058128]</li> <li>N79-12068</li> </ul> </li> <li>BUBAN FACTORS BUGINEBEING <ul> <li>SAFE Association, Annual Symposium, 15th, Las Vegas, Nev., December 5-8, 1977, Proceedings A79-14401</li> <li>Development of anti-G valves for high performance aircraft</li> <li>A79-14414</li> </ul> </li> <li>Explosive removal of egress panels for emergency</li> </ul>	
Holographic lens for pilot's head up display, phase 4 [AD-A058660] N79-13043 HOEIZOBTAL FLIGHT A relative motion analysis of horizontal collision avoidance A79-14410 HOVERING An examination of the factors affecting the thrust requirements and the hower and short takeoff performance of several jet V/STOL fighter concepts [AD-A058128] N79-12068 HUMAN PACTORS ENGINEERING SAFE Association, Annual Symposium, 15th, Las Vegas, Nev., December 5-8, 1977, Proceedings A79-14401 Development of anti-G valves for high performance aircraft A79-14414	
Holographic lens for pilot's head up display, phase 4         [AD-A058660]       N79-13043         HOEIZOBTAL PLIGHT       A relative motion analysis of horizontal collision avoidance         A relative motion analysis of horizontal collision avoidance       N79-14410         HOVERING       N79-14410         HOVERING       N79-14410         HOVERING       N79-14410         SAFE Association, of the factors affecting the thrust requirements and the hover and short takeoff performance of several jet V/STOL fighter concepts [AD-A058128]         HUMAN PACTORS ENGINEERING       N79-12068         SAFE Association, Annual Symposium, 15th, Las Vegas, Nev., December 5-8, 1977, Proceedings A79-14401         Development of anti-G valves for high performance aircraft       A79-14414         Explosive removal of egress panels for emergency escape from helicopters underwater       A79-14417	
Holographic lens for pilot's head up display, phase 4 [A-A058660] N79-13043 HOBIZOWTAL FLIGHT A relative motion analysis of horizontal collision avoidance A79-14410 HOVERING An examination of the factors affecting the thrust reguirements and the hover and short takeoff performance of several jet V/STOL fighter concepts [AD-A058128] N79-12068 HUMAN FACTORS ENGINEERING SAFE Association, Annual Symposium, 15th, Las Vegas, Nev., December 5-8, 1977, Proceedings A79-14401 Development of anti-G valves for high performance aircraft Liposive removal of egress panels for emergency escape from helicopters underwater	
Holographic lens for pilot's head up display, phase 4         [Ab-A058660]       N79-13043         HOBIZOWTAL FLIGHT       A relative motion analysis of horizontal collision avoidance         A relative motion analysis of horizontal collision avoidance       A79-14410         HOVERING       An examination of the factors affecting the thrust requirements and the hover and short takeoff performance of several jet V/STOL fighter concepts [AD-A058128]       N79-12068         HUMAN PACTORS ENGINEERING       N79-12068         SAFE Association, Annual Symposium, 15th, Las Vegas, Nev., December 5-8, 1977, Proceedings A79-14401       A79-14401         Development of anti-G valves for high performance aircraft       A79-14414         Explosive removal of egress panels for emergency escape from helicopters underwater       A79-14417         A statistical analysis of selected human factors involved in aviation safety       A79-14417	
<ul> <li>Bolographic lens for pilot's head up display, phase 4 <ul> <li>[AD-A058660]</li> <li>N79-13043</li> </ul> </li> <li>HOBIZOBTAL PLIGHT <ul> <li>A relative motion analysis of horizontal collision avoidance</li> <li>A79-14410</li> </ul> </li> <li>BOVERING <ul> <li>An examination of the factors affecting the thrust reguirements and the hover and short takeoff performance of several jet V/STOL fighter concepts [AD-A058128]</li> <li>N79-12068</li> </ul> </li> <li>BUTANN PACTORS ENGINERENG <ul> <li>SAFE Association, Annual Symposium, 15th, Las Vegas, Nev., December 5-8, 1977, Proceedings A79-14401</li> <li>Development of anti-G valves for high performance aircraft</li> <li>A79-14414</li> <li>Explosive removal of egress panels for emergency escape from helicopters underwater A79-14417</li> <li>A statistical analysis of selected human factors</li> </ul> </li> </ul>	
Bolographic lens for pilot's head up display, phase 4         [A-A058660]         N79-13043         HOBIZOBTAL PLIGHT         A relative motion analysis of horizontal collision avoidance         An examination of the factors affecting the thrust reguirements and the hower and short takeoff performance of several jet V/STOL fighter concepts [AD-A058128]         BUBAN PACTORS ENGINERENG SAFE Association, Annual Symposium, 15th, Las Vegas, Nev., December 5-8, 1977, Proceedings N79-14401         Development of anti-G valves for high performance aircraft         A79-14414         Explosive removal of egress panels for emergency escape from helicopters underwater         A statistical analysis of selected human factors involved in aviation safety [AD-A059284]         N79-12052         BYBRID COMPUTERS	
Bolographic lens for pilot's head up display, phase 4         [AD-A058660]       N79-13043         HOBIZOBTAL PLIGHT       A relative motion analysis of horizontal collision avoidance       N79-14410         HOVERING       N79-14410         HOVERING       N79-14410         HOVERING       N79-14410         HOVERING       N79-14410         HOVERING       N79-14410         BOVERING       N79-12068         HUMAN FACTORS ENGINEERING       N79-12068         SAFE Association, Annual Symposium, 15th, Las Vegas, Nev., December 5-8, 1977, Proceedings A79-14401       N79-14401         Development of anti-G valves for high performance aircraft       N79-14401         Explosive removal of egress panels for emergency escape from helicopters underwater       N79-14417         A statistical analysis of selected human factors involved in aviation safety [AD-A059284]       N79-12052	
Holographic lens for pilot's head up display, phase 4 [A-A058660]N79-13043HOEIZOWTAL FLIGHTN relative motion analysis of horizontal collision avoidanceN79-14410HOVERINGN resamination of the factors affecting the thrust reguirements and the hover and short takeoff performance of several jet V/STOL fighter concepts [AD-A058128]N79-12068HUMAN PACTORS ENGINEERING SAFPE Association, Annual Symposium, 15th, Las Vegas, Nev., December 5-8, 1977, Proceedings A79-14401N79-14401Development of anti-G valves for high performance aircraftN79-14414Explosive removal of egress panels for emergency escape from helicopters underwaterN79-14417A statistical analysis of selected human factors involved in aviation safety [AD-A059284]N79-12052HYBRID COMPUTERS Plight Dynamics Laboratory at SLLN19-12052	
Bolographic lens for pilot's head up display, phase 4       N79-13043         [AD-A058660]       N79-13043         HOBIZOBTAL PLIGHT       A relative motion analysis of horizontal collision avoidance       N79-14410         HOVEBING       N79-14410         HOVEBING       N79-14410         HOVEBING       N79-14410         HOVEBING       N79-14410         HOVEBING       N79-14410         HOMAN PACTORS ENGINEERING       N79-12068         SAFE Association, Annual Symposium, 15th, Las Vegas, Nev., December 5-8, 1977, Proceedings A79-14401       N79-14401         Development of anti-G valves for high performance aircraft       N79-14414         Explosive removal of egress panels for emergency escape from helicopters underwater       N79-14417         A statistical analysis of selected human factors involved in aviation safety [AD-A059284]       N79-12052         HYBRID COMPUTERS Plight Dynamics Laboratory at SLL [SAND-78-8240]       N79-13068	
Bolographic lens for pilot's head up display, phase 4         [A-A058660]       N79-13043         HOBIZOBTAL PLIGHT       A relative motion analysis of horizontal collision avoidance         A relative motion analysis of horizontal collision avoidance       A79-14410         BOVERING       An examination of the factors affecting the thrust reguirements and the hover and short takeoff performance of several jet V/STOL fighter concepts [AD-A058128]       N79-12068         BUHAN FACTORS ENGINEBEING       SAFE Association, Annual Symposium, 15th, Las Vegas, Ner., December 5-8, 1977, Proceedings A79-14401         Development of anti-G valves for high performance aircraft       A79-14401         Explosive removal of egress panels for emergency escape from helicopters underwater       A79-14417         A statistical analysis of selected human factors involved in aviation safety [AD-A059284]       N79-12052         BYBBID COMPUTERS       Plight Dynamics Laboratory at SLL [SAND-76-8240]       N79-13068         BYBRID NANDES SIZEMS       N79-13068	
Holographic lens for pilot's head up display, phase 4 [A-A058660]N79-13043HOEIZOWTAL FLIGHTN relative motion analysis of horizontal collision avoidanceN79-14410HOVERINGN79-14410HOVERINGN79-14410HOVERINGN79-14410HOVERINGN79-12068HUMAN PACTORS ENGINEERINGN79-12068SAFE Association, Annual Symposium, 15th, Las Vegas, Nev., December 5-8, 1977, Proceedings aircraftN79-14401Development of anti-G valves for high performance aircraftN79-14414Explosive removal of egress panels for emergency escape from helicopters underwaterN79-14417A statistical analysis of selected human factors involved in aviation safety [AD-A059284]N79-12052HYBRID COMPUTERS Plight Dynamics Laboratory at SLL [SAND-78-8240]N79-13068HYBRID WAVIGATION SYSTEMS Integration of GPS with inertial navigation systems	
Bolographic lens for pilot's head up display, phase 4       N79-13043         [AD-A058660]       N79-13043         HOBIZOBTAL PLIGHT       A relative motion analysis of horizontal collision avoidance       N79-14410         BOVERING       N19-14410         BOVERING       N19-14410         BOVERING       N19-14410         BOVERING       N19-14410         BOVERING       N19-14410         BOVERING       N19-14410         BOVERING       N19-12068         BUHAN FACTORS ENGINERENG       N79-12068         SAFE Association, Annual Symposium, 15th, Las Vegas, Ner., December 5-8, 1977, Proceedings       N19-14401         Development of anti-G valves for high performance aircraft       N19-14401         A statistical analysis of selected human factors involved in aviation safety [AD-8059284]       N19-12052         BYBRID COMPUTERS       N19-12052         Plight Dynamics Laboratory at SLL [SAND-78-8240]       N79-13068         HYBRID NAVIGATION SYSTEMS Integration of GPS with inertial navigation systems A79-14194	
Bolographic lens for pilot's head up display, phase 4       N79-13043         [A-A058660]       N79-13043         HOBIZOWTAL FLIGHT       A relative motion analysis of horizontal collision avoidance       N79-14410         HOVERING       N79-14410         HOVERING       N79-14410         HOVERING       N79-14410         HOVERING       N79-14410         HOVERING       N79-12068         HUHAW FACTORS ENGINEERING       N79-12068         SAFE Association, Annual Symposium, 15th, Las       Yegas, Nev., December 5-8, 1977, Proceedings         Vegas, Nev., December 5-8, 1977, Proceedings       N79-14401         Development of anti-G valves for high performance aircraft       N79-14401         Evelopment of anti-G valves for high performance aircraft       N79-14414         Explosive removal of egress panels for emergency escape from helicopters underwater       N79-14417         A statistical analysis of selected human factors involved in aviation safety       N79-12052         HYBBID COMPUTERS       N79-13068         HYBEND MUGATION SYSTEMS       N79-13068         HYBEND NUGATION SYSTEMS       N79-14194         HYDRAULIC EQUIPMENT       A79-14194	
Bolographic lens for pilot's head up display, phase 4       N79-13043         [AD-A058660]       N79-13043         HOBIZOBTAL PLIGHT       A relative motion analysis of horizontal collision avoidance       N79-14410         BOVERING       N19-14410         BOVERING       N19-14410         BOVERING       N19-14410         BOVERING       N19-14410         BOVERING       N19-14410         BOVERING       N19-14410         BOVERING       N19-12068         BUHAN FACTORS ENGINERENG       N79-12068         SAFE Association, Annual Symposium, 15th, Las Vegas, Ner., December 5-8, 1977, Proceedings       N19-14401         Development of anti-G valves for high performance aircraft       N19-14401         A statistical analysis of selected human factors involved in aviation safety [AD-8059284]       N19-12052         BYBRID COMPUTERS       N19-12052         Plight Dynamics Laboratory at SLL [SAND-78-8240]       N79-13068         HYBRID NAVIGATION SYSTEMS Integration of GPS with inertial navigation systems A79-14194	
Bolographic lens for pilot's head up display, phase 4 [A-A058660]N79-13043HOBIZOBTAL PLIGHTN relative motion analysis of horizontal collision avoidanceN79-14410HOVERINGN reamination of the factors affecting the thrust requirements and the hover and short takeoff performance of several jet V/STOL fighter concepts [AD-A058128]N79-12068HUMAN PACTORS ENGINEERINGN79-12068SAFE Association, Annual Symposium, 15th, Las Vegas, Nev., December 5-8, 1977, Proceedings A79-14401N79-14401Development of anti-G valves for high performance aircraftN79-14414Explosive removal of egress panels for emergency escape from helicopters underwaterN79-14417A statistical analysis of selected human factors involved in aviation safety [AD-A059284]N79-12052PHBRID COMPUTERS Plight Dynamics Laboratory at SLL [SAND-76-8240]N79-13068HYBRID NAVIGATION SYSTEMS Integration of GPS with inertial navigation systems A79-144194HYDENULIC EQUIPMENT Development of a high temperature rotary actuator for aircraft bydraulic systemsA79-14417	
Bolographic lens for pilot's head up display, phase 4 [A-A058660]N79-13043HOBIZOWTAL FLIGHTA relative motion analysis of horizontal collision avoidanceN79-14410HOVERINGAn examination of the factors affecting the thrust requirements and the hover and short takeoff performance of several jet V/STOL fighter concepts [AD-A058128]N79-12068HUMAN PACTORS ENGINEERINGN79-12068SAFE Association, Annual Symposium, 15th, Las Vegas, Nev., December 5-8, 1977, Proceedings A79-14401N79-14401Development of anti-G valves for high performance aircraftN79-14414Explosive removal of egress panels for emergency escape from helicopters underwaterN79-14417A statistical analysis of selected human factors involved in aviation safety [AD-A059284]N79-13068HYBRID COMPUTERS Plight Dynamics Laboratory at SLL [SAND-78-8240]N79-13068HYBRID NAUGATION SYSTEMS Integration of GPS with inertial navigation systems A79-14194N79-14194HYDRAULIC EQUIPMENT Development of a high temperature rotary actuator for aircraft hydraulic systems [AD-A057931]N79-12070	
Bolographic lens for pilot's head up display, phase 4 [A-A058660]N79-13043HOBIZOBTAL PLIGHTN relative motion analysis of horizontal collision avoidanceN79-13043HOBIZOBTAL PLIGHTN relative motion analysis of horizontal collision avoidanceN79-14410HOVEBINGN reamination of the factors affecting the thrust requirements and the hover and short takeoff performance of several jet V/STOL fighter concepts [AD-A058128]N79-14410HUMAN PACTORS ENGINEERINGN79-12068SAFE Association, Annual Symposium, 15th, Las Vegas, Nev., December 5-8, 1977, Proceedings A79-14401N79-14401Development of anti-G valves for high performance aircraftN79-14414Explosive removal of egress panels for emergency escape from helicopters underwaterN79-14417A statistical analysis of selected human factors involved in aviation safety [AD-A059284]N79-12052BYBRID COBPUTERS PLIGHT DAVIGATION SYSTEMS Integration of GPS with inertial navigation systems A79-14194N79-14194HYDRAULIC EQUIPMENT Development of a high temperature rotary actuator for aircraft hydraulic systems [AD-A057931]N79-12070HYDRAZINES Oridation of hydrazine in aqueous solutionsN79-12070	
<ul> <li>Bolographic lens for pilot's head up display, phase 4 <ul> <li>[A-A058660]</li> <li>N79-13043</li> </ul> </li> <li>HOBIZOBTAL PLIGHT <ul> <li>A relative motion analysis of horizontal collision avoidance</li> <li>A79-14410</li> </ul> </li> <li>BOVERING <ul> <li>An examination of the factors affecting the thrust requirements and the hover and short takeoff performance of several jet V/STOL fighter concepts [AD-A058128]</li> <li>N79-12068</li> </ul> </li> <li>HUMAN FACTORS ENGINEBEING <ul> <li>SAFE Association, Annual Symposium, 15th, Las Vegas, Nev., December 5-8, 1977, Proceedings A79-14401</li> <li>Development of anti-G valves for high performance aircraft</li> <li>A79-14414</li> <li>Explosive removal of egress panels for emergency escape from helicopters underwater</li> <li>Ar9-14417</li> <li>A statistical analysis of selected human factors involved in aviation safety [AD-A059240]</li> <li>HYBRID COMPUTERS</li> <li>Flight Dynamics Laboratory at SLL [SAND-76-6240]</li> <li>HYBRID NAVIGATION SYSTEMS</li> <li>Integration of GPS with inertial navigation systems A79-14194</li> </ul> </li> <li>HYDRAULIC EQUIPMENT <ul> <li>Development of a high temperature rotary actuator for aircraft hydraulic systems [AD-A057331]</li> <li>H79-12242</li> </ul> </li> </ul>	
Bolographic lens for pilot's head up display, phase 4 [A-A058660]N79-13043HOBIZOWTAL FLIGHTA relative motion analysis of horizontal collision avoidanceN79-14410HOVERINGAn examination of the factors affecting the thrust requirements and the hover and short takeoff performance of several jet V/STOL fighter concepts [AD-A058128]N79-12068HUMAN PACTORS ENGINEERINGN79-12068SAFE Association, Annual Symposium, 15th, Las Vegas, Nev., December 5-8, 1977, Proceedings A79-14401N79-14401Development of anti-G valves for high performance aircraftN79-14414Explosive removal of egress panels for emergency escape from helicopters underwaterN79-14417A statistical analysis of selected human factors involved in aviation safety [AD-A059284]N79-13068HYBRID COMPUTERS Plight Dynamics Laboratory at SLL [SAND-78-8240]N79-13068HYBRID WANGATION SYSTEMS Integration of GPS with inertial navigation systems [AD-A057931]N79-12070HYDRAULIC EQUIPMENT Development of a high temperature rotary actuator for aircraft hydraulic systems [AD-A057931]N79-12242HYDROCKERSN79-12070	
<pre>Bolographic lens for pilot's head up display, phase 4 [A-A058660] N79-13043 HOEIZOBTAL PLIGHT A relative motion analysis of horizontal collision avoidance A79-14410 BOVEBING An examination of the factors affecting the thrust requirements and the hover and short takeoff performance of several jet V/STOL fighter concepts [AD-A058128] N79-12068 HUMAN PACTORS ENGINEEBING SAFE Association, Annual Symposium, 15th, Las Vegas, Nev., December 5-8, 1977, Proceedings A79-14401 Development of anti-G valves for high performance aircraft A79-14414 Explosive removal of egress panels for emergency escape from helicopters underwater A79-14417 A statistical analysis of selected human factors involved in aviation safety [AD-A059284] N79-12052 HYBRID COMPUTERS Plight Dynamics Laboratory at SLL [SAND-76-8240] N79-13068 HYBRID NAVIGATION SYSTEMS Integration of GPS with inertial navigation systems A79-14194 HYDRAULIC EQUIPMENT Development of a high temperature rotary actuator for aircraft hydraulic systems [AD-A057931] N79-12070 HYDRAINCS SOUND N79-12242 HYDROCABEON COMBUSTION Alternative hydrocarbon fuels: Combustion and</pre>	
Bolographic lens for pilot's head up display, phase 4 [A-A058660]N79-13043BOLOGRAPHIC PLACEN relative motion analysis of horizontal collision avoidanceA relative motion analysis of horizontal collision avoidanceN relative motion analysis of sight for the second short takeoff performance of several jet V/STOL fighter concepts [AD-A058128]N regulation for the factors affecting the thrust regulation of anti-G valves for high performance aircraftN regulation factors involved in aviation safety [AD-A059284]N regulation factors involved in aviation safety [AD-A059284]N regulation of GPS with inertial navigation systems Integration of GPS with inertial navigation systems [AD-A057931]N regulations Systems [AD-A057931]N regulation of hydrazine in aqueous solutions [AD-A052329]N relative hydrocarbon fuels: Combustion and cheical kinetics; SQUID Workshop, Loyola	
<pre>Bolographic lens for pilot's head up display, phase 4 [A-A058660] N79-13043 HOEIZOBTAL PLIGHT A relative motion analysis of horizontal collision avoidance A79-14410 BOVEBING An examination of the factors affecting the thrust requirements and the hover and short takeoff performance of several jet V/STOL fighter concepts [AD-A058128] N79-12068 HUMAN PACTORS ENGINEEBING SAFE Association, Annual Symposium, 15th, Las Vegas, Nev., December 5-8, 1977, Proceedings A79-14401 Development of anti-G valves for high performance aircraft A79-14414 Explosive removal of egress panels for emergency escape from helicopters underwater A79-14417 A statistical analysis of selected human factors involved in aviation safety [AD-A059284] N79-12052 HYBRID COMPUTERS Plight Dynamics Laboratory at SLL [SAND-76-8240] N79-13068 HYBRID NAVIGATION SYSTEMS Integration of GPS with inertial navigation systems A79-14194 HYDRAULIC EQUIPMENT Development of a high temperature rotary actuator for aircraft hydraulic systems [AD-A057931] N79-12070 HYDRAINCS SOUND N79-12242 HYDROCABEON COMBUSTION Alternative hydrocarbon fuels: Combustion and</pre>	

ETDEOCARBON FUELS Alternative bydrocarbon fuels: Combustion a chemical kinetics: SQUID Workshop, Loyola	
College, Columbia, Md., September 7-9, 19 Technical Papers	
Puture fuels in gas turbine engines	179-12977
	A79-12979
Characteristics and combustion of future hydrocarbon fuels	
•	N79-13196
Impact of future fuel properties on aircras engines and fuel systems	t
HYPERBOLIC NAVIGATION	N79-13197
Loran-C time difference calculations	
[NASA-CR-157957] BYPBRSONIC PLON	N79-13019
Oscillating airfoils. II - Newtonian flow ( and application to power-law bodies in hypersonic flow	theory
	A79-13976
Comparative study of the convergence rates numerical techniques	of two
HYPERSONIC WIND TONNELS	A79-13989
Stability and pressure measurements in the	Varal
Surface Weapons Center hypervelocity tuni	
· · ·	A79-15664
HYPERVELOCITY PROJECTILES Optimum operating techniques of two-state	
hypersonic gun tunnel	
-iteration in the second	A79-13982

## 1

IDENTIFYING Expansion of the 960 to 1 215 HHz band use -Aspects, achievements, goals --- for integrated aircraft communication, navigation and identification systems A79-13265 IGNITION Ignition/stabilization/atomization ~ Alternative fuels in gas turbine combustors A79-12982 INAGE ENHANCEMENT Better utilization of SAR dynamic range --airborne display capacity improvement A79-13200 Enhancement of radar imagery by maximum entropy processing A79-13201 IMAGE PROCESSING Enhancement of radar imagery by maximum entropy processing A79-13201 Radar simulation from optical photography --- for scene prediction map in navigational guidance A79-15154 INAGING TECHNIQUES Synthetic image generation for visual simulation in training simulators using the Tornado visual Simulator as an example [DGLR PAPER 78-150] A7: 360-deg non-programmed visual display --- for flight training A79-14095 A79-15152 Visual simulation systems --- for vehicle operator training A79-15153 General principles of automatic video trackers. II - Area trackers A79-15159 INPACT DANAGE Impact of soft bodies on jet engine fan blades [AD-A058194] N79-IMPACT RESISTANCE N79-12091 Test methodology correlation for foreign object damage [AD-A057322] INPACT STRENGTH N79-12093 The Charpy impact test as a method for evaluating impact resistance of composite materials [AD-A057967] N79-12465

#### IMPACT TESTS

SUBJECT INDEX

INFORMATION MANAGRAENT

IMPACT TESTS B-52B-008/DTV (Drop Test Vehicle) configuration 1 (with and without fins) flight test results -captive flight and drop test missions FNASA-CB-150855] N79-12065 IN-FLIGHT MONITORING Considerations on the design of warning systems --- for aircraft flight malfunctioning A79-13252 The AGDLS - A multipurpose system for in-flight evaluation of new ATC techniques --- Air Ground Data Link System A79-13264 Automated OMEGA/VLF monitoring and forecasting for air traffic safety enhancement - A progress report 179-16164 CITS - Tomorrow's test system today --- Central Integrated Test System for B-1 avionics A79-16431 Shop test success is a function of the airborne system design --- in F-16 avionics A79-16432 TF 41 condition monitoring system effectiveness stndv A79-16440 INCOMPRESSIELE FLOW Calculation of the flow with separation for airfoils and multi-element airfoil systems placed in proximity of the ground or in closed tunnels 179-13295 Lifting-line theory of oblique wings A79-13988 INDEPENDENT VARIABLES Effect of structural parameters on the flap-lag forced response of a rotor blade in forward flight N79-12998 INERTIAL GUIDANCE SLIC-7 laser gyro investigations --- thermal and storage stability N79-1 [AD-A059028] N79-13021 INERTIAL NAVIGATION Coupling of ILS and inertial data in all weather approach and landing operations A79-13261 Integration of GPS with inertial navigation systems A79-14194 Application of a north seeking heading and attitude reference for the autonomous navigation of helicopters A79-14668 Designing-in reliability - A new approach --- for F-18 Inertial Navigation System A79-15369 Navigation systems for USAF aircraft through the year 2000 A79-16159 Inertial technology and reliability --- for navigation systems A79-16584 INERTIAL PLATFORMS Inertial measuring unit for strapdown application A79-14663 Considerations on optimal self-alignment of gyrostabilized platforms A79-14671 INERTIAL REFERENCE SYSTEMS Hultifunction Inertial Reference Assembly Technology (MIRAT) simulation development, configuration evaluation, and test plan development FAD-A0573241 N79-12057 Functional requirements of the interface between the NAVSTAR GPS receiver model X and the advanced inertial reference sphere, volume 2 [AD-A057656] INFLATABLE STRUCTURES N79-12058 Development of anti-G valves for high performance aircraft A79-14414 Paracone ejection seat --- evaluated and compared to present parachute system A79-14420 INFORMATION PLOW Information distribution in distributed microprocessor based flight control systems 14978

An information matrix approach for aircraft parameter-insensitive control --- for C-5A wing loading alleviation A79-14977 THFRARED IMAGERY Presentation of thermal or residual-light TV images on head-up displays for night or all-weather operations --- for military helicopters A79-16240 Infrared resolution target system A79-16550 INFRARED TRACKING Infrared resolution target system 179-16550 TNLET PLOW Design of two-dimensional external compression supersonic inlets A79-14517 An approach to optimum subsonic inlet design [NASA-TM-79051] N79-12020 Measurements of inlet flow distortions in an axial flow fan (6 and 9 blade rotor) [NASA-CR-157842] N79-1300 N79-13009 INLET PRESSURE Determination of ejector nozzle starting parameters 179-14847 INSTRUMENT APPROACH Development of a microwave multilateration system for VTOL landing guidance A79-13273 INSTRUMENT COMPENSATION Comparison of typical gyro-errors for strapdown applications A79-14662 INSTRUMENT ERRORS Comparison of typical gyro-errors for strapdown applications A79-14662 Bearing errors in the VHF omnirange due to scattering from wires --- in aircraft receiver A79-15460 A new L-band MLS/DME with high accuracy A79-16537 INSTRUMENT LANDING SYSTEMS Coupling of ILS and inertial data in all weather approach and landing operations 179-13261 System for confirming ILS or MLS for Cat III type landing without decision height A79-13262 INTAKE SYSTEMS An approach to optimum subsonic inlet design [NASA-TM-79051] N N79-12020 INTERFACES Review of engine/airframe/drive train dynamic interface development problems [AD-A057932] N79-12092 Engine/airframe/drive train dynamic interface documentation FAD-A0581971 N79-12094 INTERNAL CONBUSTION BRGINES Flame emissivities - Alternative fuels 179-12984 INVERSIONS Parachute partial inversions 179-14424 J

Impact of soft bodies on jet engine fan blades [AD-A058194] N79

Time-dependent failure rates for jet aircraft

The effect of shear layer instability on jet

Direct correlation of noise and flow of a jet

two parallel-flow jets [AIAA PAPER 77-1290] Boeing's noise technology facilities

Experimental investigation of noise reduction from

N79-12091

A79-15379

A79-13173

A79-13978

A79-15569

N79-13822

A-24

J-79 ENGINE

JET AÌRCRAFT

JET AIRCRAFT NOISE

exhaust noise

using laser doppler [UTIAS-230]

JEP ENGINE PORTS Future fuels in gas turbine engines A79-12979 Prediction of selected jet fuel test results using ASTM test method d2887 data with multiple linear regression analysis [AD-A059185] N79-12245 Aircraft Engine Future Fuels and Energy Conservation [AGARD-LS-96] N79-13192 Future fuels for aviation N79-13193 Future aviation fuels fuel suppliers views N79-13194 The role of fundamental combustion in the future aviation fuels program --- carbon formation in gas turbine primary zones N79-13195 Characteristics and combustion of future hydrocarbon fuels N79-13196 Impact of future fuel properties on aircraft engines and fuel systems N79-13197 JET ENGINES Engine requirements for the next generation of fighter aircraft [DGLR PAPER 78-124] 179-10077 The Charpy impact test as a method for evaluating impact resistance of composite materials [AD-A057967] N79-12 N79-12465 A finite element approach to the problem of sound propagation and attenuation in jet engine air intakes N79-13818 Initial results of a porous plug nozzle for supersonic jet noise suppression [NASA-TN-78802] N79-13820 JET BRHAUST The effect of shear layer instability on jet exhaust noise A79-13173 JET FLOW Experimental investigation of noise reduction from two parallel-flow jets [AIAA PAPER 77-1290] A79-13978 Direct correlation of noise and flow of a jet using laser doppler [UTIAS-230] N79-13822 JET IMPINGEMENT A link of the set 179-13991 A79-16789 JET THEOST Statistical evaluation of reverser influence on bypass turbojet engine parameters in the forward thrust regime 179-14850 An examination of the factors affecting the thrust requirements and the hover and short takeoff performance of several jet V/STOL fighter concepts [AD-A058128] N79-12068 Comparison of calculated and altitude-facility-measured thrust and airflow of two prototype P100 turbofan engines [NASA-TP-1373] N79-13044 JETTISONING Preliminary design study of a tail rotor blade jettison concept [AD-A059239] N79-13029 JINDIVIK TABGET AIRCRAFT Integration of air cushion landing system technology into the JINDIVIK remotely piloted vehicle [AD-A0580041 N79-12075 JOURNAL BEARINGS Topics in fluid film bearing and rotor bearing system design and optimization; Proceedings of the Design Engineering Conference, Chicago, Ill., April 17-20, 1978 A79-16010 The influence of tilting pad bearing characteristics on the stability of high speed rotor-bearing systems

1-25

A79-16012

JP-5 JET FUEL Performance of hot fuel in a single tube heat exchanger test rig [AD-A058744] N79-13183

## Κ

KALMAN FILTERS Application of an extended Kalman filter to an advanced fire control system A79-15018

L

LABORATORTES Technical problems encountered with the LALA-1 flying laboratory [NASA-TH-75585] N79-12062 LANDING AIDS Impact of new navigation methods on flight guidance in the terminal machines of fight [DGLR PAPER 78-135] Aerodynamics and performance of a gliding parachute with landing brakes 179-10085 179-14423 LANDING GEAR Boron/aluminum landing gear for Navy aircraft ---A-7 aircraft nose wheel linkages [AD-A058888] N79-13028 New concepts in composite material landing gear for military aircraft. Volume 1: Technical discussion [AD-A058529] N79-13032 New concepts in composite material landing gear for military aircraft. Volume 2: Appendices [AD-A058672] N79-N79-13033 LANDING INSTRUMENTS Cat III landing operations at Air Inter ---instrument landing system A79-13260 LANDING MATS Nondestructive evaluation procedure for military airfields [AD-A058736] N79-13067 LANDING SINULATION Flight profile investigation for microwave landing system 179-16162 LASER APPLICATIONS 360-deg non-programmed visual display --- for flight training 179-15152 Laser aircraft propulsion 179-16618 Laser-powered aircraft and rocket systems with laser energy relay units A79-16619 LASER DOPPLER VELOCIBETEES Direct correlation of noise and flow of a jet using laser doppler [UTIAS-230] N79-13822 LASER GUIDANCE Infrared resolution target system A79-16550 LASER RANGER/TRACKER Multiple laser tracker operations A79-15156 LASER WELDING Assembly and repair of aircraft engine parts using pulsed YAG lasers A79-15205 LEADING BDGES Effects of wing leading-edge flap deflections on subsonic longitudinal aerodynamic characteristics of a wing-fuselage configuration with a 44 deg swept wing [NASA-TP-1351] N79-13002 LENSES Holographic lens for pilot's head up display, phase [AD-A058660] 879-13043 LIFT Aerodynamic forces in finite wings in oscillatory flow - An experimental study A79-13980

SUBJECT INDEX

Study of the integration of active control elements in the high lift system of a transport aircraft into maneuver control, gust-load control, and direct control of lift [DGLR PAPER 78-111] A79-1 The high-lift characteristics in the case of the A79-14069 V-wing concept [DGLR PAPER 78-114] A79-14072 Lift performance indicator system feasibility study [AD-A059238] N79-12079 LIPT DEVICES A parachute that goes up --- lift-devices for subsonic and transonic deliveries and recoveries A79-14431 LIFT DRAG RATIO Optimum two dimensional wings in supersonic flows A79-14200 LIFTING BODIES Lifting-line theory of oblique wings A79-13988 LIFTING ROTORS The Lynx hingeless rotor system and flight characteristics --- military helicopter A79-16241 LIGHT TRANSMISSION Laser-powered aircraft and rocket systems with laser energy relay units A79-16619 LIGHTNING SUPPRESSION Lightning protection from aircraft A79-14105 LINBAR FILTERS Optimizing linear flight vehicle stabilization systems with orthogonal filters A79-14871 LINEAR PREDICTION Prediction of selected jet fuel test results using ASTM test method d2887 data with multiple linear regression analysis [AD-A059185] N79-12245 LIQUID HYDROGRN Alternate aircraft fuels prospects and operational implications A79-14138 LOADS (FORCES) Experimental measurement of parachute canopy stress during inflation FAD-A0584741 N79-13011 LONGITUDINAL CONTROL Analytic design of airplane automatic pitch controller 179-14863 Optimal control of helicopter longitudinal motion on the basis of an operational algorithm 179-14873 LORAN C Loran-C as an international and to navigation A79-13243 Sea-air rescue and offshore aerial navigation using Loran C A79-13270 Loran-C - A potential civil aviation navigation system 179-16163 Initial flight test of a Loran-C receiver/data collection system [NASA-CR-157629] Loran-C time difference calculations N79-13018 [NASA-CR-157957] N79-13019 LOW COST Investigation of a low-cost servoactuator for HYSAS [AD-A059188] N79-13059 LOW SPEED WIND TUNNELS Determination of the dynamic derivatives of lengthwise and side movement with the mobile oscillating derivative balance and systematic studies of the influence of several parameters on the results --- in low speed wind tunnel testing [DGLE PAPER 78-115] A79-14073

## Μ

MAINTAINABILITY Can government specified reliability and maintainability requirements for complex aircrev escape systems be met A79-14403

Annual Reliability and Maintainability Symposium, Los Angeles, Calif., January 17-19, 1978, Proceedings A79-15351 Designing-in reliability - A new approach --- for F-18 Inertial Navigation System A79-15369 Operational influences on maintainability A79-15382 Lyng reliability and maintainability design and military service experience --- helicopter performance A79-16242 MAINTENANCE Operator and technician tasks for the heads-up display test set and versatile avionics shop test /VAST/ 179-16446 BALFONCTIONS Investigation of the cross-ship comparison monitoring method of failure detection in the HIMAT RPRV --- digital control techniques using airborne microprocessors [NASA-CR-144879] N79-12064 HAN MACHINE SYSTEMS Man-machine interface --- aircraft control and displays A79-13250 Onboard navigation and flight control integrated system architecture 179-13251 Impact of new navigation methods on flight guidance in the terminal maneuvering area [DGLR PAPER 78-135] Flight simulators --- Russian book A79-14085 A79-14475 Flight profile investigation for microwave landing system A79-16162 HANAGEMENT INFORMATION SYSTEMS Airplane responsive engine selection (ARES). Volume 1: ARES user guide [AD-A057392] N79-12090 MANAGEMENT METHODS Baintainability by design --- turboshaft engine management A79-15410 MANEUVERABILITY Study of the integration of active control elements in the high lift system of a transport aircraft into maneuver control, gust-load control, and direct control of lift [DGLR PAPER 78-111] A79-14069 MANNED SPACECRAFT A new dimension in 'SAR' --- manned spacecraft search and rescue operations 179-14427 MANUPACTURING Manufacturing technology for fiber optic bundle cabling --- electric cables for aircraft [AD-A058954] N79-13861 MARINE PROPULSION Status of the PT9 engine condition monitor system /RCM/ A79-16441 LH2500 condition and performance monitoring system --- gas turbine for ship propulsion 179-16442 BATBRIALS TESTS Study to develop improved fire resistant aircraft passenger seat materials, phase 2 [NASA-CR-152184] N79-12048 HATHEBATICAL HODELS Flight simulators --- Russian book 179-14475 High angle of attack flight control using stochastic model reference adaptive control A79-15020 Operational influence on avionics reliability A79-15385 Analytical representation of turbine characteristics in a form convenient for computer-aided computation of gas-turbine engine parameters A79-16802 The 737 aircraft flammability testing N79-12030

Analytical studies of separated worter flow on highly swept wings [NASA-CB-3022] N79-13006 MATRICES (MATHBHATICS) An information matrix approach for aircraft parameter-insensitive control --- for C-5A wing loading alleviation A79-14977 HAXINUM LIKELIHOOD ESTIMATES Aircraft aerodynamic coefficient estimation A79-14974 MECHANICAL DBIVES Engine/airframe/drive train dynamic interface documentation [AD-A058197] N79-12094 Investigation of motion base drive techniques [AD-A053830] N79-13065 METAL PATIGUE Finite element analysis of fatigue crack growth in aircraft components A79-15794 METHANE Description and preliminary calibration results for the Langley bypersonic CP4 tunnel [NASA-TH-78800] N79-13061 METHODOLOGY The challenge of new technology for avionics testing A79-16443 **MTCROCOMPUTRES** Microcomputer based flight data recorder/monitor with solid state memory [AD-A057990] N79-12750 NICROPROCESSORS New-generation Tacan equipment 179-13269 Information distribution in distributed microprocessor based flight control systems 179-14978 MICROVISION LANDING AID Plight profile investigation for microwave landing system A79-16162 NICROWAVE LANDING SYSTEMS Theory and experiments on precision L band DME --for use with HLS in ATC 179-13241 Precision DME at L-band using phase-coded transmission A79-13245 System for confirming ILS or MLS for Cat III type landing without decision height A79-13262 MLS in the United States --- using Time Reference Scanning Beam for aircraft landing A79-13263 Development of a microwave multilateration system for VTOL landing guidance A79-13273 Impact of new havigation methods on flight guidance in the terminal maneuvering area [DGLR PAPER 78-135] HILECS - An integrated navigation and air traffic A79-14085 control system for the future needs of International aviation [DGLR PAPER 78-136] A79-144 DAS for TMA mavigation --- DME Azimuth System for A79-14086 Terminal Maneuvering Area [DGLR PAPER 78-137] A79-14087 A new L-band HLS/DHE with high accuracy A79-16537 MICROWAVE SCANNING BEAM LANDING SYSTEM MLS in the United States --- using Time Reference Scanning Beam for aircraft landing A79-13263 BIDAIR COLLISIONS A relative motion analysis of horizontal collision avoidance A79-14410 Preventing helicopter mid-air collisions with the proximity warning device A79-10013 BILITARY AIR PACILITIES Radar applications of millimeter waves ¥79-16552 MILITARY AIBCRAFT An economical approach to an accident information retrieval system /AIRS/ A79-14419

RIW data collection and reporting method ---Reliability Improved Warranty for military aircraft A79-15360 Navigation systems for USAP aircraft through the year 2000 A79-16159 Nondestructive evaluation procedure for military airf1elds [ AD-A058736 ] MILITARY AVIATION N79-13067 The AN/AEN-132 Navstar navigator 179-13276 The challenge of new technology for avionics testing --- U.S. Air Porce assessment 179-16443 HILITARY BELICOPTERS A systemized approach to helicopter safety 179-14418 Development of an environmental design and test guide for Army rotary-wing aircraft **179-16078** Integrated computer-display system for modern anti-tank/combat helicopters 179-16233 MBB helicopters for the army A79-16234 Important criteria for the definition and design of future helicopter powerplants A79-16236 Chief features of future helicopter avionics A79-16238 Presentation of thermal or residual-light TV images on head-up displays for night or all-weather operations --- for military helicopters A79-16240 The Lynx hingeless rotor system and flight characteristics --- military helicopter 179-16241 Lynx reliability and maintainability design and military service experience --- helicopter performance A79-16242 Improvement of safety for helicopter crews 179-16243 Why the ALAT chose the 'Gazelle/Hot' /SA-342 M/ as antitank helicopter **X79-16976** AH-1G helicopter main rotor flow survey [AD-A057443] N79-12078 HEL participation in the plan for assisting in the definition of Army helicopter electro-optical symbology [AD-A058730] N79-13042 HILTABY TECHNOLOGY CITS - Tomorrow's test system today --- Central Integrated Test System for B-1 avionics A79-16431 TF 41 condition monitoring system effectiveness study A79-16440 MILLINETER WAVES Radar applications of millimeter waves A79-16552 MINIATURE BLECTRONIC BOUIPHENT A miniature air sonar altimeter --- for remotely piloted terrain following aircraft A79-14613 MISSILE ANTENNAS In-house exploratory development program on microstrip antennas [AD-A058899] N79-13233 BISSILE CONTROL Band spread effect of a Doppler miss distance measurement system --- for missile scoring system 179-14232 SLIC-7 laser gyro investigations --- thermal and storage stability [AD-A059028] N79-1: HISSILB DESIGN N79-13021 Optimizing finned pilotless flight vehicle design parameters 179-14870 MISSILE BANGES The air combat maneuvering range /ACMB/, a new approach to aircrew training A79-13220

## BISSILE SINULATORS

HISSILB SIMULATORS	
Flight Dynamics Laboratory at SLL [SAND-78-8240]	N79-13068
MISSILE TESTS	
Canard-body-tail missile test at angles of to 50 deg in the Ames 11-foot transonic tunnel	
[NASA-TH-78441]	N79-12021
MISSILE TRACKING	
Application of an extended Kalman filter to	o an
advanced fire control system	
-	A79-15018
HODULATION	
Spread spectrum modulation. I - Benefit res from application to an integrated system	sulting
diffitororow of an intogradow places	A79-13274
MONTE CARLO METHOD	
Application of an extended Kalman filter to	o an
advanced fire control system	
	A79-15018
HOTION SINULATORS	A79-15018
Investigation of motion base drive technique	
Investigation of motion base drive techniq [AD-A053830]	
Investigation of motion base drive techniqu [AD-A053830] MRCA AIRCRAFT	1es N79-13065
Investigation of motion base drive techniqu [AD-A053830] MRCA AIRCRAFT Synthetic image generation for visual simul	1es N79-13065 Lation
Investigation of motion base drive techniqu [AD-A053830] MRCA AIRCRAFT	1es N79-13065 Lation
Investigation of motion base drive techniqu [AD-A053830] MRCA AIRCRAFT Synthetic image generation for visual simulators using the Tornado Simulator as an example	nes N79-13065 Lation visual
Investigation of motion base drive techniqu [AD-A053830] MRCA AIRCRAFT Synthetic image generation for visual simu in training simulators using the Tornado	1es N79-13065 Lation
Investigation of motion base drive techniqu [AD-A053830] MRCA AIRCRAFT Synthetic image generation for visual simulator in training simulators using the Tornado simulator as an example [DGLR PAPER 78-150] HTBF	nes N79-13065 Lation visual A79-14095
Investigation of motion base drive techniqu [AD-A053830] HRCA AIRCRAFT Synthetic image generation for visual simulators using the Tornado simulator as an example [DGLR PAPER 78-150]	1es N79-13065 Lation visual A79-14095 Lty
Investigation of motion base drive technique [AD-A053830] HRCA AIRCRAFT Synthetic image generation for visual simulators using the Tornado simulator as an example [DGLR PAPER 78-150] HTBF Operational influence on avionics reliability	nes N79-13065 Lation visual A79-14095
Investigation of motion base drive technique [AD-A053830] HRCA AIRCRAFT Synthetic image generation for visual simulators in training simulators using the Tornado Simulator as an example [DGLR PAPER 78-150] HTBF Operational influence on avionics reliabily HULTIPATH TRANSMISSION	nes N79-13065 Lation visual A79-14095 Lty A79-15385
Investigation of motion base drive technique [AD-A053830] HRCA AIRCRAFT Synthetic image generation for visual simulators using the Tornado Simulator as an example [DGLR PAPER 78-150] HTBF Operational influence on avionics reliabil: HULTIPATH TRANSMISSIOF Theory and experiments on precision L band	nes N79-13065 Lation visual A79-14095 Lty A79-15385
Investigation of motion base drive technique [AD-A053830] HRCA AIRCRAFT Synthetic image generation for visual simulators in training simulators using the Tornado Simulator as an example [DGLR PAPER 78-150] HTBF Operational influence on avionics reliabily HULTIPATH TRANSMISSION	les N79-13065 Lation visual A79-14095 Lty A79-15385 DME
Investigation of motion base drive technique [AD-A053830] HRCA AIRCRAFT Synthetic image generation for visual simulators in training simulators using the Tornado simulator as an example [DGLR PAPER 78-150] HTBF Operational influence on avionics reliability HULTIPATH TRANSMISSIOF Theory and experiments on precision I band for use with MLS in ATC	Lation visual A79-14095 Lty A79-15385 DME A79-13241
Investigation of motion base drive technique [AD-A053830] HRCA AIRCRAFT Synthetic image generation for visual simulators using the Tornado Simulator as an example [DGLR PAPER 78-150] HTBF Operational influence on avionics reliabil: HULTIPATH TRANSMISSIOF Theory and experiments on precision L band	Lation visual A79-14095 Lty A79-15385 DME A79-13241
Investigation of motion base drive technique [AD-A053830] HRCA AIRCRAFT Synthetic image generation for visual simulators using the Tornado Simulator as an example [DGLR PAPER 78-150] HTBF Operational influence on avionics reliability HULTIPATH TRANSMISSION Theory and experiments on precision I band for use with MLS in ATC GPS multipath error model Global Positi	Lation visual A79-14095 Lty A79-15385 DME A79-13241

## Ν

NASA PROGRAMS Technology for aircraft energy efficiency A79-14136 Overview of FIREMEN program at Ames Research Center N79-12040 Development of aircraft lavatory compartments with improved fire resistance characteristics N79-12041 Development of fire-resistant, low smoke generating, thermally stable end items for aircraft and spacecraft N79-12043 Fire resistant aircraft seat materials N79-12044 Fabrics for fire resistant passenger seats in aircraft N79-12045 Enclosure fire modeling N79-12046 Model fire tests on polyphosphazene rubber and polyvinyl chloride (PVC)/nitrile rubber foams N79-12047 NASA research on general aviation power plants [NASA-TH-79031] N79-N79-12086 NAVIGATION AIDS International Conference on Electronic Navigational Aid Systems for Aircraft, Paris, France, November 14-18, 1977, Proceedings A79-13227 Loran-C as an international and to mavigation A79-13243 New-generation Tacan equipment A79-13269 Pail-soft output stage for navigation transmitters --- reliability design for TACAN equipment A79-13271 The AN/ARN-132 Navstar navigator A79-13276 MILECS - An integrated navigation and air traffic control system for the future needs of International aviation [DGIR PAPER 78-136] A79-14 DAS for THA navigation --- DME Azimuth System for A79-14086 Terminal Maneuvering Area [DGLR PAPER 78-137] x79-14087

## SUBJECT INDEX

Application of a north seeking heading and attitude reference for the autonomous nav of helicopters	-
Navigation planning - Need for a new direct: unnecessary redundancies between current navigation systems	179-14668 ion
	A79-16157 An for
	179-16158
VOR - Its past, present, and future NAVIGATION INSTRUMENTS	79-16161
Plight and navigation instruments for genera aviation	al
	13254
	A79-14189
	179-14190
Test and evaluation procedures for the GPS	179-14191
equipment	79-14192
Inertial measuring unit for strapdown applie	
Helicopter navigation goals	79-16 160
Loran-C - A potential civil aviation navigat system	tion
	79-16163
Impact of new navigation methods on flight guidance in the terminal maneuvering area	
[DGLR PAPER 78-135] ANAVSTAR SATELLITES	79-14085
Design of a spread-spectrum navigation rece: /Navstar/	lver
The AN/ARN-132 Navstar navigator	179-13248
Principle of operation of Navstar and system	179-13276 1
characteristics	79-14183
Navigation planning - Need for a new direct: unnecessary redundancies between current navigation systems	
Airlines long-range navigation assessment	179-16157
Functional requirements of the interface bet	179-16176 Lween
the NAVSTAR GPS receiver model X and the advanced inertial reference sphere, volume	
Feasibility study of GPS-inertial navigation	179-12058 n for
helicopters and study of advanced GPS sign processing techniques, volume 3	nal
[AD-A057659] I NAVY	79-12059
Boron/aluminum landing gear for Navy aircrai A-7 aircraft nose wheel linkages	
[AD-A058888] PEWTONIAN PLUIDS	179-13028
Oscillating airfoils. II - Newtonian flow th and application to power-law bodies in	heory
hypersonic flow J BIGHT FLIGHTS (AIRCRAFT)	79-13976
Presentation of thermal or residual-light T images on head-up displays for night or	1
all-weather operations for military helicopters	
	79-16240
Nitrogen oxide air pollution. Part 3: Atmospheric chemistry. A bibliography wit	th
abstracts	179-12593
NOISE GENERATORS The effect of shear layer instability on jet	
exhaust noise	
NOISE BEASUBERENT Experimental investigation of noise reduction	
two parallel-flow jets	79-13978
[	

OPTIMAL CONTROL

California airport monitor noise data A79-15559 Neasurements and predictions of flyover and static noise of a TF30 afterburning turbofan engine [NASA-TP-1372] N79-1304 N79-13045 NOISE METERS California airport monitor noise data A79-15559 NOISE REDUCTION Experimental investigation of noise reduction from two parallel-flow jets [AIAA PAPEE 77-1290] A79-Correlation of combustor acoustic power levels A79-13978 inferred from internal fluctuating pressure measurements 179-14796 Boeing's noise technology facilities 179-15569 Research on helicopter rotor noise [AD-A058388] Initial results of a porous plug nozzle for N79-13054 supersonic jet noise suppression [NASA-TH-78802] N79-13820 theoretical investigation of noise reduction through the cylindrical fuselage of a twin-engine, propeller-driven aircraft [NASA-TP-1325] N79-13821 NOISE SPECTRA The effect of shear layer instability on jet exhaust noise 179-13173 Direct correlation of noise and flow of a jet using laser doppler (UTIAS-230] N79-13822 NONDESTRUCTIVE TESTS Non-destructive evaluation systems for the naval aviation maintenance environment technology assessment FAD-A0581461 N79-12003 Nondestructive evaluation procedure for military airfields [AD-A058736] N79-13067 NONEQUILIBRIUM FLOW Density changes and turbulence production in the expansion or compression of a turbulent flow at supersonic speed 179-13180 NONFLAMMABLE MATERIALS Conference on Fire Resistant Materials (FIREMEN): compilation of presentations and papers A N79-12029 [NASA-TM-78523] Fire resistant aircraft seat materials N79-12044 NONLINEAR BOUATIONS Nonlinear unsteady potential flow calculations for three-dimensional oscillating wings A79-13979 NONLINEAR FREDBACK A nonlinear approach to the design of jet engine control systems A79-15016 NONLINEAR SYSTEMS A nonlinear trajectory command generator for a digital flight-control system [NASA-TP-1221] N79-13057 NONNEWTONIAN PLOW Basic problem of controlling non-Newtonian fluid flow in roll clearance --- roll forming of aircraft plastics A79-14858 NOSE FINS Aerodynamic characteristics of forebody and nose strakes based on P-16 wind tunnel test experience. Volume 2: Data base [NASA-CR-158922] N79-12066 NOSE WHEELS Boron/aluminum landing gear for Navy aircraft ---A-7 aircraft nose wheel linkages [AD-A058888] N79-13028 NOZZLE FLOW Determination of ejector nozzle starting parameters A79-14847 Influence of stator wane canting on alternating stress level in turbine rotor blades A79-14848 Experimental study of the gasdynamic characteristics of a nozzle guide vane row with air ejection onto the vane surface A79-16787

NUMERICAL ANALISIS Determination of the dynamic derivatives of lengthvise and side movement with the mobile oscillating derivative balance and systematic studies of the influence of several parameters on the results --- in low speed wind tunnel testing [DGLE PAPER 78-115] NUBBRICAL CONTROL 179-14073 Design of the TKP system in relation to experience with the CCV-F104 program and functional redundancy --- digital flight control systems for tactical fighter aircraft [DGLR PAPER 78-139] A79-14088 NUMBRICAL INTEGRATION Application of the method of alternating directions to the numerical analysis of the thermal states of a bladed turbine disk 179-16807 O OBLIGHE BIRGS Lifting-line theory of oblique wings A79-13988 OGIVES Canard-body-tail missile test at angles of attack to 50 deg in the Ames 11-foot transonic wind tunnel

[ NASA-TM-78441] N79-12021 OMEGA NAVIGATION SYSTEM Implementation of the Omega system for air navigation A79-13244 Automated OMEGA/VLF monitoring and forecasting for air traffic safety enhancement - A progress report A79-16164 Can low-cost WOR and Omega receivers suffice for RNAV - A new computer-based navigation technique 179-16165 OMNIDIRECTIONAL RADIO RANGES VOR - Its past, present, and future 179-16161 An analysis of radio navigation sensor accuracies associated with area navigation (RNAV) [AD-A058544] N79-12055 ONBOARD EQUIPHENT Shop test success is a function of the airborne system design --- in P-16 avionics A79-16432 Digital integrated test system improves testability --- of avionics A79-16436 OPERATIONAL PROBLEMS Review of engine/airframe/drive train dynamic interface development problems

[AD-A057932] N79-12092 OPERATOR PERFORMANCE Operator and technician tasks for the heads-up display test set and versatile avionics shop test /VAST/ 179-16446 OPTICAL BOUIPBENT Composite gimbal materials study [AD-A059089] N79-13083 OPTICAL TRACKING General principles of automatic video trackers. II - Area trackers A79-15159 OPTIMAL CONTROL Optimum operating techniques of two-state hypersonic gun tunnel A79-13982 Considerations on optimal self-alignment of gyrostabilized platforms 179-14671 Optimal control of helicopter longitudinal motion on the basis of an operational algorithm A79-14873 An information matrix approach for aircraft parameter-insensitive control --- for C-5A wing loading alleviation A79-14977 Information distribution in distributed microprocessor based flight control systems

A79-15016

## OPTIBIZATION

SUBJECT INDEX

OPTIMIZATION Optimization of body shape at small Reynolds numbers - in Stokes flow A79-13944 Performance enhancements of GPS user equipment A79-14191 Optimum two dimensional wings in supersonic flows A79-14200 Preliminary study of optimum ductburning turbofan engine cycle design parameters for supersonic cruising [NASA-TM-79047] Analysis of a theoretically optimized transonic airfoil N79-12083 [NASA-CR-3065] ORTHOGONAL FUNCTIONS N79-13001 Optimizing linear flight vehicle stabilization systems with orthogonal filters A79-14871 OSCILLATING FLOW Development of turbulence through non-steady boundary layer A79-13155 Oscillating airfoils, II - Newtonian flow theory and application to power-law bodies in hypersonic flow A79-13976 Nonlinear unsteady potential flow calculations for three-dimensional oscillating wings 179-13979 Aerodynamic forces in finite wings in oscillatory flow - An experimental study A79-13980 Influence of liguid oscillations in fuel line on head of pump operating in regimes without reverse flow A79-14834 OXIDATION Oxidation of hydrazine in aqueous solutions [AD-A058239] N79-12242 OTTGRN Characteristics of a turbojet bypass engine with afterburner during oxygen supply to the afterburner A79-16808 P P-3 AIRCRAFT Comparison of engineering properties of 7050-T7E73 and 7075-T6510 extrusions for potential P-3 applications [AD-A058002] N79-12207 PANELS Development of lightweight, fire-retardant, low smoke, high strength, thermally stable aircraft floor paneling N79-12033 PARACHUTE DESCENT Paracone ejection seat --- evaluated and compared to present parachute system A79-14420 Parachute partial inversions A79-14424 PARACHUTES An air launched test vehicle for ejection seat parachutes A79-14430 Experimental measurement of parachute canopy stress during inflation [AD-A058474] N79-13011 PARAGLIDERS Aerodynamics and performance of a gliding parachute with landing brakes A79-14423 PARALLEL FLOW Experimental investigation of noise reduction from

two parallel-flow jets [AIAA PAPER 77-1290] A79-13978 PASSENGER AIRCRAFT A system for survival --- passenger aircraft escape systems utilizing pyrotechnics A79-14426 PAVENENTS An overview of airfield pavement design A79-14140 Literature review-elastic constants for airport pavement materials [AD-A056195] N79-12100

Nondestructive evaluation procedure for military airfields [AD-A058736] N79-13067 PAYLOADS A parachute that goes up --- lift-devices for subsonic and transonic deliveries and recoveries A79-14431 Effect of flight loads on turbofan engine performance deterioration [NASA-TM-79041] N79-12085 PERFORMANCE PREDICTION Early identification of high-maintenance helicopters 179-15411 Aircraft structural reliability prediction based on dynamic loads and ultimate strength test data A79-16111 Engineering and development program plan: Central flow control system [AD-A058549] N79-12056 Loran-C time difference calculations [NASA-CR-157957] N79-13019 A new blade element method for calculating the performance of high and intermediate solidity axial flow fans [NASA-CR-3063] N79-N79-13047 Analysis of water ingestion effects in axial flow compressors [AD-A0590251 N79-13052 PERFORMANCE TESTS Test and evaluation procedures for the GPS user equipment A79-14192 GPS Phase I user equipment field tests A79-14193 Performance evaluation of the experimental BCAS /Beacon Collision Avoidance System/ A79-14412 Prediction of selected jet fuel test results using ASTM test method d2887 data with multiple linear regression analysis [AD-A059185] N79-12245 Definition study for variable cycle engine testbed engine and associated test program [NASA-CR-159459] PERTURBATION THEORY N79-13048 A nonlinear approach to the design of jet engine control systems A79-15016 PHASE MODULATION Spread spectrum modulation. II - Characteristics A79-13275 PHASE SHIPT REVING Precision DME at L-band using phase-coded transmission A79-13245 Spread spectrum modulation. II - Characteristics A79-13275 PHASED ARRAYS In-house exploratory development program on microstrip antennas [AD-A058899] N79-13233 PHOSPHORYLATION Phosphorylated epoxy adhesives N79-12042 PHOTOCHEMICAL REACTIONS Nitrogen oxide air pollution. Part 3: Atmospheric chemistry. A bibliography with abstracts [NTIS/PS-78/0973/4] PHOTOGRAPHIC RECORDING N79-12593 Radar simulation from optical photography --- for scene prediction map in navigational guidance A79-15154 PILOT PERFORMANCE Pilot's view of the evolving air transport A79-13085 Han-machine interface --- aircraft control and displays A79-13250 Considerations on the design of warning systems --- for aircraft flight malfunctioning A79-13252 The effectiveness of pilot warning instruments -An engineering model based upon flight test data A79 -14411 Flight profile investigation for microwave landing system

A79-16162

## PROPULSION SYSTEM CONFIGURATIONS

PILOT TRAIBING Synthetic image generation for visual simulation in training simulators using the Tornado visual simulator as an example [DGLE PAPER 78-150] A79-14095 ACMR/I system --- Air Combat Maneuvering Bange/Instrumentation A79-14233 Plight simulators --- Russian book 179-14475 PTIOTS Holographic lens for pilot's head up display, phase 4 [AD-A058660] N79-13043 PITCH (INCLINATION) Analytic design of airplane automatic pitch controller A79-14863 Influence of the pitch/chord ratio of a subsonic cascade of turbine blades A79-16792 PITCHING MOMENTS Aerodynamic forces in finite wings in oscillatory flow - An experimental study A79-13980 PLASMA SPRAYING Development of sprayed ceramic seal systems for turbine gas path sealing [NASA-TM-79022] N79-12223 PLASTICS Basic problem of controlling non-Newtonian fluid flow in roll clearance --- roll forming of aircraft plastics A79-14858 PLATES Performance of graphite epory as an antenna ground plane AD-A058346] N79-13247 PLUG NOZZLES Initial results of a porous plug nozzle for supersonic jet noise suppression
[NASA-TH-78802] N79-13820 PNEUMATIC BQUIPBENT The perils and pitfalls of low-cost vibration alternatives - Practical experience with electronic equipment tests A79-16087 POLICIES Interaction of policy and stochastic effects in an Air Force reparable item process: A model of aircraft engine aging and removal over time N79-12082 POLLUTION MONITORING Development and evaluation of a helicopter-borne water-quality monitoring system A79-15085 POLYMBRIC FILMS Thermoplastics for aircraft interiors 879-12034 Waterborne coatings for aircraft [AD-A057783] N79-12226 POLYMERIZATION An investigation into the use of polymer-concrete for rapid repair of airfield pavements [AD-A059121] N79-13 N79-13203 POLIVINIL CHLOBIDE Nodel fire tests on polyphosphazene rubber and polyvinyl chloride (PVC)/nitrile rubber foams N79-12047 POSITION (LOCATION) Tracker antenna location study [AD-A059026] N79-13235 POSITION EBBORS System for confirming ILS or MLS for Cat III type landing without decision height A79-13262 Principle of operation of Navstar and system characteristics A79-14183 POTENTIAL FLOW Viscous transonic flows about 3-D wings A79-13296 Nonlinear unsteady potential flow calculations for three-dimensional oscillating wings A79-13979 Lifting-line theory of oblique wings 179-13988 POWER AMPLIFIERS Pail-soft output stage for navigation transmitters --- reliability design for TACAN equipment ¥79-13271 POWER LINES ¥79-13861 PREDICTION ANALYSIS TECHNIQUES Operational influences on maintainability x79-15382 PREFLIGHT ANALYSIS Aircraft aerodynamic coefficient estimation 179-14974 PRESSURE BRASUREMENTS Correlation of combustor acoustic power levels inferred from internal fluctuating pressure measurements 179-14796 Application of shock-tube technology to the measurement of heat-transfer rate to gas turbine components A79-15211 Stability and pressure measurements in the Naval Surface Weapons Center hypervelocity tunnel A79-15664 PRESSURE REGULATORS Development of anti-G valves for high performance aircraft A79-14414 PRESSURE SUITS Development of anti-G valves for high performance aircraft A79-14414 PROBABILITY TEBORY A probability estimate of the long-term strength of aviation gas-turbine rotor blades A79-13955 PRODUCT DEVELOPMENT Cost and operational effectiveness of R&M improvements A79-15403 MBB helicopters for the army A79-16234 Reliability improvement program --- for military aircraft electronic components 179-16591 PROGRAM VERIFICATION (COMPUTERS) Dayton alcraft Cabin fire model validation, phase 1 [AD-A058547] N79-12050 PROJECT HANAGEBENT Overview of FIREMEN program at Ames Research Center N79-12040 PROJECT PLANNING Navigation planning - Need for a new direction --unnecessary redundancies between current navigation systems A79-16157 Engineering and development program plan: Aircraft safety [AD-A058546] HEL participation in the plan for assisting in the definition of Army helicopter electro-optical N79-12049 symbology [AD-A058730] N79-13042 PROPELLEE BLADES A laboratory study of the subjective response to helicopter blade-slap noise [NASA-CR-158973] N79-1: N79-13819 PROPELLER DRIVE A theoretical investigation of noise reduction through the cylindrical fuselage of a twin-engine, propeller-driven aircraft [NASA-TP-1325] 879-13821 PROPELLER EFFICIENCY Effect of forward speed on noise emission and thrust of small aircraft propellers [DGLR PAPER 78-127] A7 A79-14080 PROPULSION SYSTEM CONFIGURATIONS New technologies as basis for development of propulsion systems for future fighter aircraft [DGLR PAPER 78-125] A79-1 Propulsion concepts for future fighter aircraft A79-14078 [DGLE PAPER 78-126] NASA research on general aviation power plants [NASA-TH-79031] NSA A79-14079 N79-12086

## PROPULSION SYSTEM PERFORMANCE

PROPULSION SYSTEM PERFORMANCE Effect of flight loads on turbofan engine performance deterioration [NASA-TH-79041] N79-12085 Engine component improvement and performance retention N79-13198 PROTECTIVE CLOTHING A systemized approach to helicopter safety A79-14418 PROTECTIVE COATINGS Waterborne coatings for aircraft [AD-A057783] N79-12226 PULSED LASERS Assembly and repair of aircraft engine parts using pulsed YAG lasers A79-15205 PYROTECENTCS A system for survival --- passenger aircraft escape systems utilizing pyrotechnics 179-14426

## Q

QUALITY CONTROL Aircraft manufacturing guality assurance A79-14868 The P/A-18 challenge - Readiness and low total cost A79-15402 The perils and pitfalls of low-cost wibration alternatives - Practical experience with pneumatic exciters for production screening --electronic equipment tests A79-16087 Reliability and guality in aeronautics and astronautics; Meeting, Hanover, West Germany, April 27, 28, 1978, Reports A79-16576

## R

RADAR ANTENNAS		
Tracker antenna location study		
[AD-A059026]	N79-13235	
RADAR BEACONS	1175 15205	
Development and evaluation of Selective	Adroca	
Beacon (SAB) system	autess	
[AD~A058457]	N79-13022	
RADAR CROSS SECTIONS	-	
Radar simulation from optical photography		
scene prediction map in navigational g		
	A79-15154	
RADAR INAGERY		
Better utilization of SAR dynamic range -		
airborne display capacity improvement		
	A79-13200	
Enhancement of radar imagery by maximum (	entrony	
processing		
processing	A79-13201	
RADAR MAPS	A75-15201	
Radar simulation from optical photography	IOF	
scene prediction map in navigational g		
	A79-15154	
RADAR RANGE		
Better utilization of SAR dynamic range -		
airborne display capacity improvement		
	A79-13200	
RADAR RECEIVERS		
Initial flight test of a Loran-C receiver/data		
collection system	•	
[NASA-CR-157629]	N79-13018	
RADAR RESOLUTION		
Enhancement of radar imagery by maximum (	entropy	
processing		
processing	A79-13201	
RADAR TRACKING	A/3" 13201	
Radar applications of millimeter waves	A79-16552	
	A/9+10002	
Tracker antenna location study		
[AD-A059026]	N79-13235	
RADIATIVE HEAT TRANSFER		
Plame emissivities - Alternative fuels		
	A79-12984	
RADIO ANTENNAS		
Electronically scanned Tacan antenna		
	A79-13272	

## SUBJECT INDER

RADIO BEACONS Sea-air rescue and offshore aerial navigation using Loran C A79-13270 Fail-soft output stage for navigation transmitters --- reliability design for TACAN equipment A79-13271 Investigation of the feasibility of using the discrete address beacon system data link for non-ATC communications [ AD-A058453 ] N79-13023 RADIO COMMUNICATION Broansion of the 960 to 1 215 MHz band use -Aspects, achievements, goals --- for integrated aircraft communication, navigation and identification systems A79-13265 RADTO NAVIGATION Implementation of the Omega system for air navigation A79-13244 Expansion of the 960 to 1 215 MHz band use Aspects, achievements, goals --- for integrated aircraft communication, navigation and identification systems 179-13265 Spread spectrum modulation. I - Benefit resulting from application to an integrated system 179-13274 Multifunctional potentials of present-day radio navigation systems A79-13277 Navigation systems for USAF aircraft through the year 2000 179-16159 An analysis of radio navigation sensor accuracies associated with area navigation (RNAV) [AD-A058544] N79-12055 RADIO RECEIVERS Design of a spread-spectrum navigation receiver /Navstar/ A79-13248 GPS receiver operation A79-14189 Texas Instruments Phase I GPS user equipment A79-14190 Performance enhancements of GPS user equipment A79-14191 Functional requirements of the interface between the NAVSTAR GPS receiver model X and the advanced inertial reference sphere, volume 2 [AD-A057656] N79-12058 RADIO SCATTERING Bearing errors in the VHP omnirange due to scattering from wires --- in aircraft receiver A79-15460 RADIOGRAPHY C-130 weldbonded fuselage panel flight evaluation program [AD-A057928] N79-12071 BANGE BRRORS GPS multipath error model --- Global Positioning System 179-16167 A new L-band MLS/DHE with high accuracy A79-16537 RANGES (FACILITIES) Airlines long-range navigation assessment 179-16176 REAL TIME OPERATION ACMR/I system --- Air Combat Maneuvering Range/Instrumentation A79-14233 RECOVERY A minimum weight analysis of aerospace vehicle recovery systems [AD-A058025] An analysis of the stability of an aircraft N79-12072 equipped with an air cushion recovery system [ÂD-ÂÔ57434] N79-12098 RECOVERY PARACHUTES A parachute that goes up --- lift-devices for subsonic and transonic deliveries and recoveries A79-14431 REDUCTION (CHEMISTRY) Oxidation of hydrazine in aqueous solutions N79-12242 [AD-A058239]

ROTABY WINGS

REGRESSION ANALYSTS ASTA test method d2887 data with multiple linear regression analysis [AD-A059185] 879-12245 REINFORCEMENT (STRUCTURES) Pibre composite reinforcement of cracked aircraft structures A79-15540 RELIABILITY ANALYSIS Tacan RIW program --- Reliability Improvement Warranty for avionics A79-15359 Operational influence on avionics reliability 15385 RPM - A recent real life case history ---Reliability Planning and Management test program for airborne surveillance radar 179-15391 RELIABILITY ENGINEERING Can government specified reliability and maintainability requirements for complex aircrew escape systems be net A79-14403 Annual Reliability and Maintainability Symposium, Los Angeles, Calif., January 17-19, 1978, Proceedings A79-15351 RIW data collection and reporting method ---Reliability Improved Warranty for military aircraft A79-15360 Designing-in reliability - A new approach --- for F-18 Inertial Navigation System A79-15369 Cost and operational effectiveness of R&M 1mprovements A79-15403 Reliability and quality in aeronautics and Astronautics; Meeting, Hanover, West Germany, April 27, 28, 1978, Reports A79-16576 Reliability of aircraft structures A79-16583 Inertial technology and reliability --- for navigation systems A79-16584 Application of the fault tree in fault testing and design improvement --- of aircraft components A79-16585 Reliability improvement program --- for military aircraft electronic components 179-16591 RENOTELY PILOTED VEHTCLES A miniature air sonar altimeter --- for remotely piloted terrain following aircraft 179-14613 Unmanned flight vehicle design parameter selection --- control configured optimization A79-14859 Investigation of the cross-ship comparison monitoring method of failure detection in the HIMAT RPRV --- digital control techniques using arborne microprocessors [NASA-CR-144879] Integration of air cushion landing system N79-12064 technology into the JINDIVIK remotely piloted vehicle FAD-A0580041 N79-12075 BESCUE OPERATIONS Sea-air rescue and offshore aerial navigation using Loran C A79-13270 A new dimension in 'SAR' --- manned spacecraft search and rescue operations A79-14427 Aeronautical systems technology needs: Escape, rescue and survival [AD-A058208] N79-12051 RESEARCH AND DEVELOPMENT Development of an environmental design and test guide for Army rotary-wing aircraft A79-16078 **HBB** helicopters for the army 179-16234 RESEARCH VEHICLES Investigation of the cross-ship comparison monitoring method of failure detection in the HIMAT RPRV --- digital control techniques using alrborne microprocessors [NASA-CR-144879] 1079-12064 RESONANCE TESTING Automatic resonance condition maintenance during multipoint flight vehicle vibration excitation A79-14869 REVERSED FLOW Statistical evaluation of reverser influence on bypass turbojet engine parameters in the forward thrust requie A79-14850 REYNOLDS NUMBER Optimization of body shape at small Reynolds numbers --- in Stokes flow A79-13944 Plow-field in a vorter with breakdown above sharp edged delta wings [NÁSA-TH-75339] N79-12017 RIGID ROTORS The Lynx hingeless rotor system and flight characteristics --- military helicopter 179-16241 RING LASERS SLIC-7 laser gyro investigations --- thermal and storage stability [AD-A059028] N79-1: N79-13021 ROCKET FLIGHT Optimizing finned pilotless flight vehicle design parameters 179-14870 Optimizing linear flight vehicle stabilization systems with orthogonal filters 179~14871 ROLL PORMING Basic problem of controlling non-Newtonian fluid flow in roll clearance --- roll forming of aircraft plastics 179-14858 ROLLING Computer-aided analysis and design of the shape rolling process for producing turbine engine airfoils [NASA-CR-159445] N79~12087 ROTARY GYROSCOPES On mechanics of gyroscopes in gimbal suspension A79-14209 Dynamics of nonideal gyroscopic systems A79-14212 ROTARY STABILITY The influence of tilting pad bearing characteristics on the stability of high speed rotor-bearing systems 179-16012 Dynamic stability of a two-blade rotor N79-11999 ROTARY WING AIRCRAPT Development of an environmental design and test guide for Army rotary-wing aircraft A79-16078 Rotorcraft technology for the year 2000 A79-16229 Proceedings of the Technical Conference on the Effects of Helicopter Downwash on Free Projectiles [AD-A058123] N79-12067 ROTARY WINGS The Lynx hingeless rotor system and flight characteristics --- military helicopter A79-16281 Trends in helicopter rotor head design A79~16244 Composite materials in helicopters 179-16514 La Recherche Aerospatiale. Bi-monthly Bulletin No. 1978-1 [ESA-TT-491] 879-11996 Dynamic stability of a two-blade rotor 879-11999 AH-1G helicopter main rotor flow survey [AD-A057443] N79-12078 Effect of operational envelope limits on teetering rotor flapping [AD-A059187] N79-13030 Research on helicopter rotor noise [AD-A058388] N79-13054

## ROTATING CYLINDERS

ROTATING CYLINDERS Basic problem of controlling non-Newtonian fluid flow in roll clearance --- roll forming of aircraft plastics A79-14858 ROTATING SHAPTS Topics in fluid film bearing and rotor bearing system design and optimization; Proceedings of the Design Engineering Conference, Chicago, Ill., April 17-20, 1978 A79-16010 The influence of tilting pad bearing characteristics on the stability of high speed rotor-bearing systems A79-16012 ROTOR BLADES Preliminary design study of a tail rotor blade jettison concept [AD-A059239] N79-13029 ROTOR BLADES (TURBOMACHINERY) A probability estimate of the long-term strength of aviation gas-turbine rotor blades A79-13955 Influence of stator wane canting on alternating stress level in turbine rotor blades A79-14848 Bffect of rotor tip clearance and configuration on overall performance of a 12.77-centimeter tip diameter axial-flow turbine [NSA-TH-79025] N79-120 N79-12015 Bffect of structural parameters on the flap-lag forced response of a rotor blade in forward flight N79-12998 A new blade element method for calculating the performance of high and intermediate solidity axial flow fans [NASA-CR-3063] N79-13047 ROTOR SPEED The influence of tilting pad bearing characteristics on the stability of high speed rotor-bearing systems A79-16012 RUBBER Hodel fire tests on polyphosphazene rubber and polyvinyl chloride (PVC)/nitrile rubber foams N79-12047 RIDDERS Design and test of the 172K fluidic rudder [NASA-CR-158974] N79-13055 RUNWAY CONDITIONS Airplane takeoff from unpaved airdromes A79-14874 RUNWAYS Literature review-elastic constants for airport pavement materials [AD-A056195] N79-12100 An investigation into the use of polymer-concrete for rapid repair of airfield pavements [AD-A059121] N79-13 N79-13203

## S

SAFETY DEVICES	
SAFE Association, Annual Symposium, 15th,	Las
Vegas, Nev., December 5-8, 1977, Proceed	ings
• • • • • •	A79-14401
Parachute partial inversions	
• • • • • • • • • • • • • • • • • • • •	A79-14424
Preliminary design study of a tail rotor h	lade
fettison concept	
[AD-A0592391	N79-13029
SAFETY FACTORS	
A new dimension in 'SAR' manned spaced	Taft
search and rescue operations	
Scaron and resolde operations	179-14427
Clear air turbulence accidents	A/J (442)
cical all carbaicace accidents	x79-14439
SAFRTY NANAGRNRNT	A77 14433
Can government specified reliability and	
waintainability requirements for complex	airgrow
escape systems be met	aller
escape systems de met	x79-14403
71	A/9-14403
Enclosure fire modeling	770 400PC
A	N79-12046
SAMPLING	
Effect of sampling rate and record length	on the

Effect of sampling rate and record length on the determination of stability and control derivatives [NASA-TB-72858] B79-12096

#### SUBJECT INDEX

SATELLITE NAVIGATION SYSTEMS Design of a spread-spectrum navigation receiver
/Navstar/ A79-13248
Airlines long-range navigation assessment A79-16176
SATELLITE POWER TRANSMISSION (TO EARTH) Laser allocraft propulsion A79-16618
Laser-powered aırcraft and rocket systems with laser energy relay units A79-16619
SCALE HODELS Peasibility design study for scale model of ZPG-X
airship [AD-A058624] N79-13015
SCANNERS MLS in the United States using Time Reference
Scanning Beam for aircraft landing A79-13263
SCANNING Blectronically scanned Tacan antenna A79-13272
SCEWE AWALYSIS Radar simulation from optical photography for
scene prediction map in navigational guidance A79-15154 SCHLIEREN PHOTOGRAPHY
The effect of shear layer instability on jet exhaust noise
A79-13173 SRALS (STOPPERS)
Wear of seal materials used in aircraft propulsion systems
[NASA-TH-79003] N79-12204 Development of sprayed ceramic seal systems for
turbine gas path sealing [NASA-TH-79022] N79-12223 SBATS
Development of fire-resistant, low smoke generating, thermally stable end items for
aircraft and spacecraft N79-12043
Fire resistant aircraft seat materials N79-12044 Fabrics for fire resistant passenger seats in
aircraft N79-12045
Study to develop improved fire resistant aircraft passenger seat materials, phase 2 [NaSA-CR-152184] N79-12048
SECONDARY FLOW Determination of ejector nozzle starting parameters
SEBPAGE A79-14847
Analysis of water ingestion effects in axial flow compressors
[AD-A059025] N79-13052 SELP ALIGHEBET
Considerations on optimal self-alignment of gyrostabilized platforms
SBLF OSCILLATION A79-14671
Influence of liquid oscillations in fuel line on head of pump operating in regimes without reverse flow
A79-14834 Airplane wing self-oscillatory bending-torsion
vibrations A79-14865 SEPARATED PLOW
Calculation of the flow with separation for airfoils and multi-element airfoil systems
placed in proximity of the ground or in closed tunnels A79-13295
Analytical studies of separated vortex flow on highly swept wings
[NASA-CR-3022] N79-13006 SERVICE LIFE
Operation of long-service-life gas-turbine engines as a function of the technical state
A79-16806
Investigation of a low-cost servoactuator for HYSAS [AD-A059188] N79-13059

STATISTICAL ABALYSIS

SHEAR LAYERS The effect of shear layer instability on jet exhaust noise x79-13173 SHIPS A hybrid technique for combining the moment method treatment of wire antennas with the GTD for curved surfaces [AD-A058495] N79-13241 SHOCK TUBES Application of shock-tube technology to the measurement of heat-transfer rate to gas turbine components 179-15211 SHOCK TUNNELS Optimum operating techniques of two-state bypersonic gun tunnel A79-13982 SHORAN A simple integrated navigation system on VOR-DME basis A79-13242 SHORT HAUL AIRCRAFT Operational requirements for flight control and navigation systems for short haul transport aircraft [NASA-CE-152208] N79-12054 SIGNAL DETECTION Integrated communication, navigation and identification in the 1980's and beyond using low duty distributed time-frequency-phase code technology --- for aircraft, missiles, and other mobile platforms A79-13266 SIGNAL EBCODING Precision DME at L-band using phase-coded transmission A79-13245 SIGNAL PROCESSING Development of a microwave multilateration system for VTOL landing guidance A79-13273 JTIDS modular design to use SAW devices --- Joint Tactical Information Distribution System for aircraft communications A79-14247 RPM - A recent real life case history ---Reliability Planning and Management test program for airborne surveillance radar A79-15391 Peasibility study of GPS-inertial navigation for helicopters and study of advanced GPS signal processing techniques, volume 3 [AD-A057659] N79-12059 SLENDER WINGS Optimum two dimensional wings in supersonic flows A79-14200 Optimization of high-aspect-ratio multiweb wing structure A79-14876 SLIDING FRICTION Friction and wear of carbon-graphite materials for high-energy brakes A79-16679 SMALL PERTURBATION FLOW Viscous transonic flows about 3-D wings A79-13296 SOLID STATE DEVICES A new L-band HLS/DHE with high accuracy A79-16537 SONAR A miniature air sonar altimeter --- for remotely piloted terrain following aircraft A79-14613 SOUND DETECTING AND BANGING A miniature air sonar altimeter --- for remotely piloted terrain following aircraft A79-14613 SOUND PROPAGATION A finite element approach to the problem of sound propagation and attenuation in jet engine air intakes N79-13818 SPACE SURVEILLANCE (SPACEBORNE) Considerations on the airborne use of DME interrogators or SSR transponders for ground-derived landing and surveillance systems **1**79−13247

SPACECRAFT DESIGN Development of fire-resistant, low smoke generating, thermally stable end items for aircraft and spacecraft N79-12043 SPACECRAFT PROPULSION Laser-powered allocaft and rocket systems with laser energy relay units A79-16619 SPACECRAFT BECOVERY A new dimension in 'SAR' --- manned spacecraft search and rescue operations A79-14427 SPECTRAL COBRELATION Direct correlation of noise and flow of a jet using laser doppler [UTIAS-230] N79-13822 SPECTRUE ANALYSIS Enhancement of radar imagery by maximum entropy processing A79-13201 SPIN TESTS Correlation of experimental and theoretical steady-state spinning motion for a current fighter airplane using rotation-balance aerodynamic data [AD-A058142] N79-12069 SPOILERS Reproducibility of structural strength and stiffness for graphite-epory aircraft spoilers [NASA-TH-78723] N79-1 N79-12156 SPRAY NOZZLES Comparative nozzle study for applying aqueous film forming foam on large-scale fires [AD-A058562] N79-130 N79-13064 SPREAD SPECTRUM TRANSMISSION Design of a spread-spectrum navigation receiver /Navstar/ 179-13248 Spread spectrum modulation. I - Benefit resulting from application to an integrated system A79-13274 Spread spectrum modulation. II - Characteristics A79-13275 Distributed time division multiple access /DTDMA/ - An advanced communication technique with application to CCC and integrated CNI Command, Control, Communication and integrated Communication, Navigation, Identification . 13367 - 13367 STABILITY DEBIVATIVES Determination of the dynamic derivatives of lengthwise and side movement with the mobile oscillating derivative balance and systematic studies of the influence of several parameters on the results --- in low speed wind tunnel testing [DGLE PAPER 78-115] A79-14073 Stability and pressure measurements in the Naval Surface Weapons Center hypervelocity tunnel A79-15664 A dynamic calibrating apparatus for cross derivative experiments --- in high performance aircraft design 179-15665 Effect of sampling rate and record length on the determination of stability and control derivatives [NASA-TH-72858] N79-12096 STABILIZED PLATFORES Considerations on optimal self-alignment of gyrostabilized platforms 179-14671 STAGNATION PRESSURE Optimum operating techniques of two-state hypersonic gun tunnel A79-13982 STATIC TRSTS Aircraft structural reliability prediction based on dynamic loads and ultimate strength test data A79-16111 STATISTICAL ANALYSIS A probability estimate of the long-term strength of aviation gas-turbine rotor blades A79-13955 Statistical evaluation of reverser influence on bypass turbojet engine parameters in the forward thrust regime 179-14850

## STATOR BLADES

SUBJECT INDEX

A statistical analysis of selected human factors involved in aviation safety [AD-A059284] N79-12052 Airport improvement task force delay study: Data collection, reduction and analysis [ AD-A056201 ] N79-12099 STATOR BLADES Cold-air performance of free power turbine designed for 112-kilowatt automotive gas-turbine 3: Effect of stator vane end clearances engine on performance [NASA-TM-78956] N79-13049 STEADY STATE Correlation of experimental and theoretical steady-state spinning motion for a current fighter airplane using rotation-balance aerodynamic data [AD-A058142] N79-12069 STOCHASTIC PROCESSES High angle of attack flight control using stochastic model reference adaptive control A79-15020 Interaction of policy and stochastic effects in an Air Force reparable item process: A model of aircraft engine aging and removal over time N79-12082 STOKES FLOW Optimization of body shape at small Reynolds numbers --- in Stokes flow 179-13944 STORAGE STABILITY SLIC-7 laser gyro investigations --- thermal and storage stability [AD-A059028] STRAPDOWN INERTIAL GUIDANCE N79-13021 Comparison of typical gyro-errors for strapdown applications 179-14662 Inertial measuring unit for strapdown application A79-14663 Inertial technology and reliability --- for navigation systems 179-16584 STRESS ANALYSIS The implementation and practical verification of a superposition method for the solution of elastic crack problems A79-15769 Local buckling and crippling of I, Z and channel section struts [ ESDU-78020 ] N79-12060 Experimental measurement of parachute canopy stress during inflation FAD-A0584741 879-13011 STRESS CONCENTRATION Influence of stator wane canting on alternating stress level in turbine rotor blades A79-14848 STRUCTURAL ANALYSIS Effect of structural parameters on the flap-lag forced response of a rotor blade in forward flight Vehicle Design Evaluation Program (VDEP). A computer program for workt computer program for weight sizing, economic, performance and mission analysis of fuel-conservative aircraft, multibodied aircraft and large cargo aircraft using both JP and alternative fuels [ NASA-CR-145070 ] N79-13026 STRUCTURAL DESIGN An overview of airfield pavement design A79-14140 Optimization of high-aspect-ratio multiweb wing structure A79-14876 STRUCTURAL DESIGN CRITERIA Aircraft manufacturing quality assurance 179-14868 STRUCTURAL FAILURE Finite element analysis of fatigue crack growth in aircraft components A79-15790 STRUCTURAL RELIABILITY Aircraft structural reliability prediction based on dynamic loads and ultimate strength test data A79-16111 Reliability of aircraft structures A79-16583

STRUCTURAL STABILITY Dynamic stability of a two-blade rotor N79-11999 STRUCTURAL VIBRATION Automatic resonance condition maintenance during multipoint flight vehicle vibration excitation 179-14869 STRUTS Local buckling and crippling of I, Z and channel section struts [ESDU-78020] N79-12060 SUBSONIC AIRCRAFT A parachute that goes up --- lift-devices for subsonic and transonic deliveries and recoveries 179-16031 Positive tail loads for minimum induced drag of subsonic aircraft A79-16494 SUBSONTC PLON Aerodynamic field induced by a jet penetrating a cross flow at subsonic velocities [ONERA, TP NO. 1978-81] A79-12 Influence of the pitch/chord ratio of a subsonic cascade of turbine blades 379-13991 A79-16792 SUBSONIC FLUTTER Effects of wing leading-edge flap deflections on subsonic longitudinal aerodynamic characteristics of a wing-fuselage configuration with a 44 deg swept wing [NASA-TP-1351] N79-13002 SUD AVIATION AIRCRAFT Why the ALAT chose the 'Gazelle/Hot' /SA-342 M/ as antitank helicopter A79-16976 SUPERCRITICAL WINGS Flight comparison of the transonic agility of the P-111A airplane and the P-111 supercritical wing airplane [ NAŜA-TP-1368 ] N79-13056 SUPERHIGH PREQUENCIES Precision DME at L-band using phase-coded transmission A79-13245 SUPERPOSITION (MATHEMATICS) The implementation and practical verification of a superposition method for the solution of elastic crack problems 179-15769 SUPERSONIC AIRCRAFT A parachute that goes up --- lift-devices for subsonic and transonic deliveries and recoveries 179-14431 Preliminary study of optimum ductburning turbofan engine cycle design parameters for supersonic cruising [NASA-TM-79047] SUPBRSONIC PLOW N79-12083 Density changes and turbulence production in the expansion or compression of a turbulent flow at supersonic speed A79-13180 Optimum two dimensional wings in supersonic flows A79-14200 Calculation of supersonic flow past wings with consideration of tangential discontinuities shed from the edges within the scope of a model using a system of Euler equations 179-16372 SUPERSONIC PLUTTER Analysis of supersonic stall bending flutter in axial-flow compressor by actuator disk theory [NASA-TP-1345] N79-13003 SUPERSONIC INLETS Design of two-dimensional external compression supersonic inlets 179-14517 SUPERSONIC NOZZLES Determination of ejector nozzle starting parameters A79-14847 SUPPLYING Future aviation fuels fuel suppliers views N79-13194 SURPACE ACOUSTIC WAVE DEVICES JTIDS modular design to use SAW devices --- Joint Tactical Information Distribution System for aircraft communications A79-14247

SURFACE PINISHING Aircraft manufacturing guality assurance A79-14868 SURFACE NAVIGATION Sea-air rescue and offshore aerial navigation using Loran C ₹79-13270 Aeronautical aspects of the DOT National Plan for Navigation A79-16158 SURFACE REACTIONS Lifting-line theory of oblique wings A79-13988 SURFACE VEHICLES A technical update on satellites for aircraft communication and surveillance A79-16169 SURVEILLANCE A technical update on satellites for aircraft communication and surveillance A79-16169 SURVEILLANCE BADAR BPM - A recent real life case history ---Reliability Planning and Management test program for airborne surveillance radar A79-15391 SURVIVAL EQUIPMENT A system for survival --- passenger aircraft escape systems utilizing pyrotechnics A79-14426 Aeronautical systems technology needs: Escape, rescue and survival [AD-A058208] N79-12051 SUSPENSIONS On mechanics of gyroscopes in gimbal suspension A79-14209 SWEPT WINGS Viscous transonic flows about 3-D wings A79-13296 The high-lift characteristics in the case of the V-wing concept [DGLE PAPER 78-114] A79-14072 SYNTHETIC APBRTURE RADAR Better utilization of SAR dynamic range ---airborne display capacity improvement A79-13200 SYNTHETIC PORLS Alternative hydrocarbon fuels: Combustion and Cohemical kinetics; SQUID Workshop, Loyola College, Columbia, Md., September 7-9, 1977, Technical Papers A79-12977 Future fuels in gas turbine engines A79-12979 Ignition/stabilization/atomization - Alternative fuels in gas turbine combustors A79-12982 Flame emissivities - Alternative fuels A79-12984 Alternate aircraft fuels prospects and operational implications A79-14138 SYSTEM EFFECTIVENESS MILECS - An integrated navigation and air traffic control system for the future needs of International aviation [DGLR PAPER 78-136] A79-14086 Cost effective improvement of the timeless C-130 Hercules airlifter A79-15404 TF 41 condition monitoring system effectiveness study A79-16440 SYSTEM PAILURES Considerations on the design of warning systems --- for aircraft flight malfunctioning A 79-13252 Automatic failure detection systems in connercial aircraft [DGLR PAPER 78-140] A79-14089 Time-dependent failure rates for jet aircraft A79-15379 Shop test success is a function of the airborne system design --- in F-16 avionics 179-16432 SYSTEMS ANALYSIS Implementation of the Omega system for air Davigation

An economical approach to an accident information retrieval system /AIRS/ A79-14419 Plight control safety - A total systems approach A79-15371 CITS - Tomorrow's test system today --- Central Integrated Test System for B-1 avionics A79-16431 Application of the fault tree in fault testing and design improvement --- of aircraft components 179-16585 Multifunction Inertial Reference Assembly Technology (BIRAT) simulation development, configuration evaluation, and test plan development [ AD-A057324 ] N79-12057 Analysis of water ingestion effects in axial flow compressors [ AD-A059025 ] N79-13052 SYSTEMS ENGINEERING ARINC Communications Addressing and Reporting System /ACARS/ - The data link that got implemented and why A79-13082 The evolving air transport avionics A79-13084 Onboard navigation and flight control integrated system architecture x79-13251 Distributed time division multiple access /DTDMA/ An advanced communication technique with application to CCC and integrated CNI ---Command, Control, Communication and integrated Communication, Navigation, Identification A79-13367 Integration of GPS with inertial navigation systems A79-14194 Navigational systems requirements via collision risk model --- for aircraft A79-16171 Shop test success is a function of the airborne system design --- in F-16 avionics A79-16432 Analytical designing of complex systems. II --for aircraft A79-16794 Engineering and development program plan: Central flow control system [AD-A058549] N79-12056

## Т

TABLES (DATA)

Measurements of inlet flow distortions in flow fan (6 and 9 blade rotor)	an axial	L
[NASA-CR-157842]	N79-130	009
TACAN		
New-generation Tacan equipment		
	A79-132	269
Pail-soft output stage for navigation tran	smitters	5
reliability design for TACAN equipme		
	A79-132	271
Electronically scanned Tacan antenna		
	A79-132	>72
Tacan RIW program ~ Reliability Improvem		
Warranty for avionics	ent	
wallancy for avrontes	A79-153	250
PAIL ASSEMBLIES	A/9-133	, , , ,
Positive tail loads for minimum induced dr		
subsonic aircraft	ag or	
Subsonic allocatt		
	A79-164	194
TAIL ROTOES		
Preliminary design study of a tail rotor b	lade	
jettison concept		
[AD-A059239]	N79-130	)29
TAKBOFF BUNS		
Airplane takeoff from unpaved airdromes		
	A79-148	374
PARGET SIEULATORS		
Infrared resolution target system		
	A79-165	550
PASKS		
Operator and technician tasks for the head	5-00	
display test set and versatile avionics		
test /VAST/	~ F	
	179-164	106
	A. 2 104	,

A79-13244

## TECHNOLOGICAL PORECASTING

TERPERATURE DISTRIBUTION

TEMPERATURE EFFECTS

TERMINAL BALLISTICS

hypersonic gun tunnel

TENSILE STRENGTH

Application of the method of alternating

thermal states of a bladed turbine disk

Reproducibility of structural strength and

Optimum operating techniques of two-state

directions to the numerical analysis of the

Experimental study of an asymmetric thermal wake

stiffness for graphite-epoxy aircraft spoilers [NASA-TH-78723] N79-1

TECHNOLOGICAL FORECASTING New technologies as basis for development of propulsion systems for future fighter aircraft [DGLR PAPER 78-125] A79-14 A79-14078 Propulsion concepts for future fighter aircraft [DGLR PAPER 78-126] A79-1 Cockpit displays for advanced navigation - Circa A79-14079 2000 A79-16174 Advanced turbine powerplants for future helicopter systems A79-16228 Rotorcraft technology for the year 2000 A79-16229 New technological advances in the development of helicopter turbine powerplants for the 1980's A79-16232 The Rolls-Royce Gem turboshaft engine for helicopters and its future developments A79-16237 Chief features of future helicopter avionics A79-16238 Aeronautical systems technology needs: Test facilities and test equipment N79-12104 TECHNOLOGY ASSESSMENT Technological advancements in general aviation avionics A79-13083 New technologies for transport aircraft -Expectations and hopes of the air transportation Industry [DGLR PAPER 78-099] A79-14061 Technology for aircraft energy efficiency A79-14136 Very large aircraft - Technology and operational implications A79-14137 The integration of airport planning and environmental assessment - A focus on air quality analysis A79-16092 Non-destructive evaluation systems for the naval aviation maintenance environment technology assessment [AD-A058146] N79-12003 Comprehensive helicopter analysis: A state of the art review [NASA-TM-78539] N79-12019 TECHNOLOGY UTILIZATION New-generation Tacan equipment A79-13269 Multifunctional potentials of present-day radio navigation systems A79-13277 The challenge of new technology for avionics testing -- U.S. Air Force assessment A79-16443 TELECONMUNICATION Investigation of the feasibility of using the discrete address beacon system data link for non-ATC communications [AD-A058453] N79-13023 TELEVISION SYSTEMS General principles of automatic video trackers. II - Area trackers A79-15159 Presentation of thermal or residual-light TV images on head-up displays for night or all-weather operations --- for military helicopters

#### SUBJECT INDEX

TERNINAL GUIDANCE Impact of new navigation methods on flight guidance in the terminal maneuvering area (DGLR PAPER 78-135) A79-14 DAS for TWA navigation --- DNE Azimuth System for A79-14085 Terminal Maneuvering Area [DGLR PAPER 78-137] TERRAIN FOLLOWING AIRCRAFT A79-14087 A miniature air sonar altimeter --- for remotely piloted terrain following aircraft A79-14613 TEST CHAMBBES An experimental investigation of turbojet test cell augmentors [AD-A057903] N79-12101 TEST BOUIPMENT The perils and pitfalls of low-cost vibration alternatives - Practical experience with pneumatic exciters for production screening --electronic equipment tests 179-16087 The challenge of new technology for avionics testing - U.S. Air Force assessment A79-16443 Aeronautical systems technology needs: Test facilities and test equipment [AD-A058209] N79-12104 Definition study for variable cycle engine testbed engine and associated test program [NASA-CR-159459] N79-13048 TEST PACILITIES Application of shock-tube technology to the measurement of heat-transfer rate to gas turbine components A79-15211 Boeing's noise technology facilities A79-15569 Aeronautical systems technology needs: Test facilities and test equipment FAD-A0582091 N79-12104 TF-41 EMGINE TF 41 condition monitoring system effectiveness study A79-16440 THERMAL RESISTANCE Low-cycle fatigue of thermal-barrier coatings at 982 deg C [NASA-TP-1322] N79-13046 THERMAL STABILITY generating, thermally stable end items for aircraft and spacecraft N79-12043 SLIC-7 laser gyro investigations --- thermal and storage stability [AD-A059028] N79-13021 THERNAL STRESSES On calculating the temperature state of film-cooled turbine vanes A79-14849 THERMOPLASTIC FILMS Thermoplastics for aircraft interiors N79-12034 THICKNESS BATIO Effects of thickness on the aerodynamic characteristics of an initial low-speed family of airfoils for general aviation applications [NASA-TM-X-72843] THIN WINGS N79-13000 Calculation of supersonic flow past wings with consideration of tangential discontinuities shed a system of Euler equations A79-16372 THEEE DIBENSIONAL BOUNDARY LAYER Measurements in three-dimensional turbulent boundary layer on a yawed flat plate induced by leading edge vorter A79-13150 Viscous transonic flows about 3-D wings A79-13296 THREE DIMENSIONAL FLOW Reasurements in an axisymmetric turbulent boundary layer with weak and strong three-dimensional disturbances A79-13151 Nonlinear unsteady potential flow calculations for three-dimensional oscillating wings A79-13979

A79-16240

A79-16807

A79-13158

N79-12156

A79-13982

An automated procedure for computing the three-dimensional transonic flow over wing-body combinations, including viscous effects. Volu 2: Program user's manual and code description Volume [AD-A054998] N79-12027 THEOST Effect of forward speed on noise emission and thrust of small aircraft propellers [DGLE PAPEE 78-127] A7 A79-14080 THRUST AUGMENTATION Characteristics of a turbojet bypass engine with afterburner during oxygen supply to the afterburner A79-16808 THRUST MEASUREMENT Comparison of calculated and altitude-facility-measured thrust and airflow of two prototype P100 turbofan engines [NASA-TP-1373] TERUST REVERSAL N79-13044 Determination of the deflection angle of a jet impinging on a deflector with an end plate ---for thrust reversers 179-16789 TILT WING AIBCRAFT Free wing assembly for an aircraft [NASA-CASE-FEC-10092-1] N79-12061 TINE CONSTANT Loran-C time difference calculations [NASA-CR-157957] N79-13019 TINE DEPENDENCE MLS in the United States --- using Time Reference Scanning Beam for aircraft landing 179-13263 Time-dependent failure rates for jet aircraft 179-15379 TIME DIVISION MULTIPLE ACCESS Integrated communication, navigation and identification in the 1980's and beyond using low duty distributed time-frequency-phase code technology --- for aircraft, missiles, and other mobile platforms x79-13266 Distributed time division multiple access /DTDMA/ - An advanced communication technique with application to CCC and integrated CNI ---Command, Control, Communication and integrated Communication, Navigation, Identification 179-13367 TINE OPTIMAL CONTROL Cross-country sailplane flight as a dynamic optimization problem 179-13672 TOROIDAL WEBELS Airplane takeoff from unpaved airdromes 179-14874 TORSIONAL VIBRATION Airplane wing self-oscillatory bending-torsion vibrations A79-14865 TRACKING (POSITION) Multiple laser tracker operations A79-15156 Head aiming/tracking accuracy in a helicopter environment [AD-A058444] N79-13041 TRACKING RADAR Radar applications of millimeter waves A79-16552 TRAFFIC CONTROL Meeting airport ground access demands for the 1980's at Los Angeles International Airport x79-14139 TRAINING SIMULATORS Synthetic image generation for visual simulation in training simulators using the Tornado visual simulator as an example [DGLR PAPER 78-150] ACMR/I system --- Air Combat Maneuvering A79-14095 Range/Instrumentation A79-14233 360-deg non-programmed visual display --- for flight training A79-15152 Visual sigulation systems --- for vehicle operator training A79-15153

Contributions of platform motion to simulator training effectiveness. Study 1: Basic contact [AD-A058416] N79-130 N79-13066 TEAJECTOBIES Proceedings of the Technical Conference on the Effects of Helicopter Downwash on Free Projectiles [AD-A058123] N79-12067 TRAJECTORY CONTROL A nonlinear trajectory command generator for a digital flight-control system [NÁSA-TP-1221] TRAJECTORY OPTINIZATION N79-13057 Cross-country sailplane flight as a dynamic optimization problem 179-13672 TRANSFER OF TRAINING Contributions of platform motion to simulator training effectiveness. Study 1: Basic contact [AD-A058416] B79-130 TRABSBISION LINES 879-13066 Aircraft cable parameter study [AD-A058267] TRAMSONIC FLIGHT N79-12077 Flight comparison of the transonic agility of the F-111A airplane and the F-111 supercritical wing airplane N79-13056 [ NASA-TP-13681 TRANSONIC PLOW Viscous transonic flows about 3-D wings 179-13296 A systematic procedure for generating useful conformal mappings --- application to transonic aerodynamics A79-13664 The aeroelastic analysis of a two-dimensional airfoil in transonic flow [AD-A057505] N79-12023 An automated procedure for computing the three-dimensional transonic flow over wing-body 2: Program user's manual and code description Volume N79-12027 [AD-A054998] TRANSONIC FLUTTER Wind tunnel tests of a blade subjected to midchord torsional oscillation at high subsonic stall flutter conditions [NASA-TH-78998] N79-12016 TRANSONIC WIND TUNNELS Canard-body-tall missile test at angles of attack to 50 deg in the Ames 11-foot transonic wind tunnel [NASA-TH-78441] N79-12021 Calibration of the ABDC-PWT 16-foot tunnel with the propulsion test section at various Reynolds numbers [AD-A057877] N79-12103 Analysis of a theoretically optimized transonic airfoil [NASA-CR-3065] N79-13001 TRANSPORT AIRCRAPT New technologies for transport aircraft -Expectations and hopes of the air transportation industry [DGLE PAPER 78-099] A79-14061 Study of the integration of active control elements in the high lift system of a transport alcental in the high lift system of a transport alcental into maneuver control, gust-load control, and direct control of lift [DGLR PAPER 78-111] A79-14 Very large alcentat - Technology and operational implications A79-14069 A79-14137 Laser aircraft propulsion A79-16618 Energy conservation aircraft design and operational procedures N79-13200 TEANSPORTATION Aeronautical aspects of the DOT National Plan for Navigation x79-16158 TREBS (MATHEMATICS) Application of the fault tree in fault testing and design improvement --- of aircraft components 179-16585 TURBINE BLADES A probability estimate of the long-term strength of aviation gas-turbine rotor blades A79-13955 TURBINE ENGINES

SUBJECT INDEX

TURBOJET RECTOR CONTROL

Influence of some factors on GTR turbing blade vibrational energy dissipation 179-14945 On calculating the temperature state of film-cooled turbine vanes A79-14849 Applications of DS composites in aircraft gas turbines --- directional solidification A79-16512 A/9-1 Influence of the pitch/chord ratio of a subsonic cascade of turbine blades 179-16792 Operation of long-service-life gas-turbine engines as a function of the technical state 179-16806 Application of the method of alternating directions to the numerical analysis of the thermal states of a bladed turbine disk 179-16807 Impact of soft bodies on jet engine fan blades [AD-A058194] N79-12091 TURBINE BUGINES Advanced turbine powerplants for future helicopter systems A79-16228 New technological advances in the development of helicopter turbine powerplants for the 1980's A79-16232 Computer-aided analysis and design of the shape rolling process for producing turbine engine airfoils [NASA-CE-159445] N79-12087 Advanced fault detection and isolation methods for aircraft turbine engines f AD-A058891] N79-13053 TURBINE WHEELS Influence of stator wane canting on alternating stress level in turbine rotor blades A79-14848 Application of the method of alternating directions to the numerical analysis of the thermal states of a bladed turbine disk 179-16807 THPROCONDERSCOPS Representation of compressor characteristics in coordinates convenient for computer calculation of GTE parameters A79-10800 Analysis of supersonic stall bending flutter in axial-flow compressor by actuator disk theory [NASA-TP-1345] N79 A new blade element method for calculating the N79-13003 performance of high and intermediate solidity axial flow fans [NASA-CR-3063] N79-13047 Analysis of water ingestion effects in axial flow compressors [AD-A059025] N79-13052 TURBORAN ENGINES Statistical evaluation of reverser influence on bypass turbojet engine parameters in the forward thrust reqime 179-14850 Preliminary study of optimum ductburning turbofan engine cycle design parameters for supersonic cruising {NASA-TM-79047] N79-12083 Energy efficient engine preliminary design and integration study [NASA-CR-135396] N79-12084 [NASA-CR-135396] Effect of flight loads on turbofan engine performance deterioration [NASA-TM-79041] Comparison of calculated and 179-12085 altitude-facility-measured thrust and airflow of two prototype P100 turbofan engines [NASA-TP-1373] Heasurements and predictions of flyover and static N79-13044 noise of a TF30 afterburning turbofan engine [NASA-TP-1372] N79 N79-13045 TURBOFANS Impact of soft bodies on jet engine fan blades [AD-A058194] N79-12091 The Charpy impact test as a method for evaluating impact resistance of composite materials [AD-A057967] N79-12465 Measurements of inlet flow distortions in an axial flow fan (6 and 9 blade rotor) [NASA-CR-157842] N79-130 N79-13009

A nonlinear approach to the design of jet engine control systems 170-15016 TURBOJET RUCTNES Design of two-dimensional external compression supersonic inlets 179-14517 Maintainability by design --- turboshaft engine management x79-15410 Parametric method for diagnosing the state of aircraft engines on the basis of limited information 179-16791 Characteristics of a turbojet bypass engine with afterburner during oxygen supply to the afterhurner 179-16808 ATC accommodation of fuel conservative turbolet operations FAD-A0590501 N79-12089 An experimental investigation of turbojet test cell augmentors [AD-A057903] N79-N79-12101 TURBONACHINE BLADES A low cost blade design for a Darrieus-type vertical-axis wind turbine 179-14291 TURBASRAPTS Maintainability by design --- turboshaft engine management 179-15410 Advanced turbine powerplants for future helicopter systems A79-16228 The Rolls-Royce Gem turboshaft engine for helicopters and its future developments A79-16237 TURBULENCE BETERS Experimental clean combustor program: Phase 3: Turbulence measurement addendum [NASA-CR-135422] N79-12088 TURBULENT BOUNDARY LAYER Reasurements in three-dimensional turbulent boundary layer on a yawed flat plate induced by leading edge wortex 179-13150 Heasurements in an axisymmetric turbulent boundary layer with weak and strong three-dimensional distarhances A79-13151 Development of turbulence through non-steady boundary layer A79-13155 TURBULENT PLOW Experimental study of an asymmetric thermal wake A79-13158 Density changes and turbulence production in the expansion or compression of a turbulent flow at supersonic speed A79-13180 Experimental investigation of the subwing tip and its vortex structure [ NASA-CR-3058] N79-13005 TURBULENT PARES Experimental study of an asymmetric thermal wake A79-13158 The wake Vortex Advisory System --- used for safe aircraft landing 179-13268 TWO DINENSIONAL BODIES An experimental study of the dynamic forces acting on an aerofoll N79-12000 TWO DIMENSIONAL FLOW Oscillating airfoils. II - Newtonian flow theory and application to power-law bodies in hypersonic flow 179-13976 Compressible viscous flowfields and airframe forces induced by two-dimensional lift jets in ground effect [AD-A059231] N79-12022 TWO PHASE FLOW Analysis of water ingestion effects in axial flow compressors f AD-A0590251 N79-13052

VISUAL CONTROL

U
~

UH-1 BELICOPTER	
Tests to determine the ullage explosion to of helicopter fuel tanks	erance
[AD-A058188]	N79-12074
UH-60% HELICOPTER Development of the UH-60% helicopter	
peveropment of the on-sow mericopter	A79-16239
ULTRAHIGH PBEQUENCIES	
Theory and experiments on precision L band for use with MLS in ATC	DHE
	A79-13241
Expansion of the 960 to 1 215 HHz band use	-
Aspects, achievements, goals for inte aircraft communication, navigation and	egraceu
identification systems	
A technical update on satellites for aircra	A79-13265
communication and surveillance	
A new L-band MLS/DNB with high accuracy	16169
A new r-band HIS/DEE with high accuracy	A79-16537
UNDERWATER EXPLOSIONS	
Explosive removal of egress panels for emer escape from helicopters underwater	gency
aboupt from hereophile underwater	14417▲
UNSTEADY FLOW	-
Development of turbulence through non-stead boundary layer	l y
	A79-13155
Technical evaluation report on the Fluid Dy Panel Symposium on Unsteady Aerodynamics	namics
[AGARD-AR-128]	N79-12028
The use of sound absorbing walls to reduce	dynamic
interference in wind tunnels	N79-13062
URBAN PLANNING	
Meeting airport ground access demands for t 1980's at Los Angeles International Airpo	he **
1500 S at hos angeres international airpo	A79-14139
URBAN RESEARCE	
The total energy cost of freight transport	A79-14322
URBAN TRANSPORTATION	_
Meeting airport ground access demands for t 1980's at Los Angeles International Airpo	:he ort
	A79-14139
USER MANUALS (COMPUTER PROGRAMS) An automated procedure for computing the	
three-dimensional transonic flow over wir	ig-body
combinations, including viscous effects.	Volume
2: Program user's manual and code descri [AD-A054998]	.pt10n N79-12027
USER BEQUIREMENTS	
Principle of operation of Navstar and syste characteristics	
	A79-14183
Texas Instruments Phase I GPS user equipmen	
Performance enhancements of GPS user equipm	A79-14190 lent
	A79-14191
Test and evaluation procedures for the GPS equipment	user
~3**6@2#6	A79-14192
GPS Phase I user equipment field tests	370-40403
UTILITY AIRCRAFT	A79-14193
Analysis of the economic benefits of utilit	y y
helicopter safety design features	A79-15373
V	
V/STOL ATRODADE	

SIUL AIGCRAFT	
An examination of the factors affect	ting the thrust
requirements and the hover and sh	ort takeoff
performance of several jet V/STOL	, fighter concepts
[AD-A058128]	N79-12068
A nonlinear trajectory command gene	rator for a
digital flight-control system	
[NASA-TP-1221]	N79-13057
AUBS	
Cold-air performance of free power	turbine
designed for 112-kilowatt automot	

engine 3: Effect of stator vane end clearances

V

on performance [NASA-TH-78956]

VARIABLE CYCLE ENGINES Preliminary study of optimum ductburning turbofan engine cycle design parameters for supersonic cruising [NASA-TH-79047] N79-120 Definition study for variable cycle engine testbed N79-12083 engine and associated test program [NASA-CR-159459] N79-13048 VARIABLE PITCH PROPELLERS Effect of forward speed on noise emission and thrust of small aircraft propellers [DGLR PAPER 78-127] A79-14080 VEHICLE WEEBLS Airplane takeoff from unpaved airdromes 14874 VELOCITY DISTRIBUTION Experimental study of an asymmetric thermal wake A79-13158 VERTICAL TAKEOFF AIRCRAFT Development of a microwave multilateration system for VTOL landing guidance **X79-13273** VERY RIGE PREOURNCIES. A technical update on satellites for aircraft communication and surveillance 179-16169 VERY LOW PREQUENCIES Automated OMEGA/VLP monitoring and forecasting for air traffic safety enhancement - A progress report A79-16164 VHF OBBIRANGE NAVIGATION A simple integrated navigation system on VOR-DME 179-13242 Bearing errors in the VEF omnirange due to scattering from wires --- in aircraft receiver A79-15460 VOR - Its past, present, and future A79-16161 Can low-cost VOR and Omega receivers suffice for RNAV - A new computer-based navigation technique 179-16165 VIBRATION DAMPING Influence of some factors on GTE turbine blade vibrational energy dissipation A79-14845 Comparative study between two different active flutter suppression systems A79-16495 VIBRATION SIMULATORS Automatic resonance condition maintenance during multipoint flight vehicle vibration excitation A79-14869 VIBRATION TESTS The perils and pitfalls of low-cost vibration alternatives - Practical experience with alternatives - Fractical experience with pneumatic exciters for production screening ---electronic equipment tests A79-16087 VIBRATIONAL STRESS Influence of stator wane canting on alternating stress level in turbine rotor blades A79-14848 VIDEO BQUIPHENT General principles of automatic video trackers. II - Area trackers A79-15159 VISCOUS PLON Viscous transonic flows about 3-D wings 179-13296 Comparative study of the convergence rates of two numerical techniques 179-13989 Compressible viscous flowfields and airframe forces induced by two-dimensional lift jets in ground effect [AD-A059231] N79-12022 An automated procedure for computing the three-dimensional transonic flow over wing-body combinations, including viscous effects. Volu 2: Program user's manual and code description [AD-A054998] N79-1: Volume N79-12027 VISUAL CONTROL Visual simulation systems --- for vehicle operator training **▲79-15153** 

N79-13049

VISUAL PIELDS

VISUAL PIELDS A program for determining flight simulator field-of-view requirements [AD-A058932] N79-13063 VISUAL PLIGHT The effectiveness of pilot warning instruments -An engineering model based upon flight test data A79-14411 VISUAL TASKS Synthetic image generation for visual simulation in training simulators using the Tornado visual simulator as an example [DGLR PAPER 78-150] A79-14095 VOICE COMMUNICATION Ground-air and air-ground communications links -Voice and data link in different systems A79-13234 VORTEX BREAKDOWN Flow-field in a wortex with breakdown above sharp edged delta wings [NASA-TH-75339] N79-12017 VORTEX GENERATORS The wake Vortex Advisory System --- used for safe aircraft landing A79-13268 VORTICES Measurements in three-dimensional turbulent boundary layer on a yawed flat plate induced by leading edge vortex A79-13150 Influence of liquid oscillations in fuel line on head of pump operating in regimes without reverse flow A79-14834 Experimental investigation of wing fin configurations for alleviation of vorter wakes of allcraft [NASA-TM-78520] N79-12018 Analytical studies of separated vortex flow on highly swept wings [NASA-CR-3022] N79-13006 VORTIČITY Aerodynamic field induced by a jet penetrating a cross flow at subsonic velocities [ONERA, TP NO. 1978-81] A79-13991

#### W

**	
WARNING SYSTEMS	
Considerations on the design of warning s	vstems
for aircraft flight malfunctioning	1
	A79-13252
Collision avoidance in the integrated sys	
Characteristics	CCM. AI
Chalaotelibeico	A79-13259
The wake Vortex Advisory System used	
aircraft landing	IOL Sale
allelate landing	A79-13268
Automatic failure detection systems in co	
aircraft	umerciai
	.70
[DGLE PAPER 78-140]	A79-14089
The effectiveness of pilot warning instru	
An engineering model based upon flight	
	A79-14411
Preventing helicopter mid-air collisions	with the
proximity warning device	
	A79-14413
WATER	
Waterborne coatings for aircraft	
Waterborne coatings for aircraft [AD-A057783]	N79-12226
Waterborne coatings for aircraft [AD-A057783] WATER INJECTION	
Waterborne coatings for aircraft [AD-A057783]	
Waterborne coatings for aircraft [AD-A057783] WATER INJECTION Analysis of water ingestion effects in ax compressors	
Waterborne coatings for aircraft [AD-A057783] WATER INJECTION Analysis of water ingestion effects in ax	
Waterborne coatings for aircraft [AD-A057783] WATER INJECTION Analysis of water ingestion effects in ax compressors [AD-A059025] WATER QUALITY	ial flow N79-13052
Waterborne coatings for aircraft [AD-A057783] WATER INJECTION Analysis of water ingestion effects in ax compressors [AD-A059025]	ial flow N79-13052
Waterborne coatings for aircraft [AD-A057783] WATER INJECTION Analysis of water ingestion effects in ax compressors [AD-A059025] WATER QUALITY	ial flow N79-13052
Waterborne coatings for aircraft [AD-A057783] WATER INJECTION Analysis of water ingestion effects in ax compressors [AD-A059025] WATER QUALITY Development and evaluation of a helicopter	ial flow N79-13052
Waterborne coatings for aircraft [AD-A057783] WATER INJECTION Analysis of water ingestion effects in ax compressors [AD-A059025] WATER QUALITY Development and evaluation of a helicopter	ial flow N79-13052 r-borne
Waterborne coatings for aircraft [AD-A057783] WATER INJECTION Analysis of water ingestion effects in ar compressors [AD-A059025] WATER QUALITY Development and evaluation of a helicopter water-quality monitoring system WEAPON SYSTEMS	ial flow N79-13052 r-borne
Waterborne coatings for aircraft [AD-A057783] WATER INJECTION Analysis of water ingestion effects in ax compressors [AD-A059025] WATER QUALITY Development and evaluation of a helicopter water-quality monitoring system WEAPOW SYSTEMS Analysis of the projected operational	ial flow N79-13052 r-borne A79-15085
Waterborne coatings for aircraft [AD-A057783] WATER INJECTION Analysis of water ingestion effects in ar compressors [AD-A059025] WATER QUALITY Development and evaluation of a helicopter water-quality monitoring system WEAPON SYSTEMS	ial flow N79-13052 r-borne A79-15085
Waterborne coatings for aircraft [AD-A057783] WATER INJECTION Analysis of water ingestion effects in ar compressors [AD-A059025] WATER QUALITY Development and evaluation of a helicopter water-quality monitoring system WEAPON SYSTEMS Analysis of the projected operational effectiveness of developmental weapon co avionics hardware	ial flow N79-13052 r-borne A79-15085
Waterborne coatings for aircraft [AD-A057783] WATER INJECTION Analysis of water ingestion effects in ax compressors [AD-A059025] WATER QUALITY Development and evaluation of a helicopter water-quality monitoring system WEAPON SYSTEMS Analysis of the projected operational effectiveness of developmental weapon c	ial flow N79-13052 r-borne A79-15085
Waterborne coatings for aircraft [AD-A057783] WATER INJECTION Analysis of water ingestion effects in ax compressors [AD-A059025] WATER QUALITY Development and evaluation of a helicopter water-quality monitoring system WEAPON SYSTEMS Analysis of the projected operational effectiveness of developmental weapon co avionics hardware [AD-A058555] WEAR	ial flow N79-13052 r-borne A79-15085 ontrol N79-13040
Waterborne coatings for aircraft [AD-A057783] WATER INJECTION Analysis of water ingestion effects in ar compressors [AD-A059025] WATER QUALITY Development and evaluation of a helicopter water-quality monitoring system WEAPOW SYSTEMS Analysis of the projected operational effectiveness of developmental weapon co avionics hardware [AD-A058555] WEAR Wear of seal materials used in aircraft p	ial flow N79-13052 r-borne A79-15085 ontrol N79-13040
Waterborne coatings for aircraft [AD-A057783] WATER INJECTION Analysis of water ingestion effects in ax compressors [AD-A059025] WATER QUALITY Development and evaluation of a helicopter water-quality monitoring system WEAPON SYSTEMS Analysis of the projected operational effectiveness of developmental weapon co avionics hardware [AD-A058555] WEAR	ial flow N79-13052 r-borne A79-15085 ontrol N79-13040

SUBJECT INDEX

WEAR TESTS Friction and wear of carbon-graphite materials for high-energy brakes A79-16679 WEIGHT AWALYSIS Vehicle Design Evaluation Program (VDEP). A computer program for weight sizing, economic, performance and mission analysis of fuel-conservative aircraft, multibodied aircraft and large cargo aircraft using both JP and alternative fuels [NASA-CR-145070] N79-13026 WEIGHT REDUCTION Optimization of high-aspect-ratio multiweb wing structure 179-14876 A minimum weight analysis of aerospace vehicle recovery systems [AD-A058025] N79-12072 WELD STRENGTH C-130 weldbonded fuselage panel flight evaluation program [AD-A057928] N79-12071 WELDED JOINTS C-130 weldbonded fuselage panel flight evaluation program [AD-A057928] N79-12071 WHEEL BRAKES Friction and wear of carbon-graphite materials for high-energy brakes A79-16679 WIND TUNNEL APPARATUS A dynamic calibrating apparatus for cross derivative experiments --- in high performance aircraft design A79-15665 WIND TUNNEL CALIBRATION A dynamic calibrating apparatus for cross derivative experiments --- in high performance aircraft design A79-15665 WIND TUNNEL STABILITY TESTS Aerodynamic characteristics of combat aircraft at large angles of attack [DGLE PAPEE 78-113] Determination of the dynamic derivatives of A79-14071 lengthwise and side movement with the mobile oscillating derivative balance and systematic studies of the influence of several parameters on the results --- in low speed wind tunnel testing [DGLR PAPER 78-115] A79-14 Stability and pressure measurements in the Naval Surface Weapons Center hypervelocity tunnel A79-14073 179-15660 WIND TUNNEL TESTS Development of turbulence through non-steady boundary layer 179-13155 Experimental study of an asymmetric thermal wake A79-13158 Wind tunnel tests of a blade subjected to midchord torsional oscillation at high subsonic stall flutter conditions [NASA-TH-78998] N79-12016 Aerodynamic characteristics of forebody and nose strakes based on F-16 wind tunnel test experience. Volume 2: Data base experience. Volu [NASA-CR-158922] N79-12066 Effects of thickness on the aerodynamic characteristics of an initial low-speed family of airfoils for general aviation applications [NASA-TH-X-72843] N79-13000 Investigation of steady and fluctuating pressures associated with the transonic buffeting and wing rock of a one-seventh scale model of the F-5A aircraft [NASA-CR-3061] WIND TUNNEL WALLS N79-13004 La Recherche Aerospatiale. Bi-monthly Bulletin No. 1978-1 [ RSA-TT-4911 N79-11996 The use of sound absorbing walls to reduce dynamic interference in wind tunnels N79-13062 WINDPOWERED GENERATORS A low cost blade design for a Darrieus-type vertical-axis wind turbine 179-14291

WING PLOW METHOD TESTS The high-lift characteristics in the case	of the
V-wing concept	or the
[DGLE PAPER 78-114]	A79-14072
WING OSCILLATIONS	
Airplane wing self-oscillatory bending-tor vibrations	sion
	<b>14865 1</b> 4865
An experimental study of the dynamic force	s acting
on an aerofoil	
WING PANBLS	N79-12000
optimization of high-aspect-ratio multiweb structure	wing
structure	A79-14876
VING PLANFORMS	A1)-14070
Optimum two dimensional wings in supersoni	c flows
	179-14200
WING PROFILES	
Nonlinear unsteady potential flow calculat	ions for
three-dimensional oscillating wings	A79-13979
Aerodynamic forces in finite wings in osci	
flow - An experimental study	ilacoly
TTON WE CAPCILLOUGH DUGGI	A79-13980
WING TIP VORTICBS	
Experimental investigation of the subwing	tip and
its vortex structure	
[NASA-CR-3058]	N79-13005
WINGS Positive tail loads for minimum induced dr	- <b>- - -</b>
subsonic aircraft	ay or
Subsonic allelalt	A79-16494
Experimental investigation of wing fin	
configurations for alleviation of vorter	vakes
of aircraft	
[NASA-TH-78520]	₩79-12018
Free wing assembly for an aircraft [NASA-CASE-PBC-10092-1]	N79-12061
[0434-0435-140-10092-1]	a, 3- 1200 I
Y	

.

YAG LASERS Assembly and repair of aircraft engine parts using pulsed YAG lasers

A79-15205

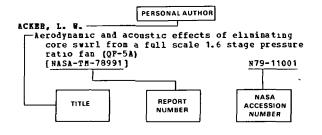
.

# PERSONAL AUTHOR INDEX

#### AERONAUTICAL ENGINEERING / A Continuing Bibliography (Suppl 107)

**MARCH 1979** 

#### Typical Personal Author Index Listing



Listings in this index are arranged alphabetically by personal author. The title of the document provides the user with a brief description of the subject matter. The report number helps to indicate the type of document cited (e.g. NASA report translation NASA contractor report). The accession number is located beneath and to the right of the title e.g. N79 11001. Under any one authors name the accession numbers are arranged in sequence with the *IAA* accession numbers appearing first.

#### Α

ABDALE, J.	
SLIC-7 laser gyro investigations	
[AD-A059028]	N79-13021
ADAHCZYK, J. J.	
Analysis of supersonic stall bending flutte	er 1n
axial-flow compressor by actuator disk th	heory
[NASA-TP-1345]	N79-13003
AGRAWAL, A. K.	
Aircraft cable parameter study	
[AD-A058267]	N79-12077
AI, D. K.	N/3-120//
A low cost blade design for a Darrieus-type	
vertical-axis wind turbine	8
vertical-axis wind torbibe	
	14291
AKGBBHAN, N.	
Computer-aided analysis and design of the :	
rolling process for producing turbine eng	gine
airfoils	
[NASA-CR-159445]	879-12087
AKHEEDZIAHOV, A. M.	
Parametric method for diagnosing the state	of
aircraft engines on the basis of limited	
information	
	A79-16781
ALLAIRE, P. E.	
Topics in fluid film bearing and rotor bear	-ina
TOPICS IN IIUIU IIIM DESCING SNU TOCOL DES	100
system design and optimization: Proceeding	ngs of
system design and optimization; Proceeding	ngs of
system design and optimization; Proceedin the Design Engineering Conference, Chica	ngs of
system design and optimization; Proceeding	ngs of go,
system design and optimization; Proceedin the Design Engineering Conference, Chicad Ill., April 17-20, 1978	ngs of
system design and optimization; Proceeding the Design Engineering Conference, Chicay Ill., April 17-20, 1978 ALLEN, C. Q.	ngs of go, A79-16010
<pre>system design and optimization; Proceedin the Design Engineering Conference, Chica Ill., April 17-20, 1978 ALLEN, C. Q. Canard-body-tail missile test at angles of</pre>	ngs of go, A79-16010 attack
<ul> <li>system design and optimization; Proceeding the Design Engineering Conference, Chicae Ill., April 17-20, 1978</li> <li>ALLEN, C. Q.</li> <li>Canard-body-tail missile test at angles of to 50 deg in the Ames 11-foot transonic to</li> </ul>	ngs of go, A79-16010 attack
<ul> <li>system design and optimization; Proceeding the Design Engineering Conference, Chicagan Ill., April 17-20, 1978</li> <li>ALLEN, C. Q.</li> <li>Canard-body-tail missile test at angles of to 50 deg in the Ames 11-foot transonic to tunnel</li> </ul>	ngs of go, A79-16010 attack vind
<ul> <li>system design and optimization; Proceeding the Design Engineering Conference, Chicag Ill., April 17-20, 1978</li> <li>ALLEN, C. Q. Canard-body-tail missile test at angles of to 50 deg in the Ames 11-foot transonic to tunnel [NASA-TH-78441]</li></ul>	ngs of go, A79-16010 attack
<pre>system design and optimization; Proceeding the Design Engineering Conference, Chicae Ill., April 17-20, 1978 ALLEN, C. Q. Canard-body-tail missile test at angles of to 50 deg in the Ames 11-foot transonic of tunnel [NASA-TM-78441] ALSCHULER, K. B.</pre>	ngs of go, A79-16010 attack vind
<pre>system design and optimization; Proceeding the Design Engineering Conference, Chicad Ill., April 17-20, 1978 ALLEN, C. Q. Canard-body-tail missile test at angles of to 50 deg in the Ames 11-foot transonic of tunnel [NASA-TH-78441] ALSCHULER, K. B. The integration of airport planning and</pre>	ngs of go, A79-16010 attack %ind N79-12021
<ul> <li>system design and optimization; Proceeding the Design Engineering Conference, Chicae Ill., April 17-20, 1978</li> <li>ALLEN, C. Q. Canard-body-tail missile test at angles of to 50 deg in the Ames 11-foot transonic to tunnel  [NASA-TH-78441] ALSCHULER, K. B. The integration of airport planning and environmental assessment - A focus on anity</li></ul>	ngs of go, A79-16010 attack %ind N79-12021
<pre>system design and optimization; Proceeding the Design Engineering Conference, Chicad Ill., April 17-20, 1978 ALLEN, C. Q. Canard-body-tail missile test at angles of to 50 deg in the Ames 11-foot transonic of tunnel [NASA-TH-78441] ALSCHULER, K. B. The integration of airport planning and</pre>	ngs of 90, A79-16010 attack vind N79-12021
<pre>system design and optimization; Proceeding the Design Engineering Conference, Chicae Ill., April 17-20, 1978 ALLEN, C. Q. Canard-body-tail missile test at angles of to 50 deg in the Ames 11-foot transonic of tunnel [NASA-TM-78441] ALSCHULER, K. B. The integration of airport planning and environmental assessment - A focus on air guality analysis</pre>	ngs of go, A79-16010 attack %ind N79-12021
<ul> <li>system design and optimization; Proceeding the Design Engineering Conference, Chicae Ill., April 17-20, 1978</li> <li>ALLEN, C. Q. Canard-body-tail missile test at angles of to 50 deg in the Ames 11-foot transonic to tunnel  [NASA-TH-78441] ALSCHULER, K. B. The integration of airport planning and environmental assessment - A focus on air guality analysis ALTAN, T.</li></ul>	ngs of 99, A79-16010 attack vind N79-12021 A79-16092
<pre>system design and optimization; Proceeding the Design Engineering Conference, Chicae Ill., April 17-20, 1978 ALLEN, C. Q. Canard-body-tail missile test at angles of to 50 deg in the Ames 11-foot transonic of tunnel [NASA-TH-78441] ALSCHULER, K. B. The integration of airport planning and environmental assessment - A focus on air quality analysis ALTAN, T. Computer-aided analysis and design of the statement (Nasa-The Statement - A focus of the statement) (Computer-aided analysis and design of the statement)</pre>	ngs of 30, A79-16010 attack vind N79-12021 c A79-16092 sbape
<pre>system design and optimization; Proceeding the Design Engineering Conference, Chicae Ill., April 17-20, 1978 ALLEN, C. Q. Canard-body-tail missile test at angles of to 50 deg in the Ames 11-foot transonic in tunnel [NASA-TH-78441] ALSCHULER, K. B. The integration of airport planning and environmental assessment - A focus on air guality analysis ALTAW, T. Computer-aided analysis and design of the so rolling process for producing turbine end turbine and the state of the so rolling process for producing turbine end the state of the state of the so rolling process for producing turbine end the state of the s</pre>	ngs of 30, A79-16010 attack vind N79-12021 c A79-16092 sbape
<ul> <li>system design and optimization; Proceeding the Design Engineering Conference, Chicae Ill., April 17-20, 1978</li> <li>ALLEN, C. Q. <ul> <li>Canard-body-tail missile test at angles of to 50 deg in the Ames 11-foot transonic to tunnel</li> <li>[NASA-TH-78441]</li> </ul> </li> <li>ALSCHULER, K. B. <ul> <li>The integration of airport planning and environmental assessment - A focus on air guality analysis</li> </ul> </li> <li>ALTAW, T. <ul> <li>Computer-aided analysis and design of the solution of process for producing turbine environmentals</li> </ul> </li> </ul>	ngs of 30, A79-16010 attack vind N79-12021 A79-16092 shape gine
<pre>system design and optimization; Proceeding the Design Engineering Conference, Chicae Ill., April 17-20, 1978 ALLEN, C. Q. Canard-body-tail missile test at angles of to 50 deg in the Ames 11-foot transonic of tunnel [NASA-TH-78441] ALSCHULER, K. B. The integration of airport planning and environmental assessment - A focus on air guality analysis ALTAN, T. Computer-aided analysis and design of the si rolling process for producing turbine eng airfoils [NASA-CR-159445]</pre>	ngs of 30, A79-16010 attack vind N79-12021 c A79-16092 sbape
<pre>system design and optimization; Proceeding the Design Engineering Conference, Chicad Ill., April 17-20, 1978 ALLEN, C. Q. Canard-body-tail missile test at angles of to 50 deg in the Ames 11-foot transonic in tunnel [NASA-TH-78441] ALSCHULER, K. B. The integration of airport planning and environmental assessment - A focus on air guality analysis ALTAN, T. Computer-aided analysis and design of the si airfoils [NASA-CR-159445] ANDRES, H.</pre>	ngs of 30, A79-16010 attack vind N79-12021 A79-16092 shape gine
<ul> <li>system design and optimization; Proceeding the Design Engineering Conference, Chicago Ill., April 17-20, 1978</li> <li>ALLEN, C. Q. <ul> <li>Canard-body-tail missile test at angles of to 50 deg in the Ames 11-foot transonic of tunnel</li> <li>[NASA-TH-78441]</li> </ul> </li> <li>ALSCHULER, K. B. <ul> <li>The integration of airport planning and environmental assessment - A focus on anguality analysis</li> </ul> </li> <li>ALTAW, T. <ul> <li>Computer-aided analysis and design of the solution of producing turbine engineers for producing turbine engineers.</li> <li>[NASA-CR-159445]</li> </ul> </li> <li>ANDRES, B. <ul> <li>Study of the integration of active control</li> </ul> </li> </ul>	ngs of 30, A79-16010 attack vind N79-12021 A79-16092 shape Jine N79-12087
<pre>system design and optimization; Proceeding the Design Engineering Conference, Chicae Ill., April 17-20, 1978 ALLEN, C. Q. Canard-body-tail missile test at angles of to 50 deg in the Ames 11-foot transonic of tunnel [NASA-TH-78441] ALSCHULER, K. B. The integration of airport planning and environmental assessment - A focus on air guality analysis ALTAN, T. Computer-aided analysis and design of the si rolling process for producing turbine eng airfoils [NASA-CR-159445] ANDERS, H. Study of the integration of active control elements in the high lift system of a tra-</pre>	ngs of 30, A79-16010 attack vind N79-12021 A79-16092 Shape gine N79-12087 N79-12087
<pre>system design and optimization; Proceeding the Design Engineering Conference, Chicae Ill., April 17-20, 1978 ALLEN, C. Q. Canard-body-tail missile test at angles of to 50 deg in the Ames 11-foot transonic of tunnel [NASA-TM-78441] ALSCHULER, K. B. The integration of airport planning and environmental assessment - A focus on all guality analysis ALTAN, T. Computer-aided analysis and design of the si rolling process for producing turbine eng airfoils [NASA-CR-159445] ANDRES, H. Study of the integration of active control elements in the high lift system of a tra aircraft into maneuver control, gust-load</pre>	ngs of 30, A79-16010 attack vind N79-12021 A79-16092 Shape gine N79-12087 N79-12087
<pre>system design and optimization; Proceeding the Design Engineering Conference, Chicae Ill., April 17-20, 1978 ALLEN, C. Q. Canard-body-tail missile test at angles of to 50 deg in the Ames 11-foot transonic of tunnel [NASA-TH-78441] ALSCHULER, K. B. The integration of airport planning and environmental assessment - A focus on air guality analysis ALTAN, T. Computer-aided analysis and design of the si rolling process for producing turbine eng airfoils [NASA-CR-159445] ANDERS, H. Study of the integration of active control elements in the high lift system of a tra-</pre>	ngs of 30, A79-16010 attack vind N79-12021 A79-16092 Shape gine N79-12087 N79-12087

ANDERSON, R. A. Development of lightweight, fire-retardant, low smoke, high strength, thermally stable aircraft floor paneling N79-12033 Development of aircraft lavatory compartments with improved fire resistance characteristics 879-12041 Development of aircraft lavatory compartments with improved fire resistance characteristics, phase
i: Fire containment test of a wide body
aircraft lavatory module [NASA-CR-152074] N79-12151 ANDERSON, R. E. A technical update on satellites for aircraft communication and surveillance 179-16169 ANDREWS. J. W. A relative motion analysis of horizontal collision avoidance 179-14410 The effectiveness of pilot warning instruments -An engineering model based upon flight test data 179-14411 ANGELOS, T. G. Airlines long-range navigation assessment 179-16176 ARCANGELI, G. T. Analysis of water ingestion effects in axial flow compressors [ AD-A059025 ] N79-13052 ARHOLD, D. B. Development of aircraft lavatory compartments with improved fire resistance characteristics, phase Fire containment test of a wide body aircraft lavatory module [NASA-CR-152074] N79-12151 ARNOLD, J. A. AH-1G helicopter main rotor flow survey [AD-A057443] N79-12078 ARONSOF, B. J. Acousto-optic methods of character generation for aircraft laser displays 179-15178 ARTIS, D. R., JR. Development of an environmental design and test guide for Army rotary-wing aircraft 179-16078 ASHER, R. B. High angle of attack flight control using stochastic model reference adaptive control A79-15020 ATTA. B. H. Nonlinear steady and unsteady aerodynamics of wings and wing-body-combinations N79-12010 AU, A. Holographic lens for pilot's head up display, phase 4 [AD-A058660] N79-13043 AWAD, 8. Experimental study of an asymmetric thermal wake A79-13158

## B

BACKLUND, J. Finite element analysis of fatigue crack growth in aircraft components A79-15794

BAILES, B. B. AH-1G helicopter main rotor flow survey [AD-A057443] N79-12078

PERSONAL AUTHOR INDEX

BAILEY. W. W. Navigation planning - Need for a new direction A79-16157 BAKER. A. A. Fibre composite reinforcement of cracked aircraft structures x79-15540 BAKOW, L. Comparison of engineering properties of 7050-T7E73 and 7075-T6510 extrusions for potential P-3 applications FAD-10580021 N79-12207 BARULEV, V. I. Representation of compressor characteristics in coordinates convenient for computer calculation of GTE parameters A79-14844 Analytical representation of turbine characteristics in a form convenient for computer-aided computation of gas-turbine engine parameters 179-16802 BALLHAUS, W. P. An automated procedure for computing the three-dimensional transonic flow over wing-body combinations, including viscous effects. Volume 2: Program user's manual and code description [ AD-A054998 ] N79-12027 BARBER, J. P. Impact of soft bodies on jet engine fan blades AD-A0581941 N79-12091 The Charpy impact test as a method for evaluating impact resistance of composite materials [AD-A057967] N79-124 N79-12465 BARNHART, B. Design charts and boundaries for identifying departure resistant fighter configurations [AD-A058043] N79-12073 BARR, L. C. Measurements of inlet flow distortions in an axial flow fan (6 and 9 blade rotor) [NASA-CR-157842] N79-130 N79-13009 BARRETT, L. B. The influence of tilting pad bearing characteristics on the stability of high speed rotor-bearing systems A79-16012 BARBON, R. H. Oscillating airfoils. II - Newtonian flow theory and application to power-law bodies in hypersonic flow 179-13976 BARTELS, P. Effect of forward speed on noise emission and thrust of small aircraft propellers [DGLR PAPER 78-127] A7 179-14080 BARTHOLOHEW. P. The implementation and practical verification of a superposition method for the solution of elastic crack problems A79-15769 BASS, L. Economics of commercial aviation safety **15374** BEALL, R. W. Assembly and repair of aircraft engine parts using pulsed YAG lasers A79-15205 BEASLEY, W. D. Bffects of thickness on the aerodynamic characteristics of an initial low-speed family of airfoils for general aviation applications [NASA-TH-X-72843] N79-1: N79-13000 BECKER, A. MILECS - An integrated navigation and air traffic control system for the future needs of international aviation [DGLR PAPER 78-136] A79-14086 BECKER, W. Presentation of thermal or residual-light TV images on head-up displays for night or all-weather operations A79-16240 LER, E. F. LH2500 condition and performance monitoring system h79-16442 BBELER, B. F.

BEGEAULT, J. Y. Onboard navigation and flight control integrated system architecture A79-13251 BELLAVITA, P. Composite materials in helicopters 179-16514 BELSTEBLING, C. A. Design and test of the 172K fluidic rudder [NASA-CR-158974] N79-13055 BENN, NB, K. W. Variable geometry torque converter [AD-A058603] N79-13051 BERGH, H. Technical evaluation report on the Fluid Dynamics Panel Symposium on Unsteady Aerodynamics [AGARD-AR-128] N79-12028 BERBI, J. R. A statistical analysis of selected human factors involved in aviation safety [AD-A059264] N79-1: N79-12052 BERTEAIS, J. Multifunctional potentials of present-day radio navigation systems A79-13277 BEZHEROV, A. I. Influence of some factors on GTE turbine blade vibrational energy dissipation 179-14845 BHAT, R. B. A theoretical investigation of noise reduction through the cylindrical fuselage of a twin-engine, propeller-driven aircraft [NASA-TP-1325] N79-13821 BHAT, W. V. Experimental investigation of noise reduction from two parallel-flow jets [AIAA PAPER 77-1290] A79-13978 BHATELEY, I. C. Aerodynamic characteristics of forebody and nose strakes based on P-16 wind tunnel test erperience. Volume 2: Data base [NSSA-CR-158922] N79-1 N79-12066 BIBRING, H. Applications of DS composites in aircraft gas turbines 179-16512 BIERL, W. Engine requirements for the next generation of fighter aircraft [DGLE PAPER 78-124] 179-14077 BIHRLE, W., JR. Design charts and boundaries for identifying departure resistant fighter configurations [AD-A058043] N79-12073 BILL, R. C. Friction and wear of carbon-graphite materials for high-energy brakes 179-16679 Wear of seal materials used in aircraft propulsion systems [NASA-TH-79003] N79-12204 Development of sprayed ceramic seal systems for turbine gas path sealing [NASA-TM-79022] N79-N79-12223 BILOW, N. Phosphorylated epoxy adhesives N79-12042 BIRKELAND, J. Alternative hydrocarbon fuels: Combustion and chemical kinetics; SQUID Workshop, Loyola College, Columbia, Hd., September 7-9, 1977, Technical Papers 179-12977 BITBER, S. B. Investigation of motion base drive techniques [AD-A053830] N7 N79-13065 BLACK, L. N. In-house exploratory development program on microstrip antennas [AD-A058899] N79-13233 BLAZOWSKI, W. S. Puture fuels in gas turbine engines A79-12979 BLEWITT, S. J. Cost and operational effectiveness of R&M 1mprovements ¥79-15403

BODNER, V. A. Flight simulators 879-14475 BORES. N. Expansion of the 960 to 1 215 MHz band use -Aspects, achievements, goals A79-13265 BOGONOLOV, A. I. Analytical designing of complex systems. II A79-16794 BOIRUN, B. H. AH-1G helicopter main rotor flow survey [AD-A057443] N79-12078 BOLDRAW, D. R. Wind tunnel tests of a blade subjected to midchord torsional oscillation at high subsonic stall flutter conditions [NASA-TH-78998] ¥79-12016 BORBL, M. J. Texas Instruments Phase I GPS user equipment 179-14190 BORST, B. V. A new blade element method for calculating the performance of high and intermediate solidity axial flow fans [NASA-CR-3063] N79-13047 BOWDER, S. E. Oxidation of hydrazine in aqueous solutions [AD-A058239] 179-12202 BOWER, W. W. Compressible viscous flowfields and airframe forces induced by two-dimensional lift jets in ground effect [AD-A059231] N79-12022 BOWES, H. A. Bngine/airframe/drive train dynamic interface documentation [AD-A058197] N79-12094 BOWMAN, C. T. Alternative hydrocarbon fuels: Combustion and chemical kinetics; SQUID Workshop, Loyola College, Columbia, Md., September 7-9, 1977, Technical Papers A79-12977 BRENNER. M. J. Bffect of sampling rate and record length on the determination of stability and control derivatives [NASA-TH-72858] N79-12096 BRICKBE, R. W. The 737 aircraft flammability testing N79-12030 BRITT, C. L., JR. Development of a microwave multilateration system for VTOL landing guidance A79-13273 BRODIE, R. W. Comparison of engineering properties of 7050-T7E73 and 7075-T6510 extrusions for potential P-3 applications [AD-A058002] N79-12207 BROSCHK, K. Application of the fault tree in fault testing id design improvement A79-16585 BROWN, C. D. Digital integrated test system improves testability A79-16436 BRUNSTEIN, A. I. Clear air turbulence accidents A79-14439 BROSKIN, D. E. Fundamentals of the electrical equipment of flight vehicles. Parts 1 & 2 179-13975 BUCKANIN, R. M. Preliminary airworthiness evaluation EH-1H helicopter quick fix, phase 1A [AD-A058785] N79-13027 BUCKLER, A. T. HEL participation in the plan for assisting in the definition of Army belicopter electro-optical symbology [AD-A058730] N79-13002 BUGGELE, A. B. Wind tunnel tests of a blade subjected to midchord torsional oscillation at high subsonic stall flutter conditions 879-12016

[NASA-TH-78998]

BURCHAE, P. W., JR. Measurements and predictions of flyover and noise of a TF30 afterburning turbofan eng [WASA-TP-1372]	
BURDGES, K. P. Analysis of a theoretically optimized trans	sonic
airfoll [NASA-CR-3065] BURKDOLL, P. B.	N79-13001
A system for survival	<b>1</b> 79-14426
BURROWS, L. T. An economical approach to an accident infor retrieval system /AIRS/	nation
-	179-14419
BURTON, B. R. Development of anti-G valves for high perfo aircraft	rmance
BUSCE, A.	149-14414
Navigational systems requirements via colli risk model	.sion
	179-16171
С	
CABALL, R.	
Non-destructive evaluation systems for the aviation maintenance environment technolo assessment	
[AD-A058146] CAEN, C. B.	N79-12003
Design of a spread-spectrum navigation rece /Navstar/	eiver
CALICCHIA, L. V.	<b>13248 1</b> 3248
Peasibility study of GPS-inertial navigation helicopters and study of advanced GPS sig	n for mal
processing techniques, volume 3 [AD-A057659]	N79-12059
CALISE, A. J. A nonlinear approach to the design of jet e	engine
control systems	A79-15016
CALKINS, B. B. Parachute partial inversions	A79-14424
CAPELLOPO, J. P. The P/A-18 challenge - Readiness and low to	
CARBONE, B. R. Investigation of the feasibility of using t	
Investigation of the feasibility of using t discrete address beacon system data link non-ATC communications	for
[AD-A058453] CARICO, D.	N79-13023
A program for determining flight simulator field-of-view requirements	
[AD-A058932] CARUSO, H.	N79-13063
The perils and pitfalls of low-cost vibrati alternatives - Practical experience with	on
pneumatic exciters for production screeni	ng 179-16087
CASSBLL, B. Evolution of area navigation in the air tra	ffic
control system	A79-16172
CASSIER, A. Trends in heficopter rotor head design	A79-16244
CASSIS, R. H., JR. Loran-C - A potential civil aviation naviga	
system CAUGHEY, D. A.	179-16163
A systematic procedure for generating usefu conformal mappings	1
CAVAGHARO, D. M.	179-13664
Nitrogen oxide air pollution. Part 3: Atmospheric chemistry. A bibliography vi abstracts	th
[NTIS/PS-78/0973/4]	N79-12593
CHARAVIT, J. C. Spread spectrum modulation. II - Characteri	stics 179-13275

CHENG, H. K.

#### PERSONAL AUTHOR INDEX

CHENG, H. K. Lifting-line theory of oblique wings 179-13988 CHENOWETH, H. B. Aircraft structural reliability prediction based on dynamic loads and ultimate strength test data 179-16111 CHIARINI. F. Theory and experiments on precision L band DME 179-13241 CHNG. K. M. The integration of airport planning and environmental assessment - A focus on air guality analysis 179-16092 CICOLANI, L. S. A nonlinear trajectory command generator for a digital flight-control system [NASA-TP-1221] N79-13057 CLARKE, J. H. RPM - A recent real life case history A79-15391 COLABOSCA. B. Navigational systems requirements via collision risk model A79-16171 COLT. B. H. Infrared resolution target system A79-16550 COOK, L. G. Holographic lens for pilot's head up display, phase 4 [AD-A058660] N79-13043 CORNELL, R. W. Test methodology correlation for foreign object damage [AD-A057322] N79-12093 COUGAN, W. P. RPM - A recent real life case history A79-15391 COULBERT, C. D. Enclosure fire modeling N79-12046 COX, D. B. Functional requirements of the interface between the WAVSTAR GPS receiver model X and the advanced inertial reference sphere, volume 2 [AD-A057656] N79-12058 COX, D. B., JR. Integration of GPS with inertial navigation systems A79-14194 Peasibility study of GPS-inertial navigation for helicopters and study of advanced GPS signal processing techniques, volume 3 [AD-A057659] N79-12 N79-12059 CRAWFORD, W. J., III New technological advances in the development of helicopter turbine powerplants for the 1980's A79-16232 CROSBY, J. V. Evaluation of a Low Fidelity Simulator (LFS) for instrument training [AD-A058139] N79-12102 CUBBINGHAN, P. L. Resource conservation through air traffic control A79-13080

## D

DALY, K. Multifunction Inertial Reference Assembly Technology (MIRAT) simulation development, configuration evaluation, and test plan development [AD-A057324] N79-12057 DAMOULAKIS, J. N. Texas Instruments Phase I GPS user equipment A79-14 190 DATTAGURU, B. Design of two-dimensional external compression supersonic inlets A79-14517 DAVIES, K. R. The Rolls-Royce Gem turboshaft engine for helicopters and its future developments A79-16237 DAVISON. J. W. Flight control safety - A total systems approach A79-15371

DAY, R. C. RIW data collection and reporting method 179-15360 DE JONG, J. L. Cross-country sailplane flight as a dynamic optimization problem A79-13672 DEGTIAREV, IU. D. Parametric method for diagnosing the state of aircraft engines on the basis of limited information A79-16781 DBHOFF, B. L. Advanced fault detection and isolation methods for aircraft turbine engines [AD-A058891] N79-13053 DELFOSSE, R. J. Performance of hot fuel in a single tube heat exchanger test rig [AD-A058744] N79-13183 DELOICH, S. L. A statistical analysis of selected human factors involved in aviation safety [ AD-A059284 ] N79-12052 DELZER, D. R. Teras Instruments Phase I GPS user equipment x79-14190 DENOTT, L. R. TP 41 condition monitoring system effectiveness study 179-16440 DEWARO, R. GPS Phase I user equipment field tests 179-14193 DENISOV, I. N. Determination of ejector nozzle starting parameters 179-14847 DENNIS, D. R. An air launched test vehicle for ejection seat parachutes A79-14430 DERBYSHIRE, K. CITS - Tomorrow's test system today 179-16431 DETERMANN, O. Determination of the dynamic derivatives of lengthwise and side movement with the mobile oscillating derivative balance and systematic studies of the influence of several parameters on the results [DGLR PAPER 78-115] A79-14073 DIEDRICH, J. H. An approach to optimum subsonic inlet design [NASA-TH-79051] N79-12020 DOOLEY, L. W. Effect of operational envelope limits on teetering rotor flapping [AD-A059187] N79-13030 DOUI, N. Collision avoidance in the integrated system. II -Characteristics 13259 DRAGAVON, E. J. Better utilization of SAR dynamic range A79-13200 DREXEL, W. SLIC-7 laser gyro investigations [AD-A059028] N79-13021 DUHIG, J. J., JR. Cost effective improvement of the timeless C-130 Hercoles airlifter A79-15404 DUNLAY, W. J., JR. Airport improvement task force delay study: Data collection, reduction and analysis [AD-A056201] N79-12099 DUNN, J. L. Testing the F-18 at the US Naval Air Test Center [AD-A058036] N79-12076 DONN, M. G. Application of shock-tube technology to the measurement of heat-transfer rate to gas turbine components A79-15211 DUSKIN, P. E. Study to develop improved fire resistant aircraft passenger seat materials, phase 2 [NASA-CR-152184] N79-12048

DUSSAUGE, J. P. Density changes and turbulence production is expansion or compression of a turbulent is supersonic speed	
• •	179-13180
DUTT, H. B. V.	
Optimum two dimensional wings in supersonic	: flows
	A79-14200
DISON, B. J. E.	
LH2500 condition and performance monitoring	j system ∆79-16442

# Ε

BADDY, H. O.	
ATC accommodation of fuel conservative tur operations	bojet
[ AD-A059050 ]	N79-12089
BASTON, D. B.	
Bicrocomputer based flight data recorder/m	onitor
with solid state memory [AD-A057990]	N79-12750
BASTWOOD, B.	NI) 12130
The AN/ABN-132 Navstar navigator	
EBERT, W.	13276
Inertial measuring unit for strapdown appl.	ication
	A79-14663
ECKARD, G. J.	
Airplane responsive engine selection (ARES) Volume 1: ARES user guide	
[AD-A057392]	N79-12090
ECKEET, K. D. DAS for TMA mavigation [DGLE PAPEE 78-137]	
DAS FOR THA HAVIGATION FORTH PAPER 79-1373	A79-14087
BKELMAR, E. P., JR.	x/3-14007
BKELMAN, E. P., JR. A hybrid technique for combining the momen	t method
treatment of wire antennas with the GTD :	for
curved surfaces [AD-A058495]	N79-13241
ELDREDGE, D.	
Cockpit displays for advanced navigation - 2000	Circa
ELIZAROV, V. I.	A79-16174
Basic problem of controlling non-Newtonian flow in roll clearance	fluid
ENERSON, T. J.	A79-14858
Flight profile investigation for microwave	landing
system	-
	A79-16162
	113 10102
EMIN, O. H. Experimental study of the gasdynamic	
Experimental study of the gasdynamic characteristics of a nozzle guide vane re	
Experimental study of the gasdynamic	ow with
Experimental study of the gasdynamic characteristics of a nozzle guide vane re air ejection onto the vane surface	
Experimental study of the gasdynamic characteristics of a nozzle guide vane re air ejection onto the vane surface ENGLAND, G. R. Shop test success is a function of the air	ow with A79-16787
Experimental study of the gasdynamic characteristics of a nozzle guide vane ro air ejection onto the vane surface ENGLAND, G. H. Shop test success is a function of the air system design	ow with A79-16787
Experimental study of the gasdynamic characteristics of a nozzle guide wane re air ejection onto the wane surface ENGLAND, G. R. Shop test success is a function of the air system design ERICKSON, J. E.	ow with A79-16787 borne A79-16432
Experimental study of the gasdynamic characteristics of a nozzle guide vane real air ejection onto the vane surface ENGLAND, G. R. Shop test success is a function of the air system design ERICKSON, J. B. Performance of graphite epoxy as an antenna	ow with A79-16787 borne A79-16432
Experimental study of the gasdynamic characteristics of a nozzle guide wane re- air ejection onto the wane surface ENGLAND, G. R. Shop test success is a function of the air system design ERICKSON, J. E. Performance of graphite epoxy as an antenna plane [AD-A058346]	ow with A79-16787 borne A79-16432
Experimental study of the gasdynamic characteristics of a nozzle guide vane re- air ejection onto the vane surface ENGLAND, G. B. Shop test success is a function of the air system design ERICKSON, J. B. Performance of graphite epoxy as an antenne plane [AD-A058346] ESPARZA, B. D.	by with       A79-16787       borne       A79-16432       a ground       N79-13247
Experimental study of the gasdynamic characteristics of a nozzle guide vane re air ejection onto the vane surface ENGLAND, G. R. Shop test success is a function of the air system design ERICKSON, J. E. Performance of graphite epoxy as an antenni plane [AD-A058346] ESPARZA, B. D. Development of a blast simulator for testi	by with       A79-16787       borne       A79-16432       a ground       N79-13247
Experimental study of the gasdynamic characteristics of a nozzle guide vane re- air ejection onto the vane surface ENGLAND, G. B. Shop test success is a function of the air system design ERICKSON, J. B. Performance of graphite epoxy as an antenne plane [AD-A058346] ESPARZA, B. D.	by with       A79-16787       borne       A79-16432       a ground       N79-13247
Experimental study of the gasdynamic characteristics of a nozzle guide vane re- air ejection onto the vane surface ENGLAND, G. R. Shop test success is a function of the air system design ERICKSON, J. E. Performance of graphite epoxy as an antenna plane [AD-A058346] ESPARZA, E. D. Development of a blast simulator for testin simulated aircraft fuel tanks	A79-16787 borne A79-16432 a ground N79-13247 ng
Experimental study of the gasdynamic characteristics of a nozzle guide vane re- air ejection onto the vane surface ENGLAND, G. B. Shop test success is a function of the air system design ERICKSON, J. B. Performance of graphite epoxy as an antenne plane [AD-A058346] ESPAR2A, B. D. Development of a blast simulator for testin simulated aircraft fuel tanks [AD-A058816] F	A79-16787 borne A79-16432 a ground N79-13247 ng
Experimental study of the gasdynamic characteristics of a nozzle guide vane re air ejection onto the vane surface ENGLAND, G. R. Shop test success is a function of the air system design ERICKSON, J. E. Performance of graphite epory as an antenni plane [AD-A058346] ESPARZA, E. D. Development of a blast simulator for testin simulated aircraft fuel tanks [AD-A058816]	DW With A79-16787 borne A79-16432 a ground N79-13247 ng N79-13034 DME
Experimental study of the gasdynamic characteristics of a nozzle guide vane re- air ejection onto the vane surface ENGLAND, G. B. Shop test success is a function of the air system design ERICKSON, J. E. Performance of graphite epory as an antenne plane (AD-A058346) ESPARZA, E. D. Development of a blast simulator for testin simulated aircraft fuel tanks (AD-A058816) F PALCIASECCA, G. Theory and experiments on precision L band	A79-16787 borne A79-16432 a ground N79-13247 ng N79-13034
Experimental study of the gasdynamic characteristics of a nozzle guide vane re- air ejection onto the vane surface ENGLAND, G. R. Shop test success is a function of the air system design ERICKSON, J. E. Performance of graphite epoxy as an antenna plane [AD-A058346] ESPARZA, E. D. Development of a blast simulator for testin simulated aircraft fuel tanks [AD-A058816] F PALCIASECCA, G. Theory and experiments on precision L band PAVEE, A.	DW W1th A79-16787 borne A79-16432 a ground N79-13247 ng N79-13034 DNE A79-13241
Experimental study of the gasdynamic characteristics of a nozzle guide vane re- air ejection onto the vane surface ENGLAND, G. B. Shop test success is a function of the air system design ERICKSON, J. E. Performance of graphite epory as an antenna plane (AD-A058346) ESPARZA, E. D. Development of a blast simulator for testin simulated aircraft fuel tanks (AD-A058816) F PALCIASECCA, G. Theory and experiments on precision L band PAVEE, A. Density changes and turbulence production is expansion or compression of a turbulent is	DW With A79-16787 borne A79-16432 a ground N79-13247 ng N79-13034 DME A79-13241 in the
Experimental study of the gasdynamic characteristics of a nozzle guide vane re- air ejection onto the vane surface ENGLAND, G. R. Shop test success is a function of the air system design ERICKSON, J. E. Performance of graphite epory as an antenna plane [AD-A058346] ESPARZA, B. D. Development of a blast simulator for testin simulated aircraft fuel tanks [AD-A058816] F PALCIASECCA, G. Theory and experiments on precision L band PAVEE, A. Density changes and turbulence production 5	DWE A79-13241 in the flow at
Experimental study of the gasdynamic characteristics of a nozzle guide vane re- air ejection onto the vane surface ENGLAND, G. B. Shop test success is a function of the air system design ERICKSON, J. E. Performance of graphite epoxy as an antenne [AD-A056346] ESPARZA, E. D. Development of a blast simulator for testin simulated aircraft fuel tanks [AD-A058616] F PALCIASECCA, G. Theory and experiments on precision L band PAVEE, A. Density changes and turbulence production is expansion or compression of a turbulent is supersonic speed PERGISON. S. B., III	DW With A79-16787 borne A79-16432 a ground N79-13247 ng N79-13034 DME A79-13241 in the flow at A79-13180
Experimental study of the gasdynamic characteristics of a nozzle guide vane re- air ejection onto the vane surface ENGLAND, G. R. Shop test success is a function of the airly system design ERICKSON, J. E. Performance of graphite epory as an antenna plane (AD-A056346) ESPARZA, E. D. Development of a blast simulator for testin simulated aircraft fuel tanks (AD-A058816) F PALCIASECCA, G. Theory and experiments on precision L band PAYRE, A. Density changes and turbulence production is supersonic speed PERGUSON, S. W., III Effect of operational envelope limits on to	DW With A79-16787 borne A79-16432 a ground N79-13247 ng N79-13034 DME A79-13241 in the flow at A79-13180
Experimental study of the gasdynamic characteristics of a nozzle guide vane re- air ejection onto the vane surface ENGLAND, G. R. Shop test success is a function of the air system design ERICKSON, J. E. Performance of graphite epoxy as an antenni plane [AD-A058346] ESPAEZA, E. D. Development of a blast simulator for testin simulated aircraft fuel tanks [AD-A058816] F PALCIASECCA, G. Theory and experiments on precision L band PAVEE, A. Density changes and turbulence production is supersonic speed PERGUSON, S. W., III Effect of operational envelope limits on to rotor flapping	DW With A79-16787 borne A79-16432 a ground N79-13247 ng N79-13034 DME A79-13241 in the flow at A79-13180 setering
Experimental study of the gasdynamic characteristics of a nozzle guide vane re- air ejection onto the vane surface ENGLAND, G. R. Shop test success is a function of the airly system design ERICKSON, J. E. Performance of graphite epory as an antenna plane (AD-A056346) ESPARZA, E. D. Development of a blast simulator for testin simulated aircraft fuel tanks (AD-A058816) F PALCIASECCA, G. Theory and experiments on precision L band PAYRE, A. Density changes and turbulence production is supersonic speed PERGUSON, S. W., III Effect of operational envelope limits on to	DW With A79-16787 borne A79-16432 a ground N79-13247 ng N79-13034 DME A79-13241 in the flow at A79-13180

Measurements	in an axisymmetr	ric turbulent boundary	
		three-dimensional	
disturbanc∉	s		
		A79-13151	

PILECCIA, G. L.	
Plight control safety - A total systems ap	proach 179-15371
FISCHER, J. P. Initial flight test of a Loran-C receiver/ collection system	data
[NASA-CR-157629]	N79-13018
Loran-C time difference calculations [NASA-CR-157957]	N79-13019
PISHBACH, L. H. Preliminary study of optimum ductburning to	
engine cycle design parameters for super: cruising	sonic
[NASA-TN-79047] PISHBBIN, B. D.	N79-12083
Characteristics of a turbojet bypass engine afterburner during oxygen supply to the	e vith
afterburner FLINT, R. B.	A79-16808
VOR - Its past, present, and future	<b>16 16 1 16 1</b>
PLYNN, J. Development and evaluation of a helicopter	-borne
water-quality monitoring system	A79-15085
FOSS, R. L. Very large aircraft - Technology and operation	
implications	A79-14137
POWLES, H. H.	A/J-1413/
Aircraft cable parameter study [AD-A058267] FREUBD, B. H.	N79-12077
Radar simulation from optical photography	A79-15154
PRICK, J. An automated procedure for computing the	
three-dimensional transonic flow over wi combinations, including viscous effects. 2: Program user's manual and code descr [AD-AD54998]	Volume
FRICKE, K. A simple integrated navigation system on V basis	OR-DHE
	A79-13242
FRIEBD, B. L. Flight comparison of the transonic agility F-111A airplane and the F-111 supercritic	of the cal wing
airplane [NASA-TP-1368]	N79-13056
FRY, P. F. Impact of soft bodies on jet engine fan bla [AD-A058194]	ndes N79-12091
FICHSER, T. D.	

FUCESSER, T. D. Teras Instruments Phase I GPS user equipment 179-14190

FUDGE, K. A. Flight control safety - A total systems approach A79-15371

# G

<b>v</b> -
GAGLIANI, J.
Development of fire-resistant, low smoke
generating, thermally stable end items for
aircraft and spacecraft
N79-12043
GARDBER, N. C.
A system for survival
A79-14426
GAVIGLIO, J.
Density changes and turbulence production in the
expansion or compression of a turbulent flow at
supersonic speed
A79-13180
GBISSLER, W.
Nonlinear unsteady potential flow calculations for
three-dimensional oscillating wings
A79-13979
GEORGE, A. R.
Research on helicopter rotor noise
[AD-A058388] N79-13054
GEPBART, L. S.
Plight control safety - A total systems approach
A79-15371
GILBERT, G. A.
Helicopter navigation goals
A79-16160

#### GILLESPIE, G. P.

GILLESPIE, G. P. LESPIE, G. P. A systemized approach to helicopter safety A79-14418 GLAZER, B. G. GPS receiver operation A79-14189 GOBBEL, D. High angle of attack flight control using stochastic model reference adaptive control A79-15020 GOLDSHITE, A Aeronautical aspects of the DOT National Plan for Navigation 179-16158 GOWDA, B. H. L. Beasurements in three-dimensional turbulent boundary layer on a yawed flat plate induced by leading edge vortex A79-13150 GRABAN. O. D. Performance of graphite epoxy as an antenna ground plane [AD-A058346] N79-13247 GRANDCHAMP, L. V. Composite giubal materials study [AD-A059089] N79-13083 GRASSE, C. L. JTIDS modular design to use SAW devices A79-14247 GRAUBE, A. Holographic lens for pilot's head up display, phase 4 [AD-A058660] N79-13043 GBAVES, B. A., JE. Comparative study of the convergence rates of two numerical techniques A79-13989 GRAY, D. B. Energy efficient engine preliminary design and integration study [NASA-CR-135396] N79-GRAZIANI, D. Theory and experiments on precision L band DME N79-12084 A79-13241 Pail-soft output stage for navigation transmitters A79-13271 GREEN, H. Acousto-optic methods of character generation for aircraft laser displays A79-15178 GREEN, J. L. Literature review-elastic constants for airport pavement materials [AD-A056195] N79-N79-12100 GREENWELL, R. A. Manufacturing technology for fiber optic bundle cabling [AD-A058954] N79-13861 GRIEB, H. Propulsion concepts for future fighter aircraft [DGLE PAPER 78-126] A79-A79-14079 GROBNAF, J. S. Characteristics and combustion of future hydrocarbon fuels N79-13196 Impact of future fuel properties on aircraft engines and fuel systems N79-13197 GEOSNEWALD, H. Important criteria for the definition and design of future belicopter powerplants A79-16236 GROSSO, R. P. Composite gimbal materials study [AD-A059089] N79-13083 GRUBNBERG, H. Bearing errors in the VHY omnirange due to scattering from wires A79-15460 GUIN, J. B. Preliminary airworthiness evaluation EH-1H helicopter quick fix, phase 1A [AD-A058785] N79-13027 GUMBROV, RH. S. Parametric method for diagnosing the state of aircraft engines on the basis of limited information x79-16781

#### PERSONAL AUTHOR INDEX

GUNCHENKO, B. I. On calculating the temperature state of film-cooled turbine vanes	
	A79-14849
GUNTER, B. J.	
The influence of tilting pad bearing	
characteristics on the stability of high	speed
rotor-bearing systems	
	A79-16012
GUPTA, N. K.	
Aircraft aerodynamic coefficient estimation	n
	A79-14974
GUPTA, S. K.	
Test and evaluation procedures for the GPS equipment	user
-3	A79-14 192

# Η

HANS, J. E. Effect of rotor tip clearance and configue overall performance of a 12.77-centimet	ration on er tip
diameter axial-flow turbine [NASA-TH-79025]	N79-12015
HAEUSER, H. Automatic failure detection systems in com	mmercial
aircraft [DGLB PAPER 78-140]	A79-14089
HAINLINE, B. C. The evolving air transport avionics	
HALL, J. W., JR.	A79-13084
Nondestructive evaluation procedure for m airfields	ilitary
[AD-A058736] HALL, W. B.	N79-13067
Aircraft aerodynamıc coefficient estimatı	A79-14974
HALL, W. B., JR. Advanced fault detection and isolation me	thods for
alrcraft turbine engines [AD-A058891]	N79-13053
HALLOCK, J. H.	113-13033
The wake Vortex Advisory System	A79-13268
EAH, B. E. Review of engine/airframe/drive train dyn:	amic
interface development problems	N79-12092
EANDRICH, B. Inertial technology and reliability	
HANPF, B. S.	A79-16584
A dynamic calibrating apparatus for cross	
derivative experiments	179-15665
HARRINGTON, E. L. GPS Phase I user equipment field tests	
HABRIS, W. J.	179-14193
Lift performance indicator system feasibi [AD-A059238]	lity study N79-12079
EARVESTER, V. G.	813-12013
GPS Phase I user equipment field tests	A79-14193
HAUSER, JH. Applications of DS composites in aircraft	gas
turbines	A79-16512
HAUTER, A. J. Tacan BIW program	
HATAKAWA, E.	<b>∆79-1</b> 5359
Development of turbulence through non-ste	ady
boundary layer	A79-13155
HAYASHI, Y. Plow-field in a wortex with breakdown abo	ve sharp
edged delta wings [NASA-TM-75339]	N79-12017
BBALY, M. J. Airplane responsive engine selection (ARB	5).
Volume 1: ARES user guide [AD-A057392]	N79-12090
HEDEEN, J. O.	
Investigation of a low-cost servoactuator [AD-A059188]	for HYSAS N79-13059

HEINRICH, H. G.
Aerodynamics and performance of a gliding
parachute with landing brakes 179-14423
HBLD, V.
Application of a north seeking heading and
attitude reference for the autonomous navigation of helicopters
A79-14668
HELLMAN, A. S.
A systemized approach to helicopter safety
HEARSATH, N. B.
Performance enhancements of GPS user equipment
A79-14191
BENDERSON, W. P. Effects of wing leading-edge flap deflections on
subsonic longitudinal aerodynamic
characteristics of a wing-fuselage configuration
with a 44 deg swept wing [NASA-TP-1351] N79-13002
HERTZBERG, A.
Laser aircraft propulsion
A79-16618
HICKS, J. B. Analysis of the economic benefits of utility
helicopter safety desıgn features
A79-15373
HILL, J. A. F. Stability and pressure measurements in the Naval
Surface Weapons Center hypervelocity tunnel
A79-15664
HILL, L. W. Waterborne coatings for aircraft
[AD-A057783] N79-12226
HINDERER, J. H.
Texas Instruments Phase I GPS user equipment
A79-14190 HINDS, J. L.
Explosive removal of egress panels for emergency
escape from helicopters underwater
HORFGEN, G.
Considerations on the airborne use of DME
interrogators or SSR transponders for
ground-derived landing and surveillance systems A79-13247
HOLLAAR, L. A.
Can low-cost VOR and Omega receivers suffice for
RNAV - A new computer-based navigation technique A79-16165
HOLMA, G. M.
Manufacturing technology for fiber optic bundle
cabling 70 coord
[AD-A058954] N79-13861 HOROWITZ, B. M.
ATC accommodation of fuel conservative turbojet
operations
[AD-A059050] N79-12089 HOWELL, W. B.
Reproducibility of structural strength and
stiffness for graphite-epoxy aircraft spoilers
[NASA-TM-78723] N79-12156 HU, A. S.
Band spread effect of a Doppler miss distance
neasurement system
A79-14232
HURRASS, H. A simple integrated navigation system on VOR-DMB
basis
A79-13242
HUSICK, C. B. Technological advancements in general aviation
avionics
A79-13083
HUTCHISON, H. H. Fibre composite reinforcement of cracked aircraft
structures
A79-15540
BVANG, C. Investigation of steady and fluctuating pressures
associated with the transonic buffeting and wing
The second second the second the second
rock of a one-seventh scale model of the P-51
rock of a one-seventh scale model of the P-5A aircraft [NSA-CR-3061] N79-13004

ł IAKUSHEV, V. S. Representation of compressor characteristics in coordinates convenient for computer calculation of GTE parameters 179-14844 Analytical representation of turbine characteristics in a form convenient for computer-aided computation of gas-turbine engine parameters 179-16802 ILIPP. K. W. Biffect of sampling rate and record length on the determination of stability and control derivatives [ WASA-TH-72858] N79-12096 ISELIESKII, A. IU. On mechanics of gyroscopes in gimbal suspension 879-A79-14209 IVANOV, V. K. Analytic design of airplane automatic pitch controller A79-14863 J JABLONSKI, B. J. Comparative nozzle study for applying aqueous film forming foam on large-scale fires [AD-A058562] N79-13064 JACKSON, F. H. Calibration of the AEDC-PWT 16-foot tunnel with the propulsion test section at various Reynolds numbers [AD-A057877] N79-12103 JACKSON, B. L. Feedback controlled aircraft sensitivity to parameter variations [AD-A057643] N79-12097 JACOBSON, L. J. The AN/ABN-132 Navstar navigator

A79-13276 JAEGER, C. Implementation of the Omega system for air navigation A79-13244 JAEGER, D. Lightning protection from aircraft A79-14105 JAY. λ. Effect of flight loads on turbofan engine performance deterioration [NASA-TH-79041] N79-12085 JEFFERIS, R. P. AH-1G helicopter main rotor flow survey [AD-A057443] N79-12078 JOGUET, J. C. New-generation Tacan equipment

A79-13269 JOHN, H. Aerodynamic characteristics of combat aircraft at large angles of attack [DGLE PAPER 78-113] A79-14071 JOHNSON, C. R. Texas Instruments Phase I GPS user equipment A79-14190 JOHNSON, G. A. Development of aircraft lawatory compartments with improved fire resistance characteristics N79-12041 Development of aircraft lavatory compartments with improved fire resistance characteristics, phase 1: Pire containment test of a wide body aircraft lavatory module [NASA-CR-152074] JOENSON, W. N79-12151 Comprehensive helicopter analysis: A state of the art review [NASA-TH-78539] JOHNSTON, S. L., SR. Radar applications of millimeter waves N79-12019 A79-16552

JOBES, B. E. Interaction of policy and stochastic effects in an Air Force reparable item process: A model of aircraft engine aging and removal over time N79-12082 JONES, W. S.

#### PERSONAL AUTHOR INDEX

JOWES, W. S. Laser-powered aircraft and rocket systems with laser energy relay units A79-179-16619 JOOS, D. K. Comparison of typical gyro-errors for strapdown applications A79-14662 JORDAN, B. A. Development and evaluation of a helicopter-borne water-quality monitoring system

# Κ

**▲79-1**5085

N		
KAFKA, P. G. Effect of flight loads on turbofan engine		
performance deterioration [NASA-TM-79041] KARCH, R. T.	N79-12085	
Development of lightweight, fire-retardant smoke, high strength, thermally stable a	, low ircraft	
floor paneling KAUFHAN, A.	N79-12033	
Low-cycle fatigue of thermal-barrier coati	ngs at	
982 deg C [NASA-TP-1322] Kaverie, A. I.	N79-13046	
<b>RAVERIN</b> , A. I. Optimizing linear flight vehicle stabiliza systems with orthogonal filters	tion	
systems with orthogonal filters	A79-14871	
KELLER, H.		
Application of the fault tree in fault tes design improvement	A79-16585	
KELLY, K.		
Precision DME at L-band using phase-coded transmission		
KBHDALL, R. T.	A79-13245	
Paracone ejection seat	A79-14420	
KENNEDY, J. B.		
Integrated communication, navigation and identification in the 1980's and beyond low duty distributed time-frequency-phas	using e code	
technology	13266	
KERN, G. A. Operational influence on avionics reliabil		
KETCHEL, J. N.	A79-15385	
The air combat maneuvering range /ACMB/, a	new	
approach to aircrew training KHALIL, B. A.	A79-13220	
GPS multipath error model	A79-16167	
KHAN, T. Applications of DS composites in aircraft turbines	gas	
	A79-16512	
KIDWELL, J. R. Report on Modular Avionic Packaging (MAP)	industry	
briefing and response		
[AD-A059193] Kihura, T.	N79-13039	
Optimum operating techniques of two-state hypersonic gun tunnel		
KINBLBY, V. G.	¥79-13982	
Influence of liguid oscillations in fuel l head of pump operating in regimes withou		
reverse flow	A79-14834	
KIRNER, B. O. A new L-band MLS/DME with high accuracy		
KISHEL, J.	<b>1</b> 79-16537	
Peasibility study of GPS-inertial navigati helicopters and study of advanced GPS si	on for gnal	
processing techniques, volume 3 [AD-A057659]	N79-12059	
KISHEL, J. J.		
GPS for civil aviation - A new approach to improved civil air operations	179-16166	

FICERT C	
KISSBL, 6. Design of the TKP system in relation to exp with the CCV-F104 program and functional	perience
redundancy [DGLR PAPER 78-139]	A79-14088
	cape,
rescue and survival [AD-A058208] Aeronautical systems technology needs: Tes	N79-12051 st
facilities and test equipment [AD-A058209]	N79-12104
KIZEB, J. A. C-130 weldbonded fuselage panel flight eval	luation
program [AD-A057928] KLAUSBR, CP.	N79-12071
Reliability improvement program KLEINMAN, D. L.	<b>∆79-16591</b>
An information matrix approach for aircraft parameter-insensitive control	:
KLIECV, D. H.	<b>14977</b>
Dynamics of nonideal gyroscopic systems	A79-14212
Douglas Aircraft cabin fire tests	N79-12031
KLINEBERG, J. H. Technology for aircraft energy efficiency	<b>▲79-14136</b>
<pre>KLYCE, J. H. Impact of soft bodies on jet engine fan bla [AD-A058194]</pre>	
KOBASHI, Y. Development of turbulence through non-stead	
boundary layer	- 13155 -
KOFSKBY, H. G. Effect of rotor tip clearance and configura	tion on
overall performance of a 12.77-centimeter diameter axial-flow turbine [NASA-TH-79025]	: tip N79-12015
Cold-air performance of free power turbine designed for 112-kilowatt automotive gas-	
engine 3: Effect of stator wane end cle	
on performance [NASA-TH-78956] KOLB, W. M.	earances N79-13049
on performance [NASA-TH-78956] KOLB, W. H. Investigation of the feasibility of using t discrete address beacon system data link	earances N79-13049 :he
on performance [NASA-TH-78956] KOLB, W. H. Investigation of the feasibility of using t discrete address beacon system data link non-ATC communications [AD-A058453]	earances N79-13049 :he
on performance [NASA-TH-78956] KOLB, W. H. Investigation of the feasibility of using t discrete address beacon system data link non-ATC communications [AD-A058453] KORDULLA, W. Viscous transonic flows about 3-D wings	earances N79-13049 the for
<ul> <li>on performance [NASA-TH-78956]</li> <li>KOLB, W. H. Investigation of the feasibility of using t discrete address beacon system data link non-ATC communications [AD-A058453]</li> <li>KORDULLA, W. Viscous transonic flows about 3-D wings</li> <li>KORHOUKHOV, A. A. Operation of long-service-life gas-turbine</li> </ul>	earances N79-13049 the for N79-13023 A79-13296
<ul> <li>on performance [NASA-TH-78956]</li> <li>KOLB, W. H. Investigation of the feasibility of using the discrete address beacon system data link non-ATC communications [AD-A058453]</li> <li>KORDULLA, W. Viscous transonic flows about 3-D wings</li> <li>KORHOUKHOV, A. A. Operation of long-service-life gas-turbine as a function of the technical state</li> </ul>	earances N79-13049 the for N79-13023 A79-13296
<ul> <li>on performance [NASA-TH-78956]</li> <li>KOLB, W. H.</li> <li>Investigation of the feasibility of using to discrete address beacon system data link non-ATC communications [AD-A058453]</li> <li>KOEDULLA, W.</li> <li>Viscous transonic flows about 3-D wings</li> <li>KOEMOUKHOV, A. A.</li> <li>Operation of long-service-life gas-turbine as a function of the technical state</li> <li>KOEOBAN, N. T.</li> <li>Fundamentals of the electrical equipment of</li> </ul>	ear ances N79-13049 the for N79-13023 A79-13296 engines A79-16806
<ul> <li>on performance [NASA-TH-78956]</li> <li>KOLB, W. H. Investigation of the feasibility of using t discrete address beacon system data link non-ATC communications [AD-A058453]</li> <li>KORDULLA, W. Viscous transonic flows about 3-D wings</li> <li>KORBOUKHOV, A. A. Operation of long-service-life gas-turbine as a function of the technical state</li> <li>KOEDBAN, N. T. Fundamentals of the electrical equipment of vehicles. Parts 1 &amp; 2</li> </ul>	ear ances N79-13049 the for N79-13023 A79-13296 engines A79-16806
<ul> <li>on performance [NASA-TH-78956]</li> <li>KOLB, W. H.</li> <li>Investigation of the feasibility of using to discrete address beacon system data link non-ATC communications [AD-A058453]</li> <li>KOEDULLA, W.</li> <li>Viscous transonic flows about 3-D wings</li> <li>KOEMOUKHOV, A. A.</li> <li>Operation of long-service-life gas-turbine as a function of the technical state</li> <li>KOEOBAN, N. T.</li> <li>Fundamentals of the electrical equipment of</li> </ul>	Ar9-13049 the for N79-13023 A79-13296 engines A79-16806 f flight A79-13975 jet te
<ul> <li>on performance [NNSA-TH-78956]</li> <li>KOLB, W. H.</li> <li>Investigation of the feasibility of using t discrete address beacon system data link non-ATC communications [AD-A058453]</li> <li>KORDULLA, W.</li> <li>Viscous transonic flows about 3-D wings</li> <li>KOBMOUKHOV, A. A.</li> <li>Operation of long-service-life gas-turbine as a function of the technical state</li> <li>KOEDBAN, N. T.</li> <li>Fundamentals of the electrical equipment of vehicles. Parts 1 &amp; 2</li> <li>KOTLIAR, L. M.</li> <li>Determination of the deflection angle of a impinging on a deflector with an end plat</li> <li>KODETIDES, D. A.</li> <li>Conference on Fire Resistant Materials (FIE</li> </ul>	Ar9-13049 the for N79-13023 A79-13296 engines A79-16806 f flight A79-13975 jet A79-16789 REMEN) :
<ul> <li>on performance [NASA-TH-78956]</li> <li>KOLB, W. H. Investigation of the feasibility of using t discrete address beacon system data link non-ATC communications [AD-A058453]</li> <li>KORDULLA, W. Viscous transonic flows about 3-D wings</li> <li>KORHOUKHOV, A. A. Operation of long-service-life gas-turbine as a function of the technical state</li> <li>KORDBAW, W. T. Fundamentals of the electrical equipment of vehicles. Parts 1 &amp; 2</li> <li>KOTLIAR, L. M. Determination of the deflection angle of a impinging on a deflector with an end plate</li> <li>KOURTIDES, D. A.</li> </ul>	Ar9-13049 che for N79-13023 A79-13296 engines A79-16806 f flight A79-13975 jet A79-16789 REMEN): N79-12029 ch Center
<ul> <li>on performance [NASA-TH-78956]</li> <li>KOLB, W. H. Investigation of the feasibility of using t discrete address beacon system data link non-ATC communications [AD-A058453]</li> <li>KORDULLA, W. Viscous transonic flows about 3-D wings</li> <li>KORHOUKHOV, A. A. Operation of long-service-life gas-turbine as a function of the technical state</li> <li>KORDBAW, W. T. Pundamentals of the electrical equipment of vehicles. Parts 1 &amp; 2</li> <li>KOTLIAR, L. M. Determination of the deflection angle of a impinging on a deflector with an end plat</li> <li>KOUPTIDES, D. A. Conference on Pire Resistant Materials (FIE A complation of presentations and papers [NASA-TH-78523]</li> <li>Overview of FIREMEN program at Ames Researce</li> <li>KOVALEV, A. A.</li> </ul>	Ar9-13049 che for N79-13023 A79-13296 engines A79-16806 f flight A79-13975 jet A79-16789 REMEN): N79-12029 ch Center N79-12040
<ul> <li>on performance [NASA-TH-78956]</li> <li>KOLB, W. H.</li> <li>Investigation of the feasibility of using to discrete address beacon system data link non-ATC communications [AD-A058453]</li> <li>KOEDULLA, W.</li> <li>Viscous transonic flows about 3-D wings</li> <li>KOEMOUKHOV, A. A.</li> <li>Operation of long-service-life gas-turbine as a function of the technical state</li> <li>KOEDBAN, N. T.</li> <li>Fundamentals of the electrical equipment of vehicles. Parts 1 &amp; 2</li> <li>KOTLIAB, L. H.</li> <li>Determination of the deflection angle of a impinging on a deflector with an end plat</li> <li>KOURTIDES, D. A.</li> <li>Conference on Fire Resistant Materials (FIE A complation of presentations and papers [NASA-TH-78523]</li> <li>Overview of FIREMEN program at Ames Researce</li> </ul>	Ar9-13049 che for N79-13023 A79-13296 engines A79-16806 f flight A79-13975 jet A79-16789 REMEN): N79-12029 ch Center N79-12040
<ul> <li>on performance [NNSA-TH-78956]</li> <li>KOLB, W. H.</li> <li>Investigation of the feasibility of using t discrete address beacon system data link non-ATC communications [AD-A058453]</li> <li>KORDULLA, W.</li> <li>Viscous transonic flows about 3-D wings</li> <li>KORMOUKHOV, A. A.</li> <li>Operation of long-service-life gas-turbine as a function of the technical state</li> <li>KOROBAW, N. T.</li> <li>Fundamentals of the electrical equipment of vehicles. Parts 1 &amp; 2</li> <li>KOTLIAR, L. H.</li> <li>Determination of the deflection angle of a impinging on a deflector with an end plate</li> <li>KODFTIDES, D. A.</li> <li>Conference on Fire Resistant Materials (FIE A compilation of presentations and papers [NASA-TH-78523]</li> <li>Overview of FIREMEN program at Ames Researce</li> <li>KOVALEY, A. A.</li> <li>Influence of stator vane canting on alternatical</li> </ul>	Arg-13049 she for N79-13023 A79-13296 engines A79-16806 f flight A79-13975 jet fe A79-16789 REMEN): N79-12029 sh Center N79-12040 sh Center N79-12040 sh Center N79-14848 engines
<ul> <li>on performance [NNSA-TH-78956]</li> <li>KOLB, W. H.</li> <li>Investigation of the feasibility of using t discrete address beacon system data link non-ATC communications [AD-A058453]</li> <li>KORDULLA, W.</li> <li>Viscous transonic flows about 3-D wings</li> <li>KOEMOUKHOV, A. A.</li> <li>Operation of long-service-life gas-turbine as a function of the technical state</li> <li>KOEDBAN, N. T.</li> <li>Pundamentals of the electrical equipment of vehicles. Parts 1 &amp; 2</li> <li>KOTLIAR, L. H.</li> <li>Determination of the deflection angle of a impinging on a deflector with an end plat</li> <li>KOUPTIDES, D. A.</li> <li>Conference on Fire Resistant Materials (FIE A compilation of presentations and papers [NNSA-TH-78523]</li> <li>Overview of FIREMEN program at Ames Researce</li> <li>KOVALEY, A. A.</li> <li>Influence of stator vane canting on alternas stress level in turbine rotor blades</li> <li>Operation of long-service-life gas-turbine as a function of the technical state</li> </ul>	Arg-13049 che for N79-13023 A79-13296 engines A79-16806 f flight A79-16806 f flight A79-16789 REMEN): N79-12029 ch Center N79-12040 Atung A79-14848 engines A79-16806
<ul> <li>on performance [NASA-TH-78956]</li> <li>KOLB, W. H.</li> <li>Investigation of the feasibility of using to discrete address beacon system data link non-ATC communications [AD-A058453]</li> <li>KOEDULLA, W.</li> <li>Viscous transonic flows about 3-D wings</li> <li>KOEMOUKHOV, A. A.</li> <li>Operation of long-service-life gas-turbine as a function of the technical state</li> <li>KOEOBAN, N. T.</li> <li>Fundamentals of the electrical equipment of vehicles. Parts 1 &amp; 2</li> <li>KOTLIAR, L. M.</li> <li>Determination of the deflection angle of a impinging on a deflector with an end plat</li> <li>KOURTIDES, D. A.</li> <li>Conference on Fire Resistant Materials (FIF A compilation of presentations and papers [NASA-TM-78523]</li> <li>Overview of FIREMEN program at Ames Researce</li> <li>KOVALEV, A. A.</li> <li>Influence of stator vane canting on alternas stress level in turbine rotor blades</li> <li>Operation of long-service-life gas-turbine as a function of the technical state</li> </ul>	Arg-13049 che for N79-13023 A79-13296 engines A79-16806 f flight A79-16806 f flight A79-16789 REMEN): N79-12029 ch Center N79-12040 Atung A79-14848 engines A79-16806

Investigation of the feasibility of using the discrete address beacon system data link for non-ATC communications [AD-A058453] N79-13023 KOZHEVBIKOV, V. A. Automatic stabilization of helicopters A79-14550 KRAUS, W. Aerodynamic characteristics of combat aircraft at large angles of attack [DGLE PAPEE 78-113] A79-14071 KRICHAKIB, V. I. Application of the method of alternating directions to the numerical analysis of the thermal states of a bladed turbine disk A79-16807 KRIBGSMAN, B. A. Functional requirements of the interface between the NAVSTAR GPS receiver model X and the advanced inertial reference sphere, volume 2 [ AD-A057656 ] N79-12058 Peasibility study of GPS-inertial navigation for helicopters and study of advanced GPS signal processing techniques, volume 3 [AD-A057659] N79-12 N79-12059 **REIBER**, D. C. The Charpy impact test as a method for evaluating impact resistance of composite materials [hD-A057967] N79-124 N79-12465 KUBLEAN, J. M. Analytical studies of separated vortex flow on highly swept wings [NASA-CR-3022] N79-13006 KUHN, R. E. An examination of the factors affecting the thrust requirements and the hover and short takeoff performance of several jet V/STOL fighter concepts [AD-A058128] N79-12068 KUMAR, A. Comparative study of the convergence rates of two numerical techniques A79-13989 KURTEWBACH, P. Comparison of calculated and altitude-facility-measured thrust and airflow of two prototype P100 turbofan engines [NASA-TP-1373] N79-1304 N79-13044 KURTSEVA, I. I. Influence of stator wane canting on alternating stress level in turbine rotor blades 179-14848 RUTYSH, I. I. Experimental study of the gasdynamic characteristics of a nozzle guide wane row with air ejection onto the wane surface 179-16787 KUWATE, C. Optimum operating techniques of two-state hypersonic gun tunnel A79-13982 L LAHOTI, G. D. Computer-aided analysis and design of the shape rolling process for producing turbine engine airfoils [NASA-CR-159445] N79-12087 LARR, H. R. Pilot's view of the evolving air transport A79-13085 LAITONE, B. V. Positive tail loads for minimum induced drag of subsonic aircraft 179-16494 LAKSHMINATH, V. B. Measurements in three-dimensional turbulent boundary layer on a yawed flat plate induced by leading edge vorter A79-13150 LANCASTER, J. W. Peasibility design study for scale model of ZPG-X airship [AD-A058624] N79-13015

LANE. S. R.

California airport monitor noise data

#### transmission A79-13245 LABGHAM, T. P. Correlation of experimental and theoretical steady-state spinning motion for a current fighter airplane using rotation-balance aerodynamic data [AD-A058142] N79-12069 LASAGNA, P. L. Beasurements and predictions of flyover and static noise of a TP30 afterburning turbofan engine [NASA-TP-1372] N79-1304 N79-13045 LAURBET, P. Spread spectrum modulation. II - Characteristics 179-13275 LAWSON, G. W. Maintainability by design 179-15410 LE GRIVES, B. Aerodynamic field induced by a jet penetrating a cross flow at subsonic velocities [ONERA, TP NO. 1978-81] A79-13 179-13991 LBE. K. H. Aircraft cable parameter study [AD-A058267] LEE, P. S. N79-12077 Information distribution in distributed microprocessor based flight control systems 179-14978 LEFEBVRE, A. H. Ignition/stabilization/atomization - Alternative fuels in gas turbine combustors A79-12982 LEGRAND, 8. Man-machine interface A79-13250 LEIIECKI, B. The H-15-aircraft (samolot H-15) [NASA-TM-75586] N79-12063 LESHOWITZ, B. Evaluation of a Low Fidelity Simulator (LFS) for instrument training [AD-A058139] N79-12102 LEVINE, P. H. Automated OHEGA/VLF monitoring and forecasting for air traffic safety enhancement - A progress report 179-16164 LEWIS, A. Future aviation fuels fuel suppliers views N79-13194 LIEBERT, C. H. Low-cycle fatigue of thermal-barrier coatings at 982 deg C [NASA-TP-1322] N79-13046 LIND, R. J. New aircraft technology and its impact on the airport - An airline viewpoint A79-14143 LLORET, P. Coupling of ILS and inertial data in all weather approach and landing operations A79-13261 LLOYD, A. J. P. Integration of air cushion landing system technology into the JINDIVIK remotely piloted vehicle [AD-A058004] N79-12 LOGUE, T. V. An analysis of radio navigation sensor accuracies N79-12075 associated with area navigation (RNAV) [ AD-A058544 ] N79-12055 LOGUS, P. J. Navigation systems for USAF aircraft through the year 2000 179-16159 LOBBANN, R. P. Analytical evaluation of the impact of broad specification fuels on high bypass turbofan engine combustors [NASA-CR-159454] N79-13050 LORAI, V. I. On calculating the temperature state of film-cooled turbine vanes 179-14849

Precision DHE at L-band using phase-coded

LANG. A.

179-15559

LORES, M. E.

LORES, M. E.	
Analysis of a theoretically optimized tran	SONIC
airfoll	
[NASA-CR-3065]	N79-13001
LUDWIG, L. P.	
Wear of seal materials used in aircraft pr	opulsion
systems	-
[NASA-TN-79003]	N79-12204
LUIDENS, R. W.	
An approach to optimum subsonic inlet desi	.gn
[NASA-TM-79051]	N79-12020
LUTTER, R. N.	
Application of an extended Kalman filter t	o an
advanced fire control system	
-	A79-15018
LYNN, R. R.	
Rotorcraft technology for the year 2000	
	A79-16229

## Μ

EABEY, D. G. The use of sound absorbing walls to reduce dynamic interference in wind tunnels N79-130 N79-13062 MACABTHUR, C. D. Dayton alrcraft cabin fire model validation, phase 1 [AD-A058547] N79-12050 [AD-A058547] HACPARLANE, J. J. Future fuels for aviation N79-13193 The role of fundamental combustion in the future aviation fuels program N79-13195 MACKENZIE, D. An automated procedure for computing the three-dimensional transonic flow over wing-body 2: Program user's manual and code description Volume FAD-A054998] N79-12027 HACHAIGHTON, R. G. Oxidation of hydrazine in aqueous solutions [AD-A058239] N79-12242 HADAY, C. J.
 Topics in fluid film bearing and rotor bearing system design and optimization; Proceedings of the Design Engineering Conference, Chicago, Ill., April 17-20, 1978 A79-16010 EAESTRELLO, L. Initial results of a porous plug nozzle for supersonic jet noise suppression [NASA-TH-78802] N79-13820 RAGGITTI, L. Puture fuels in gas turbine engines A79-12979 MALCOLE, G. N. Canard-body-tail missile test at angles of attack to 50 deg in the Ames 11-foot transonic wind tunnel [NASA-TR-78441] N79-12021 HALLHOVSKII, R. A. Representation of compressor characteristics in coordinates convenient for computer calculation of GTE parameters A79-14844 Analytical representation of turbine characteristics in a form convenient for computer-aided computation of gas-turbine engine parameters A79-16802 MANCILL, C. R. Enhancement of radar imagery by maximum entropy processing A79-13201 MANDL, P. Oscillating airfoils. II - Newtonian flow theory and application to power-law bodies in 179-13976 MARGULIS, S. G. Determination of the deflection angle of a jet impinging on a deflector with an end plate 179-16789 BARBON, R. G. Flight Dynamics Laboratory at SLL [SAND-78-8240] N79-13068

#### PERSONAL AUTHOR INDEX

MARR, P. R. Visual simulation systems A79-15153 MARTIN, B. H. Design of a spread-spectrum navigation receiver /Navstar/ A79-13248 HARTIN, B. L. Contributions of platform motion to simulator training effectiveness. Study 1: Basic contact [AD-A058416] N79-130 N79-13066 HASON, W. H. An automated procedure for computing the three-dimensional transonic flow over wing-body Combinations, including viscous effects. Volu
 Program user's manual and code description
 [AD-A054998] N79-12 Volume N79-12027 MATHIBU, J. Experimental study of an asymmetric thermal wake A79-13158 MAYBECK, P. S. Application of an extended Kalman filter to an advanced fire control system A79-15018 SCCORKLE, J. N. In-house exploratory development program on microstrip antennas [AD-A058899] N79-13233 MCCREARY, T. R. Early identification of high-maintenance helicopters x79-15411 HCGBE, R. L. The F/A-18 challenge - Readiness and low total cost 179-1540 179-15402 MCGBEE, R. J. Effects of thickness on the aerodynamic characteristics of an initial low-speed family of airfoils for general aviation applications [NASA-TH-X-72843] N79-1: N79-13000 NCINTYRE, L. E. RIW data collection and reporting method 179-15360 ECLALLIN, K. L. Cold-air performance of free power turbine designed for 112-kilowatt automotive gas-turbine engine 3: Effect of stator vane end clearances on performance [NASA-TM-78956] N79-13049 HCBBENEY, H. T. An investigation into the use of polymer-concrete for rapid repair of airfield pavements [AD-A059121] N79-13203 MEBAPPIE, S. R. A minimum weight analysis of aerospace vehicle recovery systems [AD-A058025] N79-12072 HEISS, J. C. AH-16 helicopter main rotor flow survey [AD-A057443] N79-12078 HELLOR, A. H. Ignition/stabilization/atomization - Alternative fuels in gas turbine combustors 179-12982 NETZE, W. Synthetic image generation for visual simulation In training simulators using the Tornado visual simulator as an example [DGLE PAPER 78-150] A79-14095 MICHEL, A. The AGDLS - A multipurpose system for in-flight evaluation of new ATC techniques A79-13264 MIDDEN, R. B. Description and preliminary calibration results for the Langley hypersonic CP4 tunnel 1990 1 879-879-13061 [NASA-IN-/0000] HILLER, C. G. Description and preliminary calibration results for the Langley hypersonic CP4 tunnel [NASA-TH-78800] N79-HILLIKEN, R. J. Principle of operation of Navstar and system Characteristics N79-13061 characteristics A79-14183 HILOSEVIC, L. Ground-air and air-ground communications links -Voice and data link in different systems A79-13234

#### PERSONAL AUTHOR INDEX

Collision avoidance in an integrated system. I -Advantages of the capability A79-13258 Collision avoidance in the integrated system. II -Characteristics 179-13259 Integrated navigation, traffic control, collision avoidance and communication system - SINTAC-C2 179-13267 Spread spectrum modulation. I - Benefit resulting from application to an integrated system A79-13274 MINAILOS, A. H. Calculation of supersonic flow past wings with consideration of tangential discontinuities shed from the edges within the scope of a model using a system of Euler equations 179-16372 MIRONOV, A. A. Optimization of body shape at small Reynolds numbers 179-13944 MISHNEV, B. P. Optimal control of helicopter longitudinal motion on the basis of an operational algorithm A79-14873 MITCHELL, C. N. The F/A-18 challenge - Readiness and low total cost 179-15402 HINSON, J. S. A theoretical investigation of noise reduction through the cylindrical fuselage of a twin-engine, propeller-driven aircraft [NASA-TP-1325] N79-13821 HOHLEJI, S. C. ATC accommodation of fuel conservative turbojet operations [AD-A059050] ₦79-12089 BOHR, R. L. Aircraft aerodynamic coefficient estimation A79-14974 MOBISHITH, C. L. An overview of airfield pavement design A79-14140 NONTGOMERY, R. C. Information distribution in distributed microprocessor based flight control systems A79-14978 BOORE, C. J. The effect of shear layer instability on jet exhaust noise A79-13173 MOORE, D. B. Explosive removal of egress panels for emergency escape from helicopters underwater A79-14417 MOREL, R. Experimental study of an asymmetric thermal wake A79-13158 MORKOVNIKOVA, E. I. Parametric method for diagnosing the state of aircraft engines on the basis of limited information A79-16781 BOROZOVSKII, V. T. Fundamentals of the electrical equipment of flight vehicles. Parts 1 & 2 A79-13975 MORRISON, J. A. Operational requirements for flight control and navigation systems for short haul transport aircraft [NASA-CR-152208] 179-12054 HOTYKA, P. Multifunction Inertial Reference Assembly Technology (MIRAT) simulation development, configuration evaluation, and test plan development [AD-A057324] N79-12057 MUBLLER, P. C. Considerations on optimal self-alignment of gyrostabilized platforms 179-14671 MUKHIN, A. A. Operation of long-service-life gas-turbine engines as a function of the technical state

#### HURPHY, S. W. B. Analysis of water ingestion effects in axial flow compressors [AD-A059025] W79-13052

HYBBS, J. P. Dayton aircraft cabin fire model validation, phase 1 [AD-A058547] N79-12050

# Ν

WACHTIGALL, A. J. Low-cycle fatigue of thermal-barrier coati:	nge at	
982 deg C		
[NASA-TP-1322]	N79-13046	
WADAI, Y. Optimum operating techniques of two-state		
hypersonic gun tunnel		
WARAYA, T.	13982	
Flow-field in a vorter with breakdown above	e sharp	
edged delta wings [NASA-TH-75339]	N79-12017	
WARD, G.	1/5 12011	
Implementation of the Omega system for air navigation		
navigation	A79-13244	
NESTERENKO, V. G. Influence of the pitch/chord ratio of a sul		
cascade of turbine blades	USOAIC	
	<b>A</b> 79-16792	
WESTEROV, E. D. Statistical evaluation of reverser influence	ce on	
bypass turbojet engine parameters in the	forward	
thrust regime	A79-14850	
Determination of the deflection angle of a	jet	
impinging on a deflector with an end plat	te A79-16789	
BICHOLAS, J. C.		
The influence of tilting pad bearing characteristics on the stability of high		
rotor-bearing systems	speed	
• "	A79-16012	
WICHOLAS, T. The Charpy impact test as a method for eval	luating	
impact resistance of composite materials	-	
[AD-A057967] WICKUM, J. D.	879-12465	
Initial flight test of a Loran-C receiver/	lata	
collection system [NASA-CR-157629]	N79-13018	
BISSIN, E.	179-19010	
Comparative study between two different act	tive	
flutter suppression systems	A79-16495	
NURSE, R.		
Hultifunction Inertial Reference Assembly Technology (MIRAT) simulation development		
configuration evaluation, and test plan	•	
development [AD-A057324]	N79-12057	
[10 100/014]		
0		
OAS, S. C.		
Measurements and predictions of flyover and noise of a TP30 afterburning turbofan eng	l static	
[NASA-TP-1372]	N79-13045	
OHAREK, F. J.		
360-deg non-programmed visual display	<b>▲79-15152</b>	
OHAN, B. H.		
Vehicle Design Evaluation Program (VDEP). computer program for weight sizing, econd	A	
performance and mission analysis of		
fuel-conservative aircraft, multibodied a		
and large cargo aırcraft using both JP an alternative fuels	14	
[NASA-CR-145070]	N79-13026	
OVBRBURY, P. G.		

Precision DHE at L-band using phase-coded transmission #79-13245

OWERS, P. R. The challenge of new technology for avionics testing A79-16443

179-16806

PARKER. J. J.

#### PERSONAL AUTHOR INDEX

#### Ρ

PARKER, J. J.	
ACHR/I system	A79-14233
PATEL, H. H. Aerodynamic forces in finite wings in osci	
flow - An experimental study	A79-13980
PEDRIANI, C. M. Tests to determine the ullage explosion to	
of helicopter fuel tanks [AD-A058188]	N79-12074
PELED, U.	
A design method with application to prefil sampling-rate selection in digital fligh control systems	ters and t
PELUSO, P. P., JE.	N79-12095
Advanced turbine powerplants for future he systems	licopter
PENTIUKHOV, V. I.	A79-16228
Airplane takeoff from unpaved airdromes	
PBRCHARD, R. J.	A79-14874
A new dimension in 'SAR'	A79-14427
PEBROWE, G. L. Variable geometry torque converter	
[AD-A058603]	N79-13051
PETERS, J. E. Ignition/stabilization/atomization - Alter	native
fuels in gas turbine combustors	A79-12982
PETROVSKII, V. S.	
Application of the method of alternating directions to the numerical analysis of	the
thermal states of a bladed turbine disk	A79-16807
PECKER, G. Chief features of future helicopter avioni	- 5
PFLEIDERER, K.	Ă79−16238
MBB helicopters for the army	A79-16234
PHALLER, L. J. Operational influences on maintainability	
PI, W. S.	A79-15382
Investigation of steady and fluctuating pr	
associated with the transonic buffeting rock of a one-seventh scale model of the	
alfcraft [NASA-CR-3061]	N79-13004
PIBRSON, B. L. Cross-country sailplane flight as a dynami	
optimization problem	
PINKOS, D. J.	<b>13672 1</b> 3672
Texas Instruments Phase I GPS user equipme	nt A79-14190
PLAKHOVA, I. I. Statistical evaluation of reverser influen	
bypass turbojet engine parameters in the thrust regime	
PODVIDZ, G. L.	A79-14850
Influence of the pitch/chord ratio of a su cascade of turbine blades	bsonic
POHLMANN, L. D.	<b>№79-16792</b>
Evaluation of a Low Fidelity Simulator (LF	S) for
instrument training [AD-A058139]	N79-12102
POISSON-QUINTON, P. Bnergy conservation aircraft design and	
operational procedures	N79-13200
POLIAKOV, A. H.	R/J-13200
Application of the method of alternating directions to the numerical analysis of	the
thermal states of a bladed turbine disk	x79-16807
POOLER, N. P. A system for survival	-
A GIGREM TOT GATATAGY	

PORITZKY, S. B. PAA's development program for Aircraft Assurance /ASA/	Separation
	179-13257
MLS in the United States	179-13263
PROCUNIER, R. California airport monitor noise data	

A79-15559

# Q

QUADE, D. A. B-52B-008/DTV (Drop Test Vehicle) configuration 1 (with and without fins) flight test results captive flight and drop test missions [NASA-CR-150855] N79-12065

# R

BABINOVITCH, H. Applications of DS composites in aircraft gas turbines 179-16512 RAJPAUL, V. K. Integration of air cushion landing system technology into the JINDIVIK remotely piloted vehicle [AD-A058004] N79-12075 RAMANURTHY, T. S. Design of two-dimensional external compression supersonic inlets 179-14517 RAO, H. D. N. Design of two-dimensional external compression supersonic inlets 179-14517 RAO, P. K. An information matrix approach for aircraft parameter-insensitive control A79-14977 RAUDSEPS, J. Performance evaluation of the experimental BCAS /Beacon Collision Avoidance System/ A79-14412 REESE, B. A. Analysis of water ingestion effects in axial flow compressors [AD-A059025] N79-13052 REESE, C. D. Reproducibility of structural strength and stiffness for graphite-epoxy aircraft spoilers [NASA-TM-78723] N79-1: N79-12156 REISTER, D. B. The total energy cost of freight transport A79-14322 RICHARZ, W. G. Direct correlation of noise and flow of a jet using laser doppler [UTIAS-230] N79-13822 RIFFIOD, M. System for confirming ILS or MLS for Cat III type landing without decision height A79-13262 RIZZETA, D. P. The aeroelastic analysis of a two-dimensional airfoil in transonic flow [AD-A057505] N79-12023 ROADNIGHT, B. Lynx reliability and maintainability design and military service experience A79-16242 ROHDE, S. M. Topics in fluid film bearing and rotor bearing system design and optimization; Proceedings of the Design Engineering Conference, Chicago, Ill., April 17-20, 1978 A79-16010 ROLAND-BILLECART, A. Cat III landing operations at Air Inter A79-13260 ROOF, R. W. Astriction of selected jet fuel test results using ASTH test method d2887 data with multiple linear regression analysis [AD-A059185] N79-12245 ROSS, C. W. A miniature air sonar altimeter 179-14613

ROSSOW, V. J.	
Experimental investigation of wing fin	
configurations for alleviation of vortex	wakes
of aircraft	
[ NASA-TH-78520 ]	₩79-12018
RUBIN, J.	
Distributed time division multiple access	/DTDHA/
- An advanced communication technique wi	th
application to CCC and integrated CNI	
-11	A79-13367
RUCKER, R. A.	
ATC accommodation of fuel conservative tur	hotet
operations	2 <b>0</b> ]00
[AD-A059050]	N79-12089
RUDEY, R. A.	875-12005
Characteristics and combustion of future	
hydrocarbon fuels	
	N79-13196
Impact of future fuel properties on aircra	Ít
engines and fuel systems	
	N79-13197
RUE, T. O.	
Composite gimbal materials study	
[AD-A059089]	N79-13083
RUNBOLD, J. G.	
Tracker antenna location study	
[AD-A059026]	N79-13235
BICHNOVSKI, R. B.	
A parachute that goes up	
v hargenace ende doep ah	A79-14431
	A12-14431

# S

3	
SAFRONOV, V. I. Airplane wing self-oscillatory bending-tor vibrations	SION
	A79-14865
SAKAHOTO, G. H. Plight comparison of the transonic agility F-111A airplane and the F-111 supercriti airplane	of the cal wing
[NASA-TF-1368] SAPP, C. N., JE.	N79-13056
An experimental investigation of turbojet	test
cell augmentors [AD-A057903] SAROFIM, A. P.	N79-12101
Plame emissivities - Alternative fuels	A79-12984
SCHAEWZER, G. Impact of new navigation methods on flight guidance in the terminal maneuvering are [DGLR PAPER 78-135] SCHAIRER, E. T.	a A79-14085
Air pollution from aircraft operations at :	San Jose
Municipal Airport, California [NASA-TH-78506]	N79-12585
SCHERER, G. Electronically scanned Tacan antenna	179-13272
SCHOENBERGER, O. Preventing helicopter mid-air collisions w	ith the
proximity warning device	14413
SCHOLZ, R.	
Improvement of safety for helicopter crews SCHON, J. P.	A79-16243
Experimental study of an asymmetric therma: SCHRAGE, D. P.	1 wake A79-13158
Effect of structural parameters on the fla forced response of a rotor blade in forw	
SCHWEIKL, L. New technologies as basis for development propulsion systems for future fighter and [DGLR PAPER 78-125] SCEWIND, R. G.	
Canard-body-tail missile test at angles of to 50 deg in the Ames 11-foot transonic	
tunnel [NASA-TM-78441] SCOTT, L. D.	N79-12021
Aircraft cable parameter study [AD-A058267]	₽79-12077

-

SINNASSA	ATT.	c.
----------	------	----

SELFORS, H. J. Status of the FT9 engine condition monitor	system
/ECH/	x79-16441
SELLECK, B. A. Preliminary design study of a tail rotor b:	Lade
jettison concept [AD-A059239] SENS, W. H.	N79-13029
Engine component improvement and performance retention	ce
Low energy consumption engines	N79-13198
SHAPPSTALL, B. M.	N79-13199
Development of anti-G valves for high perfo aircraft	ormance
SECHUKIF, A. V.	A79-14414
On calculating the temperature state of film-cooled turbine wanes	A79-14849
SHEPHERD, K. P.	
A laboratory study of the subjective respondence to the subjective respondence of the subjective	*70 42040
[NASA-CR-158973] SHEVBLEV, A. S.	N79-13819
Aircraft manufacturing quality assurance SHIEMBOB, L. T.	<b>▲79-1</b> 4868
Development of sprayed ceramic seal systems turbine gas path sealing	5 for
[NASA-TH-79022] SHOOK, W. H.	N79-12223
Study to develop improved fire resistant as passenger seat materials, phase 2	lrcraft
[NASA-CR-152184]	N79-12048
SHERWSBURY, G. D. Analysis of a theoretically optimized trans	sonic
airfoil [NASA-CR-3065]	N79-13001
SHUMIKHIN, V. A. Fundamentals of the electrical equipment of	f flight
vehicles. Parts 1 & 2	<b>13975</b>
SHORMAN, M. B. Time-dependent failure rates for jet aircra	aft ▲79-15379
SEVARTSMAN, P. I. Experimental study of the gasdynamic	
characteristics of a nozzle guide vane ro air ejection onto the vane surface	
SIEPPER, J. C.	16787
Trends in helicopter rotor head design	179-16244
SIEVERS, G. K. NASA research on general aviation power pla	
[NASA-TM-79031] SILVERMAN, B.	N79-12086
Thermoplastics for aircraft interiors SIMCOI, C. D.	N79-12034
Boeing's noise technology facilities	A79-15569
SINKIN, B. L. Statistical evaluation of reverser influend bypass turbojet engine parameters in the	
thrust regime	A79-14850
SIMON, B. New technologies for transport aircraft -	
Expectations and hopes of the air transpo	
industry	ortation
INDUSTRY [DGLR PAPER 78-099] SINDERV. I. M.	ortation A79-14061
[DGLE PAPER 78-099] SINDERY, I. H. Fundamentals of the electrical equipment of	A79-14061
[DGLR PAPER 78-099] SIBDEEV, I. H. Fundamentals of the electrical equipment of vehicles. Parts 1 & 2	A79-14061
[DGLR PAPER 78-099] SINDERV, I. H. Pundamentals of the electrical equipment of vehicles. Parts 1 & 2 SINEATH, R. H. Can government specified reliability and	A79-14061 f flight A79-13975
[DGLR PAPER 78-099] SINDERV, I. H. Fundamentals of the electrical equipment of vehicles. Parts 1 & 2 SINEATH, R. H.	A79-14061 f flight A79-13975 aircrew
[DGLR PAPER 78-099] SINDERV, I. H. Pundamentals of the electrical equipment of vehicles. Parts 1 & 2 SINEATH, R. H. Can government specified reliability and	A79-14061 f flight A79-13975 aircrew A79-14403

SIRAZETDINOV, T. K. Unmanned flight vehicle design parameter selection A79-14859 Analytic design of airplane automatic pitch controller A79-14863 Analytical designing of complex systems. II A79-16794 SIVIRKIN, V. P. Determination of ejector nozzle starting parameters A79-14847 SJOSTRON, S. Pinite element analysis of fatigue crack growth in 179-15794 SLOANE, M. A systemized approach to helicopter safety A79-14418 SMIRNOVA, I. I. Flight simulators A79-14475 SHITH, C. W. Aerodynamic characteristics of forebody and nose strakes based on P-16 wind tunnel test experience. Volume 2: Data base N79-12066 [NASA-CR-158922] SHITH, J. D. Impact of fuel availability and other cost trends on air carrier operations A79-13077 SHYSLOV, V. I. Automatic resonance condition maintenance during multipoint flight vehicle vibration excitation A79-14869 SMYTE, D. E. Basic avionics module design for general aviation alrcraf+ N79-12081 [ NASA-CR-1589531 SHYTH, R. K. Basic avionics module design for general aviation aircraft. [NASA-CR-158953] N79-12081 SONNEBORN, W. G. O. Rotorcraft technology for the year 2000 A79-16229 SONNLEITNER, W. Parametric investigation of vertical canards at large incidence angles [DGLR PAPER 78-112] A79-14070 SOUTE, J. L. Cost effective improvement of the timeless C-130 Hercules airlifter A79-15404 SPEBLMAN, L. W. Sea-air rescue and offshore aerial navigation using Loran C A79-13270 SPIETE, B. H. Study to develop improved fire resistant aircraft passenger seat materials, phase 2 [NASA-CE-152184] N79-120 N79-12048 SPITZER, B. A. The wake Vortex Advisory System A79-13268 SREEKANTE, A. K. Optimum two dimensional wings in supersonic flows A79-14200 SRIDHAR, B. A nonlinear approach to the design of jet engine control systems A79-15016 STAFFORD, H. A. An analysis of the stability of an aircraft equipped with an air cushion recovery system [AD-A057434] N79-12098 STAKOLICH, E. G. Effect of flight loads on turbofan engine performance deterioration [NASA-TH-79041] N79-12085 TAPLES, K. J. Technical evaluation report on the Specialists' Neeting of the Flight Mechanics Panel on Piloted Aircraft Environment Simulation Techniques N79-1200 N79-12080 [AGABD-AR-126] STEELE, W. D., JR. ARINC Communications Addressing and Reporting System /ACARS/ - The data link that got implemented and why A79-13082

STBBLE, W. W. Multiple laser tracker operations **λ79-15156** STEINBACE, D. Calculation of the flow with separation for airfoils and multi-element airfoil systems placed in proximity of the ground or in closed tunnels A79-13295 STERN, M. An automated procedure for computing the three-dimensional transonic flow over wing-body combinations, including viscous effects. Volu 2: Program user's manual and code description Volume N79-12027 [AD-A054998] STEWART, O. L. Development of sprayed ceramic seal systems for turbine gas path sealing [NASA-TH-79022] ¥79-12223 STEWART, W. L. NASA research on general aviation power plants [NASA-TH-79031] N79 N79-12086 STOCKHAW, N. O. An approach to optimum subsonic inlet design [NASA-TH-79051] N STODDARD, F. J. Application of shock-tube technology to the measurement of heat-transfer rate to gas turbine components A79-15211 STORR, J.-P. Applications of DS composites in aircraft gas turbines A79-16512 STONESTREET, W. H. Functional requirements of the interface between the NAVSTAR GPS receiver model X and the advanced inertial reference sphere, volume [AD-A057656] N79-12058 Peasibility study of GPS-inertial navigation for helicopters and study of advanced GPS signal processing techniques, volume 3 [AD-A057659] N79-12059 STRAUCH, B. System for confirming ILS or MLS for Cat III type landing without decision height 179-13262 STREMPRE, C. W. Tacan RIW program 179-15359 STRUBKIN, V. A Influence of stator wane canting on alternating stress level in turbine rotor blades 179-14848 SUBMITT, B. Corrosion tracking and prediction for C-141A aircraft maintenance scheduling [AD-A057984] N79-12002 SUN. R. Laser aircraft propulsion **X79-16618** SUVADA, T. C. Integrated computer-display system for modern anti-tank/combat helicopters A79-16233 SWANY, N. V. C. Measurements in three-dimensional turbulent boundary layer on a yawed flat plate induced by leading edge vortex A79-13150 SWANN, D. A. Investigation of the feasibility of using the discrete address beacon system data link for non-ATC communications (AD-A058453) SWANSON, B. R. N79-13023 Automated OMEGA/VLF monitoring and forecasting for air traffic safety enhancement - A progress report A79-16164 SWIDZINSKI, J. Technical problems encountered with the LALA-1 flying laboratory [NASA-TH-75585] N79-12062 SZECHÈNYI. E. An experimental study of the dynamic forces acting on an aerofoll N79-12000

SZETELA, B. J.

Analytical evaluation of the impact of broad specification fuels on high bypass turbofan engine combustors [NASA-CR-159454] N79-13050 Т TAG, I. A. A finite element approach to the problem of sound propagation and attenuation in jet engine air intakes N79-13818 TANGLER, J. L. Experimental investigation of the subwing tip and its vortex structure [NASA-CE-3058] N79-13005 TAYLOB, H. R. Impact of soft bodies on jet engine fan blades [AD-A058194] N79-12091 TAYLOB, J. R. Experimental clean combustor program: Phase 3: Turbulence measurement addendum [NASA-CR-135422] N79-12088 TAYLOR, L. W., JR. Besource conservation through airborne electronics A79-13079 TAZARTES, J. A. Designing-in reliability - A new approach A79-15369 TESORO. G. C. Pabrics for fire resistant passenger seats in aircraft N79-12045 THIBLE. G. A hybrid technique for combining the moment method treatment of wire antennas with the GTD for curved surfaces FAD-A0584951 N79-13241 THOMAN, D. C. Adjustment diagnostics for gas turbine engine controls 179-16439 THOMAS, P. J. General principles of automatic video trackers. II - Area trackers A79-15159 THOMAS, B. W. Development and evaluation of a helicopter-borne water-guality monitoring system x79-1 A79-15085 TIMOPERV, A. P. Optimization of high-aspect-ratio multiweb wing structure 179-14876 TIBSLEY, H. G. Flight control safety - A total systems approach A79-15371 TODD, B. S. Effect of flight loads on turbofan engine performance deterioration [NASA-TH-79041] N79-12085 TRABOLD, E. L. Fire resistant aircraft seat materials N79-12044 Study to develop improved fire resistant aircraft passenger seat materials, phase 2 [NASA-CR-152184] ₦79-12048 NH, C. T. Dynamic stability of a two-blade rotor TRAN, 179-11999 TRUCKENBRODT, A. Considerations on optimal self-alignment of gyrostabilized platforms A79-14671 TSUCHIYA, T. Analysis of water ingestion effects in axial flow compressors [AD-A059025] N79-13052 TUBAROV, A. P. Parametric method for diagnosing the state of aircraft engines on the basis of limited information 179-16781 TUSTIN, B. A.

Fire testing in the Boeing 707 cabin section N79-12032

VRANOS, A.

```
Development of aircraft lavatory compartments with

improved fire resistance characteristics, phase

1: Pire containment test of a wide body

aircraft lavatory module

[NASA-CE-152074] N79-12151

TWONEY, W. J.

Review of engine/airframe/drive train dynamic

interface development problems

[AD-A057932] N79-12092
```

#### U

UNDERWOOD, H. W. Navigation systems for USAF aircraft through the year 2000 A79-16159

URDA, G. A. Oridation of hydrazine in aqueous solutions [AD-A058239] N79-12242

#### V

VAGT, J.-D. Measurements in an axisymmetric turbulent boundary layer with weak and strong three-dimensional disturbances 179-13151 VALIN, J. Y. Adaptation of electronic aid systems to the requirements of air traffic controllers 179-13232 VAN ETTER, J. P. Loran-C as an international aid to navigation A79-13243 VAN HEMEL, P. B. Operator and technician tasks for the heads-up display test set and versatile avionics shop test /VAST/ 179-16446 VANAUSDAL, R. K. Development of a high temperature rotary actuator for aircraft hydraulic systems [AD-A057931] N79-12070 VANDERSCHRAAF, A. Considerations on the design of warning systems A79-13252 VANDROUX, M. Spread spectrum modulation. II - Characteristics 179-13275 VDOVIAR, J. W. Definition study for variable cycle engine testbed engine and associated test program [NASA-CB-159459] N79-13048 VEROBA, B. W. Head anwing/tracking accuracy in a helicopter environment [AD-A058444] N79-13041 VETROV, A. N. A probability estimate of the long-term strength of aviation gas-turbine rotor blades A79-13955 VILCANS, J. Performance evaluation of the experimental BCAS /Beacon Collision Avoidance System/ A79-14412 VINCENT, A. H. The Lynx hingeless rotor system and flight characteristics A79-16241 VITTECOQ, A. Flight and navigation instruments for general aviation A79-13254 VON GLANN, U. H. Correlation of combustor acoustic power levels inferred from internal fluctuating pressure neasurements 179-14796 VRAHOS. A. Analytical evaluation of the impact of broad specification fuels on high bypass turbofan engine combustors [NASA-CR-159454] N79-13050

# W

WAAG, W. L. Evaluation of a Low Fidelity Simulator (LFS) for instrument training [AD-A058139] N79-12102 
 Law-Autority
 N79-121

 Contributions of platform motion to simulator
 training effectiveness.

 training effectiveness.
 Study 1: Basic contact

 [AD-A058416]
 N79-130
 N79-13066 WAGNER, P. M. Experimental measurement of parachute canopy stress during inflation [AD-A058474] N79-13011 WALLACE, J. W. Development and evaluation of a helicopter-borne water-quality monitoring system A79-15085 WEBER, R. J. NASA research on general aviation power plants [NASA-TH-79031] N79-12086 UNASA TE- /SUSI J
WEISSENBERGER, S.
A nonlinear trajectory command generator for a
digital flight-control system
[NASA-TP-1221]
N79-N79-13057 WELLBORN, J. H. Maintainability by design A79-15410 WENZEL, A. B. Development of a blast simulator for testing simulated aircraft fuel tanks [AD-A058816] N79-13034 WHBELOCK, S. L. Development of a microwave multilateration system for VTOL landing guidance A79-13273 WHITE, J. L. Bffect of flight loads on turbofan engine performance deterioration [NASA-TH-79041] N79-12085 WHITEMARSH, S. L. Stabilization techniques for improved response of the F-15 aircraft the F-15 alrcrart [AD-A058514] N79-13 WHITHAW, R. K. Bffect of sampling rate and record length on the determination of stability and control derivati N79-13060 [NASA-TM-72858] N79-12096 WIDENOR, W. H. Model fire tests on polyphosphazene rubber and polyvinyl chloride (PVC)/nitrile rubber foams N79-N79-12047 WILBELN, H. Application of a north seeking heading and attitude reference for the autonomous navigation of helicopters A79-14668 WILLIS, B. A. NASA research on general aviation power plants [NASA-TH-79031] N79 N79-12086 WILSON, V. B. New concepts in composite material landing gear for military aircraft. Volume 1: Technical discussion [ AD-A058529 ] N79-13032 New concepts in composite material landing gear for military aircraft. Volume 2: Appendices [AD-A058672] N79-13033 WINART, J. H. Impact of fuel availability and other cost trends on general aviation A79-13 A79-13078 WINSOR, C. A. General principles of automatic video trackers. II - Area trackers 179-15159 WISLEDER, R. W. Performance evaluation of the experimental BCAS /Beacon Collision Avoidance System/ A79-14412 WITCOPSKI, R. D. Alternate aircraft fuels prospects and operational implications A79-14138 WOLF, J. A. Investigation of the cross-ship comparison monitoring method of failure detection in the HINAT RPRV [NASA-CE-144879] N79-12064

WOLOWICZ, C. H.	
Free wing assembly for an aircraft	
[ NA SA-CASE-FRC-10092-1 ]	N79-12061
WONG, T.	
Test methodology correlation for foreign	object
damage	
[AD-A057322]	N79-12093
WOOD, W. D.	
The wake Vortex Advisory System	
	179-13268
WINHOLDS, H. W.	
Economics of conmercial aviation safety	
•	A79-15374

#### Y

l l	
YATES, H.	
Prediction of selected jet fuel test result	ts using
ASTH test method d2887 data with multiple	
regression analysis	
[ AD-A059185 ]	N79-12245
YEE, S.	<i>ary</i> 12243
Meeting airport ground access demands for	tha
1980's at Los Angeles International Airpo	
1900'S at LOS Angeles international Airp	A79-14139
	A/9-14139
YEEND, R.	
A program for determining flight simulator	
field-of-view requirements	
[AD-A058932]	N79-13063
_	
Z	
ZAKIROV, R. A.	
Flight simulators	
-	<b>∆79-14475</b>
ZARIPOV, N. G.	
Unmanned flight vehicle design parameter se	election
	A79-14859
Optimizing finned pilotless flight vehicle parameters	design
Paratotore	A79-14870
ZHAROV, B. A.	
Automatic resonance condition maintenance (	Incing
automatic resonance condition maintenance of	

multipoint flight vehicle vibration exc	
•	A79-14869
ZINNER, H.	
The high-lift characteristics in the case	e of the
V-wing concept	
[DGLR PAPER 78-114]	A79-14072
ZINCONE, R.	
Development of the UH-60A helicopter	
-	A79-16239

ZOCHER, H.-J. Reliability of aircraft structures A79-16583

ZOLLER, C. J. Principle of operation of Navstar and system characteristics

A79-14183

# **CONTRACT NUMBER INDEX**

#### AERONAUTICAL ENGINEERING / A Continuing Bibliography (Suppl 107)

### **MARCH 1979**

#### Typical Contract Number Index Listing



Listings in this index are arranged alphanumerically by contract number Under each contract number the accession numbers denoting documents that have been produced as a result of research done under that contract are arranged in ascending order with the IAA accession numbers appearing first. The accession number denotes the number by which the citation is identified in either the IAA or STAR section

AF PROJ. 1123	DAAJ02-77-C-0025
N79-13066	N79-13059
AF PROJ. 1476 N79-12027	DAAJ02-77-C-0037
AF PROJ. 1964	¥79-12092 • DAAJ02-77-C-0039
₩79-12072	N79-12094
AF PROJ. 2104 N79-13203	DAHC04-75-G-0120 N79-13054
AF PROJ. 2307	DOT-FA73WA-3272
N79-12023 AF PROJ. 2313	¥79-15460
N79-12102	DOT-FA73WAI-377 N79-12100
AF PROJ. 2401	DOT-FA74WA-3532
N79-12071	N79-12050 Dot-PA76WA-3788
N79-12075	N79-13022
N79-13032 N79-13033	N79-13023
AF PROJ. 2422	DOT-FA77WA-1432 A79-14410
N79-12226	A79-14411
AF PROJ. 3048 N79-13052	DOT-FA78WA-4075 A79-16167
AF PROJ. 3066	N79-12089
N79-12090	EC-77-A-31-1011
AF PROJ. 3145 N79-12070	N79-13049 E1-76-C-04-0789
N79-13051	N79-13068
AF PROJ. 6065 N79-13011	PAA PROJ. 044-326-500 N79-12055
AF-A POSR-2570-73	P04701-75-C-0212
N79-12097 AF-AFOSB-2808-75	N79-12058
N79-13822	N79-12059 F19628-78-C-0002
AFCEC PROJ. 77-018	A79-14410
N79-13064 AT (29-1)-789 A79-14431	۸79-14411 F29601-76-c-0091
BHVG-T-RF-41-80412-61433	N79-12077
A79-14072 DA PROJ. 1P2-62209-AH7600	F30602-C-0121
N79-12074	₹23615-72-C-1187
DA PROJ. 1L1-62114-AH-73	N79-12070
N79-13059 DA PROJ. 1L1-62209-AH-76	P33615-73-C-2084 N79-12090
N79-12092	F33615-74-C-2014
DA PROJ. 1L1-63102-D-071 N79-13083	₹33615-75-C-1275
DA PROJ. 112-62209-AH-76	A79-16436
N79-12094 N79-13029	P33615-75-C-3010
N79-13029	N79-12071 F33615-75-C-3073
DAAB07-72-C-0259	N79-12027
N79-12097 DAAD05-76-C-0726	₽33615-75-C-3088 ₩79-12075
N79-13034	P33615-75-C-5052
DAAE07-76-C-0063 A79-12982	N79-12091
DAAG39-73-C-0011	₽33615-75-C-5284 №79-12002
A79-14232	P33615-76-C-2013
DAAG46-77-C-0011 N79-13083	N79-13051 F33615-76-c-2092
DAAJ02-76-C-0036	A79-15211
N79-12079 DAAJ02-76-C-0043	P33615-76-C-3021
N79-13030	N79-13032 N79-13033
DAAJ02-77-C-0004	P33615-76-C-3146
N79-13029	N79-12023

¥33615-76-C-5124 ¥79-12465
F33615-76-C-5211
N79-12093 P33615-77-C-1103
N79-12057 P33615-77-C-1196
N79-13021 F33615-77-C-5003
N79-12226 NASW-2780 A79-15665
NASW-3199 N79-12017
N79-12062 N79-12063
NAS1-12910 A79-13273 NAS1-13285 N79-13026
NAS1-13707 A79-13273 NAS1-14465 N79-13005
NAS1-14476 A79-14977
NAS1-14970 N79-13819
NAS1-15006 N79-12066
NAS1-15145 A79-16165 NAS1-15284 N79-12081
NAS1-15284 N79-12081 NAS2-8697 N79-13001
NAS2-8700 N79-12151 NAS2-8734 N79-13004
NAS2-9028 N79-12054
NAS2-9028 N79-12054 NAS2-9079 N79-13047 NAS2-9337 N79-12048
NAS3-19736 N79-12088 NAS3-20380 N79-12087
NAS3-20582A N79-13048
NAS3-20582A         N79-13048           NAS3-20628         N79-12084           NAS3-20802         N79-13050           NAS3-20802         N79-13050           NAS7-100         N79-12046
NASS-100 N79-12046 NASS-31805 N79-12065
NAS8-31805 N79-12065 NCA2-0R730-601
A79-13988 NGL-49-002-044
A79-16618 NGR-36-009-017
N79-13018 N79-13019
NSG-1357 N79-13006
NSG-3031 N79-13009 NSG-4012 N79-12064
NSG-4012 N79-12064 NSG-7072 A79-16495 N00014-75-C-0520
A79-13988 N00014-76-C-0420
N00014-76-C-0420 N79-13053 N00014-76-C-0494
N79-12022 N00014-76-C-0573
N00014-78-C-0373 N79-13241 N00019-77-C-0110
N79-13040
N62269-74-C-0619 N79-13028
N62269-76-C-0105 A79-13367
N62269-76-C-0188 N79-13043
N62269-77-C-0024 N79-12207
N62269-77-C-0024 N79-12207 N62269-77-C-0106 N79-12073
N62269-77-C-0024 N79-12207 N62269-77-C-0106 N79-12073 N62269-77-E-4260 N79-13015
N62269-77-C-0024 N79-12207 N62269-77-C-0106 N79-12073 N62269-77-B-4260 N79-13015 PROJECT SQUID
N62269-77-C-0024 N79-12207 N62269-77-C-0106 N79-12073 N62269-77-H-4260 N79-13015 FROJECT SQUID A79-12977 FR0141184 N79-12022
N62269-77-C-0024 N79-12207 N62269-77-C-0106 N79-12073 N62269-77-E-4260 N79-13015 FROJECT SQUID A79-12977 FR0141184 N79-12022 WF4142100 N79-13015 WF41421201 N79-12073
N62269-77-C-0024 N79-12207 N62269-77-C-0106 N79-12073 N62269-77-E-4260 N79-13015 PROJECT SQUID A79-12977 PR0141184 N79-12077 PR0141184 N79-12022 PP4142100 N79-13015 WP4142101 N79-13039
N62269-77-C-0024 N79-12207 N62269-77-C-0106 N79-12073 N62269-77-B-4260 N79-12073 N62269-77-B-4260 N79-13015 PROJECT SQUID A79-12977 PR0141184 N79-12022 WF41411000 N79-13015 WF41421201 N79-12073 WF54580000 N79-13039 ZF61112001 N79-12038 ZF61412001 N79-12068
N62269-77-C-0024 N79-12207 N62269-77-C-0106 N79-12073 N62269-77-E-4260 N79-13015 PROJECT SQUID A79-12977 FR0141184 N79-12073 WF4142100 N79-13015 WF4142101 N79-12073 WF54580000 N79-13039 ZF61112001 N79-13233 ZF61412001 N79-12068
N62269-77-C-0024 N79-12207 N62269-77-C-0106 N79-12073 N62269-77-B-4260 N79-12073 N62269-77-B-4260 N79-12073 PROJECT SQUID A79-12977 PRO141184 N79-12022 WF41411000 N79-13039 WF41421201 N79-12073 WF41421201 N79-13039 ZF61112001 N79-13039 ZF61112001 N79-12068 505-02-13-41 N79-12068 505-03-22 N79-12088
N62269-77-C-0024 N79-12207 N62269-77-C-0106 N79-12073 N62269-77-H-4260 N79-13015 PROJECT SQUID A79-12977 HR0141184 N79-12073 WF41421201 N79-13015 WF41421201 N79-13035 WF41421201 N79-13035 S05-02-13-41 N79-12068 S05-03-13-17 N79-13046 S05-04 N79-13046 S05-04 S05-04 S05-04 N79-13040 S05-04 N79-13040 S05-04 N79-13040 S05-04 N79-13040 S05-04 N79-13040 S05-04 N79-13040 N79-
N62269-77-C-0024           N79-12207           N62269-77-C-0106           N79-12073           N62269-77-E-04260           N79-13015           PROJECT SQUID           A79-12977           RR0141184           N79-12022           WF4142101           N79-13039           ZF61112001           N79-13233           ZF61412001           N79-12073           WF54560000           N79-13039           ZF61112001           N79-12028           D505-02-13-41           S05-03-13-17           N79-12088           S05-04           S05-04           N79-12088           S05-04

733615-76-C-5124

505-09-13-11	N79-13819
505-09-23-01	879-13821
505-10-21	879-12019
505-11-23-00	179-13002
505-11-24	13044
	N79-13056
510-55	¥79-13003
510-56-01	N79-12029
514-52-01	N79-12018
514-54-04	N79-13045
516-50-20-01	N79-13026
516-58-11	N79-12054
791-40-11	¥79-12585

1 Report No NASA SP-7037 (107)	2 Government Access	ion No	3 Recipient's Catalog	No
4 Title and Subtitle AERONAUTICAL ENGINEERING			5 Report Date March 1979	
A Continuing Bibliography	v ( Supplemer	nt 10/)	6 Performing Organiz	ation Code
7 Author(s)			8 Performing Organiz	ation Report No
9 Performing Organization Name and Address	<del></del>		10 Work Unit No	
National Aeronautics and Washington, D. C. 20546	Space Adminis		11. Contract or Grant	· · · · · · · · · · · · · · · · · · ·
12 Sponsoring Agency Name and Address			13 Type of Report an	id Period Covered
		-	14 Sponsoring Agency	Code
15 Supplementary Notes				
16. Abstract This bibliography list introduced into the N/ system in February 193	ASA scientific			ents
17 Key Words (Suggested by Author(s)) Aerodynamics Aeronautical Engineering Aeronautics Bibliographies		18 Distribution Statement Unclassified	d - Unlimited	
19 Security Classif (of this report) Unclassified	20 Security Classif. (o Unclassif		21. No of Pages 134	<b>22.</b> Price <sup>®</sup> EO2 \$4.75 HC

# **PUBLIC COLLECTIONS OF NASA DOCUMENTS**

## DOMESTIC

NASA distributes its technical documents and bibliographic tools to ten special libraries located in the organizations listed below Each library is prepared to furnish the public such services as reference assistance, interlibrary loans, photocopy service, and assistance in obtaining copies of NASA documents for retention

CALIFORNIA University of California, Berkeley COLORADO University of Colorado, Boulder DISTRICT OF COLUMBIA Library of Congress GEORGIA Georgia Institute of Technology, Atlanta ILLINOIS The John Crerar Library, Chicago MASSACHUSETTS

Massachusetts Institute of Technology Cambridge **MISSOURI** Linda Hall Library, Kansas City **NEW YORK** Columbia University, New York **PENNSYLVANIA** Carnegie Library of Pittsburgh

WASHINGTON University of Washington, Seattle

NASA publications (those indicated by an "\*" following the accession number) are also received by the following public and free libraries

#### **CALIFORNIA**

Los Angeles Public Library San Diego Public Library COLORADO

Denver Public Library

Hartford Public Library

Enoch Pratt Free Library, Baltimore MASSACHUSETTS

Boston Public Library

MICHIGAN Detroit Public Library

MINNESOTA

Minneapolis Public Library MISSOURI

Kansas City Public Library St Louis Public Library NEW JERSEY Trenton Public Library

#### **NEW YORK**

Brooklyn Public Library Buffalo and Erie County Public Library Rochester Public Library New York Public Library OHIO Akron Public Library Cincinnati Public Library Cleveland Public Library Dayton Public Library Toledo Public Library

OKLAHOMA

Oklahoma County Libraries, Oklahoma City TENNESSEE Memphis Public Library TEXAS Dallas Public Library Fort Worth Public Library WASHINGTON Seattle Public Library WISCONSIN Milwaukee Public Library

An extensive collection of NASA and NASA-sponsored documents and aerospace publications available to the public for reference purposes is maintained by the American Institute of Aeronautics and Astronautics, Technical Information Service, 750 Third Avenue, New York, New York, 10017

# EUROPEAN

An extensive collection of NASA and NASA-sponsored publications is maintained by the British Library Lending Division, Boston Spa, Wetherby, Yorkshire, England By virtue of arrangements other than with NASA, the British Library Lending Division also has available many of the non-NASA publications cited in *STAR* European requesters may purchase facsimile copy or microfiche of NASA and NASA-sponsored documents, those identified by both the symbols "#" and "\*", from ESRO/ELDO Space Documentation Service, European Space Research Organization, 114, av Charles de Gaulle, 92-Neuilly-sur-Seine, France

National Aeronautics and Space Administration

Washington, D.C. 20546

Official Business Penalty for Private Use, \$300 THIRD-CLASS BULK RATE

Postage and Fees Paid National Aeronautics and Space Administration NASA-451





POSTMASTER

If Undeliverable (Section 158 Postal Manual) Do Not Return

# NASA CONTINUING BIBLIOGRAPHY SERIES

NUMBER	TITLE	FREQUENCY
NASA SP-7011	AEROSPACE MEDICINE AND BIOLOGY	Monthly
	Aviation medicine, space medicine, and space biology	
NASA SP-7037	AERONAUTICAL ENGINEERING	Monthly
	Engineering, design, and operation of aircraft and aircraft components	
NASA SP-7039	NASA PATENT ABSTRACTS BIBLIOGRAPHY	Semiannually
	NASA patents and applications for patent	
NASA SP-7041	EARTH RESOURCES	Quarterly
	Remote sensing of earth resources by aircraft and spacecraft	
NASA SP-7043	ENERGY	Quarterly
	Energy sources, solar energy, energy conversion, transport, and storage	
NASA SP-7500	MANAGEMENT	Annually
	Program, contract, and personnel management, and management techniques	

Details on the availability of these publications may be obtained from

SCIENTIFIC AND TECHNICAL INFORMATION OFFICE

NATIONAL AERONAUTICS AND SPACE ADMINISTRATION

Washington, D.C. 20546