Aeronautical Engineering A Continuing Bibliography with Indexes NASA SP-7037 (10.9) May 1979

E

National Aeronautics and Space Administration

CASE

COPY Aeronautical Engineerin er **Aeronautical E** 2 Ae -

#### ACCESSION NUMBER RANGES

Accession numbers cited in this Supplement fall within the following ranges.

STAR (N-10000 Series) N79-15898 - N79-17793

IAA (A-10000 Series) A79-20477 - A79-24524

This bibliography was prepared by the NASA Scientific and Technical Information Facility operated for the National Aeronautics and Space Administration by Informatics Information Systems Company

3

## AERONAUTICAL ENGINEERING

## A Continuing Bibliography

### Supplement 109

A selection of annotated references to unclassified reports and journal articles that were introduced into the NASA scientific and technical information system and announced in April 1979 in

- Scientific and Technical Aerospace Reports (STAR)
- International Aerospace Abstracts (IAA)



This Supplement is available from the National Technical Information Service (NTIS), Springfield, Virginia 22161, at the price code EO2 (\$4.75 domestic, \$9.50 foreign)

## **INTRODUCTION**

Under the terms of an interagency agreement with the Federal Aviation Administration this publication has been prepared by the National Aeronautics and Space Administration for the joint use of both agencies and the scientific and technical community concerned with the field of aeronautical engineering. The first issue of this bibliography was published in September 1970 and the first supplement in January 1971 Since that time, monthly supplements have been issued.

This supplement to Aeronautical Engineering -- A Continuing Bibliography (NASA SP-7037) lists 466 reports, journal articles, and other documents originally announced in April 1979 in Scientific and Technical Aerospace Reports (STAR) or in International Aerospace Abstracts (IAA)

The coverage includes documents on the engineering and theoretical aspects of design, construction, evaluation, testing, operation, and performance of aircraft (including aircraft engines) and associated components, equipment, and systems It also includes research and development in aerodynamics, aeronautics, and ground support equipment for aeronautical vehicles

Each entry in the bibliography consists of a standard bibliographic citation accompanied in most cases by an abstract The listing of the entries is arranged in two major sections, *IAA Entries* and *STAR Entries*, in that order The citations, and abstracts when available, are reproduced exactly as they appeared originally in *IAA* and *STAR*, including the original accession numbers from the respective announcement journals This procedure, which saves time and money, accounts for the slight variation in citation appearances.

Three indexes -- subject, personal author, and contract number -- are included An annual cumulative index will be published

## AVAILABILITY OF CITED PUBLICATIONS

#### IAA ENTRIES (A79-10000 Series)

All publications abstracted in this Section are available from the Technical Information Service, American Institute of Aeronautics and Astronautics, Inc (AIAA), as follows Paper copies of accessions are available at \$6.00 per document up to a maximum of 20 pages. The charge for each additional page is \$0.25 Microfiche<sup>(1)</sup> of documents announced in *IAA* are available at the rate of \$2.50 per microfiche on demand and at the rate of \$1.10 per microfiche for standing orders for all *IAA* microfiche. The price for the *IAA* microfiche by category is available at the rate of \$1.25 per microfiche plus a \$1.00 service charge per category per issue. Microfiche of all the current AIAA Meeting Papers are available on a standing order basis at the rate of \$1.35 per microfiche

Minimum air-mail postage to foreign countries is \$1.00 and all foreign orders are shipped on payment of pro-forma invoices

All inquiries and requests should be addressed to AIAA Technical Information Service Please refer to the accession number when requesting publications

#### STAR ENTRIES (N79-10000 Series)

One or more sources from which a document announced in *STAR* is available to the public is ordinarily given on the last line of the citation. The most commonly indicated sources and their acronyms or abbreviations are listed below. If the publication is available from a source other than those listed the publisher and his address will be displayed on the availability line or in combination with the corporate source line.

Avail NTIS Sold by the National Technical Information Service Prices for hard copy (HC) and microfiche (MF) are indicated by a price code followed by the letters HC or MF in the STAR citation. Current values for the price codes are given in the tables on page viii

Documents on microfiche are designated by a pound sign (#) following the accession number. The pound sign is used without regard to the source or quality of the microfiche.

Initially distributed microfiche under the NTIS SRIM (Selected Research in Microfiche) is available at greatly reduced unit prices. For this service and for information concerning subscription to NASA printed reports, consult the NTIS Subscription Section, Springfield, Va 22161

NOTE ON ORDERING DOCUMENTS When ordering NASA publications (those followed by the \* symbol), use the N accession number NASA patent applications (only the specifications are offered) should be ordered by the US-Patent-Appl-SN number Non-NASA publications (no asterisk) should be ordered by the AD, PB, or other *report* number shown on the last line of the citation not by the N accession number. It is also advisable to cite the title and other bibliographic identification

Avail SOD (or GPO) Sold by the Superintendent of Documents, U.S. Government Printing Office in hard copy. The current price and order number are given following the availability line (NTIS will fill microfiche requests at the standard \$3.00 price, for those documents identified by a # symbol.)

<sup>(1)</sup> A microfiche is a transparent sheet of film 105 by 148 mm in size containing as many as 60 to 98 pages of information reduced to micro images (not to exceed 26.1 reduction).

- Avail NASA Public Document Rooms Documents so indicated may be examined at or purchased from the National Aeronautics and Space Administration, Public Documents Room (Room 126), 600 Independence Ave, SW, Washington DC 20546, or public document rooms located at each of the NASA research centers, the NASA Space Technology Laboratories, and the NASA Pasadena Office at the Jet Propulsion Laboratory
- Avail DOE Depository Libraries Organizations in U.S cities and abroad that maintain collections of Department of Energy reports, usually in microfiche form, are listed in *Energy Research Abstracts* Services available from the DOE and its depositories are described in a booklet, *DOE Technical Information Center - Its Functions and Services* (TID-4660), which may be obtained without charge from the DOE Technical Information Center
- Avail Univ Microfilms Documents so indicated are dissertations selected from *Dissertation Abstracts* and are sold by University Microfilms as xerographic copy (HC) and microfilm All requests should cite the author and the Order Number as they appear in the citation
- Avail USGS Originals of many reports from the US Geological Survey, which may contain color illustrations, or otherwise may not have the quality of illustrations preserved in the microfiche or facsimile reproduction, may be examined by the public at the libraries of the USGS field offices whose addresses are listed in this introduction. The libraries may be queried concerning the availability of specific documents and the possible utilization of local copying services, such as color reproduction.
- Avail HMSO Publications of Her Majesty's Stationery Office are sold in the U.S. by Pendragon House, Inc. (PHI), Redwood City, California. The U.S. price (including a service and mailing charge) is given, or a conversion table may be obtained from PHI.
- Avail BLL (formerly NLL) British Library Lending Division, Boston Spa, Wetherby, Yorkshire, England Photocopies available from this organization at the price shown (If none is given, inquiry should be addressed to the BLL)
- Avail Fachinformationszentrum Karlsruhe Sold by the Fachinformationszentrum Energie Physik Mathematik GMBH, Eggenstein Leopoldshafen, Federal Republic of Germany, at the price shown in deutschmarks (DM)
- Avail Issuing Activity, or Corporate Author, or no indication of availability Inquiries as to the availability of these documents should be addressed to the organization shown in the citation as the corporate author of the document
- Avail U.S. Patent and Trademark Office. Sold by Commissioner of Patents and Trademarks, U.S. Patent and Trademark Office, at the standard price of 50 cents each, postage free
- Other availabilities If the publication is available from a source other than the above, the publisher and his address will be displayed entirely on the availability line or in combination with the corporate author line

#### **GENERAL AVAILABILITY**

All publications abstracted in this bibliography are available to the public through the sources as indicated in the *STAR Entries* and *IAA Entries* sections. It is suggested that the bibliography user contact his own library or other local libraries prior to ordering any publication inasmuch as many of the documents have been widely distributed by the issuing agencies, especially NASA A listing of public collections of NASA documents is included on the inside back cover

#### SUBSCRIPTION AVAILABILITY

This publication is available on subscription from the National Technical Information Service (NTIS) The annual subscription rate for the monthly supplements is \$45.00 domestic, \$75.00 foreign All questions relating to the subscriptions should be referred to NTIS, Attn Subscriptions, 5285 Port Royal Road, Springfield Virginia 22161

#### ADDRESSES OF ORGANIZATIONS

American Institute of Aeronautics and Astronautics Technical Information Service 750 Third Ave New York, N Y 10017

British Library Lending Division, Boston Spa, Wetherby, Yorkshire, England

Commissioner of Patents and Trademarks U S Patent and Trademark Office Washington, D C 20231

Department of Energy Technical Information Center P O Box 62 Oak Ridge, Tennessee 37830

ESA-Information Retrieval Service ESRIN Via Galileo Galilei 00044 Frascati (Rome) Italy

Her Majesty's Stationery Office P O Box 569, S E 1 London, England

NASA Scientific and Technical Information Facility P O Box 8757 B W I Airport, Maryland 21240

National Aeronautics and Space Administration Scientific and Technical Information Branch (NST-41) Washington, D C 20546

National Technical Information Service 5285 Port Royal Road Springfield, Virginia 22161 Pendragon House, Inc 899 Broadway Avenue Redwood City, California 94063

Superintendent of Documents U S Government Printing Office Washington, D C 20402

University Microfilms A Xerox Company 300 North Zeeb Road Ann Arbor, Michigan 48106

University Microfilms, Ltd Tylers Green London, England

U S Geological Survey 1033 General Services Administration Building Washington, D C 20242

U S Geological Survey 601 E Cedar Avenue Flagstaff, Arizona 86002

U S Geological Survey 345 Middlefield Road Menlo Park, California 94025

U S Geological Survey Bldg 25, Denver Federal Center Denver, Colorado 80225

Fachinformationszentrum Energie, Physik, Mathematik GMBH 7514 Eggenstein Leopoldshafen Federal Republic of Germany

#### NTIS PRICE SCHEDULES

#### Schedule A

#### STANDARD PAPER COPY PRICE SCHEDULE

(Effective October 1 1977)

Price	Page Range	North American	Foreign
Code		Price	Price
A01	Microfiche	\$ 3 00	\$ 4 50
A02	001 025	4 00	8 00
A03	026-050	4 50	9 00
A04	051 075	5 25	10 50
A05	076 100	6 00	12 00
A06	101 125	6 50	13 00
A07	126 150	7 25	14 50
A08	151 175	8 00	16 00
A09	176 200	9 00	18 00
A10	201 225	9 25	18 50
A11	226 250	9 50	19 00
A12	251 275	10 75	21 50
A13	276 300	11 00	22 00
A14	301 325	11 75	23 50
A15	326 350	12 00	24 00
A16	351 375	12 50	25 00
A17	376 400	13 00	26 00
A18	401 425	13 25	26 50
A19	426-450	14 00	28 00
A20	451-475	14 50	29 00
A21	476 500	15 00	30 00
A22	501-525	15 25	30 50
A23	526-550	15 50	31 00
A24	551-575	16 25	32 50
A25	576 600	16 50	33 00
A99	601 up	1/	

1/ Add \$2.50 for each additional 100 page increment from 601 pages up

2/ Add \$5.00 for each additional 100 page increment from 601 pages up

#### Schedule E

#### EXCEPTION PRICE SCHEDULE

Paper Copy & Microfiche

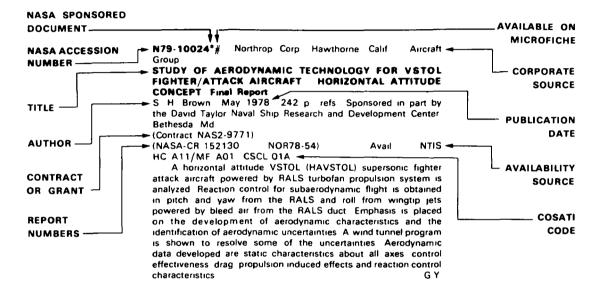
.

Price	North American	Foreign
Code	Price	Price
E01	\$ 325	\$ 650
E02	4 75	9 50
E03	6 2 5	12 50
E04	7 50	15 00
E05	9 00	18 00
E06	10 50	21 00
E07	12 50	25 00
E08	15 00	30 00
E09	17 50	35 00
E10	20 00	40 00
E11	22 50	45 00
E12	25 00	50 00
E13	28 00	56 00
E14	31 00	62 00
E15	34 00	68 00
E16	37 00	74 00
E17	40 00	80.00
E18	45 00	90 00
E19	50 00	100 00
E20	60 00	120 00
E99 Write for quote		
NO1	28 00	40 00

## TABLE OF CONTENTS

IAA Entries	
STAR Entries	215
Subject Index	A-1
Personal Author Index	B-1
Contract Number Index	<b>C</b> -1

## TYPICAL CITATION AND ABSTRACT FROM STAR



### TYPICAL CITATION AND ABSTRACT FROM IAA

NASA SPONSORED	► A79-10266 * # An experimental study of three-dimensional turbulent boundary layer and turbulence characteristics inside a	AVAILABLE ON MICROFICHE
	turbomachinery rotor passage A K Anand and B Lakshminarayana (Pennsylvania State University, University Park, Pa), (American Society of Mechanical Engineers, Gas Turbine Conference and	AUTHORS
TITLE OF PERIODICAL	Products Show, London, England, Apr 9-13, 1978, Paper 78-GT-114) ASME, Transactions, Journal of Engineering for Power, vol 100, Oct 1978, p 676 687, Discussion, p 688 690 19 refs Grant No NGL 39-009-007	AUTHOR'S AFFILIATION
	Three-dimensional boundary layer and turbulence measurements of flow inside a rotating helical channel of a turbomachinery rotor are described. The rotor is a four bladed axial flow inducer operated at large axial pressure gradient. The mean velocity profiles, turbu- lence intensities and shear stresses, and limiting stream-line angles are measured at various radial and chordwise locations, using rotating triaxial hot-wire and conventional probes. The radial flows in the rotor channel are found to be higher compared to those at zero or small axial pressure gradient. The radial component of turbulence intensity is found to be higher than the streamwise component due to the effect of rotation. Flow near the annulus wall is found to be highly complex due to the interaction of the blade boundary layers and the annulus wall resulting in an appreciable radial inward flow, and a large defect in the mainstream velocity. Increased level of turbulence intensity and shear stresses near the midpassage are also observed near this radial location.	PUBLICATION DATE

## AERONAUTICAL ENGINEERING

A Continuing Bibliography (Suppl. 109)

#### MAY 1979

## IAA ENTRIES

A79-20477 # The role of fluid mechanics in aviation technology (Die Rolle der Stromungsmechanik in der Luftfahrttechnik) H Hertrich (Bundesministerium für Forschung und Technologie, Bonn, West Germany) Deutsche Gesellschaft für Luft und Raumfahrt, Symposium über Forschung und Entwicklung auf dem Gebiet der Stromungsmechanik und Aerodynamik in der Bundesrepublik Deutschland, Bonn, West Germany, Nov 29-Dec 1, 1978, Paper 78-218 23 p In German

The paper outlines the future role of experimental fluid mechanics, including acoustics, in aircraft engineering. The increased role of experimental fluid mechanics in the total air research picture of the countries in GARTEur (Group for Aeronautical Research and Technology in Europe) is noted. Large subsonic projects are the 5 m wind tunnel of the RAE, the ONERA F1 wind tunnel, the Dutch German wind tunnel of maximum size 9.5 x 9.5 m, and the 40 x 80 ft NASA Ames facility Among transonic facilities, mention is made of the NASA Langley cryogenic facility with maximum Reynolds number of 120 million, and the projected European transonic wind tunnel, measuring 1.95 x 1.65 m with maximum Reynolds number of 40 million. The costs of these projects are discussed. Principal areas of further fluid mechanics research are identified. In particular, the development of fuel-saving aircraft and the problem of maintaining laminarity by suction or new wing design are mentioned PTH

A79-20479 # Experimental results on boundary layers and detached flows (Experimental Ergebnisse uber Grenzschichten und abgeloste Stromungen) H U Meier (Deutsche Forschungs- und Versuchsanstalt für Luft und Raumfahrt, Institut für experimentelle Stromungsmechanik, Gottingen, West Germany) Deutsche Gesellschaft für Luft- und Raumfahrt, Symposium über Forschung und Entwicklung auf dem Gebiet der Stromungsmechanik und Aero dynamik in der Bundesrepublik Deutschland, Bonn, West Germany, Nov 29-Dec 1, 1978, Paper 78-220 56 p 36 refs In German

The paper reviews experimental results on boundary layers and detached flows and summarizes the current status of such investiga tions. Attention is given to two-dimensional shock boundary layer interference, three-dimensional boundary layers, boundary layer control, and detached flows on flight vehicles and slender bodies. Three-dimensional turbulent boundary layers on a ship model, three-dimensional turbulent wall boundary layers in front of a cylinder, three-dimensional turbulent boundary layers on a cylinder placed lengthwise in the flow, three dimensional boundary layers and detaked flows on slender wings and deta wings are revealed in flow visualization experiments.

A79 20480 # Unsteady flows (Instationare Stromungen) W Geissler (Deutsche Forschungs und Versuchsanstalt für Luft- und Raumfahrt, Cologne, West Germany) Deutsche Gesellschaft für Luftund Raumfahrt, Symposium über Forschung und Entwicklung auf dem Gebiet der Stromungsmechanik und Aerodynamik in der Bundesrepublik Deutschland, Bonn, West Germany, Nov 29-Dec 1, 1978, Paper 78-222 28 p In German A system of computational methods for determining unsteady forces acting on harmonically oscillating airfoils and displacement bodies in incompressible and compressible subsonic flows is described. New results for oscillating airfoils in supersonic flow are also given Parallel wind tunnel results are also brought into the discussion in order to illustrate the usefulness and limitations of the computations of the computations.

A79-20481 # Research and development in the area of fluid mechanics and aerodynamics in the Federal Republic of Germany (Forschung und Entwicklung auf dem Gebiet der Stromungsmechanik und Aerodynamik in der Bundesrepublik Deutschland) M Lotz (Dornier GmbH, Friedrichshafen, West Germany) Deutsche Gesellschaft fur Luft- und Raumfahrt, Symposium über Forschung und Entwicklung auf dem Gebiet der Stromungsmechanik und Aerodynamik in der Bundesrepublik Deutschland, Bonn, West Germany, Nov 29-Dec 1, 1978, Paper 78-223 41 p 23 refs In German

The paper reports on some of the more significant results attained recently in experimental aerodynamics with relevance to possible future aircraft design projects Drag-rise data on the supercritical wing for large transport aircraft are presented Work on increasing the maneuverability of supersonic fighter aircraft and on the advanced technology airfoil is also reported PTH

A79-20482 # Helicopter aerodynamics (Hubschrauberaerodynamik) H Huber (Messerschmitt-Bolkow-Blohm GmbH, Munich, West Germany) Deutsche Gesellschaft fur Luft- und Raumfahrt, Symposium uber Forschung und Entwicklung auf dem Gebiet der Stromungsmechanik und Aerodynamik in der Bundesrepublik Deutschland, Bonn, West Germany, Nov 29-Dec 1, 1978, Paper 78-225 35 p 18 refs In German

A survey is provided of the significant problems of current helicopter aerodynamics, taking into account for purposes of illustration work presently conducted in a German aerospace company Points of particular interest are related to the presentation of the flow characteristics at the exposed areas of the rotor blade, requirements regarding the design of blade profiles and blade tip forms, and problems of airflow calculations Aspects of fuselage aerodynamics are considered and procedures for the calculation of the characteristics of detached fuselage flow in interaction with the rotor wake are shown. Possibilities concerning a practical evaluation in the wind tunnel and at the flying device are briefly considered Recommendations for future activities in the area of helicopter aerodynamics from the point of view of industry are also presented G R

A79-20483 # Aerodynamics of fluid flow engines (Aerodynamik der Stromungsmaschinen) H Starken (Deutsche Forschungs- und Versuchsanstalt für Luft und Raumfahrt, Institut für Antriebstechnik, Cologne, West Germany) Deutsche Gesellschaft für Luft- und Raumfahrt, Symposium über Forschung und Entwicklung auf dem Gebiet der Stromungsmechanik und Aerodynamik in der Bundesrepublik Deutschland, Bonn, West Germany, Nov 29 Dec 1, 1978, Paper 78-226 25 p 10 refs In German

The current status of research and development with respect to fluid flow engines is examined. Development objectives for most of the various types of fluid flow engines are related to an improvement of the efficiency, the enhancement of the thrust-weight ratio in the case of aircraft engines, the improvement of operational characteristics, and a reduction of noise. The first phase in the history of fluid flow engines was mainly characterized by experimentation. The availability of electronic computers provides nowadays possibilities for planned, systematic improvements. However, a complete theoret ical solution of the flow field of a fluid flow engine is not yet possible. Investigations must, therefore, be based on simplified models. The status of research at universities and research institutes in West Germany is considered, giving attention to basic research activities involving simplified flow models and also to investigations which are concerned with complete fluid flow engines. G R

A79-20485 # The importance of experimenting in aerodynamics and fluid mechanics (Bedeutung des Experiments fur Aerodynamik und Stromungsmechanik) B Ewald (Vereinigte Flugtechnische Werke-Fokker GmbH, Bremen, West Germany) Deutsche Gesellschaft fur Luft- und Raumfahrt, Symposium über Forschung und Entwicklung auf dem Gebiet der Stromungsmechanik und Aerodynamik in der Bundesrepublik Deutschland, Bonn, West Germany, Nov 29-Dec 1, 1978, Paper 78-229 19 p 7 refs In German

By means of a historical review of the development of fluid mechanics it is shown that the role of experiments in fluid mechanics has undergone continual transition. Experimental data have contributed to progress in theory, and this progress has in turn made certain aspects of experimental work superfluous. At the same time, this progress also raised new questions which had to be solved experimentally. The development of the large computer enabled at least a partial solution of the fluid dynamics equations. This revolution in computer capabilities tended to reduce the importance of experiment in the design phase, but verification of results is possible only through experimentation. Technological improvements in experimental techniques and integrated computer control of experiments are necessary in the future.

A79-20491 # Composite components under impact load and effects of defects on the loading capacity (Composite-Bauteile unter Schlagbelastung und Auswirkung von Defekten auf die Belastbarkeit) D Wurzel and R Aoki (Deutsche Forschungs- und Versuchsanstalt fur Luft- und Raumfahrt, Institut fur Bauweisen- und Konstruktionsforschung, Stuttgart, West Germany) Deutsche Gesellschaft fur Luft- und Raumfahrt, Symposium uber Ermudungsfestigkeit von Flugzeugen und modernen Bauweisen, Darmstadt, West Germany, Sept 22, 1978, Paper 78-190 48 p In German

The reported investigations were conducted in connection with the development of a horizontal tail surface made of carbon-fiber reinforced plastic for the Alpha Jet. The possibility was studied to obtain a leading edge design which would be lighter, but not more expensive, than the metal version. An important consideration was that the leading edge must have sufficient resistance against collisions with stones or hail. This resistance must be combined with a high degree of stiffness A survey is provided of development work which was conducted to improve the energy-reception properties of the material with the aid of a suitable laminate design. The design of components made of fiber-reinforced material is usually based on the properties of undamaged laminates. However, it can hardly be avoided that structural components have certain defects. The effects of such defects on the component characteristics was, therefore, also studied G R

A79-20494 # An analysis of the new construction regulations for military and civil aircraft construction with respect to the demonstration of serviceability (Eine Analyse der neuen Bauvorschriften fur den militarischen und zivilen Flugzeugbau im Hinblick auf den Nachweis der Betriebsfestigkeit) H Huth and D Schutz (Fraunhofer-Gesellschaft zur Forderung der angewandten Forschung, Laboratorium für Betriebsfestigkeit, Darmstadt, West Germany) Deutsche Gesellschaft für Luft- und Raumfahrt, Symposium über Ermudungsfestigkeit von Flugzeugen und modernen Bauweisen, Darmstadt, West Germany, Sept 22, 1978, Paper 78-193 19 p In German

The requirements for the computational and experimental demonstration of serviceability contained in the MIL specifications and FAR recommendations are discussed, giving particular attention to damage tolerance demands. A description is presented of obvious shortcomings and dangers related to an aircraft structure which has

been designed exclusively according to fracture-mechanics considera ons Practical examples are also used to illustrate that only a good mixture of the customary design concepts of fail safe/safe-life with requirements related to damage tolerance will lead to economical and safe aircraft structures G R

A79-20495 # Analytical life estimation for helicopter components (Analytische Lebensdauerabschatzung von Hubschrauberbauteilen) M von Tapavicza and F Och (Messerschmitt Bolkow Blohm GmbH, Ottobrunn, West Germany) Deutsche Gesellschaft für Luft- und Raumfahrt, Symposium über Ermudungsfestigkeit von Flugzeugen und modernen Bauweisen, Darmstadt, West Germany, Sept 22, 1978, Paper 78-195 16 p 8 refs In German

An analytical formulation of the fatigue properties of a component and an expression of stress conditions provided by statistical methods are employed to obtain with the aid of a formula an estimate of the operational life of a component. The considered approach is based on the utilization of a damage accumulation hypothesis. The advantage of such a method is related to the possibility to investigate by means of a simple procedure the effect of the individual parameters involved, giving attention, in particular, to the mission profile of a helicopter and the employed materials. The obtained formula for the determination of the operational life can be used in all phases of component development.

A79-20496 Wind-tunnel impellers in fiber composite design for the Swiss Aircraft Works in Emmen, Switzerland (Windkanalflugel in Faserverbund-Bauweise fur die Eidgen, Flugzeugwerke Emmen/Schweiz) H Bansemir (Messerschmitt-Bolkow-Blohm GmbH, Ottobrunn, West Germany) Deutsche Gesellschaft fur Luft- und Raumfahrt, Symposium uber Ermudungsfestigkeit von Flugzeugen und modernen Bauweisen, Darmstadt, West Germany, Sept. 22, 1978 Paper 78 196 22 p In German

The blower of the wind tunnel of the considered Swiss aerospace company contains two impellers revolving in opposite directions. The considered problem involved the design of windtunnel impellers with an operational life of 30 years. Preliminary investigations showed that a fiber-composite design is particularly suited for the solution of the problem Carbon-fiber unidirectional laminates were employed to receive the longitudinal and flexural stresses. Glass-fiber layers with a fiber inclination of 45 deg in the external layer were used with respect to torsional and transversal stresses. Attention is given to design criteria and manufacturing procedures, the characteristic parameters of the material, static computations, a calculation of the natural frequencies with the aid of the matrix transfer method, and experimental testing procedures.

G R A79-20498 # Estimation of the useful life of the lower chord of the girder of the PC 7 'Turbo-Trainer' (Lebensdauer -Abschaetzung des Holm - Untergurtes PC-7 Turbo-Trainer') K Bergius and R Meier (Pilatus-Flugzeugwerke AG, Stans, Switzerland) Deutsche Gesellschaft fur Luft- und Raumfahrt, Symposium uber Ermudungsfestigkeit von Flugzeugen und modernen Bauweisen, Darmstadt, West Germany, Sept 22, 1978, Paper 78-198 38 p 11 refs In German

The example of the PC-7 'Turbo-Trainer' is used to describe an approach for estimating the useful life of a wing with the aid of a standard load spectrum for fighter aircraft. It is shown that the considered load spectrum and that of a training aircraft are relatively similar. It is, therefore, possible to use experimental data obtained in the prescribed fatigue tests for the life prediction procedure. The results of the experiments are compared with data reported in literature. The 'Relative Miner Rule' is used to obtain on the basis of the estimated PC-7 load spectrum a prediction for the useful life of the PC-7 wing G R

A79-20548 # System considerations for airborne, high power superconducting generators H L Southall and C E Oberly (USAF, Aero Propulsion Laboratory, Wright Patterson AFB, Ohio) (Applied Superconductivity Conference, Pittsburgh, Pa, Sept 25-28, 1978) IEEE Transactions on Magnetics, vol MAG-15, Jan 1979, p 711 714 10 refs

The design of rotating superconducting field windings in high power generators is greatly influenced by system considerations Experience with two superconducting generators designed to produce 5 and 20 Megawatts has resulted in a number of design restrictions. The design restrictions imposed by system considerations have not prevented low weight and high voltage power generation capability The application of multifilament Nb3Sn has permitted a large thermal margin to be designed into the rotating field winding. This margin permits the field winding to remain superconducting under severe system operational requirements. System considerations include fast rotational startup, fast ramped magnetic fields, load induced transient fields and airborne cryogen logistics Preliminary selection of a multifilament Nb3Sn cable has resulted from these considerations The cable will carry 864 amperes at 85K and 68 Tesla (Author)

A79-20559 Aerospace and military - Progress in space structure research, aircraft landing systems, integrated optics, and digital communications J F Mason *IEEE Spectrum*, vol 16, Jan 1979, p 71 75

Progress in 1978 in aircraft landing systems, space structure research, military optical transmission and detection technology, and military digital communication systems are surveyed Advantages of the MLS (microwave landing system), which will replace the LS in the next decade are discussed together with data from Pioneer, Viking and Voyager spacecrafts which have radar-mapped the planets Venus, Mars and Jupiter, respectively. The use of the Space Shuttle to erect space structures, including satellite solar-energy collectors, is analyzed, noting costs and size details. Attention is directed to design and advantages of fiber-optic links and of integrated optical circuits, techniques for developing a video-compression module, structure and advantages of a multifunctional radar (being tested by the Air Force) and of the AN/TTC 39 circuit and message system.

A79-20566 # To the problem of starting and airfoil-shape optimization of the supersonic compressor cascade K Celikovsky (Vyzkumny a Zkusebni Letecky Ustav, Prague, Czechoslovakia) and P Safarik (Ceskoslovenska Akademie Ved, Ustav Termomechaniky, Prague, Czechoslovakia) Acta Technica CSAV, vol 23, no 6, 1978, p 732-754 18 refs

A theoretical investigation of the flow field in supersonic compressor cascades of the external compression and the multicircular arc type was carried out by using one and two dimensional analyses An analysis of cascade start-up has shown that both cascades operate at high Mach number according to the 'unique incidence' concept and in the transonic region approximately according to the shock deflection model of Fabri. These results were confirmed by wind tunnel tests. The problem of the optimization of the supersonic cascade airfoil shape was formulated. The velocity distribution on the suction side under conditions of minimum entropy rise in the passage shock is given. It is characterized by a sudden expansion to the velocity value close to that corresponding to the inflection point on the shock wave, followed by a smooth compression. The compression region is shifted nearer to the trailing edge of the airfoil, which seems to affect adversely the start-up behavior of the cascade passages РТН

#### A79-20661 # Experimental verification of annular wing theory (Eksperimentalina provera teorije prstenastog krila) S Pivko Srpska Akademija Nauka i Umetnosti, Glas, Odeljenje Tekhnichkikh Nauka, no 12, 1978, p 5-12 In Serbo-Croatian

An approximate theory of annular wings is outlined and some results of its experimental verification are presented. It is assumed, for small angle of attack, that the local velocity is determined by the influence of the section thickness, the camber of the section mean line, and the angle of attack. By the method of singularities, the influence of section thickness is approximated by a system of source and sink rings. The influence of the section camber is approximated by a distribution of bound vortex rings on a cylinder. The influence of incidence is approximated by a bound vortex ring of variable strength and by a system of trailing vortices. Pressure distributions along the outer and inner surfaces of the top section of a NACA 64210 airfoil were calculated for zero incidence and 1-deg incidence, and the results are compared with experimental results PTH

A79-20665 # Optoelectronic devices for flight vehicle control systems (Optiko-elektroninye pribory sistem upravlenila letatel'nymi apparatami) L P Lazarev and V L Lazarev Moscow, Izdatel'stvo Mashinostroenie, 1978 175 p 23 refs In Russian

The principles of operation and design of optoelectronic flight vehicle control systems are set forth. The design problem is treated as a problem in the design of large systems from the standpoint of systems engineering. Systems considered include scanning thermal direction finders, thermal autonavigation heads, and optical devices used by the operator in flight during landing and in training. Methods of increasing the effectiveness of the development process of electrooptic equipment based on rational organization of the development steps and use of computer modeling are studied. P.T.H.

A79-206/1 # Engineering studies of aircraft hydraulic drives (Inzhenernye issledovanila gidroprivodov letatel'nykh apparatov) D N Popov, S A Ermakov, I N Loboda, V M Fomichev, and I S Shumilov Moscow, Izdatel'stvo Mashinostroenie, 1978 144 p 38 refs In Russian

Basic engineering methods are developed for the design of electrohydraulic servo systems for aircraft control Particular consideration is given to the resonant frequencies and vibration damping of hydraulic drives, the design and operation of electrohydraulic power amplifiers, the dynamic characteristics of electrohydraulic drives and methods for their correction, and techniques for the computer analysis and simulation of such systems B J

A79-20672 # Auxiliary gas turbine engines for aircraft (Aviatsionnye gazoturbinnye vspomogatel'nye silovye ustanovki) A M Poliakov, lu I Shal'man, V I Krichakin, E P Fedorov, A A Luzhin, and V S Petrovskii Moscow, Izdatel'stvo Mashinostroenie, 1978 200 p 8 refs In Russian

The work treats the basic theory of auxiliary gas turbine engines and considers problems of design, control, and operation of such engines Particular consideration is given to basic operating characteristics, integration of auxiliary engine operation with the rest of the aircraft system (i.e., the main engine, the power supplies, and the air conditioning system), startup conditions, and thermal analysis BJ

A79-20760 # The effect of the aerodynamic resistance of the feeder line on the operation of safety valves (Der Einfluss des Stromungswiderstandes der Zufuhrungsleitung auf die Arbeitsweise von Sicherheitsventilen) H Zeller und B Follmer Rheinisch-Westfalische Technische Hochschule, Aerodynamisches Institut, Abhandlungen, no 23, 1978, p. 18-23. 12 refs. In German

It is pointed out that the feeder lines of safety valves might, in connection with their aerodynamic resistance and the unsteady flow processes occurring in them, have a detrimental effect on the safe operation of the valve. An investigation is, therefore, conducted to determine the effect of the resistance of feeder lines on the operation of safety valves. The resistance to flow provided by straight pipes and pipe bends is examined, and attention is given to the pressure loss in the feeder line, the reduction of the flow rate, and the effect of the pressure loss on the safety function of the valve.

A79-20761 # The low-density channel of the Aerodynamic Institute (Der low-density-Kanal des Aerodynamischen Instituts) D Jorgens. Rheinisch-Westfalische Technische Hochschule, Aerodynamisches Institut, Abhandlungen, no 23, 1978, p 33-37 14 refs In German

The considered testing stand, which was established during the 1960s, is mainly used for the study of flows in the transition region between continuum and free molecular flow. This region is not easily accessible to theoretical and experimental studies. In this installation mass flow was studied as a function of pressure ratio and Reynolds number. Other investigations are related to the density distribution on the axis in free jets, the wall pressure characteristics, and the density and temperature profile in conic nozzle flow. The density and temperature are measured by means of a contactless approach based on the electron beam fluorescence procedure. The measurement process is based on the analysis of the emission spectrum of the flowing gases.

A79-20773 The potential of liquid hydrogen as a military aircraft fuel W T Mikolowsky (Rand Corp, Washington, D C) and L W Noggle (USAF, Wright Patterson AFB, Ohio) International Journal of Hydrogen Energy, vol 3, Dec 11, 1978, p 449 460 15 refs

The paper is concerned with the possible use of liquid hydrogen as a fuel for very large aircraft (with maximum gross weights in excess of one million pounds). Life cycle costs and life-cycle energy consumption for both synthetic jet-fuel and liquid hydrogen-fueled aircraft are compared, and it is found for these coal derived fuels that synthetic jet fuel is more attractive than liquid hydrogen as a military aircraft fuel. Strategic airlift mission and station keeping missions are considered.

A79-20774 Some environmental and safety aspects of using hydrogen as a fuel G D Brewer (Lockheed California Co, Burbank, Calif) (Commission of the European Communities, EURATOM Course, Ispra, Italy, May 9-13, 1977) International Journal of Hydrogen Energy, vol 3, Dec 11, 1978, p 461 474 7 refs

The use of hydrogen as a fuel for road vehicles and for aircraft is discussed from the viewpoint of environmental and safety considerations. The current pattern of hydrogen use in industrial processes is described, and the use of hydrogen for energy transmission and for household appliances is considered. The problem of air pollution from aircraft is examined.

# A79-20790 In-flight refuelling and the world of the eighties /Second Sir Alan Cobham Memorial Lecture/ J E McCormick (Boeing Co, Seattle, Wash) Aeronautical Journal, vol 82, Aug 1978, p 327 333

Following a brief historical review of in-flight refuelling in the United States since 1921, the paper discusses the US tanker requirements in the context of the 1980s, operational techniques to enhance the contribution of tankers to long-range cargo delivery systems, new tanker aircraft, new refuelling equipment, and the capability attainable with these systems. The differences between continuous fleet refuelling operations and the single sorties typical in bomber refuelling missions are illustrated. The key elements of a novel refuelling system are a precision sensor system and a computer on the tanker that controls the system to drive the director lights and strobe lights in manual refuelling operations can be incorporated in existing or future aircraft to provide safer, more rapid hookups and reduced training requirements.

A79-20791 The development and use of simulators for helicopter flight training in the Royal Navy G J P Wingate (Royal Navy, London, England) (Royal Aeronautical Society, Symposium on Extending the Scope of Flight Simulation, London, England, Apr 19, 1978 ) Aeronautical Journal, vol 82, Aug 1978, p 334-341

The paper discusses the evolution of the helicopter within naval aviation as well as the development of the helicopter simulator along with its actual aircraft counterpart. The uses to which the Royal Navy puts its simulators are detailed, with special emphasis on the most used simulator, the Sea King Flight and Mission Simulator. The expanding use of helicopters is examined, with a look at the Royal Navy's present day aircraft, the Lynx, and its simulator. The assured future for flight simulation within the Fleet Air Arm is emphasized S D A79-20792 Computer generated images for aircraft use D C Evans (Evans and Sutherland Computer Corp., Salt Lake City, Utah) (Royal Aeronautical Society, Symposium on Extending the Scope of Flight Simulation, London, England, Apr 19, 1978) Aeronautical Journal, vol 82, Aug 1978, p. 342-345

The paper demonstrates how the use of computers to produce visual images to facilitate man machine interaction has developed greatly over the past decade and has proven to be useful for pilot training and other applications. The interaction proceeds as follows the computer produces a visual image, the operator sees the image, the operator generates a response which he sends to the computer, and the computer in turn causes some change in the visual image Through the use of computer graphics technology the pilot training system produces a sequence of images which give the pilot the impression of seeing a continually variable out-the-window scene as he would if flying the real aircraft. The scene can include fog, clouds, landing lights and other visual effects which may be important in pilot training. The television technology permits full color and sufficient brightness for daylight simulation. Future technology will aim at improving image resolution, image guality, level of detail. scene richness, angle of view, texture, illumination, shadows and cost-effectiveness S D

A79-20793 Pitot-tubes at 90 and 180 degrees of yaw O O Mojola (Ife, University, Ife, Nigeria) Aeronautical Journal, vol 82, Aug 1978, p 355-357 6 refs

Exploratory measurements are presented for Pitot-tube (pressure sensor) response in a uniform stream at two particular yaw angles, viz 90 and 180 deg While the 90-deg angle is chosen largely out of pure curiosity, the choice of 180-deg yaw is motivated by questions raised in an earlier study (1973) on pressure-probe interference in a vortex flow. The effects of shear on the pitot-tube response is briefly discussed. From the full yaw calibrations at Reynolds numbers of 549 and 1200, it is deduced that the local static pressure is recorded by the Pitot tube when the angle of yaw is about 60 deg, and that the probe reading is lowest when the angle of yaw is 90 deg. The pressure coefficient is determined for 90- and 180-deg angles of yaw, in terms of the Reynolds number and the ratio of inside to outside diameters of the Pitot tube. The effects of shear on the Pitot tube are such as to increase the probe readings at 90-deg yaw but to depress them at 180-deg yaw, as compared with the corresponding results in uniform flow SD

A79-20798 # Fluid dynamics of diffuser-augmented wind turbines B L Gilbert, R A Oman, and K M Foreman (Grumman Fluid Dynamics Laboratory, Bethpage, N Y ) *Journal of Energy*, vol 2, Nov Dec 1978, p 368 374 6 refs Contract No E(11-1) 2616

The diffuser-augmented wind turbine (DAWT) is one of the advanced concepts being investigated to improve the economics of wind energy conversion systems (WECS) Application of modern boundary layer control techniques has reduced the surface area requirements of an efficient diffuser by an order of magnitude. Many parameters that affect the performance of the diffuser system have been examined in small-scale wind tunnel tests with a family of compact diffusers, using screens and centerbodies to simulate the presence of turbine Flowfield surveys, overall performance, the effect of ground proximity, and the prospects for futher improvement are described. The baseline configuration is a conical, 60 deg included angle diffuser with an area ratio of 2 78 controlled by two tangential injection slots. This first-generation DAWT can provide about twice the power of a conventional WECS with the same turbine diameter and wind. Economic estimates show that this DAWT can be as much as 50% cheaper than conventional WECS for the same rated power (Author)

A79-20800 # An inverse problem of vertical-axis wind turbines J V Healy (Belfast, Queen's University, Belfast, Northern Ireland) *Journal of Energy*, vol 2, Nov Dec 1978, p 382 384 5 refs The problem of choosing the most desirable lift and drag forces for a vertical-axis wind turbine is examined. The solution is obtained simply by specifying A = 1/3 and C(p) = 16/27 (where A is the inflow factor and C(p) is the maximum theoretical power coefficient), and solving for the lift and drag coefficients and the corresponding value of the angle of attack. It is found that even if it were possible to vary the angle of attack with angular position around the blade path, it would still be impossible to extract all the available energy With the angle between the chord line and the radial line fixed, this reduces the possibilities even further B J

A79-20807 \* Extensive cost reduction studies Composite empennage component - L-1011 commercial airliner J Van Hamers veld (Lockheed-California Co, Burbank, Calif) In Selective application of materials for products and energy, Proceedings of the Twenty-third National Symposium and Exhibition, Anaheim, Calif, May 2-4, 1978 Azusa, Calif, Society for the Advancement of Material and Process Engineering, 1978, p 94-112 Contract No NAS1-14000

A series of cover skin laminate studies was conducted The baseline laminate design is composed of 34 plies with doublers interwoven. This is costly to produce, since the broad goods tape dispersing machine must stop frequently while the doubler plies are inserted by hand during the layup sequence. The use of graphite cloth was investigated for the cover skin. Attention is also given to low resin content prepreg, the selection of optimum tape width, an increase in gap/overlap tolerances, the use of large reusable vacuum bags with mechanical edge seals for production, an integrated laminating center machine, automated hat stiffener processing, a secondary bond assembly process, and a single-stage cure process.

A79-20815 Phosphoric acid non-tank anodize /PANTA/ process for repair bonding M C Locke (Boeing Co, Seattle, Wash), and W M Scardino (USAF, Materials Laboratory, Wright-Patterson AFB, Ohio) In Selective application of materials for products and energy, Proceedings of the Twenty-third National Symposium and Exhibition, Anaheim, Calif, May 2-4, 1978

Azusa, Calif, Society for the Advancement of Material and Process Engineering, 1978, p 218-242 USAF-supported research

A test program was conducted to investigate and optimize the processing parameters of the phosphoric acid nontank anodize (PANTA) method of aluminum surface preparation for repair bonding. The effects of anodizing potential, temperature, time, and rinse delay were studied. In addition, the effects of anodizing mode and anodizing over fasteners were evaluated. Common errors that can occur in the application of PANTA were identified and corrective procedures developed. Bond verification data from wedge crack extension tests, bond strength tests, and stress rupture tests as well as SEM oxide thickness data were developed. This paper presents a summary of the more critical anodizing parameters of voltage potential, temperature, time, and rinse delay. (Author)

A79-20817 Nondestructive testing of adhesive bonded structure D Hagemaier and R Fassbender (Douglas Aircraft Co, Long Beach, Calif) In Selective application of materials for products and energy, Proceedings of the Twenty third National Symposium and Exhibition, Anaheim, Calif, May 2-4, 1978 Azusa, Calif, Society for the Advancement of

Material and Process Engineering, 1978, p 253-299 13 refs USAF-sponsored research

A description is presented of the present state-of-the-art nondestructive testing as it pertains to adhesive bonded joints A U S aerospace company is fabricating a primary adhesive bonded struc ture for one wide body fuselage. The primary inspection instrument is the Fokker bondtester which is used to periodically evaluate damaged tolerance specimens and to inspect the bond joints during fabrication and later for periodic checks during the full-scale structure tests If the bonded fuselage concept went into production, automated X-ray radiography would be used in case the adhesive were X ray opaque. If the adhesive were not X ray opaque, through transmission ultrasonic C scan would be used. The Fokker bondtester would be used for single bond joint lap-shear strength correlations to verify voids or porosity and to determine depth or bond line position of noted defects.

A79-20856 Smoke hazards from aircraft materials R G McKee and S B Martin (SRI International, Chemical Engineering Laboratory, Menlo Park, Calif ) In Selective application of materials for products and energy, Proceedings of the Twenty-third National Symposium and Exhibition, Anaheim, Calif, May 2-4, 1978 Azusa, Calif , Society for the Advancement of Material and Process Engineering, 1978, p 913-924

Smoke toxicity is not an intrinsic property of a material, rather it is a fire-related extrinsic property. The paper provides a rationale for the establishment of a bioassay protocol that does properly account for the 'fire-relatedness' of smoke toxicity. The biological endpoints for the test protocol must be pertinent to escape and rescue actions that may be taken in a fire, whose success or failure will often determine survival. Concentration-time relationships are discussed, and methods of evaluating the dose-response relations are described. This methodology affords a full range of data for a minimum expenditure of time and money. The use of CO as an internal standard and the derivation of the toxic hazard index are emphasized. Incapacitation studies on rats are described. Example data are provided on polymeric materials that are or might be used in aircraft.

A79-20861 Aerospace usage versus commercial utilization of graphite fiber reinforced epoxy composites J D Allen and J W Heth (Fiberite Corp, Winona, Minn) In Selective application of materials for products and energy, Proceedings of the Twenty-third National Symposium and Exhibition, Anaheim, Calif, May 2-4, 1978 Azusa, Calif, Society for the Advancement of Material and Process Engineering, 1978, p 980 992

Characteristics and use of high-strength graphite/epoxy com posite combination are discussed. The combination, approximately 30-40% lighter in weight than aluminum and stiffer and stronger than metals, was originally used by the aerospace industry but its use is now spreading in other industries. Comparative advantages of unidirectional prepreg tapes and woven fabric prepregs are considered. Fibers and scrim used in tape prepregs are described, and applications of several combinations are reported. M.L.

A79-20864 Relative behavior of graphite/epoxy and aluminum in a lightning environment C D Skouby (McDonnell Aircraft Co., St Louis, Mo.) In Selective application of materials for products and energy, Proceedings of the Twenty-third National Symposium and Exhibition, Anaheim, Calif, May 2-4, 1978

Azusa, Calif, Society for the Advancement of Material and Process Engineering, 1978, p. 1013-1023 9 refs

The macroscopic electrical response of aluminum and Graphite/ Epoxy (Gr/Ep) composite panels subject to a lightning environment was investigated to determine if metal and Gr/Ep would have different probabilities of lightning strike attachment Results show that despite differences in electrical properties, metal and Gr/Ep do not exhibit any significant differences in lightning attach point characteristics (Author)

A79-20865 Effects of lightning current waveform components on graphite/epoxy composite material E H Schulte (Mc-Donnell Aircraft Co, St Louis, Mo) In Selective application of materials for products and energy, Proceedings of the Twenty-third National Symposium and Exhibition, Anaheim, Calif, May 2-4, 1978 Azusa, Calif, Society for the Advancement of Material and Process Engineering, 1978, p 1024-1038 26 refs This paper deals principally with lightning current waveform related damage of unprotected multi-ply graphite/epoxy (Gr/Ep) composite materials. The lightning test waveform was broken into component parts, which were applied individually and in various combinations to the test panels, to observe differences in damage resulting from the different test conditions. Preliminary results indicate that testing of the material with the complete waveform may cause more damage than when the various waveform components were applied one at a time to one location. In a related experiment, a 9-ply unprotected Gr/Ep panel was punctured by the high peak current component of the lightning strike but not by the inter mediate and continuing currents. In contrast, an aluminum panel will not be punctured by the high peak current but the continuing current will cause burn through or rear surface melting. (Author)

A79-20866 Lightning conductive characteristics of graph ite composite structures J T Kung and M P Amason (Douglas Aircraft Co, Long Beach, Calif) In Selective application of materials for products and energy, Proceedings of the Twenty-thiro National Symposium and Exhibition, Anaheim, Calif, May 24, 1978 Azusa, Calif, Society for the Advance ment of Material and Process Engineering, 1978, p 1039-1053 9 refs

The optimum lightning protection design approach for graphite composite aircraft structures is to fully utilize their electrical conductive properties Douglas Aircraft Company has conducted a series of lightning tests to define various conductive properties of graphite composite panels and joints A Thermovision mapping technique was used to successfully record the lightning current flow pattern on graphite composite panels. The conductive characteristics for different graphite fiber layups, panel dimensions, joint interface designs, and fastener effects are presented. The conductive character istics for precipitation static charges and the antenna ground plane effects are also discussed. (Author)

A79-20868 Flexible polyimide fuel tank sealants R J Jones and H N Cassey (TRW Defense and Space Systems Group, Redondo Beach, Calif) In Selective application of materials for products and energy, Proceedings of the Twenty third National Symposium and Exhibition, Anaheim, Calif, May 2 4, 1978

Azusa, Calif, Society for the Advancement of Material and Process Engineering, 1978, p 1063-1077 17 refs Contracts No F33615-69-C-1541, No F33615-71-C 1397, No F33615-77-C-5134

Requirements for elastomers or compliant polymers used as integral fuel tank sealant materials and as seals in high-performance military aircraft are examined, and a polyimide system with the appropriate properties is described. The system contains methylene dianiline, 4,4'-diaminostilbene, polyethyleneoxide diamine, and bis(4-(3,4-dicarboxyphenoxyl)phenyl) sulfone dianhydride. Development, preparation, and applications of the polyimide sealant are discussed.

A79-20873 Advanced composite 727 elevator and 737 stabilizer programs G Y Ohgi (Boeing Commercial Airplane Co, Renton, Wash) In Selective application of materials for products and energy, Proceedings of the Twenty third National Symposium and Exhibition, Anaheim, Calif, May 24, 1978

Azusa, Calif, Society for the Advancement of Material and Process Engineering, 1978, p. 1131-1149

Possibilities regarding the use of graphite/epoxy composite structure in commercial aircraft were investigated. The 727 elevator and 737 stabilizer are primarily stiffness designed components to satisfy certain control system and flutter requirements. The graphite/ epoxy components designed to match the stiffness of such components, in general, have strains that are low enough that the chances of encountering strength related problems are minimal. Manufacturing feasibility has been verified by the fabrication of a number of components. Structural integrity has been demonstrated by development tests. A79-20874 Composite structure applications for commercial aircraft D G Smillie (Douglas Aircraft Co, Long Beach, Calif) In Selective application of materials for products and energy, Proceedings of the Twenty third National Symposium and Exhibition, Anaheim, Calif, May 2-4, 1978 Azusa, Calif, Society for the Advancement of Material and Process Engineering, 1978, p. 1150-1168

A description is presented of the technical highlights of three segments of the NASA Aircraft Energy Efficiency (ACEE) composites program The key program decisions are defined with the rationale for their selection A primary objective of the ACEE program is to accelerate the use of advanced composite structures by developing technology and processes for early progressive introduction of composite structures into production commercial transport aircraft. Key steps in accomplishing this objective include the development of low cost design and manufacturing approaches which will produce a cost compentive structure. A variety of advanced composite structural components are to be initiated into commercial airline service. Attention is given to a composite rudder, a composite vertical stabilizer, and the utilization of advanced composites in commercial aircraft wing structures.

A79-20875 Lightning protection techniques for graphite/ epoxy aircraft structures C L Hendricks, S D Schneider (Boeing Commercial Airplane Co., Seattle, Wash.), and G Shumaker (USAF, Flight Dynamics Laboratory, Dayton, Ohio). In Selective application of materials for products and energy, Proceedings of the Twenty-third National Symposium and Exhibition, Anaheim, Calif, May 2-4, 1978 Azusa, Calif, Society for the Advancement of Material and Process Engineering, 1978, p 1169-1180

A number of lightning protection systems were investigated, taking into account manufacturing considerations, environmental exposure, fatigue, protection systems repair considerations, and a proof test on a full-scale wing box section. The three systems which provided the best lightning protection are based on the use of aluminum flame spray, the employment of aluminum flame spray strips, and the utilization of an aluminum wire screen. The tests indicated that lightning damage is greatest for bonded joints, and least for bolted joints. Environmental exposure did not affect the protection, and fatigue did not affect it either. Small specimen testing data can be successfully extrapolated to full scale hardware G R

A79-20876 hub F B Clark and M L White (Kaman Aerospace Corp, Bloomfield, Conn) In Selective application of materials for products and energy, Proceedings of the Twenty third National Symposium and Exhibition, Anaheim, Calif, May 2-4, 1978 Azusa, Calif, Society for the Advancement of

Material and Process Engineering, 1978, p 1181-1189 6 refs

A significantly different hub configuration solves the problem of producing a lightweight, easily manufactured composite hub. The new configuration is called the composite plate hub because it consists essentially of three composite plates which are readily fabricated by conventional manufacturing technology. The upper and lower plates are flat except for local reinforcements while the center, or pan, plate is essentially conical, blending to a horizontal flange at the center and horizontal lugs at the perimeter. The new helicopter rotor hub configuration is well suited to the anisotropic properties of fiber reinforced composites. The composite hub design weighs 24% less than the present titanium hub, and is projected to cost 52% less in production quantities.

A79-20879 Advanced composite fan frame for the Quiet Clean Short-Haul Experimental Engine /QCSEE/ C L Stotler (General Electric Co, Aircraft Engine Group, Evendale, Ohio) In Selective application of materials for products and energy, Proceedings of the Twenty-third National Symposium and Exhibition, Anaheim, Calif, May 2-4, 1978 Azusa, Calif, Society for the Advancement of Material and Process Engineering, 1978, p 1218-1229 7 refs

The design, fabrication and testing of the graphite/epoxy fan frame of the Quiet Clean Short Haul Experimental Engine (QCSEE) are discussed Element testing to verify mechanical properties of the lay-up patterns employed in the frame was followed by subcomponent testing of all critical joint areas and by proof testing of the completed frame Two frames were built and both have been successfully used in ground test engines (Author)

A79-20880 \* # Impact behavior of filament-wound graphite/ epoxy fan blades K J Bowles (NASA, Lewis Research Center, Cleveland, Ohio) Society for the Advancement of Material and Process Engineering, National Symposium and Exhibition, 23rd, Anaheim, Calif, May 2-4, 1978, Paper 18 p

The fabrication and impact tests of graphite/epoxy filament wound fan blades are discussed Blades which were spin tested at tip speeds up to 305 m/sec retained their structural integrity. Two blades were each impacted with a 454 g slice of a 908-g simulated bird at a tip speed of 263 deg and impact angles of 22 deg and 32 deg. The impact tests were recorded with high-speed movie film. The blade which was impacted at 22 deg sustained some root delamination but remained intact. The 32 deg impact separated the blade from the root. No local damage other than leading-edge debonding was observed for either blade. The results of a failure mode analysis are also discussed. (Author)

A79-20884 # Manufacture of ring rolled components for gas turbine engines W Hansen (General Electric Co, Lynn, Mass) and N T Huuskonen (General Electric Co, Cincinnati, Ohio) Society for the Advancement of Material and Process Engineering, National Symposium and Exhibition, 23rd, Anaheim, Calif, May 2-4, 1978, Paper 12 p

The precision ring rolling process (patented in Dec 1976) is a new and cost effective alternative for manufacturing precision rings for gas turbine engines. The paper describes this process, noting several characteristics and capabilities as for example, that the contour can be maintained within 002 of an inch, the rings are expanded to a diametrical tolerance of + or - 010 inch and grain size is controlled by proper selection of annealing temperatures Figures showing cost benefits for several production shapes are presented, indicating that the major cost savings are related to material utilization. Some specific nickel base alloys for which the process is used are mentioned.

A79-20885 Trislander fatigue test progress R J Stowe (Britten-Norman /Bembridge/, Ltd., Bembridge Airport, Isle of Wight, England) *Aerospace* (UK), vol 5, Nov 1978, p 22-24

Fatigue testing of the Trislander aircraft is reviewed, particularly data on the structural design of the wings and fuselage. Fatigue tests on the wing inter-spar box are discussed, noting that no cracks were found after any of the three simulated flight phases (133,300, 165,000, 161,000 flights) of the test specimen, and such tests will continue until cracks are initiated to explore then the propagation rate of the cracks until failure occurs. The investigations to date have shown that the Trislander structure has a good fatigue performance and a remarkable capacity for withstanding major accidents, though the records obtained from fatigue meters installed in the aircraft give a less optimistic picture of the Trislander's potential fatigue life than the generalized data.

A79-20886 Airborne Early Warning Nimrod /Chadwick Memorial Lecture/ T A House (British Aerospace, Manchester, England) and A C Leacy (Marconi Avionics, Ltd, Borehamwood, Herts, England) Aerospace (UK), vol 6, Jan 1979, p 21-26

The Nimrod (AEW) aircraft and its complex mission systems are described, and a brief review of the development and role of the

Airborne Early Warning (AEW) process is presented Attention is given to the structure of Mission System Avionics, consisting of three groups of devices (a) sensors, radar, IFF Interrogator, and ESM passive listening equipment, (b) the communication system, and (c) the data handling system, including the central processor and displays and the mission software. Also mentioned are some of the improvements on the configuration of the aircraft itself such as the sawing-off of the rear fuselage and its replacement with a new structure to ensure that the radome remains clear of the ground, and the accommodation of the ESM aerials in pods fitted to the wing tips to provide for an uninterrupted field of view. A A

A79-21192 # ONERA wind tunnels (Souffleries de l'ONERA) J Morisset *Air et Cosmos*, vol 16, Jan 20, 1979, p 18-21 In French

The new pressurized subsonic wind tunnel at Fauga is described with attention given to calibration, testing of a Mirage 2000 model, and a comparison with the RAE pressurized wind tunnel. This is followed by an examination of the CERT transonic induction wind tunnel. Finally, consideration is given to a data acquisition and processing system developed for the Fauga wind tunnel. B J

A79 21222 \* # Ion chromatographic determination of sulfur in fuels C S Mizisin, D E Kuivinen, and D A Otterson (NASA, Lewis Research Center, Cleveland, Ohio) US Environmental Protection Agency, National Symposium on Ion Chromatographic Analysis of Environmental Pollutants and Other Analogous Compounds, 2nd, Research Triangle Park, N C, Oct 11-13, 1978, Paper 15 p 9 refs

A79-21278 # Projected aircraft systems development W T Hamilton (Boeing Commercial Airplane Co, Renton, Wash) American Astronautical Society, Anniversary Conference, 25th, Houston, Tex, Oct 30-Nov 2, 1978, Paper 78-194 11 p

Aircraft of the 21st century will resemble today's aircraft in that they will rely on wings to provide a high lift-to-drag ratio in cruising flight, thereby minimizing the thrust and fuel requirements. However, in other respects there will be major differences as a result of advances in all of the contributing technologies which will permit dramatic improvements in efficiency, speed, and configurations Subsonic transports will continue to provide an increasing proportion of the world's transport requirements and they will need improved turbofan and turboprop propulsion systems with improved components efficiencies, lower maintenance, lower noise, and compatibility with new fuels. Efficient supersonic transports will come on by the next century for people transport and military actions. They will need high temperature components, variable-cycle engines, high speed combustion, and compatibility with new fuels. Specialized hypersonic aircraft and their engines are seen as the greatest chal-GR lenge to the structural design engineers

A79-21295 \* # NASA thermal barrier coatings - Summary and update F S Stepka (NASA, Lewis Research Center, Turbine Cooling Section, Cleveland, Ohio) US Navy and US Air Force, Workshop on Cooling Problems in Aircraft Gas Turbines, Monterey, Calif, Sept 27, 28, 1978, Paper 22 p 25 refs Project SQUID

The work conducted at the NASA Lewis Research Center to evolve and evaluate a thermal-barrier coating system will be discussed A durable, two-layer, plasma-sprayed coating consisting of a ceramic layer over a metallic layer was developed that has the potential of insulating hot engine parts and thereby reducing metal temperatures and coolant flow requirements and/or permitting use of less costly and complex cooling configurations and materials. The paper summarizes the results of analytical and experimental investigations of the coatings on flat metal specimens, turbine vanes and blades, and combustor liners Discussed are results of investigations to determine coating adherence and durability, coating thermal, strength and fatigue properties, and chemical reactions of the coating with oxides and sulfates Also presented are the effect of the coating on aerodynamic performance of a turbine vane, measured vane and combustor liner temperatures with and without the coating, and predicted turbine metal temperatures and coolant flow reducing, and potentially possible with the coating included also are summaries of some current research related to the coating and potential applica tions for the coating (Author)

A79-21296 \* # The NASA high pressure facility and turbine test rig F S Stepka (NASA, Lewis Research Center, Turbine Cooling Section, Cleveland, Ohio) US Navy and US Air Force, Workshop on Cooling Problems in Aircraft Gas Turbines, Monterey, Calif, Sept 27, 28, 1978, Paper 16 p Project SQUID

NASA Lewis Research Center is presently constructing a test facility for developing turbine-cooling and combustor technology for future-generation a.rcraft gas-turbine engines Prototype engine hardware will be investigated in this facility at gas-stream conditions up to 2480 K average turbine inlet temperature and 4.14 million N/sq m turbine inlet pressure. The facility will have the unique features of fully automated control and data acquisition through the use of an integrated system of minicomputers and programmable controllers, which will result in more effective use of operating time and operators and will provide a built-in self protection safety system. The facility, turbine rig, and turbine-cooling test program are described. (Author)

A79-21347 \* Hydrogen enrichment for low-emission jet combustion R M Clayton (California Institute of Technology, Jet Propulsion Laboratory, Pasadena, Calif ) In Evaporation combustion of fuels Washington, D C , American Chemical Society (Advances in Chemistry Series, No 166), 1978, p 267-286 19 refs Contract No NAS7 100

Simultaneous gaseous pollutant emission indexes (g pollutant/kg tuel) for a research combustor with inlet air at 120,900 N/sq m (11 9 atm) pressure and 727 K (849 F) temperature are as low as 1 0 for NOx and CO and 0 5 for unburned HC Emissions data are presented for hydrogen/jet fuel (JP 5) mixes and for jet fuel only for premixed equivalence ratios from lean blowout to 0 65 Minimized emissions were achieved at an equivalence ratio of 0 38 using 10-12 mass percent hydrogen in the total fuel to depress the lean blowout limit They were not achievable with jet fuel alone because of the onset of lean blowout at an equivalence ratio too high to reduce the NOx emission sufficiently (Author)

A79-21350 Strategic satellite communications come of age J H Gruetzmacher (USAF, Space and Missile Systems Organiza tion, Los Angeles Air Force Station, Calif ) Satellite Communications, vol 3, Jan 1979, p 18 21

The Afsatcom (Air Force Satellite Communications) system is described, discussing the smooth transition from Afsatcom I, with initial operational capability attained in Spring of 1979, to SSS (Strategic Satellite System) or Afsatcom II in the late 1980's The Afsatcom system is designed to direct the Single Integrated Operations Plan (SIOP) forces, composed of U.S. Air Force bombers, ICBMs, ALCMs, and the U.S. Navy SLBMs, and will be used in theater strike operations, including an array of U.S. Army weapon systems and the U.S. Air Force GLCMs. Afsatcom I consists of UHF Transponders on several DOD satellites, with global coverage on SDS and Fitsatcom system satellites provided by Afsatcom narrowband communication packages (twelve 5 kHz channels) SSS is projected to improve the satellite's resistance to jamming and physical attack, and provide end-to-end encryption for all communications links. The smooth transition from Afsatcom I to SSS will be effected through the integration of a dual function command post terminal AA

A79-21417 Determination of the wave drag of an airfoil in a transonic flow by shear interferometry V D Bokser, V B Dmitrieva, L B Nevskii, and Ia M Serebriiskii (Tsentral'nyi Aerogidrodinamicheskii Institut, Moscow, USSR) (TsAGI, Uchenye Zapiski, vol 6, no 1, 1975, p 103 107) Fluid Mechanics Soviet Research, vol 6, Nov -Dec 1977, p 1-6 6 refs Translation

The wave drag of an airfoil profile in viscous near sonic flow (free stream M of about 0 8 0 9) was measured interferometrically in a wind tunnel. The combination of interferometry with the theory of wave drag and a weighting method allows for a quantitative evaluation of the relative contributions of wave and vortex drag to the increment of profile drag in cases of supercritical flow B J

A79-21418 Effect of the entropy layer on the hypersonic flow around aerodynamic control surfaces V la Neiland and L A Sokolov (Tsentral'nyi Aerogidrodinamicheskii Institut, Moscow, USSR) (*TsAGI, Uchenye Zapiski,* vol 6, no 1, 1975, p 89-92) *Fluid Mechanics Soviet Research*, vol 6, Nov Dec 1977, p 7 11 Translation

A simple method is presented for calculating pressure distribution on an inclined control surface in the case when the presence of an entropy layer does not allow use of formulas that relate the value of pressure to inclination of the surface. It is assumed that the Reynolds number, the temperature factor, the state of the boundary layer, etc., are such that the effects of viscosity and separation can be neglected. It is shown that pressure drop (induced by deflection of the control surface) with growth of the entropy layer, 'spreads over' a certain length, which can lead to reversal of the separation. B J

A79-21420 The flow at the inlet and in the throat region of a plane supersonic air intake I S Simonov and S A Stefanov (Tsentral'nyi Aerogidrodinamicheskii Institut, Moscow, USSR) (TsAGI, Uchenye Zapiskii, vol 6, no 1, 1975, p 38 47) Fluid Mechanics - Soviet Research, vol 6, Nov Dec 1977, p 82 91 Translation

In a study of flow in the inlet and throat regions of a planar supersonic air intake, data are obtained on shock wave patterns, discharge coefficients, the shape of the throttle characteristic and pressure distributions. It is suggested that the ratio of static pressures in throat and in the inlet plane be used as the criterion of intake startup. It is shown that in the Mach number range less than about 17 18 at the presurge point of the throttle characteristic, flow in the intake channel is subsonic. At Mach numbers greater than 18, there are regions of supersonic flow even at the presurge point of the throttle characteristic. B J

A79-21421 Distribution of the intermittency factor along the transition region between laminar and turbulent boundary-layers V M Filippov (Tsentral'nyi Aerogidrodinamicheskii Institut, Mos cow, USSR) (TseAGI, Uchenye Zapiski, vol 7, no 2, 1976, p 52-57) Fluid Mechanics - Soviet Research, vol 6, Nov -Dec 1977, p 109-114 10 refs Translation

A79-21466 # Aircraft dropwindsonde system J H Smalley (National Center for Atmospheric Research, Boulder, Colo) Atmospheric Technology, Winter 1978-1979, p 24-28 6 refs

The NCAR dropwindsonde system and some of its applications are described Design and recent design improvements are considered. The system provides a hard copy of real-time computation of pressure, temperature, relative humidity, and zonal winds at one minute intervals. Additionally, the results plus all raw data are formatted and stored on magnetic tape cassettes. Use of drop-windsondes in GATE, Monex, and the Global Weather Experiment is discussed.

A79-21475 # A low-frequency aeroelastic element method and its application to the harmonic gust response analysis of a flexible airplane H U Mai (Hetsinki University of Technology, Esbo, Finland) Acta Polytechnica Scandinavica, Mechanical Engineering Series, no 74, 1978, 46 p 35 refs Research sponsored by the Academy of Finland

An aeroelastic element method for calculating the harmonic gust response of a flexible airplane has been developed. The unsteady aerodynamic influence coefficients are calculated using the lowfrequency vortex panel method, otherwise the method is not restricted to low frequencies. The state of motion is given in terms of free-body normal modes and rigid-body modes. The method was programmed on a UNIVAC 1108 computer and applied to harmonic gust response calculations of a swept-wing bomber and a high performance glider. In the case of the bomber, the accuracy was found to be good up to the highest reduced frequency considered (0 343), except between the short-period frequency and the first wing bending mode resonance frequency. In this frequency range, the response amplitudes are a little too high due to a slight overstimation of the short-period frequency. This inaccuracy can probably be removed by including body and nacelle effects in the calculation (Author)

A79-21520 \* # Lifting-line theory of oblique wings in transonic flows H K Cheng and S Y Meng (Southern California, University, Los Angeles, Calif) AIAA Journal, vol 17, Jan 1979, p 121 124 14 refs Contracts No N00014-75-C 0520, No NCR 730-501, No NCA2-OR-730-601

Three-dimensional corrections to the nonlinear mixed flow admitted by a high-aspect-ratio swept wing of practical interest are analyzed by solving a perturbation problem and matching its solution to that of an outer flow. The latter is identified with a linear solution involving a lifting line, but the centerline of the planform is not required to be straight and unyawed. The existence of a similarity in the three-dimensional flow structure for a certain oblique-wing geometry is demonstrated, along with a solution to the reduced problem in a high-subcritical case.

A79-21521 # A calculation of rotor impedance for hovering articulated-rotor helicopters K Kato (Tokyo, University, Tokyo, Japan) and T Yamane *Journal of Aircraft*, vol 16, Jan 1979, p 15-22 11 refs

A procedure is presented to calculate the loads transferred from an articulated rotor to the fuselage when the rotor hub is forced to oscillate sinusoidally in hover. The blade is considered as a rotating elastic beam and the inertial load expressions are given for the case where the hub is in motion. Basic assumptions include (1) quasisteady aerodynamic loads, (2) integration with strip theory, and (3) neglect of the effects of preceding and returning wakes. Sample calculations reveal the manner in which the typical articulated rotor impedances are influenced by blade elastic deformations, inertial loads, aerodynamic loads, and hub frequencies. (Author)

A79-21523 # Improved wave drag predictions using modi fied linear theory R T Stancil (Vought Corp , Dallas, Tex ) *Journal* of Aircraft, vol 16, 1979, p 41 46

The combined effect of two simple modifications to supersonic linear theory has resulted in significantly improved local pressure and drag predictions. The two modifications are (1) use of the exact boundary condition, and (2) use of the local (perturbed) Mach number to calculate beta = square root of Mach number squared 1 Comparisons with exact theory and test data are shown for two-dimensional ramps, aircraft wings, cones, and other axisymmetric bodies. The modified linear theory agrees with the exact theory and test data much better than ordinary linear theory, particularly for the larger slopes and nonslender cases. Also, the modified theory predicts only finite perturbation velocities and eliminates the unrealistic peak drags at sonic edge conditions predicted by ordinary linear theory and slender-body theory Computational aspects are discussed. Because of the good correlations obtained for both planar and axisymmetric cases, the method is now being developed for complete aircraft configuration calculations (Author)

A79-21524 # Overtest results for the 7 3 m /24-ft/ diameter hybrid Kevlar-29/nylon ribbon parachute W B Pepper (Sandia Laboratories, Albuquerque, N Mex.) Journal of Aircraft, vol 16, Jan 1979, p 47 50 5 refs Research supported by the US Department of Energy

The design of a 7.3-m diam hybrid Kevlar 29/nylon ribbon parachute is presented. The results of six Nike rocket-boosted overtests of the parachute are discussed. Four tests were successful with the parachute being deployed unreefed from the 345 kg test vehicle in free flight at a Mach number of about 1.5 and a dynamic pressure of about 1.25 kN/sq m A peak deceleration of 240 g was measured. The use of Kevlar 29 in construction of the parachute has resulted in 2.25 times the drag area of a 5.2 m-diam all-nylon ribbon parachute with the same pack weight and volume. (Author)

A79 21525 \* ; Ground effects on USB configurations C E Lan (Kansas, University, Lawrence, Kan ) *Journal of Aircraft* vol 16, Jan 1979, p 62 64 12 refs Grant No NsG-1139

Recent investigations of ground effects on aerodynamic characteristics have been stimulated by the interest in powered lift STOL airplanes. The ground effects on upper surface blowing (USB) configurations may involve change in both the circulation forces and the jet reaction forces. In this note, a theoretical method is proposed for predicting these effects. It is shown that the predicted results agree well with available experimental data. In particular, the wing alone method is shown to be incapable of predicting the ground effects of USB configurations. S D

A79-21595 # Coaxial flow noise - Isothermal flow (Shum soosnykh strui - Izotermicheskie strui) V M Kuznetsov and A G Munin Akusticheskii Zhurnal, vol 24, Nov Dec 1978, p 878-886 10 refs In Russian

The paper presents a procedure for calculating coaxial flow noise from examination of the three basic regions of sound emission Formulas are obtained for calculating the acoustic output for annular flows and coaxial flows for various conditions of flow velocity along the inner and outer surface Observed and calculated profiles are compared ML

A79-21634 Computer calculation of aerodynamic characteristics of aircraft at supersonic velocities S A Popytalov and V V Samsonov (Akademiia Nauk SSSR, Izvestiia, Mekhanika Zhidkosti i Gaza, May June 1978, p 96 102 ) Fluid Dynamics, vol 13, no 3, Dec 1978, p 415 421 Translation

In the method proposed for computing the aerodynamic characteristics of complex three dimensional designs, the perturbed pressure is the basic unknown function. Using this method, the solution is obtained for the entire flight vehicle, making allowance for the influence of the thickness of the elements on the aerodynamic characteristics. With this method, the accuracy of the computations is improved by eliminating the need for numerical differentiation.

A79-21635 Influence of the transverse curvature of the lower surface on the conical supersonic flow field on a delta vehicle A P Kosykh and A N Minailos (*Akademiia Nauk SSSR, Izvestiia*, *Mekhanika Zhidkosti i Gaza*, May June 1978, p 103-110) *Fluid Dynamics*, vol 13, no 3, Dec 1978, p 421 427 13 refs Translation

In the present paper, the inviscid flow past a delta wing, whose lower surface is formed as a circular cone and is an elliptical segment in cross section, is calculated in a nonlinear formulation. The analysis reveals a flow regime characterized by two separation lines and three spreading lines at the lower surface. The conditions for laminar-turbulent transitions are determined for the surface under consideration VP

A79-21725 Bibliography on the fatigue of materials, components and structures Volume 2 - 1951-1960 J Y Mann (Department of Supply, Aeronautical Research Laboratories, Melbourne, Australia) Oxford, Pergamon Press, Ltd , 1978 498 p 5902 refs \$75

This volume provides a comprehensive bibliography covering all aspects of the behavior and performance of materials, components, and structures under fatigue load conditions. The 5903 literature references listed have been extracted from over 1000 publication sources originating in 30 countries and covering 10 years of research and development. Detailed subject and author indexes supplement the bibliography. F G M

A79-21800 Applied ECM Volume 1 L B Van Brunt Dunn Loring, Va, EW Engineering, Inc, 1978 1001 p 65 refs \$39 95

This book deals with electronic countermeasures (ECM), electronic counter-countermeasures (ECCM), and related areas of tactical radar-controlled weapons systems. Unclassified information about the ECM and ECCM aspects of tactical microwave radar-controlled weapons systems is provided, with emphasis on fundamentals and concepts, the theory of ECM and ECCM, and generic problems and their solutions A glossary of ECM and ECCM language and technology is given, fundamentals of ECM are outlined, and an encyclopedia of ECM tactics and techniques is presented. Specific topics include ECM definitions and equations, ECM output systems, active ECM system signal-processing principles, active ECM system technology, passive ECM, reduction or variation of radar observation of targets, general jamming considerations, and electronic support measure considerations. The encyclopedia describes a multitude of unclassified ECM tactics and techniques that can be used against missiles or their detection, acquisition, tracking, and guidance subsystems FGM

A79-21914 Response and other characteristics of a flat bladed, dual pitch propeller anemometer V R Turner (Department of the Environment, Atmospheric Environment Service, Toronto, Canada) In Symposium on Meteorological Observations and Instrumentation, 4th, Denver, Colo, April 10-14, 1978, Preprints

Boston, Mass, American Meteorological Society, 1978, p 77-82

Propeller anemometers, when used in orthogonal pairs, can provide the vector components of wind speed and direction. A four bladed propeller anemometer, described by Champ (1972), is considered. The results are reported of further wind tunnel tests on this anemometer and a similar anemometer fabricated with glass-epoxy blades, looking specifically at the cosine response, calibration, turning factor, response length, and expected errors. The significance of the obtained data is evaluated. The nonlinearity of calibration of the glass epoxy propeller, which is observed at higher wind speeds for yaw angles greater than 15 deg, is believed to be caused by gradual flexing of the propeller blades under the increasing force of the wind as wind speed increases. G R

A79-21915 An omnidirectional, tilt insensitive, wind speed threshold detector A J Bedard, Jr (NOAA, Wave Propagation Laboratory, Boulder, Colo) and T T Fujita (Chicago, University, Chicago, III) in Symposium on Meteorological Observations and Instrumentation, 4th, Denver, Colo, April 10-14, 1978, Preprints Boston, Mass, American Meteorological Society, 1978, p 83-86 12 refs

The considered relatively simple wind speed threshold detector was designed in connection with requirements to develop surface sensors which could be used in the prevention of wind-shear related accidents at airports. It is pointed out that the detector indicates wind speed and not wind direction. Although in some instances wind vector information is necessary at a point, there is evidence that the most dangerous density currents will produce significant wind speed surges. A simple wind-speed sensor can, therefore, be used for the detection of thunderstorm gust fronts. A variety of other uses considered for the sensor are related to down-slope wind studies, wind caution signs for roads and bridges, aspects of wind machine protection, and site surveys  $${\rm G}\ R$$ 

A79-21919 gust-front detection Bedard, Jr and W H Hooke (NOAA, Wave Propagation Laboratory, Boulder, Colo ) In Symposium on Meteorological Observations and Instrumentation, 4th, Denver, Colo , April 10 14, 1978, Preprints Boston, Mass , American Meteorological Society,

1978, p 115-124 17 refs Research supported by the Federal Aviation Administration

Seven high-wind events monitored by the Dulles Airport gust-front detection system are examined. The detection system consists of two major elements - a hybrid acoustic-microwave radar system for providing a detailed height profile of the wind directly above the sensor, and a dense surface array of pressure jump detectors for detecting the development and motion of the more localized features. Advantages and disadvantages of the use of anemometers for gust-flow detection of thunderstorm outflows and of the use of pressure jump detectors for detection of thunderstorm outflow are described. Procedures for optimizing the configuration and density of airport warning arrays are considered.

A79-21920 AV-AWOS and AUTOB - An update J T Bradley, M Lefkowitz, and W Read (NOAA, National Weather Service, Sterling, Va) In Symposium on Meteorological Observations and Instrumentation, 4th, Denver, Colo, April 10-14, 1978, Preprints Boston, Mass, American Meteorological Society, 1978, p 125 130

Post-1976 test results and operational experience with two automated systems for observation of clouds and visibility are reported, and the planning of an operational test of AV-AWOS, one of the systems, is described One system, AUTOB (AUTomated OBservations) uses one ceilometer, one visibility sensor, and limited processing AV-AWOS (AViation Automated Weather Observation System) is intended primarily for airport terminals and uses three ceilometers and three visibility sensors. The studies indicate good agreement between continuously updated automated observations and the subjective judgment of a human observer.

A79-21960 Cloud physics observations inside hailstorms with an armored aircraft data system G N Johnson, J H Killinger, D J Musil, and P L Smith, Jr (South Dakota School of Mines and Technology, Rapid City, S Dak) In Symposium on Meteorological Observations and Instrumentation, 4th, Denver, Colo, April 10-14, 1978, Preprints Boston, Mass, American Meteorological Society, 1978, p 351-356 NSF Grant No C-760

The armored T-28 hail research aircraft was developed as the result of a project which had been initiated to develop a research vehicle capable of flying through hailstorms. The aircraft was to be used to gather meteorological data from the interior regions of such storms, which could lead to a clearer understanding of hail formation and possible hail suppression mechanisms. The modifications required to the standard T-28 included armoring all leading edges, strengthening wing and tail structures, and installing a larger engine and stronger propeller. A description is presented of the instruments carried aboard the T-28, taking into account the measurement of state variables, aircraft navigation and performance variables, and hydrometeor sensors. Attention is also given to the operational procedures, the data recording system, and the different types of data.

A79-21963 A modular approach to airborne research instrumentation C E Beck (National Center for Atmospheric Research, Boulder, Colo) In Symposium on Meteorological Observa tions and Instrumentation, 4th, Denver, Colo, April 10-14, 1978, Preprints Boston, Mass, American Meteorological Society, 1978, p 377-381

Most commercially available equipment has not been designed for the specific problems encountered on aircraft. The use of such equipment normally requires modifications to make it useable in the aircraft environment. An obvious step to accomplish the savings of space, weight, and power for electronic equipment to be installed on light aircraft is to design special equipment for the specific installa tion. The decision to take this step is not so great when consideration is given to the expense of buying the equipment and then making it fit the job A major advantage of in-house design is that the end product need only meet the specifications of the user The advantages of a modular approach are in this connection discussed, taking into account aspects of module design, module construction, flexibility, and serviceability. The involved principles are illustrated with the aid of examples involving modules which have been constructed by NCAR and been used in the light twin engine aircraft GR

A79-21964 A new airborne data system for atmospheric research R B Friesen and R Brown (National Center for Atmospheric Research, Boulder, Colo ) In Symposium on Meteorological Observations and Instrumentation, 4th, Denver, Colo , April 10-14, 1978, Preprints Boston, Mass , American Meteorological Society, 1978, p 382-384

A fourth generation Airborne Research Instrumentation System (ARIS IV) has been designed and developed for use on three smaller aircraft. The purpose of the onboard data acquisition system is to record on magnetic tape the output of various instruments, while simultaneously computing and displaying in real time selected meteorological parameters. The need for a new generation data system for the aircraft became urgent as the shortcomings of the previous system, ARIS III, increased due to the proliferation of digital instrumentation and the demands for larger complements of instrumentation to meet the requirements of more complex projects ARIS IV consists of a computer, display devices, magnetic tape drive, digital/analog subsystem, and specialized instrumentation interfaces A general analog/digital input subsystem was designed to handle 39 analog channels and 24 digital channels. The majority of the ARIS IV software was written in standard FORTRAN IV with assembly language used only for the device interface handlers. The ARIS IV is flexible enough to provide support for airborne research in most areas of the atmospheric sciences G R

A79-21965 Microprocessor control of aircraft DME P K Govind (National Center for Atmospheric Research, Boulder, Colo ) In Symposium on Meteorological Observations and Instrumentation, 4th, Denver, Colo , April 10-14, 1978, Preprints Boston, Mass , American Meteorological Society, 1978, p 385-390 7

refs

Distance Measuring Equipment (DME) standardized by the International Civil Aviation Organization is a pulse-ranging, line-of-sight system used for aircraft navigation. The system includes an airborne Receive/Transmit (RT) unit, a ground transponder, and an indicator aboard the aircraft which reads the distance between the aircraft and the ground transponder. With the exception of the NASA system, the cost and complexity of the multi-DME systems is beyond the reach of most general aviation applications. A description is presented of a cost effective design of a self scanning multi-DME system that employs a microprocessor to tune a single airborne DME to a multiple set of ground stations. The advantages of a microprocessor controlled DME are related to the ease of interfacing with aircraft digital data acquisition systems to record data, the availability of off-the-shelf programmable hardware, and the capability of software controlled system expansion GR.

A79-21967 Sodar and aircraft measurements of turbulence parameters within cooling tower plumes R L Coulter and K H Underwood (Pennsylvania State University, University Park, Pa) In Symposium on Meteorological Observations and Instrumentation, 4th, Denver, Colo, April 10-14, 1978, Preprints

Boston, Mass, American Meteorological Society, 1978, p 396-401 10 refs Contract No E(11-1)-2463 A79-21968 Simultaneous measurements of turbulence in the lower atmosphere using sodar and aircraft D W Thomson, R L Coulter, and Z Warhaft (Pennsylvania State University, University Park, Pa) In Symposium on Meteorological Observations and Instrumentation, 4th, Denver, Colo, April 10-14, 1978, Preprints Boston, Mass, American Meteorological Society,

1978, p 402 409 20 refs US Environmental Protection Agency Grant No R 800397, Contract No E(11-1) 2463

Only recently has substantial effort been devoted to developing the science of quantitative sodar measurements of turbulence. The employed procedure involves the use of calibrated monostatic and bistatic sodars for observations of temperature and velocity fluctua tion variance, and turbulent energy dissipation and temperature variance destruction rates A description is presented of the results of such measurements. In addition to the calibrated Doppler sodar, simultaneous measurements of atmospheric turbulence were made using a research aircraft in the region probed by the sodar. The reported high frequency turbulence measurements made it possible to evaluate both velocity and temperature spectra extending to wave numbers within the dissipation range. The quality of the resulting spectra clearly validate use of the scattering theory based on application of the -5/3 inertial subrange law. G R

A79-21971 Research aircraft and their capabilities C B Emmanuel (NOAA, Research Facilities Center, Miami, Fla.) In Symposium on Meteorological Observations and Instrumentation, 4th, Denver, Colo., April 10-14, 1978, Preprints

Boston, Mass, American Meteorological Society, 1978, p 422 425 An aircraft provides an excellent research platform for the in-situ measurement of atmospheric parameters. The Research Facilities Center of the National Oceanic and Atmospheric Administration operates currently three optimally instrumented aircraft for the conduction of a variety of investigations. The aircraft include one WC 130B Hercules and two WP-3D Orions The aircraft can operate effectively from sea-level to about 30,000 ft, lotter at speeds between 180 and 220 knots, cruise at 325 knots and attain dash speeds in excess of 400 knots. In their present configuration, the aircraft support a multitude of sophisticated research systems capable of measuring a wide range of atmospheric and oceanic parameters. In addition to the full array of meteorological and cloud physics instrumentation, the aircraft carry radar systems, considered to be the world's most advanced, for severe weather research GR

A79-21972 A small aircraft gust-probe system for studies of boundary layer convection and transport R O Gilmer, R E McGavin, and R F Reinking (NOAA, Boundary Layer Dynamics Group, Boulder, Colo ) In Symposium on Meteorological Observations and Instrumentation, 4th, Denver, Colo , April 10-14, 1978, Preprints Boston, Mass , American Meteorological Society, 1978, p 426-432 13 refs

The use of large multiengine aircraft for simpler or relatively local experiments is impractical. For such investigations, small aircraft are most cost-effective and mobile, and they may readily be equipped with only the limited instrumentation required for the specific experiment. An airborne gust probe system for measuring atmospheric eddy motions and corresponding fluxes of sensible heat, water vapor or latent heat, and momentum has been redesigned for use on a small aircraft. The sensors for the small aircraft system include a gust probe to measure the fluctuations in the threedimensional wind, a refractometer to measure fluctuations in humidity, a small thermister to measure fluctuations in temperature, and a variety of pressure transducers, accelerometers, and gyros to correct for aircraft motion. In all, 15 parameters must be measured and recorded. The system is useful in accurately measuring the intensity and scales of turbulent mixing and associated diffusion and transports GR

A79-21973 The status of air motion measurements on NCAR aircraft D H Lenschow, C A Cullian, R B Friesen, and E N Brown (National Center for Atmospheric Research, Boulder, Colo) In Symposium on Meteorological Observations and Instrumentation, 4th, Denver, Colo , April 10-14, 1978, Preprints

Boston, Mass, American Meteorological Society, 1978, p 433-438 7 refs

The National Center for Atmospheric Research (NCAR) operates currently four aircraft equipped with inertial navigation systems (INS) and gust probes for air motion measurements. These aircraft can be instrumented to measure both mean horizontal wind and turbulent fluctuations of the three air velocity components. These components are obtained by subtracting the velocity of the aircraft with respect to the earth measured by the INS from the velocity of the air with respect to the aircraft measured by the gust probe sensors. Since the gust probe measures in the aircraft frame of reference, these measurements are converted to the earth's frame of reference by using the three aircraft attitude angles measured by the INS. Attention is given to the gust probe sensors, INS measurements, the performance of the instrumentation, and future improvements.

A79-21974 The Cessna-207 aircraft turbulence and temperature measuring system M Gamo, S Yamamoto, and O Yokoyama (Ministry of International Trade and Industry, National Research Institute for Pollution and Resources, Tokyo, Japan) In Symposium on Meteorological Observations and Instrumentation, 4th, Denver, Colo April 10-14, 1978, Preprints

Boston, Mass , American Meteorological Society, 1978, p 439, 440 6 refs

The considered measuring system is used for the conduction of studies which have the objective to clarify the structure of the free or forced convective atmospheric boundary layer above flat terrain. The characteristics of the internal boundary layer which develops around the coastal area are also studied. Three-dimensional wind fluctuations are measured with the aid of a hot-wire anemometer, a sonic anemometer thermometer (SAT), and a horizontal vane Mean temperature and humidity are measured by a thermister psychrometer, temperature fluctuations by a thermocouple thermometer and a SAT, and surface temperature by an infrared thermometer. Wing and temperature sensors are mounted on booms supported by the wing struts The aircraft motion is detected by means of an inertial platform Attention is given to the correction of vertical velocity fluctuations data, the correction of temperature fluctuation data, the calculation of the energy dissipation, and the computation of turbulent heat flux GR

A/9-21989 \* An aircraft compatible laser induced fluorescence system - In situ and remote measurements of trace gases D D Davis and D Philen (Georgia Institute of Technology, Atlanta, Ga) In Symposium on Meteorological Observations and Instrumentation, 4th, Denver, Colo, April 10-14, 1978, Preprints

Boston, Mass, American Meteorological Society, 1978, p 518-523 Research supported by the Electric Power Research Institute, NSF Grant No ATM-76-81487, Grant No NsG-1075

The laser-induced fluorescence technique for obtaining direct measurements of atmospheric OH and other gases is described A narrow-band UV laser is tuned to one or more of the electronic absorption bands of a specified molecule so as to cause fluorescence from a bonding excited electronic state. The monitored wavelength is longer than the laser wavelength. Equipment, specifics for OH detect tion, data processing, and interference are discussed, and application of the technique to the detection of NO, SO2, and CH2O is con sidered ML

A79-21991 A comparison of temperatures and winds reported by the Concorde SST with data obtained from rawinsonde and satellite R M McInturff (NOAA, National Meteorological Center, Washington, D C ) In Symposium on Meteorological Observa tions and Instrumentation, 4th, Denver, Colo , April 10-14, 1978, Preprints Boston, Mass , American Meteorologic cal Society, 1978, p 532-534

A preliminary evaluation of the aircraft integrated data system (AIDS) data for the lower stratosphere is presented. The evaluation is considered with reference to the possible role of the AIDS data in meteorological operations and in the research program to be undertaken in connection with FGGE the Global Weather Experiment Data for temperature and winds are examined, and it is found that sets of AIDS temperatures obtained from Concorde flights are internally consistent, and that good agreement is found between these AIDS data and radiosonde reports ML

A79-21992 Analysis of air motion measurements from aircraft A Vaziri and J W Telford (Nevada, University, Reno, Nev.) In Symposium on Meteorological Observations and Instrumentation, 4th, Denver, Colo., April 10-14, 1978, Preprints

Boston, Mass, American Meteorological Society, 1978, p 535 541 Data processing techniques used with a certain system which provides air motion measurements from aircraft are considered. The Desert Research Institute system interfaces with LN15D inertial navigation system, and the reported data were obtained by Buffalo aircraft flights in 1969 1972. The measuring system, data unpacking, and airmotion calibration are described. It is suggested that the data processing techniques permit airmotion measurement with an accuracy of about 0.3 m/s. Attention is directed to the extreme sensitivity of the derived winds to changes in sensor calibrations and zero offsets. The inertial platform error is characterized. M.L.

A79-21994 Design of a flexible aircraft data acquisition system M J Merritt (Meteorology Research, Inc., Altadena, Calif.) In Symposium on Meteorological Observations and Instrumentation, 4th, Denver, Colo., April 10-14, 1978, Preprints

Boston, Mass, American Meteorological Society, 1978, p 547 555 The use of a commercial microprocessor in an aircraft flexible data acquisition system is discussed. Advantages of this microprocessor in comparison with other commercial microprocessors are considered. The data system structure and characteristics are described, problems discovered during field experience are considered, and some comments concerning system fabrication are presented. M L

A79 21997 An alternative approach to the high aspect ratio wing with jet flap by matched asymptotic expansions T Kida and Y Miyai (Osaka Prefecture, University, Sakai, Japan) Aeronauti cal Quarterly, vol 29, Nov 1978, p 227 250 13 refs

An alternative method is described for solving the problem of a three dimensional jet-flapped wing with a high aspect ratio. This method is similar to the lifting-line theory of Kerney (1971) or Tokuda (1971), but differs in that the method of matched asymptotic expansions is applied to an integral equation, derived from the lifting surface theory, rather than a partial differential equation. The advantage of the present method over those used previously is that the necessary outer solutions are obtained directly, it is not necessary to rely upon physical insight or considerable ingenuity. The final results are different from those obtained by the previous authors, it is shown that the present result is correct, by noting some errors in the earlier theories.

A79-21998 A surface source and vorticity panel method J A H Petrie (British Aerospace, Aerodynamics Dept, Kingston-Brough, Bucks, Leeds University, Leeds, England) Aeronautical Quarterly, vol 29, Nov 1978, p 251 269 14 refs

A panel method for solving potential flow problems of arbitrary geometry is presented. It is very easy to apply and should be very quick to run. Unlike most other panel methods this one does not require a specification of the vorticity distribution in advance, but obtains it as part of the solution. The method is applied to three test cases chosen for their difficult and varied nature. (Author)

A79-21999 Some low speed experimental results on the effects of swirl and velocity distribution on an axi-symmetric jet A D Young and K N Rao (Queen Mary College, London, England) Aeronautical Quarterly, vol 29, Nov 1978, p 270-284 5 refs

The flows resulting from a number of different methods for producing swirl in an axi symmetric jet have been investigated. These

methods include upstream vanes, tangential injection, a twisted plastic sheet and rotation of part of the jet pipe. Tests were also made with the first two types of swirl device in association with a radial distribution of axial velocity in the jet which had a minimum on the axis produced by a suitably graded wire grid or web inserted in the jet pipe. The measurements covered the mean (axial and swirl) velocity distributions as well as the main turbulence quantities at various stations downstream of the jet exit. It was found that the swirl considerably enhanced the rate of growth of the mixing region as previous workers have shown, but there was a significant reduction of this enhancement when the axial velocity increased from the stability of curved turbulent shear flows. (Author)

A79-22000 Hypersonic flow over conical wing-body com binations R Hillier (Imperial College of Science and Technology, London, England) Aeronautical Quarterly, vol 29, Nov 1978, p 285-304 13 refs

This paper shows how thin shock layer theory may be applied to wing-body combinations and also to yawed wings of caret and diamond section. The common feature of these cases is the interaction of the crossflow with the body slope discontinuity and the manner in which the resulting disturbances propagate through the shock layer. Practical computation of surface pressures is straightfor ward and comparison with experiment appears to be fairly good for the limited results available. (Author)

A79-22161 Naval Air Development Center's unique environmental test facilities N Tait (U.S. Naval Material Command, Naval Air Development Center, Warminster, Pa.) Journal of Environmental Sciences, vol. 22, Jan -Feb. 1979, p. 13-16

Five environmental test facilities at the Naval Air Development Center in Warminster, Pennsylvania are described. The five facilities are a full-scale aircraft structural test facility, an open water facility, and ejection seat tower (man-rated), a vertical drop tower (manrated), and a dynamic flight simulator (man-rated). Structures, functions, and capabilities of the facilities are discussed. M.L.

A79-22162 Quantification of the storage logistics thermal environment. H C Schafer (U S Naval Weapons Center, China Lake, Calif) Journal of Environmental Sciences, vol 22, Jan - Feb 1979, p 28-32 26 refs

Environmental criteria determination is discussed with reference to the 'real life' of military materiel exposed to thermal conditions typical of any given part of the world While data for extreme exposure locations have been obtained, fewer data are available for temperate zones, the lack of these data biases 'worldwide probable chance of occurrence' displays toward the extreme Processing the vast quantity of field-measured thermal data is simplified by noting that nature tends toward moderation even in the more extreme climatic zones of the earth. The necessity for being precise as to the specific environment encountered by a given kind of materiel is stressed, and skin temperature probability information for different forms of transport and storage is presented. Procedures for interpreting the information are considered.

A79-22324 The Sunship G Khoury (Imperial College of Science and Technology, London, England) and E Mowforth (Surrey, University, Guildford, England) Sunworld, vol 2, Nov 1978, p 92-94

Development of a solar-powered airship Sunship - is proposed for moving substantial payloads in areas where there is sufficient solar-energy intake. It is suggested that an airship with a conventional configuration and with an array of solar cells over the greater part of its skin area would be capable of carrying a working load of 3 to 5 tons. Geographic range of potential operation, present and future solar cell costs, and hull structure are considered ML A79 22327 # Experimental study on flow in a supersonic centrifugal impeller Y Senoo, H Hayami, Y Kinoshita (Kyushu University, Fukuoka, Japan), and H Yamasaki (American Society of Mechanical Engineers, Gas Turbine Conference, London, England, Apr 9-13, 1978, Paper 78-GT-2) ASME, Transactions, Journal of Engineering for Power, vol 101, Jan 1979, p 32 39, Discussion, p 39, 40, Authors' Closure, p 40, 41 14 refs

An impeller of a supersonic centrifugal compressor was tested in a casing without a diffuser so that the flow range was not limited by the diffuser Regarding the impeller, emphasis was placed on critical conditions such as inducer stall and surge Experimental data were examined based on a one-dimensional analysis and a quasi-threedimensional analysis. Futhermore, the variation of shroud pressure with respect to time at many locations was utilized to guess the details of flow behavior between impeller blades near the shroud, and the contour of isobars was compared with that predicted by a quasi three-dimensional analysis. When the inlet relative velocity was supersonic, a detached shock wave and a shock wave in a blade channel were recognized, but the compressor operated efficiently, although such conditions existed only in a narrow flow range limited by surge and choke (Author)

A79-22328 # Periodically unsteady flow in an imbedded stage of a multistage, axial-flow turbomachine J H Wagner, T H Okiishi, and G J Holbrook (lowa State University of Science and Technology, Ames, lowa) (American Society of Mechanical Engineers, Gas Turbine Conference, London, England, Apr 9-13, 1978, Paper 78-GT-6) ASME, Transactions, Journal of Engineering for Power, vol 101, Jan 1979, p 42 51 12 refs Grant No AF AFOSR-76 2916

A periodic average flow measurement technique involving a hot wire sensor was used to measure the periodically unsteady velocity field in the first stage of a low-speed, multistage, axial-flow research compressor. In portions of the compressor annulus, the periodic average velocity patterns for imbedded rotor and stator exit flows showed appreciable sequential variation with the systematically changed data sampling position of the rotor blades. Representative examples of periodic average flow field variation with rotor blade sampling position in stop action sequence are shown for various locations in the compressor A simple, first-order approximation physical description of blade wake flow transport and interaction based on experimental data interpretation is proposed to organize and thus help understand the data obtained (Author)

A79-22329 # Experimental investigation of unsteady phenomena in vaneless radial diffusers A N Abdelhamid (Carleton University, Ottawa, Canada), W H Colwill, and J F Barrows (Carrier Corp, Syracuse, N Y) (American Society of Mechanical Engineers, Gas Turbine Conference, London, England, Apr 9-13, 1978, Paper 78-GT-23) ASME, Transactions, Journal of Engineering for Power, vol 101, Jan 1979, p 52-59, Discussion, p 59, Author's Closure, p 60 10 refs Research sponsored by the Elliott Co and Carrier Corp

Pressure fluctuations at various locations on the flow path of two centrifugal compressor stages have been recorded and analyzed in the time and frequency domains. Two distinct types of unsteady phenomena were measured a rotating pressure pattern in the diffuser and compressor system surge The rotating pressure pattern was generated at a much higher mass flow rate than the one leading to surge At the onset of the diffuser instability, the pressure fluctuations were sinusoidal and lines of equal phase were radial. For the tests conducted in the present investigation, two nodal diameters existed in the pattern. Both amplitude and rotational speed of the pressure pattern gradually increased as the mass flow rate was gradually decreased. It is shown that the measured pressure fluctuations should not be attributed to rotating zones of separated boundary layers at the diffuser walls. This does not mean, however, that a stationary separation zone in the diffuser is not necessary to generate the measured diffuser instability (Author)

A79-22330 # The effect of a transversely injected stream on the flow through turbine cascades III - Influence of aspect ratio B

A Aburwin and N R L Maccallum (Glasgow, University, Glasgow, Scotland) (American Society of Mechanical Engineers, Gas Turbine Conference, London, England, Apr 9-13, 1978, Paper 78-GT-24) ASME, Transactions, Journal of Engineering for Power, vol 101, Jan 1979, p 61-67 5 refs Research supported by the Science Research Council

An experimental investigation has been made of the effect of a transversely injected stream on the flow through turbine cascades similar to those in which previous studies had been made, but having aspect ratios of 1.5 and 1.0 compared to the previous value of 3.0 New instrumentation includes a five-hole probe. The average losses in stagnation pressure and the changes in flow capacity remain in agreement with one-dimensional theory. The exit vortex is moved towards the end-wall as aspect ratio is reduced. The strength of the vortex is diminished when the aspect ratio is reduced from 3.0 to 1.5, but there is little change for the further reduction of aspect ratio.

A79-22331 # Jet cooling at the rim of a rotating disk D E Metzger (Arizona State University, Tempe, Ariz), W J Mathis, and L D Grochowsky (American Society of Mechanical Engineers, Gas Turbine Conference, London, England, Apr 9-13, 1978, Paper 78-GT-25) ASME, Transactions, Journal of Engineering for Power, vol 101, Jan 1979, p 68-72 8 refs

Results are presented from an experimental study conducted to measure heat transfer rates at the rim of a rotating disk convectively cooled by impinging jets. The disk face contour radially inward from the rim is varied to simulate the geometric conditions found on gas turbine engine rotors. Heat transfer rates are found to be relatively unaffected by impingement for jet flowrates less than the order of one-tenth the disk pumping flow. Disk pumping flows are evaluated through the use of an analysis which accounts for the presence of the disk hub. At larger jet flowrates, heat transfer rates increase strongly with increasing jet flow, reaching two to three times the noimpingement values at jet flowrates approximately equal to the pumped flow. All the heat transfer results, both with and without jet impingement, are essentially unaffected by changes in the disk face contour. (Author)

A79-22332 # Dynamic response testing of gas turbines R V Cottington and C B Pease (National Gas Turbine Establishment, Farnborough, Hants, England) (American Society of Mechanical Engineers, Gas Turbine Conference, London, England, Apr 9-13, 1978, Paper 78-67-31) ASME, Transactions, Journal of Engineering for Power, vol 101, Jan 1979, p 95-100 7 refs

A knowledge of the dynamic behavior of a gas turbine has always been necessary for control system design and development One of the chief problems is to measure this information from engine tests as comprehensively and accurately as possible in the minimum amount of time. A technique, based on an improved and generalized version of the pseudo-random binary noise (PRBN) method, is described which shows significant improvements compared to other methods of dynamic response testing. The technique involves the injection of a small PRBN or other random disturbance into the fuel flow or variable geometry actuator, the recording of the response of other engine parameters to that disturbance and the subsequent use of a computer to derive the frequency response. The requirements necessary for successful dynamic response testing are discussed and a comparison made between the improved PRBN technique and conventional sinewave testing from actual engine tests A number of engines have been analyzed using the new method, some of the results from which are presented (Author)

A79-22334 # Gas turbine combustor cooling by augmented backside convection D M Evans and M L Noble (Solar Turbines International, International Harvester Group, San Diego, Calif) (American Society of Mechanical Engineers, Gas Turbine Conference, London, England, Apr 9-13, 1978, Paper 78-GT-33) ASME, Transactions, Journal of Engineering for Power, vol 101, Jan 1979, p 109-115 20 refs Traditionally, gas turbine combustor walls have been cooled by one or more of the various film cooling methods. The current motivation to control exhaust gas emission composition has led to the serious consideration of backside convection wall cooling, where the cooling air is introduced to the main gas stream not prior to the dilution zone. Due to the confined space and the severe nature of the wall cooling problem, it is essential to maximize the heat transfer/ pumping power characteristic, which suggests an augmented convec tion technique. A particular heat transfer design of a combustor cooled by means of transverse rib turbulence promoters applied to the exterior wall of the annular spaces surrounding the primary and secondary zones is described. Analytical methods for designing such a cooling system are reviewed and a comparison between analytical and experimental results is presented. (Author)

A79-22335 # Propagation of inlet flow distortions through an axial compressor stage J Colpin (Institut von Karman de Dynamique des Fluides, Rhode Saint-Genèse, Belgium) (American Society of Mechanical Engineers, Gas Turbine Conference, London, England, Apr 9-13, 1978, Paper 78-GT-34) ASME, Transactions, Journal of Engineering for Power, vol 101, Jan 1979, p 116-124 10 refs Research supported by the Institut von Karman de Dynamique des Fluides and Institut pour L'Encouragement de La Recherche Scientifique dans L'Industrie et L'Agriculture

This contribution will present an original calculation method predicting the development of an inlet flow distortion through a compressor stage. A finite difference technique is used to treat the flow equations outside the blade rows. That flow is two-dimensional, compressible and nonviscous. The blade rows are modelized using a quasi actuator disk approach, but include the unsteady transfer terms due to the rotor relative motion in a non-uniform inlet flow. A set of experimental data, measured on a one stage axial compressor, submitted to a rectangular inlet total pressure distortion will be discussed and will serve as basis for a comparison between theory and experiments. (Author)

A79-22336 # An integrated quasi-3D finite element calculation program for turbomachinery flows Ch. Hirsch and G. Warzee (Bruxelles, Université Libré, Brussels, Belgium) (American Society of Mechanical Engineers, Gas Turbine Conference, London, England, Apr. 9-13, 1978, Paper 78-GT-56.) ASME, Transactions, Journal of Engineering for Power, vol. 101, Jan. 1979, p. 141-148. 17 refs

A quasi 3D calculation program based on finite elements is presented in the spirit of Wu's approach. In this work, however, the flow along the S2 surface is replaced by the calculation of the exact mass averaged-pitch averaged flow in a meridional plane Extra terms appear in this equation which result from the deviations from axisymmetry and which can be calculated from the knowledge of the blade-to-blade flows Due to the mass-averaging, these terms represent the only interaction from blade to-blade S1 surfaces to the meridional flow. The complete program is integrated in a single package requiring only ten percent more computer storage than each of the composing \$1 or \$2 codes taken alone. The various parts of the program are described as well as the interaction process and specific approximations Example of calculations compared with experimental data are given, showing good agreement with experimental data (Author)

A79-22337 # Marine spey - SM1A propulsion module K G Page (Rolls-Royce, Ltd., Industrial and Marine Div., Coventry, England) and C R Pack (Ministry of Defence /Procurement Executive/, Bath, Somerset, England) (American Society of Mechanical Engineers, Gas Turbine Conference, London, England, Apr 9-13, 1978, Paper 78-GT-58) ASME, Transactions, Journal of Engineering for Power, vol 101, Jan 1979, p 149-154

The requirements for a high efficiency marine gas turbine of 10 to 12 MW output has been identified, particularly for Naval craft The adaptation and development of a marine version of the Rolls-Royce Spey aero engine has been funded by the Ministry of

Defence to meet this requirement. The most suitable version of the aero engine was found to be the TF41 jointly developed by Rolls-Royce and D D A for the L T V. Corsair. Redesign involved removal of the bypass portion of the L P compressor and the full length bypass duct. Changes to other engine components have also been made to meet the new requirements, together with material changes for improved corrosion resistance. A new two stage free power turbine has been designed to provide long installed life and is not removed with the engine change unit. Particular attention has been given to the mounting system to provide high shock resistance. A full service module is being designed suitable for naval craft, but alternative lightweight installations can be provided.

A79-22393 # Aerodynamics of slender bodies at high angles of attack C E G Przirembel (Rutgers University, Piscataway, N J) and D E Shereda (USAF, Flight Dynamics Laboratory, Wright-Patterson AFB, Ohio) *Journal of Spacecraft and Rockets*, vol 16, Jan Feb 1979, p 10-14 14 refs Grant No AF-AFOSR-77-3300

Some of the difficulties encountered in using wind tunnel data to predict actual aerodynamic characteristics of slender bodies at moderate to high angles of attack are quantitatively investigated Very high Reynolds number wind tunnel tests on roughly one-tenth scale models were conducted to determine the effect of various parameters on side forces. The boundary layer approaching the separation line was turbulent, and therefore quite representative of full scale conditions. Although the data indicate that the maximum side force increases with increasing Reynolds number, they do not indicate the possibility of simple extrapolation to full scale. It does not appear that the maximum side force for a particular model would occur at the same roll angle for various values of angle of attack, freestream Mach number, and Reynolds number. PT H

A79-22437 # Theoretical study of simultaneous twodimensional high-pressure and one-dimensional low-pressure flows of an ideal gas in ejector nozzles (Teoreticheskoe issledovanie sovmestnogo techeniia dvumernogo vysokonapornogo i odnomernogo nizkonapornogo potokov ideal'nogo gaza v ezhektornykh soplakh) V M Puzyrev and R K Tagirov Akademiia Nauk SSSR, izvestiia, Mekhanika Zhidkosti i Gaza, Nov-Dec 1978, p 110-116 7 refs In Russian

A method is proposed for calculating, within the framework of the ideal gas model, the interaction between primary and secondary flows in supersonic ejector nozzles. It is shown that the finitedifference equations which approximate the differential equations of the coaxial primary and secondary flows in an ejector nozzle, possess a singularity. Owing to the finiteness of the integration step, the position of the singularity differs, in the general case, from the position of the singularity of the differential flow equations. This discrepancy is inversely proportional to the value of the ejection factor. An experimental verification showed that by allowing for this singularity, the method proposed yields accurate values of the static pressure for any ejection factor.

A79-22439 # Numerical investigation of the gasdynamic characteristics of control nozzles (Chistennoe issledovanie osobennostei gazodinamiki upravliaiushchikh sopi) V M Dvoretskii and V V Zelentsov Akademiia Nauk SSSR, Izvestiia, Mekhanika Zhidkosti i Gaza, Nov-Dec 1978, p 126-133 9 refs In Russian

An attempt is made to analyze, in the ideal gas approximation, the distribution of the local and integrated characteristics of the asymmetric flow in a gimbaled nozzle and a splitline nozzle. The flow in the subsonic and transonic regions of a gimbaled nozzle is calculated on the basis of a three-dimensional version of Godunov's (1959) difference scheme, while the supersonic flow is calculated using a stationary analog of Godunov's scheme. The complex spiral flow with back currents, characteristic of a gimbaled nozzle, is analyzed.

A79-22474 Theoretical modeling of high-speed helicopter impulsive noise F H Schmitz and Y H Yu (U.S. Army, Aeromechanics Laboratory, Moffett Field, Calif) (European Rotorcraft and Powered Lift Aircraft Forum, 3rd, Aix-en-Provence, France, Sept. 7-9, 1977) American Helicopter Society, Journal, vol 24, Jan 1979, p 10-19 19 refs

The Ffowcs Williams Hawkings (1969) theoretical formulation is used to develop a simple acoustic model of high-speed helicopter impulsive noise, where the model depends primarily on the large-scale features of the rotor's aerodynamic flow field. In this theoretical model, the number of singularities are kept to the minimum necessary to describe the physical event. But in addition to monopole and dipole sources for acoustic radiation near the rotor's tip path plane, quadrupole sources are shown to be involved in the basic formulation of the problem. The development of the present simple acoustic model allows an approximate numerical evaluation of the quadrupole phenomenon. Several methods of improving the correlation of theoretical predictions and experimental data are suggested S D

A79-224/5 \* Parameter identification applied to analytic hingeless rotor modeling D Banerjee (Hughes Helicopters, Culver City, Calif), S T Crews (US Army, Systems Development and Qualification Div, St Louis, Mo), and K H Hohenemser (Washington University, St Louis, Mo) American Helicopter Society, Journal, vol 24, Jan 1979, p 26-32 15 refs Army-sponsored research, Contract No NAS2-7613

It is known that dynamic rotor inflow has a substantial effect on rotor dynamic loads. Despite the complexity of the unsteady flow problem, simple analytical models can be made useful by identifying their parameters from transient response tests without performing flow measurements. Two analytical inflow models are studied the first is based on an equivalent blade. Lock number, the second is based on a time delayed unsteady momentum inflow. In preparation for the experimental data analysis, identifications from simulated test data and an eigenvalue analysis are performed. The experimental results show that the first analytical inflow model is accurate for rotor advance ratios of 0.4 and above. For lower advance ratios, the second inflow model provides better accuracy. Prediction studies with experimental data not used for the identification are performed to determine the accuracy of the mathematical models. (Author)

A79-22578 # A five channel MSS for aircraft platform G Joseph and D S Kamat (Indian Space Research Organization, Space Applications Centre, Ahmedabad, India) In International Symposium on Remote Sensing of Environment, 12th, Manila, Philippines, April 20-26, 1978, Proceedings Volume 2

Ann Arbor, Mich , Environmental Research Institute of Michigan, 1978, p. 1219-1227

Application of remote sensing for earth resources survey is one of the major activities of the Space Applications Center of the Indian Space Research Organization (ISRO) ISRO has developed a fivechannel multispectral scanner (MSS) The present MSS instrument has a capability to choose any four spectral bands between 0.5 to 1.1 micron and one channel in the 8 to 1.2 micron band. The MSS instrument has a field of view of 5 milliradian and a spatial resolution of 15 m when flown at a height of 3 km. The instrument has some unique features incorporated for operational needs. A checkout facility enables the operator to monitor the complete health of the MSS to give GO/NO-GO decision before the mission starts. The instrument is mounted on a Dakota DC-3 aircraft and is being used to collect data for various user agencies in India. The work in respect of data preprocessing and the final data product is also discussed.

(Author)

A79-22620 # Infrared remote sensing on geothermal areas by helicopter M Sekioka (Defense Academy, Yokosuka, Kanagawa, Japan) and K Yuhara (Kyushu University, Fukuoka, Japan) In International Symposium on Remote Sensing of Environment, 12th, Manila, Philippines, April 20 26, 1978, Proceedings Volume 3

Ann Arbor, Mich , Environmental Research Institute of Michigan, 1978, p 1679-1686 7 refs

A technique is developed to determine surface temperature distributions by using a helicopter-borne infrared thermographic instrument giving thermal images of television type. Making a helicopter with an open hatch on its floor, through which thermal images are photographed, to hover over the target area, the temperature distributions with high resolution can be obtained in projection on a horizontal plane. Two experimental surveys were performed for several subregions of an active volcanic island. In the first survey, an attempt to print out digitally the ratio of areas between each adjacent isotherm on the isothermal image is carried out with an isothermal area processor A method converting the isothermal pattern of geothermal fields to a distribution of heat discharge will be applied to such a ratio of areas of isothermal patterns thus obtained in the near future. In the second one, effects of atmospheric absorption and emission between the sensor of the thermocamera and the target area are evaluated using a newly developed helicopter-borne radiosonde system to correct the surface temperatures measured by the thermocamera (Author)

A79-22673 # US Coast Guard utilization of remote sensing techniques for ocean surveillance J R White, D R Freezer, and R R Vollmers (US Coast Guard, Washington, D C) In International Symposium on Remote Sensing of Environment, 12th, Manila, Philippines, April 20-26, 1978, Proceedings Volume 3

 $Ann \ Arbor, \ Mich \ , \ Environmental \ Research \ Institute of Michigan, 1978, p \ 2307-2311$ 

The missions normally performed by the Coast Guard include pollution surveillance (oil slick detection), search and rescue, ice reconnaissance, and enforcement of laws and treaties, requiring large-scale ocean surveillance Evaluation of sensor systems of various type has shown that the Coast Guard missions can be performed effectively using sensor-equipped aircraft Particularly convincing were the excellent results obtained with the Airborne Oil Surveil lance systems, AOSS I and AOSS II The airborne sensors discussed in the present paper include the side-looking airborne radar, the IR/UV line scanner, the aerial reconnaissance camera, the anorne data annotation system, and the control display and record conversional variable.

A79-22705 The future - ARTS III F M McDermott (Annual Air Law Symposium, 12th, Dallas, Tex , Apr 20-22, 1978) Journal of Air Law and Commerce, vol 44, no 2, 1978, p 321 332 43 refs

The function and performance of automated radar terminal systems (ARTS) are discussed. The relation of ARTS and the NAS Stage A computer system is considered with particular reference to weather data and accident reconstruction. The present system of automation is described, and aviation history leading to the develop ment of automated systems is surveyed. The importance of maintain ing tape recordings of data and communications is indicated. M L

A79-22710 The role of metallurgy in aircraft accident investigation and litigation A S Tetelman and H S Redmon, Jr (Phelps, Dunbar, Marks, Clauerie and Sims, New Orleans, La) (Annual Air Law Symposium, 12th, Dallas, Tex, Apr 20-22, 1978) Journal of Air Law and Commerce, vol 44, no 2, 1978, p 401 416

In this article on forensic metallurgy, a metallurgist and a lawyer speak in the roles of expert witness for the defense and lawyer for the defense. The imaginary case involves the imaginary crash of a light single engine aircraft on landing, and it is assumed that wit nesses reported an uncontrolled bank to the left. Exhibits and analysis suggesting that cable failure resulted from separation of wing and fuselage rather than from overload fatigue are examined. M L

A79-22711 Availability and use of weather data C H Smith (Annual Air Law Symposium, 12th, Dallas, Tex , Apr 20 22, 1978) Journal of Air Law and Commerce, vol 44, no 2, 1978, p 417-465 120 refs

The influence of weather data on aviation is discussed, and it is suggested that weather tends to increase the likelihood of aviation accidents rather than to be the primary cause Aviation weather products are discussed with reference to surface weather observations, aviation weather reports, terminal forecasts, area forecasts, Sigmets and Airmets, winds aloft forecast, pilot reports, surface weather maps, and weather depiction charts Availability and certification of weather data are considered Weather data as evidence are discussed in terms of official records statutes M L

A79-22772 Army outlook Flight control systems S C Stevens (U S Army, Aviation Research and Development Command, St Louis, Mo ) Vertiflite, vol 25, Jan Feb 1979, p 1015

Future concerns of Army Aviation referring to R&D community are discussed especially areas in which rotary wing control improve ments may be made Consideration is given to Nap-Of The-Earth (NOE) Flight, All Weather Operation, Attack/Scout Mission, Target Hand Off, and Air To Air Self Defense projected tactics, concluding that a more complex design of flight control systems is needed Attention is also given to the multi redundant fly-by wire/fly-by light, external rotating controls, flight control interaction, and inte grated controllers systems Army Aviation efforts in conjunction with NASA for meeting several rotary wing stringent requirements are mentioned, as is the AVRADCOM RDT&E plan, which describes the overall flight control system program A A

A79-22774 \* Thermochemical characterization of some thermally stable thermoplastic and thermoset polymers D A Kourtides, W J Gilwee, Jr, and J A Parker (NASA, Ames Research Center, Moffett Field, Calif) *Polymer Engineering and Science*, vol 19, Jan 1979, p 24 29 31 refs

The thermochemical and flammability properties of some thermally stable polymers considered for use in aircraft interiors are described. The properties studied include: (1) thermomechanical properties such as glass transition and melt temperature, (2) dynamic thermogravimetric analysis in anaerobic environment, (3) flammability properties such as oxygen index, flame spread, and smoke evolution, and (4) selected physical properties. The thermoplastic polymers evaluated include polyphenylene sulfide, polyaryl sulfone, 9,9 bis(4-hydroxyphenyl)-fluorene polycarbonate poly(dimethy) siloxane) and polyether sulfone. The thermoset polymers evaluated include epoxy, bismaleimide, a modified phenolic, and polyaromatic melamine resin. These resins were primarily used in the fabrication of glass-reinforced prepregs for the construction of experimental panels Test results and relative rankings of some of the flammability parameters are presented, and the relationship of the molecular structure, char yield, and flammability properties of these polymers are discussed (Author)

A79-22839 Sikorsky S-76 stresses performance R R Ropelewski Aviation Week and Space Technology, vol 110, Feb 19, 1979, p 61-63, 65-68

Structure and performance of the S-76 helicopter, in service since February 1979, are described in detail, together with information on flight tests. The S-75 has a maximum gross weight of 10,000 lb, a fuel capacity of about 1,820 lb, and twin Allison 250-030 turboshaft engines producing 650 shp each at take off 40% of the aircraft's surface area and most of the rear fuselage and tail are made of lightweight, corrosion-free composite materials. Maximum speed is estimated at 287 km/hr, and best rate of climb at 6.9 m/sec. The characteristics of the aircraft in terms of stability, performance, vibration and interior noise levels are discussed, noting taxing, hover and forward flight capabilities. A A

A79 22921 \* Development of noise and vibration ride comfort criteria T K Dempsey, J D Leatherwood, and S A Clevenson (NASA, Langley Research Center, Hampton, Va) Acoustical Society of America, Journal, vol 65, Jan 1979, p 124 132 23 refs

A laboratory investigation was directed at the development of criteria for the prediction of ride quality in a noise vibration environment. The stimuli for the study consisted of octave bands of

noise centered at 500 and 2000 Hz and vertical floor vibrations composed of either 5 Hz sinusoidal vibrations, or random vibrations centered at 5 Hz and with a 5 Hz bandwidth Results indicated that the total subjective discomfort response could be divided into two subjective components. One component consisted of subjective discomfort to vibration and was found to be a linear function of vibration acceleration level. The other component consisted of discomfort due to noise which varied logarithmically with noise level (power relationship). A model of subjective discomfort that accounted for the interdependence of noise and vibration was developed. The model was then used to develop a set of criteria (constant discomfort) curves that illustrate the basic design tradeoffs available between noise and vibration. (Author)

A79-22946 Towards a realistic structural analysis/design system P Mason, D Gregory, T Balderes, and S laccarino (Grumman Aerospace Corp, Bethpage, N Y ) In Trends in computerized structural analysis and synthesis, Proceedings of the Symposium, Washington, D C, October 30-November 1, 1978 Oxford and Elmsford, N Y, Pergamon Press, 1978, p 285-294 19 refs

A description is given of work which is concerned with the development of a practical and realistic structural analysis and design system. Key concepts behind a realistic structural analysis design system include modularity, intégration, interaction, versatility, realistic design criteria, graphical control, common geometric data base, automatic data retrieval systems (data banks) and multistrategy design schemes to account for different types of construction. Most of these concepts and capabilities already exist within two main engineering systems. Current efforts in structural analysis have the objective to add to the existing systems the required design capability and to unite the appropriate features of the two systems. G R

A79-22951 Adaptive approximations in finite element structural analysis A Peano (Milano, Politecnico, Milan, Italy), A Pasini, R Riccioni, and L Sardella (Istituto Sperimentale Modelli e Strutture, Bergamo, Italy) In Trends in computerized structural analysis and synthesis, Proceedings of the Symposium, Washington, D C, October 30-November 1, 1978 Oxford and Elimsford, N Y, Pergamon Press, 1978, p 333-342 19 refs

A finite element computer program is termed adaptive when it possesses a local a posteriori error estimation capability, along with a capability of assigning (automatically or with minimum user interaction) additional degrees of freedom to regions with particularly high accuracy requirements. The automated convergence process reduces the discretization error until the accuracy desired is obtained, thereby establishing confidence in the solution. The purpose of the present paper is to demonstrate, on the basis of two and three-dimensional applications, an adaptive computer program capable of obtaining improved solutions at minimum cost. The behavior of p-convergent approximations at crack tip singularities is studied, and the implementation of adaptive finite element techniques into second generation large-scale computer programs is discussed. V P

A79-23241 # A functional evaluation of a thrust carrying cylindrical roller bearing design F R Morrison, J Pirvics, and W J Crecelius (SKF Industries, Inc., King of Prussia, Pa) American Society of Mechanical Engineers and American Society of Lubrication Engineers, Joint Lubrication Conference, Minneapolis, Minn, Oct 24-26, 1978, ASME Paper 78-Lub-28 6 p 13 refs Members, S1 50, nonmembers, S3 00 Army sponsored research

A first generation bearing is designed to be used as a replace ment for the pair of bearings currently located at one end of the spiral bevel input pinion in the transmission of a US Army Blackhawk size helicopter. The design effort and the preliminary experimental evaluation of this prototype bearing are described Functional evaluation concerns a special 60 mm bore cylindrical roller bearing designed to support the radial and thrust loads developed by the spiral bevel input Two prototype bearings are fabricated and laboratory tested Lubrication is supplied through synthetic-lubricant circulation. Visual and SEM examination of the bearing surfaces after accumulated 32-hr operation show no abnormal deterioration of the load-supporting contact surfaces. The condition of the load-supporting contact surfaces after predominant thrust loading is found to be quite satisfactory. S D

A79-23246 \* # Filtration effects on ball bearing life and condition in a contaminated lubricant S H Loewenthal (NASA, Lewis Research Center, Cleveland, Ohio) and D W Moyer (Tribon Bearing Co, Cleveland, Ohio) American Society of Mechanical Engineers and American Society of Lubrication Engineers, Joint Lubrication Conference, Minneapolis, Minn, Oct 24-26, 1978, ASME Paper 78-Lub 34 6 p 20 refs Members, S1 50, nonmembers, S3 00

Ball bearings were fatigue tested with a noncontaminated MIL-L 23699 lubricant and with a contaminated MIL-L 23699 lubricant under four levels of filtration. The test filters had absolute particle removal ratings of 3, 30, 49, and 105 microns. Aircraft turbine engine contaminants were injected into the filter's supply line at a constant rate of 125 milligrams per bearing hour. Bearing life and running track condition generally improved with finer filtration. The experimental lives of 3- and 30 micron filter bearings were statistically equivalent, approaching those obtained with the noncontaminated lubricant bearings. Compared to these bearings, the lives of the 49 micron bearings were statistically lower. The degree of surface distress, weight loss, and probable failure mode were dependent on filtration level, with finer filtration being clearly beneficial (Author).

A79-23250 An airborne microcomputer for radio navigation J L Houle (Ecole Polytechnique, Montreal, Canada) and M Lavoie (Canadian Marconi Co, Montreal, Canada) *International Journal of Mini and Microcomputers*, vol 1, no 1, 1978, p 25-34 14 refs

The purpose of this paper is to present the architecture and the tasks of a microcomputer dedicated to airborne radio navigation. The system consists of a three frequency Omega signal receiver coupled to a microprocessor. Some of the features of the overall system are original enough to be of interest to engineers and scientists involved with microprocessor applications. The computer is interfaced with A/D, D/A, digital output, digital input as well as a rudimentary buffered modem between the control and display unit of the CMA-734 and the computer itself. The paper briefly covers the principles and development of hyperbolic radio navigation. The microprocessor is examined, with attention given to some interesting special features of the interfaces. Finally, the software is described along with the equations and algorithms necessary to command the automatic flight control system of the aircraft, point the directional antenna, monitor the status of the input output of the system, and to detect malfunctions of its own memory and other modules

(Author)

A79 23377 # Determination of friction losses in a turbine blade boundary layer (Determinarea pierderilor prin frecare in stratul limita pe paleta de turbina) V Pimsner and N Baran (Bucuresti, Institutul Politehnic, Bucharest, Rumania) *Studii si Cercetari de Mecanica Aplicata*, vol 37, July-Aug 1978, p 527 534 6 refs In Rumanian

A method of calculating the characteristics of the boundary layer of a turbine blade in a cascade is proposed. The boundary layer equations are solved by the finite difference method. Formulas are given which are valid for the determination of the friction losses in the boundary layer as a function of the boundary layer parameters PTH

A79-23509 \* # Effect of lip and centerbody geometry on aerodynamic performance of inlets for tilting-nacelle VTOL aircraft

R R Burley (NASA Lewis Research Center, Cleveland, Ohio) American Institute of Aeronautics and Astronautics, Aerospace Sciences Meeting, 17th, New Orleans, La, Jan 15-17, 1979, Paper 79 0381 25 p 8 refs

Inlets for tilt nacelle VTOL aircraft must operate over a wide range of incidence angles and engine weight flows without internal flow separation. Wind tunnel tests of scale model inlets were conducted to evaluate the effectiveness of three geometric variables to provide this capability. Increasing the lip contraction ratio increased the separation angle at all engine weight flows. The optimum axial location of the centerbody occurred when its leading edge was located just downstream of the inlet lip. Compared with a short centerbody, the optimum location of the centerbody resulted in an increase in separation angle at all engine weight flows. Decreasing the lip major to minor-axis ratio increased the separation angle at the lower engine weight flows. (Author)

A79-23510 \* # Aerodynamic performance of scarf inlets J M Abbott (NASA, Lewis Research Center, Cleveland, Ohio) American Institute of Aeronautics and Astronautics, Aerospace Sciences Meeting, 17th, New Orleans, La, Jan 15-17, 1979, Paper 79 0380 21 p

A scarf inlet is characterized by having a longer lower lip than upper lip leading to both aerodynamic and acoustic advantages Aerodynamically, a scarf inlet has higher angle of attack capability and is less likely to ingest foreign objects while the aircraft is on the ground Acoustically, a scarf inlet provides for reduced inlet radiated noise levels below the engine as a result of upward reflection and refraction of inlet radiated noise Results of a wind tunnel test program are presented which illustrate the aerodynamic performance of two different scarf inlet designs Based on these results, scarf inlet performance is summarized in a way to illustrate the advantages and limitations of a scarf inlet compared to an axisymmetric inlet

(Author)

A79-23512 \* # Effect of forward velocity and crosswind on the reverse-thrust performance of a variable-pitch fan engine D C Reemsnyder and D A Sagerser (NASA, Lewis Research Center, Cleveland, Ohio) American Institute of Aeronautics and Astronautics, Aerospace Sciences Meeting, 17th, New Orleans, La, Jan 15-17, 1979, Paper 79-0105 20 p 12 refs

Variable-pitch-fan engines may be attractive for future shorthaul aircraft if sufficient reverse thrust is available for aircraft de celeration after touchdown. Thrust reversal is obtained in these engines by changing fan blade pitch about 90 deg, which causes the fan auflow to enter the fan duct nozzle and exhaust through the fan inlet. This capability would eliminate the heavy and costly thrust reverser system required for current fixed pitch turbofan engines NASA has, therefore, supported the development of advanced tech nology for a quiet, clean, high-bypass ratio turbofan engine for future short-haul aircraft. In connection with this program, tests were conducted to determine the effect of forward velocity and angle of attack on steady state reverse-thrust performance. Other objectives of the tests were related to the determination of the effect of forward velocity on forward to reverse thrust transient performance and the determination of the effectiveness of an overshoot blade angle technique to establish reverse thrust during a transient The results of the tests are discussed GR

A79-23513 \* # Preliminary flight and wind tunnel comparisons of the inlet/airframe interaction of the F-15 airplane L D Webb, S A Whitmore, and R L Janssen (NASA, Flight Research Center, Edwards, Calif) American Institute of Aeronautics and Astronautics, Aerospace Sciences Meeting, 17th, New Orleans, La, Jan 15-17, 1979, Paper 79-0102 18 p 8 refs

Preliminary flight and wind tunnel comparison data are presented for the F-15 inlet/airframe interactions program. Test conditions and instrumentation for both the model and the aircraft are described. Flight and wind tunnel inlet drag data (for a 0-deg angle of attack and Mach numbers of 0 6, 0 9, and 1 2), derived by using nearly identical pressure integration equations, are compared The effects of a movable cowl, movable ramps, and other system components on pressure flow fields along the airframe are discussed Excellent agreement between wind tunnel and flight pressure integrated drags is found at all three Mach numbers. The wind tunnel data show good agreement for pressure integrated and force-balance-measured inlet drag, except at Mach 0 6 Flight-measured pressure integrated inlet lift is lower than that measured in the wind tunnel SD

A79-23515 \* ,; Computational aerodynamics development and outlook /Dryden Lecture in Research for 1979/ D R Chapman (NASA, Ames Research Center, Moffett Field, Calif) American Institute of Aeronautics and Astronautics, Aerospace Sciences Meeting, 17th, New Orleans, La, Jan 15 17, 1979, Paper 79-0129 30 p 150 refs

Some past developments and current examples of computational aerodynamics are briefly reviewed. An assessment is made of the requirements on future computer memory and speed imposed by advanced numerical simulations, giving emphasis to the Reynolds averaged Navier Stokes equations and to turbulent eddy simulations Experimental scales of turbulence structure are used to determine the mesh spacings required to adequately resolve turbulent energy and shear Assessment also is made of the changing market environment for developing future large computers, and of the projections of micro-electronics memory and logic technology that affect future computer capability. From the two assessments, estimates are formed of the future time scale in which various advanced types of aerodynamic flow simulations could become feasible Areas of research judged especially relevant to future developments are noted (Author)

A79-23517 \* # Computation of supersonic viscous flows over ogive-cylinders at angle of attack J V Rakich, Y C Vigneron, and R Agarwal (NASA, Ames Research Center, Moffett Field, Calif) American Institute of Aeronautics and Astronautics, Aerospace Sciences Meeting, 17th, New Orleans, La, Jan 15-17, 1979, Paper 79 0131 10 p 19 refs Grant No NGR 16-002 038

The parabolic Navier Stokes (PNS) marching finite difference method is applied to 3 D viscous flow over pointed ogive-cylinders, and to turbulent flow over a cone Ogive computations were performed using the new technique recently reported by Vigneron, Rakich, and Tannehill Comparison is made with experiment and inviscid computations. The present results show that this method, which neglects part of the pressure gradient in the x momentum equation, is nevertheless valid for flows with a strong favorable pressure gradient. In addition, turbulent separated flow over a cone has been computed using the older PNS code due to Lubard and Helliwell\_It is found that one must freeze the turbulent eddy viscosity model upstream of 3-D separation to get agreement with experiment. (Author)

A79-23526 - Computational optimization and wind tunnel test of transonic wing designs H P Haney, R R Johnson (Vought Corp, Dallas, Tex), and R M Hicks (NASA, Ames Research Center, Aerodynamics Research Branch, Moffett Field, Calif ) American Institute of Aeronautics and Astronautics, Aerospace Sciences Meeting, 17th New Orleans, La, Jan 15-17, 1979, Paper 79-0080 12 p 7 refs

A practical procedure for the optimum design of transonic wings is demonstrated. The procedure uses an optimization program based on the method of feasible directions coupled with an aerodynamic analysis program which solves the three dimensional potential equation for subsonic through transonic flow. Two new wings for the A.7 aircraft were designed by using the optimization procedure to achieve specified surface pressure distributions. The new wings, along with the existing A-7 wing, were tested in the Ames 11-foot transonic wind tunnel. The experimental data show that all of the performance goals were met. (Author) A79-23531 # Propulsion integration of a supersonic cruise strike-fighter W W Hinz and E H Miller (Grumman Aerospace Corp, Bethpage, N Y) American Institute of Aeronautics and Astronautics, Aerospace Sciences Meeting, 17th, New Orleans, La, Jan 15-17, 1979, Paper 79-0100 11 p 10 refs

Requirements for efficient supersonic cruise in future strikefighter aircraft place increased emphasis on the integration of the propulsion system The current paper reviews the propulsion considerations that contributed to an attractive aircraft design, and reports the results of a wind tunnel test program that examined a matrix of inlet, nacelle, and exhaust nozzle configurations. These propulsion components were incorporated into a complete aircraft model, insuring proper geometric simulation of aircraft/propulsion interference effects, and tested at Mach 1.5 and 2.0. Included in the propulsion package were rectangular and semi-circular inlet con figurations Nozzles examined included the wedge, ALBEN, 2-D C-D, and current and advanced axisymmetric configurations. The external drag data acquired during these tests and supporting inlet/nozzle internal performance and weight data were subsequently combined to determine the overall propulsion system impact on mission and aircraft takeoff gross weight (Author)

A79-23532 \* # Performance characteristics of nonaxisymmetric nozzles installed on the F-18 aircraft F J Capone (NASA, Langley Research Center, High Speed Aerodynamics Div, Hampton, Va), N S Gowadia (Northrop Corp, Hawthorne, Calif), and W H Wooten (General Electric Co, Cincinnati, Ohio) American Institute of Aeronautics and Astronautics, Aerospace Sciences Meeting, 17th, New Orleans, La, Jan 15-17, 1979, Paper 79-0101 31 p 19 refs

The Langley Research Center has conducted an experimental program on a model of the F18 airplane to determine the performance of nonaxisymmetric nozzles relative to the aircraft's baseline axisymmetric nozzle. The performance of a single expansion ramp (ADEN) and two-dimensional convergent-divergent (2 D C D) nozzle were compared to the baseline axisymmetric nozzles. The effects of vectoring and reversing were also studied. Performance of a modified YF-17 airplane with the ADEN nozzle was also estimated The results of this investigation indicate that nonaxisymmetric nozzles can be installed on a twin engine fighter airplane with equal or better performance than axisymmetric nozzles. The nonaxisymmetric nozzles also offer potential for innovative and improved aircraft maneuver through thrust vectoring and reversing. The YF 17/ADEN flown as a technology demonstrator would have reduced performance compared to an unmodified YF-17 However, on an equal aircraft weight basis, performance would essentially be equivalent. This study also showed that the YF-17 can serve as a testbed to validate nonaxisymmetric nozzle technology (Author)

A79-23534 # Advanced weapons carriage concepts through integrated design M N Gough, Jr (Grumman Aerospace Corp., Bethpage, N Y) and D R Carlson (Hughes Aircraft Co, Missile Systems Group, Canoga Park, Calif) American Institute of Aeronautics and Astronautics, Aerospace Sciences Meeting, 17th, New Orleans, La , Jan 15 17, 1979, Paper 79-0092 13 p

In the past, weapons and air vehicles were designed independent ly of each other with subsequent weapon integration, resulting in inacceptable integration penalties. In the present paper, the joint Grumman/Hughes Advanced Weapon Carriage Configured Vehicle study is described which addresses this problem. The weapon system concepts derived to illustrate the value of early weapon and carrier integration are discussed with particular reference to the toptranslating carriage concept.

A79 23541 \* # Effects of turbulence model selection on the prediction of complex aerodynamic flows T J Coakley and M Y Bergmann (NASA, Ames Research Center, Moffett Field, Calif) American Institute of Aeronautics and Astronautics, Aerospace Sciences Meeting, 17th, New Orleans, La, Jan 15 17, 1979, Paper 79 0070 20 p 18 refs

Numerical simulations of viscous transonic flow over a circulararc airfoil and in a diffuser are described. The simulations are made with a new computer program designed to serve as a tool in the development of improved turbulence models for complex flows. The program incorporates zero-, one-, and two-equation eddy viscosity models and includes a variety of subsonic and supersonic boundary conditions The airfoil flow contains a shock separated boundary layer interaction that has resisted previous attempts at simulation The diffuser flow also contains a shock boundary-layer interaction, which has not been simulated previously. Calculations using standard turbulence models, developed originally for incompressible unseparated flows, are described. Results indicate that although there are interesting differences in predictions between the various models, none of them predict the flows accurately. Suggestions for improved turbulence models are discussed (Author)

A79-23542 \* # On turbulence modeling for unsteady transonic flows J G Marvin, L L Levy, Jr, and H L Seegmiller (NASA, Ames Research Center, Moffett Field, Calif) American Institute of Aeronautics and Astronautics, Aerospace Sciences Meeting, 17th, New Orleans, La, Jan 15-17, 1979, Paper 79-0071 16 p 18 refs

A detailed examination of the turbulent field in an unsteady transonic flow undergoing shock-induced separation is conducted Ensemble-averaged mean and fluctuating velocities, obtained from conditionally sampled laser velocimeter data, are described and analyzed to assess the applicability of modeling concepts usually employed in steady-flow problems. Some comparisons with computations employing the Reynolds averaged Navier-Stokes equations with a mixing length turbulence model are then presented to illustrate the status of current predictive capabilities. The results appear to imply that turbulence models developed for steady flow apply and that the model need not reflect all the fine details of the turbulent structure but rather account in an approximate way for the production and destruction of the turbulence.

A79-23549 # A model of external burning propulsion D W Harvey (McDonnell Douglas Astronautics Co, Huntington Beach, Calif) and I Catton (California, University, Los Angeles, Calif) American Institute of Aeronautics and Astronautics, Aerospace Sciences Meeting, 17th, New Orleans, La, Jan 15 17, 1979, Paper 79-0358 13 p 15 refs USAF-supported research

A computer model of external burning propulsion of axisym metric, supersonic vehicles is described. Reactive gaseous injectant issues from individual nozzles around the vehicle periphery, near the base. At the base these individual jets merge into an annulus of injectant surrounding the base cavity. Detailed individual jet calcula tions in the region upstream of the base are made by an existing analysis developed for fuel-rich jet interaction. The injectant annulus is calculated assuming an adjustable fraction of the flow at equilib rium and the remainder frozen, mass and momentum are conserved, and the transverse pressure gradients are assumed negligible. Results and trends are presented for parameters including Mach number, altitude, vehicle geometry and injectant mass and momentum flux and composition. (Author)

A79 23550 # Some features of the unsteady pressure field in transonic airfoil buffeting F W Roos (McDonnell Douglas Research Laboratories, St Louis, Mo) American Institute of Aeronautics and Astronautics, Aerospace Sciences Meeting, 17th, New Orleans, La, Jan 15-17, 1979, Paper 79-0351 11 p 17 refs

Comparisons are made between the unsteady transonic flow fields of two airfoils a Whitcomb supercritical airfoil and a conventional NACA 0012 section Wind tunnel experiments on these airfoils included penetration into buffeting as a result of high section lift coefficient and/or high freestream Mach number Fluctuating surface pressure, lift, and shock location were measured on both airfoils Two point pressure cross correlations were used to determine coherence and propagation direction of pressure fluctuation patterns on the upper surface of each airfoil Between the upper surface shock

and the trailing edge, pressure disturbances propagated upstream in attached flow, but traveled downstream when extensive separation existed. In the latter case, convection velocities were found to be frequency dependent. Another cross correlation, relating surface pressure fluctuations to unsteady lift, was employed to establish which regions of the pressure fields were of primary importance in producing buffeting forces. The supercritical airfoil exhibited less periodicity in its cross-correlation. This result was attributed to the flat topped, aft cambered shape of the supercritical airfoil section, which reduced the coupling between shock oscillations and lift fluctuations. (Author)

A79-23551 # Investigation of cross flow shocks on delta wings in supersonic flow M J Siclari (Grumman Aerospace Corp, Bethpage, NY) American Institute of Aeronautics and Astro nautics, Aerospace Sciences Meeting, 17th, New Orleans, La, Jan 15-17, 1979, Paper 79 0345 17 p 17 refs Contract No F33615-77 C 3126

In the study described, a finite difference approach to solving the rotational Euler equations, explicitly fitting shocks as a boundary, is applied to a variety of geometrical shapes in the lower supersonic Mach number regime. It is shown how special techniques based on the physics of the flow can be used to circumvent a variety of numerical difficulties encountered with the conical flow problem that are primarily associated with the initial value characteristics of the hyperbolic scheme, causing embedded shock induced entropy and cross flow layers to develop on the body surface.

A79 23552 # Computational transonic design procedure for three-dimensional wings and wing-body combinations V Shankar, N D Malmuth (Rockwell International Science Center, Thousand Oaks, Calif), and J D Cole (California, University, Los Angeles, Calif) American Institute of Aeronautics and Astronautics, Aero space Sciences Meeting, 17th New Orleans, La, Jan 15-17, 1979, Paper 79-0344 15 p 17 refs Contract No F44620-76-C0044

A computational transonic design procedure for threedimensional wings in which shapes are determined supporting prescribed pressure distributions, is presented. The method uses an existing three-dimensional modified small disturbance theory analysis code to include the design procedure. A consistent analysis design differencing procedure at the wing slit is implemented. Design results are presented for aft and forward swept wings in isolation as well as in the presence of a fuselage. Performance of the designed wing at off-design. Mach number and in the presence of solid and free jet wind tunnel walls is also reported. (Author)

A79-23563 # Some basic test results of V/STOL jet induced lift effects in hover F A Wohllebe and D Migdal (Grumman Aerospace Corp , Bethpage, N Y ) American Institute of Aeronautics and Astronautics, Aerospace Sciences Meeting, 17th, New Orleans, La , Jan 15-17, 1979, Paper 79-0339 7 p 6 refs

Jet induced effects usually manifest themselves on a V/STOL aircraft as additional forces and moments caused by the presence of propulsive jets. Configuration parameters are known to determine both the magnitude and direction of induced forces in-ground effect. These forces are significant in determining aircraft takeoff weight or useful load. Small-scale hover test results are presented for aircraft models having two jets with a high wing, low canard arrangement, as well as a low-wing, tee tail arrangement. Configuration test parameters include fuselage contour, jet splay angle, canard size, and strake effects. Results indicate that either fuselage shaping or fuselage strakes can be very effective in creating positive lift on hovering aircraft. (Author)

A79-23555 # Experimental techniques used to evaluate propulsion system interference effects on the cruise configuration of the Boeing C-14 D N Hunt (Boeing Aerospace Co, Seattle, Wash) American Institute of Aeronautics and Astronautics, Aerospace Sciences Meeting, 17th, New Orleans, La, Jan 15-17, 1979, Paper 79-0335 9 p 5 refs For upper surface blowing (USB) configurations the determina tion of jet interference effects is an important part of cruise drag prediction Accurate determination of jet interference in the wind tunnel is a problem requiring great attention to the details of thrustdrag bookkeeping, model design details, and thrust calibration techniques. The manner in which these problems were approached for the C-14 program is discussed and typical results are shown. The quality of the final results is discussed in terms of wind tunnel data repeatability. Comparison of the final drag results to flight test data is shown. (Author)

A79-23556 # Jet-induced aerodynamics of V/STOL aircraft over a moving deck J H Kamman, C L Hall (McDonnell Aircraft Co, St Louis, Mo), and M M Walters (U S Naval Material Command, Naval Air Development Center, Warminster, Pa) American Institute of Aeronautics and Astronautics, Aerospace Sciences Meet ing, 17th, New Orleans, La, Jan 15-17, 1979, Paper 79-0337 12 p

The propulsive lift system induced aerodynamics of representa tive V/STOL aircraft were assessed over a three degree of freedom ship deck motion simulator. The primary objective of the investiga tion, conducted by McDonnell Aircraft Company under contract to the Naval Air Development Center, was to determine the effects of a variety of deck motions on the jet induced aerodynamics of V/STOL aircraft during landing and take off operations from seaborne plat forms The dynamic data were compared to predicted induced force and moment variations based on data obtained with fixed deck positions. The comparisons indicate that the data acquired with deck motion can differ significantly from the predictions. Several configuration related effects were also evaluated, including the effects of model contouring and lift improvement devices. These results indicate that accurate simulation of the fuselage lower surfaces can be very important and that lift in ground effect can be improved significantly by simple fences even at high deck roll angles (Author)

A79-23557 # Powered wind tunnel testing of the AV-8B - A straightforward approach pays off T R Lacey, D B Johnson, and J J Voda (McDonnell Aircraft Co, St Louis, Mo) American Institute of Aeronautics and Astronautics, Aerospace Sciences Meeting, 17th, New Orleans, La, Jan 15 17, 1979, Paper 79-0333 8 P

The general approach to powered V/STOL testing used in the AV-8B development program is presented Alternate approaches are discussed and the rationale for the approach which was selected is given A description of the power system and its checkout procedure is included Aerodynamic force and moment data comparisons between scale model tests using cold jet simulation and full scale tests using the Pegasus 11 engine are included (Author)

A79-23558 # Low speed testing techniques for V/STOL aircraft in the Princeton dynamic model track W F Putman H C Curtiss, Jr (Princeton University, Princeton, N J), and M Lapins (Grumman Aerospace Corp., Bethpage, N Y) American Institute of Aeronautics and Astronautics, Aerospace Sciences Meeting, 17th, New Orleans, La, Jan 15-17, 1979, Paper 79-0334 17 p 12 refs

Experimental techniques are discussed that permit evaluation of V/STOL aircraft aerodynamics in and near hovering flight. The unique apparatus employed utilizes a moving model and allows precise control of model velocities from hover through the transition flight regime. Quasi steady testing results are presented and discussed regarding their value in test productivity, examination of hysteresis phenomena, and elimination of recirculation effects due to the testing enclosure. The suitability of Froude scale modeling is examined and the capability of complete flight dynamics simulation is reviewed. Particular attention is devoted to the capability for testing powered models both in and out of ground effect as well as for simulating the dynamics of ground effect. A current Navy/NASA sponsored test program utilizing a Grumman Aerospace Corporation twin turbofan V/STOL aircraft model is discussed.

A79-23562 \* = Recent advances in the solution of threedimensional flow over wings with leading edge vortex separation F T Johnson, E N Tinoco (Boeing Aerospace Co, Seattle, Wash), P Lu, and M A Epton (Boeing Computer Services, Inc., Seattle, Wash) American Institute of Aeronautics and Astronautics, Aerospace Sciences Meeting, 17th, New Orleans, La, Jan 15-17, 1979, Paper 79-0282 15 p 26 refs Contracts No NAS1-15169, No NAS1 15275

Recent advances in a panel method for the solution of three-dimensional flow about wing and wing-body combinations with leading-edge vortex separation are presented. These advances were achieved as part of an ultimately successful assault on two shortcomings of the method, namely convergence failures in seemingly random cases, and overprediction of lift coefficient for high aspect ratio wings Advances include the implementation of improved panel numerics for the purpose of eliminating the highly non-linear effects of ring vortices around doublet panel edges, and the development of a least squares procedure for damping vortex sheet geometry update instabilities. A variety of cases generated by the computer program implementing the method are presented These cases are of two types. The first type consists of numerical studies, which verify the underlying mathematical assumptions of the method and moreover show that the results are strongly invariant with respect to such user dependent input as wing panel layout, initial sheet shape, sheet rollup, etc. The second type consists of cases run for the purpose of comparing computed results with experimental data, and these comparisons verify the underlying physical assumptions made by the method (Author)

A79-23563 \* # On the stability of the boundary layer on a transonic swept wing L M Mack (California Institute of Technology, Jet Propulsion Laboratory, Pasadena, Calif ) American Institute of Aeronautics and Astronautics, Aerospace Sciences Meeting, 17th, New Orleans, La, Jan 15 17, 1979, Paper 79 0264 17 p 17 refs Contract No NAS7-100

Both incompressible and compressible linear stability theory are applied to the three-dimensional compressible boundary layer on a particular transonic sweptback wing of infinite span. A spatial stabil ity theory is used which identifies the growth direction with the real part of the complex angle of the group velocity. It is found that in the forward, but not the rear, crossflow instability region, the maxi mum amplification rates of the steady disturbances may be calculated to within about 10% by the incompressible stability theory There is little difference between the sixth and eighth order compressible theories. The maximum amplification rate of the steady disturbances at any chordwise station is closely related to the maximum crossflow at that station independent of the Reynolds number For other than crossflow instability, there can be large differences between the incompressible and compressible theories, both as to the amplification rate and the angle of the wavenumber vector for maximum instability. Amplitude ratios of individual wave components are obtained by integrating the spatial amplification rate along the growth direction subject to the constraint that the wavenumber vector is irrotational. This procedure yields steady disturbances aligned with the local potential flow direction whose wave lengths are nearly independent of downstream distance (Author)

A79-23564 # Amplification factors at transition on an unswept wing in free flight and on a swept wing in wind tunnel L J Runyan and D George Falvy (Boeing Commercial Airplane Co, Seattle, Wash) American Institute of Aeronautics and Astronautics, Aerospace Sciences Meeting, 17th, New Orleans, La, Jan 15 17, 1979, Paper 79-0267 18 p 10 refs

Theoretically predicted amplification characteristics of Tollmien-Schlichting and crossflow disturbances are correlated with experimental data on transition location A modified version of the MACK linear stability program was used to analyze two specific cases an unswept sailplane wing of high quality surface finish in free flight at low Reynolds number, and a swept wing section in a low turbulence wind tunnel. For the sailplane wing, where transition was caused by Tollmien-Schlichting type instability, the amplification factor corresponding to transition was found to be about e to the 15th power For the swept wing model, where transition was caused by crossflow instability, the amplification factor corresponding to transition was about e to the 12th power (Author)

A79-23568 # Introducing cost effectiveness into the tactical airplane design cycle in a cost effective manner P G Osterbeck, R C Sutton, and L D Hawkins (Boeing Aerospace Co, Seattle, Wash) American Institute of Aeronautics and Astronautics, Aerospace Sciences Meeting, 17th, New Orleans, La, Jan 15-17, 1979, Paper 79-0235 7 p

A description is presented of an aircraft design approach which employs multilayered regressions for problem simplification. The approach employs existing computer routines for surface fit regres sions and optimizations. It has been found that the new approach provides adequate accuracy during the conceptual design process with a factor of ten (or greater) reduction in man hour and computer costs. A scheme is involved that is extremely compatible with the computer graphics aided conceptual design process, giving the de signer the benefit of years of specialty engineer experience in his decision making. The employed combination of multilayered regressions and multivariable data management techniques makes it possible to conduct an adequate study of the considered problem within budgetary and calendar time constraint realisms.

A79-23570 # Impact of cruise speed on productivity of supersonic transports E Q Bond, B R Wright (Lockheed-California Co, Burbank, Calif), R A Flume (Braniff International, Dallas, Tex), and E A Carroll American Institute of Aeronautics and Astronautics, Aerospace Sciences Meeting, 17th, New Orleans, La, Jan 15-17, 1979, Paper 79-0231 12 p

A comparison of airplane productivity and utilization levels derived from commercial airline type schedules based on 1995 passenger demand forecasts was made between two subsonic and four supersonic cruise speed aircraft. The cruise speed component is the only difference between the schedules. Productivity to-speed relationships were determined for three discrete route systems, North Atlantic, transpacific, and North-South America. All three route systems show airplane productivity practically doubling between cruise speeds of Mach 0.82 and 2.0. Above Mach 2.0, further productivity gains are a function of the particular route system. The route systems with longer cruise distances are able to take advantage of cruise speeds higher than Mach 2.0. A weighted average of all three route systems shows only an additional 10 percent increase in productivity of the Mach 2.7 aircraft over the Mach 2.0 areaft.

(Author)

A79 23571 \* # Free oscillations of a large drop in space N Jacobi, R P Tagg, J M Kendall, D D Elleman, and T G Wang (California Institute of Technology, Jet Propulsion Laboratory, Pasadena, Calif) American Institute of Aeronautics and Astronautics, Aerospace Sciences Meeting, 17th, New Orleans, La, Jan 15-17, 1979, Paper 79-0225 11 p 13 refs Contract No NAS7 100

In preparation for forthcoming studies on materials processing in space, techniques and equipment are being developed for the deployment and control of large globules of liquid in a zero g environment. This paper first presents a theoretical analysis of the intense sound field within an enclosure by which positioning forces, torques, and temporal perturbations may be applied to a sample Procedures for digital analysis of photographic records of the sample motion are described. Results on the mean and oscillatory motion of a 25 cm diameter water drop during the flight of a SPAR rocket are given. In particular, spectral analysis shows that the drop oscillates at several frequencies. Identification with theoretically expected modes , is made for some of the spectral lines. (Author)

A79-23577 # F-16 high-alpha flight control characteristics and control system concept J K Buckner, J E Walker, and C K Clark (General Dynamics Corp, Fort Worth, Tex) American Institute of Aeronautics and Astronautics, Aerospace Sciences Meeting, 17th, New Orleans, La, Jan 15-17, 1979, Paper 79-0403 9 P

A description is presented of the concept and design of the high angle of attack features of the F 16 flight control system. The F 16 is the culmination of the lightweight fighter prototype flyoff competition held in 1974. This program was conceived by the Air Force to explore the advantages of emerging technologies as applied to fighter aircraft to achieve exceptional maneuverability in the air combat arena, with low cost to be held as a primary objective. The performance and design goals for the F-16 placed significant pressure on the development of the flight control system. Attention is given to the basic flight control system, departure prevention features, normal load factor/angle of-attack limiting, roll-rate limiting, rudder limiting, automatic spin prevention, and a flight demonstration of G R control system features

A79-23578 # Influence of fundamental parameters on the supersonic base flow problem in presence of an exhaust jet B Wagner (Dornier GmbH, Friedrichshafen, West Germany) and R A White (Illinois, University, Urbana, III) American Institute of Aeronautics and Astronautics, Aerospace Sciences Meeting, 17th, New Orleans, La , Jan 15-17, 1979, Paper 79-0133 10 p 29 refs Bundesministerium der Verteidigung Contract No T/RF 42/70016/71415

For the axisymmetric base flow problem in presence of a jet a systematic study is carried out taking into account all essential physical parameters. Using the method of characteristics for the inviscid outer flow and the method of Korst for the turbulent shear layers, the influence of the approaching boundary layer is introduced by the concepts of equivalent bleed and origin shift, and the ONERA angular criterion is used for the recompression process. A modification of the ONERA-criterion for the two stream recompression is proposed The results are thoroughly discussed and compared with experiments, and estimations of the Reynolds number influence are presented (Author)

A79-23581 \* Dynamic simulation studies of fuel conservation procedures used in terminal areas P J O'Brien (FAA, National Aviation Facilities Experimental Center, Atlantic City, NJ), L Tobias, and E. A. Palmer (NASA, Ames Research Center, Moffett Field, Calif) In Air Traffic Control Association, Annual Fall Con ference, 23rd, Fort Worth, Tex, October 2-5, 1978, Proceedings Washington, D C , Air Traffic Control Associa

tion, Inc , 1978, p 9-15

A simulation program was devised to study the effects of fuel conservation procedures on ATC and terminal area operations. The FAA National Aviation Facilities Experimental Center and the Ames Research Center have interconnected ATC and piloted simulation facilities at both centers. A unique national simulation facility for the study of pilot/controller/system interactions was established. The present paper describes the simulation facilities and outlines aircraft operational procedures evaluated in the experiments. Two experiments studied are discussed the first involves two types of landing approaches, while the second involves both landing approaches and profile descents ΒJ

A79-23582 ATC operations in first decade of en route automation A J Kulikowski (Air Route Traffic Control Center, Memphis, Tenn ) In Air Traffic Control Association, Annual Fall Conference, 23rd, Fort Worth, Tex , October 2 5, 1978, Proceedings Washington, D.C., Air Traffic Control Association, Inc., 1978, p. 16-24

It is noted that automation and especially radar data processing have given the en route controller a superb tool which allows him a great degree of flexibility while increasing his capacity to handle traffic It is found that the performance of air traffic controllers was quite good in the first decade of automation in en route ATC B .I

A79-23583 Integrated ATC development - The next decade The controller's viewpoint P C Sweers, III (Los Angeles Air Route Traffic Control Center, Palmdale, Calif ) In Air Traffic Control Association, Annual Fall Conference, 23rd, Fort Worth,

Tex, October 25, 1978, Proceedings Washington, D.C., Air Traffic Control Association, Inc., 1978, p. 38-42

It is suggested that the most significant factor affecting the controller and the user in the next decade will be the increase in aircraft operations handled. This increase will necessitate a review of current procedures, equipment, staffing, and training. An attempt is made to describe possible changes in the area of procedures and equipment, the manner in which the FAA should cope with these changes, and the impact on the user and controller ΒJ

A79-23585 A look at the near future S Wugalter (FAA, ATC Systems Command Center) In Air Traffic Control Association, Annual Fall Conference, 23rd, Fort Worth, Tex , October 2 5, 1978, Proceedings Washington, D.C., Air Traffic Con trol Association, Inc., 1978, p. 80-85

The directions which integrated ATC development may take in the next decade are considered. It is concluded that flow manage ment will be a more active and dynamic part of the NAS, and the FAA will be better equipped to handle the challengers of the na tional air traffic flow patterns B .1

A79-23586 ATC delays - The number one problem in the next decade A F Pitas (Air Transport Association, Washington, D.C.) In Air Traffic Control Association, Annual Fall Conference, 23rd, Fort Worth, Tex., October 2-5, 1978, Proceedings

Washington, D.C., Air Traffic Control Association, Inc, 1978, p 92-98

Ways of improving ATC system capacity and reducing delays are discussed Attention is given to such possible solutions as new airports, new runways, reducing runway occupancy time, improved airport surface traffic control and guidance, decrease of longitudinal spacing between aircraft, improved ILS monitoring, improved man power productivity, and improved flow management ΒJ

Integrated ATC development - The next de-A79-23587 cade A Safety Board viewpoint F H McAdams (National Transportation Safety Board, Washington, D.C.) In Air Traffic Control Association, Annual Fall Conference, 23rd, Fort Worth, Tex , October 2-5, 1978, Proceedings Washington, D.C. Air Traffic Control Association, Inc., 1978, p. 112-118

ATC related aspects of safety are discussed with attention given to the prediction of hazardous weather conditions, and the development and implementation of improved equipment. It is found that the primary safety problems in the airway system are the constant surveillance of aircraft to ensure adequate separation and the need to reduce the effects of information-transfer misunderstanding or mis-ΒJ perception

A79-23588 \* NASA plans and programs in support of integrated ATC development J J Kramer (NASA, Washington, D C) In Air Traffic Control Association, Annual Fall Conference, 23rd, Fort Worth, Tex, October 2 5, 1978, Proceedings

Washington, D.C., Air Traffic Control Association, Inc., 1978, p. 120-130

Consideration is given to the following areas in which NASA may contribute to the technology of an advanced national aviation system (1) quiet safe, fuel-efficient aircraft, (2) low-cost, reliable, digital avionics, (3) integrated controls technology, (4) human factors in civil and general aviation, (5) aircraft system technology validation and demonstration, and (6) satellite systems technology applications Such specific projects as the Terminal Configured Vehicle, the Global Positioning System, and the Search and Rescue Satellite System are described B.L

DERD-MC - The new ATC system in the FRG A79-23589 H-J Batzer (Bundesanstalt fur Flugsicherung, Frankfurt am Main, West Germany) In Air Traffic Control Association, Annual Fall Conference, 23rd, Fort Worth, Tex , October 2 5, 1978, Proceedings Washington, D.C., Air Traffic Control Association, Inc , 1978, p 134 145

The ATC situation in the Federal Republic of Germany is reviewed with attention given to operational requirements, the tasks of the flight plan coordinator, and the flow control unit Consideration is then given to the new radar processing and display system for ATC in the FRG the DERD MC (Display of Extracted Radar Data Mini Computer) The chief functions and the design of DERD-MC are briefly described BJ

A79-23590 Touch entry device for air traffic control R Beairsto, A Hastbacka, and J Cawley (Sanders Associates, Inc., Nashua, N.H.) In Air Traffic Control Association, Annual Fall Conference, 23rd, Fort Worth, Tex., October 2-5, 1978, Proceedings Washington, D.C., Air Traffic Control Association, Inc., 1978, p. 156-166

A touch data entry device (TDED) for ATC has been designed on the basis of an approach where the spherical surface of a CRT display is approximated by two flat-plane LED assemblies in both vertical and horizontal planes, angled so that the CRT display surface is quartered. This TDED is mechanically simple and well suited to meeting the goals established for the system. A handheld remote date entry device (RDED) has also been designed to solve the problem of having to return to the display for a simple handoff to the local controller or to terminate a flight.

A79-23591 A Modular C3 concept for air traffic control E H Riley (Hughes Aircraft Co, Culver City, Calif) in Air Traffic Control Association, Annual Fall Conference, 23rd, Fort Worth, Tex, October 2 5, 1978, Proceedings Washington, D C, Air Traffic Control Association, Inc, 1978, p. 168-173

The Modular Command/Control/Communications (Modular CCC) concept is described in relation to its relevance to ATC Consideration is given to the advantages of this concept for ATC automation and to how the concept could be applied to ATC automation. The concept seems to be particularly well-suited to ATC automation because of its intrinsic ease of expansion and functional growth, fail safe/fail soft features, the ease with which it can keep pace with constantly advancing technology, and significant life cycle B J

A79-23592 Joint aircraft ground systems automation Real time data transmission requirements D F Babcock (SRI International, Menlo Park, Calif) In Air Traffic Control Association, Annual Fall Conference, 23rd, Fort Worth, Tex, October 2-5, 1978, Proceedings Washington, D C, Air Traffic Control Association, Inc., 1978, p. 174-186, 16 refs

One problem that must be considered in any attempt to optimize runway capacity by using more precise control is the dynamic wind field the aircraft may experience on its final approach When the changes are large and sudden they may lead to go arounds and accidents. In rare cases these wind changes are beyond the performance capability of the aircraft. In these cases the goal of the system designer is to provide the pilot with a reliable and timely warning More frequently the wind field is negotiable if accurate and timely information is available to the pilot so that he may employ suitable control strategies. The present paper examines the requirements on wind data timeliness in the context of a hypothetical system. This system measures the wind field along the approach path from the ground and transmits the data automatically to the aircraft flight control system. B J

A79-23594 En route minimum safe altitude warning /E-MSAW/ R W Spalding (Computer Sciences Corp., Pornona, NJ) In Air Traffic Control Association, Annual Fall Conference, 23rd, Fort Worth, Tex., October 2-5, 1978, Proceedings

Washington, D.C., Air Traffic Control Association, Inc., 1978, p. 200-204

The E-MSAW concept has been designed to minimize use of available NAS resources such as central processor time and core storage Capabilities have also been included to minimize presentation of nuisance alerts. The automated detection of en route lowaltitude situations is a desirable addition to the NAS system, it will enhance safety within the system by backing up the controller in early detection of these situations. Work load will be eased, allowing greater time to meet the ever increasing demands of the future in maintaining safety within the En Route Air Traffic Control System B J

A79-23597 Evolution of a TRACON F A Liebe (FAA, New York, NY) In Air Traffic Control Association, Annual Fall Conference, 23rd, Fort Worth, Tex, October 2-5, 1978, Proceedings Washington, D C, Air Traffic Control Association, Inc, 1978, p. A-2 to A-6

The NY TRACON currently in the installation phase in Hempstead, Long Island will provide an up-to-date replacement for the NYCIFRR It will provide standard FAA equipments such as the ARTS-IIIA which will be used at most major terminal facilities. This charge will eliminate the training, logistics, and staff support difficulties of the NYCIFRR The NY TRACON will meet the immediate New York ATC needs now and through the 1980s. It will also afford the bioader automation base required for the addition of automation enhancements necessary to meet future requirements. B J

A79-23628 The logistics of life cycle cost J R Peronnet (Grumman Aerospace Corp., Bethpage, N Y.) (Society of Reliability Engineers, Canadian Reliability Symposium, 5th, Ottawa, Canada, Oct. 19. 20, 1978.) Microelectronics and Reliability, vol. 19, no. 1.2, 1979, p. 23.30

Key aspects of life cycle cost (LCC) methodology synthesis are reviewed and the ease of program application and integration is illustrated on such programs as the Canadian New Fighter Aircraft concept Consideration is also given to the interrelationship between hardware design, ILS resource requirements, and program cost impacts of prime support postures as well as alternate support plan concepts. It is concluded that by selectively blending and tailoring the available logistic analysis tools such as LSA and Pareto analysis within an interactive phased program analysis approach and applying the discipline inherent in the systems engineering process, an orderly consistent and expanding data base can be developed on a program upon which alternate support concepts can be realistically projected and tested.

A79-23629 Reliability and maintainability growth of a modern, high performance aircraft, the F-14A G Bigel and J Winsten (Grumman Aerospace Corp., Bethpage, NY) (Society of Reliability Engineers, Canadian Reliability Symposium, 5th, Ottawa, Canada, Oct 19, 20, 1978) Microelectronics and Reliability, vol 19, no 12, 1979, p 31 38

This paper presents an historical overview of the F-14A Reliabil ity and Maintainability growth with the concurrent impact on the logistic support posture. The design is traced from the RDT&E phase, where for the first time, comprehensive R&M parameters were established as requirements rather than goals. During the initial aircraft design, careful attention was given to the Reliability, Maintainability, and Serviceability requirements resulting in the incor poration of new test, servicing, handling and interchangeability features Through the incorporation of these features in the basic design, the Maintenance Manhours per Flight Hour, Mean Time to Repair, and Mission Success values were successfully achieved and demonstrated Improvements in reliability and maintainability have resulted in significant improvements in Elapsed Maintenance Time per Maintenance Action, loading of shop test equipment (2nd line Maintenance) and aircraft component removals (Author)

A79 23631 Reliability based quality /RBQ/ technique for evaluating the degradation of reliability during manufacturing L Neri, V Allen (US Army, Army Aviation Research and Develop ment Command, St Louis, Mo ), and R Anderson (IIT Research Institute, Chicago, III ) (Society of Reliability Engineers, Canadian Reliability Symposium, 5th, Ottawa, Canada, Oct 19, 20, 1978 J Microelectronics and Reliability, vol 19, no 1 2 1979 p 117-126

A reliability based quality (RBQ) program is being developed by AVRADCOM in order to assure that helicopter systems and components are reliable and cost effective. The RBQ growth process involves consideration of hardware test, failure, correction and retest activities. It is an iterative test fail correct process involving early assessment of process induced defects, the identification of reliability critical processes, and the implementation of improved processes or better tests. The present paper addresses the use of the RBQ approach in the production phase and discusses how to assess and control the reliability of a helicopter system or component as it leaves production by performing reliability and quality control analyses. BJ

A79-23632 CP-140 aircraft reliability program - A 'tailored' management approach R F Steiner (Society of Reliability Engineers, Canadian Reliability Symposium, 5th, Ottawa, Canada, Oct 19, 20, 1978) Microelectronics and Reliability, vol 19 no 1 2, 1979, p 133 139

The reliability program conducted during the Canadian CP-140 aircraft development and production phases is described. Such program constraints as low cost, small production run, and large mix of off-the-shelf, modified and newly developed avionics equipment dic tated the use of innovative and practical approaches in the reliability management aspect of the program. Particular consideration is given to tailoring the reliability program to meet the above constraints while improving the reliability effectiveness over prior aircraft development programs.

A79-23643 Estimation of reliability from multiple independent grouped censored samples with failure times known J E Bilikam (FMC Corp, San Jose, Calif) and A H Moore (USAF, Institute of Technology, Wright Patterson AFB, Ohio) *IEEE Transactions on Reliability*, vol R-27, Dec 1978, p 329-331

Failure times of one type aircraft engine component were recorded. In addition, life times are periodically recorded for unfailed engine components. The data are considered as multiple s-independent grouped censored samples with failure times known. The assumed failure model is the 2-parameter Weibuil distribution. Maximum likelihood estimates are derived. The exponential model is used for comparison. Monte Carlo simulation is used to derive s-bias and mean square error of the estimates. The asymptotic covariance matrix was computed for the sampling conditions studied. The maximum likelihood estimates of the reliability were obtained as a function of component operating time since overhaul. (Author)

A79-23741 Measurement and analysis of airport emissions P S Daley (USAF, Armament Development and Test Center, Tyn dall AFB, Fla ) and D F Naugle (North Carolina, University, Chapel Hill, N C ) Air Pollution Control Association, Journal, vol 29, Feb 1979, p 113-116 9 refs

This paper is of interest to those involved in regulation and analysis of aircraft related air pollution problems USAF efforts to measure and model airport pollution are summarized Efforts include (1) a joint EPA study at Williams AFB, AZ which involves both modeling and measurement, (2) photographic studies to track plume rise, (3) theoretical modeling studies to analyze airport pollution. It is concluded that the Williams study, soon to be completed, will greatly aid in determining the accuracy of airport air pollution dispersion models, that air quality modeling studies have shown that state of the art Air Force engines cannot be cost effectively modified to reduce pollution except possibly in the hydrocarbon area and that, at present, unpredictable thermal plume rise of aircraft exhausts renders model ineffective at locations close (less than 1 km) to the source (Author)

A79-23742 Atmospheric dispersion modeling F Pasquill Air Pollution Control Association, Journal, vol 29 Feb 1979, p 117 119 17 refs

Recent recommendations for modification of the P-G (Pasquill-Gifford) system used for point-source plume modeling are discussed Special aspects of modeling the dispersion of pollution from airport sources are examined. Recent approaches to point-source plume modeling are surveyed. P-G estimates of plume dispersion parameters in an idealized atmosphere boundary are considered. M.L.

A79-23743 Emissions of oxides of nitrogen from aircraft B C Jordan (US Environmental Protection Agency, Office of Air Quality Planning and Standards, Research Triangle Park, N C) and A J Broderick (FAA, Office of Environment and Energy, Washington, D C) Air Pollution Control Association, Journal, vol 29, Feb 1979, p. 119-124 8 refs

The effect on air quality of NO2 release from commercial aircraft is discussed. Topics considered include aircraft emissions and emission densities, the analytical basis for existing NOx standards, and the oxidation of NO to NO2. Information on the validation of models and the monitoring of NO2 is presented with attention to short term NO2 air quality. It is noted that no definitive procedure has yet been developed for relating aircraft NOx emissions to NO2 air quality.

A79-23744 Reducing air pollutant emissions at airports by controlling aircraft ground operations C G Gelinas (Pacific Environ mental Services, Inc., Santa Monica, Calif.) and H S L Fan (Peat, Marwick, Mitchell and Co, San Francisco, Calif.) *Air Pollution Control Association, Journal*, vol. 29, Feb. 1979, p. 125-128. 6 refs Research sponsored by the California Air Resources Board

Potential reductions in air pollutant emissions were determined for four strategies to control aircraft ground operations at two case study airports, Los Angeles and San Francisco International Airports Safety, cost, and fuel savings associated with strategy implementa tion were examined Two strategies, aircraft towing and shutdown of one engine during taxi operations, provided significant emission reductions. However, there are a number of safety problems asso ciated with aircraft towing. The shutdown of one engine while taxing was found to be the most viable strategy because of substan tial emission reductions, cost benefits resulting from fuel savings, and no apparent safety problems. (Author)

A79-23745 Updated model assessment of pollution at major US airports R J Yamartino and D M Rote (Argonne National Laboratory, Argonne, III) Air Pollution Control Association, Journal, vol 29, Feb 1979, p 128 132 12 refs FAA sponsored research

The air quality impact of aircraft at and around Los Angeles International Airport (LAX) is simulated for hours of peak aircraft operation and 'worst case' pollutant dispersion conditions An updated version of the Argonne Airport Vicinity Air Pollution (AVAP) model is used in the simulation, model refinements reflect new theoretical formulations and data from field programs at LAX, O'Hare, and John F Kennedy International Airports Maximum carbon monoxide concentrations at LAX are found to be low relative to the NAAQS Relatively high, widespread hydrocarbon levels indicate that aircraft emissions may aggravate oxidant problems near the airport Concentrations of oxides of nitrogen are high enough relative to proposed standards to warrant further study Similar modeling is underway for the O'Hare and JFK airports (Author)

A79-23796 Discrete time slice simulation of replacement requirements L L George (Texas A & M University, College Station Tex.) In Modeling and simulation Volume 9 Proceedings of the Ninth Annual Pittsburgh Conference Pittsburgh, Pa, April 27, 28, 1978 Part 4 Pittsburgh, Pa, Instrument Society of America 1978, p. 1297 1303 Grant No. AF-AFOSR 78 3501

The actuarial method computes the expected number of engine removals required to fly a specified number of hours. A time slice simulation based on the actuarial method generates a random sample of engine removals. The distribution function of the number of engine removals can be estimated from the simulated sample Consequently, moments and percentiles can be estimated in addition to the mean computed by the actuarial method. This paper proposes a refinement which increases simulation accuracy or reduces run time required to achieve desired accuracy. The refinement is to generate a piecewise exponential lifetime within the actuarial age interval where an engine dies instead of assigning the death time to the end point of the interval. This almost eliminates the bias present in the actuarial method and the time slice simulation. (Author)

A79-23797 \* A sensitivity analysis for the F100 turbofan engine using the multivariable Nyquist array G G Leininger and M L Borysiak (Toledo, University, Toledo, Ohio) In Modeling and simulation Volume 9 Proceedings of the Ninth Annual Pittsburgh Conference, Pittsburgh, Pa, April 27, 28, 1978 Part 4

Pittsburgh, Pa , Instrument Society of America, 1978, p 1327-1333 9 refs Grants No NsG 3171, No NsG 3084

In the feedback control design of multivariable systems, closed loop performance evaluations must include the dynamic behavior of variables unavailable to the feedback controller. For the multivariable Nyquist array method, a set of sensitivity functions are proposed to simplify the adjustment of compensator parameters when the dynamic response of the unmeasurable output variables is unacceptable. A sensitivity study to improve thrust and turbine tempera ture responses for the Pratt Whitney F100 turbofan engine demonstrates the utility of the proposed method. (Author)

A79-23850 Real-time simulation in air traffic control V D Hopkin *The Controller*, vol 17, Dec 1978, p 8, 10

A real-time simulation technique in the United Kingdom of air traffic control is reviewed with emphasis on the limitations of the technique when used for evaluation while controllers are fulfilling their normal roles Difficulties posed to real-time simulation by artificial boundaries and by traffic samples which constitute inputs to the system, the discrepancies between real-time air traffic control simulations and real-life systems, the acceptability to the controller of whatever is being investigated in real-time simulation are discussed. The limitations of the technique in evaluating stress and workload are analyzed and consideration is given to the value of linking real-time simulation. Basic uses of real-time simulation like aiding procedural training and familiarization, and allowing procedures and skills to be rehearsed and perfected are mentioned. A A

A79-23858 Separation and collision risk in air traffic control M Mizumachi (Tokyo, University, Tokyo, Japan) and T Ohmura (Mitsubishi Electric Corp. Ltd., Kamakura, Japan) *Electronics and Communications in Japan*, vol. 60, Nov. 1977, p. 86.93 8 refs Translation

In the existing air traffic control (ATC) system, collision risk is defined in terms of the minimum allowable separation between two aircraft flying on the same route. The allowable separation is evaluated on the basis of human experience. In this paper, the collision risk is defined anew using a stochastic model with the observation of the aircraft motion and prediction taken into account. The relation between the collision risk and separation is clarified. The relation between the collision risk and parameters such as the accuracy in the measurement of the aircraft motion is discussed. An effective automatic ATC system which will be applicable for the future radar ATC is proposed.

A79-23895 Some engineering property comparisons for 7050 and AZ 74 61 die forgings R J H Wanhill, L Schra, and H P Van Leeuwen (Nationaal Lucht- en Ruimtevaartlaboratorium, Amsterdam, Netherlands) *Engineering Fracture Mechanics*, vol 11, no 3, 1979, p 507-513, 515-524 33 refs Research supported by the Royal Netherlands Air Force and Nederlands Instituut voor Vliegtuigontwikkeling en Ruimtevaart

A comparison of some of the engineering properties of 7050 T736 and AZ 74 61 die forgings is made. The properties

investigated were strength, fracture toughness, stress corrosion resistance and fatigue life and crack propagation resistance. Some of the properties of these alloys are also compared with those of 7079 and DTD 5024 die forgings. It is concluded that 7050 possessed a superior combination of properties. However, the susceptibility of 7050 to general corrosion warrants extra consideration of corrosion protection systems applied to this alloy. (Author)

A79-23975 Winglets give USAF KC-135 new look in life Aviation Engineering and Maintenance, vol 3, Jan 1979, p 24-26

The function of the winglets, projected to be installed at the end of the KC-135 wings, and currently under testing at the Air Force Flight Development Laboratory, is described, together with a presentation of some technical aspects involving the installment. The use of the winglets is expected to improve range and fuel consumption by about 6% and enhance the overall operational capabilities of the aircraft Tests have shown though that the winglets have a torquing effect on the aircraft wing, requiring thus modifications on the wing The final series of flight tests will take place in the early 1980's A A

A79-24073 Vibration and flutter investigations of aircraft with special nonlinear structural properties (Schwingungs- und Flatteranalyse von Flugzeugen mit besonderen nichtlinearen Struktureigenschaften) O Sensburg and B Schoen (Messerschmitt Bolkow-Blohm GmbH, Ottobrunn, West Germany) Zeitschrift für Flugwissenschaften und Weltraumforschung, vol 2, Nov-Dec 1978, p 395-404 11 refs In German

This paper describes an analytical procedure to treat the influence of nonlinear structural properties - especially in the support mechanism of heavy wing loads - on the vibration and flutter behavior of modern combat aircraft. To get an approximation of the different kinds of vibration behavior of nonlinear structures, parameter variations using linearized limit values for the nonlinear elements are used to perform vibration and flutter calculations. A more accurate analysis method is developed in conjunction with a test model using a simplified mathematical model with nonlinear properties by applying the treatment of harmonic linearization

(Author)

A79-24077 The effects of lightning and nuclear electromagnetic pulse on the composite aircraft R Carri (Grumman Aerospace Corp, Bethpage, N Y) In Materials synergisms, Proceedings of the Tenth National Technical Conference, Kiamesha Lake, N Y, October 17-19, 1978 Azusa, Calif, Society for the Advancement of Material and Process Engineering, 1978, p 1-13 9 refs Contract No F33615-77-C-5169

The application of composite materials to aircraft fuselage and wing structures which contain the bulk of the subsystems, electronic components, critical cabling etc presents potential problems to the electromagnetic compatibility design engineer. This paper presents the results obtained for lightning strike attachment tests to a model aircraft fabricated in part from graphite/epoxy materials, and the numerical results of external and internal coupling for nuclear and lightning EMP mathematical model studies. In addition, basic conductivity data for the graphite/epoxy material and its shielding effectiveness with and without protection systems is also presented (Author)

A79-24078Composite wing/fuselage integral concept. MA Nadler and AMusicman (Rockwell International Corp. LosAngeles, Calif )InMaterials synergisms, Proceedings of the TenthNational Technical Conference, Kiamesha Lake, N Y , October17 19, 1978Advancement of Material and Process Engineering, 1978, p 14-29

It was found in a number of investigations that a composite construction of the wing/fuselage area would be vital for the implementation of performance objectives with respect to future Mach 2 class fighter aircraft Cost projections also showed that technically, highly ambitious, single-cure integral manufacturing approaches for the lower cover/substructure portion of the wing/ fuselage interface area will provide substantial savings over conventional composite construction, in which cover and substructure members are separately cured and both covers mechanically attached A concept overview is provided The tooling approach for low-cost fabrication of integral structure consists primarily of thin-rubber bladder molds combined with stiffening diaphragms Attention is given to program elements, subcomponent cost data, economic projections, and future plans G R

A79-24079 Advanced composite cover to substructure attachment technology C Ramsey (USAF, Flight Dynamics Laboratory, Wright Patterson AFB, Ohio) and H Forsch (Grumman Aerospace Corp, Bethpage, N Y) In Materials synergisms, Proceedings of the Tenth National Technical Conference, Kiamesha Lake, N Y, October 17-19, 1978 Azusa, Calif, Society for the Advancement of Material and Process Engineering, 1978, p 30-37 USAF-supported research

Integral composite wing skin substructure concepts were developed and evaluated in this program funded by the Air Force Flight Dynamics Laboratory, Structural Development Branch Tech nologies addressed included bonded unreinforced joints and joints reinforced by various Translaminar Reinforcement (TLR) concepts Flatwise tension strengths were obtained at 67 F, room temperature and 270 F for dry specimens These test data were correlated with an analytical prediction of the failure mode and load (Author)

A79-24080 Multidimensional advanced composites for improved impact resistance J W Herrick (Fiber Materials, Inc., Biddeford, Me.) In Materials synergisms, Proceedings of the Tenth National Technical Conference, Kiamesha Lake, N.Y., October 17-19, 1978 Azusa, Calif, Society for the Advancement of Material and Process Engineering, 1978, p. 38-50 Contract No N00019 77 C 0430

Graphite fiber composites often exhibit inadequate impact strength under certain types of loading conditions. Multidimensional (3D) composites have been explored as a possible solution to this problem. The impact behavior of various types of these specially woven and molded laminates was evaluated and compared to more conventional 2-dimensional laminates. The data indicate that selected 3D composites possess superior resistance to low velocity impact.

(Author)

A79-24081 Present and future developments in aerospace materials and structures C A Paez (Grumman Aerospace Corp, Bethpage, N Y) In Materials synergisms, Proceedings of the Tenth National Technical Conference, Kiamesha Lake, N Y, October 17 19, 1978 Azusa, Calif, Society for the Advancement of Material and Process Engineering, 1978, p 51-62

A survey shows that subsonic and low-supersonic aircraft are still being built primarily from aluminum alloys, and secondarily from steel and fiberglass. A sharp increase in titanium utilization did occur in the late 1960's, however, for high-load-intensity and high-temperature applications for the F-14 and F 15 fighters and the B-1 bomber The high adiabatic wall temperatures characteristic of flight in the high-supersonic regime dictated that airframes designed for aircraft such as the SR-71 and MIG-25 be made primarily from titanium and steel. Titanium processing is one area in which significant improvement seems imminent. Primary Adhesive Bonded Structures (PABST) appear well suited for transport and low supersonic speed aircraft. Most aerospace companies have already designed advanced composite structures for in-plane loading applications Critical areas of current development are related to the advanced composite wing-to fuselage component. Attention is also given to aspects of selective reinforcement and aircraft stealth requirements G R

A79-24082 Superplastic forming/diffusion bonding technology in the USAF/McDonnell BLATS program J F Schier, D J

Dorr (McDonnell Aircraft Co, St Louis, Mo), J R Williamson, and M L Griffith (USAF, Flight Dynamics Laboratory, Wright-Patterson AFB, Ohio) In Materials synergisms, Proceedings of the Tenth National Technical Conference, Kiamesha Lake, N Y, October 17-19, 1978 Azusa, Calif, Society for the Advancement of Material and Process Engineering, 1978, p 63-72

The Built-up Low cost Advanced Titanium Structures (BLATS) program has the objective to demonstrate the cost and weight advantages to be achieved in using advanced titanium fabrication technology in the design and manufacture of aircraft structures. The considered BLATS program is concerned with the demonstration of the cost and weight reductions of the new titanium technologies in a redesign of the F-15 Eagle aft fuselage structure. The production structure is nearly all titanium using current state of-the-art in a production application. A summary is presented of major design and fabrication structures being conducted in the first two phases of the seven-phase BLATS program. A description is provided of developments in an Air Force program concerned with a Superplastic Forming/Diffusion Bonded Aircraft Structure.

A79-24083 The PABST program - A validation of bonding primary structure E W Thrall, Jr (McDonnell Aircraft Co, Long Beach, Calif) In Materials synergisms, Proceedings of the Tenth National Technical Conference, Kiamesha Lake, N Y, October 17-19, 1978 Azusa, Calif, Society for the Advancement of Material and Process Engineering, 1978, p 73 81 8 refs USAF sponsored research

The Primary Adhesively Bonded Structure Technology (PABST) program has the objective to obtain experience regarding an employment of adhesive bonding in aircraft construction. In the PABST program, chromic acid anodize and phosphoric acid anodize were evaluated against the sulfuric acid, sodium dichromate etch which was to act as a baseline control treatment. The primary test for bond surface treatment durability was the wedge crack propagation test. From the results of comparative tests, phosphoric acid anodize was selected because no adhesive failures occurred within the full range of the test matrix. The PABST program design phase started with an all out search for fuselage structural arrangements that would be most amenable to bonding. Attention is also given to manufacturing studies and inspection methods.

A79-24084 Cast aluminum structures technology D D Goehler (Boeing Commercial Airplane Co., Seattle, Wash.) In Materials synergisms, Proceedings of the Tenth National Technical Conference, Kiamesha Lake, N.Y., October 17 19, 1978

Azusa, Calif, Society for the Advancement of Material and Process Engineering, 1978, p 82-90 Contract No F33615-76 C 3111

The objective of CAST is to establish necessary structural and manufacturing technologies and to demonstrate and validate the integrity, producibility, and reliability of cast aluminum primary airframe structures. The goal of the program is to demonstrate a minimum of 30% acquisition cost savings with no weight penalty. Attention is given to the design activities of the CAST program, the manufacturing methods, the fabrication of hardware, and full-scale primary structural castings can be designed and produced at a substantial cost savings and at a weight competitive with built up sheet metal and forged components.

A79-24085 Lowercost structure by substituting AF1410 steel for titanium G V Bennett (Rockwell International Corp., Los Angeles, Calif.) In Materials synergisms, Proceedings of the Tenth National Technical Conference, Kiamesha Lake, N.Y., October 17.19, 1978 Azusa, Calif., Society for the Advancement of Material and Process Engineering, 1978, p. 91.99 USAF-supported research A new high-strength, high-toughness steel has been developed by the Air Force as a low-cost substitute for annealed Ti-6AI-4V structures To validate the structural integrity of an AF1410 airframe component, a structural integrity program was conducted A typical 175-pound titanium airframe component was selected for study, and a 158-pound AF1410 steel fitting was designed to replace the titanium component Extensive mechanical property tests were conducted on three heats of material to establish design allowables Machinability and heat-treatment studies were conducted to maximize the cost-saving potential An AF1410 die forging with a 37 buy/fly ratio was produced, machined, heat treated, and subjected to full-scale spectrum load fatigue testing Projected savings of this 158-pound AF1410 substitute for Ti 6AI-4V is 303 percent, in addition to a slight weight saving (Author)

A79-24086 The comparative evaluation of prebond surface treatments for titanium M J Felsen (Lockheed-California Co., Burbank, Calif) In Materials synergisms, Proceedings of the Tenth National Technical Conference, Kiamesha Lake, N Y, October 17-19, 1978 Azusa, Calif, Society for the Advancement of Material and Process Engineering, 1978, p 100 107 8 refs

In certain military aircraft applications, adhesively bonded titanium joints on occasion have exhibited relatively poor environ mental resistance. Several recently developed candidate surface treatments have performed better than the prior treatments in selected laboratory testing, but there is a lack of consensus regarding the relative ranking among the various methods of surface prepartion A comparative evaluation is made of the performance of production processing. Factors which may contribute to a lack of correlation among test data from laboratory to laboratory are considered, including adhesive/surface treatment compatibility. (Author)

A79-24087 Moisture/temperature effects upon mean strength of composite-to-metal adhesively bonded joint elements R V Wolff (General Dynamics Corp., Materials Engineering Group, Fort Worth, Tex.) In Materials synergisms, Proceedings of the Tenth National Technical Conference, Kiamesha Lake, N.Y., October 17-19, 1978 Azusa, Calif, Society for the Advancement of Material and Process Engineering, 1978, p. 108-123

The effect of accelerated moisture exposures on the mean static strength of laminate-to metal adhesively bonded joint elements was investigated at several temperatures. Elements were designed to represent the materials and processes used in certain bonded assemblies for the full scale development version of General Dynamics' F-16 Air Combat Fighter. The test matrix for this study was composed of four laminate moisture levels (each obtained under constant temperature and humidity conditions), three element bonded lap lengths, and six test temperatures (over the range of -75 F to +270 F). Results are presented in terms of joint strength as a function of overlap and temperature (at constant temperature).

(Author)

A79-24089 A cyclic load test for environmental durability evaluation of bonded honeycomb structure K M Harriman and M C Locke (Boeing Co, Seattle, Wash.) In Materials synergisms, Proceedings of the Tenth National Technical Conference, Kiamesha Lake, N Y, October 17-19, 1978 Azusa, Calif, Society for the Advancement of Material and Process Engineering, 1978, p. 138 148

A cyclic load test was developed to evaluate environmental durability of bonded square-edge honeycomb structure Various adhesive bonding technologies relative to surface preparation methods, adhesive systems, core materials, and edge sealing were investigated Comparative long-term durability of different bonding systems was determined under a cyclic load in a harsh environment such as 140 F/condensing humidity, and simulated flight cycling environment (GAG) Results to date have shown the test technique to be discriminating in differentiating old bonding technology versus new, improved bonding materials and proceses (Author) A79-24090 Tooling and assembly procedures, serviceability program elements M A Nadler and L J Costanza (Rockwell International Corp., Los Angeles, Calif.) In Materials synergisms, Proceedings of the Tenth National Technical Conference, Kiamesha Lake, N Y, October 17-19, 1978 Azusa, Calif., Society for the Advancement of Material and Process Engineering, 1978, p. 149 165 Contract No F33615-76-C-5344

Rockwell's Advanced Composites Serviceability program is designed to determine critical effects of defects and to develop and verify rational accept/reject criteria Four types of elements repre senting typical primary aircraft structures are being fabricated in a production environment to assess the validity of the analytical and quality assurance methods under development. The paper discusses a number of tooling and assembly features of general interest used in fabricating these elements. (Author)

A79-24091 Radome design/fabrication criteria for super sonic EW aircraft C A Paez (Grumman Aerospace Corp., Bethpage, N Y ) In Materials synergisms, Proceedings of the Tenth National Technical Conference, Kiamesha Lake, N Y, October 17-19, 1978 Azusa, Calif, Society for the Advancement of

Material and Process Engineering, 1978, p. 166-186 The EF 111A Tactical Jamming System (TJS) is the latest U S Air Force tactical aircraft to be dedicated specifically to electronic warfare (EW) The supersonic EF-111A is capable of flying with, and providing, protective jamming coverage for the tactical strike force throughout its entire mission profile. The main purpose of this aircraft is to detect, identify, and nullify enemy radars across a wide frequency range. The functional purpose of the radome is to protect the avionic system antenna from damage in a flight environment and at the same time provide adequate structural strength and surface contour for the flight dynamics of the aircraft. Attention is given to radome design structural considerations, weapons bay radome design, fin-fairing radome design, and electrical testing. G.R.

A79-24093 Pressure-controlled thermal expansion molding of advanced composite RPV wing structure J J Grosko (Lockheed-Georgia Co, Marietta, Ga) In Materials synergisms, Proceedings of the Tenth National Technical Conference, Kiamesha Lake, N Y, October 17 19, 1978 Azusa, Calif, Society for the Advancement of Material and Process Engineering, 1978, p 194-210 Contract No F33657 76 C-0713

The development of integral tool heating and of gas-filled pressure-control cavities in elastomeric mandrels used to form integral structure in one cure cycle is discussed. The structure addressed by this development is the outboard pylon to-tip segment of the Teledyne Ryan BGM-34C. Remotely Piloted Vehicle (RPV) wing Tying this structure to the inanufacturing technology development, a preliminary design of the wing structure was performed and used to define process development test articles. Pay off potential of the application of this technology in terms of cost and weight savings versus this metal wing baseline is reviewed. This program was due for completion in October 1978. (Author)

A79-24099 Application of the isothermal square bend process to F14 wing beams A G Metcalfe and E C Thorsrud (Solar Turbines International, San Diego, Calif) In Materials synergisms, Proceedings of the Tenth National Technical Conference, Kiamesha Lake, N Y, October 17 19, 1978 Azusa, Calif, Society for the Advancement of Material and Process Engineering, 1978, p 275-281

The Square Bend process grew out of application of isothermal rolling to sheet metal fabrication. It was applied to titanium alloy sheet where large radius bends formed by press brake forming were ironed down onto tooling with rolls. The rolls, workpiece, and tooling are heated by passage of electrical current so that the work piece is at the desired working temperature while the rolls and tooling are hot enough to eliminate chilling of the workpiece. The process has been demonstrated in laboratory type samples of Z-beams and channels and is ready to be applied to aircraft and engine

hardware The Square Bend process is discussed and a description is presented of plans for applying the process to the F14 wing beam G R

A79-24100 Experience with net-shape processes for titanium alloys R H Witt (Grumman Aerospace Corp., Bethpage, N Y) and W T Highberger (U S Naval Air Systems Command, Washing ton, D C) In Materials synergisms, Proceedings of the Tenth National Technical Conference, Kiamesha Lake, N Y, October 17-19, 1978 Azusa, Calif, Society for the Advancement of Material and Process Engineering, 1978, p 282-305 6 refs Navy Contract No 5018-002 4, Contracts No N00019 70-C-0598, No N00019-74-C-0301, No N00019-76-C-0143

The feasibility of producing complex, deep-pocketed titanium alloy shapes typical of airframe structural components by hot isostatic pressing (HIP) prealloyed powders to near net-shapes in one operation was demonstrated Results of studies on powders, net-shapemaking capabilities, parameter control, NDI acceptance, flight quali fication and cost evaluations are presented As a result of this program, a HIP'd F 14A fuselage brace has been installed for flight (Author)

A79-24103 Hot isostatic pressing structural materials for ramjet applications F L Banta (United Technologies Corp., Chemi cal Systems Div., Sunnyvale, Calif.) In Materials synergisms, Proceedings of the Tenth National Technical Conference, Kiamesha Lake, N Y, October 17 19, 1978 Azusa, Calif., Society for the Advancement of Material and Process Engineering, 1978, p. 330-338

Complex ramjet inlet turn and dump configurations were cast by the investment process from 17-4 pH stainless steel and treated by a secondary operation (hot isostatic pressing) to enhance mechanical and fracture toughness properties. The effects of this treatment were evaluated by microstructural examination, tensile tests, and fracture toughness properties determinations in benign (K1c) and hostile (K1scc) environments. Mechanical properties tests were made on weldments produced by the gas tungsten arc process, which was used to assemble these castings into a ramjet combustion chamber.

(Author)

A79-24106 Oxide morphologies on aluminum prepared for adhesive bonded aircraft structures J D Venables, D K McNamara, J M Chen, T S Sun (Martin Marietta Laboratories, Baltimore, Md), and R Hopping (Martin Marietta Aerospace, Baltimore, Md) In Materials synergisms, Proceedings of the Tenth National Technical Conference, Kiamesha Lake, N Y, October 17-19, 1978 Azusa, Calif, Society for the Advancement of Material and Process Engineering, 1978, p 362-376 23 refs

The high resolution capabilities of a scanning transmission electron microscope (STEM) operated in the SEM mode have been used to examine the morphology of oxides on AI surfaces prepared for adhesive bonding by three commercial processes used in the aircraft industry High resolution (about 30 A) stereo micrographs obtained in this manner provide striking visual evidence for fine oxide protrusions which apparently interlock with the adhesive to enhance bond strength (Author)

A79-24107 An automated system for phosphoric acid anodizing of aluminum alloys G Carrillo (Rohr Industries, Inc., Riverside, Calif.) In Materials synergisms, Proceedings of the Tenth National Technical Conference, Kiamesha Lake, N.Y., October 17-19, 1978 Azusa, Calif., Society for the Advancement of Material and Process Engineering, 1978, p. 377 396

The described automated system for phosphoric acid etching of aluminum alloys can process aluminum alloys through either an FPL cycle or a phosphoric acid anodize cycle, separately or in alternate cycles without interruption. Three seven-step procedures are characterized. Attention is directed to cycle selection, rack design, and the A-line layout and construction.

A79-24111 Structural design, tooling and manufacturing of a composite YF-16 forward fuselage F Spelce (General Dynamics Corp., Fort Worth, Tex.) In Materials synergisms, Proceedings of the Tenth National Technical Conference, Kiamesha Lake, N.Y., October 17 19, 1978 Azusa, Calif, Society for the Advancement of Material and Process Engineering, 1978, p 441-451

A composite forward fuselage for the YF-16 aircraft was fabricated with the goal of demonstrating the advantages of advanced composite materials in an aircraft structure. Stiffened sheet construction was used as the basic structural configuration. A unique method of manufacturing large graphite/epoxy shell type curing molds was developed. Methods will be described by which large fiberglass/epoxy curing molds may be used in such a manner that the differential of thermal expansion will not affect the size and fit of the graphite/ epoxy panels being cured. Silicone rubber mandrels were used for forming hat stiffened fuselage side panels, bulkheads and removable doors Mechanical fastening methods were used to fasten the com posite panels and components to other metal parts of the fuselage assembly. Weight and cost savings were realized through the use of composite materials, innovative tooling and the ability to reduce the parts count in a composite structure. In conclusion, this paper discusses (1) the purpose for building an advanced composite for ward fuselage, (2) data on the fuselage component, and (3) the results of tests on the fuselage (Author)

A79-24122 Material and process control - Aircraft integral fuel tanks L H Tasker and P G Steinweg (USAF, Sacramento Air Logistics Center, McClellan AFB, Calif) In Materials synergisms, Proceedings of the Tenth National Technical Conference, Kiamesha Lake, N Y, October 17 19, 1978 Azusa, Calif, Society for the Advancement of Material and Process Engineering, 1978, p 561-574

The F 111 aircraft is built with integral fuel tanks in order to meet range requirements. An integral fuel tank is formed when the aircraft structure is sealed at the joints to allow fuel storage. Two types of fuel tank sealants are used (1) polyester is used in the faying surfaces and for structural voids, and (2) polysulfide is used for fillet sealing. The fuel tanks also contain bonded structures joined with nitrile/phenolic and epoxy based adhesives. A special desealant and an effective detergent cleanser are also used. Attention is focused on principles and techniques to be applied during construction and repair in order to obtain reliable low maintenance integral fuel tanks. Adherence to the identified principles will lead to a leak-free system, whereas violation of any of them can result in a leak-prone system.

A79-24123 Adhesive sealing - A fuel leak deterrent W M Scardino (USAF, Materials Laboratory, Wright Patterson AFB Ohio), D Strickland, and J Stiver (USAF, Acquisition Logistics Div, Wright Patterson AFB, Ohio) In Materials synergisms, Proceedings of the Tenth National Technical Conference, Kiamesha Lake, N Y, October 17-19, 1978 Azusa Calif, Society for the Advancement of Material and Process Engineering, 1978, p 575 586

The Air Force has been experiencing integral fuel tank leak problems with many of its aircraft types Examination of fuel tank leak maintenance costs reveals that the aircraft types with the best integral fuel tank leak performance over the past 20 yr experience are the F 102 and F 106, which have used a structural thermosetting adhesive in the faying surfaces of the fuel tanks. The sealing proce dure and tests used for F 102 and F 106 are applied during the assembly of a C 130 aircraft wing. The background of the original sealing process and the C 130 adhesive development are described. The aircraft is now undergoing successful flight testing.

A79-24124 Development and flight test evaluation of fuel tank sealants for Mach 3+ aircraft M F George, Jr and R V Burton, Jr (Lockheed California Co, Advanced Development Pro jects Div, Burbank, Calif) In Materials synergisms Proceedings of the Tenth National Technical Conference, Kiamesha Lake, N Y, October 17-19, 1978 Azusa, Calif, Society for the Advancement of Material and Process Engineering, 1978, p 587 597

The contribution of the Lockheed SR 71 Mach 3+ aircraft in fluoroelastomer integral fuel tank sealant development is discussed including evaluation techniques, required material properties and developmental problems. To provide continuity, a brief historical evolution of material systems is presented beginning with the single component systems and later, the two component compositions, which finally resulted in the present materials. The SR-71 develop ment and testing continues with improved materials such as fluoro silicones, fluorocarbon-fluorosilicone hybrids (FCS 210) and other new classes of fluorinated polymers presently in development.

(Author)

A79-24125 Dynamic laboratory evaluation of integral fuel-tank sealants W R Mallory, E V Harbert, Jr (Systems Research Laboratories, Inc, Dayton, Ohio), and W F Anspach (USAF, Materials Laboratory, Wright-Patterson AFB, Ohio) In Materials synergisms, Proceedings of the Tenth National Technical Conference, Kiamesha Lake, N Y, October 17-19, 1978

Azusa, Calif, Society for the Advancement of Material and Process Engineering, 1978, p. 598-609 Contract No F33615-76 C 5253

The paper describes the design features and capabilities of a bench-scale fuel-tank-sealant test apparatus that subjects the sealant material in the laboratory to mechanical forces, pressures, temperatures, and fuel exposure conditions closely simulating those experienced in aircraft integral fuel tanks during flight. The test apparatus consists of two chambers which simulate the outside and inside of the fuel tank. The system can simulate a complete flight profile including fuel loading, take off, cruise and high speed flight, landing, and shutdown. More importantly, the equipment allows automatic evaluation of elastomeric sealants using a variety of joint configurations, and provides a cost effective reliable selection of the optimum sealant and/or sealing system for the aircraft.

A79-24131 Temperature/humidity criteria for advanced composite structures B Wollner (Northrop Corp., Aircraft Group, Hawthorne, Calif) In Materials synergisms, Proceedings of the Tenth National Technical Conference, Kiamesha Lake, N Y, October 17-19, 1978 Azusa, Calif, Society for the Advancement of Material and Process Engineering, 1978, p 672-683 5 refs

Temperature and humidity criteria for design of advanced composite structures are developed for an advanced tactical aircraft configuration Application of these parameters to determine the moisture content and distribution within fiber reinforced composite elements under conditions simulating the design service life is described Results indicate that the moisture content characteristics will depend upon the complete environmental history experienced during the service life, when advanced composite materials are utilized (Author)

A79-24134 Repair of directionally solidified airfoil com ponents J W Lee, R P Schaefer, and C A Voehringer (United Technologies Corp, Government Products Div, West Palm Beach, Fla) In Materials synergisms, Proceedings of the Tenth National Technical Conference, Kiamesha Lake, N Y, October 17 19, 1978

Azusa, Calif, Society for the Advancement of Material and Process Engineering, 1978, p 733 745 Contracts No F33615-76 C 5151, No F33615 75-C-5114

Repair procedures have been established by the aircraft company for directionally solidified jet engine turbine vane components. These procedures were established through the application of advanced joining (TLP bonding) technology, improved local fixion weld repairs, and recoating techniques. These components will be repaired, using the established procedures, by a repair vendor. Engine testing will follow to qualify both the procedures and the vendor.

(Author)

A79-24142 A helicopter fuselage design concept R W Pinckney and T W Griffith (Boeing Vertol Co, Philadelphia, Pa) In Materials synergisms, Proceedings of the Tenth National Technical Conference, Kiamesha Lake, N Y, October 17-19, 1978

Azusa, Calif , Society for the Advancement of Material and Process Engineering, 1978, p. 889-897

A series of advanced technology components for use in a large (148,000-pound gross weight) tandem rotor helicopter were developed and tested by a US aerospace company These systems were incorporated into a flightworthy prototype airframe, the XCH-62 heavy-lift helicopter Two basic structural concepts were considered for the prototype airframe, including conventional skin and stringer designs and adhesively bonded honeycomb panel structure. The sandwich panel concept was selected for the primary fuselage structure, and a flightworthy fuselage was constructed. The results of the design trade study are discussed along with the tooling used to produce the large structural honeycomb panels, and the materials and processes which will be used to insure long and maintenance free production airframe performance.

A79-24144 Turbine airfoil repair W R Young (General Electric Co, Cincinnati, Ohio) In Materials synergisms, Proceedings of the Tenth National Technical Conference, Kiamesha Lake, N Y, October 17 19, 1978 Azusa, Calif, Society for the Advancement of Material and Process Engineering, 1978, p 924-938

Gas turbine airfoils which are exposed to high temperature, oxidizing, gas environment sometimes require repair and refurbish ment to extend operating life Repair developments which incor porate removal of oxides from thermal fatigue cracks by fluoride ion cleaning are described, including process parameters and surface interactions with R'80 nickel base superalloy Results of crack repair by a novel braze diffusion process known as Activated Diffusion Healing (ADH) are presented including ADH joint mechanical properties and microstructure (Author)

A79-24177 # Laboratory fire testing of cabin materials used in commercial aircraft C P Sarkos, J C Spurgeon, and E B Nicholas (FAA National Aviation Facilities Experimental Center, Atlantic City, NJ) *Journal of Aircraft*, vol 16, Feb 19/9, p 78 89 22 refs

The purpose of this paper is to familiarize individuals with the kinds of materials currently used in the cabin interior of a commer cial airliner, to describe some of the more important fire tests used to evaluate these materials, and to summarize the behavior of these cabin materials when subjected to each of the fire test methods Specifically, a detailed description is presented of the following respective test methods for flammability, smoke, and toxic gas emissions vertical Bunsen burner test, National Bureau of Standards (NBS) smoke chamber, and a combustion tube furnace test Fire test data on 75 cabin materials are summarized for burn length, flame-out time, specific optical density (D(s)) of smoke, and yields of hydrogen cyanide (HCN) and carbon monoxide (CO)

A79-24178 # Total pressure recovery of flared fan nozzles used as inlets T G Keith, Jr, T N Obee (Toledo, University, Toledo, Ohio), and D A Dietrich (Texas A & M University, College Station, Tex.) Journal of Aircraft, vol. 16, Feb. 1979, p. 110-115.7 refs

A simple expression has been developed which accurately represents the total pressure recovery of a flared exhaust nozzle when it is used as an inlet. Physically such a situation can arise during the reverse-thrust operation of a variable pitch fan jet. The formula is written in terms of the freestream and duct. Mach numbers and contains two empirical coefficients. One coefficient is associated with internal flow losses in the nozzle and can be found from a static engine test. The other coefficient is associated with flow losses in the external field of the nozzle and can be approximated from existing cone drag data. The developed expression produces an excellent fit of measured total pressure recoveries, differences between calculated and experimental values were generally less than 0.5% (Author)

A79-24179 \* # Calculated hovering helicopter flight dynamics with a circulation-controlled rotor W Johnson (NASA, Ames Research Center, U S Army, Aeromechanics Laboratory, Moffett Field, Calif ) and I Chopra (NASA, Ames Research Center, Moffett Field, Calif ) *Journal of Aircraft*, vol 16, Feb 1979, p 124-128 5 refs

The flight dynamics of a hovering helicopter with a circulationcontrolled rotor are analyzed. The influence of the rotor blowing coefficient on the calculated eigenvalues of the helicopter motion is examined for a range of values of the rotor lift and the blade flap frequency. The control characteristics of a helicopter with a circulation-controlled rotor are discussed. The principal effect of the blowing is a reduction in the rotor speed stability derivative. Above a critical level of blowing coefficient, which depends on the flap frequency and rotor lift, negative speed stability is produced and the dynamic characteristics of the helicopter are radically altered. The handling qualities of a helicopter with negative speed stability are probably unacceptable without a stability augmentation system.

(Author)

A79-24183 Longhorns into service M Hirst and J Mars den Flight International, vol 115, Feb 10, 1979, p 401-405

The new Learjet 28/29 Longhorn, in service since March 1979, is discussed including structure and performance capabilities. The span, length, height, and wing area are 13 35 m, 14 51 m, 3 73 m, and 24 57 sq m respectively, with the maximum cruising speed estimated at 464 kt at 12,500 m. The use of the winglets minimizes the drag increase occuring at the cruising speeds and altitudes envis aged for Longhorn by spreading the rotational energy in each vortex. From a 13,500 ib take off the aircraft can reach 51,000 ft without a break in less than 35 min while using about 1,200 lb of fuel, with cabin pressurization system operating at a differential of 9.4 lb/sq in and providing an 8,000 ft equivalent pressure altitude at the maximum cruising height.

#### A79-24194 # Longitudinal motion of an aircraft in unsteady flow (Podelny pohyb letounuls uvazenim nestacionarnosti proudeni) V Pokorny Zpravodaj VZLU, no 5, 1978, p. 217 224 6 refs. In Czech

Formulas are derived for the frequency characteristics of the longitudinal motion of an aircraft in turbulence. The inputs are the harmonic changes of vertical gusts and elevator and aileron deflections imposed to avoid undesirable aircraft responses. Aircraft defor mations and compressibility effects are neglected. Attention is focused on deriving simple expressions for the effect of unsteadiness of the flow. Expressions of different degrees of approximation are obtained and are applied to the calculation of the frequency characteristics of a small transport aircraft. The results show the importance of taking unsteady flow effects into account. PTH

#### A79-24195 # Applicability of certain plastics in aviation industry from viewpoint of toxicology (PouziteInost nekterych plastu v letectvi z toxikologickeho hlediska) J Luxa Zpravodaj VZLU, no 5, 1978, p 225-234 15 refs In Czech

The degradation behavior of a number of commonly used plas tics in the aviation industry are reviewed, and results of thermogravi metric and gas chromatography studies of the stability of several plastics are presented and discussed in terms of their toxicological implications. It is shown that in the industry one must not merely take into account the temperature limits of application of a plastic as dictated by mechanical reasons, but rather temperature norms should be considered that are based on possible toxic effects.

A79-24196 # Method for design and manutacture of the stage of a radial compressor (Metoda navrhu a vyroby stupne radial niho kompresoru) V Vanek and O Matousek *Zpravodaj VZLU*, no 6, 1978, p 257-269 In Czech

The paper describes a method for the thermodynamic design of the flow section of a radial compressor rotor. Special tools and cutting techniques used in constructing a radial compressor stage are mentioned. An algorithm for geometric design of the flow region of a bladeless and semibladeless diffusor is given. Milling procedure for a duct type diffusor is described. PTH

A79-24214 # Effects of periodic changes in free stream velocity on flows over airfoils near static stall L S Saxena, A A Fejer, and M V Morkovin (Illinois Institute of Technology, Chicago, III) In Nonsteady fluid dynamics, Proceedings of the Winter Annual Meeting, San Francisco, Calif, December 10-15, 1978 New York, American Society of Mechanical

Engineers, 1978, p 111 116 6 refs Grant No DAHC04 75 G 0142 This investigation aims at the understanding of unsteady flows over lifting surfaces. It is a study of sinusoidally oscillating flows over stationary NACA 0012 airfoils set at angles of attack close to the angle of stall, which is the same in the oscillating flows as in steady flow At the moderate amplitudes of these tests (18% of the mean velocity) the flow over the airfoil is quasi-steady provided the frequency of oscillations is low. At high frequencies and angles below stall angle, the unsteadiness alters some of the details of the flow but globally the flow is again guasi-steady. However above stall angle, and at high frequencies the quasi-steady character of the flow disappears completely, the average normal force exceeds the steady flow value by 60% and exhibits large periodic excursions from the mean These drastic changes seem to imply that modeling the dynamic stall of helicopter blade profiles in wind tunnels requires simultaneous oscillations of the free stream and of the angle of attack Comparison with flows incorporating boundary layer trips revealed Reynolds number independence (Author)

A79-24215 # Engineering analysis of dynamic stall L E Ericsson and J P Reding (Lockheed Missiles and Space Co, Inc, Sunnyvale, Calif) In Nonsteady fluid dynamics, Proceedings of the Winter Annual Meeting, San Francisco, Calif, December 10-15, 1978 New York, American Society of Mechanical Engineers, 1978, p 117 123 23 refs

An earlier developed quasi-steady analytic method has been shown to give predictions that are in good agreement with experimental dynamic stall results as long as the oscillation amplitude and frequency are of moderate magnitudes. In the present paper this quasi steady method is extended to include the transient effect of the 'spilled' leading edge vortex, thereby providing simple analytic means for prediction of dynamic stall characteristics at high frequencies and large amplitudes. The veracity of the method is demonstrated by critical comparisons with the extensive experiments performed by Carr, et al. (Author)

A79-24216 # Numerical predictions of the unsteady lift development on airfoils in a viscous fluid R B Kinney (Arizona, University, Tucson, Ariz) In Nonsteady fluid dynamics, Proceedings of the Winter Annual Meeting, San Francisco, Calif, December 10-15, 1978 New York, American Society of Mechanical Engineers, 1978, p 125-134 17 refs Research supported by the Alexander von Humboldt Stiftung

The unsteady two-dimensional viscous flow about an airfoil is predicted using numerical solutions to the Navier-Stokes equations. The airfoil is taken to be fixed, and the fluid streams past it in a prescribed manner. The forces acting on the airfoil are determined as a function of time. Results are presented for a 9% thick Joukowski airfoil which is symmetrical about the chord. The speed of the onset flow is assumed to change impulsively from zero to some constant value. The instantaneous direction of the onset flow is a prescribed function of time. Calculations are performed for Reynolds numbers of 1000 and 10,000. At the lower Reynolds number, the lift-variation with time is determined for prescribed constant flow angles of 5, 10, and 15 deg, as measured from the chord. At the higher Reynolds number, the flow angle varies with time, starting from 0 deg and reaching a maximum of 5 deg. Results are also presented at

the higher Reynolds number for a periodically varying flow angle (Author)

A79-24217 # Drag on an oscillating airfoil in a fluctuating free stream S B R Kottapalli and G A Pierce (Georgia Institute of Technology, Atlanta, Ga) In Nonsteady fluid dynamics, Proceed ings of the Winter Annual Meeting, San Francisco, Calif, December 10-15, 1978 New York, American Society of Mechanical Engineers, 1978, p 135-145 33 refs

An analytical study is presented regarding the unsteady skin friction drag of an oscillating airfoil exposed to a fluctuating free stream speed. Both laminar and turbulent conditions are covered in the analysis. The unsteady potential flow pressure and velocity distributions required for the subsequent boundary layer analysis are obtained by an approximate development. The time-dependent boundary layer is solved by a finite difference scheme. It was found that depending on the values of the phase difference between free stream fluctuations and airfoil oscillations, reduced frequency, and amplitude of free stream fluctuations, the drag can either lead or lag the free stream (Author)

A79-24218 # Wake induced time-variant aerodynamics including rotor-stator axial spacing effects. S Fleeter, R L Jay, and W A Bennett (General Motors Corp., Detroit Diesel Allison Div., Indianapolis, Ind.) In Nonsteady fluid dynamics, Proceedings of the Winter Annual Meeting, San Francisco, Calif, December 10-15, 1978 New York, American Society of Mechanical Engineers, 1978, p. 147-163. 18 refs. Contract No F49620-77-C-0024

A serious design consideration in the gas turbine industry is related to the possible failure of rotor and stator airfoils as a result of aerodynamic excitations. A description is presented of an experimental research program which had the overall objective to obtain fundamental unsteady forced response aerodynamic data necessary to quantify the effect of rotor-stator axial spacing. This is accomplished by measuring the aerodynamically induced fluctuation pressure distribution in a downstream vane row of realistic geometry, with the primary source of excitation being the wakes from the upstream rotor blading. Two rotor-stator axial spacing ratios, representative of those found in advanced design compressors, are investigated over a wide range of reduced frequency values and compressor steady-state operating conditions.

A79-24219 # Effect of compressor geometry on the unsteady regimes of a low speed compressor J. Fabri and Y Le Bot (ONERA, Châtillon-sous-Bagneux, Hauts-de-Seine, France) In Nonsteady fluid dynamics, Proceedings of the Winter Annual Meeting, San Francisco, Calif, December 10-15, 1978

New York, American Society of Mechanical Engineers, 1978, p 165-173 8 refs Research supported by the Societé Nationale d'Etude et de Construction de Moteurs d'Aviation (ONERA TP no 1978-68)

A systematic investigation of the effect of blade geometry on the off-design performance and unsteady regimes of a two-stage, low speed axial compressor is presented. The experimental results show that the performance and stall limit of each rotor as well as the nature of the after-stall regime, rotating stall or flow separation from the casing wall, is the same for the multistage compressor and the isolated rotor. However, if both rotors do not have the same blade geometry, rotating stall affects the whole compressor only if the first stage initiates it, and in the case of wall separation, this phenomenon is restricted to the stage in which it is initiated. (Author)

A79-24220 # A fundamental criterion for the application of rotor casing treatment E M Greitzer (MIT, Cambridge, Mass.), J P Nikkanen, D E Haddad, R S Mazzawy (United Technologies Corp., Pratt and Whitney Aircraft Group, East Hartford, Conn.), and J D Joslyn (United Technologies Research Center, East Hartford, Conn.) In Nonsteady fluid dynamics, Proceedings of the Winter Annual Meeting, San Francisco, Calif, December 10-15, 1978 New York, American Society of Mechanical Engineers, 1978, p. 175-184, 12 refs.

An experimental investigation has been carried out on the influence of grooved casing treatment on the stall margin of a compressor rotor. Tests were conducted with two rotor builds having different solidities (but all other parameters identical) so that one of the rotors exhibited a wall, or casing, type of stall, while the other showed a blade stall. It was found that the casing treatment, when compared to the solid casing, was very effective in increasing the stall margin of the wall stall configuration, whereas there was little or no change in the stall point of the blade stall configuration. Detailed relative frame measurements of the rotor exit flow field were also taken as part of the program. These showed that in a wall stall situation, the use of casing treatment produced a substantial decrease in the relative total pressure defect, compared with the solid casing, while this was not true for the blade stall type of blading. The results of the experiments, both in overall measurements and in the detailed relative frame traverses, support the hypothesis that casing treatment is effective only in a situation in which a wall stall exists (Author)

A79-24221 # An experimental study of pulsating flow in a three stage axial flow compressor R E Peacock and D K Das (Cranfield Institute of Technology, Cranfield, Beds, England) In Nonsteady fluid dynamics, Proceedings of the Winter Annual Meeting, San Francisco, Calif, December 10-15, 1978

New York, American Society of Mechanical Engineers, 1978, p. 185-191 8 refs. Research sponsored by the Ministry of Defence (Procurement Executive)

A description is given of a series of experiments involving a three-stage version of an aircraft type compressor whose inlet flow was disturbed by a time-dependent axial pulsation of approximately sine-wave form. The effect of pulsation on compressor performance was a sharp reduction in mass flow. The compressor pressure ratio was increased above that in steady-state operation, irrespective of pulsation frequency. The pulsations produced by the discrete frequency generator were attenuated through the compressor. The waveforms produced over the frequency range considered in the test suggest that, as a means of producing sine-wave type pulsations, a discrete frequency generator of the type used may have a useful operating band bounded at low frequency by the geometry of the generator and at high frequency by edge effects from the generator spokes.

A79-24235 Failure analysis of aerospace components T W Heaslip (Transport Canada, Aviation Safety Bureau, Ottawa, Canada) In Metallography in failure analysis, Proceedings of the Symposium, Houston, Tex, July 17, 18, 1977

New York, Plenum Press, 1978, p 141-165

The techniques employed by the Aviation Safety Engineering Facility in Canada include Scanning Electron Microscopy (SEM), X-ray energy dispersive techniques, and metallographical studies. The SEM capability is unique in that the Engineering Facility has one of the few real time 3-dimensional image generation systems used in failure analysis in the world. This technique takes out the guesswork on topography analysis which is required when using 2 dimensional projection. The technologically current X-ray spectrometric analysis capability makes it possible to conduct the qualitative and semiquantitative chemical analysis of bulk materials, specific zones of parts, grains, phases, and residue on fracture faces and adjacent surfaces A description is given of two case histories to demonstrate the use of these tools and the essential nature of the techniques in comprehensive failure analysis.

A79-24236 # Air Force Space Laser Communications G Derossi (USAF, Space and Missile Systems Organization, Los Angeles Air Force Station, Calif ) In Holography A view of the future, Proceedings of the Joint Symposium, Los Angeles, Calif , January 20, 1979 Symposium sponsored by the American Institute of Aeronautics and Astronautics and World Future Society Los Angeles, Calif , American Institute of Aeronautics and Astronautics, Inc, 1979, p 38-43 The Air Force Laser Communications (LASERCOM) Program started with system concept and component design in the early 1970s By 1973 the system that had evolved demonstrated data rates of up to one gigabit per second with a bit error rate of 0 000001 for 40,000 km simulated links. System capabilities were demonstrated starting with 1975 to demonstrate an engineering feasibility model of a gigabit-per-second space qualifiable transmitter and a brassboard receiver. The next phase of demonstration started in 1977 when the LASERCOM system began operation at the White Sands Missile Range. These demonstrations include ground to ground links of up to 20 km and aircraft-to ground links of up to 50 km, dynamic far-field acquisition, tracking, and two-way communications are demonstrated.

A79-24254 Stress-peen straightening of complex machined aircraft parts R D Skinner (Lockheed-California Co., Burbank, Calif ) In Formability topics Metallic materials, Proceedings of the Symposium, Toronto, Canada, May 4, 1977

Philadelphia, Pa, American Society for Testing and Materials, 1978, p 100 121 6 refs

A new technique (the stress peen forming process) for the forming and straightening of complex machined aircraft parts has been developed which uses shot peening of the part while the latter is restrained to a predetermined, elastic tensile stress. The process demonstrates excellent predictability by balancing the stress profile across the cross section and provides ideal compressive stresses on all surfaces. The development of the process from the initial theory to preliminary straightening tests is reviewed. Emphasis is placed on the development of a mathematical model which (1) determines the initial stress in a complex forged part after it has been restored to its straightened position and (2) predicts the amount of elastic prestress and permits the determination of the selected peening process parameters required for balance stress equilibrium across the section.

A79-24291 # Heat transfer investigation of laminated turbine airfoils G P Liang (United Technologies Corp., Pratt and Whitney Aircraft Group, West Palm Beach, Fla ) and J W Fairbanks (US Department of Energy, Div of Power Systems, Washington D C ) In Gas turbine heat transfer 1978, Proceedings of the Winter Annual Meeting, San Francisco, Calif, December 10 15 1978 New York, American Society of Mechanical

Engineers, 1978 p 21-30 7 refs Contract No EY 76 C 05 5035 Cascade rig testing was used to determine the heat transfer

characteristics of two laminated wafer airfoil cooling configurations (1) a chordwise laminated airfoil yielding increased internal convection area and coolant flow flexibility and (2) a radially laminated airfoil incorporating a simple all convectively cooled scheme Chord wise bonded wafer airfoils have potential application as stationary turbine components (vanes), while radially constructed airfoils (blades) will maintain structural integrity in a rotating environment It was found that high levels of cooling effectiveness are attainable in air-cooled airfoils through the use of laminated wafer techniques

ΒJ

A79-24295 # Aerodynamics and heat transfer of transonic turbine blades at off-design angles of incidence F G Hajjar, O M Amana (GE Corporate Research and Development Center, Schenectady, N Y), and J F Louis (MIT, Cambridge, Mass) In Gas turbine heat transfer 1978, Proceedings of the Winter Annual Meeting, San Francisco Calif, December 10 15, 1978

New York, American Society of Mechanical Engineers 1978, p. 61.70.8 refs. Contract No. N00014.76 C 0253

The effects of varying the angle of incidence between plus and minus 15 deg on the aerodynamic and heat transfer performance of a transonic blade cascade were investigated in a hot blowdown facility Results show that the positive angles of incidence within the range investigated have little effect on the pressure and heat transfer distribution around the blade but that negative angles of incidence have significant effects on the pressure distribution.

negative angles arises from the acceleration of the flow to a higher Mach number on the suction side before the trailing edge shock interaction A NASA computer program using integral methods was employed to predict the Nusselt number distributions around the blade from the pressure distribution B J

A79 24304 "Suction fuel supply systems for turbine powered general aviation aircraft D Petro (Avco Corp., Avco Lycoming Div, Stratford, Conn.) In Polyphase flow in turbomachinery Proceedings of the Winter Annual Meeting, San Francisco, Calif, December 10-15, 1978 New York American Society of Mechanical Engineers, 1978 p 223 242

The paper describes a self contained, engine driven suction fuel supply system that will operate continuously with a two phase fuel flow while employing current state of the art technology. This concept removes unreliable tank mounted, electrical fuel boost pumps and eliminates airframe pressurized fuel handling equipment in order to improve system reliability, reduce weight and cost penalties, simplify maintenance tasks, and reduce aircraft vulnerability to fire hazards. Attention is given to suction fuel pump design considerations, the fuel pump configuration, and certification test ing.

A79-24349 Flight test control by means of a micro' processor I (Flugversuchssteuerung durch einen Mikroprozessor I) H Gunther *Elektronik* vol 28 Jan 25, 1979, p 42 46 In German

Flight tests at the airport of Hannover in West Germany were conducted in order to study the suitability of the unconventional approach profiles used in simulator investigations. The tests are to verify the employed simulation concept on the basis of a direct comparison with a real aircraft. The nature of the tests make it necessary to perform control operations directly on board of the aircraft. It was, therefore, necessary to provide a suitable computing device. It is intended to use this device as basis for a flight control computer which can be employed in flight tests for other investigations. A study of computing device performance formed, therefore, a significant part of the entire flight test. It was decided to use a microprocessor in the computing device. The design of the computing system is discussed, taking into account also the piogram which is stored on PROM.

# STAR ENTRIES

 $\textbf{N79-15902}^{*}\#$  National Aeronautics and Space Administration Langley Research Center Hampton, Va

#### A STUDY OF CANARD-WING INTERFERENCE USING EXPERIMENTAL PRESSURE DATA AT TRANSONIC SPEEDS

Blair B Gloss and Karen E Washburn Jan 1979 71 p refs (NASA-TP-1355, L-12491) Avail NTIS HC A04/MF A01 CSCL 01A

The canard had an exposed area of 280 percent of the wing reference area and was located in the chord plane of the wing or in a position 18.5 percent of the wing mean geometric chord above or below the wing chord plane. The canard leading edge sweep was 517 deg and the wing leading-edge sweep was 60 deg. The results indicated that the direct canard downwash effects on the wing loading are limited to the forward half of the wing directly behind the canard. The wing leading-edge vortex is located farther forward for the wing in the presence of the canard than for the wing-alone configuration. The wake, from the canard located below the wing chord plane physically interacts with the wing inboard surface and produces a substantial loss of wing lift. For the Mach number 070 case the presence of the wing increased-the loading on the canard for the higher angles of attack However at Mach numbers of 0.95 and 1.20 the presence of the wing had the unexpected result of unloading the canard Author

N79-15903\*# National Aeronautics and Space Administration Langley Research Center Hampton Va

#### A THEORETICAL INVESTIGATION OF FOREBODY SHAPES DESIGNED FOR NATURAL LAMINAR BOUNDARY-LAYER FLOW

Raymond L Barger Jan 1979 18 p refs

(NASA-TP-1375, L-12550) Avail NTIS HC A02/MF A01 CSCL 01A

The design of forebody shapes for natural laminar flow is discussed. For subsonic flow computed results for three shapes of different fineness ratios indicate that laminar flow can be attained under conditions that approximate those on the forebody of a cruise missile flying at a low altitude at a high subsonic. Mach number For supersonic (Mach 2 00) design a one-parameter family of hyperbolic arcs was used to generate forebody shapes having a favorable pressure gradient over the forebody length Computed results for these shapes indicated laminar and transitional flow over the range of Reynolds numbers considered.

#### N79-15904\*# General Dynamics/Convair San Diego Calif CALCULATION OF THE PLANAR SUPERCRITICAL FLOW OVER A NASA SUPERCRITICAL PROFILE

H Yoshihara and R Magnus 18 Sep 1970 11 p refs (Contract NAS1-9308)

(NASA-CR-111888) Avail NTIS HC A02/MF A01 CSCL 01A

An unsteady finite difference procedure was used to calculate the steady inviscid flow over an 11% thickness ratio NASA supercritical profile of LWP 505 at M sub infinity = 0.80 and alpha = 0. An attempt is made to include the viscous effects using a modified form of Head's entrainment method to calculate the turbulent boundary layer. The attempt to predict the viscous effects using the compressible form of Head's integral method with a modified auxiliary equation for the form factors was unsatisfactory. Though a reasonably separation bubble was established on the lower surface, a grossly exaggerated displacement effect resulted downstream of the shock on the upper surface There clearly is substantial further effort required to evolve a satisfactory boundary layer procedure which must then be coupled in a still unproven manner with the inviscid procedure  $$\rm G\ Y$$ 

#### N79-15905# Tokyo Univ (Japan) Dept of Aeronautics A NUMERICAL PREDICTION OF TYPICAL ARTICULATED ROTOR IMPEDANCE

Kanichiro Kato and Takashi Yamane 18 Oct 1978 20 p refs Backup document for AIAA Synoptic scheduled for publication in Journal of Aircraft in May 1979

Avail NTIS HC A02/MF A01

Numerical analyses were conducted for an articulated rotor blade in practical use in order to grasp the typical articulated rotor impedances. Results included the effects on impedances of the variations in trim velocity collective pitch setting and blade linear twist. Author

N79-15909# Royal Aircraft Establishment Farnborough (England) Aerodynamics Dept

#### THE ESTIMATION OF LATERAL-DIRECTIONAL AERODY-NAMIC DERIVATIVES AT SUBSONIC SPEEDS

H H B M Thomas *In* Von Karman Inst for Fluid Dyn Aerodyn Inputs for Probl in Aircraft Dyn Vol 1 1977 77 p refs

Copyright Avail NTIS HC A16/MF A01

A brief account is given of the theoretical and semi-empirical methods at present available for estimating the aerodynamic derivatives needed in linearized dynamic studies of airplanes. To bring forth the shortcomings of these methods and the types of problems posed in any attempt to improve upon the present position various theoretical results are compared and experimental evidence is offered. Comparisons are made between estimated and measured derivatives for two types of airplanes.

#### N79-15910# Hawker Siddeley Aviation Ltd Hatfield (England) A REVIEW OF METHODS FOR OBTAINING SUBSONIC LONGITUDINAL AERODYNAMIC DERIVATIVES

A B Young *In* Von Karman Inst for Fluid Dyn Aerodyn Inputs for Probl in Aircraft Dyn Vol 1 1977 46 p refs

### Copyright Avail NTIS HC A16/MF A01

The prediction and use of longitudinal aerodynamic derivatives is reviewed with particular emphasis on the practical problems of civil transport aircraft design. It is shown that the depth to which these aerodynamic data are required varies with the design stage of project as do the available methods for deriving the information. The body of data contained in the standard data sheet systems is examined and the deficiencies listed. The technique of wind tunnel testing for obtaining derivatives is also discussed together with the information to be obtained from rig test and flight testing. Finally a review of future trends in the prediction of subsonic longitudinal derivatives is made.

N79-15911# Societe Nationale Industrielle Aerospatiale, Toulouse (France)

#### TRANSONIC/SUPERSONIC LONGITUDINAL AERODY-NAMIC DERIVATIVES

E Khaski *In* Von Karman Inst for Fluid Dyn Aerodyn Inputs for Probl in Aircraft Dyn Vol 1 1977 33 p refs Copyright Avail NTIS HC A16/MF A01

Some methods of predicting longitudinal aerodynamic derivatives are depicted stressing two conventional calculation methods one in subcritical subsonic regime (Multhopp Collocation method) and the other in supersonic regime (based on the Evvard method) The influence of flexibility is discussed and the aerodynamic derivatives of some aircraft are obtained in different ways (theory wind tunnel testing or in flight) G G

N79-15912# Von Karman Inst for Fluid Dynamics Rhode-Saint-Genese (Belgium)

LATERAL-LONGITUDINAL CROSS-COUPLING EFFECTS J Sandford *In its* Aerodyn Inputs for Probl in Aircraft Dyn Vol 1 1977 29 p refs

Copyright Avail NTIS HC A16/MF A01

The conditions under which the equations of motion for an aircraft can be separated into lateral and longitudinal groups are first established. The various ways in which these conditions can be violated are then discussed with particular reference to those which are aerodynamic in origin.

#### N79-15913# British Aircraft Corp Preston (England) TRANSONIC/SUPERSONIC LATERAL AERODYNAMIC DERIVATIVES

B R A Burns and K Carr *In* Von Karman Inst for Fluid Dyn Aerodyn Inputs for Probl in Aircraft Dyn Vol 1 1977 102 p refs

Copyright Avail NTIS HC A16/MF A01

Estimates of the derivatives due to sideslip due to rate of roll and yaw and due to lateral controls are presented and compared with wind tunnel results and flight data at transonic and supersonic speeds. Some shortcomings and deficiencies in the data sheet methods are identified. Where discrepancies between estimates and measurements are evident explanations are offered. In most cases these are due to interference effects between adjacent stabilizing and lifting surfaces which are not accounted for in the based theories. The more important effects of aeroelastic distortion are described briefly and methods of G G

N79-15914# Von Karman Inst for Fluid Dynamics Rhode-Saint-Genese (Belgium)

#### AERODYNAMIC INPUTS FOR PROBLEMS IN AIRCRAFT DYNAMICS, VOLUME 2

1977 389 p refs Proc of lectures held on 25-29 Apr 1977 2 Vol

(VKI-LS-99-Vol-2) Avail NTIS HC A17/MF A01

A series of lectures are presented on ways of analyzing and utilizing aerodynamic characteristics for solving problems related to aircraft stability

**N79-15915#** Deutsche Forschungs- und Versuchsanstalt fuer Luft- und Raumfahrt Goettingen (West Germany)

### PREDICTION OF UNSTEADY AERODYNAMIC FORCES IN HIGH FREQUENCY OSCILLATORY FLOW

H Foersching *In* Von Karman Inst for Fluid Dyn Aerodyn Inputs for Probl in Aircraft Dyn Vol 2 1977 80 p refs

#### Copyright Avail NTIS HC A17/MF A01

A review is made of current advances in the development of analytical methods and related computation techniques for the prediction of the motion-induced unsteady aerodynamic inputs for problems in high-frequency aircraft dynamics. The practical applicability and reliability of the various methods is demonstrated and some topics for further research work are indicated. Author

#### N79-15916# National Aerospace Lab Amsterdam (Netherlands) THE USE OF PANEL METHODS WITH A VIEW TO PROBLEMS IN AIRCRAFT DYNAMICS

T E Labrujere R Roos and L J J Erkelens *In* Von Karman Inst for Fluid Dyn Aerodyn Inputs for Probl in Aircraft Dyn Vol 2 1977 140 p refs

(NLR-MP-77009-U) Copyright Avail NTIS HC A17/MF A01

A survey is given of the basic principles of the panel methods The most frequently used methods steady as well as unsteady are described in some detail. Recent developments aiming at improvement and extension of the range of applicability are reviewed. The use of panel methods for the determination of stability derivatives is discussed. Results of some applications are shown illustrating the capability of the panel methods

Author

N79-15917\*# National Aeronautics and Space Administration Langley Research Center Hampton Va AERODYNAMIC CHARACTERISTICS AT HIGH ANGLES OF

# ATTACK

J R Chambers *In* Von Karman Inst for Fluid Dyn Aerodyn Inputs for Probl in Aircraft Dyn Vol 2 1977 39 p refs Copyright Avail NTIS HC A17/MF A01

An overview is presented of the aerodynamic inputs required for analysis of flight dynamics in the high-angle-of-attack regime wherein large-disturbance nonlinear effects predominate An outline of the presentation is presented. The discussion includes (1) some important fundamental phenomena which determine to a large extent the aerodynamic characteristics of airplanes at high angles of attack. (2) static and dynamic aerodynamic characteristics near the stall. (3) aerodynamics of the spin. (4) test techniques used in stall/spin studies. (5) applications of aerodynamic data to problems in flight dynamics in the stall/spin area and (6) the outlook for future research in the area. LS

N79-15919# Royal Aircraft Establishment Farnborough (England) Aerodynamics Dept

# ON THE APPLICATION OF CERTAIN STATISTICAL METHODS TO WIND-TUNNEL TESTING

J McKie London Aeron Res Council 1978 57 p refs Supersedes RAE TR-75018 ARC-36049

(ARC-CP-1390 BR63387 RAE-TR-75018 ARC-36049) Avail NTIS HC A04/MF A01, HMSO  $\pounds$  3 PHI

The use of some standard statistical techniques in wind-tunnel testing is illustrated. The results of non-linear regression analysis are applied to the particular problem of comparing the data from experiments in two different tunnels on the same model. Residual variance was used as a measure of the repeatability of results and standard tests were applied to look for significant differences between the two tunnels. The accuracy of a measured aerodynamic coefficient was put in terms of confidence limits for a given probability level. A method is given for determining the minimum detectable effect of a model geometry change and also for finding the number of data points needed to measure a coefficient to a prescribed accuracy.

N79-15920# Royal Aircraft Establishment Farnborough (England) Aerodynamics Dept

NON-CONICAL FLOW PAST SLENDER WINGS WITH LEADING EDGE VORTEX SHEETS

R W Clark London Aeron Res Council 1978 55 p refs Supersedes RAE-TR-76037 ARC-36863

(ARC-R/M-3814 RAE-TR-76037, ARC-36863 BR64192) Avail NTIS HC A04/MF A01 HMSO  $\pounds$  5 PHI

The vortex sheet model of leading edge separation which has been successfully applied to slender delta wings of conical shape is extended to nonconical wings which have thin uncambered cross sections. Calculations of the shape and strength of the vortex sheet are presented for examples of a plane wing with a curved leading edge and of a delta wing with lengthwise camber in each case it is found that the sign of the circulation shed from the leading edge changes as the calculation proceeds downstream but the conservences are very different in the two cases An experimental investigation to clarify the behavior of the cambered wing is described.

#### N79-15921# Engineering Sciences Data Unit, London (England) ANALYSIS OF THE ZERO-LIFT WAVE DRAG MEASURED ON DELTA WINGS

J Weber and C King London Aeron Res Council 1978 79 p refs Supersedes RAE-TR-76072, ARC-37297 Prepared for RAE Sponsored by Min of Defence

(ARC-R/M-3818 BR63386, RAE-TR-76072 ARC-37297) Copyright Avail NTIS HC A05/MF A01 HMSO £ 6 PHI

Lift and drag were measured by strain gage balance at Mach numbers between 1 4 and 2 8 On some of the wings' surface pressure distributions were also measured. The zero-lift wave drag was examined, as well as skin friction drag and lift-dependent drag. The wave drag was obtained by integrating the pressure distribution. Values of the wave drag were also derived from the measured total drag by subtracting estimated values for the skin friction drag and for the effect of the sting support. The experimental values were compared with one another and with the theoretical estimates derived by supersonic area rule. The different experimental values are shown to be self-consistent and to lie up to 30% below the theoretical estimates. J A M N79-15922# Royal Aircraft Establishment, Farnborough (England) Aerodynamics Dept

ON THE EVALUATION OF WALL INTERFERENCE IN TWO-DIMENSIONAL VENTILATED WIND TUNNELS BY SUBSONIC LINEAR THEORY

D Catherall London Aeron Res Council 1978 49 p refs Supersedes RAE-TR-76134, ARC-37409

(ARC-R/M-3819 BR63623, RAE-TR-76134, ARC-37409) Avail NTIS HC A03/MF A01, HMSO  $\pounds$  5, PHI

The interference potentials for lift solid blockage and wake blockage were previously presented in the form of integral expressions. The expression for wake blockage is corrected and the integral expressions are converted into power series. The motivation was to provide far-field boundary conditions, especially at large distances downstream for computations of transonic flows within wind tunnels. Additionally, these power series facilitate the calculation of the interference in the neighborhood of the model. The effects of parametric variations of wall porosity and slot geometry are demonstrated. Lift and blockage interference velocities, their streamwise gradients and wall conditions for zero solid blockage are presented in both tabular and graphical form. G G

N79-15925# National Transportation Safety Board Washington, D C

#### ANNUAL REVIEW OF AIRCRAFT ACCIDENT DATA US GENERAL AVIATION, CALENDAR YEAR 1977 16 Nov 1978 215 p

Avail NTIS HC A10/MF A01

This record of aircraft accidents which occurred in US general aviation operations includes an analysis of accident data relating to an overview, types of accidents accident causal factors, kinds of flying, and conclusions. A statistical compilation of accident information is presented in the form of accident and rate tables, analytic tables, injury tables and cause/factor tables These statistical data are divided into sections pertaining to all operations, small fixed-wing aircraft, large fixed-wing aircraft, rotorcraft, gliders and collisions between aircraft. In 1977, there were 4 286 total general aviation accidents, 702 of which were fatal included in the total number of accidents are 51 collisions between aircraft. By coding each aircraft involved in collisions, an additional 51 records were produced, which brought the total number of accident records to 4,337 This figure reflects the actual number of pilots and aircraft involved in the accidents. Author

N79-15926# National Transportation Safety Board, Washington, D C

AIRCRAFT ACCIDENT REPORTS BRIEF FORMAT US CIVIL AVIATION ISSUE NUMBER 5 - 1976 ACCIDENTS 18 Oct 1977 329 p

(NTSB-BA-77-3) Avail NTIS HC A15/MF A01

Selected aircraft accident reports, occurring in U.S. civil aviation operations during calendar year 1976, are presented. The 533 general aviation accidents and 6 air carrier accidents contained in this publication represent a random selection. The brief format presents the facts, conditions, circumstances, and probable cause(s) for each accident. Additional statistical information is tabulated by type of accident, phase of operation, kind of flying injury index, aircraft damage, conditions of light, pilot certificate, injuries, and causal factors.

# N79-15927# Gellman Research Associates, Inc., Jenkintown, Pa

### LARGE CARGO AIRCRAFT: A TECHNOLOGY ASSESS-MENT, VOLUME 1 Final Report

Jan 1978 349 p refs 2 Vol

(Contract NSF C-2062, Grant NSF ERS-76-80328) (PB-286896/6, NSF/RA-780240) Avail

(PB-286896/6, NSF/RA-780240) Avail NTIS HC A15/MF A01 CSCL 01C

A preliminary comprehensive technology assessment of a future transportation technology, a large cargo aircraft described as having the same capacity as two dedicated Boeing 747 freighters is presented. The methodology and the basic assumptions employed in the conduct of the study and the theoretical basis for the causal model are presented. The differences between

the effects which emanate from the operation of the large cargo aircraft and from its function, are indicated. The future state of the world economy is examined. The causal model and the generic effects are presented. Tables, figures, and matrices are included to illustrate areas of impact. GRA

N79-15928# Geliman Research Associates, Inc., Jenkintown, Pa

## LARGE CARGO AIRCRAFT A TECHNOLOGY ASSESS-MENT, VOLUME 2 Final Report

Jan 1978 298 p refs 2 Vol (Contract NSF C-1061 Grant NSF ERS-76-80328) (PB-286897/4, NSF/RA-780241) Avail NTIS HC A09/MF A01 CSCL 01C

A principal result of operating a large cargo aircraft (LCA) fleet is stated to be the opening of new channels for international trade Primary impacts are likely to affect the export sectors of the economies of United States trading partners, particularly among the developing nations. The possible effects of the LCA are analyzed by reviewing the current patterns of international trade and, then, the potential trade patterns of the future. Since the impact of the LCA is expected to be greater in the lesser developed countries, at least one country was selected as a case study from each major region of developing nations following established criteria.

N79-15930# Royal Aircraft Establishment, Farnborough (England) Radio and Navigation Dept

OMEGA AND VLF AIRCRAFT INSTALLATIONS

H G Hill, J Kilvington, and N J Carter Feb 1978 44 p refs

(RAE-TM-RAD-NAV-66, BR62457) Avail NTIS HC A03/MF A01

The successful operation of OMEGA and VLF installations in aircraft is considered included is a list of interference field strengths found in various RAE aircraft, the considerations to be taken into account in the choice of aerial type and site, and installation problems and their relation to receiver design G G

N79-15936# General Accounting Office Washington, D C Procurement and Systems Acquisition Div

# STATUS OF THE FEDERAL AVIATION ADMINISTRATION'S MICROWAVE LANDING SYSTEM

19 Oct 1978 53 p

(PB-287275/2, PSAD-78-149) Avail NTIS HC A04/MF A01 CSCL 17G

The Federal Aviation Administration's new common civil/ military microwave landing system is about 5 years behind schedule and research and development will cost between \$182 to \$192 million--approximately \$90 to \$100 million more than originally estimated Large amounts of money are still being invested for ground equipment for the existing system Recognizing these continued investments along with the probable extension to 1995 of instrument landing systems at international airports existing instrument landing systems at US domestic airports should be continued in accordance with a mutually agreeable microwave landing system implementation plan GRA

#### N79-15937 Kansas Univ Lawrence DESIGN AND DEVELOPMENT OF A SYSTEM TO MEASURE THE MODE SHAPES OF A VIBRATING, ROTATING HELICOPTER BLADE IN A VACUUM Ph D Thesis Frank John Fronczak 1978 423 p

Avail Univ Microfilms Order No 7924860

A photographic technique and equipment are described Two camera systems are described One uses cylindrical lenses and a baffing arrangement to take photographs of a line on an object The other camera uses conventional spherical lenses to photograph the rotor blade These photographs provide data which is reduced to yield the components of vibration of a full size helicopter blade vibrating at resonance The rotor test stand which rotates and excites the blade vibration is described The mode shapes were measured in a vacuum in order to eliminate aerodynamic forces Blade deflection data is tabulated and plotted for several rotational speeds and frequencies Dissert Abstr N79-15938\*# National Aeronautics and Space Administration Langley Research Center Hampton Va

EXPERIMENTAL INVESTIGATION OF EFFECTS OF BLADE TIP GEOMETRY ON LOADS AND PERFORMANCE FOR AN ARTICULATED ROTOR SYSTEM

William H Weller (Army Aviation Research and Development Command, St Louis Mo.) Jan 1979 79 p refs (DA Proj 1L2-62209-AH-76)

(NASA-TP-1303 L-12153 AVRADCOM-TR-78-53) Avail NTIS HC A05/MF A01 CSCL 01C

Wind-tunnel tests of an aeroelastically designed helicopter rotor model were carried out to determine the effects on dynamic response and aerodynamic performance of varying the design of the outboard 8 percent of the blade lengths. Four different blade tip geometries or shapes having different amounts of planform sweep, thickness and chordwise taper and anhedral angle were studied Each configuration was tested at several shaft angles of attack for advance ratios of 0 20 0 30 0 35 and 0 40 For each combination of shaft angle and advance ratio rotor lift was varied over a wide range to include high lift conditions

Author

N79-15939\*# Lockheed-California Co Burbank CONFIGURATION DEVELOPMENT STUDY OF THE X-24C HYPERSONIC RESEARCH AIRPLANE, PHASE 1 Contractor Report, Nov 1975 - Mar 1976

Henry G Combs et al Dec 1976 368 p refs (Contract NAS1-14222)

(NASA-CR-145032 SP-4499) Avail NTIS HC A16/MF A01 CSCL 01C

Four hypersonic research airplane configurations found to be the most cost effective were selected for further refinement The selection was based on a systematic analysis and evaluation of realistic designs involving nine different configurations evolving from three different structural/thermal concepts coupled with existing rocket and sustainer engines. All configurations were constrained by the mission profiles research requirements aerodynamic envelope and maximum launch weight established by NASA J A M

N79-15940\*# Lockheed-California Co Burbank Advanced Development Projects

#### CONFIGURATION DEVELOPMENT STUDY OF THE X-24C HYPERSONIC RESEARCH AIRPLANE Executive Summary, Apr - May 1976

Henry G Combs D H Campbell M D Cassidy, C D Sumpter, E Seitz B J Kachel R P James J Walters J Love and R T Passon Oct 1977 54 p

(Contract NAS1-14222)

(NASA-CR-145274) Avail NTIS HC A04/MF A01 CSCL 01C

Bottom line results were made of a three-phase study to determine the feasibility of designing building and operating and maintaining an air-launched high performance aircraft capable of cruising at speeds up to Mach 8 for short durations. The results show that Lockalloy heat-sink structure affords the capability for a work-horse vehicle which can serve as an excellent platform for this research. It was further concluded that the performance of a blended wing body configuration surpassed that of a lifting body design for typical X-24C missions. The cost of a two vehicle program less engines B-52 modification and contractor support after delivery can be kept within \$70M ARH (in Jan 1976 dollars)

N79-15941\*# Old Dominion Univ Research Foundation Norfolk Va

### EXPERIMENTAL INVESTIGATION OF EFFECTS OF JET DECAY RATE ON JET-INDUCED PRESSURES ON A FLAT PLATE TABULATED DATA

John M Kuhlman Don S Ousterhout and Ronald W Warcup Nov 1978 157 p

(Grant NGL-47-003-039)

(NASA-CR-158990) Avail NTIS HC A08/MF A01 CSCL 01C

Tabular data are presented for an experimental study of the effects of jet decay rate on the jet-induced pressure distribution on a flat plate for a single jet issuing at right angle to the flat plate into a uniform crossflow. The data are presented in four sections (1) presents the static nozzle calibration data (2) lists the plate surface static pressure data and integrated loads (3) lists the jet centerline trajectory data and (4) lists the centerline dynamic pressure data Author

N79-15942\*# Boeing Commercial Airplane Co Seattle Wash BCAC Preliminary Design Dept

#### EVALUATION OF LAMINAR FLOW CONTROL SYSTEM CONCEPTS FOR SUBSONIC COMMERCIAL TRANSPORT AIRCRAFT Final Report, Sep 1976 - Sep 1978 Dec 1978 269 p refs

(Contract NAS1-14630) (NASA-CR-158976 D6-47109) NTIS Avail HC A12/MF A01 CSCL 01C

A two-year study conducted to establish a basis for industry decisions on the application of laminar flow control (LFC) to future commercial transports was presented. Areas of investigation included (1) mission definition and baseline selection (2) concepts evaluations and (3) LFC transport configuration selection and component design. The development and evaluation of competing design concepts was conducted in the areas of aerodynamics structures and materials and systems The results of supporting wind tunnel and laboratory testing on a full-scale LFC wing panel suction surface opening concepts and structural samples were included. A final LFC transport was configured in incorporating the results of concept evaluation studies and potential performance improvements were assessed Remaining problems together with recommendations for future research are discussed ARH

N79-15943\*# North Carolina State Univ Raleigh Dept of Mechanical and Aerospace Engineering FLIGHT TEST EVALUATION OF PREDICTED LIGHT AIRCRAFT DRAG, PERFORMANCE, AND STABILITY Frederick O Smetana and Stan R Fox 1979 781 p refs (Grant NsG-1077)

(NASA-CR-158076) Avail NTIS HC A99/MF A01 CSCI

01C A technique was developed which permits simultaneous extraction of complete lift, drag and thrust power curves from time histories of a single aircraft maneuver such as a pullup (from V sub max to V sub stall) and pushover (to sub V max for level flight ) The technique is an extension to non-linear equations of motion of the parameter identification methods of lliff and Taylor and includes provisions for internal data compatibility improvement as well. The technique was show to be capable of correcting random errors in the most sensitive data channel and yielding highly accurate results. This technique was applied to flight data taken on the ATLIT aircraft. The drag and power values obtained from the initial least squares estimate are about 15% less than the true values If one takes into account the rather dirty wing and fuselage existing at the time of the tests however the predictions are reasonably accurate. The steady state lift measurements agree well with the extracted values only for small values of alpha. The predicted value of the lift at alpha = 0 is about 33% below that found in steady state tests while the predicted lift slope is 13% below the steady state value. Author

N79-15944# Von Karman Inst for Fluid Dynamics Rhode-Saint-Genese (Belgium)

#### **REMOTELY PILOTED VEHICLES - AERODYNAMICS AND** RELATED TOPICS, VOLUME 1

1977 231 p refs Proc of Lectures held on 23-27 May 1977 2 Vol

(VKI-LS-101-Vol-1) Copyright Avail NTIS HC A11/MF A01 The design of various remotely piloted vehicles (RPV) is discussed along with ground support equipment. Wind tunnel tests subjecting RPV models to turbulence are reviewed. The communication problem when using several RPV is also considered

N79-15945# Lockheed Missiles and Space Co Palo Alto Calif [ INTRODUCTION TO, GROUND STATION SYSTEMS OF,

# AND CIVIL APPLICATIONS OF REMOTELY PILOTED VEHICLES

S J Colby *In* Von Karman Inst for Fluid Dyn RPV's Aerodyn and Related Topics Vol 1 1977 89 p refs

Copyright Avail NTIS HC A11/MF A01

If a remotely piloted vehicle system is to perform useful missions the seven major subsystems must be designed as a well integrated set of complimentary hardware and software. The subsystems are (1) ground station (2) data links (3) air vehicle (4) avionics and navigation (5) multiple sensors (6) launch and recovery and (7) age and logistics support. The RPV system is intended to perform many functions of observation information gathering battlefield firepower support and electronic warfare where there is a human operator controlling the RPVs behavior and mission equipment from a remote location. J AM

#### N79-15946# British Aircraft Corp (Operating) Ltd Bristol (England) Guided Weapons Div AN RPV DESIGN STUDY

P Swan In Von Karman Inst for Fluid Dyn RPV's - Aerodyn and Related Topics, Vol 1 1977 31 p

### Copyright Avail NTIS HC A11/MF A01

The vehicle carried a payload of 10kg and has a payload capacity of 0.1 cu meters. The nose was to be kept clean as planned systems included TV cameras and other sensors. The aim was to avoid an oil film over any of the payload area Maximum speeds of over 40 m/s (80 knots) were desired. The vehicle should be able to fly as slowly as 25 m/s (50 knots) This resulted from early control equipment which was limited to roughly 1 km range. This in turn limited the effective straight & level runs to 500 m A level flight time of about 10 seconds was needed to analyze the consequences of any maneuvers Endurances of 1 hour or greater were planned with a maximum operating altitude of about 3 km after an improved control system was commissioned. It was intended to catapult launch the vehicle. However, the first flight trials were made using a fixed undercarriage JAM

# N79-15947 # British Aircraft Corp (Operating) Ltd., Bristol (England)

### AERODYNAMICS

P Swan In Von Karman Inst for Fluid Dyn RPV's - Aerodyn and Related Topics Vol 1 1977 44 p

Copyright Avail NTIS HC A11/MF A01

An item that was checked with some care was downwash on both tail-controlled RPVs and a canard design. It was suspected at one stage before any wind tunnel testing, that downwash (and upwash) may be subject to viscous damping at low speeds The genuine cause of the problem turned out to be an incidence range restriction affecting control response. By implication, if downwash and upwash were confirmed as independent of Reynolds Number the other induced effects such as loading patterns must be reasonable. This was also confirmed by the stall pattern on devices that were tunnel-tested.

N79-15949# Von Karman Inst for Fluid Dynamics, Rhode-Saint-Genese (Belgium)

# REMOTELY PILOTED VEHICLES - AERODYNAMICS AND RELATED TOPICS, VOLUME 2

1977 271 p refs Proc of Lectures held on 23-27 May, 1977 2 Vol

(VKI-LS-101-Vol-2) Avail NTIS HC A12/MF A01

The propulsion, launching and recovery of fixed-wing remotely piloted vehicles are discussed as well as the effectiveness of totally integrated systems for aerial reconnaissance and other military applications. Topics covered include computerized simulation telemetry, data processing and control

N79-15950# British Aircraft Corp (Operating) Ltd Bristol (England) Guided Weapons Div PROPULSION R Stephenson In Von Karman Inst for Fluid Dyn RPV s-Aerodyn and Related Topics, Vol 2 1977 57 p refs

#### Copyright Avail NTIS HC A12/MF A01

The use of internal combustion engines in MINI-(RPV's) of turbojet engines in MIDI-and MAXI-RPV's and of solid propellant and liquid propellant rocket engines, and hybrid motors in battlefield reconnaissance drones is described Alternative power plants considered include ramjet pulsejet and pressurejet engines Future applications of electric propulsion and solar cell propulsion are assessed A R H

## N79-15951# British Aircraft Corp (Operating) Ltd Bristol (England) Guided Weapons Div

LAUNCH AND RECOVERY

R Stephenson In Von Karman Inst for Fluid Dyn RPV's-Aerodyn and Related Topics Vol 2 1977 62 p refs

## Copyright Avail NTIS HC A12/MF A01

The dynamics of conventional takeoff and landing phases of flight are reviewed and related to the requirements of a fixed-wing mini-RPV Alternative methods of launch and recovery which are more relevant to military operational conditions are considered such as zero length and catapult launching. Topics covered include air launch recovery recoverable versus expendable RPVs parachutes, parawings, mid-air retrieval systems and arrester hooks and net systems Favored methods of launch for mobile ground use are catapult with stretched rubber cords for launch weights up to 20 kg pneumatic catapult for launch weights from 20 kg to 50 kg and zero or near zero length launcher with solid propellant cast motor Vertical takeoff and landing vehicles may be preferred to catapult launchers for shipborne RPV's The use of air cushion takeoff and landing systems and of secondary aerodynamic lifting and arresting devices is under ARH consideration

#### N79-15952# Manufacture Belge de Lampes et de Materiel Electronique, Brussels (Belgium) DESIGN AND OPERATION OF EPERVIER RECONNAIS-

# SANCE RPV

C Derouck In Von Karman Inst for Fluid Dyn RPV s-Aerodyn and Related Topics, Vol 2 1977 19 p

### Copyright Avail NTIS HC A12/MF A01

Requirements for a totally integrated RPV system for target acquisition and identification are discussed. The Epervier system which uses a compact delta wing aircraft is described. The system comprises (1) unmanned vehicles which can be equipped with different types of sensors for day and night missions (2) highly mobile launchers with associated check-out equipment (3) a mobile drone control center, (4) maintenance and check-out equipment, and (5) a mobile data processing laboratory Operational experience demonstrates the main features of the system are low cost high mobility, great accuracy navigational flexibility zone coverage capability and outstanding mission reliability. A R H

# N79-15953# Army Missile Command Redstone Arsenal Ala FEASIBILITY STUDY OF MINI-RPV FOR ATTACK

R B Powell D W Holder and R E Dickson *In* Von Karman Inst for Fluid Dyn RPVs-Aerodyn and Related Topics Vol 2 1977 79 p refs

## Copyright Avail NTIS HC A12/MF A01

A computer simulation was conducted to determine the terminal trajectory and system effectiveness of a ground launched mini-RPV with a midcourse trajectory to target area. Human performance in controlling and attack RPV was also simulated The weapon system is under consideration for providing surveillance and designation to assure survivability in hostile air defense environments, for over-the-hill surveillance as an expendable jammer in electronic warfare and as an attack RPV Simulation validation and flight tests results are discussed.

N79-15954# Army Aviation Engineering Flight Activity Edwards AFB, Calif

ARTIFICIAL ICING TEST PHOBIC COATINGS ON UH-1H HELICOPTER ROTOR BLADES Final Report

John S Tulloch, Raymond B Smith, Frederick S Doten and John A Bishop Jun 1978 80 p refs

(AD-A059875 USAAEFA-77-30) Avail NTIS HC A05/MF A01 CSCL 11/3

The United States Army Aviation Engineering Flight Activity conducted a limited evaluation of the General Electric G697 compound and the Dow Corning E2460-40-1 substance to determine if either was useful as an ice phobic coating on UH-1H helicopter rotor blades Testing was conducted at Spokane Washington from 9 January through 8 February 1978 During the tests 23 2 flight hours were accumulated of which 6 5 hours were in the icing environment Within the scope of this test both and G697 and the E2460-40-1 aided in shedding ice accreted on the main rotor blades GRA

N79-15955# Royal Aircraft Establishment Farnborough (England) Structures Dept

IMPEDANCE MEASUREMENTS ON A SPINNING MODEL HELICOPTER ROTOR

R Cansdale and D R Gaukroger London Aeron Res Council 1978 48 p ref Supersedes RAE-TR-76086, ARC-37251 (ARC-CP-1389 BR63389, RAE-TR-76086 ARC-37251) Avail

NTIS HC A03/MF A01, HMSO  $\pounds$  2 50 PHI The technique for measuring rotor impedances at the shaft of a model rotor was further developed Values of impedance are presented for a four-blade rotor of semi-rigid design operating

at zero lift zero advance ratio and a range of rotational speeds The problems of interpreting and applying rotor impedances are discussed G G

N79-15956# Royal Aircraft Establishment Farnborough (England) Structures Dept

THE DEVELOPMENT OF A PARAMETRIC METHOD OF MEASURING FIN FATIGUE LOADS BASED ON FLIGHT MEASUREMENTS ON A LIGHTNING MK T5

Anne Burns J P Thompson and E W Wells London Aeron Res Council 1978 58 p refs Supersedes RAE-TR-76161 ARC-37442

(ARC-R/M-3824 BR64876, RAE-TR-76161 ARC-37442) Avail NTIS HC A04/MF A01 HMSO  $\pounds$  6 PHI

Load measurement is discussed in which load is deduced from a statistical correlation with an appropriate combination of aircraft motion variables and control surface angles A full-scale flight experiment on a Lightning Mk T5 is described aimed at developing a parametric method for the measurement of fin fatigue loads under operational conditions. An empirical relationship was established between the fin root bending moment as determined from a multi-strain gauge installation and a combination of parameters. The parameters from which the combination is selected include translational and rotational accelerations rates of rotation rudder angle and angle of sideslip. The study covers the measurement of fin loads under a wide range of loading conditions.

N79-15957\*# National Aeronautics and Space Administration Lewis Research Center Cleveland Ohio

MEASURED AND PREDICTED NOISE OF THE AVCO-LYCOMING YF-102 TURBOFAN NOISE

Bruce J Clark Jack G McArdle and Leonard Homyak 1979 18 p refs Presented at 5th Aeroacoustics Conf Seattle 12-14 Mar 1979 sponsored by AIAA

(NASA-TM-79069 E-9885 AIAA-Paper-79-0641) Avail NTIS HC A02/MF A01

Acoustic testing of the AVCO-Lycoming YF-102 turbofan engine was done on a static test stand in support of the quiet shorthaul research aircraft acoustic design. Overall noise levels were dominated by the fan noise emanating from the exhaust duct except at high power settings when combination tones were generated in the fan inlet. Component noise levels, calculated by noise prediction methods were in reasonable agreement with the measured results. Far-field microphones placed at ground level were found superior to those at engine centerline height even at high frequencies. JAM N79-15958\*# National Aeronautics and Space Administration Lewis Research Center Cleveland Ohio

THE GATE STUDIES ASSESSING THE POTENTIAL OF FUTURE SMALL GENERAL AVIATION TURBINE ENGINES William C Strack 1979 24 p refs Presented at the Intern Ann Gas Turbine Conf San Diego Calif 11-15 Mar 1979 sponsored by Am Soc of Mechanical Engineers (NASA-TM-79075 E-9892) Avail NTIS HC A02/MF A01

CSCL 21E Four studies were completed that explore the opportunities

for future General Aviation turbine engines (GATE) in the 150-1000 SHP class These studies forecasted the potential impact of advanced technology turbine engines in the post-1988 market identified important aircraft and missions desirable engine sizes engine performance and cost goals Parametric evaluations of various engine cycles configurations design features and advanced technology elements defined baseline conceptual engines for each of the important missions identified by the market analysis Both fixed-wing and helicopter aircraft, and turboshaft turboprop and turbofan engines were considered Sizable performance gains (eg 20% SFC decrease) and large engine cost reductions of sufficient magnitude to challenge the reciprocating engine in the 300-500 SHP class were predicted JA M

N79-15959\*# National Aeronautics and Space Administration Lewis Research Center Cleveland Ohio

#### APPLICATIONS OF VELOCITY POTENTIAL FUNCTION TO ACOUSTIC DUCT PROPAGATION AND RADIATION FROM INLETS USING FINITE ELEMENT THEORY

K J Baumeister and R K Majjigi (GE Co Cincinnati Ohio) 1979 12 p refs Presented at the 5th Aeroacoustics Conf Seattle Wash 12-14 Mar 1979 sponsored by AIAA

(NASA-TM-79071 E-9888) Avail NTIS HC A02/MF A01 CSCL 21E

A finite element velocity potential program was developed to study acoustic wave propagation in complex geometries. For irrotational flows relatively low sound frequencies and plane wave input the finite element solutions showed significant effects of inlet curvature and flow gradients on the attenuation of a given acoustic liner in a realistic variable area turbofan inlet The velocity potential approach can not be used to estimate the effects of rotational flow on acoustic propagation since the potential acoustic disturbances propagate at the speed of the media in sheared flow Approaches are discussed that are being considered for extending the finite element solution to include the far field as well as the internal portion of the duct A new matrix partitioning approach is presented that can be incorporated in previously developed programs to allow the finite element calculation to be marched into the far field. The partitioning approach provided a large reduction in computer storage and running times JAM

N79-15960\*# National Aeronautics and Space Administration Lewis Research Center Cleveland Ohio

ANALYSIS OF RADIATION PATTERNS OF INTERACTION TONES GENERATED BY INLET RODS IN THE JT15D ENGINE

M F Heidmann and A V Saule 1979 27 p refs Presented at the 5th Aeroacoustics Conf Seattle, 12-14 Mar 1978 sponsored by AIAA

(NASA-TM-79074 E-9891) Avail NTIS HC A03/MF A01 CSCL 21E

Interaction tones were intentionally generated by circumferential arrays of equally spaced rods that protrude radially from the inlet wall near the face of the 28-blade fan Arrays of 28 and 41 rods selected to give specific far field radiation properties, were tested The expected properties were readily apparent in the measured radiation patterns A more detailed analysis of the test data showed both the precision and limitations of the applied acoustic theory Rods protruding 23 percent of the radius predominantly generated only lowest radial order modes as expected Measured and predicted radiation patterns were generally in good agreement The agreement however depended on a significant degree of implied refraction due to inlet velocity gradients Refraction if present would impact static-flight noise comparisons N79-15961\*# National Aeronautics and Space Administration Lewis Research Center Cleveland Ohio

# THE ROTARY COMBUSTION ENGINE A CANDIDATE FOR GENERAL AVIATION

1978 190 p refs Symp held at Cleveland Ohio 28 Feb 1978

(NASA-CP-2067 E-9800) Avail NTIS HC A09/MF A01 CSCL 21A

The state of development of the rotary combustion engine is discussed. The nonturbine engine research programs for general aviation and future requirements for general aviation powerplants are emphasized.

 $N79\text{-}15962^{*}\#$  National Aeronautics and Space Administration Washington D C

#### OVERVIEW OF NASA GENERAL AVIATION PROGRAM

Roger L Winblade In NASA Lewis Res Center The Rotary Combust Engine 1978 p 1-11

#### Avail NTIS HC A09/MF A01 CSCL 21A

The NASA efforts devoted to new technology for general aviation are summarized Areas covered include (1) improved safety through improved crashworthy structural design, spin resistance and improved operations around uncontrolled airports (2) reduced environmental impact for both reciprocating and turbine engines and (3) research for improvement in the performance of both aerodynamic and system components

JMS

 $\textbf{N79-15963}^{\#}$  National Aeronautics and Space Administration Langley Research Center Hampton Va

#### GENERAL AVIATION ENERGY CONSERVATION RE-SEARCH PROGRAMS

Edward A Willis In its The Rotary Combust Engine 1978 p 13-35 refs

Avail NTIS HC A09/MF A01 CSCL 21A

A review is presented of nonturbine general aviation engine programs underway at the NASA-Lewis Research Center The program encompasses conventional lightweight diesel, and rotary engines Its three major thrusts are (1) reduced SFCs (2) improved fuels tolerance, and (3) reducing emissions Current and planned future programs in such areas as lean operation improved fuel management advanced cooling techniques, and advanced engine concepts, are described These are expected to lay the technology base by the mid to latter 1980's for engines whose total fuel costs are as much as 30% lower than today s conventional engines JMS

#### N79-15964\*# Toyo Kogyo Co Ltd Hiroshima (Japan) DEVELOPMENT STATUS OF ROTARY ENGINE AT TOYO KOGYO

Kenichi Yamamoto In NASA Lewis Res Center The Rotary Combust Engine 1978 p 37-84 N79-15961 07-07)

Avail NTIS HC A09/MF A01 CSCL 21A

Progress in the development of rotary engines which use a thermal reactor as the primary part of the exhaust emission control system is reviewed Possibilities of further improvements in fuel economy of future rotary engines are indicated J M S

N79-15965\*# Audi NSU Auto Union A G Neckarsulm (West Germany)

# UPDATE OF DEVELOPMENT ON THE NEW AUDI NSU ROTARY ENGINE GENERATION

Richard vanBasshuysen In NASA Lewis Res Center The Rotary Combust Engine 1978 85-107

Avail NTIS HC A09/MF A01 CSCL 21A

Rotary engines with a chamber volume of 750 cc as a two rotor automotive powerplant, called KKM 871 are described This engine is compared to a 3 liter or 183 cubic inch six-cylinder reciprocating engine Emphasis is placed on exhaust emission control and fuel economy J M S N79-15966\*# Audi NSU Auto Union A.G. Neckarsulm (West Germany)

#### REVIEW OF THE RHEIN-FLUGZEUGBAU WANKEL POW-ERED AIRCRAFT PROGRAM

Manfred Riethmueller /n NASA Lewis Res Center The Rotary Combust Engine 1978 p 109-122

### Avail NTIS HC A09/MF A01 CSCL 21A

The development of light aircraft with special emphasis on modern propulsion systems and production is discussed in terms of the application of rotary engines to aircraft Emphasis is placed on the integrated ducted-fan propulsion system using rotary engines J M S

#### N79-15967\*# Curtiss-Wright Corp Wood-Ridge NJ ROTARY ENGINE DEVELOPMENTS AT CURTISS-WRIGHT OVER THE PAST 20 YEARS AND REVIEW OF GENERAL AVIATION ENGINE POTENTIAL

Charles Jones In NASA Lewis Res Center The Rotary Combust Engine 1978 p 123-174 refs

#### Avail NTIS HC A09/MF A01 CSCL 21A

The development of the rotary engine as a viable power plant capable of wide application is reviewed. Research results on the stratified charge engine with direct chamber injection are included Emission control reduced fuel consumption and low noise level are among the factors discussed in terms of using the rotary engine in general aviation aircraft J M S

N79-15968\*# National Aeronautics and Space Administration Langley Research Center, Hampton, Va

#### ENGINE REQUIREMENTS FOR FUTURE GENERAL AVIA-TION AIRCRAFT

Joseph W Stickle /n NASA Lewis Res Center The Rotary Combust Engine 1978 p 175-186

#### Avail NTIS HC A09/MF A01 CSCL 21A

The market place is examined for general aviation aircraft into the 1980's. The visible constraints that engine manufacturers must face regardless of the type of cycle are indicated. J M S

N79-15969\*# National Aeronautics and Space Administration Lewis Research Center Cleveland Ohio

#### EVALUATION OF TWO INFLOW CONTROL DEVICES FOR FLIGHT SIMULATION OF FAN NOISE USING A JT15D ENGINE

W L Jones J G McArdle and L Homyak 1979 17 p refs Presented at 5th Aeroacoustics Conf Seattle Washington 12-14 Mar 1978 sponsored by AIAA

(NASA-TM-79072 E-9889) Avail NTIS HC A02/MF A01 CSCL 21E

The program was developed to accurately simulate flight fan noise on ground static test stands. The results generally indicated that both the induct and external ICD s were effective in reducing the inflow turbulence and the fan blade passing frequency tone generated by the turbulence. The external ICD was essentially transparent to the propagating fan tone but the induct ICD caused attenuation under most conditions.

N79-15970# National Aeronautics and Space Administration Langley Research Center, Hampton, Va

DESIGN AND ANALYSIS OF AN ACTIVE JET CONTROL SYSTEM FOR HELICOPTER SLING LOADS M 8. Thesis Old Dominion Univ

Mark D Pardue and J D Shaughnessy Jan 1979 35 p refs (NASA-TP-1397 L-11836) Avail NTIS HC A03/MF A01 CSCL 01C

An active jet control system for stabilizing the swinging motion of helicopter external sling loads in hover (and forward flight) is described A velocity feedback control law is obtained by using classical control theory A nondimensional analysis is performed to give a simple chart for determining the appropriate value of feedback gain as a function of cable length, sling length, and load parameters to provide theoretical damping ratios of 0.7 The sensitivity to parameter changes was found to affect system 10 percent change in parameters was found to affect system performance only slightly Implementation of the control scheme in a nonlinear simulation produced damping ratios equal to or greater than those calculated A limited number of piloted flights in a visual simulator indicated a significant reduction in load swinging in the transition to hover and thus the pilot was able to concentrate on load altitude and position control Author

N79-15971# Royal Aircraft Establishment Farnborough (England)

### THE RESPONSE OF AIRCRAFT TO DISCRETE RAMP GUSTS

A G Purcell Nov 1977 31 p refs

(RAE-TR-77165 BR61322) Avail NTIS HC A03/MF A01 An aircraft response as a function of time on encountering an isolated ramp gust was derived from its response to a unit step gust Two FORTRAN programs are described which treat separately straight ramp and smooth ramp (one-minus-cosine) gust profiles The (critical) gust length causing maximum dynamic response was determined and responses to simple gust patterns (pairs) were investigated JAM

N79-15972# Royal Aircraft Establishment Farnborough (England) Structures Dept

WEIGHT OPTIMISATION WITH FLUTTER CONSTRAINTS L T Niblett London Aeron Res Council 1978 29 p refs Supersedes RAE-TR-77130 ARC-37537

(ARC-R/M-3823 BR64875 RAE-TR-77130 ARC-37537) Avail NTIS HC A03/MF A01 HMSO  $\pounds$  3 50 PHI

It was argued that the method of applying a flutter constraint in weight optimization was so complicated that it was best to apply it only if the structure obtained from optimization with the other constraints alone was flutter-prone. In this way much unnecessary and possibly inappropriate calculation could be avoided A method of weight optimization with only flutter constraints based on inverse iteration which can be used in conjunction with any suitable optimization procedure was suggested its use in association with more than one procedure is described as is the optimization of a wing of fairly-high aspect ratio. JAM

N79-15973# Advisory Group for Aerospace Research and Development Neuilly-Sur-Seine (France)

#### PILOTED AIRCRAFT ENVIRONMENT SIMULATION TECH-NIQUES

Oct 1978 306 p refs in ENGLISH and FRENCH Presented at the Flight Mech Specialists Meeting Brussels 24-27 Apr 1978

(AGARD-CP-249 ISBN-92-835-0222-1) Avail NTIS HL A14/MF A01

 Papers presented at the Flight Mechanics Panel Specialists Meeting on Piloted Aircraft Environment Simulation Techniques held in Brussels, Belgium 24-27 April 1978 are reported The conference was divided into the following sessions (1) requirements on simulation of the environment (2) simulation of the atmospheric environment (3) atmospheric models for simulation (4) out of the cockpit visual scenes (5) visual versus nonvisual motion cues (6) motion simulation, and (7) up and away mission phases

#### N79-15974# Tactical Air Warfare Center, Eglin AFB Fla CURRENT DEFICIENCIES IN SIMULATION FOR TRAINING Charles D Brown /n AGARD Piloted Aircraft Environ Simulation Tech Oct 1978 7 p

#### Avail NTIS HC A14/MF A01

A representative of the Tactical Air Warfare Center (USAF-TAWC) is given the opportunity to air some of his views on the subject of aircrew training devices and their utilization. Some of the major simulator modifications of some combat aircraft are discussed.

N79-15975# British Aerospace Aircraft Group Warton (England) SIMULATING THE VISUAL APPROACH AND LANDING

#### A G Barnes In AGARD Piloted Aircraft Environ Simulation Tech Oct 1978 13 p refs

## Avail NTIS HC A14/MF A01

A general view is taken of the standards of simulation which are currently achieved in training and research simulators. The approach and landing is subdivided into separate phases straight-in approach curved approach flare and ground roll. The piloting task is critically examined in each case with particular reference to the use of outside world visual cues. The merits and deficiences of existing simulators as a means of providing the equivalent information are then discussed. Improvements to the overall simulation of the landing approach are more likely to emerge if a better understanding of the information which the pilot uses in each phase is available. This paper is an attempt to assemble some of the information pieces and to relate them to the technology of simulation. G Y

N79-15976# Boeing Aerospace Co Seattle Wash Crew Systems

# VISUAL CRITERIA FOR OUT OF THE COCKPIT VISUAL SCENES

Conrad L Kraft and Larry W Shaffer *In* AGARD Piloted Aircraft Environ Simulation Tech Oct 1978 18 p refs Prepared in cooperation with Gen Elec Co Daytona Beach Fla

#### Avail NTIS HC A14/MF A01

In 1973 a small committee of four men, representative of the disciplines of electronics, flight and vision were asked to develop the criteria for a visual system for flight crew training in air transportation. This is a review of the visual system criteria developed for this out of the cockpit visual scene generation. The available classes of visual systems in 1973 were three film and anamorphic projection closed circuit television and fixed terrain model and computer generated image system. The last had the highest risk but promised much greater flexibility higher quality images and a day/night scene.

N79-15977\*# National Aeronautics and Space Administration Ames Research Center Moffett Field Calif

#### MISSION ENVIRONMENT SIMULATION FOR ARMY ROTORCRAFT DEVELOPMENT REQUIREMENTS AND CAPABILITIES

David L Key, Billy L Odneal and John B Sinacori *In* AGARD Piloted Aircraft Environ Simulation Tech Oct 1978 17 p refs Prepared in cooperation with Army Aviation Res and Develop Command Moffett Field, Calif

#### Avail NTIS HC A14/MF A01 CSCL 01E

The rich and varied detail visible in terrain flight must be presented by a wide field-of-view system with much detail and high resolution. The rotary-wing R&D simulator must have great versatility for easy change of cab configurations and the capability to accommodate a two or three man crew. Basic specifications for an adequate visual display were developed and are compared with current and forecasted techniques for image generation and presentation. Results of a study performed to determine the feasibility of meeting these requirements using the current technology of TV camera-model image generation and proscient display are discussed and an assessment of the possibility that computer generated imagery can achieve the desired level of detail is presented.

N79-15978# Naval Air Test Center, Patuxent River Md Rotary Wing Aircraft Test Directorate

#### ENVIRONMENTAL REQUIREMENTS FOR SIMULATED HELICOPTER/VTOL OPERATIONS FROM SMALL SHIPS AND CARRIERS

C W Woomer and R L Williams *In* AGARD Piloted Aircraft Environ Simulation Tech Oct 1978 13 p refs Prepared in cooperation with McDonnell-Douglas Electron Co., St Charles, Mo

Avail NTIS HC A14/MF A01

The specific requirements for the simulated environment to satisfactorily provide training for shipboard takeoff and landing

are discussed Test techniques to validate trainer fidelity in flying qualities performance and environmental simulation are discussed. The specific subject of calligraphic visual systems is extensively covered, including a report on the current state-of-theart as related to the at-sea environment. The utilization of a high-fidelity trainer is explored for research as well as for expanded fleet training.

#### N79-15979# Boeing Co Seattle Wash

PROPOSED ADVANCEMENTS IN SIMULATION OF ATMOSPHERIC PHENOMENA FOR IMPROVED TRAINING William J Allsopp In AGARD Piloted Aircraft Environ Simulation Tech Oct 1978 11 p refs

### Avail NTIS HC A14/MF A01

Obviously flight simulators are a major training vehicle and the desire to reduce in-airplane training is the driving force to obtain better flight simulator visual systems. As the result of both commercial and military applications major advancements were made in simulator visual systems resulting in commercial use of the various electronically generated visual systems Improvements appear to be required in many areas, such as field of view, resolution, brightness scene content, lights, visual/motion integration, simulated airplane short-period response, and atmospheric environment. The latter is the subject of this paper G Y

N79-15980# Technische Hogeschool Delft (Netherlands) Dept of Aerospace Engineering

#### NON-GAUSSIAN STRUCTURE OF THE SIMULATED TURBULENT ENVIRONMENT IN PILOTED FLIGHT SIMULA-TION

G A J vandeMoesdijk /n AGARD Piloted Aircraft Environ Simulation Tech Oct 1978 27 p refs

#### Avail NTIS HC A14/MF A01

A description of the general nongaussian characteristics of actual atmospheric turbulence as observed in the atmosphere is presented A nongaussian turbulence simulation model is described. The nongaussian characteristics are classified as patchiness and intermittency, both dependent on higher order statistics. These nongaussian characteristics are mathematically elaborated and described. The effects of patchiness on pilot's behavior, using physiological parameters are evaluated in a small simulator experiment.

N79-15981# Federal Aviation Administration Washington D C Systems Research and Development Service

#### HANDLING QUALITIES OF A SIMULATED STOL AIRCRAFT IN NATURAL AND COMPUTER-GENERATED TURBULENCE AND SHEAR

S R M Sinclair and T C West *In* AGARD Piloted Aircraft Environ Simulation Tech Oct 1978 16 p refs Prepared in cooperation with Natl Aeron Estab, Ottawa Avail NTIS HC A14/MF A01

A program was undertaken to measure naturally-occlarring wind shear and turbulence along the approach to an urbai sTOLport and to investigate the effects of these atmospheric disturbances on the flying qualities of a powered-lift STOL aircraft The experiment entailed both an in-flight phase using the NAE (National Aeronautical Establishment of Canada) Airborne V/STOL Simulator and a ground-based simulation phase G Y

# N79-15982# Royal Aircraft Establishment Farnborough (England)

#### VISIBILITY MODELLING FOR A LANDING SIMULATOR WITH SPECIAL REFERENCE TO LOW VISIBILITY

D Johnson /n AGARD Piloted Aircraft Environ Simulation Tech Oct 1978 10 p refs

#### Avail NTIS HC A14/MF A01

When a simulator is used to demonstrate or investigate the effects of restricted visibility on a pilot's ability to land an aircraft it is important that the visual sequence displayed is as realistic as possible. The characteristics of the visual world by day and

by night are described. In particular the topics of contrast the apparent horizon and the perception of the lights are considered. A brief account is also given of the characteristics of some of the more commonly encountered fogs whose effects could usefully be represented in simulating low visibility conditions. These include shallow fogs and those with marked vertical density gradients. Various ways of simulating the outside world in general are briefly described and discussed in relation to fog and vision G Y.

#### N79-15983\*# National Aeronautics and Space Administration Ames Research Center Moffett Field Calif

VISUAL SIMULATION REQUIREMENTS AND HARDWARE John C Dusterberry In AGARD Piloted Aircraft Environ Simulation Tech Oct 1978 7 p refs

## Avail NTIS HC A14/MF A01 CSCL 01E

Requirements for any out-of-the-cockpit visual simulation system can easily lead to a set of system specifications which are clearly beyond the visual scene that can be produced by current technology. Therefore the requirements of any proposed system must be assessed in light of the expected simulated aircraft and missions, experiments on pilot response and available image generation and display hardware. A review is made of some of the recent experiments and the results are related to aircraft and missions with particular emphasis on research and development simulators. Recent visual simulation hardware is considered in light of extending the range of applications of piloted aircraft simulators and a method of design approach is proposed.

# N79-15984# Royal Aircraft Establishment Farnborough (England)

#### LOW BUDGET SIMULATION IN WEAPON AIMING

P Manville and E D Whybray *In* AGARD Piloted Aircraft Environ Simulation Tech Oct 1978 8 p

#### Avail NTIS HC A14/MF A01

The Flight Systems Department at RAE (Royal Aircraft Establishment) has developed and operated a low budget research simulator designed to explore aming sequences accuracies and real time usage in air-to-ground weapon delivery from low altitude The simulator was expanded to permit the aiming sequences of air-to-air combat and air-to-ground designators to be evaluated This paper describes a special purpose research simulator that was developed to study the close interaction of the crew and system during the vital moments prior to weapon delivery The description of the techniques and equipment employed illustrates how accuracy and fidelity can be achieved within modest resources GY

N79-15985# Deutsche Lufthansa Aktiengesellschaft Frankfurt am Main (West Germany)

# THE LUFTHANSA DAY/NIGHT COMPUTER GENERATED VISUAL SYSTEM

M Wekwerth In AGARD Piloted Aircraft Environ Simulation Tech Oct 1978 6 p

Avail NTIS HC A14/MF A01

After defining some Computer Generated Image Visual System (CGI) terminology the paper outlines the functioning of the system in a block diagram manner. The capabilities of the system with respect to display and computational capacity are discussed. The layout of the computer landscape model the training aspects that influence the positioning of objects the coloring and the color saturation are covered. A comparison between a conventional rigid model closed circuit television system and the CGI reveals the high flexibility of the CGI and its adaptability to varying training concepts. The shortcomings of CGI with respect to realism and picture detail are also shown. Remarks on future system requirements and improvements with respect to higher content (texture) and larger fields of view are presented.

 N79-15986#
 CAE Electronics Ltd., Montreal (Quebec)

 RECENT
 ADVANCES
 IN
 TELEVISION
 VISUAL SYSTEMS

 Brian L
 Welch
 In
 AGARD
 Piloted Aircraft Environ
 Simulation

 Tech
 Oct
 1978
 12 p
 refs

### Avail NTIS HC A14/MF A01

A closed circuit television model board visual system which was designed for a CH-47 helicopter is described. The attributes and deficiencies of the system are discussed in an attempt to show how a model board based visual system suitable for full mission simulation in Nap of the earth environments could be designed. A new computer generated image visual system which makes extensive use of texture is presented as an alternative to the model board approach. The importance of realism in full mission simulators as distinct from flight and weapons trainers is also discussed.

#### N79-15987# Redifon Simulation Ltd Crawley (England) A HIGH RESOLUTION VISUAL SYSTEM FOR THE SIMULA-TION OF IN-FLIGHT REFUELLING

Martin J P Bolton *In* AGARD Piloted Aircraft Environ Simulation Tech Oct 1978 14 p refs

#### Avail NTIS HC A14/MF A01

A unique visual system developed for the simulation of the in-flight refuelling task is described. It incorporates both wide bandwidth and computer generated image (CGI) techniques. The in-flight refuelling task and the simulation requirements are reviewed. Redifon's previous experience in this field is outlined and the overall design of the latest visual system is described. The problem of providing the essential visual information within the constraints of cost and available technology is presented. The special effects unit which provides all video processing and image generation functions under the control of an autonomous computer, is examined.

#### N79-15988# Naval Training Equipment Center Orlando Fla Army Office of Project Manager for Training Devices WIDE ANGLE VISUAL SYSTEM DEVELOPMENTS

Carl R Driskell In AGARD Piloted Aircraft Environ Simulation Tech Oct 1978 12 p

#### Avail NTIS HC A14/MF A01

Two alternative approaches to a high resolution wide angle visual system for military flight simulation were described. The basic feasibility of each system was established through studies and subsystem demonstrations but the practical realization of each total system design remains to be proven Breadboard models of each visual system are developed.

N79-15989\*# Massachusetts Inst of Tech Cambridge Dept of Aeronautics and Astronautics

VISUALLY INDUCED MOTION IN FLIGHT SIMULATION Lawrence R Young /n AGARD Piloted Aircraft Environ Simulation Tech Oct 1978 8 p refs

# (Grant NsG-2236 Contract F33615-76-C-0039)

Avail NTIS HC A14/MF A01 CSCL 01E

Visually induced yaw (circularvection) resulting from a moving wide field presentation and its interaction with vestibular yaw cues generated by base motion is discussed. A model is presented for the interaction between visual and motion cues in yaw which rationalizes the high frequency utilization of vestibular cues and the low frequency use of visual cues to support sustained angular velocity. The implications for fixed and moving base flight simulator design are discussed. Similar considerations apply to visually induced linear velocity (linearvection) and interesting asymmetries in the fore-aft direction are noted. Visually induced pitch and roll are discussed and modelled in terms of conflict between the visually induced motion and the information regarding attitude based upon graviceptor signals.

## N79-15990# Royal Aircraft Establishment Bedford (England) Flight Systems Dept

# MOTION VERSUS VISUAL CUES IN PILOTED FLIGHT

J R Hall In AGARD Piloted Aircraft Environ Simulation Tech Oct 1978 13 p refs

Avail NTIS HC A14/MF A01

In the ground based simulation of piloted flight the provision of adequate cues to the pilot is essential for both training and the successful evaluation of handling and ride qualities. Two examples are presented to show that motion cues can be vital even when adequate alternative visual cues are available. The first shows that practical low gain roll motion cues are better than nominally perfect peripheral vision cues for controlling a vehicle with an unstable dutch roll mode and the second that motion can be vital even for developing items such as head-up displays for which it might not at first sight seem necessary Results indicate that for the prediction and evaluation of handling qualities using a piloted flight simulator it is not always sufficient for the pilot to achieve a similar performance in the simulator as in flight it is also necessary that he should adopt the same control strategy. To achieve this it is often essential to provide the pilot with motion cues as no substitute in these circumstances has yet been found SES

N79-15991# Air Force Human Resources Lab Wright-Patterson AFB Ohio Advanced Systems Div

#### MOTION AND FORCE CUING REQUIREMENTS AND TECHNIQUES FOR ADVANCED TACTICAL AIRCRAFT SIMULATION

William B Albery Don R Gum and Gerald J Kron (Singer Co., Binghamton N Y.) In AGARD Piloted Aircraft Environ Simulation Tech Oct 1978 10 p refs

#### Avail NTIS HC A14/MF A01

Data base development efforts which are in process have provided a better understanding of the type of motion and force cung required for U S Air Force tactical aircraft simulators and the type of devices necessary to effectively and efficiently provide this cung An advanced g-cung system was developed which provides both rapid onset and sustained cung It is capable of stimulating the important tactile and pressure as well as nonvestibular proprioceptive human sensory modalities throughout the frequency spectrum and for the duration of motion and force cung presented during most tactical flight maneuvers High-g augmentation devices are investigated and designed which should efficiently provide some of the additional cung present during extremely high-g flight environments SES

#### N79-15992# National Aerospace Lab Amsterdam (Netherlands) INFLUENCE OF MOTION WASH-OUT FILTERS ON PILOT TRACKING PERFORMANCE

M F C vanGool *In* AGARD Piloted Aircraft Environ Simulation Tech Oct 1978 5 p refs

#### Avail NTIS HC A14/MF A01

The NLR moving base flight simulator was investigated to establish the influence of the simulator motion wash-out filters in the pitch and roll axis on the performance of four pilots when stabilizing an aircraft disturbed by turbulence in either of these axes. For this compensatory tracking task, pilot describing functions remnant spectra and other performance measures were determined. The results lead to the conclusion that for the task under consideration no significant differences can be observed when the break frequency of the (linear second-order) wash-out filter is varied from 0.1 rad/sec to 0.5 rad/sec. Then performance in either condition is considerably better when compared to fixed-base results. This is also reflected in the pilot comments and effort ratings, stating that the task is easier with motion. SES

N79-15993# Aeronautical Systems Div Wright-Patterson AFB, Ohio

# DYNAMIC CHARACTERISTICS OF FLIGHT SIMULATOR MOTION SYSTEMS

Paul T Kemmerling, Jr *In* AGARD Piloted Aircraft Environ Simulation Tech Oct 1978 20 p refs

#### Avail NTIS HC A14/MF A01

Recognition is made of the complete lack of substantive data on the quality of motion produced by multiple degree of freedom aircraft simulator motion systems and efforts made to produce this data are discussed Working Group #07 of the

Flight Mechanics Panel of AGARD was given the charter to identify and define the pertinent physical characteristics of flight simulator motion systems, establish procedures for their measurement and prepare a report on their findings. The seven main characteristics identified by the Group are outlined and efforts by several of the members to apply the characteristic techniques in laboratory measurements are discussed Acknowledgement is made of the difficulties in establishing universally workable definitions and techniques for cataloguing motion characteristics, and alternatives are suggested. The conclusion is reached that a taxonomy of motion characteristics is a valuable asset in determining the optional use of currently available motion systems Author

#### N79-15994# Cranfield Inst of Technology Bedfordshire (England) THE DEVELOPMENT AND EVALUATION OF A g SEAT FOR A HIGH PERFORMANCE MILITARY AIRCRAFT TRAINING SIMULATOR

N O Matthews and C A Martin In AGARD Piloted Aircraft Environ Simulation Tech Oct 1978 8 p

#### Avail NTIS HC A14/MF A01

The original type of seat and attempts to improve its performance, leading to the design of a completely new concept in simulator g seats are tested Philosophy behind the changes in design are considered and the implementation of these in terms of hardware are described. The proto-type model of the new seat were tested in conjunction with a 3 axis motion system of improved performance characteristics at Cranfield Institute of Technology and the results of evaluations by a number of service test pilots and pilots are described SES

#### N79-15995# Le Materiel Telephonique, Trappes (France) Div Simulateurs et Systemes Electroniques

#### SIX DEGREES OF FREEDOM LARGE MOTION SYSTEM FOR FLIGHT SIMULATORS

Michel Baret In AGARD Piloted Aircraft Environ Simulation Tech Oct 1978 8 p

#### Avail NTIS HC A14/MF A01

The long-stroke, hollow-rod jack with hydrostatic bearings of the six degrees of freedom large motion system is described Techniques are provided that improve and reduce the level of unwanted accelerations normally generated by motion systems while offering new possibilities in the study of control laws

#### SES

#### N79-15997# Industrieanlagen-Betriebsgesellschaft mbH Ottobrunn (West Germany)

DIFFERENCES BETWEEN SIMULATION AND REAL WORLD AT THE IABG AIR TO AIR COMBAT SIMULATOR WITH A WIDE ANGLE VISUAL SYSTEM

E Vogl In AGARD Piloted Aircraft Environ Simulation Tech Oct 1978 11 p refs

#### Avail NTIS HC A14/MF A01

The experiences of IABG with its Dual Flight Simulator (DFS) for air-to-air combat are presented. First of all IABG has discovered that air-to-air combat simulation without a motion system is no problem to the pilots. During the verification phase it was found that the results of simulations at DFS were very good. All simulator effects in respect to human factors were researched Results indicated that these effects are unimportant to air-to-air combat simulators S E S

N79-15998# McDonnell Aircraft Co St Louis Mo Flight Simulation Dept

#### MANNED AIR COMBAT SIMULATION A TOOL FOR DESIGN DEVELOPMENT AND EVALUATION FOR MODERN FIGHTER WEAPON SYSTEMS AND TRAINING OF AIR-CREWS

R H Mathews In AGARD Piloted Aircraft Environ Simulation Tech Oct 1978 6 p Avail NTIS HC A14/MF A01

Manned air combat simulation has matured into a major element in modern fighter aircraft design and development. The simulation fidelity now available allows meaningful training to be accomplished such that the U.S. Government is now procuring an Air Combat Maneuvering Simulator (ACMS) for fighter tactics training The contributions of manned air combat simulation to the F-15 fighter weapon systems from design concept through successful introduction to squadron service are presented. Specific examples are given of airframe avionics and integrated systems simulation support in the design and development process. Flight and simulation results in several test programs including air combat maneuvering are compared. The Air Combat Maneuvering Simulator provided to the U.S. Navy for air combat training is described S F S

N79-15999\*# National Aeronautics and Space Administration Langley Research Center, Hampton Va **USE OF PILOTED SIMULATION FOR STUDIES OF FIGHTER** DEPARTURE/SPIN SUSCEPTIBILITY

William P Gilbert and Luat T Nguyen In AGARD Piloted Aircraft Environ Simulation Tech Oct 1978 13 p refs

### Avail NTIS HC A14/MF A01 CSCL 01E

The NASA-Langley Research Center has incorporated into its stall/spin research program on military airplanes the use of piloted, fixed-base simulation to complement the existing matrix of unique research testing techniques. The piloted simulations of fighter stall/departure flight dynamics are conducted on the Langley Differential Maneuvering Simulator (DMS) The objectives of the simulation research are reviewed. The rationale underlying the simulation methods and procedures used in the evaluation of airplane characteristics is presented. The evaluation steps used to assess fighter stall/departure characteristics are discussed Simulation results are presented to illustrate the flight dynamics phenomena dealt with The considerable experience accumulated in the conduct of piloted stall/departure simulation indicates that simulation provides a realistic evaluation of an airplane's maneuverability at high angles of attack and an assessment of the departure and spin susceptibility of the airplane. This realism is obtained by providing the pilot a complete simulation of the airplane and control system which can be flown using a realistic cockpit and visual display in simulations of demanding air combat maneuvering tasks. The use of the piloted simulation methods and procedures described were found very effective in identifying stability and control problem areas and in developing automatic control concepts to alleviate many of these problems A good level of correlation between simulated flight dynamics and flight test results were obtained over the many fighter configurations studied in the simulator SES

N79-16172# Electromagnetic Compatibility Analysis Center Annapolis Md

# AUTOMATED VHF FREQUENCY ASSIGNMENT SYSTEM (FAS) FOR FAA AIR TRAFFIC CONTROL COMMUNICA-**TIONS Final Report**

Thomas C Hensler (ITT Research Inst.) Jul 1978 17 p refs (Contracts DOT-FA76WAI-612)

(AD-A061336, ECAC-PR-76-005 FAA-RD-76-14-Suppl-1) Avail NTIS HC A02/MF A01 CSCL 17/2

A new assignment model that considers cosite and intersite constraints in determining the assignment order and to make program modifications to existing FAS models for the purpose of reducing system response time increasing the efficiency of computer usage is developed. The system is used for assignment gaming including partial and complete assignments detecting violators, statistical analyses and plots of service volume SES

#### N79-16183# Royal Aircraft Establishment Farnborough (England) Radio and Navigation Dept NAVSTAR AIRCRAFT AERIAL SYSTEM SOME INITIAL CONSIDERATIONS M J Sidford Nov 1976 23 p refs

(RAE-TM-RAD-NAV-44 NTIS BR55426) Avail HC A02/MF A01

.

Aircraft aerial systems for use with the Navstar global positioning system are categorized and initial design considerations are given for each category from simple omnidirectional aerials to systems with ECCM capabilities Author

N79-16184# Deutsche Forschungs- und Versuchsanstalt fuer Luft- und Raumfahrt Oberpfaffenhofen (West Germany) Inst fuer Flugfunk und Mikrowellen

# **COMPUTATION OF THE RADIATION CHARACTERISTIC OF** ANTENNAS ON COMPLICATED STRUCTURES IN THE HIGH FREQUENCY CASE PRINCIPLE OF THE GEOMETRI-CAL THEORY OF DIFFRACTION

Arno Schrott 26 Jan 1978 111 p refs In GERMAN ENGLISH summary

(DFVLR-FB-78-02) Avail NTIS HC A06/MF A01

The geometrical theory of diffraction is used to determine the radiation characteristic of antennas on complicated structures such as satellites and aircrafts and the scattering at these structures in the high frequency case. For the solution, the complicated structures were divided into canonical forms which can be analyzed by rigorous asymptotic methods. Beside the ray-optical construction of the high frequency field the important canonical problem of the diffraction at an edge was treated extensively The diffraction coefficients for the computation of the diffracted field are presented. The problem of vertex diffraction is discussed GG

N79-16238# Royal Aircraft Establishment Bedford (England) Aerodynamics Dept

#### AN EXPERIMENTAL INVESTIGATION INTO THE INFLU-ENCE OF ACOUSTIC DISTURBANCES ON THE DEVELOP-MENT OF A TURBULENT BOUNDARY LAYER

D J Weeks and J Hodges London Aeron Res Council 1978 41 p refs Supersedes RAE-TR-77035 ARC-37524 (ARC-R/M-3825 BR64877 RAE-TR-77035 ARC-37524) Avail NTIS HC A03/MF A01 HMSO £ 5 PHI

The effects of acoustic disturbances on the mean flow in a turbulent boundary layer developing in a mildly favorable pressure gradient are discussed A Hartmann generator mounted on the center line of a transonic wind tunnel was used as a noise source and the mean flow in the boundary layer on the tunnel sidewall was examined for any effects of the noise. It was not possible to identify any effect of the noise itself on the boundary layer It is concluded that the acoustic disturbances generally found in the working sections of transonic wind tunnels are likely to exert a measurable influence on the development of turbulent boundary layers GG

N79-16241# Von Karman Inst for Fluid Dynamics Rhode-Saint-Genese (Belgium)

## THEORETICAL AND EXPERIMENTAL INVESTIGATION OF THE FLOW AT THE INLET OF THE VANED DIFFUSER FOR A HIGH PRESSURE RATIO CENTRIFUGAL COMPRESSOR G Verdonk Mar 1978 62 p refs (VKI-TN-125) Avail NTIS HC A04/MF A01

A theoretical and experimental investigation of the flow in the vaneless and semi-vaneless space of a transonic radial compressor diffuser especially for working points corresponding to the mass flow below choking values is examined A typedependent finite difference calculation was developed for the Inviscid flow This method was combined with a shock-boundary layer interaction theory which allowed calculation in a more realistic way. The velocity distribution took into account the boundary layer variation along the sidewalls **JAM** 

N79-16300\*# National Aeronautics and Space Administration Lewis Research Center Cleveland Ohio

### EXPERIMENTAL EVALUATION OF THE EFFECT OF INLET DISTORTION ON COMPRESSOR BLADE VIBRATIONS

J F Lubomski 1979 17 p refs Presented at the Intern Gas Turbine Conf., San Diego Calif 12-15 Mar 1979 sponsored by Am Soc of Mechanical Engineers

(NASA-TM-79066 E-9882) Avail NTIS HC A02/MF A01 CSCL 20K

Compressor rotor strain gage data from an engine test conducted with an inlet screen distortion were reduced and analyzed These data are compared to data obtained from the same engine without inlet pressure distortion to determine the net effect of the distortion on the vibratory response of the compressor blades. The results obtained are presented. Author

# N79-16311# Royal Aircraft Establishment Farnborough (England) Structures Dept FATIGUE ACCELERATION IN BOX BEAMS UNDER

# MECHANICAL AND THERMAL STRESS (SECOND SE-RIES)

F E Keates F E Kiddle R F Mousley and D Gunn London Aeron Res Council 1978 67 p refs Supersedes RAE-TR-76096 ARC-37369

(ARC-R/M-3817 BR64191 RAE-TR-76096 ARC-37369) Avail NTIS HC A04/MF A01 HMSO £ 6 PHI

To assist the development and interpretation of the Concorde Major Fatigue Test a technique for accelerating fatigue testing was evaluated on structural box specimens under combined mechanical and thermal loadings. It is shown that for a moderate level of thermal fatigue the acceleration achieved was in reasonably good agreement with prediction but that at a high level of thermal fatique the acceleration was appreciably higher than predicted A tendency was observed for acceleration to be higher in crack propagation than in crack initiation GY

#### N79-16346 California Univ Los Angeles AEROELASTIC RESPONSE AND STABILITY OF A COUPLED **ROTOR/SUPPORT SYSTEM WITH APPLICATION TO LARGE** HORIZONTAL AXIS WITH TURBINES Ph D Thesis William Warmbrodt 1978 326 p

Avail Univ Microfilms Order No 7901415

The derivation of a governing set of nonlinear equations of motion for a coupled rotor/support system is presented. The model includes an n-bladed rotor with elastic blade flap and lead-lag degrees of freedom. The blades can have precone pitch bearing offset built-in twist and cross sectional offsets between the aerodynamic center the center of mass and the elastic axis The rotor support has two translational degrees of freedom and three rotational degrees of freedom. The general set of equations were specialized to analytically represent a coupled n-bladed rotor/fuselage model of a helicopter in hover or forward flight The ruselage was modeled as a rigid body Inertia aerodynamic structural and gravitational loads are considered Wind gusts in all three directions was included Rotor/fu elage matching was performed by requiring force and moment equilibrium between the rotor and the fuselage Dissert Abstr

#### N79-16640 Kansas Univ Lawrence GENERAL INTERIOR AVIATION NOISE STUDY Ph D Thesis

Tonnis Dick Peschier 1978 154 p Avail Univ Microfilms Order No 7824861

The organization of and work completed for an engoing general aviation interior noise research project focusing on the transmission of sound through aircraft type panels is presented. Described are typical noise source sound transmission path and acoustic cabin properties and their effect on interior noise. Based on both annoyance and physiological damage criteria it is concluded that typical in-cabin noise levels of around 90 do(A) or greater are undesirably high. Some theoretical and empirical methods are discussed that are intended for prediction and analysis of the transmission of sound through panels. Included is a description of the construction calibration and properties of an acoustic panel test facility. Some preliminary experimental results obtained in this facility are presented Dissert Abstr

N79-16641\*# National Aeronautics and Space Administration Langley Research Center Hampton Va FLUCTUATING LOADS MEASURED ON AN OVER-THE-WING SUPERSONIC JET MODEL Conrad M Willis Jan 1979 41 p refs (NASA-TP-1366 L-12511) Avail NTIS HC 463/MF ACT CSCL 20A

Fluctuating pressure loads on the wing and flap of Jap over-the-wing supersonic jet model were measured. The model was tested statically and at a Mach number of 0.1 in a small free jet to simulate forward speed. Test parameters were impingement angle nozzle height and flap deflection. Load levels as high as 170 db were measured at the center of the impingement region during static tests. Forward speed reduced the loading about 1 db Load level increased with increasing impingement angle and decreasing nozzle height above the wing. The effect of flap deflection was small. When scaled to full-size aircraft conditions the maximum amplitude of the one-third-octave fluctuating pressure spectra was about 154 db at about 160 Hz Maximum load level occurred near the intersection of the nozzle center line with the impinged surface. Downstream of the maximum the fluctuating pressure is inversely proportional to the distance downstream of the nozzle.

**N79-16645\***# National Aeronautics and Space Administration Lewis Research Center Cleveland Ohio

FULL-SCALE ENGINE TESTS OF BULK ABSORBER ACOUSTIC INLET TREATMENT

L J Heidelberg and L Homyak 1979 16 p refs Presented at the 5th Aeroacoustics Conf Seattle 12-14 Mar 1979 sponsored by AIAA

(NASA-TM-79079 E-9899) Avail NTIS HC A02/MF A01 CSCL 20A

Three different densities of Keviar bulk absorber fan inlet treatment were tested on a YF 102 turbofan engine. This bulk absorber material may have potential for flight application. Farfield noise measurements were made and the attenuation properties of the three treatment densities were compared. In addition the best bulk treatment was compared to the best single degree of freedom SDOF (honeycomb and perforated cover sheet) treatment from another investigation. Although the density was varied over a large range (3 to 1) the effect on attenuation was small. The highest density treatment 118 lb/cubic ft had a somewhat broader attenuation bandwidth. The comparison of the best bulk and SDOF treatments showed the bulk to have a much greater attenuation bandwidth. At the design frequency both types of treatment had almost equal performance.

N79-16647\*# National Aeronautics and Space Administration Lewis Research Center Cleveland, Ohio

EFFECTS OF INFLOW DISTORTION PROFILES ON FAN TONE NOISE CALCULATED USING A 3-D THEORY Hiroshi Kobayashi and John F Groeneweg 1979 18 p refs

Hiroshi Kobayashi and John F Groeneweg 1979 18 p refs Presented at the 5th Aeroacoustics Conf Seattle Wash 12-14 Mar 1979 sponsored by AIAA (NASA-TM-79082 E-9904) Avail NTIS HC A02/MF A01

(NASA-TM-79082 E-9904) Avail NTIS HC A02/MF A01 CSCL 20A

Calculations of the fan tone acoustic power and modal structure generated by complex distortions in axial inflow velocity are presented. The model used treats the motor as a rotating three-dimensional cascade and calculates the acoustic field from the distortion-produced dipole distribution on the blades including noncompact source effects. Radial and circumferential distortion shapes are synthesized from Fourier-Bessel components representing individual distortion modes. The relation between individual distortion modes and the generated acoustic modes is examined for particular distortion cases. Comparisons between theoretical and experimental results for distortions produced by wakes from upstream radial rods show that the analysis is a good predictor of acoustic power dependence on disturbance strength.

N79-16648\*# Lockheed-Georgia Co Marietta BLOWN FLAP NOISE PREDICTION Final Report, Sep 1977 - 1978

N N Reddy Sep 1978 97 p refs (Contract NAS1-15068) (NASA-CR-158978 LG78ER0237) Avail NTIS HC A05/MF A01 CSCL 20A

Theoretical and experimental developments of flow-surface interaction noise with a particular emphasis on blown-flap noise were reviewed Several blown-flap noise prediction methods were evaluated by comparing predicted acoustic levels directivity and spectra with a recently obtained data base. A prediction method

was selected and a detailed step-by-step description of this method was provided to develop a computer module to calculate one-third octave band frequency spectra at any given location in the far-field for under-the-wing and upper surface blown configurations as a function of geometric and operational parameters G G

N79-16649\*# National Aeronautics and Space Administration Langley Research Center Hampton Va MEASUREMENTS OF ACOUSTIC SOURCES IN MOTION

MEASUREMENTS OF ACOUSTIC SOURCES IN MOTION L Maestrello and T D Norum Dec 1978 14 p refs To be presented at VKI/AGARD Special Course Brussels 28 May 1979 - 1 Jun 1979

(NASA-TM-78819) Avail NTIS HC A02/MF A01 CSCL 20A Results of the far-field pressures measured from three different types of moving sources are presented These acoustic sources consist of a point monopole a small model jet and an aircraft Results for the pressure time history produced by the point source show good agreement with those predicted analytically Both actual and simulated forward motion of the model jet show reductions in noise levels with forward speed at all angles between the source and observer Measurement with the aircraft over both an anechoic floor and over the ground yields a method for evaluating the transfer function for ground measurement position G Y

N79-16652# Royal Aircraft Establishment Farnborough (England) Aerodynamics Dept

JET NOISE RADIATION FROM DISCRETE VORTICES

E G Broadbent London Aeron Res Council 1978 30 p refs Supersedes RAE-TR-76034 ARC-36785

(ARC-R/M-3826 BR64878 RAE-TR-76034 ARC-36785) Avail NTIS HC A03/MF A01 HMSO £ 3 50 PHI

The modes of vibration of simple two-dimensional discrete vortices are examined and some analysis given for the acoustic radiation from such modes after a disturbance. The dominant radiation is shown to be of quadrupole type with a frequency proportional to the mean vorticity and in a jet mixing region this frequency is expected to fall linearly with increasing vortex radius. Some speculations are made about the practical effect of forward speed on jet noise.

N79-16801\*# United Technologies Research Center East Hartford Conn

#### THE INFLUENCE OF SWEEP ON THE AERODYNAMIC LOADING OF AN OSCILLATING NACA0012 AIRFOIL VOLUME 2 DATA REPORT

A O St Hilaire and F O Carta Feb 1979 387 p ref (Contract NAS1-14873)

(NASA-CR-145350) Avail NTIS HC A17/MF A01 CSCL 01A

The effect of sweep on the dynamic response of the NACA 0012 airfoil was investigated. Unsteady chordwise distributed pressure data were obtained from a tunnel spanning wing equipped with 21 single surface transducers (13 on the suction side and 8 on the pressure side of the airfoil) The pressure data were obtained at pitching amplitudes of 8 and 10 degrees over a tunnel Mach number range of 0 10 to 0 46 and a pitching frequency range of 2.5 to 10.6 cycles per second The wing was oscillated in the unswept and swept positions about the quarter-chord pivot axis relative to mean incidence angle settings of 0 9 12 and 15 degrees A compilation of all the response data obtained during the test program is presented These data are in the form of normal force chord force lift force pressure drag and moment hysteresis loops derived from chordwise integrations of the unsteady pressure distributions. The hysteresis loops are organized in two main sections. In the first section the loop data are arranged to show the effect of sweep (lambda = 0 and 30 deg) for all available combinations of mean incidence angle pitching amplitude reduced frequency and chordwise Mach number. The second section shows the effect of chordwise Mach number (MC = 0.30 and MC = 0 40) on the swept wing response for all available combinations of mean incidence angle pitching amplitude and reduced FOS frequency

N79-16802\*# National Aeronautics and Space Administration Langley Research Center Hampton Va

## A NEW BOUNDARY LAYER INTERACTION TECHNIQUE FOR SEPARATED FLOWS

James E Carter Jun 1978 26 p refs (NASA-TM-78690) Avail NTIS HC A03/MF A01 CSCL 01A

A new viscous-inviscid interation procedure is presented which is applicable to separated flows. The new procedure is simple, converges rapidly and does not require numerical smoothing and underrelaxation at least in the cases computer thus far Calculations are presented for the low-speed separated flow in the juncture region between an axisymmetric body and ting The viscous computation is done with an inverse boundary-layer procedure which was previously developed. The inviscid computation is made with an axisymmetric transonic code called RAXBOD The main advantage of the new interaction procedure is that it combines an inverse boundary-layer technique which is applicable to separated flows with an existing inviscid analysis code with only a slight boundary condition change required in the inviscid code Author

N79-16803\*# National Aeronautics and Space Administration Langley Research Center Hampton Va

EFFECTS OF SPANWISE BLOWING ON THE SURFACE PRESSURE DISTRIBUTION AND VORTEX-LIFT CHARAC-TERISTICS OF A TRAPEZOIDAL WING-STRAKE CONFIG-URATION

James F Campbell and Gary E Erickson (Northrop Corp Hawthorne Calif) Feb 1979 72 p refs

(NASA-TP-1290 L-11641) Avail NTIS HC A04/MF A01 CSCL 01A

The effects of spanwise blowing on the surface pressures of a 44 deg swept trapezoidal wing-strake configuration were measured Wind tunnel data were obtained at a free stream Mach number of 0.26 for a range of model angle of attack, jet thrust coefficient and nozzle chordwise location Results showed that spanwise blowing delayed the leading edge vortex breakdown to larger span distances and increased the lifting pressures. Vortex lift was achieved at span stations immediately outboard of the strake-wing junction with no blowing, but spanwise blowing was necessary to achieve vortex lift at increased span distances Blowing on the wing in the presence of the strake was not as effective as blowing on the wing alone Spanwise blowing increased lift throughout the angle-of-attack range, improved the drag polars and extended the linear pitching moment to higher values of lift. The leading edge suction analogy can be used to estimate the effects of spanwise blowing on the aerodynamic characteristics **JAM** 

N79-16804\*# National Aeronautics and Space Administration Langley Research Center Hampton Va

THE DESIGN OF SUPERCRITICAL WINGS BY THE USE OF THREE-DIMENSIONAL TRANSONIC THEORY

Michael J Mann Feb 1979 33 p refs (NASA-TP-1400 L-12552) Avail NTIS HC A03/MF A01 CSCL 01A

A procedure was developed for the design of transonic wings by the iterative use of three dimensional inviscid transonic analysis methods The procedure was based on simple principles of supersonic flow and provided the designer with a set of guidelines for the systematic alteration of wing profile shapes to achieve some desired pressure distribution. The method was generally applicable to wing design at conditions involving a large region of supercriterical flow. To illustrate the method, it was applied to the design of a wing for a supercritical maneuvering fighter that operates at high lift and transonic Mach number. The wing profiles were altered to produce a large region of supercritical flow which was terminated by a weak shock wave. The spanwise variation of drag of this wing and some principles for selecting the streamwise pressure distribution are also discussed JAM

N79-16805\*# National Aeronautics and Space Administration

Langley Research Center Hampton, Va DETECTION OF THE TRANSITIONAL LAYER BETWEEN LAMINAR AND TURBULENT FLOW AREAS ON A WING SURFACE Patent Application

William R Hood inventor (to NASA) Filed 27 Nov 1978 7 D

(NASA-Case-LAR-12261-1 US-Patent-Appl-SN-964009) Avail NTIS HC A02/MF A01 CSCL 01A

Airflow is passed over a wing surface. A scanning valve is adjusted so that a pneumatic tube extending from an orifice is connected via a pneumatic tube to an accelerometer and to a pressure transducer. As air passes over the orifice, the pressure and noise levels are measured by the two instruments an recorded by a data acquisition system. The noise may also be heard via audio output and recorded by audio tape. The scanning valve is then adjusted so that the pneumatic tube extending from the orifice is connected via the pneumatic tube to the pressure transducer and to the accelerometer. The pressure and noise measurements are taken for the orifice. In the same manner, the scanning valve subsequently connects each of the remaining orifichs one at a time to the measuring and recording apparatus The laminar to turbulent boundary is determined easily by visual inspection of the resulting graph. The need for an operator to be in the wind tunnel is eliminated and pressure measurements made simultaneously with the noise level measurements NASA

## N79-16806# Naval Weapons Center China Lake Calif IN FLIGHT MEASUREMENTS OF CAPTIVE LOADS ON A STORE AS COMPARED WITH WIND TUNNEL AND MATHEMATICAL SIMULATIONS Technical Publication, FY 1976 - FY 1977

A R Maddox R E Dix, and G R Mattasits Apr 1978 46 p refs

(WF32323202)

(AD-A060960 NWC-TP-6026) Avail NTIS HC A03/MF A01 CSCL 01/3

A series of flight tests were made to acquire captive loads data on a store to compare with corresponding data from several wind tunnel tests with conditions matched as closely as possible as well as with the best mathematical models available. The store consisted of a Mk 83 bomb shape mounted on a triple-ejector rack (TER) on an F-4 aircraft which was instrumented complete with a standard research boom mounted on the nose. The flight conditions spanned Mach 06 to 09 in both maneuvering and steady flight. The data show good correlation between flight test and wind tunnel for moderate subsonic Mach numbers when good geometric similarity is maintained, but there is a pronounced divergence in this agreement as the Mach number is increased Correlation between mathematical models of this problem and the flight test show the same magnitude in loads and moments but the trends do not always agree. This is most pronounced in the pitch plane GRA

N79-16807# Boeing Vertol Co , Philadelphia Pa

INTERACTIONAL AERODYNAMICS OF THE SINGLE ROTOR HELICOPTER CONFIGURATION VOLUME 2-A HAR-MONIC ANALYSES OF AIRFRAME SURFACE PRESSURE DATA, RUNS 7-14, FORWARD SECTION Final Report, Mar 1977 - Feb 1978

Philip F Sheridan Sep 1978 266 p

(Contract DAAJ02-77-C-0020)

(AD-A061359, USARTL-TR-78-23B-Vol-2A) Avail NTIS HC A12/MF A01 CSCL 01/3

This is the first of the nine sub-volumes of Volume 2. These documents contain harmonic analyses of the waveforms generated by each of the 53 pressure transducers, which covered the surface of the model fuselage and empennage. This sub-volume covers the first eight of the twenty-seven runs devoted to surface pressure testing The analyses encompass the transducers in the forward section of the model. Test conditions and configurations include baseline data, climb and descent disk loading variation and application of strakes Author (GRA)

N79-16808# Boeing Vertol Co Philadelphia Pa INTERACTIONAL AERODYNAMICS OF THE SINGLE ROTOR HELICOPTER CONFIGURATION. VOLUME 2-C HAR-MONIC ANALYSIS OF AIRFRAME SURFACE PRESSURE DATA, RUNS 7-14, AFT SECTION Final Report, Mar 1977 - Feb 1978

Philip F Sheridan Sep 1978 220 p

(Contract DAAJ02-77-C-0020)

(AD-A061360 USARTL-TR-78-23B-Vol-2C) Avail NTIS HC A10/MF A01 CSCL 01/3

This is the third of the nine sub-volumes of Volume 2. These documents contain harmonic analyses of the waveforms generated by each of the 53 pressure transducers which covered the surface of the model fuselage and empennage. This sub-volume covers the first eight of the twenty-seven runs devoted to surface pressure testing The analyses encompass the transducers in the aft section of the model. Test conditions and configurations include baseline data climb and descent disk loading variation and application of strakes Author (GRA)

#### N79-16809# Boeing Vertol Co, Philadelphia Pa INTERACTIONAL AERODYNAMICS OF THE SINGLE ROTOR HELICOPTER CONFIGURATION VOLUME 2-D HAR-MONIC ANALYSES OF AIRFRAME SURFACE PRESSURE DATA, RUNS 15-22, FORWARD SECTION Final Report, 15 Mar 1977 - 13 Feb 1978

Philip F Sheridan Sep 1978 158 p (Contract DAAJ02-77-C-0020)

(AD-A061079, USARTL-TR-78-23B-Vol-2D) Avail NTIS HC A08/MF A01 CSCL 01/3

This is the fourth of the nine sub-volumes of Volume 2 These documents contain harmonic analyses of the waveforms generated by each of the 53 pressure transducers which covered the surface of the model fuselage and empennage. This sub-volume covers the second eight of the twenty-seven runs devoted to surface pressure testing The analyses encompass the transducers in the forward section of the model. Test conditions and/or configurations include effects of root cut-out vortex generators and strakes, autorotation, and rotor height Author (GRA)

N79-16810# Boeing Vertol Co Philadelphia Pa

INTERACTIONAL AERODYNAMICS OF THE SINGLE ROTOR HELICOPTER CONFIGURATION VOLUME 2-F HAR-MONIC ANALYSES OF AIRFRAME SURFACE PRESSURE DATA, RUNS 15-22, AFT SECTION Final Report, 15 Mar 1977 - 13 Feb 1978

Philip F Sheridan Sep 1978 151 p (Contract DAAJ02-77-C-0020)

(AD-A061080 USARTL-TR-78-23B-Vol-2F) Avail NTIS HC A08/MF A01 CSCL 01/3

This is the sixth of the nine sub-volumes of Volume 2 These documents contain harmonic analyses of the waveforms generated by each of the 53 pressure transducers which covered the surface of the model fuselage and empennage. This sub-volume covers the second eight of the twenty-seven runs devoted to surface pressure testing The analyses encompass the transducers in the aft section of the model Test conditions and/or configurations include effects of root cut-out vortex generators and strakes autorotation and rotor height Author (GRA)

### N79-16811# Boeing Vertol Co., Philadelphia Pa INTERACTIONAL AERODYNAMICS OF THE SINGLE ROTOR HELICOPTER CONFIGURATION VOLUME 2-G HAR-MONIC ANALYSES OF AIRFRAME SURFACE PRESSURE DATA, RUNS 23-33, FORWARD SECTION Final Report, Mar 1977 - Feb 1978 Philip F Sheridan Sep 1978 212 p (Contract DAAF02-77-C-0020)

(AD-A061361 USARTL-TR-78-23B-Vol-2G) Avail NTIS HC A10/MF A01 CSCL 01/3

This is the seventh of the nine sub-volumes of Volume 2 These documents contain harmonic analyses of the waveforms generated by each of the 53 pressure transducers which covered the surface of the model fuselage and empennage. This sub-volume covers the final eleven of the twenty-seven runs devoted to surface pressure testing. The analyses encompass the transducers in the forward section of the model. Test conditions here involve speeds from 20 knots to 160 knots in level flight Author (GRA)

N79-16812# National Aerospace Lab , Amsterdam (Netherlands) Flight Div

IN-FLIGHT MEASUREMENT OF AERODYNAMIC LOADS ON CAPTIVE STORES, DESCRIPTION OF THE MEASUREMENT

#### EQUIPMENT AND COMPARISON OF RESULTS WITH DATA FROM OTHER SOURCES

G J Alders 15 Jun 1978 34 p refs Presented at the 4th JTCG/MD Aircraft/Stores Compatibility Symp Fort Walton Beach La 12-14 Oct 1977

(NLR-MP-77028-U) Avail NTIS HC A03/MF A01

The limitations of wind tunnel measurements panel method calculations and calculations based on measured store separation trajectories as reliable aerodynamic interference data were investigated. An aerodynamic load measuring store was developed consisting of a support structure to be mounted from 14 to 30 inch bomb racks, a load measuring balance, and a shape representing the store to be analyzed A flight test program was carried out with a store resembling a BLU 1/B, on an NF-5A aircraft in various configurations. The results are compared with wind tunnel data from various sources panel method calculation results and data obtained from in-flight separation tests. It is shown that in-flight measurement of aerodynamic loads allows a reduction in the number of flight tests required to demonstrate safe separation IM S

#### N79-16813# Civil Aeromedical Inst Oklahoma City Okla CONSPICUITY ASSESSMENT OF SELECTED PROPELLER AND TAIL ROTOR PAINT SCHEMES

Kenneth W Welsh, John A Vaughn and Paul G Rasmussen Aug 1978 25 p refs

(FAA-AM-78-29) Avail NTIS HC A02/MF A01

An investigation was conducted to rank the conspicuity of three paint schemes for airplane propellers and two schemes for tail rotor blades previously recommended by the U.S. military and British Civil Aviation Authority. Thirty volunteer subjects with normal vision viewed rotating propellers at 6.1 m and tail rotor blades at 9.1 m under bright sunlight conditions. Observations of the grouped airplanes and helicopters were made from three angles that included viewing upward from a crouched position at eye level while standing, and downward from an elevated platform At all viewing angles, the propeller design consisting of black and white stripes asymmetrically placed on opposing blades was judged most conspicuous by a wide margin. The red and white stripe design (symmetrically placed) was considered slightly more effective than the yellow tip design. Of two designs for tail rotors the black and white asymmetrical stripe scheme was chosen more conspicuous than a red white, and black stripe design LS

N79-16814# Lockheed-California Co., Burbank

#### GENERAL AVIATION AIRPLANE STRUCTURAL CRASH-WORTHINESS PROGRAMMERS MANUAL Final Report, Nov 1977 - Dec 1978

W L Labarge Dec 1978 210 p refs

(Contract DOT-FA75WA-3707)

(FAA-RD-78-120 LR-23683) Avail NTIS HC A10/MF A01 One of a series of operational documents is presented for the KRASH digital computer program which predicts the structural response of vehicles to multidirectional crash environments. The manual is intended to facilitate bringing the program to an operational status on a user's computer system. Sections included are program KRASH system requirements, input data deck, and the demonstration problem Material within each section can be expanded or revised as necessary without affecting the other sections ARH

N79-16815# National Aviation Facilities Experimental Center Atlantic City N J

TESTS OF CRASH-RESISTANT FUEL SYSTEM FOR GENERAL AVIATION AIRCRAFT Final Report, Feb 1976 -Jul 1978

William M Perrella Jr Dec 1978 38 p refs (FAA Proj 184-521-100)

(FAA-RD-78-122, FAA-NA-78-48) NTIS Avail HC A03/MF A01

A significant percentage of general aviation aircraft accidents result in postcrash fires due to the ignition of fuel spillage often contributing injury or death to the aircraft occupants. Tests were conducted to demonstrate the performance of light-weight flexible, crash-resistant fuel cells combined with the use of frangible fuel line couplings Four full-scale crash tests of a typical light twin aircraft were included in these tests. In three tests the crash-resistant fuel system performed satisfactorily. The fourth and final test where the lightest weight tanks were used resulted in tank failures and demonstrated a possible lower strength limit to the tank material.

#### N79-16817# Lockheed-California Co Burbank

#### DEVELOPMENT, EXPERIMENTAL VERIFICATION AND APPLICATION OF PROGRAM KRASH FOR GENERAL AVIATION AIRPLANE STRUCTURAL CRASH DYNAMICS Final Report, Nov 1977 - Dec 1978

Gil Wittlin Dec 1978 166 p refs

(Contract DOT-FA75WA-3707)

(LR-28682 FAA-RD-78-119) Avail NTIS HC A08/MF A01

Results are presented for a three-task effort to develop experimentally verify and apply digital computer program KRASH to structure of general aviation airplanes subjected to a survivable crash environment. The Task 1 provided the essential results of the evaluation of occupant capacity the evaluation of NTSB and CAMI accident data and an assessment of industry analytical requirements insofar as crash analysis is involved. The Task 2 presented the highlights of the full-scale test preparation the crash test condition the crash test results the mathematical models used to represent the crash test condition, the correlation between analysis and test results and an overview description of the KRASH user's manual. The Task 3 effort included the parameter variation study and the application of program KRASH in the evaluation of structural design concepts during a survivable crash environment J A M

N79-16819# Air Force Civil Engineering Center Tyndall AFB Fla

#### AN EVALUATION OF THE BIRD/AIRCRAFT STRIKE HAZAPO AT DOVER AIR FORCE BASE, DELAWARE

Larry T Clark, Joseph Michael Laney and James S Kent Apr 1978 25 p refs

 (AD-A061297
 AFCEC-M-1-78)
 Avail
 NTIS

 HC A02/MF A01
 CSCL 01/2

 NTIS

The AFCEC Bird/Aircraft Strike Hazard (BASH) Team surveyed Dover AFB DE from 6 March to 17 March 1978 During this period operational procedures vegetation animal populations and habitats were studied Special emphasis was given to bird hazards to aircraft Specific recommendations for operational changes and habitat modifications aimed at reducing the BASH potential at DOVER AFB are discussed Author (GRA)

N79-16820# Air Force Civil Engineering Center Tyndall AFB Fla

### AN EVALUATION OF THE BIRD/AIRCRAFT STRIKE HAZARD (BASH) AT AREA C-62, EGLIN AFB, FL Final Report, 23 Mar 1977 - 30 Mar 1978

Michael J Harrison Larry T Clark Ernest R Godsey William H Niemeier and Richard D Smedley Apr 1978 18 p refs (AD-A061371 AFCEC-M-3-78) Avail NTIS HC A02/MF A01 CSCL 01/2

The bird/aircraft strike hazard (BASH) at Eglin Bombing Range Test Area (TA) C-62 was surveyed periodically from 23 March 1977 to 30 March 1978 Turkey Vultures (Cathartes aura) Black Vultures (Coragyps atratus) and Cattle Egrets (Bubulcus ibis) were found to create the major bird hazard at TA C-62 Recommendations aimed at reducing the range bird strike potential are included in this report Author (GRA)

#### N79-16821# National Aerospace Lab Tokyo (Japan) THE IMPLEMENTATION AND APPLICATION OF A SENSOR INTERFACING UNIT FOR STRAPDOWN INERTIAL SYS-TEMS

Kozo Homma Masao Naka and Hiromichi Yamamoto Apr 1978 46 p. refs. In JAPANESE ENGLISH summary

(NAL-TR-532) Avail NTIS HC A03/MF A01

Design fabrication and application of a sensor interfacing unit (SIF) that is a connection between an inertial measurement

unit and a guidance computer in strapdown inertial guidance systems are reported. The SIF takes pulse inputs from the inertial measurement unit adds them up with counters during an update interval and sends a sequence of the counted values to the computer under the appropriate timing controls. It is designed and constructed as a laboratory type unit and has performed in evaluation tests. It was applied to a real time hybrid simulation experiment combined with a sensor package and a servo table or flight table for the study of strapdown inertial attitude reference.

N79-16822\*# Old Dominion Univ Norfolk Va COMPARATIVE STUDY OF FLARE CONTROL LAWS Progress Report, 15 Dec 1977 - 14 Dec 1978

A A Nadkarni (Old Dominion Univ Research Foundation) and W J Breedlove Jr Feb 1979 73 p refs

(Grant NsG-1480)

(NASA-CR-158114) Avail NTIS HC A04/MF A01 CSCL 17G

A digital 3-D automatic control law was developed to achieve an optimal transition of a B-737 aircraft between various initial glid slope conditions and the desired final touchdown condition A discrete time-invariant optimal closed-loop control law presented for a linear regulator problem was extended to include a system being acted upon by a constant disturbance. Two forms of control laws were derived to solve this problem. One method utilized the feedback of integral states defined appropriately and augmented with the original system equations. The second method formulated the problem as a control variable constraint, and the control variables were augmented with the original system. The control variables constraint control law yielded a better performance compared to feedback control law of the integral states chosen. A R H

#### N79-16823# Lincoln Lab, Mass Inst of Tech, Lexington AIRBORNE MEASUREMENTS OF ATCRBS FRUIT William H Harman 3 Oct 1978 30 p refs

(Contracts DOT-FA77WAI-727 F19628-78-C-0002 FAA Proj 052-241-04)

(ATC-84 FAA-RD-77-149) Avail NTIS HC A03/MF A01

Air Traffic Control Radar Beacon System (ATCRBS) fruit is defined as an asynchronous reply from ATCRBS transponders Airborne measurements were undertaken to provide a more firm basis for assessing the interference with an instrumented aircraft flying along the East Coast from Boston to Washington and in the Los Angeles Basin. The results of these measurements are reported with fruit-rates given as a function of altitude geographical location and receiver threshold for receptions on both top-mounted and bottom-mounted aircraft antenna. The tightest observed fruit rates approximately 10 000 replies/sec ocurred on the LA Basin. To complement the measurements, a first-order fruit prediction model is defined Predictions of this model are compared with the measurements, generally showing favorable agreement in absolute fruit rate in power distribution, and in the functional dependence on traffic density SES

 $\textbf{N79-16824}^{\texttt{*}}\#$  Analytical Mechanics Associates Inc., Hampton Va

DEVELOPMENT OF A DIGITAL GUIDANCE AND CONTROL LAW FOR STEEP APPROACH AUTOMATIC LANDINGS USING MODERN CONTROL TECHNIQUES Final Report Nesim Halyo Feb 1979 72 p refs

(Contract NAS1-14088)

(NASA-CR-3074 AMA-NO-77-24) Avail NTIS HC A04/MF A01 CSCL 17G

The development of a digital automatic control law for a small jet transport to perform a steep final approach in automatic landings is reported along with the development of a steady-state Kalman filter used to provide smooth estimates to the control law the control law performs the functions of localizer and glides capture localizer and glideslope track decrab and place. The control law uses the microwave landing system position data and aircraft body-mounted acceleraters, attitude and attitude rate information. The results obtained from a digital simulation of the aircraft dynamics wind conditions and sensor noises using the control law and filter developed are described.

N79-16825# Systems Control Inc. Palo Alto, Calif Champlain Technology Industries Div

# IMPACT OF AREA NAVIGATION ON CONTROLLER PRODUCTIVITY AND ATC SYSTEM CAPACITY Final Report, Nov 1976 - Jan 1978 Eric H Bolz Jan 1978 187 p refs

(Contract DOT-FA72WA-3098)

(FAA-RD-78-51) Avail NTIS HC A09/MC A01

A detailed analysis is given of the impact of Area Navigation (RNAV) on ATC controller's tasks and the resulting productivity of control sectors and of the impact on airport and enroute system capacities. The results are expressed in terms of projected savings in ATC controller staff growth requirements (man-years and dollars), and in terms of savings in aircraft delays (aircraft time and fuel consumption, and dollars) The terminal area and enroute (high and low altitude) environments were considered separately The analysis considered the time period from 1982 to 2000 The effects of other features of the Upgraded Third Generation ATC System on controller tasks and system capacity were considered directly in each analysis. All dollar results were computed as 1976 present value equivalents which were used to update a comprehensive RNAV benefit/cost analysis from an earlier report under this contract LS

N79-16826# National Aviation Facilities Experimental Center, Atlantic City N J

# TERMINAL AREA DELAY AND FUEL CONSUMPTION ANALYSIS Final Report, Aug 1977 - 1978 Arthur G Halverson and Gordon Jolitz Jan 1979 122 p refs

FAA-NA-78-40) (FAA-EM-78-20 Avail NTIS HC A06/MF A01

First-order estimates of delay and excess fuel consumption were derived through analysis of track data recorded online by the advanced radar terminal system (ARTS 3) during the 1974-1975 time period from the Chicago Miami Los Angeles and Washington terminal areas Results show that the use of ARTS track data is an effective approach provided appropriate processing and manual review of the data are effected. Of the four terminal areas studied only the data from the Chicago O'Hare airport (ORD) were sufficiently representative of delay-producing conditions to warrant credible estimates of annual delay costs The average delay for 635 arrival tracks in the ORD data was approximately 10 minutes with an estimated excess fuel consumption of approximately 1,055 pounds (157 gallons) per track Simple extension of these data to an annual basis yields delay and excess fuel consumption in the order of 2.5 million minutes and 40 million gallons, respectiv-ARH ely

N79-16827# National Aviation Facilities Experimental Center, Atlantic City N J

AIR TRAFFIC CONTROL IN THE YEAR 2000 Final Report Joseph M DelBlazo Nov 1977 20 p Presented at the 22d Ann Meeting of the Air Traffic Control Assoc on Tomorrow's NAS Concepts and Requirements in Light of the Realities of Today Las Vegas Nev 10-13 Oct 1977 (FAA Proj 975-001-01A)

(FAA-NA-78-4, NA-78-4) Avail NTIS HC A02/MF A01

Data entry and display technology, cockpit display of traffic information, terminal area guidance and mass weather disseminal tion techniques are reviewed. Alternate energy sources are discussed along with data link applications and remote maintenance monitoring system Several unanswered questions on operational philiosophy of the air traffic control system in the year 2000 are also considered JAM

#### N79-16828# Kaman Aerospace Corp Bloomfield Conn DESIGN AND DEMONSTRATION OF A SYSTEM FOR SUPERSONIC ROUTINE, BOOMLESS FLIGHTS Final Report

Richmond Perley Apr 1977 283 p refs (Contract DOT-FA74WA-3363)

(FAA-RD-77-72, R-1505) Avail NTIS HC A13/MF A01

A design for incorporating the concepts of boomless supersonic flight into air carrier operations using currently disseminated weather data was developed. These design concepts were used to support the planning and execution of eight supersonic flights. The average ground speed of these flights was 200 mph faster than would have been achieved at Mach 8 and none of them produced a sonic boom on the surface The criteria for boomless supersonic flight based on weather conditions were extended to use winds with respect to the desired ground track rather than winds with respect to the aircraft heading, thus simplifying the calculation procedure. The justification for neglecting weather conditions between the aircraft and the surface was developed on the basis of a five-year history of climatological data. These data also show that these concepts can provide an increase in average ground speeds of 43% in the summer and 31% in the winter when practical constraints on maximum subsonic and minimum supersonic speeds and data Author errors are considered

N79-16829# National Aviation Facilities Experimental Center Atlantic City, N J

**TEST EVALUATION OF PHASE III BENDIX BASIC NARROW** AND SMALL COMMUNITY TIME REFERENCE SCANNING BEAM MICROWAVE LANDING SYSTEM Final Report, Sep 1976 - Sep 1977

Clifford W Mackin Nov 1978 103 p (FAA Proj 045-390-100) (FAA-RD-78-127 FAA FAA-NA-78-29) Avail

NTIS HC A06/MF A01

Two models of the Time Reference Scanning Beam Microwave Landing System (MLS), the Basic Narrow and Small Community systems were examined Functional requirements and compliance with contractual specifications were considered SES

N79-16830# Federal Aviation Administration Washington D C Office of Systems Engineering Management

#### FAA BCAS CONCEPT, APPENDICES A-E

E J Koenke Apr 1978 465 p refs (FAA-EM-78-5-3-A) Avail NTIS HC A20/MF A01

Radio frequency garble on 1090 MHz is analysed Techniques are presented which are thought to be effective in reducing the active and passive garble in radio systems 1.5

N79-16831# Federal Aviation Administration Washington D C Office of Systems Engineering Management

## FAA BCAS CONCEPT, APPENDICES F-M

E J Koenke et al Apr 1978 316 p refs (FAA-EM-78-5-3-B) Avail NTIS HC A14/MF A01

An airborne aircraft collision avoidance system concept is presented which assures adequate separation from the largest possible percentate of potential collision threats. The concept operates in all airspace as a compatible backup to the present and evolving ATC system and is acceptable to the pilot and the user community. The system concept capitalizes on the aviation community's large existing investment in ATCRBS transponders and on the ground based beacon surveillance system network for the basic sources of the collision avoidance information LS

N79-16832# Federal Aviation Administration Washington D C System Research and Development Service

#### ENGINEERING AND DEVELOPMENT PROGRAM PLAN TERMINAL/TOWER CONTROL Nov 1978 93 p

(FAA-ED-14-2A) Avail NTIS HC A05/MF A01

The engineering and development plan for FAA E&D Program 14 TERMINAL/TOWER CONTROL is documented. The relationship of Program 14 to the overall E&D effort the purpose scope and direction of the program and the major technical elements of the program are presented. The plan is intended to provide guidance to personnel charged with carrying out development activities under Program 14 and to provide a tool for the continuing management and control of these activities The funds estimates required and for seeking approval of budgets are determined SES

N79-16833# Ohio Univ Athens Avionics Engineering Center CAPTURE-EFFECT AND SIDEBAND-REFERENCE GLIDE-

## SLOPE PERFORMANCE IN THE PRESENCE OF DEEP SNOW 1977-1978 Final Report, 8 Feb 1977 - 8 Aug 1978

Kent Chamberlin Jul 1978 35 p refs (Contract DOT-FA77WA-3941)

(EER-36-1 FAA-R-6750 1) Avail NTIS HC A03/MF A01

Results of capture effect and sideband reference glide slope system response to up to 21 inches of snow in the reflecting zone are presented. These results show that the capture effect path angle increases at 0.08 deg per foot of snow and the sideband reference path angle increases at 0.30 deg per foot of snow No significant degradation in path clearance or width was observed. Data were also collected on near field and integral monitors performance and static path angle values at runway threshold JAM

#### N79-16834# INCOSYM Inc., Calabasa Calif FAILURE MODES AND REDUNDANCY ANALYSIS FOR THE MULTIFUNCTION INERTIAL REFERENCE ASSEMBLY (MIRA) Final Report, 3 Jan - 22 Dec 1977 R J Craig and J Russell Mar 1978 149 p refs

(Contract F33615-77-C-3015)

(AD-A061449 AFFDL-TR-78-25) NTIS Avail HC A07/MF A01 CSCL 17/7

This report analyzes potential failure modes for various gyroscope and accelerometer designs and their associated electronics and considers the most appropriate mechanizations to accomplish a fail-operational/fail-operational Inertial Reference Assembly Author (GRA)

N79-16835# National Aerospace Lab Amsterdam (Netherlands) Scientific Services

#### A METHOD TO DETERMINE THE DELAYS OF LANDING AIRCRAFT WITH RESPECT TO RUNWAY CAPACITY

M vanderWilt 15 Jun 1978 8 p refs Presented at Simulation 77 Montreux Switz 22-24 Jun 1977

(NLR-MP-77016-U) Avail NTIS HC A02/MF A01

An analytic queuing model characterized by a Poisson arrival process and by a deterministic service time is developed to give accurate estimates of aircraft landing delays. The result is confirmed with the results of the Monte Carlo simulation. The Monte Carlo simulation is used to model those aspects which cannot be accounted for in an analytic method. The model for the Monte Carlo simulations is described SES

N79-16837# Oklahoma Univ Norman School of Aerospace Mechanical and Nuclear Engineering

### ASSESSMENT OF NEW TECHNOLOGIES FOR GENERAL AVIATION AIRCRAFT Final Report

Karl H Bergey Sep 1978 90 p refs (Contract W1-78-5504-1)

(GARC-4 FAA-RD-78-132) Avail NTIS HC A05/MF A01

The potential for a technology demonstration program aimed specifically at the needs of general aviation was studied It concluded that at least 46 new or under-used technologies could be incorporated in general aviation aircraft with benefit to safety performance and cost The rate at which these new technologies might be integrated into the fleet will depend on social and political trends as well as on the technologies themselves This report identifies 22 trends that will influence general aviation development JAM

# N79-16838# Systems Technology, Inc Hawthorne, Calif A STUDY OF THE EFFECTS OF AIRCRAFT DYNAMIC CHARACTERISTICS ON STRUCTURAL LOADS CRITERIA Final Report, Jan 1977 - Nov 1978

Robert L Stapleford and Richard J DiMarco Nov 1978 245 p refs

(Contract DOT-FA77WA-3936)

(STI-TR-1099-1 FAA-RD-78-155) NTIS Avail HC A11/MF A01

An analysis of in-flight airframe failure accidents which occurred during a ten-year period 1966-1975 is included A number of potentially contributing factors including stability and control characteristics and handling qualities are examined and correlated with the accident data. The study also covers a review of proposed criteria for continuous gusts and a comparison with existing discrete gust criteria. Problems in the selection of a turbulence penetration speed are also examined G Y

N79-16839\*# Lockheed-California Co Burbank

#### CONFIGURATION DEVELOPMENT STUDY OF THE X-24C HYPERSONIC RESEARCH AIRPLANE, PHASE 2 Technical Report, Apr - May 1976

Henry G Combs et al Jan 1977 94 p refs

(Contract NAS1-14222)

(NASA-CR-145074 SP-4534) Avail NTIS HC A05/MF A01 CSCL 01C

The X-24C Hypersonic Research Vehicle configured with a heat-sink structure a launch mass limit of 31 75 Mg and powered by an LR-105 Rocket Engine plus 12 LR-101 Sustainer Engines was found to be the more cost effective of the candidate configurations. In addition, the configuration provides the maximum off design growth potential capability and subsequently, was selected as the candidate configuration to be subjected to the design refinement study in the remaining segment of the study Selection of this configuration was based on the analytical study conducted on the performance growth capabilities of the candidate configurations selected from the Phase 1 Study GY

#### N79-16840\*# Lockheed-California Co Burbank CONFIGURATION DEVELOPMENT STUDY OF THE X-24C HYPERSONIC RESEARCH PHASE AIRPLANE. 3 Final Report, May - Aug 1976

Henry G Combs et al Jan 1977 139 p refs (Contract NAS1-14222)

(NASA-CR-145103) Avail NTIS HC A07/MF A01 CSCL 01C

The conclusion evolved from the three phased study on the configuration development of the X-24C Hypersonic Research Airplane makes it evident that it is practical to design and build the high performance National Hypersonic Flight Research Facility airplane with today s state of the art within the cost and operational constraints established by NASA. The vehicle launched at 31 75 Mg from the B-52 can cruise for 40 seconds at Mach 678 on scramjets. Without scramjets it can approach Mach 8 with a 453.6 Kg payload or do 70 seconds of cruise at Mach 6 with a 2 27 Mg payload Reduction in cost is possible with a vehicle scaled to a lesser mass and capability

#### N79-16841# Naval Postgraduate School Monterey Calif THE DEVELOPMENT AND IMPLEMENTATION OF ALGO-RITHMS FOR AN A-7E PERFORMANCE CALCULATOR M S Thesis

(AD-A061344) Avail NTIS HC A08/MF A01 CSCL 09/2 In this thesis the algorithms for an A-7E performance calculator were developed and then implemented on three small data processors of different programming levels and storage capabilities The utility of data is a function of several variables including accuracy and availability. Nine performance chart groups yielding the data usually considered necessary for flight, were reduced to a series of analytical expressions. These analytical expressions were demonstrated to reproduce NATOPS Manual data to a high degree of accuracy Implementation was demonstrated on a deck computer a hand held calculator and a microprocessor GRA

N79-16843# General Dynamics/Convair San Diego Calif THE AERODYNAMIC AND THERMODYNAMIC CHARAC-TERISTICS OF FOUNTAINS AND SOME FAR FIELD TEMPERATURE DISTRIBUTIONS Technical Report, 1 May 1976 - 30 Jun 1978

Aadu Karemaa Charles W Smith, Hank A Weber and Jacke Garner Aug 1978 201 p refs (Contract N00014-76-C-0698)

(AD-A061335 CASD-NSC-78-001 ONR-CR212-237-1F) Avail NTIS HC A10/MF A01 CSCL 01/3

This document addresses the flow fields about and below a multi-nozzle VTOL vehicle hovering in the presence of ground Three specific topics are covered far field temperature distributions and the thermodynamic and aerodynamic characteristics of the fountain segment of the near field. An extensive amount of test data was obtained in all three areas and analyzed in order to model the key aspects of this flow field and to permit the development of methodology for the prediction of fountain induced forces and flow field temperature distributions GRA

N79-16844# Vought Corp Advanced Technology Center Inc Dallas Tex

ANALYSIS OF NOISE IN US ARMY AIRCRAFT Final Report, Jul 1976 - Mar 1978

Austin J Brown and Richard A Ely Nov 1978 242 p refs (Contract DAAB07-76-C-1746)

Avail

NTIS

(AD-A061351 ATC-94100/8CR-41 USAAVRADCOM-TR-76-1746-F)

HC A11/MF A01 CSCL 01/3

Tape recordings were made of acoustical and electrical noise in the crew compartments and on the interphone lines of 7 models of U.S. Army aircraft during flight operations. The data were analyzed to determine noise and speech levels in the communication channel, especially at crew members ears. Calculations were then performed to estimate hearing damage risk and estimate the intelligibility of speech. The purpose of the project was to identify harmful noise levels and sources in the communication channel and to make recommendations for reducing such noise At frequencies below about 1000 Hz, noise in the communications channel is due primarily to ambient noise which enters the circumaural earcup through leaks between the cushion and the head Above 1000 Hz the noise in the channel is due primarily to ambient noise which is picked up by the microphone and transmitted to the earphone. The hearing damage risk calculations show that less than 1% of air crewmen would suffer more than a 10 dB hearing loss at speech frequencies after 10 years of flight duty This is based on 4 hours per day of flight Typical inter- and intra- aircraft speech intelligibilities were predicted to be greater than 95% GRA

N79-16845# Aeronautical Research Inst of Sweden Stockholm Aerodynamics Dept

#### TEMPERATURE MEASUREMENTS ON THE VICKERS VISCOUNT STABILIZER IN FLIGHT UNDER ICING CONDI-TIONS

Arild Bertelrud Aug 1977 35 p refs Sponsored by Bromma Accident 1977-01-15 Investigating Comm

(FFAP-A-396) Avail NTIS HC A03/MF A01

Sensors were mounted on the inner and outer leading and suction edges of the stabilizer to acquire and record the magnitude and variations of skin temperature A 6-channel amplifier was used to obtain the desired gain and level for the various sensors. The 6-channel paper trace was on during the entire flight which was conducted to study both heating/cooling of an anti-icing system, as well as its steady state characteristics. The most important conclusions that can be drawn are that the temperature drop between the tail duct and the stabilizer leading edge is very large and the heat loss from the stabilizer is so large that the heat is gone within seconds after the systems are switched off Test results are included.

N79-16846# Vought Corp , Dallas Tex

STANDARD AVIONIC MODULE STUDY Final Technical Report, 11 Oct 1977 - 1 Mar 1978

D B McBrayer G R Courtney and A R Tomme Mar 1978 183 p refs

(Contract N00123-77-C-0094)

(AD-A061349) Avail NTIS HC A09/MF A01 CSCL 09/5 This report covers the Standard Avionic Module (SAM) study performed by Vought Corporation under Contract N00123-77-C-0094 Work Assignment 0008 for the Naval Weapons Center The purpose of this study was to propose the characteristics of a standard module based upon the data and conclusions of previous Navy studies. The proposed module should satisfy the greatest majority of requirements enumerated in the final reports for those studies The data base and reference reports were reviewed to determine those factors which significantly affect the selected size of a standard module. Each of these factors were analyzed based upon a compilation of data from the reports and conclusions reached on each individual factor. These factors in each area are Functional Commonality Connector Integrated Circuit Packaging Technology Weight and Volume Constraints Thermal Considerations Built-In-Test and Reliability GRA

N79-16847# National Aerospace Lab Amsterdam (Netherlands) Scientific Services

#### A COMPUTER-CONTROLLED AVIONICS-DATA ACQUISI-TION SYSTEM

F J Abbink 10 Mar 1978 32 p refs Presented at the 2d Biennial Air Data Systems Conf Colorado Springs 1-5 May 1978

(NLR-MP-78004-U) Avail NTIS HC A03/MF A01

An airborne data acquisition system around an airborne computer was realized A standard interface unit was developed for interfacing the computer with various different sensor systems All parts of a computer-controlled avionics data acquisition system (CADAS) were installed in standard instrumentation racks to enable full system integration and testing in the laboratory for each individual project Two CADAS applications are discussed The first application was the prototype evaluation of a multi-DME position reference system for the calibration of radio navigation aids and radars The second application was the evaluation of a measurement method of the aircraft performance during a dynamic maneuver JAM

N79-16849\*# National Aeronautics and Space Administration Lewis Research Center, Cleveland Ohio

**NEW OPPORTUNITIES FOR FUTURE SMALL CIVIL TURBINE ENGINES OVERVIEWING THE GATE STUDIES** William C Strack 1979 36 p Proposed for presentation at the Business and Aircraft Meeting, Wichita Kans 3-6 Apr 1979, sponsored by Soc of Automotive Engineers, Inc

(NASA-TM-79073 E-9890) Avail NTIS HC A03/MF A01 CSCL 21E

An overview of four independent studies forecasts the potential impact of advanced technology turbine engines in the post 1988 market, identifies important aircraft and missions desirable engine sizes, engine performance and cost goals Parametric evaluations of various engine cycles, configurations, design features and advanced technology elements defined baseline conceptual engines for each of the important missions identified by the market analysis Both fixed-wing and helicopter aircraft, and turboshaft, turboprop and turbofan engines were considered Sizable performance gains (eg 20% SFC decrease) and large engine cost reductions of sufficient magnitude are predicted to challenge the reciprocating engine in the 300-500 SHP class G G

N79-16850\*# Pratt and Whitney Aircraft East Hartford, Conn ENERGY EFFICIENT ENGINE PROPULSION SYSTEM-AIRCRAFT INTEGRATION EVALUATION Topical Report, Mar 1978 - Sep 1978

 R E Owens
 Mar
 1979
 311 p
 refs

 (Contract NAS3-20646)
 (NASA-CR-159488, PWA-5594-48)
 Avail
 NTIS

 HC A14/MF A01
 CSCL 21E
 Avail
 NTIS

Flight performance and operating economics of future commercial transports utilizing the energy efficient engine were assessed as well as the probability of meeting NASA's goals for TSFC DOC, noise, and emissions Results of the initial propulsion systems aircraft integration evaluation presented include estimates of engine performance predictions of fuel burns operating costs of the flight propulsion system installed in seven selected advanced study commercial transports estimates of noise and emissions, considerations of thrust growth, and the achievement-probability analysis A R H

#### N79-16851\*# Pennsylvania State Univ University Park THE ANALYSIS OF PROPELLERS INCLUDING INTERAC-TION EFFECTS

B W McCormick 1979 38 p refs Proposed for presentation at the SAE Business Aircraft Meeting, Wichita, Kans, 3-6 Apr 1979

(Grant NsG-1308)

(NASA-CR-158111) Avail NTIS HC A03/FM A01 CSCL 02A

Analytical and experimental studies were undertaken on propellers operating in the unsteady flow field produced by interaction effects due to the fuselage wing and nacelles Methods were developed and verified experimentally for determining the velocity field in which a propeller operates as well as its aerodynamic and dynamic response to this unsteady environment Methods are presented for predicting and net thrust of a propeller-wing-body combination as well as the unsteady thrust and torque acting on the propeller Sample calculations as well as wind tunnel and flight test results are presented which illustrate the sensitivity of a propeller to the flow field in which it is operating J M S

N79-16852\*# National Aeronautics and Space Administration Lewis Research Center Cleveland Ohio

#### EFFECT OF CASING TREATMENT ON PERFORMANCE OF A TWO-STAGE HIGH-PRESSURE-RATIO FAN

Donald C Urasek Feb 1979 68 p refs (NASA-TP-1409 E-8997) Avail NTIS HC A04/MF A01 CSCL 21E

A two-stage fan previously tested with a solid casing was tested with a casing with circumferential grooves over the tips of both rotors (casing treatment) Tests were conducted at 80 and 100 percent of design speed with uniform flow The casing treatment improved the flow range and stall margin significantly without changing the characteristics overall performance curves of total-pressure and efficiency as functions of weight flow other than extending them to lower weight flows Author

N79-16853\*# United Technologies Research Center East Hartford Conn

STUDY OF MEAN- AND TURBULENT-VELOCITY FIELDS IN A LARGE-SCALE TURBINE-VANE PASSAGE Final Report Douglas A Bailey Feb 1979 123 p refs (Contract NAS3-19752)

(NASA-CR-3067) Avail NTIS HC A06/MF A01 CSCL 21E Laser-Doppler velocimetry and to a lesser extent hot-wire anemometry were employed to measure three components of the mean velocity and the six turbulent stresses at four planes within the turbine inlet-guide-vane passage. One variation in the turbulent inlet boundary layer thickness and one variation in the blade aspect ratio (span/axial chord) were studied A longitudinal vortex (passage vortex) was clearly identified in the exit plane of the passage for the three test cases. The maximum turbulence intensities within the longitudinal vortex were found to be on the order of 2 to 4 percent with large regions appearing nonturbulent Because a turbulent wall boundary layer was the source of vorticity that produced the passage vortex these low turbulence levels were not anticipated. For the three test cases studied, the lateral velocity field extended significantly beyond the region of the longitudinal velocity defect. Changing the inlet boundary layer thickness produced a difference in the location the strength and the extent of the passage vortex. Changing the aspect ratio of the blade passage had a measurable but less significant effect. The experiment was performed in a 210 mm pitch 272 mm axial chord model in low speed wind tunnel at an inlet Mach number of 0.07 ARH

N79-16854# General Motors Corp., Indianapolis, Ind Detroit Diesel Allison Div

EXPLORATORY DEVELOPMENT OF AN OVERHAUL COATING PROCESS FOR GAS TURBINE PROPONENTS Final Technical Report, May 1976 - Mar 1978

Q O Shockley J O Hodshire, and T Pacala Jun 1978 136 p

(Contract F33615-76-C-5130 AF Proj 7312)

(AD-A061270, DDA-EDR-9460, AFML-TR-78-84) Avail NTIS HC A07/MF A01 CSCL 11/3

The purpose of this program was to demonstrate the feasibility of a single diffusion coating process which may be used for re-application of aluminide protective coatings to various superalloy turbine components during overhaul of Air Force aircraft gas turbine engines. The electrophoretic coating process developed by Detroit Diesel Allison Division General Motors Corporation was chosen as the program coating procedure for the five task development effort An AI Cr Mn coating, identified as AEP 32 was successfully applied to four program alloys, C1023 B1900, Rene 80 and Alloy 713C In addition, a comprehensive test program was conducted to comparatively evaluate the environmental performance and mechanical properties of the program alloys coated with AEP 32 and their respective production coatings The AEP 32 coating on all alloys demonstrated excellent environmental performance without degradation of mechanical properties as compared to production coatings. A chemical stripping procedure was developed for removing the service coatings without significant substrate attack. A variety of engine components were stripped and recoated as demonstration parts In addition, documentation for recoating overhaul turbine components is given Author (GRA)

N79-16855# Florida Univ Gainesville Dept of Environmental Engineering Sciences

THE FEASIBILITY OF CONTROLLING TURBINE ENGINE TEST CELL PARTICULATE EMISSIONS WITH A BAGHOUSE Final Report, Sep. 1977 - Mar. 1978

John R Geiger and Peter S Daley Sep 1978 79 p refs (Contract F08637-78-M-0252) CEEDO-TR-78-24) NTIS (AD-A061120L Avail

HC A05/MF A01 CSCL 21/5

Air pollution regulations dictate that the Department of Defense attempt to control visible emissions emitted from turbine engine test cells. Previous studies have summarily dismissed baghouses as a control device because of potential size pressure drop explosion and fire hazard and excessive cost This report addresses these problems in the design of a baghouse for controlling emissions from a TF30-P100 engine GRA

N79-16856# AIResearch Mfg Co Phoenix Ariz SMALL LAMINATED AXIAL TURBINE HOT-RIG TEST PROGRAM Interim Report, 15 Sep 1976 - 28 Feb 1978 R W Vershure, Jr and J C Mays Jul 1978 74 p refs (Contract F33615-76-C-2176)

(AD-A061062, ArResearch-21-2878 AFAPL-TR-78-47) Avail NTIS HC A04/MF A01 CSCL 21/5

In September 1976, AiResearch Manufacturing Company of Arizona initiated a program for the United States Air Force Aero Propulsion Laboratory to hot-rig test TFE731-3 Axial Laminated Turbine Rotors and verify their heat-transfer performance and mechanical integrity. The testing was to be conducted in the AiResearch High Temperature Turbine Test Facility, and three major tests were planned - a heat-transfer performance test an accelerated stress-rupture test, and a thermal cyclic test This interim report describes the progress to date on the Hot-Rig Program just prior to the redirection in accordance with contract modification P00003 This redirection concludes the Hot-Rig activities The redirected test program will test one of the laminated turbine wheels directly in the Model 1131-1 Advanced Gas Generator Also, a small laminated axial turbine rotor suitable for cruise missile application will be designed during this Author (GRA) program

N79-16857# Air Force Aero Propulsion Lab Wright-Patterson AFB Ohio

**OPERATING AND PERFORMANCE CHARACTERISTICS OF** A DUCT BURNING TURBOFAN ENGINE WITH VARIABLE AREA TURBINES Final Report, 1 Jan 1977 - 1 Mar 1978 Edward K Norvaisis May 1978 52 p refs

(AD-A061026 AFAPL-TR-78-29) Avail NTIS A04/MF A01 CSCL 21/5

Several variable geometry/variable cycle concepts for aircraft gas turbine engines are being investigated by the industry in search for new propulsion systems with potential operating and performance benefits over conventional engines. This paper describes some of the operating and performance characteristics of one such concept in a fighter application a separate flow duct burning turbofan with variable area turbines. An existing cycle performance and component matching simulation of a fixed turbine turbofan was extensively modified to incorporate the variable geometry. Data was generated for a representative fighter type cycle at several important flight conditions Comparison was made to the fixed turbine version of the cycle. Installation drags were not calculated Author (GRA)

N79-16858# Scott Environmental Technology Inc Plumsteadville Pa

AIR FORCE TURBINE ENGINE EMISSION SURVEY

#### UNITED STATES VOLUME 1 TEST SUMMARIES Final Report, Jan 1975 - Jun 1978

Anthony F Souza and Peter S Daley (Civil and Environ Eng Develop Office) Aug 1978 195 p refs (Contract F29601-75-C-0046)

(AD-A061532 SET-1492-50-0877-Vol-1

CEEDO-TR-78-34-Vol-1) Avail NTIS HC A09/MF A01 CSCL

21/5 The gaseous exhaust emissions from 14 military gas turbine engines were measured at various power levels from idle to full power including afterburning SAE smoke number was determined All measurements were made using the Air Force Mobile Emissions Laboratory which is a self-contained state-of-the-art gas turbine emissions test laboratory Emission rates of hydrocarbons carbon monoxide and oxides of nitrogen were calculated. The emission rate of sulfur oxides was estimated from fuel analyses. The body of data was analyzed to show relationships among the data These studies included the effect of power setting on emission index and smoke number variation of gas concentrations across the exhaust plume and the degree of uncertainty introduced by abbreviated sampling methods A summary table of Best Estimate' emission factors for all the engines tested is provided Author (GRA)

N79-16859# Scott Environmental Technology Inc Plumsteadville Pa

#### US AIR FORCE TURBINE ENGINE EMISSION SURVEY VOLUME 3 ENGINE MODEL SUMMARIES Final Report, Jan 1975 - Jun 1978

Anthony F Souza and Peter S Daley (Civil and Environ Eng Develop Office) Aug 1978 96 p

(Contract F29601-75-C-0046) (AD-A061483 CEEDO-TR-78-34) Avail NTIS HC A05/MF A01 CSCL 21/5

The gaseous exhaust emissions from 14 military gas turbine engines were measured at various power levels from idle to full power including afterburning SAE smoke number was determined The body of data was analyzed to show relationships among the data. These studies included the effect of power setting on emission index and smoke number variation of gas concentrations across the exhaust plume and the degree of uncertainty introduced by abbreviated sampling methods. A summary table of Best Estimate emission factors for all the engines tested is provided GRA

N79-16860# National Aerospace Lab Amsterdam (Netherlands) Structures and Materials Div

### TESTING OF COATINGS AND MATERIALS FOR JET ENGINE COMPONENTS IN SIMULATED OPERATIONAL ENVIRONMENTS

W J vanderVet Dec 1977 18 p refs Presented at the NACE Corrosion Conf Houston Tex Mar 1978

(NLR-MP-78001-U) Avail NTIS HC A02/MF A01

Military aircraft flying low level missions in Western Europe encountered very different environment from that in most of the United States Industrial pollution caused atmospheric moisture to be highly acid and the corrosion rate of jet engine components was greatly increased with consequent high maintenance costs To help combat this problem special tests rigs for testing jet engine materials and coatings under simulated environmental conditions were built These test rigs and some results are discussed JAM

N79-16861# Aeronautical Research Associates of Princeton Inc N J

#### GUST RESPONSE ANALYSES FOR TEN GENERAL AVIA-TION AIRCRAFT USING A TWO-DEGREE-OF-FREEDOM POWER SPECTRAL TECHNIQUE Final Report, Apr 1977 -Apr 1978

Guy G Williamson Oct 1978 153 p refs

(ARAP-344 FAA-RD-78-117) Avail NTIS HC A08/MF A01 A power spectral technique for estimating gust loads on aircraft is presented The technique used employs two-degree-offreedom models of the longitudinal and lateral aircraft motions due to atmospheric turbulence. The results of this technique are compared with those obtained using Peele's method and simpler one-degree-of-freedom models. The primary conclusion is that this new method would be a useful design tool for the small aircraft manufacturer with access to a digital computer SES

N79-16862# Massachusetts Inst of Tech, Cambridge

GUST RESPONSE AND ITS ALLEVIATION FOR A HINGE-LESS HELICOPTER ROTOR IN CRUISING FLIGHT Final Report

 Masahiro Yasue
 Sep
 1978
 182 p
 refs

 (Contracts
 N00019-76-C-0278
 N00019-77-C-0535)
 (AD-A061134
 ASRL-TR-189-1)
 Avail
 NTIS

 HC
 A09/MF
 A01
 CSCL
 01/3

 NTIS

The vertical gust response and its alleviation for hingeless helicopter rotor blades in cruising flight is studied theoretically and experimentally. An evaluation is performed of the effectiveness of torsional stiffness variation in conjunction with chordwise center-of-gravity shift in alleviating the blade flapping response to decrease the root bending moment. The theoretical analysis utilizes the equations of motion of hingeless rotor blades exposed to vertical gusts in forward flight for the flapping lagging and elastic and rigid pitch degrees of freedom. The equations include the effect of steady-state deflections in the trim conditions and various hingeless rotor configurations such as precone droop and torque offset as well as chordwise center-of-gravity shift and aerodynamic center offset. The experimental program involves the wind tunnel tests of a five-foot diameter rotor subject to a sinusoidal waveform gust Testing involves variation of the blade chordwise center-of-gravity location the blade torsional stiffness rotor advance ratio and vertical gust frequency

Author (GRA)

N79-16863# Grumman Aerospace Corp Bethpage N Y HYPOSH (HYDRAULIC POWER SHARING SYSTEM) Final Engineering Report, 25 Jul - 25 Aug 1978 Paul F Marino 23 Oct 1978 30 p (Contract N62269-78-M-8416 WF41400000)

(Contract N62269-78-M-8416 WF41400000) (AD-A061408 NADC-78089-60) Avail NTIS HC A03/MF A01 CSCL 13/7

A one month test program was conducted to investigate the surface response rates of the flight control and combined hydraulic systems utilizing the power sharing concept. The basis for this testing was to establish the feasibility of using power sharing valves to reduce flight control and combined systems pump output requirements The F-14 simulator was used to evaluate the performance of the power sharing valves. The test results provided verification that by utilizing the HYPOSH (Hydraulic Power Sharing) concept stabilizer surface rates produced during 100% pump output can be achieved at 50% pump output. Recommendations are made for improvement of the value design and for the flight testing of a prototype power sharing valve with a destroked F-14 pump (1/2 output) performing several missions to demonstrate satisfactory system performance Author (GRA)

N79-16864# Advisory Group for Aerospace Research and Development Neully-Sur-Seine (France)

ACTIVE CONTROLS IN AIRCRAFT DESIGN

Peter R Kurzhals ed Nov 1978 176 p refs Prepared in cooperation with NASA Washington D C (AGARD-AG-234, ISBN-92-835-0225-6) Avail NTIS HC A09/MF A01

Related control-configured vehicle design and system considerations are considered Representative applications of active control for fighter and transport aircraft are included

N79-16865°# National Aeronautics and Space Administration Ames Research Center, Moffett Field Calif

# ACTIVE CONTROLS IN AIRCRAFT DESIGN EXECUTIVE SUMMARY

Peter R Kurzhals *In* AGARD Active Controls in Aircraft Design Nov 1978 4 p Presented at the FMP Symp on Stability and Control, Ottawa Oct 1978

Avail NTIS HC A09/MF A01

Control-configured vehicle design and system considerations are discussed Representative applications of active control for J M S fighter and transport aircraft are summarized

N79-16866# Service Technique de l'Aeronautique Paris (France) CONTROL CONFIGURED VEHICLE DESIGN PHILOSOPHY Jean-Michel Duc In AGARD Active Controls in Aircraft Design Nov 1978 6 p Avail NTIS HC A09/MF A01

Evolution of the control configured vehicle (CCV) is reviewed Functions of the CCV discussed include augmented stability, increased maneuverability, turbulence alleviation, reduction of static loads and flutter suppression JMS

## N79-16867# Douglas Aircraft Co Inc Long Beach Calif ACTIVE-CONTROL DESIGN CRITERIA

Robert B Harris and William W Rickard In AGARD Active Controls in Aircraft Design Nov 1978 13 p refs

#### Avail NTIS HC A09/MF A01

The definition and background of active control technology are discussed along with the functions contemplated to be performed by active control systems. The various design criteria for each are included and the subject of government regulations affecting aircraft design is covered J M S

N79-16868# British Aircraft Corp Preston (England) Military Aircraft Div

CONTROL-CONFIGURED COMBAT AIRCRAFT

B R A Burns In AGARD Active Control in Aircraft Design Nov 1978 17 p refs

### Avail NTIS HC A09/MF A01

The effects of Active Controls Technology on combat aircraft in terms of weight reduction achieved performance and handling improvements are reviewed. It is shown that very significant improvements in performance can be achieved with artificial longitudinal stability coupled with automatic operation of combat flaps The adoption of spin prevention and automatic maneuver limitation will give carefree maneuvering. The combination of the performance and handling improvements will lead to greatly increased operational capability. The engineering features of a full-time fly by wire system to achieve these ends are discussed briefly J M S

#### N79-16869# General Dynamics/Fort Worth Tex Aerospace Technology Div

#### F-16 MULTI-NATIONAL FIGHTER

Charles A Anderson In AGARD Active Controls in Aircraft Design Nov 1978 15 p refs

#### Avail NTIS HC A09/MF A01

The F-16 multinational fighter flight control system is described The basic functions of the flight control system are discussed as well as the unique features such as relaxed static longitudinal stability fly-by-wire, and side-stick pilot's controller In addition the basic philosophy behind the selection of the flight control system functions and unique features as well as flight test results and future applications are discussed J M S

N79-16870\*# National Aeronautics and Space Administration Hugh L Dryden Flight Research Center Edwards Calif F-8 ACTIVE CONTROL

Gary L Hartmann Gunter Stein Kenneth J Szalai, Samuel R Brown and Kevin L Petersen In AGARD Active Controls in Aircraft Design Nov 1978 28 p refs Prepared in cooperation with Honeywell Systems and Res Center Minneapolis Minn

#### Avail NTIS HC A09/MF A01

An advanced flight control research program conducted with a modified F-8C aircraft is described. Key technologies investigated include system redundancy management and active control laws Two control law packages proposed for flight test are discussed

The first is the control configured vehicle package which incorporates command augmentation boundary control, ride smoothing and maneuver flap functions. The second package is an adaptive control law based on a parallel channel maximum likelihood estimation algorithm. The design implementation, and flight test experience with both sets of control laws are described J M S

## N79-16871\*# National Aeronautics and Space Administration Hugh L Dryden Flight Research Center Edwards Calif

# HIGHLY MANEUVERABLE AIRCRAFT TECHNOLOGY

Dwain A Deets and Carl A Crother (Rockwell Intern Corp. Los Angeles) In AGARD Active Controls in Aircraft Design Nov 1978 14 p refs

#### Avail NTIS HC A09/MF A01

A remotely piloted research vehicle (RPRV) with active controls designed to develop high maneuverable aircraft technologies (HIMAT) is described. The HIMAT RPRV is the central element. in a new method to bring advanced aircraft technologies to a state of readiness The RPRV is well into the construction phase with flight test evaluations planned. The closely coupled canard-wing vehicle includes relaxed static stability direct force control and a digital active control system. Nonlinearities in the aerodynamics led to unusual demands on the active control systems. For example, the longitudinal static margin is 10-percent negative at low angles of attack but increases to 30-percent negative at high angles of attack and low Mach numbers. The design procedure followed and experiences encountered as they relate to the active control features are discussed. Emphasis is placed on the aspects most likely to be encountered in the design of a full-scale operational vehicle. In addition a brief overview of the flight control system features unique to the **RPRV** operation is presented J M S

#### N79-16872\*# National Aeronautics and Space Administration Hugh L Dryden Flight Research Center, Edwards Calif **PROPULSION FLIGHT CONTROL INTEGRATION TECHNOL** OGY

Frank W Burcham Jr /n AGARD Active Controls in Aircraft Design Nov 1978 9 p refs

#### Avail NTIS HC A09/MF A01

The propulsion-flight control integration technology (PROFIT) concept to be implemented on a high performance supersonic twin-engine aircraft which will make possible the evaluation of a wide variety of integrated control concepts is discussed. The aircraft's inlet engine and flight control systems are to be integrated with a digital computer. The airplane control hardware is to be modified to provide the necessary capability for control research software will be used to provide flexibility in the control integration capability. The background for flight and propulsion control system development and probable future trends are described Examples of integrated control research that have application to future aircraft designs are also presented JMS

#### N79-16873# British Aircraft Corp., Weybridge (England) Commercial Äircraft Div

## ACTIVE CONTROLS FOR CIVIL TRANSPORTS

H Hitch In AGARD Active Controls in Aircraft Design Nov 1978 12 p

Avail NTIS HC A09/MF A01

The principles involved in Active Control Technology (ACT) for civil transports are described and estimates are made of the probable benefits The ACT functions maneuver load alleviation, gust load alleviation, relaxed stability, flutter suppression ride quality improvement, and fatigue improvement are discussed in turn and the problems and benefits outlined. It is concluded that load alleviation approaching 50% may be accepted as a target and that direct operating cost of about 7% is possible and worthwhile Author

N79-16874# Lockheed-California Co Burbank Structural and Material Div

FUEL CONSERVATIVE SUBSONIC TRANSPORT

W A Stauffer, R L. Foss, and J G Lewolt *In* AGARD Active Controls in Aircraft Design Nov 1978 13 p refs

#### Avail NTIS HC A09/MF A01

A fuel saving active control system being developed for commercial application of the L-1011 airplane in the early 1980s is described. Highlighted are features of the TriStar that permit an effective yet simple load relieving system to be adopted A description of the active control system, which involves integrated movement of both the aileron and horizontal tail is given. The load relieving benefits obtained and the ability to increase wing span without major structural change are discussed. The potential fuel savings offered by this system is indicated. Comments on the structural design criteria established for the system, the analytic models employed in the active controls analysis, and the initial breadboard control system hardware defined for ground and flight test purposes are included. Also described are ground simulation and flight test plans and results, and thoughts on further application of active controls for future consideration JMS

N79-16875# Lockheed-Georgia Co Marietta C-5 Structural Requirements Dept

### C-5A LOAD ALLEVIATION

T E Disney /n AGARD Active Controls in Aircraft Design Nov 1978 16 p refs

#### Avail NTIS HC A09/MF A01

The load alleviation systems for the C-5A are considered The evolution of the present load alleviation system is described including the system mechanization and a simplified functional block diagram Comparisons of analytical and flight test measured maneuvers and continuous turbulence loads are shown Comparisons are also shown for Active Lift Distribution Control System ON and OFF airplane response and wing stress measurements obtained during the C-5A Service Loads Recording Program The effects of loads changes on fatigue damage rate predictions are discussed, with particular emphasis on the implications of multiple component load changes i.e. reduced bending moments and increased torsional moments J M S

#### N79-16876# Rockwell International Corp Los Angeles Calif Dynamics Technology Div

#### **B-1 RIDE CONTROL**

John H Wykes and Christopher J Borland In AGARD Active Controls in Aircraft Design Nov 1978 15 p refs

#### Avail NTIS HC A09/MF A01

The B-1 aircraft is one of the first aircraft to include a control configured vehicle (CCV) concept ride control, in the early design phases A substantial savings in weight was achieved with this approach as compared to direct material stiffening. The design development, including system requirements and mechanization details is discussed. The design implementation is also discussed, including hardware and installation details. Finally, flight test performance evaluations, comparisons of analytical and test data system improvements and flight crew evaluations are presented. While the detailed information is provided for a system designed to improve ride quality through control of structural motion, it is concluded that the technology discussed is applicable to load relief and even flutter suppression of flexible vehicles military or commercial J M S

N79-16878# National Aviation Facilities Experimental Center Atlantic City, N J

### EVALUATION OF THRESHOLD AND PRETHRESHOLD LIGHTS FOR MEDIUM INTENSITY APPROACH LIGHTING SYSTEMS Final Report, Mar 1977 - Jul 1978

Guy S Brown Dec 1978 46 p refs

(FAA Proj 071-412-550)

(FAA-NA-78-44, FAA-RD-78-44) Avail NTIS HC A03/MF A01

Runway threshold lights were screened medium intensity approach lights with strobe lights systems. Three different lamps and fixtures were selected for final evaluation. Based on flight tests and photometric measurements, it is concluded that 300 watt. 300PAR56/NSP lamps would provide the improved visual guidance and conspicuity of the threshold necessary for operations in visibility conditions as low as Category 1, 2 400 feet runway visual range. The green threshold lights spaced 10 feet apart with the outer lights inline with the runway edge lights will conform to ALSF-1 and ICAO criteria for Category 1 operations. Proposed configurations of red wing bar lights in the prethreshold area to augment the threshold lights for improved visual guidance were also evaluated. The test results concluded that with the bold and distinctive threshold red prethreshold wing bar lights did not provide appreciable improvement in guidance under the test conditions. A R H

N79-16879# National Aviation Facilities Experimental Center Atlantic City N J

ATARS/ATC SIMULATION TESTS WITH SITE-ADAPTATION LOGIC Final Report, Dec 1977 - Apr 1978 James R Windle Gary Morfitt P J Devine Sidney B Rossiter and Arthur W Fillius Jan 1979 37 p refs (FAA-NA-78-42 FAA-RD-78-138) Avail NTIS HC A03/MF A01

The objective was to assess the effectiveness of proposed Automatic Traffic Advisory and Resolution Service (ATARS) site-adapted logic designed to reduce unnecessary alarms in a terminal air traffic control environment. Test results indicated that the site-adapted logic reduced the numerous unnecessary alarms experienced in previous simulation tests. In fact, no ATARS alarms were generated in any of the tests involving instrument flight rules (IFR) separation procedures. Under IFR and/visual flight rules (VFR) separation rules a total of seven ATARS controller alerts were issued over four 1-hour data runs. The major of the eight controllers participating in these tests favored ATARS use and indicated that ATARS with site-adapted logic did not impact control procedures. Recommendations are made for further improvements in ATARS desensitization in the terminal ATC area and for additional studies to improve tracker performance and ATARS performance under reduced VFR ATC separation criteria LS

#### N79-16880# Quanta Systems Corp Rockville Md APPROACH LIGHT AIMING CRITERIA Final Report, period ending 4 Dec 1978

Charles A Douglas 4 Dec 1978 66 p refs Prepared for Naval Air Engineering Center Lakehurst N J  $\,$ 

(Contracts DOT-FA77WAI-786, N68335-78-C-2022)

(NAEC-911 FAA-RD-78-137) Avail NTIS HC A04/MF A01 A method of determining the elevation setting for approach lights based upon fundamental principles was developed This method considers the effects of the applicable decision height,

method considers the effects of the applicable decision height, the required visual range the glide slope angle the distance of the light from the threshold and the vertical beam spread of the light This method, defined as the visual segment method was compared with other methods and found to be preferable Elevation-setting-angles were computed for the lights of the MALSR and ALSF-2 approach-light systems when lamped with the types of lamps presently in service The suitability of the intensity distribution characteristics of the lights currently used in U S approach-light systems was analyzed and possible changes noted LS

N79-16881# Geliman Research Associates Inc Jenkintown Pa

# A STUDY OF AIRCRAFT TOWING AS PROPOSED FOR BOSTON-LOGAN INTERNATIONAL AIRPORT

Mar 1977 252 p Prepared in cooperation with Unified Industries Inc. Alexandria Va

(FAA-AEQ-77-5) Avail NTIS HC A12/MF A01

The impact of the proposed revisions to airport rules regarding ground movement of aircraft by towing in lieu of taxing in selected areas was studied Methods used depended on the subject matter under review in the areas of (1) safety-historical data from operating airlines was reviewed (2) economics-previous economic data regarding the adjacent neighborhoods was evaluated and compared (3) capacity-acutal experience of an involved airline was used, and (4) environment-readings of noise were made under operational conditions The results indicate

that the proposed extended towing is hazardous and it raises problems in communications creates congestion exposes ground personnel to jet blast and passengers standing in aisles to possible injury Conclusions are that additional studies of these impacts should be made before these proposed revised rules are made mandatory at Logan International Airport ARH

N79-16882# Naval Air Engineering Center, Lakehurst NJ Engineering Div

# A STUDY OF THE EFFECT OF DIFFERENT CAM DESIGNS ON MARK 7 MOD 1 ARRESTING GEAR PERFORMANCE **Final Report**

Michael F Louise 2 Aug 1978 77 p refs (AD-A061486 NAEC-91-7927) Avail NTIS HC A05/MF A01 CSCL 01/3

This report develops a hydraulic simulation program for the Mark 7 Mod 1 Arresting Gear It also compares theoretical performance with aircraft arrestments using different cam profiles The present cam rotated on its dwell provides as much hydraulic load reduction as any new cam design Author (GRA)

N79-16884# National Technical Information Service Springfield Va

#### ROADS AND RUNWAYS, SNOW REMOVAL AND DEICING TECHNIQUES A BIBLIOGRAPHY WITH ABSTRACTS Progress Report, 1964 - Nov 1978 Robena J Brown Dec 1978 210 p

(NTIS/PS-78/1284/5 NTIS/PS-77/1118 NTIS/PS-76/0987 NTIS/PS-75/829 NTIS/PS-75/061) Avail NTIS HC \$28 00/ MF \$28 00 CSCL 13B

Materials maintenance costs, corrosion inhibition pollution and the planning applied to snow and ice removal are reported Applications cover bridges and railroads as well as highways and runways This updated bibliography contains 203 abstracts 26 of which are new entries to the previous edition GRA

N79-16930\*# National Aeronautics and Space Administration Lewis Research Center Cleveland Ohio

### EVALUATION OF THE APPLICATION OF SOME GAS CHROMATOGRAPHIC METHODS FOR THE DETERMINA-TION OF PROPERTIES OF SYNTHETIC FUELS

Albert C Antoine Jan 1979 46 p refs Presented at the Aerospace Meeting San Diego Calif 27-30 Nov 1978 sponsored by the Soc of Automotive Engr

(NASA-TM-79035 E-9834) Avail NTIS HC A03/MF A01 CSCL 21B

The purpose of the investigation was to evaluate the applicability to some synthetic fuels of some gas chromatographic methods now under development for use with petroleum based fuels Thirty-two jet and diesel fuel samples which were prepared from oil shale and coal syncrudes were examined. The boiling range distribution of each was determined by gas chromatography and from that data distillation properties were calculated. The calculated results gave sufficient agreement with the measured values that the equations could be useable in their present form Bulk fuel properties were calculated for the sixteen JP-5 and Diesel No 2 type fuels The results show that the equations would not give useable results. Capillary column gas chromatography was used to determine the n-alkane content of the eight JP-5 type samples and the results related to the observed freezing points The results show that the concentrations of the long straight chain molecules in the fuels exert influence on the freezing point but are not the complete controlling factor LS

#### N79-16932# Factory Mutual Research Corp Norwood Mass PRESSURE MODELING OF VERTICALLY BURNING AIRCRAFT MATERIALS Final Report, Oct 1977 - Jul 1978

R L Alpert Jan 1979 64 p refs

(Contract DOT-FAA77NA-4048)

(RC78-BT-29 OAOR8 BU FAA-RD-78-139 FAA-NA-79-150) Avail NTIS HC A04/MF A01

The possibility of evaluating relative rates of upward fire spread on aircraft cabin materials is investigated with small-scale models burned at elevated ambient air pressure. The modeling technique which preserves the fluid Grashof number of the full-scale fire spread process is verified with vertical walls of polymethyl methacrylate (PMMA) fuel ignited at one atmosphere (full-scale) and at elevated absolute pressures (model) to 3.5 MPa (515 psia) Fifteen aircraft cabin samples are subjected to a small PMMA ignition source for a range of elevated ambient air pressures Rates of upward fire spread characterized by flame height exponential growth factors are measurable for nearly all the aircraft cabin materials at absolute pressures from 1.18 MPa (165 psia) to 3.2 MPa (465 psia) Ranking of the materials by rate of upward fire spread is facilitated by the nearly two order of magnitude separation between highest and lowest growth factor at each pressure level ARH

N79-16958# Lockheed Missiles and Space Co Palo Alto Calif A FEASIBILITY STUDY FOR DEVELOPMENT OF STRUC-TURAL ALUMINUM ALLOYS FROM RAPIDLY SOLIDIFIED POWDERS FOR AEROSPACE STRUCTURAL APPLICA-TIONS Technical Report, 1 Jun 1977 - 31 May 1978 Jul

Richard E Lewis Donald Webster and Ian G Palmer 1978 159 p refs

(Contract F33615-77-C-5186 ARPA Order 3417) AFML-TR-78-102) (AD-A061428 Avail NTIS HC A08/MF A01 CSCL 11/6

A study was conducted to determine the feasibility of developing aluminum alloys from rapidly solidified powders having significant improvements in properties for aerospace structural applications This study was comprised of four tasks (1) survey of current technology for rapid solidification of aluminum alloy powders (2) metallurgical and property evaluation of unusual composition aluminum alloys having some promise for advanced structural applications (3) a series of design tradeoff studies of selected space missile and aircraft structures to assess the effect of assumed property improvements on weight savings and where possible performance and (4) formulation of a plan to exploit advanced aluminum alloys for application to new weapons systems where significant improvements in systems effectiveness would result GRA

N79-16965# National Aerospace Lab Amsterdam (Netherlands) Structures and Materials Div

#### HEAT TREATMENT STUDIES OF ALUMINUM ALLOY FORGINGS OF THE AZ 74 61 TYPE FATIGUE CRACK PROPAGATION PERFORMANCE UNDER MANEUVER SPECTRUM LOADING Interim Report

L Schra, H P VanLeeuwen and A E Meulman 13 Jul 1978 52 p refs

(Contract RNLAF-RB-KLU-C1)

(NLR-TR-76074-U IR-3) Avail NTIS HC A04/MF A01

The fatigue crack propagation of the alloy AZ 74.61 under maneuver spectrum loading was studied. The crack propagation behavior was also compared with that of the American forging alloy AA 7050 not only for simulated maneuver loading but also for simulated gust loading and program loading. It was found that at comparable strength the alloy AA 7050 was superior to Az 74.61 Macrofractographic observations revealed that the crack propagation behavior differed with respect to heat treatment type of the load spectrum and specimen type. These observations emphasize the complexity of fatigue damage accumulation under variable amplitude loading Author

N79-16966# National Aerospace Lab Amsterdam (Netherlands) Structures and Materials Div

**RESIDUAL STRENGTH OF THE ALUMINUM ALLOY** 7475-T76 AT LOW TEMPERATURES

W G J Thart 13 Jul 1978 46 p refs

(Contract NIVR-1764)

(NRL-TR-76103-U) Avail NTIS HC A03/MF A01

Residual strength tests were performed on 300 mm wide center cracked panels of various thicknesses at room temperature and at -50 C During the tests stable crack growth was filmed and recorded with the electric potential method. Fracture toughness was determined using the method of Feddersen

N79-16967# National Aerospace Lab Amsterdam (Netherlands) Structures and Materials Div

# THERMOMECHANICAL TREATMENT OF ALUMINUM ALLOYS

R J H Wanhill and G F J A VanGestel 15 Jun 1978 33 p refs Submitted for publication

(NIR-MP-77031-U) Avail NTIS HC A03/MF A01

The effects of thermomechanical treatment (TMT) on the engineering properties of aluminum alloys are discussed At present only one type of TMT seems commercially practicable. This is a T3XX type treatment for 2000 series alloy sheet. Of the other kinds of TMT, those with the most potential are high temperature aging final thermomechanical treatments. The main incentive for continued investigation of TMT and the most likely key to its commercial exploitation is the possibility of improving fatigue properties.

# N79-16968# National Aerospace Lab Amsterdam (Netherlands) Structures and Materials Div

# SOME ENGINEERING PROPERTY COMPARISONS FOR 7050 AND AZ 74 61 DIE FORGINGS

R J H Wanhill L Schra and H P vanLeeuwen 15 Jun 1978 41 p refs Sponsored in part by RNLAF and NIVR Submitted for publication

(NLR-MP-77040-U) Avail NTIS HC A03/MF A01

A comparison of some of the engineering properties of 7050-T736 and AZ 74 61 die forgings is made. The properties investigated were strength fracture toughness stress corrosion resistance and fatigue life and crack propagation resistance. Some of the properties of these alloys are also compared with those of 7079 and DTD 5024 die forgings. It is concluded that 7050 possessed a superior combination of properties. However, the susceptibility of 7050 to general corrosion warrants extra consideration of corrosion protection systems applied to this alloy.

#### N79-16989# Naval Surface Weapons Center White Oak, Md POLYURETHANE FOAMS FOR AIRCRAFT SHOCK MOUNTS 1 POLYETHER BASED FOAMS Progress Report, Oct 1977 - Jul 1978

Hubert J Booth and James V Duffy Jul 1978 83 p refs (AD-A061482 NSWC/WOL/TR-78-125) Avail NTIS HC A05/MF A01 CSCL 11/9

The objective of this program was to develop flexible foam systems which would meet the specifications outlined in MILF-81334B(AS). This report deals with the results obtained from a series of one-shot polyether foams derived from mixtures of poly(oxytetramethylene) glycol, poly(oxypropylene) and ethylene oxide terminated poly(oxypropylene) polyols. Polyol ratios surfactant type surfactant concentration and stannous octoate/ tert-amine ratios were studied to determine their influence on foam properties. Properties such as density compressibility rebound, tensile strength elongation hydraulic fluid resistance porosity and vibration damping were obtained on the most promising systems.

N79-16999\* # National Aeronautics and Space Administration Washington D C

# NACA RESEARCH ON HYDROGEN FOR HIGH ALTITUDE AIRCRAFT

In its Liquid Hydrogen as a Propulsion Fuel 1945-1959 1978 p 95-112

Avail NTIS MF A01 HC SOD CSCL 21D

In 1954 the fuels and propulsion panel of the Scientific Advisory Board met to survey the major aspects of the propulsion program of the Air Force The panel was greatly interested in high-energy fuels and the Air Force program on them A proposal was introduced to use hydrogen in a high altitude aircraft powered by a unique engine called Rex 1. This touched off a strong renewal of interest in liquid hydrogen for aircraft. The historical investigations during 1954-1957 of liquid hydrogen for high altitude aircraft and missiles are discussed. The experiments began with an investigation of low pressure combustion in a single turbojet combustor extended to other components and complete turbojet engine systems and culminated in the first (and only) flight experiments A partial list of the many contributions of this research effort is presented  $$\rm G\ Y$$ 

 $\textbf{N79-17000}^{*}\#$  National Aeronautics and Space Administration, Washington D C

## NEW INITIATIVES IN HIGH ALTITUDE AIRCRAFT

In its Liquid Hydrogen as a Propulsion Fuel 1945-1959 1978 p 112-139 refs

Avail NTIS MF A01 HC SOD CSCL 21D

The Air Force began planning work to achieve very-high altitude flight in late 1952 In 1954 a high-altitude reconnaissance airplane that was sponsored by the government was proposed This became the U-2 aircraft in 1954 a novel hydrogen fueled subsonic airplane capable of high-altitude flight was proposed Although never built, it spawned considerable interest and activity on the potential of hydrogen as a fuel. An account of the contract work undertaken to develop the airplane and its engine is presented As interest grew and specifications changed from a subsonic to a supersonic airplane the required engine power increased This meant a much larger hydrogen fueled engine The growth in engine size effectively took the contractor out of competition. This case history of an inventor and contractor and their frustrations with a single customer (U.S. Government) is GY analyzed

# $\textbf{N79-17001}^{*}\#$ National Aeronautics and Space Administration Washington D C

SUNTAN

In its Liquid Hydrogen as a Propulsion Fuel 1945-1959 1978 p 141-166

Avail NTIS MF A01 HC SOD CSCL 21D

The largest and most extraordinary project for using hydrogen as a fuel was carried out by the Air Force in 1956-1958 in supersecrecy. The project was code-named Suntan and even this was kept secret Suntan was an effort by the Air Force to develop a hydrogen-fueled airplane with performance superior to the secret spy plane the U-2. The aircraft and engine design for this project is reviewed. Due to technological problems and conflicting technical views over its feasibility and the best way to accomplish reconnaissance the Suntan project simply faded away and was cancelled in 1959 G Y

N79-17008\*# National Aeronautics and Space Administration Washington D C

### HYDROGEN TECHNOLOGY, 1900-1945

In its Liquid Hydrogen as a Propulsion Fuel 1945-1959 1978 p 265-269

Avail NTIS HC A01 HC SOD CSCL 21D

In addition to the considerations of liquid hydrogen for rockets by the rocket pioneers other concurrent activities contributed to hydrogen technology The largest and best known of these was the development and operation of the large dirigibles (airships) in Germany Great Britain, Italy and the United States from 1900 to 1937 A historical account of experimentation in hydrogen technology from science 1900-1940 is summarized This is followed by a brief discussion of rocket experiments with liquid oxygen and liquid hydrogen 1937-1940 G Y

N79-17011# Purdue Univ Lafayette Ind School of Mechanical Engineering

# ALTERNATIVE HYDROCARBON FUELS COMBUSTION AND CHEMICAL KINETICS

Craig T Bowman ed (Stanford Univ Calif) and Jorgen Birkeland ed (DDE Washington, D C) Oct 1978 473 p refs Proc of a Proj SQUID Workshop held at Loyola Coll Conf Center Columbia Md 7-9 Sep 1977 Sponsored in part by AFOSR and DOE

 (Contract N00014-75-C-1143
 Proj
 SQUID, NR
 Proj
 098-038)

 (AD-A061050
 SQUID-PU-R2-78)
 Avail
 NTIS

 HC
 A20/MF
 A01
 CSCL
 21/4

Contents Alternative Fuel Availability and Anticipated Combustion Problems, Critical Processes in Combustion of Alternative Fuels Pyrolysis and Oxidation Kinetics of Alternative Fuels Pollutant Emissions Considerations for Alternative Fuel Combustion and Summary and Conclusions GRA N79-17012# Exxon Research and Engineering Co Linden N.I

STATIC ELECTRICITY HAZARDS IN AIRCRAFT FUEL SYSTEMS Final Report, 27 Apr 1977 - 27 Apr 1978

William G Dukek John M Ferraro and William F Taylor Aug 1978 204 p refs

(Contract F33615-77-C-2046 AF Proj 3048)

(AD-A061450 AFAPL-TR-78-56 Exxon/GRUS 1PEB 78) Avail NTIS HC A10/MF A01 CSCL 21/4

Static discharges that occurred during fueling in small-scale test rigs which simulated aircraft fuel tanks containing open-pore polyurethane foam were used to develop design criteria with respect to foam type inlet configuration and JP-4 conductivity Blue polyether foam is more electrostatically active than red polyester foam sparks can be eliminated only with a multiple orifice inlet and a minimum fuel conductivity level of 50 pS/m achieved by adding anti-static additive. With red polyester foam either the multiple orifice inlet or minimum conductivity fuel suppresses static discharges. Spark energies from blue foam or from high velocity single orifice inlets appear to be 10-100 times greater than from red foam or from multiple orifice inlets. Variables such as flow rate inlet type and exit velocity metal charge collectors, fuel conductivity foam dielectric properties, and other non-metallic fuel components were studied. For example, a rubber bladder cell is not significantly different from an empty tank in terms of static discharges. An aluminum mesh substitute for open-pore foam proved to be effective in minimizing static buildup but produced unacceptable metal fragments which acted as charge collectors Author (GRA)

N79-17014# Air Force Aero Propulsion Lab Wright-Patterson AFB Ohio

#### EVALUATION OF MOTOR GASOLINE IN THE JET FUEL THERMAL OXIDATION TESTER Final Report, Jan 1976 -Jul 1978

Royce P Bradley	Oct 1978 46 p refs		
(AD-A061027	AFAPL-TR-78-86)	Avail	NTIS
HC A03/MF A01	CSCL 21/4		

Motor gasoline is a potential emergency fuel for aircraft using turbine engines. Due to the lack of data on the deposit forming tendencies of motor gasoline a series of tests was conducted on four samples using the jet fuel thermal oxidation tester The motor gasoline samples responded to exposure to high temperatures in a manner identical to the response of JP-4 with the exception that the breakpoint temperature was approximately 10 C below the specification limit for JP-4 Filter plugging was not a problem. The effect of contamination of JP-4 with motor gasoline was investigated. The thermal stability of the resulting blend may be lowered to the thermal stability level of the motor gasoline. Hence the blend may not meet JP-4 specification requirements Author (GRA)

N79-17022# Research Inst of National Defence Stockholm (Sweden)

INTRODUCTORY STUDIES OF SOFRAM, A RAM ENGINE WITH SOLID PROPELLANT [INLEDANDE STUDIER KRING SOFRAM, EN RAMMOTOR MED FAST BRAENSLE Ralf Eliasson Mar 1978 41 p refs In SWEDISH (FOA-C-20229-D3) Avail NTIS HC A03/MF A01

Construction of a test rig for studying a ram engine with solid propellant SOFRAM (Solid Fuel Ramjet) is described Preheating of the inlet air is effected in an unconventional manner by using an existing liquid rocket test rig and known hybrid rocket techniques Preliminary results for SOFRAM with black polyethylene as a propellant and simulated flight Mach number approx 2 are presented Author

N79-17046# Shock and Vibration Information Center (Defense) Washington D C

#### THE SHOCK AND VIBRATION DIGEST, VOLUME 10, NO 9

Judith Nagle-Eshleman ed Sep 1978 89 p refs Avail SVIC Code 8404 Naval Res Lab Washington D C 20375 \$15 00/set

The Shock and Vibration Digest is a monthly publication of the Shock and Vibration Information Center Subjective and objective analyses of the literature are provided along with news and editorial material. The following topics are reported (1) balancing machines (2) transonic blade flutter - a survey of new developments and (3) recent progress in dynamic plastic behavior of structures

# N79-17078# Harry Diamond Labs Adelphi Md DESIGN OF VHF AND UHF COMMUNICATIONS AIR/ **GROUND ANTENNAS** Interim Report

A Sindoris F Farrar and D Schaubert Feb 1978 124 p refs

(Contract DOT-FA78WAI-851)

(FAA-RD-79-7) Avail NTIS HC A06/MF A01

The Harry Diamond Laboratories (HDL) undertook the investigation of improved communication antennas for the Federal Aviation Administration (FAA) HDL devoted an intensive design search into available technology and conducted a concurrent analysis of the key variables affecting the performance of FAA antennas during the first six months of this effort. In doing so it has concentrated on six types of antennas specifically designated for primary consideration by the FAA namely VHF and UHF dipoles VHF and UHF medium-gain omnidirectional types and high-gain VHF and UHF directional antennas. Certain constraints were also specified such as limiting sizes and weights and power capacities Analysis was also required in related areas such as lightning protection. The two dipole designs were deleted by the FAA but the remaining results include design recommendations for four of the FAA applications and should prove very useful in establishing future antenna design standards and performance specifications LS

#### N79-17123# National Severe Storms Lab Norman Okla ECHO INTERPRETATION OF SEVERE STORMS ON AIRPORT SURVEILLANCE RADARS Progress Report, 15 Feb 1977 - 31 May 1978 on phase 1

W David Zittel Apr 1978 71 p refs (Contract DOT-FA77WAI-724)

(AD-A061085	FAA-RD-78-60)	Avail	NTIS
HC A04/MF A01	CSCL 17/9		

Past research indicates ASR radars have sufficient sensitivity to detect severe storms. This report provides background information about severe storm climatology and morphology and then considers the effects various ASR radar operational fixes have in identifying severe storms based on current knowledge of storm structure. Results show identification of severe storms. with ASR radars is unlikely without accurate reflectivity displays and with the use of MTI and CP. Operationally, it is recommended that outside data sources provide initial severe storm identification while the ASRs are used to supplement this data by giving Author (GRA) storm positions in real time

N79-17158# Bristol Univ (England) Dept of Electrical Engineering

#### AN INVESTIGATION INTO VOLTAGE MODULATION IN AIRCRAFT VSCF SYSTEMS PhD Thesis Mervyn Richard Paton Mar 1978 233 p refs

Avail NTIS HC A11/MF A01

Fixed frequency alternating voltage for aircraft primary electrical power may be generated by the variable speed constant frequency technique in which the variable frequency power from an engine-drive alternator is converted to a fixed frequency by using a power electronic frequency changer known as a cycloconverter Modulation produced by an ideal cycloconverter is simulated and the excessive amplitude modulation exhibited by the alternating output voltage waveform is investigated A large reduction in modulation is possible by the controlled addition of third harmonic distortion into the reference signal. Studies of practical aspects of amplitude modulation show that large levels are caused by distorted analog control wavefc ms ARH

N79-17172# Air Force Flight Dynamics Lab Wright-Patterson AFB Ohio

EJECTOR OPTIMIZATION Final Report, Nov 1976 - Sep 1977

Siegfried H Hasinger Jun 1978 53 p refs AFFDL-TR-78-23) (AD-A061251, NTIS Avail HC A04/MF A01 CSCL 01/3

The ejector optimization process has been amended to include supersonic mixing Several examples of ejector optimization have been calculated Two of these examples have been checked experimentally. In one case for a pressure ratio of 3.1 and a mass flow ratio of 2.2 with air as operating media experiment and analysis are in good agreement. For the other case with helium as secondary medium, the predicted optimum performance could not be reached, although operation not too far from optimum is in good agreement with the analysis. Mixing difficulties near the optimum point are apparently responsible for the discrepancies A flow density plot has been introduced for a graphic interpretation of ejector operations. It shows that optimization brings the flow density at the mixing section exit to a maximum and that transition from subsonic to supersonic mixing, which is generally a requirement for optimization, occurs only after constant pressure mixing has been established GRA

N79-17178# Air Force Flight Dynamics Lab Wright-Patterson AFB Ohio Aerodynamics and Airframe Branch

MASS INJECTION AND JET FLOW SIMULATION EFFECTS ON TRANSONIC AFTERBODY DRAG Final Report, Feb -Sep 1977

Wladimiro Calarese and Ronald E Walterick Jun 1978 180 p refs

(AF Proj 2404)

AFFDL-TR-78-57) (AD-A061378 NTIS Avail HC A09/MF A01 CSCL 20/4

An experimental investigation was performed to determine the effects of boattail injection and jet flow simulation on the afterbody drag of a slender body of revolution in the transonic regime at zero angle of attack such as engine nacelles and boattailed afterbodies with isolated engines. A correlation between sting and jet diameter was established. The jet plume and the nozzle pressure ratio simulators were found appropriate and useful as a testing technique. Boattail mass injection usually produces a drag coefficient reduction and is more effective at high nozzle pressure ratios. Boattail injection is more effective if used in regions of separated flow Author (GRA)

# N79-17219\*# SKF Industries, Inc King of Prussia Pa AIRCRAFT ENGINE SUMP FIRE MITIGATION, PHASE 2 **Final Report**

J W Rosenlieb Apr 1978 142 p refs (Contract NAS3-19436) (NASA-CR-135379 AL78T007) NTIS Avail HC A07/MF A01 CSCL 21B

The effect of changes in the input parameters (air leakage flow rate and temperature and lubricating oil inlet flow rate and temperature) over a specified range on the flammability conditions within an aircraft engine bearing sump was investigated. An analytical study was performed to determine the effect of various parameters on the generation rate of oil vapor from oil droplets in a hot air stream flowing in a cylindrical tube. The ignition of the vapor-air mixture by an ignition source was considered. The experimental investigation demonstrated that fires would be ignited by a spark ignitor over the full range of air and oil flow rates and air temperatures evaluated. However, no fires could be ignited when the oil inlet temperature was maintained below 417 K (290 F) The severity of the fires ignited were found to be directly proportional to the hot air flow rate Reasonably good correlation was found between the mixture temperature in the sump at the ignitor location and the flammability limits as defined by flammability theory thus a fairly reliable experimental method of determining flammable conditions within a sump was demonstrated. The computerized mathematical model shows that oil droplet size and air temperature have the greatest influence on the generation rate of oil vapor ARH

N79-17229# Lockheed-California Co Burbank

IMPROVEMENT OF OVERLOAD CAPABILITY OF AIR CARRIER AIRCRAFT TIRES Final Report, Oct 1977 - Sep 1978

Paul C Durup Oct 1978 125 p ref (Contract DOT-FA77WA-4069)

(FAA-RD-78-133) Avail NTIS HC A06/MF A01

Statistical and analytical data are used to develop Transport Aircraft Ground Operations scenarios describing tife loads deflections temperatures, and distance traveled These scenarios are used to aid in defining the critical conditions causing tire overload Reasons for failure of overloaded tires are developed and used to identify potential improvements for overload capability for tires currently in use Cost trade-off studies are made to indicate which of the improvements appear promising for further development Concepts for new designs capable of overload are discussed along with runflat-ideas. Using information developed in the program tire maintenance practices that may improve the overload performance of current tires are presented LS

N79-17252\*# Boeing Commercial Airplane Co Seattle Wash ASSESSMENT OF STATE-OF-THE-ART OF IN-SERVICE INSPECTION METHODS FOR GRAPHITE EPOXY COM-POSITE STRUCTURES ON COMMERCIAL TRANSPORT AIRCRAFT Interim Report, 3 Mar 1978 - 3 Sep 1978 M L Phelps Jan 1979 56 p

(Contract NAS1-15304)

(NASA-CR-158969) Avail NTIS HC A04/MF A01 CSCL 14D

A survey was conducted to determine current in-service inspection practices for all types of aircraft structure and particularly for advanced composite structures. The survey consisted of written questionnaires to commercial airlines visits to airlines aircraft manufacturers and government agencies and a literature search Details of the survey including visits questions asked a bibliography of reviewed literature and details of the results are reported From the results a current in-service inspection baseline and a preliminary inspection program for advanced composite structures is documented as appendices to the report GY

N79-17253\*# National Aviation Facilities Experimental Center Atlantic City, N J

PLAN FOR THE RELIABILITY AND MAINTAINABILITY EVALUATION OF THE DISCRETE ADDRESS BEACON SYSTEM (DABS) ENGINEERING LABORATORY MODELS **Final Report** 

Arthur R Moss Oct 1978 89 p refs (FAA-NA-78-31) Avail NTIS HC A05/MF A01

The primary objective of the reliability and maintainability evaluation of the DABS sensors is to ascertain any weak points or problem areas in the system design. These are evidenced by the occurrence of distinct or repetitive hardware failure patterns, as well as unusual difficulties encountered in diagnosing isolating, and correcting these failures. A secondary objective is to obtain mean-time-between-failures (MTBF), mean downtime (MDT) and 90th percentile values of maximum corrective maintenance times for both the single-channel sensors being delivered and a theoretically constructed dual-channel sensor These values would then be compared with the corresponding values specified in the engineering requirement (ER) A detailed description is given of the data collection and analysis procedures to be used in this evaluation including the automated techniques and mathematical models employed in the analysis LS

N79-17261# National Aerospace Lab Tokyo (Japan) STRUCTURAL ANALYSIS OF HOLLOW BLADES TOR-SIONAL STRESS ANALYSIS OF HOLLOW FAN BLADES FOR AIRCRAFT JET ENGINES

Akinori Ogawa Yasushi Sofue, and Toshio Isobe May 1978 15 p refs in JAPANESE ENGLISH summary

(NAL-TR-533) Avail NTIS HC A02/MF A01

The torsional stress analysis of hollow fans blades by the finite element method is presented. The fans are considered to be double circular-arc blades hollowed 30 percent and twisted by a component of the centrifugal force by the rated revolution There are 0-7 webs inserted in the hollow section. The following became clear after stress and rigidity analysis of the hollow blades (1) fan blades hollowed by 30 percent increases the torsional rigidity per cross section by 20-24 percent, and maximum shear stress by 17-27 percent, (2) the number and location of webs have no considerable effect on torsional rigidity, and (3) there is an optimization web location for torsional rigidity where the shear strain in webs is maximum and (4) shear flows branch away to webs and stress concentrations decrease G Y

### N79-17262\*# Sigma Corp Houston, Tex LOADS A COMPUTER PROGRAM FOR DETERMINING THE SHEAR, BENDING MOMENT AND AXIAL LOADS FOR FUSELAGE TYPE STRUCTURES

William E Nolte Jul 1976 21 p (Contract NAS9-14520)

(NASA-CR-151905 TN-76-117) Avail NTIS HC A02/MF A01 CSCL 20K

LOADS determines rigid body vehicle shears bending moments and axial loads on a space vehicle due to aerodynamic loads and propellant inertial loads. An example hand calculation is presented and was used to check LOADS. A brief description of the program and the equations used are presented LOADS is operational on the Univac 1110 occupies 10505 core and typically takes less than one(1) second of CAU time to execute G Y

N79-17263\*# National Aeronautics and Space Administration Lewis Research Center Cleveland Ohio

#### CHARACTERISTICS OF AEROELASTIC INSTABILITIES IN TURBOMACHINERY - NASA FULL SCALE ENGINE TEST RESULTS

Joseph F. Lubomski 1979 21 p. refs. To be presented at the 4th Intern. Symp on Air Breathing Eng., Lake Buena Vista Fla 1-6 Apr. 1979. sponsored by AIAA

(NASA-TM-79085 E-9908) Avail NTIS HC A02/MF A01 CSCL 20K

Several aeromechanical programs were conducted in the NASA/USAF Joint Engine System Research Programs The scope of these programs the instrumentation data acquisition and reduction and the test results are discussed Data pertinent to four different instabilities were acquired two types of stall flutter choke flutter and a system mode instability. The data indicates that each instability has its own unique characteristics. These characteristics are described.

N79-17264\*# National Aeronautics and Space Administration Langley Research Center Hampton Va

AN ANALYTICAL TECHNIQUE FOR PREDICTING THE CHARACTERISTICS OF A FLEXIBLE WING EQUIPPED WITH AN ACTIVE FLUTTER-SUPPRESSION SYSTEM AND COMPARISON WITH WIND-TUNNEL DATA Irving Abel Feb 1979 45 p refs

(NASA-TP-1367 L-12567) Avail NTIS HC A03/MF A01 CSCL 20K

An analytical technique for predicting the performance of an active flutter-suppression system is presented. This technique is based on the use of an interpolating function to approximate the unsteady aerodynamics. The resulting equations are formulated in terms of linear ordinary differential equations with constant coefficients. This technique is then applied to an aeroelastic model wing equipped with an active flutter-suppression system. Comparisons between wind-tunnel data and analysis are presented for the wing both with and without active flutter suppression Results indicate that the wing flutter characteristics without flutter suppression can be predicted very well but that a more adequate model of wind-tunnel turbulence is required when the active flutter-suppression system is used.

N79-17269# National Aerospace Lab Amsterdam (Netherlands) Structures and Materials Div

# INFLUENCE OF CORROSION DAMAGE ON FATIGUE CRACK INITIATION

W G J Thart A Nederveen J H Nassette and A vanWijk 15 Jun 1978 31 p refs

(Contract RNLAF-RB-KLU-C11)

(NLR-TR-75080-U) Avail NTIS HC A03/MF A01

The influence of previous corrosion on fatigue crack initiation has been determined. Cylindrical specimens and flat specimens with a central hole of the aluminum alloy 7075-T6 were corroded

In a 35% NaCl solution. The cyclindrical specimens were tested under constant amplitude loading while for the specimens with a central hole a block program loading was used. It appeared that the reduction in fatigue life was caused by fatigue crack initiation in an early stage from corrosion pits. Author

N79-17270# National Aerospace Lab Amsterdam (Netherlands) Structures and Materials Div

#### A SECOND SERIES OF EXPLORATORY ACOUSTIC FATIGUE TESTS USING A SHAKER

P Derijk and J Schijve Dec 1977 16 p refs in DUTCH ENGLISH summary

(NLR-TR-78002-U) Avail NTIS HC A02/MF A01

A second series of exploratory acoustic fatigue tests was carried out again employing simple specimens mounted on a shaker Strain measurements were compared with calculations Crack growth initiated by a central notch was observed A comparison was made between three types of Al-alloy sheet materials

#### N79-17304# National Aerospace Lab Amsterdam (Netherlands) OPERATIONAL ASPECTS OF REMOTE SENSING FROM AIRCRAFT

G L Lamers 15 Jun 1978 28 p in DUTCH ENGLISH summary Presented at the Luchtwaarneming Symp Delft Neth 1-2 Sep 1977

(NLR-MP-77036-U) Avail NTIS HC A03/MF A01

Flying surveys with remote sensing equipment have some special aspects. In a short discussion of the equipment, especially those characteristics relevant to the execution of survey flights are mentioned. The influence of weather conditions on the results of remote sensing flights is discussed. Attention is given to the navigation task the required accuracies and the systems available G Y

N79-17361# Civil and Environmental Engineering Development Office Tyndall AFB Fla Detachment 1 ADTC

MEASUREMENT AND ANALYSIS OF AIRPORT EMISSION Interim Report, 1 Mar 1977 - 1 Jul 1978 Peter S Daley Sep 1978 21 p refs (AF Proj 2103) (AD-AO61295 CEEDO-TR-78-36) Avail NTIS

HC A02/MF A01 CSCL 01/5

This paper is of interest to those involved in regulation and analysis of aircraft related air pollution problems USAF efforts to measure and model airport pollution are summarized Efforts include (1) a joint EPA study at Williams AFB AZ which involves both modeling and measurement (2) photographic studies to track plume rise (3) theoretical model studies to analyze airport pollution. The atuhor concludes that the Williams study soon to be completed will greatly aid in determining the accuracy of airport air pollution dispersion models that air quality modeling studies have shown that state-of-the-art Air Force engines cannot be cost effectively modified to reduce pollution except possibly in the hydrocarbon area and that at present unpredictable thermal plume rise of aircraft exhaust renders model ineffective at locations close (1 km) to the source

Author (GRA)

### N79-17362# Naval Weapons Center China Lake Calif BOUNDARY CONDITIONS FOR POLLUTION ABATEMENT OF FAST COOK-OFFS AND STATIC TESTS

D R Cruise Oct 1978 64 p refs (AD-A061093 NWC-TP-5989) Avail NTIS HC A04/MF A01 CSCL 13/2

The boundary conditions of military usefulness are considered for the static test of rocket motors and the fast cook-off of ordnance in fuel fires A boundary may be geometrical chemical procedural or administrative in nature and represents a point beyond which the military value of the test is greatly diminished in the case of administrative boundaries it is possible that changes can be initiated at higher levels in the Navy Department. However if a proposed pollution abatement device violates the other boundaries the tests may no longer have any military value Author (GRA)

#### N79-17418\*# National Aeronautics and Space Administration Lewis Research Center Cleveland Ohio AIRCRAFT ICING

Porter J Perkins In Tenn Univ Space Inst Proc of the 2nd Ann Workshop on Meteorol and Environ Inputs to Aviation Systems Mar 1978 p 85-99 refs

#### Avail NTIS HC A12/MF A01 CSCL 04B

A representative of the NASA Lewis Research Center presented a discussion which concentrated on the meteorology of icing and its measurements. Other areas addressed were test facilities ice protection systems and the effects of ice on performance.

#### N79-17419\*# Douglas (Charles A) Chevy Chase Md VISIBILITY IN AVIATION

Charles O Douglas In Tenn Univ Space Inst Proc of the 2nd Ann Workshop on Meteorol and Environ Inputs to Aviation Systems Mar 1978 p 100-126 refs

## Avail NTIS HC A12/MF A01 CSCL 04B

An overview of the development of instrumental methods of making cloud height and visibility measurements is presented The limitations of these measurements are discussed G Y

# N79-17420\*# Air Force Flight Dynamics Lab Wright-Patterson AFB Ohio

#### LIGHTNING HAZARDS TO AIRCRAFT

Philip B Corn /n Tenn Univ Space Inst Proc of the 2nd Ann Workshop on Meteorol and Environ Inputs to Aviation Systems Mar 1978 p 127-137 refs

#### Avail NTIS HC A12/MF A01 CSCL 04B

Lightning hazards and, more generally, aircraft static electricity are discussed by a representative for the Air Force Flight Dynamics Laboratory. An overview of these atmospheric electricity hazards to aircraft and their systems is presented with emphasis on electrical and electronic subsystems. The discussion includes reviewing some of the characteristics of lightning and static electrification trends in weather and lightning-related mishaps some specific threat mechanisms and susceptible aircraft subsystems and some of the present technology gaps. A roadmap (flow chart) is presented to show the direction needed to address these problems. G Y

# N79-17421\*# Army Research and Technology Labs Fort Eustis Va

#### HELICOPTER ICING RESEARCH

Richard I Adams *In* Tenn Univ Space Inst Proc of the 2nd Ann Workshop on Meteorol and Environ Inputs to Aviation Systems Mar 1978 p 139-152

## Avail NTIS HC A12/MF A01 CSCL 04B

A representative of the U S Army Research and Technology Laboratories was called upon to brief the workshop on results of flight test experiments with ice-phobic coatings applied to helicopter rotor blades An overview of the Applied Technology Laboratory helicopter icing R and D program is presented GY

#### N79-17422\*# Naval Air Systems Command Washington D C THE PREDICTION OF LIGHTNING-INDUCED VOLTAGES ON METALLIC AND COMPOSITE AIRCRAFT

John Birken *In* Tenn Univ Space Inst Proc of the 2nd Ann Workshop on Meteorol and Environ Inputs to Aviation Systems Mar 1978 p 153-177 refs

#### Avail NTIS HC A12/MF A01 CSCL 04B

Various government agencies have put forth effort to enable the prediction of what lightning current will do to aircraft avionic systems. Ongoing and future efforts of predicting avionic voltages and currents caused by electromagnetic fields external to the aircraft are illustrated. The Intrasystem Analysis Program (IAP) was put to use to predict lightning-induced voltages on avionic systems. Presently funded programs are investigating the modification nonmetallic composite materials will cause to the metallic IAP program predictions The various factors involved in designing prediction techniques are discussed G Y

N79-17424\*# Battelle Pacific Northwest Labs Richland Wash SUMMARY REPORT OF THE TURBULENCE COMMITTEE Charles E Elderkin /n Tenn Univ Space Inst Proc of the 2nd Ann Workshop on Meteorol and Environ Inputs to Aviation Systems Mar 1978 p 185-191 refs

#### Avail NTIS HC A12/MF A01 CSCL 04B

The effects of atmospheric turbulence are discussed Aircraft design and aircraft operations are reviewed Turbulence in terms of intensity and scale in design considerations was examined Turbulence models were used in the form of discrete gusts spectral distributions and probability distributions Various aspects of the design and operations problems simulation and training factors of pilots and weather services and forecasts are reported SES

# $\textbf{N79-17425}^{*}\#$ Army Aviation Research and Development Command Fort Eustis Va

## SUMMARY REPORT OF THE ICING COMMITTEE

Richard I Adams *In* Tenn Univ Space Inst Proc of the 2nd Ann Workshop on Meteorol and Environ Inputs to Aviation Systems Mar 1978 p 193-199

## Avail NTIS HC A12/MF A01 CSCL 04B

Icing parameters have created problems and the problem areas that still exist today are presented. The problem areas include, (1) instrumentation (2) test facilities (3) weather forecasting of icing conditions, (4) meteorological design criteria and (5) meteorological data. SES

N79-17426\*# Air Force Inspection and Safety Center Norton AFB, Calif

### SUMMARY REPORT OF THE VISIBILITY COMMITTEE

Robert L Gardner In Tenn Univ Space Inst Proc of the 2nd Ann Workshop on Meteorol and Environ Inputs to Aviation Systems Mar 1978 p 200-202

### Avail NTIS HC A12/MF A01 CSCL 04B

Problems related to visibility and some possible solutions are expressed Automatic weather stations a.rcrew education and training slant range visibility, twelve airports planning and designs for new runway guidance are discussed in improving visibility SES

#### N79-17427\*# Lightning Technologies Inc Pittsfield Mass SUMMARY REPORT OF THE LIGHTNING AND STATIC ELECTRICITY COMMITTEE

J Anderson Plumer *In* Tenn Univ Space Inst Proc of the 2nd Ann Workshop on Meteorol and Environ Inputs to Aviation Systems Mar 1978 p 203-214

#### Avail NTIS HC A12/MF A01 CSCL 04B

Lightning protection technology as applied to aviation and identifying these technology needs are presented. The flight areas of technical needs include, (1) the need for In-Flight data on lightning electrical parameters (2) technology base and guidelines for protection of advanced systems and structures, (3) improved laboratory test techniques (4) analysis techniques for predicting induced effects (5) lightning strike incident data from General Aviation (6) lightning detection systems (7) obtain pilot reports of lightning strikes and (8) better training in lightning awareness The nature of each problem, timeliness impact of solutions, degree of effort required and the roles of government and industry in achieving solutions are discussed. SES

# N79-17428\*# Aircraft Owners and Pilots Association Bethesda, Md

#### SUMMARY OF THE AIRCRAFT OPERATIONS COM-MITTEE

Robert T Warner *In* Tenn Univ Space Inst Proc of the 2nd Ann Workshop on Meteorol and Environ Inputs to Aviation Systems Mar 1978 p 215-218

#### Avail NTIS HC A12/MF A01 CSCL 04B

Severe storms and turbulence icing visibility and lightning are discussed in new programs on aircraft operations. The education of pilots and ground service personnel are reviewed More available information of weather programs and services are examined SES

N79-17429\*# National Aeronautics and Space Administration Ames Research Center Moffett Field Calif

#### SUMMARY REPORT OF THE HUMAN FACTORS COM-MITTEE

George E Cooper *In* Tenn Univ Space Inst Proc of the 2nd Ann Workshop on Meteorol and Environ Inputs to Aviation Systems Mar 1978 p 219-228

#### Avail NTIS HC A12/MF A01 CSCL 04B

Reduced visibility as a human factors problem was studied in terms of the number of lives lost and cost of aircraft accidents and incidents. Human factors in flight through turbulence in detection and avoidance techniques pilot and crew procedures for handling workloads and distractions caused by turbulence and aircraft handling techniques for safe flights through turbulence are investigated. Education and training wire reviewed in icing problems on aircraft. Pilots failure to recognize and detect wind shear in severe storms is examined. The pilots avoidance of lightning is discussed from the human factors point of view.

SES

#### N79-17430\*# Boeing Commercial Airplane Co Seattle Wash SUMMARY REPORT OF THE AIRCRAFT DESIGN COM-MITTEE

John T Rogers *In* Tenn Univ Space Inst Proc of the 2nd Ann Workshop on Meteorol and Environ Inputs to Aviation Systems Mar 1978 p 229-238

## Avail NTIS HC A12/MF A01 CSCL 04B

Aircraft models were designed to solve aircraft lightning severe storms, turbulence icing and visibility problems. Analytical modeling wind tunnel simulation tests ground tests and in-flight tests were conducted. SES

#### N79-17431\*# Federal Aviation Administration Washington D C SUMMARY REPORT OF THE WEATHER SERVICES COMMITTEE

Loren J Spencer *In* Tenn Univ Space Inst Proc of the 2nd Ann Workshop on Meteorol and Environ Inputs to Aviation Systems Mar 1978 p 234-236

#### Avail NTIS HC A12/MF A01 CSCL 04B

Weather services to severe storms turbulence icing visibility and lightning are discussed. Each weather phenomenon area was explored in terms of needs, problems related to providing services, and availability of timely and appropriate information SEES.

#### N79-17432\*# National Weather Service Silver Spring Md SUMMARY REPORT OF THE DATA ACQUISITION AND UTILIZATION

Mikhail Alaka /n Tenn Univ Space Inst Proc of the 2nd Ann Workshop on Meteorol and Environ Inputs to Aviation Systems Mar 1978 p 238-243

#### Avail NTIS HC A12/MF A01 CSCL 04B

Data acquisition and utilization in terms of turbulence icing visibility, lightning and severe storms are discussed. The capability to generate the data data collection and reduction and data dissemination and distribution are studied. SES

N79-17476\*# Air Force Flight Dynamics Lab , Wright-Patterson AFB Ohio

# THE OPTIMAL CONTROL FREQUENCY RESPONSE PROBLEM IN MANUAL CONTROL

Walter W Harrington In MIT Proc 13th Ann Conf on Manual Control 1977 p 3-16 refs

#### Avail NTIS HC A20/MF A01 CSCL 09B

An optimal control frequency response problem is defined within the context of the optimal pilot model. The problem is designed to specify pilot model control frequencies reflective of important aircraft system properties such as control feel system dynamics airframe dynamics and gust environment as well as man machine properties such as task and attention allocation This is accomplished by determining a bounded set of control frequencies which minimize the total control cost. The bounds are given by zero and the neuromuscular control frequency response for each control actuator. This approach is fully adaptive ie does not depend upon user entered estimates. An algorithm is developed to solve this optimal control frequency response problem The algorithm is then applied to an attitude hold task for a bare airframe fighter aircraft case with interesting dynamic properties JMS

#### N79-17499\*# Tufts Univ, Medford Mass AIR TRAFFIC CONTROL BY DISTRIBUTED MANAGEMENT IN A MLS ENVIRONMENT

J G Kreifeldt, L Parkin, and S Hart (San Jose State Univ) In MIT Proc., 13th Ann Conf on Manual Control 1977 p 246-257 refs

#### (Grant NsG-2156)

Avail NTIS HC A20/MF A01 CSCL 17G

The microwave landing system (MLS) is a technically feasible means for increasing runway capacity since it could support curved approaches to a short final. The shorter the final segment of the approach the wider the variety of speed mixes possible so that theoretically capacity would ultimately be limited by runway occupance time only. An experiment contrasted air traffic control in a MLS environment under a centralized form of management and under distributed management which was supported by a traffic situation display in each of the 3 piloted simulators Objective flight data, verbal communication and subjective responses were recorded on 18 trial runs lasting about 20 minutes each. The results were in general agreement with previous distributed management research. In particular distributed management permitted a smaller spread of intercrossing times and both pilots and controllers perceived distributed management as the more ideal system in this task. It is concluded from this and previous research that distributed management offers a viable alternative to centralized management with definite potential for dealing with dense traffic in a safe orderly and LS expeditious manner

N79-17501\*# Tufts Univ Medford Mass Dept of Engineering Design

#### DESIGN OUTLINE FOR A NEW MULTIMAN ATC SIMULA-TION FACILITY AT NASA-AMES RESEARCH CENTER

J G Kreifeldt and U Gallagher In MIT Proc 13th Ann Conf on Manual Control 1977 p 266-271 refs

#### (Grant NsG-2156)

Avail NTIS HC A20/MF A01 CSCL 14B

A new and unique facility for studying human factors aspects in aeronautics is being planned for use in the Man-Vehicle Systems Research Division at the NASA-Ames Research Center. This facility will replace the existing three cockpit-single ground controller station and be expandable to include approximately seven cockpits and two ground controller stations. Unlike the previous system each cockpit will be mini-computer centered and linked to a main CPU to effect a distributed computation facility Each simulator will compute its own flight dynamic and flight path predictor Mechanical flight instruments in each cockpit will be locally supported and CRT cockpit displays of (e g ) traffic and or RNAV information will be centrally computed and distributed as a means of extending the existing computational and graphical resources An outline of the total design is presented which addresses the technical design options and research possibilities of this unique man-machine facility and which may also serve as a model for other real time distributed simulation facilities

#### N79-17518\*# Massachusetts Inst of Tech Cambridge ACQUISITION OF CONTROL INFORMATION IN A WIND SHEAR

J M Naish In its Proc 13th Ann Conf on Manual Control 1977 p 453-458 refs

#### Avail NTIS HC A20/MF A01 CSCL 01C

When an aircraft encounters a change of air mass it may experience a change in horizontal wind sufficient to cause appreciable change in airspeed and therefore in lift it may also suffer a change in vertical wind and, therefore in vertical speed The adverse combination of these effects may result in a significant excursion below the correct vertical profile and this may be especially serious if it happens during the latter part of an approach Appropriate action should then be taken very quickly to avoid a situation from which the aircraft can scarcely recover implying that suitable information needs to be readily accessible to the pilot. The purpose of this paper is to explore circumstances in which it is difficult to meet this requirement in conventionally equipped aircraft because of time factors affecting the flow of information.

N79-17658# Toronto Univ (Ontario) Inst for Aerospace Studies

#### ON THE LOUDNESS OF SONIC BOOMS AND OTHER IMPULSIVE SOUNDS Andrzej Niedzwiecki Dec 1978 106 p refs

(Grant AF-AFOSR-2808-75) (UTIAS-236 CN-ISSN-0082-5255) Avail NTIS HC A06/MF A01

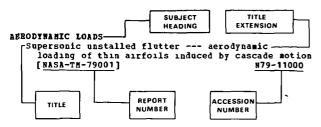
A loudspeaker-driven simulation booth with tended rise time capability (down to 0 22 ms) was used for four subjective loudness tests of sonic boom and other types of impulsive sounds in order to test methods for predicting the loudness of a given transient, provided its waveform or spectrum is known. The electrical input signal was predistorted to counteract the speaker-booth distortion. Three tests related to standard and nonstandard sonic boom waveforms, the other related to simulated quarry blast waves. Results in each series were compared with theoretical predictions All but the long-duration guarry blast judgements were found to be in very good agreement in terms of relative loudness levels. With an ad hoc, but physically plausible modification (including adjustment of the critical integration time of the ear) the predicative method was extended to encompass the long duration signals as well ARH

# SUBJECT INDEX

## AERONAUTICAL ENGINEERING / A Continuing Bibliography (Suppl 109)

MAY 1979

### Typical Subject Index Listing



The title is used to provide a description of the subject matter. When the title is insufficiently descriptive of the document content a title extension is added separated from the title by three hyphens. The NASA or AIAA accession number is included in each entry to assist the user in locating the abstract in the abstract section of this supplement. If applicable, a report number is also included as an aid in identifying the document.

Α

A-7 AIRCHAFT	
Computational optimization and wind tunnel	test of
transonic wing designs	
[AIAA PAPPE 79-0080]	A79-23526
The development and implementation of algo	
for an A-7E performance calculator	
[AD-A061344]	879-16841
ABSOBBBRS (HATEBIALS)	
Full-scale engine tests of bulk absorber a	coustic
inlet treatment	
F NA SA-TH-790791	N79-16645
ACCELERATED LIFE TESTS	
Moisture/temperature effects upon mean str	ength of
composite-to-metal adhesively bonded joi	nt 🗌
elements for F-16 aircraft	
	A79-24087
ACCELERATION (PHISICS)	
Motion versus visual cues in piloted fligh	t
simulation	
	N79-15990
ACCELFRONETERS	
Detection of the transitional layer betwee	n
laminar and turbulent flow areas on a wi	
using an accelerometer to measure no	ise
levels during wind tunnel tests	
[NASA-CASE-LAE-12261-1]	N79-16805
Failure modes and redundancy analysis for	
Multifunction Inertial Reference Assembl	
[AD-A061449]	N79-16834
ACOUSTIC BECITATION	
Free oscillations of a large drop in space	
<b>FAIAA PAPEE 79-02251</b>	
	A79-23571
ACOUSTIC FATIGUE	
ACOUSTIC FATIGUE A second series of exploratory acoustic fa	
ACOUSTIC FATIGUE A second series of exploratory acoustic fa tests using a shaker	tigue
ACOUSTIC FATIGUE A second series of exploratory acoustic fa tests using a shaker [NLR-TB-78002-0]	
ACOUSTIC FATIGUE A second series of exploratory acoustic fa tests using a shaker [NLB-TB-78002-U] ACOUSTIC INSTABILITY	tigue N79-17270
ACOUSTIC FATIGUE A second series of exploratory acoustic fa tests using a shaker [N1B-TB-78002-U] ACOUSTIC INSTABILITY An experimental investigation into the inf	tigue N79-17270 Luence
ACOUSTIC FATIGUE A second series of exploratory acoustic fa tests using a shaker [NLB-TB-78002-U] ACOUSTIC INSTABLITY An experimental investigation into the inf of acoustic disturbances on the developm	tigue N79-17270 Luence
ACOUSTIC FATIGUE A second series of exploratory acoustic fa tests using a shaker [NLB-TB-78002-0] ACOUSTIC INSTABILITY An experimental investigation into the inf of acoustic disturbances on the developm turbulent boundary layer	tigue N79-17270 Luence ent of a
ACOUSTIC FATIGUR A second series of exploratory acoustic fa tests using a shaker [NLB-TB-78002-U] ACOUSTIC INSTABILITY An experimental investigation into the inf of acoustic disturbances on the developm turbulent boundary layer [ARC-R/M-3825]	tigue N79-17270 Luence
ACOUSTIC FATIGUE A second series of exploratory acoustic fatests using a shaker [NLB-TB-78002-U] ACOUSTIC INSTABLIITY An experimental investigation into the inf of acoustic disturbances on the developm turbulent boundary layer [ARC-R/B-3825] ACOUSTIC BEASUBEMENTS	tigue N79-17270 Luence ent of a N79-16238
ACOUSTIC FATIGUE A second series of exploratory acoustic fatests using a shaker [N1B-TB-78002-0] ACOUSTIC INSTABLIITY An experimental investigation into the inf of acoustic disturbances on the developm turbulent boundary layer [ARC-B/M-3825] ACOUSTIC BEASUREMENTS Measurements of acoustic sources in motion	N79-17270 Luence ent of a N79-16238
ACOUSTIC FATIGUR A second series of exploratory acoustic fatests using a shaker [NLB-TB-78002-U] ACOUSTIC INSTABILITY An erperimental investigation into the inf of acoustic disturbances on the developm turbulent boundary layer [ARC-E/B-3825] ACOUSTIC BEASUBERENTS Measurements of acoustic sources in motion [NASA-TE-78819]	tigue N79-17270 Luence ent of a N79-16238
ACOUSTIC FATIGUE A second series of exploratory acoustic fatests using a shaker [NLB-TB-78002-U] ACOUSTIC INSTABLIITY An experimental investigation into the inf of acoustic disturtances on the developm turbulent boundary layer [ARC-R/B-3825] ACOUSTIC BEASUBEMENTS Measurements of acoustic sources in motion [NASA-TE-78819] ACOUSTIC FROPAGATION	N79-17270 Luence ent of a N79-16238
ACOUSTIC FATIGUR A second series of exploratory acoustic fatests using a shaker [NLB-TB-78002-U] ACOUSTIC INSTABILITY An erperimental investigation into the inf of acoustic disturbances on the developm turbulent boundary layer [ARC-E/B-3825] ACOUSTIC BEASUBERENTS Measurements of acoustic sources in motion [NASA-TE-78819]	tigue N79-17270 Luence ent of a N79-16238 N79-16649
ACOUSTIC FATIGUE A second series of exploratory acoustic fatests using a shaker [NLB-TB-78002-U] ACOUSTIC INSTABILITY An erperimental investigation into the inf of acoustic disturbances on the developm turbulent boundary layer [ARC-E/M-3825] ACOUSTIC BEASUBBEENTS Measurements of acoustic sources in motion [NAS-TE-78819] ACOUSTIC PEOPAGATIOR General aviation interior noise study	N79-17270 Luence ent of a N79-16238
ACOUSTIC FATIGUE A second series of exploratory acoustic fatests using a shaker [NLB-TB-78002-U] ACOUSTIC INSTABLITY An experimental investigation into the inf of acoustic disturbances on the developm turbulent boundary layer [ARC-R/B-3825] ACOUSTIC BEASUREMENTS Measurements of acoustic sources in motion [NASA-TE-78819] ACOUSTIC FROPAGATION General aviation interior noise study ACOUSTIC FROPEDTIES	tigue N79-17270 Luence ent of a N79-16238 N79-16649
ACOUSTIC FATIGUE A second series of exploratory acoustic fatests using a shaker [NLB-TB-78002-U] ACOUSTIC INSTABILITY An erperimental investigation into the inf of acoustic disturbances on the developm turbulent boundary layer [ARC-E/M-3825] ACOUSTIC BEASUBBEENTS Measurements of acoustic sources in motion [NAS-TE-78819] ACOUSTIC PEOPAGATIOR General aviation interior noise study	tigue N79-17270 Luence ent of a N79-16238 N79-16649

ACOUSTICS Full-scale engine tests of bulk absorber acoustic	
inlet treatment	c
ADAPTIVE CONTROL	9
Adaptive approximations in finite element	
structural analysis for aircraft components A79-2295	1
ADHESIVE BONDING	
Phosphoric acid non-tank anodize /PANTA/ process for repair bonding of aluminum aircraft	
surfaces	
179-2081 Nondestructive testing of adhesive bonded structure	5
A79-2081	7
The PABST program - A validation of bonding primary structure Primary Adhesively Bonded	
Structure lechnology for aluminum aircraft parts	
A79-2408 The comparative evaluation of prebond surface	3
treatments for titanium military aircraft	
structures A79-2408	б
Moisture/temperature effects upon mean strength of	Č
composite-to-metal adhesively bonded joint elements for P-16 aircraft	
A79-2408	7
A cyclic load test for environmental durability evaluation of bonded honeycomb structure	
aircraft Al panels	
A79-2408	9
Oride morphologies on aluminum prepared for adhesive bonded aircraft structures	
A79-2410	6
An automated system for phosphoric acid anodizing of aluminum alloys	
۸79-2410 Adhesive sealing - A fuel leak deterrent for	7
aircraft tanks	
A79-2412 A helicopter fuselage design concept	3
A79-2414	2
AEBIAL RECONNAISSANCE U.S. Coast Guard utilization of remote sensing	
techniques for ocean surveillance	_
A79-2267 Remotely piloted vehicles - aerodynamics and	3
related topics, volume 2	
[VKI-LS-101-VOL-2] N79-1594 Design and operation of Epervier reconnaissance RPV	
N79-1595	
ABROACOUSTICS Coarial flow noise - Isothermal flow for	
turbojet engine exhaust	
turbojet engine exhaust A79-2159	5
turbojet engine exhaust A79-2159 Theoretical modeling of high-speed helicopter impulsive noise	
turbojet engine exhaust A79-2159 Theoretical modeling of high-speed helicopter impulsive noise A79-22474	
turbojet engine exhaust A79-2159 Theoretical modeling of high-speed helicopter impulsive noise A79-2247 ABRODYNAMIC CHARACTERISTICS Belicopter aerodynamics	4
turbojet engine exhaust A79-2159 Theoretical modeling of high-speed helicopter impulsive noise A79-2247 ABRODYNAMIC CHARACTERISTICS Belicopter aerodynamics [DGLE PAPEE 78-225] A79-2048	4
turbojet engine exhaust A79-2159 Theoretical modeling of high-speed helicopter impulsive noise A79-2247 ABRODYNAMIC CHARACTERISTICS Belicopter aerodynamics [DGLE PAPEE 78-225] A79-2048 Ar9-2048 Ar9-2048 A79-2048 A79-2048	4 2
turbojet engine exhaust A79-2159 Theoretical modeling of high-speed helicopter impulsive noise A79-2247 BERODYNAMIC CHARACTERISTICS Belicopter aerodynamics [DGLE PAPEE 78-225] A79-2048: Aerodynamics of fluid flow engines [DGIB PAPER 78-226] A79-2048: BERPerimental verification of annular ving theory	4 2 3
turbojet engine exhaust A79-2159 Theoretical modeling of high-speed helicopter impulsive noise A79-2247 ABRODYNAMIC CHARACTERISTICS Belicopter aerodynamics [DGLE PAPEE 78-225] Aerodynamics of fluid flow engines [DGLE PAPEE 78-226] Experimental verification of annular ving theory A79-2048 Brperimental verification of annular ving theory A79-206 Pluid dynamics of diffuser-augmented wind turbines	4 2 3 1
turbojet engine exhaust A79-2159 Theoretical modeling of high-speed helicopter impulsive noise A79-2247 ABRODYNAMIC CHARACTERISTICS Belicopter aerodynamics [DGLE PAPEE 78-225] A79-2048 Aerodynamics of fluid flow engines [DGLE PAPEE 78-226] A79-2048 Brperimental verification of annular wing theory A79-2066 Pluid dynamics of diffuser-augmented wind turbines A79-2079	4 2 3 1
turbojet engine exhaust A79-2159 Theoretical modeling of high-speed helicopter impulsive noise A79-2247 AERODYNAMIC CHARACTERISTICS Belicopter aerodynamics [DGLE PAPEE 78-225] Arcodynamics of fluid flow engines [DGLE PAPEE 78-226] A79-2048 Experimental verification of annular ving theory A79-206 Pluid dynamics of diffuser-augmented wind turbines A79-2079 Lifting-line theory of oblique wings in transonic flows	4 2 3 1 8
turbojet engine exhaust A79-2159 Theoretical modeling of high-speed helicopter impulsive noise A79-2247 ABRODYNAMIC CHARACTERISTICS Belicopter aerodynamics [DGLE PAPEE 78-225] Aerodynamics of fluid flow engines [DGLE PAPEE 78-226] A79-2048 Brperimental verification of annular ving theory A79-2066 Pluid dynamics of diffuser-augmented wind turbines A79-2079 Lifting-line theory of oblique wings in transonic flows A79-2152	4 2 3 1 8
turbojet engine exhaust A79-2159 Theoretical modeling of high-speed helicopter impulsive noise A79-2247 AERODYNAMIC CHARACTERISTICS Belicopter aerodynamics [DGLE PAPEE 78-225] Arcodynamics of fluid flow engines [DGLE PAPEE 78-226] A79-2048 Experimental verification of annular ving theory A79-206 Pluid dynamics of diffuser-augmented wind turbines A79-2079 Lifting-line theory of oblique wings in transonic flows	4 2 3 1 8
turbojet engine exhaust A79-2159: Theoretical modeling of high-speed helicopter impulsive noise A79-2247: BERODYNAMIC CHARACTERISTICS Belicopter aerodynamics [DGLE PAPEM 78-225] Aro-dynamics of fluid flow engines [DGIB PAPEM 78-226] Arg-2048: Arg-2048: Arg-2048: Arg-2048: Arg-2048: Arg-2048: Arg-2048: Arg-2048: Arg-2048: Arg-2048: Arg-2048: InglE PAPEM 78-226] Arg-2048: Arg-2048: Arg-2048: Arg-2048: Arg-2048: Arg-2048: Arg-2048: Arg-2048: Arg-2048: Arg-2048: Arg-2048: Arg-2048: Arg-2048: Arg-2048: Arg-2048: Arg-2048: Arg-2048: Arg-2048: Arg-2048: Arg-2048: Arg-2048: Arg-2048: Arg-2048: Arg-2048: Arg-2048: Arg-2048: Arg-2048: Arg-2048: Arg-2048: Arg-2048: Arg-2048: Arg-2048: Arg-2048: Arg-2048: Arg-2048: Arg-2048: Arg-2048: Arg-2048: Arg-2048: Arg-2048: Arg-2048: Arg-2048: Arg-2048: Arg-2048: Arg-2048: Arg-2048: Arg-2048: Arg-2048: Arg-2048: Arg-2048: Arg-2048: Arg-2048: Arg-2048: Arg-2048: Arg-2048: Arg-2048: Arg-2048: Arg-2048: Arg-2048: Arg-2048: Arg-2048: Arg-2048: Arg-2048: Arg-2048: Arg-2048: Arg-2058: Arg-2059: Arg-2059: Arg-2059: Arg-2059: Arg-2059: Arg-2059: Arg-2059: Arg-2059: Arg-2059: Arg-2059: Arg-2059: Arg-2059: Arg-2059: Arg-2059: Arg-2059: Arg-2059: Arg-2059: Arg-2059: Arg-2059: Arg-2059: Arg-2059: Arg-2059: Arg-2059: Arg-2059: Arg-2059: Arg-2059: Arg-2059: Arg-2059: Arg-2059: Arg-2059: Arg-2059: Arg-2059: Arg-2059: Arg-2059: Arg-2059: Arg-2059: Arg-2059: Arg-2059: Arg-2059: Arg-2059: Arg-2059: Arg-2059: Arg-2059: Arg-2059: Arg-2059: Arg-2059: Arg-2059: Arg-2059: Arg-2059: Arg-2059: Arg-2059: Arg-2059: Arg-2059: Arg-2059: Arg-2059: Arg-2059: Arg-2059: Arg-2059: Arg-2059: Arg-2059: Arg-2059: Arg-2059: Arg-2059: Arg-2059: Arg-2059: Arg-2059: Arg-2059: Arg-2059: Arg-2059: Arg-2059: Arg-2059: Arg-2059: Arg-2059: Arg-2059: Arg-2059: Arg-2059: Arg-2059: Arg-2059: Arg-2059: Arg-2059: Arg-2059: Arg-2059: Arg-2059: Arg-2059: Arg-2059:	4 2 3 1 8 0

Influence of the transverse curvature of the lower surface on the conical supersonic flow field on a delta vehicle A79-21635 Aerodynamics of slender bodies at high angles of A79-22393 Aerodynamic performance of scarf inlets [AIAA PAPER 79-0380] A79-23510 Jet-induced aerodynamics of V/STOL aircraft over a BOVING deck [AIAA PAPER 79-0337] A79-23556 Low speed testing techniques for V/STOI aircraft in the Frinceton dynamic model track [AIAA PAPER 79-0334] A79-2: A79-23558 F-16 high-alpha flight control characteristics and control system concept [AIAA PAPER 79-0403] A79-23577 Calculated hovering helicopter flight dynamics with a circulation-controlled rotor A79-24179 Aerodynamics and heat transfer of transonic turbine tlades at off-design angles of incidence A79-24295 Aerodynamic inputs for problems in aircraft dynamics, volume 2 [VKI-IS-99-VOL-2] N79-15914 Aerodynamic characteristics at high angles of attack N79-15917 Plight test evaluation of predicted light aircraft drag, performance, and stability [NASA-CR-158076] N79-15943 Remotely piloted vehicles - aerodynamics and related topics, volume 1 [VKI-LS-101-V0L-1] N79-15944 Aerodynamics N79-15907 Remotely piloted vehicles - aerodynamics and related topics, volume 2 [VKI-LS-101-VOL-2] The aerodynamic and thermodynamic characteristics of fountains and some far field temperature distributions --- vertical takeoff aircraft N79-15949 ground effect [AD-A061335] N79-16843 The analysis of propellers including interaction effects [NASA-CR-158111] N79-16851 ABRODYNABIC COBFFICIENTS An inverse problem of vertical-axis wind turbines 179-20800 Distribution of the intermittency factor along the transition region between laminar and turbulent boundary-layers 179-21421 ABRODYNAMIC CONFIGURATIONS Influence of the transverse curvature of the lower surface on the conical supersonic flow field on a delta vebicle 179-21635 Effect of lip and centerbody geometry on aerodynamic performance of inlets for tilting-nacelle VTOL aircraft [ATAM PAPEB 79-0381] A Configuration development study of the X-24C A79-23509 hypersonic research airplane, phase 1 [NASA-CE-145032] N Configuration development study of the X-24C N79-15939 hypersonic research airplane [NASA-CB-145274] N79-15940 RNASA-UP (452/4) Pluctuating loads measured on an over-the-wing supersonic jet model (NASA-TP-1366) N79-AEROLYNAMIC DRAG N79-16641 The effect of the aerodynamic resistance of the feeder line on the operation of safety valves A79-20760 An inverse problem of vertical-axis wind turbines A79-20800 Determination of the wave drag of an airfoil in a transonic flow by shear interferometry A79-21417 Experimental techniques used to evaluate propulsion system interference effects on the cruise configuration of the Boeing C-14 [AIAA PAPEE 79-0335] A79-23555 Drag on an Oscillating airfoil in a fluctuating free stream --- helicopter rotor blade application

#### SUBJECT INDEX

Analysis of the zero-lift wave drag measured on delta wings [ARC-B/M-3818] 879-15921 Mass injection and jet flow simulation effects on transonic afterbody drag [AD-A061378] N79-17178 ABBODYNABIC PORCES An alternative approach to the high aspect ratio wing with jet flap by matched asymptotic expansions 179-21997 Powered wind tunnel testing of the AV-8B - A straightforward approach pays off [AIAA PAPEE 79-0333] A79-23 Prediction of unsteady aerodynamic forces in high 179-23557 frequency oscillatory flow N79-15915 Notion and force cuing requirements and techniques for advanced tactical aircraft simulation x79-15991 ABRODYNAMIC INTERFERENCE A calculation of rotor impedance for hovering articulated-rotor helicopters A79-21521 Transonic/supersonic lateral aerodynamic derivatives -- stability and control estimates for aircraft design N79-15913 The analysis of propellers including interaction effects [NASA-CR-158111] N79-16851 ABRODINAMIC LOADS A calculation of rotor impedance for hovering articulated-rotor helicopters A79-21521 The development of a parametric method of measuring fin fatigue loads based on flight measurements on a lightning Mk.T5 [ARC-B/M-3824] N79-15 The influence of sweep on the aerodynamic loading of an oscillating NACA0012 airfoil. Volume 2: N79-15956 Data report [NASA-CR-145350] N79-16801 In-flight measurements of captive loads on a store as compared with wind tunnel and mathematical simulations [AD-A060960] N79-16806 Interactional aerodynamics of the single rotor helicopter configuration. Volume 2-A: Harmonic analyses of airframe surface pressure data, runs 7-14, forward section [AD-A061359] N79-16807 Interactional aerodynamics of the single rotor helicopter configuration. Volume 2-C: Barmonic analysis of airframe surface pressure data, runs 7-14, aft section [AD-A061360] N79-16808 Interactional aerodynamics of the single rotor helicopter configuration. Volume 2-D: Harmonic analyses of airframe surface pressure data, runs 15-22, forward section [AD-A061079] N79-16809 Interactional aerodynamics of the single rotor helicopter configuration. Volume 2-P: Harmonic analyses of airframe surface pressure data, runs 15-22, aft section [AD-A061080] N79 Interactional aerodynamics of the single rotor N79-16810 helicopter configuration. Volume 2-6: Harmonic analyses of airframe surface pressure data, runs 23-33, forward section [AD-A061361] N79-16811 In-flight measurement of aerodynamic loads on captive stores, Description of the measurement equipment and comparison of results with data from other sources [NLE-MP-77028-0] N79-16812 ABRODYNABIC STALLING Bffects of periodic changes in free stream velocity on flows over airfoils near static stall A79-24214 Engineering analysis of dynamic stall A79-24215 Wake induced time-variant aerodynamics including rotor-stator axial spacing effects 179-20218 ABRODYBABICS The role of fluid mechanics in aviation technology [DGLE PAPER 78-218] A79-20477

A79-24217

AIR TRAPPIC CONTROL

Experimental results on boundary layers and detached flows [DGLE PAPES 78-220] A79-20479 Research and development in the area of fluid mechanics and aerodynamics in the Pederal Republic of Germany [DGLE PAPEE 78-223] A79-20481 The importance of experimenting in aerodynamics and fluid mechanics --- on-line wind tunnel-computer integration [DGIB PAPER 78-229] A79-20485 A surface source and vorticity panel method ---for potential flow in arbitrary and wing/body deometries A79-21998 Computational aerodynamics development and outlook /Dryden Lecture in Research for 1979/ [AIAA PAPES 79-0129] A79-23515 new boundary-layer interaction techniques for separated flows [NASA-TE-78690] N79-16802 ABROBIASTICITY Unsteady flows --- subsonic and supersonic aeroelasticity oscillating airfoils and displacement bodies [DGLE PAPER 78-222] A79-20480 A low-frequency aeroelastic element method and its application to the harmonic gust response analysis of a flexible airplane A79-21475 Parameter identification applied to analytic hingeless rotor modeling A79-22475 Aeroelastic response and stability of a coupled rotor/support system with application to large horizontal axis with turbines N79-16346 Characteristics of aeroelastic instabilities in turbomachinery - NASA full scale engine test results [ NASA-TH-790851 N79-17263 ABBONAUTICAL ENGINBEBING The role of fluid mechanics in aviation technology [DGLE PAPES 78-218] 179-20477 Trislander fatigue test progress 179-20885 The use of panel methods with a view to problems in aircraft dynamics [NLR-MP-77009-0] N79-15916 ABRONAUTICS Summary Report of the Icing Committee N79-17425 Summary report of the Visibility Committee N79-17426 Summary report of the Lightning and Static Flectricity Committee N79-17427 Summary of the Aircraft Operations Committee N79-17428 Summary report of the Human Factors Compittee N79-17429 Summary report of the Aircraft Design Committee N79-17430 Summary report of the Weather Services Committee N79-17431 Summary report of the Data Acquisition and Otilization N79-17432 ABROSPACE ENGINEERING Aerospace and military - Progress in space structure research, aircraft landing systems, integrated optics, and digital communications 179-20559 Present and future developments in aerospace materials and structures 179-24081 AEROSPACE INDUSTRY Aerospace usage versus commercial utilization of graphite fiber reinforced epoxy composites 179-20861 **ABROSPACE SYSTEMS** A feasibility study for development of structural aluminum alloys from rapidly solidified powders for aerospace structural applications TAD-A0614281 N79-16958 APTERBODIES Mass injection and jet flow simulation effects on transonic afterbody drag [AD-A061378] N79-17178

AIB CAEGO Large cargo aircraft: A technology assessment, volume 1 [PB-286896/6] N79-15927 Large cargo aircraft: A technology assessment, vólume Ź N79-15928 [PB-286897/4] AIR COOLING The NASA high pressure facility and turbine test rig 179-21296 Gas turbine combustor cooling by augmented backside convection **EASHE PAPER 78-GT-331** A79-22334 AIR DEFENSE Peasibility study of mini-RPV for attack N79-15953 AIR PLOW The status of air motion measurements on NCAR aircraft A79-21973 AIR INTAKES The flow at the inlet and in the throat region of a plane supersonic air intake 179-21020 AIR NAVIGATION An airborne microcomputer for radio navigation A79-23250 En route minimum safe altitude warning /E-MSAW/ A79-23594 Impact of area navigation on controller productivity and ATC system capacity [FAA-BD-78-51] N79-16825 AIR POLLUTION Measurement and analysis of airport emissions A79-23741 Atmospheric dispersion modeling --- for air pollutants A79-23742 Reducing air pollutant emissions at airports by controlling aircraft ground operations x79-23744 Updated model assessment of pollution at major **D.S.** airports A79-23745 The feasibility of controlling turbine engine test cell particulate emissions with a baghouse [AD-A061120] N79-16855 Air Force turbine engine emission survey. States. Volume 1: Test summaries United [AD-A061532] N79-16858 US Air Porce turbine engine emission survey. Volume 3: Engine model summaries [AD-A061483] N79-16859 Neasurement and analysis of airport emission N79-17361 [AD-A061295] Boundary conditions for pollution abatement of fast cook-offs and static tests [ AD-A061093 ] N79-17362 AIR QUALITY Emissions of oxides of nitrogen from aircraft --air quality impact A79-23743 AIR TO AIB REPUBLING In-flight refuelling and the world of the eighties /Second Sir Alan Cobham Memorial Lecture/ A79-20790 A high resolution visual system for the simulation of in-flight refuelling N79-15987 AIR TRAFFIC CONTROL The future - ARTS III --- Automated Radar Terminal Systems for air traffic control A79-22705 Dynamic simulation studies of fuel conservation procedures used in terminal areas A79-23581 ATC operations in first decade of en route automation A79-23582 A look at the near future --- computerized flow control systems for ATC 179-23585 ATC delays - The number one problem in the next decade 179-23586 Integrated ATC development - The next decade: A Safety Board viewpoint A79-23587

NASA plans and programs in support of integrated ATC development 179-23588 DEBD-SC - The new ATC system in the FRG ---Display of Extracted Radar Data-MiniComputer A79-23589 Touch entry device for air traffic control 179-23590 A Modular C3 concept for air traffic control --Command Control Communications A79-23591 Joint aircraft-ground systems automation: Real time data transmission requirements --- for wind bazard warning A79-23592 En route minimum safe altitude warning /E-MSAW/ A79-23594 Evolution of a TRACON --- terminal guidance system for New York area airports A79-23597 Real-time simulation in air traffic control A79-23850 Separation and collision risk in air traffic control A79-23858 Automated VBP Frequency Assignment System (FAS) for FAA air traffic control communications FAD-A0613361 N79-16172 Comparative study of flare control laws ---optimal control of b-737 aircraft approach and landing [NASA-CB-158114] N79-16822 Airborne measurements of ATCRBS fruit [ATC-84] N79-16823 Impact of area navigation on controller productivity and ATC system caracity [FAA-RD-78-51] N79-16825 Terminal area delay and fuel consumption analysis [FAA-BH-78-20] N79-16826 Air traffic control in the year 2000 [FAA-NA-78-4] N79-16827 FAA BCAS concept, appendices A-E [FAA-EM-78-5-3-A] N79-16830 FAA BCAS concept, appendices F-H [FAA-EM-78-5-3-B] N79-16831 Engineering and development program plan: Terminal/tower control N79-16832 [ FAA-BD-14-2A ] ATARS/ATC simulation tests with site-adaptation logic [FAR-NA-78-42] Plan for the reliability and maintainability N79-16879 evaluation of the Discrete Address Beacon System (DAES) engineering laboratory models [FAA-NA-78-31] N79-17253 Air traffic control by distributed management in a MLS environment N79-17499 AIB TRAFFIC CONTROLLEBS (PERSONNEL) Integrated ATC development - The next decade: The controller's viewpoint A79-23583 Impact of area mavigation on controller productivity and ATC system capacity [FAA-RD-78-51] N79-16825 AIR TRANSPORTATION The Sunship --- solar powered airship design A79-22324 Impact of cruise speed on productivity of supersonic transports [AIAA PAPEE 79-0231] Large cargo aircraft: A technology assessment, volume 1 A79-23570 [PB-286896/6] N79-15927 Large cargo allcraft: A technology assessment, volume 2 [PB-286897/4] N79-15928 AIRBORNE EQUIPMENT A new airforne data system for atmospheric research 179-21964 A five channel MSS for aircraft platform 179-22578 Infrared remote sensing on geothermal areas by helicopter A79-22620 U.S. Coast Guard utilization of remote sensing techniques for ocean surveillance 179-22673 Alrborne measurements of ATCRBS fruit FATC-841 N79-16823

SUBJECT INDER

AIRBORNE SURVEILLANCE BADAR Airborne Early Warning Nimrod /Chadwick Memorial Lecture/ A79-20886 AIRBORNE/SPACEBORNE COMPUTERS Design of a flexible aircraft data acquisition system --- for meteorological research 179-21994 An airborne microcomputer for radio navigation A79-23250 Flight test control by means of a microprocessor. A79-24349 Fuel conservative subsonic transport --- control surfaces activated by computers N79-16874 AIRCRAFT ACCIDENT INVESTIGATION The role of metallurgy in aircraft accident investigation and litigation A79-22710 Annual review of aircraft accident data: US general aviation, calendar year 1977 N79-15925 AIRCRAFT ACCIDENTS Aircraft accident reports: Brief format US Civil Aviation issue number 5 - 1976 accidents ₩79-15926 [NTSB-BA-77-3] AIBCRAFT ANTENNAS Navstar aircraft aerial system. Some initial considerations FRAE-TH-RAD-NAV-44 ] N79-16183 AIRCRAFT COMMUNICATION A Modular C3 concept for air traffic control ---Command Control Communications A79-23591 AIRCRAFT COMPARTMENTS Laboratory fire testing of cabin materials used in commercial aircraft 179-24177 AIRCRAFT CONFIGURATIONS Belicopter aerodynamics [DGIR PAPER 78-225] A79-20482 Experimental techniques used to evaluate propulsion system interference effects on the [AIAA PAPER 79-0335] A79-23555 Configuration development study of the X-24C hypersonic research airplane [NASA-CR-145274] N79-15940 Configuration development study of the X-24C hypersonic research airplane, phase 2 [NASA-CR-145074] N79-16839 Configuration development study of the I-24C hypersonic research airplane, phase 3 f NASA-CR-1451031 N79-16840 AIRCEAFT CONSTRUCTION MATERIALS Relative behavior of graphite/epoxy and aluminum in a lightning environment --- aircraft safety considerations A79-20864 Lightning conductive characteristics of graphite composite structures --- for aircraft protection A79-20866 Composite structure applications for commercial aircraft A79-20874 Advanced composite fan frame for the Quiet Clean Short-Haul Experimental Engine /QCSEE/ A79-20879 Thermochemical characterization of some thermally stable thermoplastic and thermoset polymers 179-22774 Structural design, tooling and manufacturing of a composite WP-16 forward fuselage A79-24111 Temperature/humidity criteria for advanced composite structures A79-24131 Repair of directionally solidified airfoil components A79-24134 A helicopter fuselage design concept A79-20102 Laboratory fire testing of cabin materials used in commercial aircraft A79-24177 Applicability of certain plastics in aviation industry from viewpoint of toxicology A79-24195

AI

AT

AIRCEAPT EQUIPBENT

Pressure modeling of vertically burning air	craft
materials [PC78-PT-20]	N79-16932
[RC78-BI-29] A feasibility study for development of stru	
aluminum alloys from rapidly solidified p	
for aerospace structural applications	
[AD-A061428] IBCBAPT COBTBOL	N79-16958
Optoelectronic devices for flight vehicle c systems Russian book	control
F-16 high-alpha flight control characterist	A79-20665
control system concept	
[AIAA PAPER 79-0403]	179-23577
Handling gualities of a simulated STOL arrows natural and computer-generated turbulence	
shear	
Active-control design criteria	N79-15981
	N79-16867
Control-configured combat aircraft	N79-16868
Summary of the Aircraft Operations Committe	e N79-17428
The optimal control frequency response prob	
manual control of manned aircraft sys	tems N79-17476
Acquisition of control information in a win	
-	N79-17519
IBCRAPT DESIGN The role of fluid mechanics in aviation tec	hnology
[DGLR PAFPE 78-218]	A79-20477
Research and development in the area of flu mechanics and aerodynamics in the Federal	
Republic of Germany [DGLE PAPEE 78-223]	<b>179-20481</b>
To the problem of starting and airfoil-shap optimization of the supersonic compressor	
operated of the supersonic compressor	179-20566
Projected aircraft systems development FAAS PAPER 78-1941	120 01070
Towards a realistic structural analysis/des	A79-21278
system computerized aircraft design	-
Computational aerodynamics development and	A79-22946
/Dryden Lecture in Research for 1979/	GULIOOK
[AIAA PAPEB 79-0129]	A79-23515
Computational optimization and wind tunnel transonic wing designs	test oi
transonic wing designs [AIAA PAPER 79-0080]	A79-23526
Advanced weapons carriage concepts through integrated design for aircraft	
[AIAA PAPER 79-0092]	A79-23534
[AIAĂ PAPER 79-0092] Computational transonic design procedure fo	I
three-dimensional wings and wing-body com [AIAA PAPER 79-0344]	A79-23552
Introducing cost effectiveness into the tac	tıcal
airplane design cycle in a cost effective [AIAA PAPER 79-0235]	manner 179-23568
F-16 high-alpha flight control characterist	
control system concept [AIAA PAPPB 79-0403]	A79-23577
Longhorns into service Learjet 28/29	ATJ= 23371
structures and performance capabilities	
A review of methods for obtaining subsonic	179-24183
longitudinal aerodynamic derivatives	
	N79-15910
Remotely rilated vehicles - serodynamics and	· •
Remotely piloted vehicles - aerodynamics an related topics, volume 1	
related topics, volume 1 [VKI-IS-101-VOL-1]	N79-15944
related topics, volume 1 [VKI-IS-101-VOL-1] An RPV design study	
related topics, volume 1 [VKI-IS-101-VOL-1] An RPV design study A study of the effects of aircraft dynamic	N79-15946
related topics, volume 1 [VKI-IS-101-VOL-1] An RPV design study A study of the effects of aircraft dynamic characteristics on structural loads crite	N79-15946 ria
related topics, volume 1 [VKI-IS-101-VOL-1] An RPV design study A study of the effects of aircraft dynamic	N79-15946
related topics, volume 1 [VKI-IS-101-VOL-1] An RPV design study A study of the effects of aircraft dynamic characteristics on structural loads crite [STI-TR-1099-1] Active controls in aircraft design [AGARD-AG-234]	N79-15946 ria N79-16838 N79-16864
related topics, volume 1 [VRI-IS-101-VOL-1] An RPV design study A study of the effects of aircraft dynamic characteristics on structural loads crite [STI-TR-1099-1] Active controls in aircraft design	N79-15946 ria N79-16838 N79-16864
related topics, volume 1 [VKI-IS-101-VOL-1] An RPV design study A study of the effects of aircraft dynamic characteristics on structural loads crite [STI-TR-1099-1] Active controls in aircraft design [AGARD-AG-234] Active controls in aircraft design. Frecut summary	N79-15946 ria N79-16838 N79-16864 ive N79-16865
related topics, volume 1 [VKI-IS-101-VOL-1] An BPV design study A study of the effects of aircraft dynamic characteristics on structural loads crite [STI-TR-1099-1] Active controls in aircraft design [AGARD-AG-234] Active controls in aircraft design. Execut summary Control configured vehicle design philosoph	N79-15946 ria N79-16838 N79-16864 ive N79-16865
related topics, volume 1 [VKI-IS-101-VOL-1] An RPV design study A study of the effects of aircraft dynamic characteristics on structural loads crite [STI-TR-1099-1] Active controls in aircraft design [AGARD-AG-234] Active controls in aircraft design. Frecut summary Control configured vehicle design philosoph Active-control design criteria	N79-15946 ria N79-16838 N79-16864 ive N79-16865 Y
related topics, volume 1 [VKI-IS-101-VOL-1] An BPV design study A study of the effects of aircraft dynamic characteristics on structural loads crite [STI-TR-1099-1] Active controls in aircraft design [AGARD-AG-234] Active controls in aircraft design. Frecut summary Control configured vehicle design philosoph Active-control design criteria Control-configured combat aircraft	N 79-15946 ria N79-16838 N79-16864 ive N79-16865 Y79-16866 N79-16866
related topics, volume 1 [VKI-IS-101-VOL-1] An BPV design study A study of the effects of aircraft dynamic characteristics on structural loads crite [STI-TR-1099-1] Active controls in aircraft design [AGRD-AG-234] Active controls in aircraft design. Precut summary Control configured vehicle design philosoph Active-control design criteria Control-configured combat aircraft F-16 multi-national fighter	N79-15946 F1a N79-16838 N79-16864 ive N79-16865 J N79-16866

F-8 active control N79-16870 Highly maneuverable aircraft technology -remotely piloted research vehicle 879-16871 Active controls for civil transports N79-16873 Suntan N79-17001 Summary report of the Turbulence Committee N79-17424 Summary report of the Aircraft Design Committee N79-17430 AIRCEAPT ENGINES Auxiliary gas turbine engines for aircraft --Bussian book 179-20672 Advanced composite fan frame for the Quiet Clean Short-Haul Experimental Engine /QCSEE/ A79-20879 Propulsion integration of a supersonic cruise strike-fighter [AIAA PAPEB 79-0100] A79-23531 Experimental techniques used to evaluate propulsion system interference effects on the Cruise configuration of the Boeing C-14 [AIAA PAPER 79-0335] A79-23555 Estimation of reliability from multiple independent grouped censored samples with failure times known A79-23643 Discrete time slice simulation of replacement requirements --- for aircraft engines A79-23796 Suction fuel supply systems for turbine powered general aviation aircraft A79-24304 The rotary combustion engine: A candidate for general aviation --- conferences [NASA-CP-2067] N79-15961 Overview of NASA general aviation program N79-15962 General aviation energy-conservation research programs N79-15963 Development status of rotary engine at Toyo Kogyo --- for general aviation aircraft N79-15964 Dpdate of development on the new Audi NSU rotary engine generation --- for application to aircraft engines N79-15965 Review of the Rhein-Flugzeughau Wankel powered aircraft program --- ducted fan engines N79-15966 Rotary engine developments at Curtiss-Wright over the past 20 years and review of general aviation engine potential --- with direct chamber injection N79-15967 Engine requirements for future general aviation aircraft N79-15968 Operating and performance characteristics of a duct burning turbofan engine with variable area turbines [ AD-A061026 ] N79-16857 Air Porce turbine engine emission survey. United States. Volume 1: Test summaries [AD-A061532] N79-16858 Air Porce turbine engine emission survey. ns Volume 3: Engine model summaries [AD-A061483] N79-16859 Propulsion-flight control integration technology N79-16872 An investigation into voltage modulation in aircraft V.S.C.F. systems N79-17158 Aircraft engine sump fire mitigation, phase 2 [NASA-CR-135379] N7 N79-17219 ATRCRAPT ROUTPERNT System considerations for airborne, high power superconducting generators 179-20508 Aircraft drocwindsonde system 179-21466 A modular approach to airborne research instrumentation A79-21963

SUBJECT INDEX

Design of a flexible aircraft data acquisition system --- for meteorological research 179-21994 Omega and VIF aircraft installations [RAE-TM-RAD-NAV-66] N79-15930 Conspicuity assessment of selected propeller and tail roter paint schemes [PAA-MM-78-29] N79-168 A study of the effect of different cam designs on Mark 7 Hod 1 arresting gear performance [AD-A061486] N79-168 Polyurethane foams for aircraft shock mounts. 1: N79-16813 N79-16882 Polyether based foams [AD-A061482] N79-16989 Operational aspects of remote sensing from aircraft [NLR-MP-77036-0] N79-1730 N79-17304 AIRCBAFT FUBL SYSTEMS material and process control - Aircraft integral fuel tanks A79-24122 Adhesive sealing - A fuel leak deterrent --- for aircraft tanks A79-24123 Development and flight test evaluation of fuel tank sealants for Bach 3+ aircraft A79-24124 Dynamic laboratory evaluation of integral fuel-tank sealants A79-24125 Test of crash-resistant fuel system for general aviation aircraft [FAA-RD-78-122] Static electricity bazards in aircraft fuel systems N79-17012 [FAA-RD-78-122] ATRCRAFT FURLS The potential of liguid hydrogen as a military aircraft fuel A79-20773 Alternative hydrocarbon fuels: Combustion and chemical kinetics --- synthetic aircraft fuels [AD-A06 1050] N79-17011 ATECRAPT GUITEANCE Development of a digital guidance and control law for steep approach automatic landings using modern control techniques [NASA-CR-3074] AIRCBAFT HAZARDS N79-16824 Smoke hazards from aircraft materials A79-20856 Laboratory fire testing of cabin materials used in commercial aircraft A79-24177 An evaluation of the bird/aircraft strike hazard at Dover Air Force Base, Delaware [AD-A061297] N79-16819 An evaluation of the bird/aircraft strike hazard (BASH) at area C-62, Fglin AFB, FL [AD-A061371] N79-16820 Lightning hazards to aircraft N79-17420 AIRCEAFT HYDBAULIC SYSTEMS Engineering studies of aircraft hydraulic drives --- Russian book A79-20671 AIRCRAFT INSTRUMENTS Microprocessor control of aircraft DMP . A79-21965 Sodar and aircraft measurements of turbulence parameters within cooling tower plumes 179-21967 Simultaneous measurements of turbulence in the lower atmosphere using sodar and aircraft A79-21968 Pailure modes and redundancy analysis for the Multifunction Inertial Reference Assembly (MIRA) [AD-A061449] N79-16834 AIRCEAPT LANDING Simulating the visual approach and landing N79-15975 Environmental reguirements for simulated helicopter/VIOL operations from small ships and carriers N79-15978 Visibility modelling for a landing simulator with special reference to low visibility N79-15982 A method to determine the delays of landing aircraft with respect to runway capacity [NIR-MP-77016-0]

AIRCRAFT LAUBCHING DEVICES Launch and Recovery --- technology assessment N79-15951 AIRCRAFT MAINTENANCE Phosphoric acid non-tank anodize /PANIA/ process for repair bonding --- of aluminum aircraft surfaces A79-20815 The logistics of life cycle cost --- in operations and support systems for fighter aircraft A79-23628 Reliability and maintainability growth of a modern, high performance aircraft, the F-14A A79-23629 Discrete time slice simulation of replacement requirements --- for aircraft engines A79-23796 Repair of directionally solidified airfoil components A79-24134 Turbine airfoil repair A79-24144 AIRCRAFT MANEUVERS Highly maneuwerable aircraft technology ---remotely piloted research vehicle N79-16871 AIRCRAFT BODELS Pluctuating loads measured on an over-the-wing supersonic jet model [NASA-TP-1366] N79-N79-16641 AIRCRAFT NOISE Theoretical modeling of high-speed helicopter impulsive noise A79-22474 General aviation interior noise study N79-16640 Blown flap noise prediction [NASA-CR-158978] N79-16648 Measurements of acoustic sources in motion [NASA-TM-78819] N79-16649 Analysis of noise in US army aircraft [AD-A061351] N79-16844 AIRCRAFT PARTS Some engineering property comparisons for 7050 and AZ 74.61 die forgings A79-23895 Failure analysis of aerospace components A79-24235 Stress-peen straightening of complex machined aircraft parts A79-24254 AIRCRAFT PERFORMANCE Availability and use of weather data --- in general aviation A79-22711 Effect of lip and centerbody geometry on aerodynamic performance of inlets for tilting-nacelle VTOI aircraft [AINA PAPER 79-0381] A79-23509 Impact of cruise speed on productivity of supersonic transports [AIAA PAPER 79-0231] Longhorns into service --- Learjet 28/29 A79-23570 structures and performance capabilities A79-24183 Longitudinal motion of an aircraft in unsteady flow A79-24194 The development and implementation of algorithms for an A-7E performance calculator [AD-A061344] N79-16841 AIRCENFT PRODUCTION Reliability based quality /RBQ/ technique for evaluating the degradation of reliability during manufacturing --- for army belicopter systems and components A79-23631 CP-140 aircraft reliability program - A 'tailored' management approach A79-23632 Composite wing/fuselage integral concept x79-24078 Advanced composite cover to substructure attachment technology --- for aircraft wing skin A79-24079 Superplastic forming/diffusion bonding technology in the USAF/McDonnell BLATS program --- Built-up Low-cost Advanced Titanium Structures for F-15 A79-24082

N79-16835

e PABST program - A validation of Source, primary structure --- Primary Adhesively Bonded Structure Technology for aluminum aircraft parts A79-24083 The PABST program - A validation of bonding Cast aluminum structures technology --- for large primary aircraft A79-24084 Tooling and assembly procedures, serviceability program elements --- for aircraft composite structures 179-24090 ATRCRAFT RELIABILITY An analysis of the new construction regulations for military and civil aircraft construction with respect to the demonstration of serviceability [DGLB PAPEE 78-193] A79-20494 Reliability and maintainability growth of a modern, high performance aircraft, the F-14A A79-23629 Reliability based guality /RBQ/ technique for evaluating the degradation of reliability during manufacturing --- for army helicopter systems and components A79-23631 CP-140 aircraft reliability program - A 'tailored' management approach ¥79-23632 AIRCRAFT SAFFTY Separation and collision risk in air traffic control 179-23858 A study of aircraft towing as proposed for Boston-Logan International Airport --- airfield surface movements [FAA-AEQ-77-5] N79-16881 Static electricity bazards in aircraft fuel systems [AD-A061450] N79-17 Improvement of overload capability of air carrier N79-17012 aircraft tires [FAA-RD-78-133] N79-17229 AIRCRAFT STABILITY The estimation of lateral-directional aerodynamic derivatives at subsonic speeds 179-15909 Transonic/supersonic longitudinal aerodynamic derivatives --- prediction methods in aircraft design N79-15911 Lateral-longitudinal cross-coupling effects --- on aircraft stability N79-15912 Transonic/supersonic lateral aerodynamic derivatives -- stability and control estimates for aircraft design N79-15913 Aerodynamic inputs for problems in aircraft dynamics, volume 2 [VKI-LS-99-VOL-2] N79-15914 The use of panel methods with a wiew to problems in aircraft dynamics [NLR-MP-77009-U] N79-1 N79-15916 The response of aircraft to discrete ramp gusts [RAP-TR-77165] N79-N79-15971 AIRCRAPT STRUCTURES Composite components under impact load and effects of defects on the loading capacity [DGIR PAPER 78-190] An analysis of the new construction regulations for military and civil aircraft construction with respect to the demonstration of A79-20491 serviceability [DGIR PAPER 78-193] A79-20494 Analytical life estimation for helicopter components [DGLR PAPER 78-195] A79-20495 Estimation of the useful life of the lower chord of the girder of the PC-7 'Turbo-Trainer' (DGLR PAPER 78-198) The role of metallurgy in aircraft accident investigation and litigation 179-20498 179-22710 Vibration and flutter investigations of aircraft with special nonlinear structural properties 179-24073 The effects of lightning and nuclear electromagnetic pulse on the composite aircraft A79-24077 Composite wing/fuselage integral concept A79-24078

Advanced composite cover to substructure attachment technology --- for aircraft wing skin 179-20079 Present and future developments in aerospace materials and structures A79-24081 Superplastic forming/diffusion bonding technology in the USAF/NcDonnell BLATS program --- Built-up Low-cost Advanced Titanium Structures for F-15 The PABST program - A validation of bonding primary structure --- Primary Adhesively Bonded Structure Technology for aluminum aircraft parts A79-24083 Cast aluminum structures technology --- for large primary aircraft A79-20080 Lowercost structure by substituting AF1410 steel for titanium --- in airframes \$79-20085 The ccmparative evaluation of prebond surface treatments for titanium --- military aircraft structures A79-24086 Noisture/temperature effects upon mean strength of composite-to-metal adhesively bonded joint elements --- for F-16 aircraft 179-24087 Tooling and assembly procedures, serviceability program elements --- for aircraft composite structures A79-24090 Radome design/fabrication criteria for supersonic EW allcraft --- BF-111 179-24091 Experience with net-shape processes for titanium alloys A79-24100 Oxide morphologies on aluminum prepared for adhesive bonded arrcraft structures A79-24106 A study of the effects of aircraft dynamic characteristics on structural loads criteria [STI-TR-1099-1] N79 N79-16838 Assessment of state-of-the-art of in-service inspection methods for graphite epoxy composite structures on commercial transport aircraft [ NASA-CR-158969 ] N79-17252 AIRCEAPT SURVIVABILITY The effects of lightning and nuclear electromagnetic pulse on the composite aircraft A79-24077 General aviation airplane structural crashworthiness programmers manual [FAA-RD-78-120] N79-16814 AIRCRAFT TIRES Improvement of overload capability of air carrier aircraft tires N79-17229 AIRFIBLD SURFACE HOVENBRTS Reducing air pollutant emissions at airports by controlling aircraft ground operations 179-23744 A study of aircraft towing as proposed for Boston-Logan International Airport --- airfield surface movements [ PAA-ABQ-77-5 ] N79-16881 AIRPOIL PROPILES To the problem of starting and airfoil-shape optimization of the supersonic compressor cascade A79-20566 Experimental verification of annular wing theory A79-20661 Determination of the wave drag of an airfoil in a transonic flow by shear interferometry 179-21017 Engineering analysis of dynamic stall A79-24215 Numerical predictions of the unsteady lift development on airfoils in a viscous fluid A79-24216 AIBPOILS Unsteady flows --- subsonic and supersonic aeroelasticity oscillating airfoils and displacement bodies A79-20480 [DGIB PAPER 78-222] Repair of directionally solidified airfoil components A79-24134

#### AIRPRAME MATEBIALS

Turbine airfoil repair A79-24144 Effects of periodic changes in free stream velocity on flows over airfoils near static stall A79-24214 Heat transfer investigation of laminated turbine airfolls A79-24291 Calculation of the planar supercritical flow over a NASA supercritical profile [ NASA-CR-111888 ] N79-15904 The influence of sweep on the aerodynamic loading of an oscillating NACA0012 airfoil. Volume 2: Data report [NASA-CE-145350] N79-16801 Structural analysis of bollow blades: Jorsional stress analysis of hollow fan blades for arcraft jet engines [NAI-TR-533] N79-17261 AIRPRANE MATERIALS Present and future developments in aerospace materials and structures A79-24081 Cast aluminum structures technology --- for large primary alreraft 179-24084 Lowercost structure by substituting AF1410 steel for titanium --- in airframes A79-24085 Structural design, tooling and manufacturing of a composite YF-16 forward fuselage N79-24111 A helicopter fuselage design concept A79-24142 Thermomechanical treatment of aluminum alloys -airframe materials [NIR-MP-77031-0] N79-16967 A second series of exploratory acoustic fatigue tests using a shaker [NLR-TR-78002-U] N79-17270 AIRFRAMES Preliminary flight and wind tunnel comparisons of the inlet/airframe interaction of the F-15 airplane [AIAA PAPES 79-0102] A79-23513 Interactional aerodynamics of the single rotor helicopter configuration. Volume 2-A: Harmonic analyses of airframe surface pressure data, runs 7-14, forward section [AD-A061359] N79-16807 Interactional aerodynamics of the single rotor helicopter configuration. Volume 2-C: Harmonic analysis of airframe surface pressure data, runs 7-14, aft section [AD-A061360] N79-16808 Interactional aerodynamics of the single rotor helicopter configuration. Volume 2-D: Harmo Harmonic analyses of airframe surface pressure data, runs 15-22, forward section [AD-A061079] N79-16809 Interactional aerodynamics of the single rotor helicopter configuration. Volume 2-F: Harmonic analyses of airframe surface pressure data, runs 15-22, aft section [AD-A061080] N79-16810 Interactional aerodynamics of the single rotor helicopter configuration. Volume 2-G: Harmonic analyses of airframe surface pressure data, runs 23-33, forward section [AD-A061361] N79-16811 The prediction of lightning-induced voltages on metallic and composite aircraft N79-17422 AIRLINE OPERATIONS. Impact of cruise speed on productivity of supersonic transforts [AIAA FAPER 79-0231] A79-23570 Dynamic simulation studies of fuel conservation procedures used in terminal areas 179-23581 A look at the near future --- computerized flow control systems for AIC A79-23585 ATC delays - The number one problem in the next decade A79-23586

SUBJECT INDEX

AIRPLANE PRODUCTION COSTS Introducing cost effectiveness into the tactical airplane design cycle in a cost effective manner [AINA PAPER 79-0235] A79-235 A79-23568 Composite wing/fuselage integral concept A79-24078 AIRPORT LIGHTS Approach light aiming criteria [NAEC-911] N79-16880 AIRPORT PLANNING The Dulles Airport pressure-sensor array for gust-front detection - System design and preliminary results A79-21919 AV-AWOS and AUTOB - An update --- Aviation Automated Weather Observation System and AUTomated OBservation systems A79-21920 Measurement and analysis of airport emissions A79-23781 Updated model assessment of pollution at major U.S. airports A79-23745 ATRPORT TOWRRS Engineering and development program plan. Terminal/tower control [ PAA-ED-14-2A ] N79-16832 ATRPORTS Evolution of a TRACON --- terminal guidance system for New York area airports A79-23597 Reducing air pollutant emissions at airports by controlling aircraft ground operations A79-23744 Terminal area delay and fuel consumption analysis [FAA-EM-78-20] N79-Evaluation of threshold and prethreshold lights N79-16826 for medium intensity approach lighting systems [FAA-NA-78-44] N79-16878 A study of aircraft towing as proposed for Boston-Logan International Airport --- airfield surface movements [ FAA-AEQ-77-5 ] 879-16881 Echo interpretation of severe storms on airport surveillance radars [AD-A061085] N79-17123 Heasurement and analysis of airport emission [AD-A061295] N N79-17361 AIRSHIPS The Sunship --- solar powered airship design 179-22324 ALGORITHES The development and implementation of algorithms for an A-7E performance calculator [AD-A061344] N79-16841 ALTERNATING CURBENT An investigation into voltage modulation in aircraft V.S.C.P. systems N79-17158 ALUMINUM Phosphoric acid non-tank anodize /PANIA/ process for repair bonding --- of aluminum aircraft surfaces A79-20815 Relative behavior of graphite/epoxy and aluminum in a lightning environment --- aircraft safety considerations The PABST program - A validation of bonding primary structure --- Primary Adhesively Bonded Structure Technology for aluminum aircraft parts A79-24083 Cast aluminum structures technology --- for large primary aircraft A79-24084 A cyclic load test for environmental durability evaluation of bonded honeycomb structure --aircraft Al panels 179-24089 ALUMINUM ALLOYS Some engineering property comparisons for 7050 and AZ 74.61 die forgings A79-23895 An automated system for phosphoric acid anodizing of aluminum alloys A79-24107 Stress-peen straightening of complex machined aircraft parts A79-24254

ATTACK AIBCBAPT

A feasibility study for development of st	ructural
aluminum alloys from rapidly solidified	powders
for aerospace structural applications	
[AD-A061428] Heat treatment studies of aluminum alloy	N79-16958
of the AZ 74.61 type. Fatigue crack pr	opagation
performance under maneuver spectrum loa	
[NLR-TR-76074-0]	N79-16965
Residual strength of the aluminum alloy 7	475-176
at low temperatures [NRL-TR-76103-0]	n70-16066
Thermomechanical treatment of aluminum al	N79-16966
airframe materials	10/0
[NIR-NP-77031-9]	N79-16967
Some engineering property comparisons for	7050 and
AZ 74.61 die forgings [NLR-MP-77040-0]	N79-16968
Influence of corrosion damage on fatigue	
initiation	
[NLR-TR-75080-0]	N79-17269
ALUBIBUH OXIDES	
Oxide porphologies on aluminum prepared f adhesive bonded aircraft structures	OL
	A79-24106
ABPLITUDE BODULATION	
An investigation into voltage modulation	10
aircraft V.S.C.P. systems	
ANSHONETERS	N79-17158
Response and other characteristics of a f	lat
bladed, dual Fitch propeller anemometer	
	A79-21914
ANGLE OF ATTACK	
Aerodynamics of slender bodies at high an attack	gles of
action	A79-22393
Computation of supersonic viscous flows o	
ogive-cylinders at angle of attack	_
[AIAA PAFPE 79-0131]	A79-23517
F-16 high-alpha flight control characteri control system concept	stics and
[AIAN FAPER 79-0403]	A79-23577
Aerodynamics and heat transfer of transon	
turbine blades at off-design angles of	
	A79-24295
Nonedense electronichion of lick and	
Aerodynamic characteristics at high angle	s of attack
Aerodynamic characteristics at high angle ANNULAR FLOW	
	s of attack / N79-15917 theory
ANNULAR FLOW Experimental verification of annular wing	s of attack ′ N79 <del>-</del> 15917
ANNULAR FLOW Experimental verification of annular wing ANODIZING	s of attack ' N79-15917 theory A79-20661
ANNULAR FLOW Experimental verification of annular wing ANODIZING Phosphoric acid bon-tank anodize /PANTA/	s of attack ' N79-15917 theory A79-20661 process
ANNULAR FLOW Experimental verification of annular wing ANODIZING	s of attack ' N79-15917 theory A79-20661 process
ANNULAR FLOW Experimental verification of annular wing ANODIZING Phosphoric acid non-tank anodize /PANTA/ for repair bonding of aluminum airc surfaces	s of attack / N79-15917 theory A79-20661 process raft A79-20815
ANNULAR FLOW Experimental verification of annular wing ANODIZING Phosphoric acid non-tank anodize /PANTA/ for repair bonding of aluminum airc surfaces An automated system for phosphoric acid a	s of attack / N79-15917 theory A79-20661 process raft A79-20815
ANNULAR FLOW Experimental verification of annular wing ANODIZING Phosphoric acid non-tank anodize /PANTA/ for repair bonding of aluminum airc surfaces	s of attack / N79-15917 theory A79-20661 process raft A79-20815 modizing
ANNULAR FLOW Experimental verification of annular wing ANODIZING Phosphoric acid non-tank anodize /PANTA/ for repair bonding of aluminum airc surfaces An automated system for phosphoric acid a	s of attack / N79-15917 theory A79-20661 process raft A79-20815
ANNULAR FLOW Experimental verification of annular wing ANODIZING Phosphoric acid non-tank anodize /PANTA/ for repair bonding of aluminum airc surfaces An automated system for phosphoric acid a of aluminum alloys	s of attack / N79-15917 theory A79-20661 process raft A79-20815 modi21ng A79-24107
ANNULAR FLOW Experimental verification of annular wing ANODIZING Phosphoric acid non-tank anodize /PANTA/ for repair bonding of aluminum airc surfaces An automated system for phosphoric acid a of aluminum alloys ANTENNA DESIGN Design of VBF and OHP communications air/ antennas	s of attack / N79-15917 theory A79-20661 process raft A79-20815 modl21mg A79-24107 ground
ANNULAR FLOW Experimental verification of annular wing ANODIZING Phosphoric acid non-tank anodize /PANTA/ for repair bonding of aluminum airc surfaces An automated system for phosphoric acid a of aluminum alloys ANTRENA DESIGE Design of WHF and UHP communications air/ antennas [PA-ED-79-7]	s of attack / N79-15917 theory A79-20661 process raft A79-20815 modi21ng A79-24107
ANNULAR FLOW Experimental verification of annular wing ANODIZING Phosphoric acid non-tank anodize /PANTA/ for repair bonding of aluminum airc surfaces An automated system for phosphoric acid a of aluminum alloys ANTENNA DESIGN Design of VHF and UHP communications air/ antennas (PAA-ED-79-7) ANTENNA RADIATION PATTERNS	s of attack / N79-15917 theory A79-20661 process raft A79-20815 modizing A79-24107 ground N79-17078
ANNULAR FLOW Experimental verification of annular wing ANODIZING Phosphoric acid non-tank anodize /PANTA/ for repair bonding of aluminum airc surfaces An automated system for phosphoric acid a of aluminum alloys ANTRENA DESIGE Design of WHF and UHP communications air/ antennas [PA-ED-79-7]	s of attack / N79-15917 theory A79-20661 process raft A79-20815 modl21mg A79-24107 ground N79-17078 ic of
ANNULAR FLOW Experimental verification of annular wing ANODIZING Phosphoric acid non-tank anodize /PANTA/ for repair bonding of aluminum airc: surfaces An automated system for phosphoric acid a of aluminum alloys ANTENNA DESIGN Design of VHF and UHP communications air/ antennas (PAA-RD-79-7) ANTERNA RADIATION PATTERNS Computation of the radiation characterist antennas on complicated structures in t frequency case. Principle of the geome	s of attack / N79-15917 theory A79-20661 process raft A79-20815 modizing A79-24107 ground N79-17078 ic of be high
ANNULAR FLOW Experimental verification of annular wing ANODIZING Phosphoric acid non-tank anodize /PANTA/ for repair bonding of aluminum airc surfaces An automated system for phosphoric acid a of aluminum alloys ANTENNA DESIGN Design of VHF and OHP communications air/ antennas (PAA-RD-79-7] ANTENNA RADIATION PATTERNS Computation of the radiation characterist antennas on complicated structures in t frequency case. Principle of the geome theory of diffraction	s of attack / N79-15917 theory A79-20661 process raft A79-20815 modl21ng A79-24107 ground N79-17078 ic of be high trical
ANNULAR FLOW Experimental verification of annular wing ANODIZING Phosphoric acid non-tank anodize /PANTA/ for repair bonding of aluminum airc surfaces An automated system for phosphoric acid a of aluminum alloys ANTERNA DESIGE Design of VHF and UHF communications air/ antennas (PAA-RD-79-7) ANTERNA BADIATION PATTERNS Computation of the radiation characterist antennas on cCmplicated structures in t frequency case. Principle of the geome theory of diffraction [DYUR-FB-78-02]	s of attack / N79-15917 theory A79-20661 process raft A79-20815 modizing A79-24107 ground N79-17078 ic of be high
ANNULAR FLOW Experimental verification of annular wing ANODIZING Phosphoric acid non-tank anodize /PANTA/ for repair bonding of aluminum airc: surfaces An automated system for phosphoric acid a of aluminum alloys ANTERNA DESIGN Design of VHF and UHP communications air/ antennas (PAA-RD-79-7) ANTERNA BADIATION PATTERNS Computation of the radiation characterist antennas on cCmplicated structures in t frequency case. Principle of the geome theory of diffraction [DYVLR-FE-78-02] ANTISUMHARING VARFARE AIRCEAPT	s of attack / N79-15917 theory A79-20661 process raft A79-20815 modizing A79-24107 ground N79-17078 ic of he high trical N79-16184
ANNULAR FLOW Experimental verification of annular wing ANODIZING Phosphoric acid non-tank anodize /PANTA/ for repair bonding of aluminum airc surfaces An automated system for phosphoric acid a of aluminum alloys ANTERNA DESIGE Design of VHF and UHF communications air/ antennas (PAA-RD-79-7) ANTERNA BADIATION PATTERNS Computation of the radiation characterist antennas on cCmplicated structures in t frequency case. Principle of the geome theory of diffraction [DYUR-FB-78-02]	s of attack / N79-15917 theory A79-20661 process raft A79-20815 modl21mg A79-24107 ground N79-17078 ic of he high trical N79-16184 tailored '
ANNULAR FLOW Experimental verification of annular wing ANODIZING Phosphoric acid non-tank anodize /PANTA/ for repair bonding of aluminum airc: surfaces An automated system for phosphoric acid a of aluminum alloys ANTENNA DESIGN Design of VHF and UHP communications air/ antennas (PAA-RD-79-7) ANTENNA BADIATION PATTERNS Computation of the radiation characterist antennas on cCmplicated structures in t frequency case. Principle of the geome theory of diffraction [DYVIE-FE-78-02] ANTISUMANINE VARYARE AIRCEAPT CP-140 aircraft reliability program - A * management approach	s of attack / N79-15917 theory A79-20661 process raft A79-20815 modizing A79-24107 ground N79-17078 ic of he high trical N79-16184
ANNULAR FLOW Experimental verification of annular wing ANODIZING Phosphoric acid non-tank anodize /PANTA/ for repair bonding of aluminum airc: surfaces An automated system for phosphoric acid a of aluminum alloys ANTERNA DESIGN Design of VHF and OHP communications air/ antennas (PAA-RD-79-7] ANTERNA BADIATION PATTERNS Computation of the radiation characterist antennas on complicated structures in t frequency case. Principle of the geome theory of diffraction (DPVIE-FE-78-02] ANTISUBMABING WARPARE AIBCRAFT CP-140 aircraft reliability program - A ' management approach	s of attack / N79-15917 theory A79-20661 process raft A79-20815 modl21ng A79-24107 ground N79-17078 ic of he high trical N79-16184 tailored ' 179-23632
<ul> <li>ANNULAR FLOW Experimental verification of annular wing</li> <li>ANODIZING Phosphoric acid non-tank anodize /PANTA/ for repair bonding of aluminum airc surfaces</li> <li>An automated system for phosphoric acid a of aluminum alloys</li> <li>ANTERNA DESIGN Design of VHF and UHP communications air/ antennas (PAA-RD-79-7)</li> <li>ANTERNA RADIATION PATTERNS Computation of the radiation characterist antennas on cCmplicated structures in t frequency case. Principle of the geome theory of diffraction [DYUE-PE-78-02]</li> <li>ANTISUBMABLEN WARPARE AIRCRAFT CP-140 aircraft reliability program - A ' management approach</li> <li>APPEOACH COBTEOL Comparative study of flare control laws -</li> </ul>	s of attack / N79-15917 theory A79-20661 process raft A79-20815 modizing A79-24107 ground N79-17078 ic of be high trical N79-16184 tailored ' 179-23632
ANNULAR FLOW Experimental verification of annular wing ANODIZING Phosphoric acid non-tank anodize /PANTA/ for repair bonding of aluminum airc: surfaces An automated system for phosphoric acid a of aluminum alloys ANTERNA DESIGN Design of VHF and OHP communications air/ antennas (PAA-RD-79-7] ANTERNA BADIATION PATTERNS Computation of the radiation characterist antennas on complicated structures in t frequency case. Principle of the geome theory of diffraction (DPVIE-FE-78-02] ANTISUBMABING WARPARE AIBCRAFT CP-140 aircraft reliability program - A ' management approach	s of attack / N79-15917 theory A79-20661 process raft A79-20815 modizing A79-24107 ground N79-17078 ic of be high trical N79-16184 tailored ' 179-23632
<pre>ANNULAR FLOW Experimental verification of annular ving ANODIZING Phosphoric acid non-tank anodize /PANTA/ for repair bonding of aluminum airc surfaces An automated system for phosphoric acid a of aluminum alloys ANTERNA DESIGN Design of VHF and UHP communications air/ antennas (PAA-RD-79-7) ANTERNA RADIATION PATTERNS Computation of the radiation characterist antennas on complicated structures in t frequency case. Principle of the geome theory of diffraction [DPVLR-PB-78-02] ANTISUBMARINE WARFARE AIRCRAFT CP-140 aircraft reliability program - A * management approach APPROACH CONTROL Comparative study of flare control laws - optimal control of b-737 aircraft appro- landing [NASA-CE-158114]</pre>	s of attack / N79-15917 theory A79-20661 process raft A79-20815 modizing A79-24107 ground N79-17078 ic of be high trical N79-16184 tailored ' 179-23632
<pre>ANNULAR FLOW Experimental verification of annular ving MNODIZING Phosphoric acid non-tank anodize /PANTA/ for repair bonding of aluminum airc: surfaces An automated system for phosphoric acid a of aluminum alloys ANTENNA DESIGN Design of VHF and UHP communications air/ antennas (PAA-RD-79-7) ANTENNA BADIATION PATTERNS Computation of the radiation characterist antennas on cCmplicated structures in t frequency case. Principle of the geome theory of diffraction [DYVIR-PE-78-02] ANTISUMARNIME WARFARE AIRCRAFT CP-140 aircraft reliability program - A * management approach APPROACH CONTBOL Comparative study of flare control laws - optimal control of b-737 aircraft appro landing [NASA-CE-158114] APPROACH INDICATORS</pre>	s of attack / N79-15917 theory A79-20661 process raft A79-20815 modl21ng A79-24107 ground N79-17078 ic of be high trical N79-16184 tailored ' 179-23632  acb and
<pre>ANNULAR FLOW Experimental verification of annular ving MNODIZING Phosphoric acid non-tank anodize /PANTA/ for repair bonding of aluminum airc: surfaces An automated system for phosphoric acid a of aluminum alloys MNTENNA DESIGN Design of VHF and OHP communications air/ antennas (PAA-RD-79-7] ANTENNA BADIATION PATTERNS Computation of the radiation characterist antennas on complicated structures in t frequency case. Principle of the geome theory of diffraction (DPVIE-FB-78-02] ANTISUBMABINE WARPARE AIBCRAFT CP-140 aircraft reliability program - A ' management approach APPROACH CONTROL Comparative study of flare control laws - optimal control of b-737 aircraft appro- landing (NASA-CE-158114) APPROACH INDICATORS AFPTOACH LIGHT AND AND AND AND AND AND AND AND AND AND</pre>	s of attack / N79-15917 theory A79-20661 process raft A79-20815 modizing A79-24107 ground N79-17078 ic of be high trical N79-16184 tailored ' 179-23632  acb and N79-16822
<pre>ANNULAR FLOW Experimental verification of annular ving ANODIZING Phosphoric acid non-tank anodize /PANTA/ for repair bonding of aluminum airc surfaces An automated system for phosphoric acid a of aluminum alloys ANTERNA DESIGN Design of VHF and UHP communications air/ antennas (PAA-RD-79-7) ANTERNA RADIATION PATTERNS Computation of the radiation characterist antennas on complicated structures in t frequency case. Principle of the geome theory of diffraction [DPVLR-PB-78-02] ANTISUBHARINE WARFARE AIRCRAFT CP-140 aircraft reliability program - A * management approach APPROACH CONTROL Comparative study of flare control laws - optimal control of b-737 aircraft appro landing [NASA-CE-150114] APPROACH INDICATORS Approach light aiming criteria [NAEC-911]</pre>	s of attack / N79-15917 theory A79-20661 process raft A79-20815 modl21ng A79-24107 ground N79-17078 ic of be high trical N79-16184 tailored ' 179-23632  acb and
<pre>ANNULAR FLOW Experimental verification of annular ving ANODIZING Phosphoric acid non-tank anodize /PANTA/ for repair bonding of aluminum airc: surfaces An automated system for phosphoric acid a of aluminum alloys ANTERNA DESIGN Design of VHF and UHP communications air/ antennas (PAA-RD-79-7) ANTERNA RADIATION PATTERNS Computation of the radiation characterist antennas on complicated structures in t frequency case. Principle of the geome theory of diffraction (DPVLE-PE-78-02) ANTISUBMARINE WARPARE AIRCRAFT CP-140 aircraft reliability program - A * management approach APPBOACH CONTROL Comparative study of flare control laws - optimal control of b-737 aircraft appro landing (NASA-CE-158114) APPROACH INDICATORS Approach light aiming criteria (NAEC-911) ARTE MAYIGATION</pre>	s of attack / N79-15917 theory A79-20661 process raft A79-20815 modizing A79-24107 ground N79-17078 ic of be high trical N79-16184 tailored ' 179-23632  acb and N79-16822
<pre>ANNULAR FLOW Experimental verification of annular ving ANODIZING Phosphoric acid non-tank anodize /FANTA/ for repair bonding of aluminum airc surfaces An automated system for phosphoric acid a of aluminum alloys ANTERNA DESIGN Design of VHF and UHF communications air/ antennas (FRA-RD-79-7] ANTERNA REDIATION PATTERNS Computation of the radiation characterist antennas on complicated structures in t frequency case. Principle of the geome theory of diffraction [DYVIE-FE-78-02] ANTISUBMARINE WARFARE AIRCENFT CP-140 aircraft reliability program - A ' management approach APPROACH CONTROL Comparative study of flare control laws - optimal control of b-737 aircraft appro landing [NASA-CE-150114] APPROACH INDICATORS Approach light alming criteria [NAEC-911] AREA MAVIGATION Impact of area navigation on controller productivity and ATC system capacity</pre>	s of attack / N79-15917 theory A79-20661 process raft A79-20815 modizing A79-24107 ground N79-17078 ic of be high trical N79-16184 tailored ' 179-23632  acb and N79-16822
<pre>ANNULAR FLOW Experimental verification of annular ving MNODIZING Phosphoric acid non-tank anodize /PANTA/ for repair bonding of aluminum airc: surfaces An automated system for phosphoric acid a of aluminum alloys ANTENNA DESIGN Design of VHF and UHP communications air/ antennas (PAA-RD-79-7] ANTENNA RADIATION PATTERNS Computation of the radiation characterist antennas on cCmplicated structures in t frequency case. Principle of the geome theory of diffraction [DYVIE-FE-78-02] ANTISUMMENTEN MARYARE AIRCRAFT CP-140 aircraft reliability program - A * management approach APPROACH COMTROL Comparative study of flare control laws - optimal control of b-737 aircraft appro landing [NASA-CE-150114] APPROACH INDICATORS Approach light alming criteria [NAEC911] ATEMA HAVIGATION Impact of area navigation on controller productivity and ATC system capacity [FAA-RD-78-51]</pre>	s of attack / N79-15917 theory A79-20661 process raft A79-20815 modizing A79-24107 ground N79-17078 ic of be high trical N79-16184 tailored ' 179-23632  acb and N79-16822
<pre>ANNULAR FLOW Experimental verification of annular ving MNODIZING Phosphoric acid non-tank anodize /PANTA/ for repair bonding of aluminum airc: surfaces An automated system for phosphoric acid a of aluminum alloys MNTENNA DESIGN Design of VHF and OHP communications air/ antennas (PAA-RD-79-7] ANTENNA RADIATION PATTERNS Computation of the radiation characterist antennas on complicated structures in t frequency case. Principle of the geome theory of diffraction (DPVIE-FB-78-02] ANTISUBMABINE WARFARE AIBCRAFT CCP-140 aircraft reliability program - A ' management approach APPROACH CONTROL Comparative study of flare control laws - optimal control of b-737 aircraft appro- landing (NASA-CE-159114) APPROACH INDICATORS Approach light aiming criteria (NAEC-911) ANECS (UNITED STATES)</pre>	s of attack / N79-15917 theory A79-20661 process raft A79-20815 modizing A79-24107 ground N79-17078 ic of be high trical N79-16184 tailored ' 179-23632 
<pre>ANNULAR FLOW Experimental verification of annular ving MNODIZING Phosphoric acid non-tank anodize /PANTA/ for repair bonding of aluminum airc: surfaces An automated system for phosphoric acid a of aluminum alloys ANTENNA DESIGN Design of VHF and UHP communications air/ antennas (PAA-RD-79-7] ANTENNA RADIATION PATTERNS Computation of the radiation characterist antennas on cCmplicated structures in t frequency case. Principle of the geome theory of diffraction [DYVIE-FE-78-02] ANTISUMMENTEN MARYARE AIRCRAFT CP-140 aircraft reliability program - A * management approach APPROACH COMTROL Comparative study of flare control laws - optimal control of b-737 aircraft appro landing [NASA-CE-150114] APPROACH INDICATORS Approach light alming criteria [NAEC911] ATEMA HAVIGATION Impact of area navigation on controller productivity and ATC system capacity [FAA-RD-78-51]</pre>	s of attack / N79-15917 theory A79-20661 process raft A79-20815 modizing A79-24107 ground N79-17078 ic of be high trical N79-16184 tailored ' 179-23632 

Air Porce turbine engine emission survey. Onited States. Volume 1: Test summaries [AD-A061532] N79-16858 US Air Force turbine engine emission survey. Volume 3: Engine model summaries [AD-A061483] N79-16859 ABBESTING GBAB A study of the effect of different cam designs on Mark 7 Mod 1 arresting gear performance [AD-A061486] N79-16882 ASPECT BATIO The effect of a transversely injected stream on the flow through turbine cascades. III -Influence of aspect ratio [ASME PAPER 78-GT-24] B79-22330 ASSEMBLING Tooling and assembly procedures, serviceability program elements --- for aircraft composite structures A79-24090 ASYMPTOTIC BETHODS An alternative approach to the high aspect ratio wing with jet flap by matched asymptotic expansions A79-21997 ATHOSPHERIC BOUNDARY LAYER A small aircraft gust-probe system for studies of boundary layer convection and transport A79-21972 ATHOSPHEBIC CIRCULATION The status of air motion measurements on NCAR aircraft 179-21973 Analysis of air motion measurements from aircraft 179-21992 ATHOSPHEBIC DIPPOSION Atmospheric dispersion modeling --- for air pollutants 179-23742 ATBOSPHERIC ELECTRICITY Lightning hazards to aircraft N79-17420 Summary report of the Lightning and Static Electricity Committee N79-17427 ATHOSPHERIC HODELS Atmospheric dispersion modeling --- for air pollutants A79-23742 ATHOSPHERIC PHYSICS Research aircraft and their capabilities --- in atmospheric environmental measurements 179-21971 ATHOSPHERIC TEMPERATURE A comparison of temperatures and winds reported by the Concorde SST with data obtained from rawinsonde and satellite 179-21991 ATBOSPHERIC TURBULENCE Sodar and aircraft measurements of turbulence parameters within cooling tower plumes 179-21967 Sinultaneous measurements of turbulence in the lower atmosphere using sodar and aircraft 179-21968 The Cessna-207 aircraft turbulence and temperature measuring system 179-21974 Longitudinal motion of an aircraft in unsteady flow 179-24194 Non-Gaussian structure of the simulated turbulent environment in piloted flight simulation N79-15980 Handling qualities of a simulated STOL aircraft in natural and computer-generated turbulence and shear N79-15981 Summary report of the Turbulence Committee N79-17474 ATTACHSEBT Advanced composite cover to substructure attachment technology --- for aircraft wing skin A79-24079 ATTACK AIBCRAFT Propulsion integration of a supersonic cruise strike-fighter [AIAA PAPES 79-0100] 179-23531 Peasibility study of mini-RPV for attack N79-15953

179-22673

AUDITORY DEFECTS Analysis of noise in US army aircraft [AD-A061351] N79-16844 AUDITORY PRECEPTION On the loudness of sonic booms and other impulsive sounds --- auditory perception [UTIAS-236] N79-17658 AUTOBATIC CONTROL "he future - ARTS III --- Automated Radar Terminal Systems for air traffic control A79-22705 Automated VHF Frequency Assignment System (FAS) for PAA air traffic control communications N79-16172 [AD-A061336] ATARS/ATC simulation tests with site-adaptation 10010 [FÅA-NA-78-42] N79-16879 AUTOBATIC LANDING CONTEOL Comparative study of flare control laws ---optimal control of b-737 aircraft approach and landıng [NASA-CE-158114] N79-16822 Development of a digital guidance and control law for steep approach automatic landings using modern control techniques [NASA~CR-3074] N79-16820 AUTOMATIC TEST EQUIPMENT Dynamic response testing of gas turbines [ASHE PAPER 78-GI-31] A79-22332 AUTOBATION ATC operations in first decade of en route automation A79-23582 A Modular C3 concept for air traffic control ---Command Centrol Communications A79-23591 AUTOBOBILE ENGINES Update of development on the new Audi NSU rotary engine generation --- for application to aircraft engines N79-15965 AUXILIARY PROPULSION Auxiliary gas turbine engines for aircraft ---Russian book A79-20672 **AVTORTOS** Aerospace and military - Progress in space structure research, aircraft landing systems, integrated optics, and digital communications 179-20559 Airborne Barly Warning Nimrod /Chadwick Memorial lecture/ A79-20886 A computer-controlled avionics-data acquisition system [NLB-MP-78004-0] N79-16847 
 INLA-ARP / SOURCE
 ATAL FLOW TUBBINES

 Periodically unsteady flow in an imbedded stage of a multistage, axial-flow turbomachine [ASME PAPER 78-63-6]
 A79-2232

 Small laminated axial turbine bot-rig test program Device 1
 A79-2232
 A79-22328 N79-16856 [ AD-A061062 ] AXISYBEBTBIC FLOW Some low speed experimental results on the effects of swirl and velocity distribution on an axi-symmetric jet A79-21999 Influence of fundamental parameters on the supersonic base flow problem in presence of an exhaust jet fAIAA PAPEE 79-0133] A79-23578

#### B

B-1 AIRCHAFT

B-1 ride control	***
BALL BEABINGS	N79-16876
Filtration effects on ball bearing life and	
condition in a contaminated lubricant	
[ASHP PAPER 78-LUE-34]	A79-23246
BASE FLOW	
A model of external burning propulsion	
[AIAA PAPEE 79-0358]	A79-23549
Influence of fundamental parameters on the	
supersonic tase flow problem in presence	of an
exhaust jet	
[AIAA PAPER 79-0133]	A79-23578

#### SUBJECT INDEX

BBAMS (SUPPORTS) Application of the isothermal square bend process to F14 wing beams A79-24099 BENDING Application of the isothermal square bend process to F14 wing beams A79-24099 BENDING BORENTS LOADS: a computer program for determining the shear, bending moment and axial loads for fuselage type structures [NASA-CR-151905] N79-17262 BIBLIOGRAPHIES BLIOGRAPHIES Bibliography on the fatigue of materials, Book X79-21725 Roads and runways, snow removal and deicing techniques. A bibliography with abstracts [NTIS/PS-78/1284/5] N79-16884 BTRDS An evaluation of the bird/aircraft strike hazard at Dover Air Force Base, Delaware [AD-A061297] N79-16819 An evaluation of the bird/aircraft strike hazard (FASE) at area C-62, Eglin AFB, FL [AD-A061371] N79-16820 BLADE TIPS Experimental investigation of effects of blade tip geometry on loads and performance for an articulated rotor system [ RASA-TP-1303 ] N79-15938 BLAST LOADS On the loudness of sonic booms and other impulsive sounds --- auditory perception [UTIAS-236] N79-17658 BLOBOUTS. Improvement of overload capability of air carrier aircraft tires [FAA-RD-78-133] N79-17229 BOATTAILS Mass injection and jet flow simulation effects on transonic afterbody drag [AD-A061378] BODY-WING AND TAIL CONFIGURATIONS N79-17178 Advanced weapons carriage concepts through integrated design --- for aircraft [AINA PAPER 79-0092] 179-23534 BODY-WING CONFIGURATIONS Hypersonic flow over conical wing-body combinations A79-22000 Computational transonic design procedure for three-dimensional wings and wing-body combinations [AIAA PAPER 79-0344] A79-23552 Composite wing/fuselage integral concept A79-24078 BORING 737 AIRCRAFT Comparative study of flare control laws ---optimal control of b-737 aircraft approach and landing [NASA-CR-158114] N79-16822 BOUNDARY LAYER CONTROL Evaluation of laminar flow control system concepts for subsonic commercial transport aircraft [ NASA-CR-158976 ] N79-15942 BOUNDARY LAYER EQUATIONS Determination of friction losses in a turbine blade boundary layer 179-23377 BOUNDARY LAYER FLOW Experimental results on boundary layers and detached flows [DGLE PAPER 78-220] A79-20479 BOUNDARY LAYER SEPARATION Recent advances in the solution of three-dimensional flow over wings with leading edge vortex separation [AIAA PAPEB 79-0282] A79-23562 Engineering analysis of dynamic stall A79-24215 BOUNDARY LAYER STABILITY On the stability of the boundary layer on a transonic swept wing [AIAA PAPER 79-0264] A79-23563 Numerical predictions of the unsteady lift development on airfoils in a viscous fluid A79-24216

BOUNDARY LAYER TRANSITION	
Distribution of the intermittency factor al	ong the
transition region between laminar and tor	
	Dulent
boundary-layers	
	A79-21421
Amplification factors at transition on an u	
wing in free flight and on a swept wing i	n wind
tunnel aircraft stability analysis	
	A79-23564
Detection of the transitional layer between	
laminar and turbulent flow areas on a win	d surface
using an accelerometer to measure non	
levels during wind tunnel tests	
[NASA-CASE-IAR-12261-1]	N79-16805
	N19-10003
BOUNDARY LAYERS	_
A new boundary-layer interaction techniques	for
separated flows	
[NASA-TH-78690]	N79-16802
BOX BEAMS	
Fatigue acceleration in box beams under mee	banıcal
and thermal stress (second series)	
[ARC-B/N-3817]	N79-16311
BUPPETING	
Some features of the unsteady pressure fiel	d 1n
transonıc airfoil buffeting	
[AIAA PAPEB 79-0351]	A79-23550
BULK HODULUS	
Full-scale engine tests of bulk absorber ac	oustic
Full-scale engine tests of bulk atsorber ac inlet treatment	oustic
Full-scale engine tests of bulk absorber ac	oustic 179-16645

С

C-5 AIRCRAFT	
C-5A load alleviation active lift dist	ribution
control system	
	N79-16875
C-135 AIBCBAFT	
Winglets give USAF KC-135 new look in life	
	A79-23975
CARS	
A study of the effect of different cam des:	lgns on
Mark 7 Mod 1 arresting gear performance	
[AD-A061486] CANARD COMPIGURATIONS	N79-16882
A study of canard-wing interference using experimental pressure data at transonic :	maada
FNASA-TP-13551	N79-15902
CAPTURE EFFECT	R75-15502
Capture-effect and sideband-reference glide	-slope
performance in the presence of deep snow	
[EFR-36-1]	N79-16833
CARBON FIBER BEINFORCED PLASTICS	
Composite components under impact load and	effects
of defects on the loading capacity	
[DGIR PAPER 78-190]	A79-20491
Aerospace usage versus commercial utilizat:	ion of
graphite fiber reinforced epoxy composite	es
	A79-20861
Lightning conductive characteristics of gra	
composite structures for aircraft pro	
w.w	179-20866
Multidimensional advanced composites for in	proved
impact resistance	A79-24080
CARGO AIBCRAFT	A/9-24080
Large cargo aircraft: A technology assess	ent
volume 1	iene,
[ PB-286896/6 ]	N79-15927
Large cargo aircraft: A technology assess	
volume 2	
VIUNE 2	
[PB-286897/4]	N79-15928
[PB-286897/4] CASCADE PLOW	N79-15928
[PB-286897/4] CASCADE PLOW To the problem of starting and airfoil-shap	N79-15928
[PB-286897/4] CASCADE PLOW	N79-15928 De cascade
[PB-286897/4] CASCADE PLOW To the problem of starting and airfoil-shap optimization of the supersonic compresso	N79-15928 De cascade A79-20566
[PB-286897/4] CASCADE PLOW To the problem of starting and airfoil-shap optimization of the supersonic compresson The effect of a transversely injected stream	N79-15928 De cascade A79-20566
[PB-286897/4] CASCADE PLOW To the problem of starting and airfoil-shap optimization of the supersonic compresson The effect of a transversely injected streat the flow through turbine cascades. III -	N79-15928 De cascade A79-20566
<pre>[PB-286897/4] CASCADE PLOW To the problem of starting and airfoil-shap optimization of the supersonic compresson The effect of a transversely injected streat the flow through turbine cascades. III - Influence of aspect ratio</pre>	N79-15928 c cascade A79-20566 m on
<pre>[PB-286897/4] CASCADE PLOW To the problem of starting and airfoil-shap optimization of the supersonic compresson The effect of a transversely injected streat the flow through turbine cascades. III - Influence of aspect ratio [ASME PAPER 78-GT-24]</pre>	N79-15928 cascade A79-20566 m on A79-22330
<pre>[PB-286897/4] CASCADE PLOW To the problem of starting and airfoil-shap optimization of the supersonic compresson The effect of a transversely injected streat the flow through turbine cascades. III - Influence of aspect ratio [ASBE PAPER 78-GT-24] Propagation of inlet flow distortions through the flow distortion of the flow distortion distortion distortion of the flow distortion d</pre>	N79-15928 cascade A79-20566 m on A79-22330
<pre>[PB-286897/4] CASCADE PLOW To the problem of starting and airfoil-shap optimization of the supersonic compresson The effect of a transversely injected streat the flow through turbine cascades. III - Influence of aspect ratio [ASME PAPEN 78-GI-24] Propagation of inlet flow distortions throu axial compressor stage</pre>	N79-15928 cascade A79-20566 n on A79-22330 ngb an
<pre>[PB-286897/4] CASCADE PLOW To the problem of starting and airfoil-shap optimization of the supersonic compresson The effect of a transversely injected streat the flow through turbine cascades. III - Influence of aspect ratio [ASUE PAPER 78-6T-24] Propagation of inlet flow distortions throu axial compressor stage [ASUE PAPER 78-6T-34]</pre>	N79-15928 cascade A79-20566 m on A79-22330 igb an A79-22335
<pre>[PB-286897/4] CASCADE PLOW To the problem of starting and airfoil-shap optimization of the supersonic compresson The effect of a transversely injected streat the flow through turbine cascades. III - Influence of aspect ratio [ASBE PAPEB 78-GT-24] Propagation of inlet flow distortions throu axial compressor stage [ASBE PAPEB 78-GT-34] An integrated guasi-3D finite element calculation</pre>	N79-15928 cascade A79-20566 m on A79-22330 igb an A79-22335
<pre>[PB-286897/4] CASCADE PLOW To the problem of starting and airfoil-shap optimization of the supersonic compresson The effect of a transversely injected streat the flow through turbine cascades. III - Influence of aspect ratio [ASME PAPER 78-GT-24] Propagation of inlet flow distortions throu axial compressor stage [ASME PAPER 78-GT-34] An integrated quasi-3D finite element calcular program for turbomachinery flows</pre>	N79-15928 cascade A79-20566 n on A79-22330 agh an A79-22335 blation
<pre>[PB-286897/4] CASCADE PLOW To the problem of starting and airfoil-shap optimization of the supersonic compresson The effect of a transversely injected streat the flow through turbine cascades. III - Influence of aspect ratio [ASUE PAPED 78-6T-24] Propagation of inlet flow distortions throu axial compressor stage [ASUE PAPED 78-6T-34] An integrated guasi-3D finite element calcu- program for turbomachinery flows [ASUE PAPED 78-6T-56]</pre>	N79-15928 cascade A79-20566 n on A79-22330 igb an A79-22335 hation A79-22336
<pre>[PB-286897/4] CASCADE PLOW To the problem of starting and airfoil-shap optimization of the supersonic compresson The effect of a transversely injected streat the flow through turbine cascades. III - Influence of aspect ratio [ASUE PAPEB 78-G7-24] Propagation of inlet flow distortions throut axial compressor stage [ASUE PAPEB 78-G7-34] An integrated guasi-3D finite element calculat program for turbomachinery flows [ASUE PAPEE 78-G7-56] An experimental study of pulsating flow in</pre>	N79-15928 cascade A79-20566 n on A79-22330 igb an A79-22335 hation A79-22336
<pre>[PB-286897/4] CASCADE PLOW To the problem of starting and airfoil-shap optimization of the supersonic compresson The effect of a transversely injected streat the flow through turbine cascades. III - Influence of aspect ratio [ASUE PAPED 78-6T-24] Propagation of inlet flow distortions throu axial compressor stage [ASUE PAPED 78-6T-34] An integrated guasi-3D finite element calcu- program for turbomachinery flows [ASUE PAPED 78-6T-56]</pre>	N79-15928 cascade A79-20566 n on A79-22330 igb an A79-22335 hation A79-22336

CASE BISTOBIES Pailure analysis of aerospace components 179-20235 CASTRO A fundamental criterion for the application of rotor casing treatment --- in axial flow COMPRESSORS 179-24220 CASTINGS Cast aluminum structures technology --- for large primary allcraft 179-29080 CATEGORIES Navstar aircraft aerial system. Some initial considerations [BAE-TH-RAD-NAV-44] N79-16183 CBILINGS (NBTROBOLOGY) AV-AWOS and AUTOB - An update --- Aviation Automated Weather Observation System and AUTomated Observation systems A79-21920 Visibility in aviation N79-17419 CENTEBBODIES Effect of lip and centerbody geometry on aerodynamic performance of inlets for tilting-nacelle VTOL aircraft [AIAA PAPER 79-0381] A79-23509 CENTRIFUGAL COMPRESSORS Experimental study on flow in a supersonic centrifugal impeller [ASME PAPEE 78-GT-2] A79-22327 Experimental investigation of unsteady phenomena in vaneless radial diffusers [ASHE PAPER 78-GT-23] A79-223 Method for design and manufacture of the stage of A79-22329 a radial compressor A79-24196 CERABICS NASA thermal barrier coatings - Summary and update A79-21295 CESSNA AIRCRAFT The Cessna-207 aircraft turbulence and temperature measuring system 179-21974 CHANNEL FLOW The flow at the inlet and in the throat region of a plane supersonic air intake A79-21420 CHRNICAL ANALYSTS Ion chromatographic determination of sulfur in fuels A79-21222 Evaluation of the application of some gas chromatographic methods for the determination of properties of synthetic fuels [NASA-TH-79035] N79-16930 CHROMATOGRAPHY Ion chromatographic determination of sulfur in fuels A79-21222 CIVIL AVIATION Availability and use of weather data --- in general aviation A79-22711 ATC operations in first decade of en route automation A79-23582 A look at the near future --- computerized flow control systems for ATC A79-23585 ATC delays - The number one problem in the next decade A79-23586 Integrated AIC development - The next decade: A Safety Board viewpoint A79-23587 Annual review of aircraft accident data: 0S general aviation, calendar year 1977 N79-15925 Aircraft accident reports: Brief format US Civil Aviation issue number 5 - 1976 accidents [NTSB-BA-77-3] N79-155 ₩79-15926 Active controls for civil transports N79-16873 CLOSED CIECUIT TELEVISION Recent advances in television visual systems N79-15986 CLOUD BEIGHT INDICATORS Visibility in aviation N79-17419

CLOUD PHYSICS

CLOUD PHYSICS Cloud physics chservations inside hailstcrms with an armored aircraft data system A79-21960 COATIAL FLOW Coaxial flow hoise - Isothermal flow --- for turbojet engine exhaust 179-21595 COLLISION AVOIDANCE Separation and collision risk in air traffic control A79-23858 FAN BCAS concept, appendices A-E [FAA-EE-78-5-3-A] N79-16830 [FAA BCAS concept, appendices F-M [FAA-BM-78-5-3-B] N79-16831 CONBAT Differences between simulation and real world at the IABG air to air combat simulator with a wide angle visual system N79-15997 Manned air combat simulation: A tool for design development and evaluation for modern fighter weapon systems and training of aircrews N79-15998 Control-configured combat aircraft N79-16868 COMBUSTION Boundary conditions for pollution abatement of fast cock-offs and static tests [ AD-A06 1093 ] N79-17362 COMBUSTION CHAMBERS The NASA high pressure facility and turbine test rig A79-21296 Hydrogen enrichment for low-emission jet combustion A79-21347 Gas turbine combustor cooling by augmented backside convection [ASME PAPEB 78-GT-33] A79-22334 COBBAND AND COBTROL A Modular C3 concept for air traffic control ---Command Centrol Communications A79-23591 Air traffic control by distributed management in a MLS environment N79-17499 COMMERCIAL AIRCRAFT An analysis of the new construction regulations for military and civil aircraft construction with respect to the demonstration of serviceability [DGLR PAPER 78-193] A79-20494 Composite structure applications for commercial aircraft 179-20874 Emissions of cxides of nitrogen from aircraft -air quality impact A79-23743 Laboratory fire testing of cabin materials used in commercial aircraft A79-24177 Evaluation of laminar flow control system concepts for subsonic commercial transport aircraft [NASA-CR-158976] 179-15942 COMMUNICATION BOUIPHENT Design of VHF and DHF communications air/ground antennas [ PAA-BD-79-7 ] N79-17078 COMMUNICATION SATELLITES Strategic satellite communications come of age ---Air Force airborne and ground UBF teletype terminals A79-21350 COMPONENT RELIABILITY Analytical life estimation for helicopter components [DGLR PAPER 78-195] A79-20495 A79-20495 Failure analysis of aerospace components A79-24235 COMPOSITE STRUCTURES Composite components under impact load and effects of defects on the loading capacity [DGLR PAPER 78-190] A79-20491 Wind-tunnel impellers in fiber-composite design for the Swiss Aircraft Works in Emmen, Switzerland [DGLR PAPEB 78-196] A79-20496 Extensive cost reduction studies: Composite empennage component - L-1011 commercial airliner A79-20807 SUBJECT INDEX

Composite structure applications for commercial aircraft 179-20874 An advanced composite helicopter main rotor hub A79-20876 Advanced composite fan frame for the Quiet Clean Short-Haul Experimental Engine /QCSFE/ A79-20879 The effects of lightning and nuclear electromagnetic pulse on the composite aircraft A79-24077 Composite wing/fuselage integral concept A79-24078 Advanced composite cover to substructure attachment technology --- for aircraft wing skin A79-24079 Present and future developments in aerospace materials and structures A79-24081 Hoisture/temperature effects upon mean strength of composite-to-metal adhesively bonded joint elements --- for P-16 aircraft A79-24087 Tooling and assembly procedures, serviceability program elements --- for aircraft composite structures A79-24090 Radome design/fabrication criteria for supersonic EW aircraft --- EP-111 A79-24091 Pressure-controlled thermal expansion molding of advanced composite RPV wing structure A79-24093 Structural design, tooling and manufacturing of a composite YP-16 forward fuselage A79-24111 Temperature/humidity criteria for advanced composite structures 179-24131 Assessment of state-of-the-art of in-service inspection methods for graphite epoxy composite structures on commercial transport aircraft [NASA-CB-158969] N79-17252 COMPRESSIBLE BOUNDARY LAYER On the stability of the boundary layer on a transonic swept wing [AIAA PAPER 79-0264] COMPRESSOR BLADES A79-23563 Experimental study on flow in a supersonic centrifugal impeller [ASME PAPER 78-GT-2] A79-22327 Effect of compressor geometry on the unsteady regimes of a low speed compressor [ONERA, TP NO. 1978-68] A79-Experimental evaluation of the effect of inlet distortion on compressor blade vibrations [NASA-TH-79066] N79-A79-24219 N79-16300 COMPRESSOR BOTORS Method for design and manufacture of the stage of a radial compressor A79-24196 A fundamental criterion for the application of rotor casing treatment --- in axial flow COMPTESSORS A79-24220 Bffect of casing treatment on performance of a two-stage high-pressure-ratio fan [NASA-TP-1409] N79 N79-16852 COMPRESSORS Theoretical and experimental investigation of the flow at the inlet of the vaned diffuser for a high pressure ratio centrifugal compressor [VKI-TN-125] N79-1 N79-16241 COMPUTER GRAPHICS Computer generated images for aircraft use A79-20792 COMPUTER PROGRAMS An integrated quasi-3D finite element calculation program for turbomachinery flows [ASHE PAPEE 78-GT-56] A79-22 Adaptive approximations in finite element A79-22336 structural analysis --- for aircraft components 179-22951 General aviation airplane structural crashworthiness programmers manual [PAA-RD-78-120] N79-16814

A79-22334

LOADS: a computer program for determining the shear, bending moment and axial loads for fuselage type structures [NASA-CB-151905] N79-17262 COMPUTER SYSTEMS DESIGN Design of a flexible aircraft data acquisition system --- for meteorological research 179-21994 The future - AETS III --- Automated Radar Terminal Systems for air traffic control 179-22705 Plight test control by means of a microprocessor. A79-24349 COMPUTER TECHNIQUES The importance of experimenting in aerodynamics and fluid mechanics --- cn-line wind tunnel-computer integration [DGLB PAPER 78-229] A79-204 Computational aerodynamics development and outlook A79-20485 /Dryden Lecture in Research for 1979/ [AIAA PAPER 79-0129] A79-23515 A Rodular C3 concept for air traffic control ---Command Control Communications A79-23591 The implementation and application of a sensor interfacing unit for strapdown inertial systems [NAI-TR-532] N79-16 N79-16821 COMPUTERIZED DESIGN Engineering studies of aircraft hydraulic drives -- Russian book 179-20671 Towards a realistic structural analysis/design system --- computerized aircraft design 179-22946 Computational optimization and wind tunnel test of Computational optimization and wind touber toot of transonic wing designs [ATAA PAPER 79-0080] A79-23526 Computational transonic design procedure for three-dimensional wings and wing-body combinations [ATAA PAPER 79-0080] A79-23526 [AIAA PAPEB 79-0344] A79-23552 Introducing cost effectiveness into the tactical airplane design cycle in a cost effective manner [AIAA PAPEE 79-0235] A79-235 A79-23568 COMPUTERIZED SINULATION Computer calculation of aerodynamic characteristics of aircraft at supersonic velocities A79-21634 Effects of turbulence model selection on the prediction of complex aerodynamic flows [AIAA PAPER 79-0070] A79-Dynamic simulation studies of fuel conservation A79-23541 procedures used in terminal areas A79-23581 Discrete time slice simulation of replacement requirements --- for aircraft engines 179-23796 The Lufthansa day/night computer generated visual system N79-15985 Recent advances in television visual systems N79-15986 CONCORDE AIRCRAFT A comparison of temperatures and winds reported by the Concorde SST with data obtained from rawinsonde and satellite A79-21991 CONFEBENCES The rotary combustion engine: A candidate for general aviation --- conferences NASA-CP-2067] N79-15961 Piloted Aircraft Environment Simulation Techniques [AGARD-CP-249] 879-159 N79-15973 Alternative hydrocarbon fuels: Combustion and chemical kinetics --- synthetic aircraft fuels [AD-A061050] N79-17011 CONTEAL BODIES Hypersonic flow over conical wing-body combinations A79-22000 CONTEAL PLOR Influence of the transverse curvature of the lower surface on the conical supersonic flow field on a delta vehicle 179-21635 Computation of supersonic viscous flows over ogive-cylinders at angle of attack [AIAA PAPES 79-0131] 179-23517

Investigation of cross flow shocks on delta wings IN SUPERSONIC flow [AIAA PAPER 79-0345] CONTAINERLESS MELTS A79-23551 Free oscillations of a large drop in space [AIAA PAPES 79-0225] 179-23571 CONTANTNATION Filtration effects on ball bearing life and condition in a contaminated lubricant [ASME PAPEE 78-LUB-34] A79-23246 CONTINUUM PLOW The low-density channel of the Aerodynamic Institute A79-20761 CONTROL CONFIGURED VEHICLES Active controls in aircraft design [AGABD-AG-234] N79-16864 Active controls in aircraft design. Executive summary N79-16865 Control configured vehicle design philosophy พิ79-16866 Active-control design criteria N79-16867 Control-configured combat aircraft N79-16868 F-16 multi-national fighter N79-16869 F-8 active control N79-16870 Propulsion-flight control integration technology N79-16872 Active controls for civil transports N79-16873 Fuel conservative subsonic transport --- control surfaces activated by computers N79-16874 B-1 ride control N79-16876 CONTROL EQUIPHENT Evaluation of two inflow control devices for flight simulation of fan noise using a JT15D engine [NASA-TH-79072] N79-15969 CONTROL SUBPACES Fuel conservative subsonic transport --- control surfaces activated by computers N79-16874 CONTROL THEORY Development of a digital guidance and control law for steep approach automatic landings using modern control techniques [NASA-CR-3074] N79-16824 Active controls in aircraft design N79-16864 [AGARD-AG-234] Active controls in aircraft design. Frecutive summary N79-16865 Highly maneuverable aircraft technology --remotely piloted research vehicle N79-16871 Propulsion-flight control integration technology N79-16872 The optimal control frequency response problem in manual control --- of manned aircraft systems N79-17476 CONVECTION CORRENTS A small aircraft gust-probe system for studies of boundary layer convection and transport A79-21 A79-21972 CONVECTIVE BEAT TRANSFER Jet cooling at the rim of a rotating disk [ASHE PAPER 78-GT-25] Gas turbine combustor cooling by augmented A79-22331 backside convection [ASME PAPES 78-GT-33] A79-22334 Beat transfer investigation of laminated turbine airfoils 179-24291 CONVERGENCE Adaptive approximations in finite element structural analysis --- for aircraft components A79-22951 COOLING SYSTEMS Sodar and aircraft measurements of turbulence parameters within cooling tower plumes A79-21967 Gas turbine combustor cooling by augmented backside convection [ASHE PAPER 78-GT-33]

Heat transfer investigation of laminated turbine airfoils A79-24291 CORROSION Influence of corrosion damage on fatigue crack initiation [NLR-TR-75080-U] N79-17269 COST EFFECTIVENESS Extensive cost reduction studies: Composite empennage component - L-1011 commercial airliner A79-20807 Manufacture of ring rolled components for gas turbine engines A79-20884 Introducing cost effectiveness into the tactical airplane design cycle in a cost effective manner [AIAN PAPEB 79-0235] A79-235 A79-23568 COST REDUCTION Extensive cost reduction studies: Composite empennage component - L-1011 commercial airliner A79-20807 CRACK INITIATION Influence of corrosion damage on fatigue crack initiation [NLR-TR-75080-U] N79-17269 CRACK PROPAGATION Heat treatment studies of aluminum alloy forgings of the AZ 74.61 type. Fatigue crack propagation performance under maneuver spectrum lcading [NLR-TR-76074-0] N7 ₩79-16965 CBASE LANDING Test of crash-resistant fuel system for general aviation aircraft [PAA-BD-78-122] N79-16815 CRASHES General aviation airplane structural crashworthiness programmers manual FFAA-RD-78-1201 N79-16814 CRITICAL LOADING Composite components under impact load and effects of defects on the loading capacity [DGLR PAPER 78-190] A79-2049 Patigue acceleration in box beams under mechanical 179-20491 and thermal stress (second series) [ARC-R/N-3817] N79-16311 CRITICAL VELOCITY Design and demonstration of a system for routine, boomless supersonic flights [FAA-RD-77-72] N79-16828 CROSS COUPLING Lateral-longitudinal cross-coupling effects --- on aircraft statility N79-15912 CROSS FLOW Hypersonic flow over conical wing-body combinations A79-22000 Investigation of cross flow shocks on delta wings in supersonic flow [AIAA PAPEB 79-0345] 179-23551 the stability of the boundary layer on a transonic swept wing [AIAA PAPER 79-0264] On A79-23563 CRUISING PLIGHT Impact of cruise speed on productivity of supersonic transforts [AIAA PAPES 79-0231] 179-23570 CUES Notion and force cuing requirements and techniques for advanced tactical aircraft simulation N79-15991 CURING Pressure-controlled thermal expansion molding of advanced composite RPV wing structure 179-24093 CYCLIC LOADS A cyclic load test for environmental durability evaluation of bonded boneycomb structure --aircraft Al panels A79-24089

## D

DATA ACQUISITION The NASA high pressure facility and turbine test rig A79-21296 A new airborne data system for atmospheric research A79-21964

#### SUBJECT INDEX

Design of a flexible aircraft data acquisition system --- for meteorological research 179-21994 A computer-controlled avionics-data acquisition svstem [NLR-MP-78004-0] N79-16847 Summary report of the Data Acquisition and Utilization N79-17432 Acquisition of control information in a wind shear N79-17518 DATA CORBELATION On the application of certain statistical methods to wind-tunnel testing FARC-CP-13901 N79-15919 DATA PROCESSING EQUIPMENT The implementation and application of a sensor interfacing unit for strapdown inertial systems N79-16821 [NAL-TR-532] DATA SAMPLING Periodically unsteady flow in an imbedded stage of a multistage, axial-flow turbomachine [ASME PAPEE 78-GT-6] A79-22328 DATA TRANSMISSION Joint aircraft-ground systems automation: Real time data transmission requirements --- for wind hazard warning A79-23592 DECISION MARING ATARS/ATC simulation tests with site-adaptation logic [FAA-NA-78-42] N79-16879 DEFENSE COMMUNICATIONS SATELLITE SYSTEM Strategic satellite communications come of age ---Air Force airborne and ground UHF teletype terminals A79-21350 DEGREES OF FREEDOM Six degrees of freedom large motion system for flight simulators N79-15995 Gust response analyses for ten general aviation aircraft using a two-degree-of-freedom power spectral technique [ÂRAP-344] N79-16861 DETCING Roads and runways, snow removal and deicing techniques. A bibliography with abstracts techniques. A bibl: [NTIS/PS-78/1284/5] N79-16884 DELAWARE An evaluation of the bird/aircraft strike bazard at Dover Air Force Base, Delaware [AD-A061297] N79-16819 DELAY Terminal area delay and fuel consumption analysis [FAA-EM-78-20] N79-16826 A method to determine the delays of landing aircraft with respect to runway capacity [NLB-HP-77016-U] N79-16835 DELAYED FLAP APPROACE Dynamic simulation studies of fuel conservation procedures used in terminal areas A79-23581 DELTA WINGS Experimental results on boundary layers and detached flows [DGLE PAPEE 78-220] A79-20479 Influence of the transverse curvature of the lower surface on the conical supersonic flow field on a delta vehicle A79-21635 Investigation of cross flow shocks on delta wings in supersonic flow [AIAA PAPER 79-0345] A79-23 A79-23551 Analysis of the zero-lift wave drag measured on delta wings [ARC-R/M-3818] N79-15921 DESIGN ANALYSIS A functional evaluation of a thrust carrying cylindrical roller bearing design [ASME PAPEB 78-LUB-28] A79-2: Introducing cost effectiveness into the tactical A79-23241 airplane design cycle in a cost effective manner [AIAA FAPEB 79-0235] A79-235 A79-23568 DIBS Some engineering property comparisons for 7050 and AZ 74.61 die forgings [NLR-MP-77040-0] N79-1690 N79-16968

ELECTRIC CORRENT

DIFFUSERS Pluid dynamics of diffuser-augmented wind turbines 179-20798 Method for design and manufacture of the stage of a radial concressor 179-20196 Theoretical and experimental investigation of the flow at the inlet of the vaned diffuser for a bigh pressure ratio centrifugal compressor [VKI-TN-125] N79-16241 DIPPUSION WELDING Superplastic forming/diffusion bonding technology in the USAF/McDonnell PLATS program --- Built-up Low-cost Advanced Titanium Structures for F-15 A79-24082 DICTUL CONDUCTERS Active controls in aircraft design [ AGABD-AG-234 1 N79-16864 Propulsion-flight control integration technology N79-16872 DIGITAL BADAB SYSTEMS The future - ABTS III --- Automated Radar Terminal Systems for air traffic control A79-22705 DIGITAL SIBULATION Computational aerodynamics development and outlook /Dryden Lecture in Research for 1979/ [AIAA PAPPE 79-0129] DIGITAL TECHNIQUES A79-23515 Computer generated images for aircraft use 179-20792 Development of a digital guidance and control law for steep approach automatic landings using modern control techniques [NASA-CR-3074] N79-16824 [NASA-CR-SO(A] DIRECTIONAL ANTENNAS PAA BCAS concept, appendices A-E [FAA-EM-78-5-3-A] N79-16830 FAA BCAS concept, appendices F-M [FAA-EM-78-5-3-B] N79-16831 Design of VHF and UHF communications air/ground antennas [PAA-RD-79-7] N79-17078 DIBECTIONAL SOLIDIFICATION (CRYSTALS) Repair of directionally solidified airfoil components 179-24134 DISCRETE ADDRESS BRACON SYSTEM Plan for the reliability and waintainability evaluation of the Discrete Address Feacon System (DAES) engineering latoratory models [FAA-NA-78-31] N79-17253 DISPERSING Atmospheric dispersion modeling --- for air pollutants A79-23742 DISPLAY DEVICES DFRD-MC - The new ATC system in the FRG ---Display of Extracted Radar Data-MiniComputer A79-23589 Touch entry device for air traffic control A79-23590 Visual criteria for out of the cockrit visual scenes ₩79-15976 Mission environment simulation for Army rotorcraft development: Requirements and capabilities N79-15977 Visual simulation requirements and hardware N79-15983 The Lufthansa day/night computer generated visual system N79-15985 Wide angle visual system developments N79-15988 DISTANCE MEASUBING BODIPHENT Bicroprocessor control of aircraft DBF 879-21965 DOCUMENTS UMENTS The Shock and Vibration Digest, volume 10, no. 9 N79-17046 DRAG On the evaluation of wall interference in two-dimensional ventilated wind tunnels by subsonic linear theory [ABC-B/M-3819] 879-15922 DRAG MEASUREMENT Determination of the wave drag of an airfoil in a transonic flow by shear interferometry 179-21417

DRAG REDUCTION Winglets give USAP RC-135 new look in life A79-23975 DEGNE AIRCEAFT Design and operation of Epervier reconnaissance RPV N79-15952 DEOPS (LIQUIDS) Free oscillations of a large drop in space [AINA PAPER 79-0225] DROFSONDES 179-23571 Aircraft dropwindsonde system A79-21466 DUCTED PAN ENGINES Review of the Rhein-Flugzeugbau Wankel powered aircraft program --- ducted fan engines N79-15966 DYNAMIC CHARACTERISTICS. Dynamic characteristics of flight simulator motion systems N79-15993 A study of the effects of allocaft dynamic characteristics on structural loads criteria [STI-TB-1099-1] N79-16838 DYNAMIC BESPONSE Dynamic response testing of gas turbines [ASME PAPER 78-GT-31] A79-22332 The influence of sweep on the aerodynamic loading of an oscillating NACA0012 airfoil. Volume 2: Data report [NASA-CR-145350] N79-16801 The optimal control frequency response problem in manual control --- of manued aircraft systems N79-17476 DYNAMIC STRUCTURAL ANALYSIS Analytical life estimation for helicopter components [DGLR PAPER 78-195] A79-20495 Vibration and flutter investigations of aircraft with special nonlinear structural properties A79-24073 General aviation airplane structural crashworthiness programmers manual [PAA-RD-78-120] N79-16814 DYNAHIC TESTS Low speed testing techniques for V/STOL aircraft in the Princeton dynamic model track [AIAA PAPEE 79-0334] A79-2: A79-23558 Dynamic laboratory evaluation of integral fuel-tank sealants 179-24125

Ε

BABLY WARBING SYSTEMS Airborne Early Warning Nimrod /Chadwick Memorial Lecture/ 179-20886 ECONOBIC INPACT Impact of area navigation on controller productivity and ATC system capacity FPAA-RD-78-51] N79-16825 BDDY VISCOSITY Effects of turbulence model selection on the prediction of complex aerodynamic flows [AIAA PAPEB 79-0070] BFFECTIVE PEBCEIVED NOISE LEVELS 170-23501 On the loudness of sonic booms and other impulsive sounds --- auditory perception [UTIAS-236] N79-17658 BJECTORS Theoretical study of simultaneous two-dimensional high-pressure and one-dimensional low-pressure flows of an ideal gas in ejector nozzles A79-22437 Ejector optimization [AD-A061251] ELASTOMERS N79-17172 Development and flight test evaluation of fuel tank sealants for Mach 3+ aircraft A79-24124 Dynamic laboratory evaluation of integral fuel-tank sealants 179-24125 BLECTRIC CORRENT Effects of lightning current waveform components on graphite/epoxy composite material --aircraft hazards A79-20865

#### ELECTRIC GENERATORS

BLECTRIC GENERATORS System considerations for airborne, high power superconducting generators 179-20548 BLECTRIC POTENTIAL The prediction of lightning-induced voltages on metallic and composite aircraft N79-17422 **BLECTRICAL ENGINEERING** Standard avionic module study [AD-A061349] N79-16846 **BLECTRICAL PROPERTIES** Relative behavior of graphite/epoxy and aluminum in a lightning environment --- aircraft safety considerations 179-20864 Effects of lightning current waveform components on graphite/epoxy composite material --aircraft hazards 179-20865 ELECTRICAL RESISTIVITY Static electricity hazards in aircraft fuel systems [AD-A061450] N79-17012 BLECTRO-OPTICS Optoelectronic devices for flight vehicle control systems --- Russian book A79-20665 **ELECTROCONDUCTIVITY** Lightning conductive characteristics of graphite composite structures --- for aircraft protection A79-20866 BLECTROMAGNETIC COMPATIBILITY The effects of lightning and nuclear electromagnetic pulse on the composite aircraft 179-24077 BLECTROBAGNETIC FIELDS The prediction of lightning-induced voltages on metallic and composite aircraft N79-17422 BLECTROMAGNETIC INTERFERENCE Applied ECM. Volume 1 --- Book A79-21800 ELECTRONAGNETIC PULSES The effects of lightning and nuclear electromagnetic rulse on the composite aircraft 179-24077 BLECTRODIC COUNTERNEASURES Applied ECM. Volume 1 --- Book 179-21800 Radome design/fabrication criteria for supersonic EW aircraft --- EP-111 179-24091 ELECTRONIC MODULES Standard avionic module study [AD-A061349] 879-16846 BLEVATORS (CONTROL SUBFACES) Advanced composite 727 elevator and 737 stabilizer programs A79-20873 ENERGY CONSERVATION Dynamic simulation studies of fuel conservation procedures used in terminal areas A79-23581 General aviation energy-conservation research **F**rograms N79-15963 Energy efficient engine: Fropulsion system-aircraft integration evaluation N79-16850 [NASA-CE-159488] N79-10 Puel conservative subsonic transport --- control surfaces activated by computers N79-16874 ENERGY CONVERSION EFFICIENCY Marine spey - SN1A propulsion module [ASME PAPER 78-GI-58] A79-22337 ENGINE CONTROL A sensitivity analysis for the P100 turtofan feedback control design 179-23797 Propulsion-flight control integration technology N79-16872 ENGINE DESIGN Aerodynamics of fluid flow engines

#### [DGLE PAPER 78-226] A79-20483 Auxiliary gas turbine engines for aircraft ---Russian book A79-20672

#### SUBJECT INDER

Marine spey - SM1A propulsion module [ASHE PAPER 78-GT-58] A79-22337 Method for design and manufacture of the stage of a radial compressor A79-24196 The rotary combustion engine: A candidate for general aviation --- conferences [NASA-CP-2067] N79-15 Development status of rotary engine at Toyo Kogyo N79-15961 --- for general aviation aircraft N79-15964 Update of development on the new Audi NSU rotary engine generation --- for application to aircraft engines N79-15965 Review of the Rhein-Flugzeugbau Wankel powered aircraft program --- ducted fan engines Rotary engine developments at Curtiss-Wright over the past 20 years and review of general aviation engine potential --- with direct chamber injection R79-15967 Engine requirements for future general aviation aircraft N79-15968 New opportunities for future small civil turbine engines: Cverviewing the GATE studies [NASA-TH-79073] N79-1 N79-16849 New initiatives in high altitude aircraft N79-17000 Suntan N79-17001 ENGINE PAILURE Estimation of reliability from multiple independent grouped censored samples with failure times known A79-23643 Wake induced time-wariant aerodynamics including rotor-stator axial spacing effects A79-24218 BNGINE INLETS Bffect of lip and centerbody geometry on aerodynamic performance of inlets for tilting-nacelle VTOI aircraft [AIAA PAPES 79-0381] A79-23509 [AIAA PAPER /9-0361] Aerodynamic performance of scarf inlets [AIAA PAPER 79-0380] Analysis of radiation patterns of interaction tones generated by inlet rods in the JT15D engine [NASA-TH-79074] N79-15960 A79-23510 N79-15960 ENGINE NOISE Measured and predicted noise of the Avco-Lycoming YP-102 turbofan noise [NSA-TH-79069] N7 Analysis of radiation patterns of interaction N79-15957 tones generated by inlet rods in the JT15D engine [NASA-TH-79074] N79-1596 N79-15960 ENGINE PARTS NASA thermal barrier coatings - Summary and update A79-21295 Estimation of reliability from multiple independent grouped censored samples with failure times known A79-23643 Discrete time slice simulation of replacement requirements --- for aircraft engines A79-23796 Bot isostatic pressing structural materials for ramjet applications A79-24103 Repair of directionally solidified airfoil components A79-24134 Testing of coatings and materials for jet engine Components in simulated operational environments [NLB-MP-78001-U] N79-168 N79-16860 ENGINE TESTING LABORATORIES The NASA high pressure facility and turbine test rig A79-21296 BEGINE TESTS Dynamic response testing of gas turbines [ASME PAPER 78-GT-31] A79-22332 Effect of forward velocity and crosswind on the reverse-thrust performance of a variable-pitch fan engine [AIAA PAPEB 79-0105] A79-23512 Full-scale engine tests of bulk absorber acoustic inlet treatment [NASA-IN-79079] N79-16645

Characteristics of aeroelastic instabilities in turbomachinery - NASA full scale engine test results [ NASA-TH-79085 ] N79-17263 SHTROPY Effect of the entropy layer on the hypersonic flow around aerodynamic control surfaces 179-21418 ENVIRONMENT EFFECTS Summary Report of the Icing Committee 879-17825 Summary report of the Visibility Committee N79-17426 Summary of the Aircraft Crerations Committee 879-17028 Summary report of the Data Acquisition and Utilization 879-17432 ENVIRONMENT POLLUTION Some environmental and safety aspects of using hydrogen as a fuel 179-20774 ENVIRONMENT SIMULATION Piloted Aircraft Environment Simulation Techniques [AGARD-CP-249] N79-15973 Mission environment simulation for Army rotorcraft development: Requirements and capabilities N79-15977 Environmental requirements for simulated helicopter/VIOL operations from small ships and carriers N79-15978 Proposed advancements in simulation of atmospheric phenomena for improved training N79-15979 ENVIRONMENTAL MCBITORING Research aircraft and their capabilities --- in atmospheric environmental measurements A79-21971 ENVIRONMENTAL TESTS Naval Air Development Center's unique environmental test facilities A79-22161 Quantification of the storage logistics thermal environment --- environmental criteria for ordnance A79-22162 A cyclic load test for environmental durability evaluation of bonded honeycomb structure --aircraft Al panels A79-24089 EQUATIONS OF BOTICN A low-frequency aeroelastic element method and its application to the harmonic gust response analysis of a flexible airplane 179-21475 Lateral-longitudinal crcss-coupling effects --- on aircraft stability N79-15912 ERBOR ABALYSIS Adaptive approximations in finite element structural analysis --- for aircraft components A79-22951 EXHAUST GASES Hydrogen enrichment for low-emission jet combustion 179-21347 Measurement and analysis of airport emissions 179-23741 Emissions of oxides of nitrogen from aircraft --air quality impact 179-23743 Updated model assessment of pollution at major U.S. alreorts 179-23745 The feasibility of controlling turbine engine test cell particulate emissions with a baghouse [AD-A061120] Air Porce turbine engine emission survey. United States. Volume 1: Test summaries N79-16855 FAD-A06 1532] N79-16858 US Air Porce turbine engine emission survey. Volume 3: Engine modél summaries [AD-A061483] N79-16859 Measurement and analysis of airport emission [AD-A061295] N79-17361 EXHAUST NOZZIES Total pressure recovery of flared fan nozzles used as inlets 179-24178

#### The importance of experimenting in aerodynamics and fluid mechanics --- on-line wind tunnel-computer integration [DGIE PAPEE 78-229] A79-20485 EXTERNAL CONBUSTION ENGINES A model of external burning propulsion [AIAA FAPER 79-0358] 179-23549 EXTERNAL STORE SEPARATION In-flight measurement of aerodynamic loads on captive stores, Description of the measurement equipment and comparison of results with data from other sources [NLR-MP-77028-0] N79-16812 EXTEENAL STORES In-flight measurements of captive loads on a store as compared with wind tunnel and mathematical simulations [AD-A060960] N79-16806 In-flight measurement of aerodynamic loads on captive stores, Description of the measurement equipment and comparison of results with data from other sources [NLE-MP-77028-0] N79-16812 EXTERNALLY BLOWN FLAPS Blown flap noise prediction [NASA-CR-158978] N79-16648 F P-8 AIRCRAPT F-8 active control N79-16870 P-14 ATRCRAPT Reliability and maintainability growth of a modern, high performance aircraft, the F-14A A79-23629 RYFCSH (Bydraulic Power Sharing system) [AD-A061408] F-15 AIBCEAPT N79-16863 Preliminary flight and wind tunnel comparisons of the inlet/airframe interaction of the F-15 airplane [AIAA PAPER 79-0102] A79-23513 Superplastic forming/diffusion bonding technology in the USAF/McDonnell BLATS program --- Built-up Low-cost Advanced Titanium Structures for F-15 A79-24082 F-16 AIRCRAFT F-16 high-alpha flight control characteristics and control system concept [AIAA PAPEE 79-0403] A79-23577 P-16 multi-national fighter N79-16869 **F-18 AIBCBAFT** Performance characteristics of nonaxisymmetric nozzles installed on the F-18 aircraft [AIAA PAPEE 79-0101] 179-23532 P-111 AIRCHAFT Radome design/fabrication criteria for supersonic EW aircraft --- EP-111 179-24091 FABRICATION Tooling and assembly procedures, serviceability program elements --- for aircraft composite structures

EXPERIBENTAL DESIGN

A79-24090 L-SAPE SYSTEMS Failure modes and redundancy analysis for the Multifunction Inertial Reference Assembly (MIRA) N79-16834 PAIL-SAPE SYSTERS PAILURE HODES Filtration effects on ball bearing life and Condition in a contaminated lubricant
[ASHE PAPED 78-109-34]
Pailure modes and redundancy analysis for the A79-23246 Nultifunction Inertial Reference Assembly (MIRA) [AD-A061449] N79-16834 PANS Structural analysis of hollow blades: Torsional stress analysis of hollow fan blades for aircraft jet engines [NAL-TR-533] N79-1 N79-17261 PAR FIELDS The aerodynamic and thermodynamic characteristics of fountains and some far field temperature distributions --- vertical takeoff aircraft ground effect
[AD-A061335] N79-16843

#### FATIGUE (MATEBIALS)

FATIGUE (MATEBIALS) Bibliography on the fatigue of materials, components and structures. Volume 2 - 1951-1960 -- Book A79-21725 Some engineering property comparisons for 7050 and AZ 74.61 die forgings [NLR-MP-77040-0] N79-16968 Influence of corrosion damage on fatigue crack initiation [NLR-TR-75080-U] N79-17269 PATIGUE LIFE Filtration effects on ball bearing life and condition in a contaminated lubricant [ASME PAPEF 78-17E-34] A79-23246 FATIGUE TESTS Composite components under impact load and effects of defects on the loading capacity [DGIR PAPER 78-190] A79-2049 A79-20491 Trislander fatigue test progress A79-20885 Patigue acceleration in box beams under mechanical and thermal stress (second series) [ARC-R/B-3817] N79-1631 N79-16311 Heat treatment studies of aluminum alloy forgings of the AZ 74.61 type. Patigue crack propagation performance under maneuver spectrum leading [NLR-TR-76074-U] N79-16965 N/9-16 Residual strength of the aluminum alloy 7475-T76 at low temperatures [NRL-TR-76103-U] N79-16 N79-16966 FREDBACK CONTROL A sensitivity analysis for the P100 turbofan engine using the multivariable Nyguist array ---feedback control design A79-23797 FIGHTER AIRCEAFT Estimation of the useful life of the lower chord of the girder of the FC-7 'Turbo-Trainer' [DGIR\_PAPEF 78-198] 179-20498 Advanced weapons carriage concepts through integrated design --- for aircraft [AIAA PAPER 79-0092] A79-23534 he logistics of life cycle cost --- in operations and support systems for fighter aircraft The A79-23628 Temperature/humidity criteria for advanced composite structures A79-24131 Manned air combat simulation: A tool for desig development and evaluation for modern fighter A tool for design weapon systems and training of aircrews N79-15998 Use of piloted simulation for studies of fighter departure/spin susceptibility N79-15999 FILM COOLING Gas turbine combustor cooling by augmented backside convection [ASME PAPER 78-G1-33] A79-22334 axial compressor stage [ASME PAPPER 78-GT-34] A7 Determination of friction losses in a turbine A79-22335 blade boundary layer A79-23377 Computation of supersonic viscous flows over ogive-cylinders at angle of attack [AIAA PAPER 79-0131] A79-23517 Investigation of cross flow shocks on delta wings in supersonic flow [AIAA PAPER 79-0345] A79-23551 Calculation of the planar supercritical flow over a NASA supercritical profile [NASA-CR-111888] N79-15904 PINITE ELEMENT METHOD A low-frequency aercelastic element method and its application to the harmonic gust response analysis of a flexible airplane A79-21475 An integrated guasi-3D finite element calculation program for turbomachinery flows [ASME PAPER 78-GI-56] A79-22336 Adaptive approximations in finite element structural analysis --- for aircraft components 179-22951

SUBJECT INDEX

Applications of velocity potential function to acoustic duct propagation and radiation from inlets using finite element theory [NASA-18-79071] N79-15959 PTNS The development of a parametric method of measuring fin fatigue loads based on flight measurements on a lightning Mk.T5 N79-15956 [ARC-R/M-3824] PIRE DAMAGE Laboratory fire testing of cabin materials used in commercial aircraft A79-24177 FIRE PREVENTION Aircraft engine sump fire mitigation, phase 2 [NASA-CR-135379] N79-17219 FIRES Pressure modeling of vertically burning aircraft materials [RC78-BT-29] N79-16932 PLANE PROPAGATION Pressure modeling of vertically burning aircraft **m**aterials [RC78-BT-29] N79-16932 PLANNABTLITY. Thermochemical characterization of some thermally stable thermoplastic and thermoset polymers A79-22774 Aircraft engine sump fire mitigation, phase 2 [NASA-CR-135379] N79-17219 IPS (CONTROL SURFACES) Effect of the entropy layer on the hypersonic flow FLAPS around aerodynamic control surfaces A79-21418 PLAT PLATES Experimental investigation of effects of jet decay rate on jet-induced pressures on a flat plate: Tabulated data [NASA-CR-158990] N79-15941 FLEXIBILITY Flexible polyimide fuel tank sealants --- for military aircraft A79-20868 FLEXIBLE WINGS A low-frequency aeroelastic element method and its application to the harmonic gust response analysis of a flexible airplane A79-21475 A calculation of rotor impedance for hovering articulated-rotor helicopters A79-21521 An analytical technique for predicting the characteristics of a flexible wing equipped with an active flutter-suppression system and comparison with wind-tunnel data [NASA-TP-1367] N79-17264 FLIGHT ALTITUDE En route minimum safe altitude warning /E-MSAW/ A79-23594 PLIGHT CHARACTERISTICS Longhorns into service --- Learjet 28/29 structures and performance capabilities A79-24183 Iongitudinal motion of an aircraft in unsteady flow A79-24194 PLIGHT CONTROL Optoelectronic devices for flight vehicle control systems --- Russian book A79-20665 Army outlook - Flight control systems --- for helicopters A79-22772 P-16 high-alpha flight control characteristics and control system concept [AIAA PAPER 79-0403] A79-2357 Flight test control by means of a microprocessor. I A79-23577 A79-24349 The response of aircraft to discrete ramp gusts [RAE-TR-77165] N79-15971 HYPOSH (Hydraulic Power Sharing system) [AD-A061408] N79-16863 Active controls in aircraft design FAGABD-AG-2341 N79-16864 F-8 active control N79-16870 Propulsion-flight control integration technology N79-16872 Active controls for civil transports N79-16873

#### SUBJECT INDEX

FLOW DISTRIBUTION

Fuel conservative subsonic transport --- control surfaces activated by computers N79-16874 C-5A load alleviation --- active lift distribution control system N79-16875 B-1 ride control N79-16876 Susmary report of the Turbulence Committee N79-17424 Summary of the Aircraft Operations Committee 179-17428 FLIGHT HAZABDS An evaluation of the bird/aircraft strike hazard at Dover Air Force Base, Delaware [AD-A061297] 179-16819 (BASB) at area C-62, Eglin AFB, FI [AD-A061371] N79-16820 PLIGHT OPBBATIONS In-flight refuelling and the world of the eighties /Second Sir Alan Cobham Memorial Lecture/ A79-20790 FLIGHT SAFETY Integrated ATC development - The next decade: A Safety Board viewpoint 179-23587 Development, experimental verification and application of program REASE for general aviation airplane structural crash dynamics [LR-28682] N79-16817 Assessment of new technologies for general aviation aircraft [GARC-4] N79-16837 PLIGET SIBULATION Computer generated images for aircraft use 179-20792 Low speed testing techniques for V/STOL aircraft the Princeton dynamic model track [AIAA PAPER 79-0334] Dynamic laboratory evaluation of integral fuel-tank sealants A79-23558 A79-24125 Evaluation of two inflow control devices for flight simulation of fan noise using a JT15D engine [NASA-TH-79072] N79-15969 Piloted Aircraft Environment Simulation Techniques FAGARD-CP-2491 879-15973 Simulating the visual approach and landing N79-15975 Mission environment simulation for Army rotorcraft development: Requirements and capabilities N79-15977 Non-Gaussian structure of the simulated turbulent environment in piloted flight simulation N79-15980 Visual simulation requirements and hardware N79-15983 Low budget simulation in weapon aiming N79-15984 The Lufthansa day/night computer generated visual system N79-15985 A high resolution visual system for the simulation of in-flight refuelling N79-15987 Wide angle visual system developments N79-15988 Visually induced action in flight simulation N79-15989 Motion versus visual cues in piloted flight simulation 879-15990 Motion and force cuing requirements and techniques for advanced tactical aircraft simulation N79-15991 Influence of motion wash-out filters on pilot tracking performance N79-15992 Manned air combat simulation: A tool for desig development and evaluation for modern fighter A tool for design weapon systems and training of aircrews N79-15998 Use of piloted simulation for studies of fighter departure/spin susceptibility N79-15999

The development and implementation of algorithms for an A-7E performance calculator [ AD-A061344 ] 879-16841 PLIGHT SINULATORS The development and use of simulators for helicopter flight training in the Royal Navy A79-20791 Current deficiences in simulation for training N79-15970 Proposed advancements in simulation of atmospheric phenomena for improved training N79-15979 Handling qualities of a simulated STOL aircraft in natural and computer-generated turbulence and shear N79-15981 Visibility modelling for a landing simulator with special reference to low visibility N79-15982 Dynamic characteristics of flight simulator motion systems N79-15993 The development and evaluation of a g seat for a high performance military aircraft training simulator N79-15994 Six degrees of freedom large motion system for flight simulators N79-15995 Differences between simulation and real world at the IABG air to air combat simulator with a wide angle visual system N79-15997 PLIGHT TRSTS Preliminary flight and wind tunnel comparisons of the inlet/airframe interaction of the F-15 airplane TAIAA PAPER 79-0102] A79-23513 Development and flight test evaluation of fuel tank sealants for Mach 3+ aircraft A79-24124 Flight test control by means of a microprocessor. I A79-24349 Flight test evaluation of predicted light aircraft drag, performance, and stability [NASA-CR-158076] N79-15 Gust response and its alleviation for a hingeless N79-15943 helicopter rotor in cruising flight [AD-A061134] N79-16862 PLIGHT TRAINING The development and use of simulators for e development and use of Simulators ion helicopter flight training in the Royal Navy A79-20791 Visual criteria for out of the cockpit visual scenes N79-15976 PLIGHT VEHICLES Computer calculation of aerodynamic characteristics of aircraft at supersonic velocities A79-21634 A model of external burning propulsion [AIAA PAPER 79-0358] A79-23549 FLORIDA An evaluation of the bird/aircraft strike hazard (BASB) at area C-62, Eglin AFB, FL [AD-A061371] N79-16820 FLOW CHABACTBRISTICS Experimental study on flow in a supersonic centrifugal impeller [ASBE PAPEE 78-GT-2] A79-22327 PLOW DISTORTION Propagation of inlet flow distortions through an axial compressor stage [ASME PAPEB 78-GT-34] A79-22335 An experimental study of pulsating flow in a three stage axial flcw compressor A79-24221 Experimental evaluation of the effect of inlet distortion on compressor blade vibrations [NASA-TH-79066] N79-16300 ffects of inflow distortion profiles on fan tone noise calculated using a 3-D theory [NASA-IM-79082] N79-16647 FLOW DISTRIBUTION Non-conical flow past slender wings with leading edge vorter sheets [ARC-B/M-3814] N79-15920

The aerodynamic and thermodynamic characteristics of fountains and some far field temperature distributions --- vertical takeoff aircraft ground effect [AD-A061335] N79-16843 PLOW BEASUREBERT The low-density channel of the Aerodynamic Institute A79-20761 Pitot-tubes at 90 and 180 degrees of yaw 179-20793 Calculation of the planar supercritical flow over a NASA supercritical profile [NASA-CR-111888] N79-15904 Study of mean- and turbulent-velocity fields in a large-scale turbine-vane passage [NASA-CE-3067] N79-16 N79-16853 FLOW BESISTANCE The effect of the aerodynamic resistance of the feeder line on the operation of safety valves A79-20760 FLOW THEORY Engineering analysis of dynamic stall a79-24215 FLUID AMPLIPIERS Engineering studies of aircraft hydraulic drives --- Russian book 179-20671 PLUID FILTERS Filtration effects on ball bearing life and condition in a contaminated lubricant [ASME PAPER 78-LUB-34] 179-23246 FLUID PLOW Aerodynamics of fluid flow engines [DGLE PAPES 78-226] PLUID INJECTION A79-20483 The effect of a transversely injected stream on the flow through turbine cascades. III -Influence of aspect ratio [ASME PAPPR 78-GT-24] FLUID HECHADICS A79-22330 The importance of experimenting in aerodynamics and fluid mechanics --- cn-line wind tunnel-computer integration [DGLR PAPER 78-229] A79-20485 PLUID POWER HYPOSH (Hydraulic Power Sharing system) [AD-A061408] N79-16863 FLUORESCENCE An aircraft compatible laser induced fluorescence system - In situ and remote measurements of trace gases A79-21989 FLUTTER Weight optimisation with flutter constraints [ARC-R/8-3823] N79-15972 FLUTTER ANALYSIS Vibration and flutter investigations of aircraft with special nonlinear structural properties A79-24073 An analytical technique for predicting the characteristics of a flexible wing equipped with an active flutter-suppression system and comparison with wind-tunnel data [ NASA-TE-1367] N79-17264 FLY BY WIRE CONTROL Active controls in aircraft design. Executive SUBBATY Control configured vehicle design philosophy N79-16866 N79-16865 Active-control design criteria N79-16867 Control-configured combat aircraft N79-16868 P-16 multi-national fighter N79-16869 FLYING RJECTION SEATS The development and evaluation of a g seat for a high performance military aircraft training simulator N79-15994 FORCED VIBBATION Experimental evaluation of the effect of inlet distortion on compressor blade vibrations [ NASA-TH-79066 ] 879-16300 POREBODIES A theoretical investigation of forebody shapes designed for natural laminar boundary-layer flow [NASA-TP-1375] N79-159 N79-15903

SUBJECT INDEX

PORGING Some engineering property comparisons for 7050 and AZ 74.61 die forgings 179-23895 Some engineering property comparisons for 7050 and AZ 74.61 die forgings [NLR-MP-77040-0] FORMING TECHNIQUES N79-16968 Superplastic forming/diffusion bonding technology In the USAF/HCDonnell BLATS program --- Built-up Low-cost Advanced Titanium Structures for P-15 A79-24082 Application of the isothermal square bend process to F14 wing beams 179-24099 Experience with net-shape processes for titanium alloys A79-24100 PRACTURE STRENGIE Residual strength of the aluminum alloy 7475-176 at low temperatures [NRL-TR-76 103-0] N79-16966 Thermomechanical treatment of aluminum alloys ---airframe materials [NIR-MP-77031-0] N79-16967 FRBE PLIGHT Amplification factors at transition on an unswept wing in free flight and on a swept wing in wind tunnel --- aircraft stability analysis FAIAA PAPER 79-0267] 179-23564 PRRE PLON Effects of periodic changes in free stream velocity on flows over airfoils near static stall A79-24214 Drag on an oscillating airfoil in a fluctuating free stream --- helicopter rotor blade application 179-24217 FREOUENCIES Analysis of radiation patterns of interaction tones generated by inlet rods in the JT15D engine [NASA-TM-79074] PBEQUEBCY ASSIGNEENT Automated VHF Prequency Assignment System (FAS) for FAA air traffic control communications N79-15960 N79-16172 [AD-A061336] FREQUENCY CONTROL An investigation into voltage modulation in aircraft V.S.C.F. systems N79-17158 PERODERCY RESPONSE Dynamic response testing of gas turbines [ASME FAPER 78-GT-31] A79-22332 PRICTION MEASUREMENT Determination of friction losses in a turbine blade boundary layer A79-23377 FUEL CONBUSTION Hydrogen enrichment for low-emission jet combustion A79-21347 Alternative hydrocarbon fuels: Combustion and [AD-A061050] N79-1 N79-17011 FUEL CONSUMPTION Dynamic simulation studies of fuel conservation procedures used in terminal areas 179-23581 Terminal area delay and fuel consumption analysis N79-16826 [FAA-PM-78-20] Energy efficient engine: Propulsion system-aircraft integration evaluation [NASA-CR-159488] N79-16850 FUEL INJECTION Rotary engine developments at Curtiss-Wright over the past 20 years and review of general aviation engine potential --- with direct chamber injection N79-15967 FURL SYSTEMS Suction fuel supply systems for turbine powered general aviation aircraft A79-24304 FORL TANKS Flexible polyimide fuel tank sealants --- for military aircraft A79-20868 Material and process control - Aircraft integral fuel tanks A79-24122

- Adbesive sealing A fuel leak deterrent --- for aircraft tanks A79-24123 Development and flight test evaluation of fuel tank sealants for Each 3+ aircraft A79-24124 Dynamic laboratory evaluation of integral fuel-tank sealants A79-24125 PUSELAGES Nondestructive testing of adhesive bonded structure A79-20217
  - Structural design, tooling and manufacturing of a composite YF-16 forward fuselage A79-24111 A helicopter fuselage design concept
  - A79-24142 Aeroelastic response and stability of a coupled rotor/support system with application to large horizontal axis with turbines W79-16306
  - LOADS: a computer program for determining the shear, bending mement and axial loads for fuselage type structures [NASA-CR-151905] N79-17262

#### G

G	
GAS CHROMATOGRAPHY	
Evaluation of the application of some gas	
chromatographic methods for the determine	tion of
properties of synthetic fuels	
[NASA-TE-79035]	N79-16930
GAS COOLING	113-10330
Jet cooling at the rim of a rotating disk	A79-22331
[ASME PAPER 78-GI-25]	A/9-22331
GAS DYDAHICS	
Numerical investigation of the gasdynamic	
characteristics of control nozzles	
	179-22439
GAS TORBINE ENGINES	
Aerodynamics of fluid flow engines	
[DGIR PAPER 78-226]	A79-20483
Auxiliary gas turbine engines for aircraft	
Russian bock	
	A79-20672
Manufacture of ring rolled components for q	
turbine engines	12.5
curpine engines	A79-20884
The WICH hash seconds from late and durbase	
The NASA high pressure facility and turbine	
	A79-21296
Dynamic response testing of gas turbines	
[ASNE PAPER 78-GI-31]	A79-22332
Gas turbine combustor cooling by augmented	
backside convection	
[ASME PAPER 78-GI-33]	A79-22334
Marine spey - SM1A propulsion module	
FASHE PAPER 78-GT-58]	179-22337
Turbine airfcil repair	
	A79-24 144
Wake induced time-variant aerodynamics incl	
rotor-stator axial spacing effects	. uning
totol-stator arial spacing effects	A79-24218
·····	
Aerodynamics and heat transfer of transonic	
turbine blades at off-design angles of in	
	A79-24295
Study of mean- and turbulent-velocity field	s in a
large-scale turbine-vane passage	
[NASA-CE-3067]	N79-16853
Air Force turbine engine emission survey.	United
States. Volume 1: Test summaries	
[AD-A061532]	N79-16858
US Air Force turbine engine emission survey	
Volume 3: Engine model summaries	•
[AD-A061483]	N79-16859
GAS TURBINES	av) 10055
Exploratory development of an overhaul coat	
	.119
process for gas turbine proponents	
[AD-8061270]	N79-16854
Evaluation of motor gascline in the jet fue	21
thermal oxidation tester fuel for gas	6
turbine aircraft engines	
[AD-A06 1027]	N79-17014
GAS VALVES	
The effect of the acrodynamic resistance of	the
feeder line on the operation of safety va	
	A79-20760

GRAPHITE-EPOXY COMPOSITE MATEBIALS

GASOLTER Evaluation of motor gasoline in the jet fuel thermal oxidation tester --- fuel for gas turbine aircraft engines (AD-A061027] N79-17014 GENERAL AVIATION AIRCRAPT Integrated ATC development - The next decade: The controller's viewpoint A79-23583 Suction fuel supply systems for turbine powered general aviation aircraft A79-24304 The gate studies: Assessing the potential of future small general aviation turbine engines [NASA-TH-79075] N79-N79-15958 The rotary combustion engine: A candidate for general aviation --- conferences [NASA-CP-2067] Overview of NASA general aviation program N79-15961 N79-15962 General aviation energy-conservation research programs N79-15963 Development status of rotary engine at Toyo Kogyo --- for general aviation aircraft N79-15964 Update of development on the new Audi NSU rotary engine generation --- for application to aircraft engines N79-15965 Review of the Rhein-Flugzeugbau Wankel powered aircraft program --- ducted fan engines N79-15966 Rotary engine developments at Curtiss-Wright over the past 20 years and review of general aviation engine potential --- with direct chamber injection N79-15967 Engine requirements for future general aviation aircraft N79-15968 General aviation airplane structural crashworthiness programmers manual [FAA-RD-78-120] N79-16814 Test of crash-resistant fuel system for general aviation aircraft [ FAA-RD-78-122 ] N79-16815 Development, experimental verification and application of program KRASH for general aviation airplane structural crash dynamics [LR-28682] N79-16817 Assessment of new technologies for general aviation aircraft N79-16837 [GARC-4] New opportunities for future small civil turbine engines: Overviewing the GATE studies [NASA-TH-79073] N79-16849 Gust response analyses for ten general aviation aircraft using a two-degree-of-freedom power spectral technique [ARAP-344] N79-16861 GEOTHERNAL RESOURCES Infrared remote sensing on geothermal areas by helicopter A79-22620 GLIDE PATHS Comparative study of flare control laws ---optimal control of b-737 aircraft approach and landing [NASA-CB-158114] N79-16822 GLOBAL POSITIONING SYSTEM Navstar aircraft aerial system. Some initial considerations [RAE-TH-RAD-NAV-44] N79-16183 GRAPHITE-BPOIN COMPOSITE MATEBIALS Aerospace usage versus commercial utilization of graphite fiber reinforced epoxy composites A79-20861 Felative behavior of graphite/epoxy and aluminum in a lightning environment --- aircraft safety considerations A79-20864 Effects of lightning current waveform components on graphite/epoxy composite material -aircraft hazards A79-20865 lightning conductive characteristics of graphite composite structures --- for aircraft protection A79-20866

Advanced composite 727 elevator and 737 stabilizer programs A79-20873 Lightning protection techniques for graphite/epoxy aircraft structures A79-20875 An advanced composite belicopter main rotor hub A79-20876 Advanced composite fan frame for the Quiet Clean Short-Haul Experimental Engine /QCSEE/ A79-20879 Impact behavior of filament-wound graphite/epoxy fan blades --- foreign object damage to turbofan engines A79-20880 The effects of lightning and nuclear electromagnetic pulse on the composite aircraft A79-24077 Multidimensional advanced composites for improved impact resistance A79-24080 GROUND EFFECT The aerodynamic and thermodynamic characteristics of fountains and some far field temperature distributions --- vertical takeoff aircraft ground effect [AD-A061335] N79-16843 GROUND EFFECT (AEFODTMANICS) Ground effects on USE configurations --- Upper Surface Blowing A79-21525 Some tasic test results of V/STOL jet induced lift effects in hover [AIAA PAPER 79-0339] A79-23553 Jet-induced aerodynamics of V/STOL aircraft over a BOWING deck [AIAA PAPER 79-0337] A79-23556 GROUND HANDLING Reducing air pollutant emissions at airrorts by controlling aircraft ground operations A79-23744 A study of aircraft towing as proposed for Boston-Logan International Airport --- airfield surface novements [ PAA-AEQ-77-5 ] GROUND SPEED N79-16881 Design and demonstration of a system for routine, boomless supersonic flights [FAA-RD-77-72] N79-16828 GROUND STATTONS Introduction to, ground station systems of, and civil applications of remotely piloted vehicles N79-15945 GUIDANCE SENSORS The implementation and application of a sensor interfacing unit for strapdown inertial systems [NAL-TR-532] N79-16821 GUIDE VANES Study of mean- and turbulent-velocity fields in a large-scale turbine-vane passage [NASA-CE-3067] N79-16853 GUST ALLEVIATORS C-5A load alleviation --- active lift distribution control system N79-16875 GUST LOADS A low-frequency aercelastic element method and its application to the harmonic gust response analysis of a flexible airplane A79-21475 Gust response analyses for ten general aviation aırcraft using a two-degree-of-freedom power spectral technique [ARAP-344] N79-16861 Gust response and its alleviation for a hingeless helicopter rotor in cruising flight [AD-A061134] N79-16862 C-5A load alleviation --- active lift distribution control system N79-16875 GUSTS The Dulles Airport pressure-sensor array for gust-front detection - System design and preliminary results A79-21919 A small aircraft qust-probe system for studies of boundary layer convection and transport A79-21972

The status of air motion measurements on WCAR aircraft A79-21973

The response of allocraft to discrete ramp gusts [RAE-IR-77165] N79-15971 GYROSCOPES

Failure modes and redundancy analysis for the Multifunction Inertial Reference Assembly (MIRA) [AD-A061449] N79-16834

## Н

BAILSTORES Cloud physics observations inside hailstorms with an armored aircraft data system A79-21960 BABDWARE Visual simulation requirements and hardware N79-15983 HARMONIC ANALYSIS A low-frequency aeroelastic element method and its application to the harmonic gust response analysis of a flexible airplane 179-21475 BABRIER AIRCRAFT Powered wind tunnel testing of the AV-8B - A straightforward approach pays off [AIAA PAPER 79-0333] A79-23557 HAZABDS Static electricity hazards in aircraft fuel systems [AD-A061450] N79-17012 BEAT SINKS Configuration development study of the X-24C hypersonic research airplane, phase 1 [NASA-CR-145032] N79-15939 REAT TRANSPER Aerodynamics and heat transfer of transonic turbine blades at off-design angles of incidence A79-24295 Small laminated axial turbine hot-rig test program [AD-A061062] HEAT TREATMENT N79-16856 Reat treatment studies of aluminum alloy forgings of the AZ 74.61 type. Fatigue crack propagation performance under maneuver spectrum loading [NIE-TE-76074-0] N79-169 N79-16965 RELICOPTER CONTROL Army outlook - Flight control systems --- for helicopters A79-22772 HELICOPTER DESIGN Helicopter aerodynamics [DGLR PAPER 78-225] A79-20482 Analytical life estimation for helicopter components A79-20482 [DGIR PAPER 78-195] A79-20495 An advanced composite helicopter main rotor hub A79-20876 Sikorsky S-76 stresses performance A79-22839 A helicopter fuselage design concept A79-24142 Interactional aerodynamics of the single rotor analyses of airframe surface pressure data, runs Harmonic 7-14, forward section [AD-A061359] N79 Interactional aerodynamics of the single rotor N79-16807 helicopter configuration. Volume 2-C: Harmonic analysis of airframe surface pressure data, runs 7-14, aft section [AD-A061360] N79-16808 Interactional aerodynamics of the single rotor helicopter configuration. Volume 2-D: Barmonic analyses of airframe surface pressure data, runs 15-22, forward section [AD-A061079] N79-16809 Interactional aerodynamics of the single rotor helicopter configuration. Volume 2-F: Harmonic analyses of airframe surface pressure data, runs 15-22, aft section [AD-A061080] N79-16810 Interactional aerodynamics of the single rotor helicopter configuration. Volume 2-G: Barmonic analyses of airframe surface pressure data, runs 23-33, forward section [AD-A061361] N79-16811

HYPERSONIC FLOW

```
HELICOPTER PERFORMANCE
    "heoretical modeling of high-speed helicopter
      lapulsive noise
                                                         179-22474
   Parameter identification applied to analytic
      hingeless rotor modeling
                                                         179-22475
    Infrared remote sensing on geothermal areas by
      helicopter
                                                         179-22620
    Sikorsky S-76 stresses performance
                                                         A79-22839
    Reliability based guality /BBQ/ technique for
evaluating the degradation of reliability during
manufacturing --- for army helicopter systems
      and components
                                                         179-23631
    Calculated howering belicepter flight dynamics
      with a circulation-controlled rotor
                                                         179-24179
HELICOPTERS
    Impedance measurements on a spinning model
    belicopter rotor
[ARC-CP-1389] N
Design and analysis of an active jet control
                                                         N79-15955
      system for beliccpter sling loads [NASA-TE-1397]
                                                         N79-15970
    Environmental requirements for simulated
      belicopter/VICL operations from small ships and
      carriers
                                                         N79-15978
   Analysis of noise in US army aircraft
      [AD-A0613511
                                                         N79-16844
   Helicopter icing research
                                                         N79-17021
HIGH ALTITUDE
    NACA research on hydrogen for high altitude aircraft
                                                         N79-16999
    New initiatives in high altitude aircraft
                                                         N79-17000
HIGH FREQUENCIES
    Prediction of unsteady aerodynamic forces in high
      frequency oscillatory flow
                                                         N79-15915
   Computation of the radiation characteristic of
     antennas on complicated structures in the high
frequency case. Principle of the geometrical
theory of diffraction
[DFVLR-PE-78-02] N79-10
                                                         N79-16184
HIGH SPRED
   NACA research on hydrogen for high altitude aircraft
                                                         N79-16999
HIGH STRENGTH
   Aerospace usage versus commercial utilization of
graphite fiber reinforced epoxy composites
                                                         A79-20861
HIGH STRENGTH STRELS
   Lowercost structure by substituting AF1410 steel
for titanum --- in airtrames
                                                         A79-24085
HOLOGRAPHIC INTERPEROMETRY
   Determination of the wave drag of an airfoil in a transonic flow by shear interferometry
                                                         179-21417
HONING DEVICES
   Optoelectronic devices for flight vehicle control
      systems --- Russian book
                                                         179-20665
HONEYCONB STRUCTURES
   A cyclic load test for environmental durability
evaluation of bonded honeycomb structure ---
      aircraft Al panels
                                                         179-24089
   A helicopter fuselage design concept
                                                         A79-24142
BOT PEBSSING
    Experience with net-shape processes for titanium
      allevs
                                                         A79-24100
    Hot isostatic pressing structural materials for
      ranjet applications
                                                         A79-24103
HOVBBING
   A calculation of rotor impedance for hovering
articulated-rotor helicopters
                                                         A79-21521
    Some basic test results of V/STOL jet induced lift
      effects in hover
[AIRA PAPER 79-0339]
                                                         A79-23553
```

Calculated howering helicopter flight dynamics with a circulation-controlled rotor 179-20179 RUBS An advanced composite helicopter main rotor hub 179-20876 HUMAN FACTORS ENGINEERING Development of noise and vibration ride comfort criteria A79-22921 Touch entry device for air traffic control A79-23590 Summary report of the Human Pactors Committee N79-17429 Design outline for a new multiman ATC simulation facility at NASA-Ames Research Center N79-17501 BUNTDITY Temperature/humidity criteria for advanced composite structures A79-24131 HYDRADLIC CONTROL Engineering studies of aircraft hydraulic drives --- Eussian book A79-20671 REARINGTIC ROUIDERNT RAULIC BUILTERN HYPOSH (Hydraulic Power Sharing system) [AD-A061408] N79-16863 study of the effect of different cam designs on Mark 7 Mod 1 arresting gear performance FAD-A0614861 N79-16882 HYDROCARBON PUBLS Ion chromatographic determination of sulfur in fuels 179-21222 Alternative hydrocarbon fuels: Combustion and chemical kinetics --- synthetic aircraft fuels [ AD-A061050 ] N79-17011 RYDROCRS Hydrogen enrichment for low-emission jet combustion 179-21347 NACA research on hydrogen for high altitude aircraft N79-16999 SYDROGEN PUELS The potential of liquid hydrogen as a military aircraft fuel A79-20773 Some environmental and safety aspects of using hydrogen as a fuel A79-20774 NACA research on hydrogen for high altitude aircraft N79-16999 New initiatives in high altitude aircraft N79-17000 Suntan N79-17001 BYDROXYL BBISSION An aircraft compatible laser induced fluorescence system - In situ and remote measurements of trace gases 179-21989 RYPERSONIC AIRCRAFT Projected aircraft systems development [AAS PAPER 78-194] A79-21278 Configuration development study of the X-24C hypersonic research airplane [NASA-CR-145274] N79-15940 Configuration development study of the X-24C hypersonic research airplane, phase 2 [NASA-CR-145074] N79-16839 Configuration development study of the X-24C hypersonic research airplane, phase 3 [NASA-CR-145103] N79-16840 SYPEBSOBIC PLIGHT Configuration development study of the X-24C hypersonic research airplane, phase 1 [NASA-CR-145032] N79-15939 HYPERSONIC PLON Effect of the entropy layer on the hypersonic flow around aerodynamic control surfaces A79-21018 Hypersonic flow over conical wing-body combinations A79-22000

HOVERTES STABILTET

SUBJECT INDEX

#### ſ ICE POREATION Temperature measurements on the Vickers Viscount stabilizer in flight under icing conditions FPAP-8-3961 N79-16845 Aircraft Teing N79-17418 Helicopter icing research N79-17421 Summary Report of the Icing Committee N79-17425 ICE PREVENTION Artificial icing test phobic coatings on UH-18 helicopter rotor blades [AD-A059875] N79-15950 Roads and runways, snow removal and deicing techniques. A bibliography with abstracts [NTIS/PS-78/1284/5] N N79-16884 IDBAL GAS Theoretical study of simultaneous two-dimensional high-pressure and one-dimensional low-pressure flows of an ideal gas in ejector nozzles 179-22037 IDENTIFYING Parameter identification applied to analytic hingeless rotor modeling A79-22475 ILLUBINATING Evaluation of threshold and pretbreshold lights for medium intensity approach lighting systems [FAA-NA-78-44] N79-16878 INAGERY The Lufthansa day/night computer generated visual system N79-15985 IMAGING TECHNIQUES Computer generated images for aircraft use A79-20792 INPACT DANAGE Impact behavior of filament-wound graphite/epoxy fan blades --- foreign object damage to turbofan engines A79-20880 INPACT LOADS Composite components under impact load and effects of defects on the loading capacity [DGLR PAPER 78-190] A79-20491 IMPACT RESISTANCE Multidimensional advanced composites for improved impact resistance A79-24080 Test of crash-resistant fuel system for general aviation aircraft [FAA-RD-78-122] N79-16815 IMPEDANCE A numerical prediction of typical articulated rotor impedance • N79-15905 IMPEDANCE MEASUREMENTS Impedance measurements on a spinning model helicopter rotor [ARC-CP-1389] N79-15955 IMPELIERS Wind-tunnel impellers in fiber-composite design for the Swiss Aircraft Works in Emmen, Switzerland [DGLE PAPES 78-196] 179-20496 Experimental study on flow in a supersonic centrifugal impeller [ASMF PAPFE 78-GT-2] A79-22327 IN-PLIGHT BONITORING En route minimum safe altitude warning /F-MSAW/ 179-23594 In-flight measurements of captive loads on a store as compared with wind tunnel and mathematical simulations FAD-A0609601 N79-16806 In-flight measurement of aerodynamic loads on captive stores, Description of the measurement equipment and comparison of results with data from other sources [NLB-NP-77028-0] N79-16 N79-16812 RTIAL REPERENCE SYSTEMS Pailure modes and redundancy analysis for the Multifunction Inertial Reference Assembly (MIRA) N79-16834 INERTIAL REPEBENCE SYSTEMS

#### INFINITE SPAN WINGS On the stability of the boundary layer on a transonic swept wing [AIAA PAPER 79-0264] A79-23563 INFORMATION DISSEMINATION Availability and use of weather data --- in general aviation A79-22711 INFORMATION SYSTEMS Summary report of the Weather Services Committee N79-17431 INFRARED IMAGERY Infrared remote sensing on geothermal areas by helicopter A79-22620 INFRARED TRACKING Optoelectronic devices for flight vehicle control systems --- Russian book 179-20665 INLET PLON The flow at the inlet and in the threat region of a plane supersonic air intake A79-21420 Propagation of inlet flow distortions through an axial compressor stage [ASME PAPER 78-GT-34] A79-22335 [AIAA PAPER 79-0380] Arcodynamic performance of scarf inlets [AIAA PAPER 79-0380] An experimental study of pulsating flow in a three 179-23510 stage axial flow compressor 179-24221 Experimental evaluation of the effect of inlet distortion on compressor blade vibrations [NASA-TH-79066] Effects of inflow distortion profiles on fan tone noise calculated using a 3-D theory N79-16300 [NASA-TH-79082] N79-16647 THLET NOZZLES Preliminary flight and wind tunnel comparisons of the inlet/airframe interaction of the F-15 airplane [AIAA PAPEE 79-0102] INLET PRESSURE 179-23513 Total pressure recovery of flared fan nozzles used as inlets 179-20178 INSPECTION Assessment of state-of-the-art of in-service inspection methods for graphite epoxy composite structures on commercial transport aircraft [NASA-CR-158969] N79-17: N79-17252 INSTRUBBRT LANDING SYSTEMS Status of the Federal Aviation Administration's microwave landing system [PB-287275/2] N79-15936 INSTRUMENT PACKAGES A modular approach to airborne research instrumentation A79-21963 INTAKE SYSTEMS Applications of velocity potential function to acoustic duct propagation and radiation from inlets using finite element theory [NASA-TH-79071] N79-N79-15959 Theoretical and experimental investigation of the flow at the inlet of the vaned diffuser for a high pressure ratio centrifugal compressor ¤79-16241 [VKI-IN-125] Full-scale engine tests of bulk absorber acoustic inlet treatment [NASA-TH-79079] N79-16645 INTEGRATED OPTICS Aerospace and military ~ Progress in space structure research, aircraft landing systems, integrated optics, and digital communications 179-20559 INTERFERENCE On the evaluation of wall interference in two-dimensional ventilated wind tunnels by subsonic linear theory [ARC-B/H-3819] N N79-15922 INTERFERENCE DEAG Preliminary flight and wind tunnel comparisons of the inlet/airframe interaction of the F-15 airplane (AINA PAPER 79-0102) 179-23513

LASEE GUIDANCE

INVISCID FLOW	
Influence of fundamental parameters on the supersonic base flow problem in presence	ofan
exhaust jet	
[AIAA PAPEB 79-0133]	A79-23578
ION BICHADGING	
Ion chromatographic determination of sulfu	
ISOBARS (PRESSURE)	A79-21222
Experimental study on flow in a supersonic	
centrifugal impeller	
[ASME PAPEE 78-GT-2]	A79-22327
ISOSTATIC PEESSUEE	
Experience with net-shape processes for the	tanium
alloys	A79-24100
Hot isostatic pressing structural material	
ramjet applications	
	A79-24103
ISOTBEBRAL FLOW Coaxial flow noise - Isothermal flow f	
turbojet engine exhaust	JL
	A79-21595
ISOTHERMAL PROCESSES	
Application of the isothermal square bend	process
to F14 wing beams	A79-24099
	A/9-24099
U	
JET AIRCBAFT	
Jet noise radiation from discrete vortices	
[ARC-R/H-3826] Jet Aircbaft Boise	N79-16652
Coaxial flow ncise - Isothermal flow f	or
turbojet engine exhaust	
	A79-21595
JET BLAST EPFECIS	
Experimental investigation of effects of p	et decay
rate on jet-induced pressures on a flat ; Tabulated data	plate:
[ NASA-CR-158990 ]	N79-15941
JET CONTEOL	
Design and analysis of an active jet contro	01
system for helicopter sling loads	
[NASA-TE-1397] Jet Pugine Puels	N79-15970
Hydrogen enrichment for lcw-emission jet co	
	pubustion
,,	A79-21347
Static electricity hazards in aircraft fue	A79-21347 L systems
Static electricity hazards in aircraft fue [AD-A061450]	A79-21347 L systems N79-17012
Static electricity hazards in aircraft fue [AD-A061450] Evaluation of motor gasoline in the jet fue	A79-21347 L systems N79-17012 el
Static electricity hazards in aircraft fue: [AD-A061450] Evaluation of motor gasoline in the jet fu thermal oxidation tester fuel for ga	A79-21347 L systems N79-17012 el
Static electricity hazards in aircraft fue [AD-A061450] Evaluation of motor gasoline in the jet fue thermal oxidation tester fuel for gas turbine aircraft engines [AD-A061027]	A79-21347 L systems N79-17012 el
Static electricity hazards in aircraft fue: [AD-A061450] Evaluation of motor gasoline in the jet fue thermal oxidation tester fuel for gas turbine aircraft engines [AD-A061027] JET ENGINES	A79-21347 L systems N79-1701? el N79-17014
Static electricity hazards in aircraft fue [AD-A061450] Evaluation of motor gasoline in the jet fu- thermal oridation tester fuel for gas turbine aircraft engines [AD-A061027] JET ENGINES Pluctuating loads measured on an over-the	A79-21347 L systems N79-1701? el N79-17014
Static electricity hazards in aircraft fue [AD-A061450] Evaluation of motor gasoline in the jet fue thermal oridation tester fuel for gas turbine aircraft engines [AD-A061027] JET ENGINES Pluctuating loads measured on an over-the- supersonic jet model	A79-21347 L systems N79-17012 21 5 N79-17014 V1Dg
Static electricity hazards in aircraft fue: [AD-A061450] Evaluation of motor gasoline in the jet fue thermal oxidation tester fuel for gas [AD-A061027] JET ENGINES Pluctuating loads measured on an over-the supersonic jet model [NASA-TP-1366]	A79-21347 L systems A79-17012 21 5 N79-17014 V1ng N79-16641
Static electricity hazards in aircraft fue [AD-A061450] Evaluation of motor gasoline in the jet fue thermal oridation tester fuel for gas [AD-A061027] JET ENGINES Pluctuating loads measured on an over-the- supersonic jet model [NASA-TF-1366] Testing of coatings and materials for jet of components in simulated operational envir	A79-21347 L systems N79-17012 21 N79-17014 Wing N79-16641 engine conments
<pre>Static electricity hazards in aircraft fue: [AD-A061450] Evaluation of motor gasoline in the jet fue thermal oridation tester fuel for gas [AD-A061027] JET ENGINES Pluctuating loads measured on an over-the- supersonic jet model [NASA-TF-1366] Testing of coatings and materials for jet of components in simulated operational envir [NLR-NP-78001-0]</pre>	A79-21347 L systems N79-17012 21 N79-17014 Wing N79-16641 20gine
<pre>Static electricity hazards in aircraft fue: [AD-A061450] Evaluation of motor gasoline in the jet fu thermal oxidation tester fuel for gas furbine aircraft engines [AD-A061027] JET ENGINES Fluctuating loads measured on an over-the supersonic jet model [NASA-TP-1366] Testing of coatings and materials for jet components in simulated operational envir [NLR-NP-78001-0] JET ENRAUST</pre>	A79-21347 L systems N79-17012 21 N79-17014 Wing N79-16641 engine conments
Static electricity hazards in aircraft fue [AD-A061450] Evaluation of motor gasoline in the jet fue thermal oridation tester fuel for gas turbine aircraft engines [AD-A061027] JET ENGINES Fluctuating loads measured on an over-the- supersonic jet model [NASA-TF-1366] Testing of coatings and materials for jet of components in simulated operational envir [NLR-MP-76001-0] JET ENADST Influence of fundamental parameters on the	A79-21347 L systems N79-17012 21 5 N79-17014 Wing N79-16641 20010 20010 20010 20010 20010 20010 20010 20010 20010 20010 20010 20010 20010 20010 20010 20010 20010 20010 20010 20010 20010 20010 20010 20010 20010 20010 20010 20010 20010 20010 20010 20010 20010 20010 20010 20010 20010 20010 20010 20010 20010 20010 20010 20010 20010 20010 20010 20010 20010 20010 20010 20010 20010 20010 20010 20010 20010 20010 20010 20010 20010 20010 20010 20010 20010 20010 20010 20010 20010 20010 20010 20010 20010 20010 20010 20010 20010 20010 20010 20010 20010 20010 20010 20010 20010 20010 20010 20010 20010 20010 20010 20010 20010 20010 20010 20010 20010 20010 20010 20010 20010 20010 20010 20010 20010 20010 20010 20010 20010 20010 20010 20010 20010 20010 20010 20010 20010 20010 20010 20010 20010 20010 20010 20010 20010 20010 20010 20010 20010 20010 20010 20010 20010 20010 20010 20010 20010 20010 20010 20010 20010 20010 20010 20010 20010 20010 20010 20010 20010 20010 20010 20010 20010 20010 20010 20010 20010 20010 20010 20010 20010 20010 20010 20010 20010 20010 20010 20010 20010 20010 20010 20010 20010 20010 20010 20010 20010 20010 20010 20010 20010 20010 20010 20010 20010 20010 20010 20010 20010 20010 20010 20010 20010 20010 20010 20010 20010 20010 20010 20010 20010 20010 20010 20010 20010 20010 20010 20010 20010 20010 20000 20000 20000 20000 20000 20000 20000 20000 20000 20000 20000 20000 20000 20000 20000 20000 20000 20000 20000 20000 20000 20000 20000 20000 20000 20000 20000 20000 20000 20000 20000 20000 20000 20000 20000 2000000
<pre>Static electricity hazards in aircraft fue: [AD-A061450] Evaluation of motor gasoline in the jet fue thermal oxidation tester fuel for gas turbine aircraft engines [AD-A061027] JET ENGINES Fluctuating loads measured on an over-the supersonic jet model [NASA-TP-1366] Testing of coatings and materials for jet components in simulated operational envir [NLE-NP-78001-0] JET ENADST Influence of fundamental parameters on the supersonic hase flow problem in presence exhaust jet</pre>	A79-21347 L systems N79-17012 al N79-17014 Wing N79-16641 engine conments N79-16660 of an
Static electricity hazards in aircraft fue: [AD-A061450] Evaluation of motor gasoline in the jet fue thermal oridation tester fuel for gas [AD-A061027] JET ENGINES Pluctuating loads measured on an over-the- supersonic jet model [NASA-TF-1366] Testing of coatings and materials for jet of components in simulated operational envir [NIE-MP-78001-0] JET EMAUST Influence of fundamental parameters on the supersonic tase flow problem in presence exhaust jet [AIAA PAPEE 79-0133]	A79-21347 L systems N79-17012 21 5 N79-17014 Wing N79-16641 20gine conments N79-16660 of an A79-23578
<pre>Static electricity hazards in aircraft fue: [AD-A061450] Evaluation of motor gasoline in the jet fue thermal oridation tester fuel for gas [AD-A061027] JET ENGINES Pluctuating loads measured on an over-the- supersonic jet model [NASA-TF-1366] Testing of coatings and materials for jet of components in simulated operational envir [NLE-MP-78001-0] JET ENHADST Influence of fundamental parameters on the supersonic base flow problem in presence exhaust jet [ATAA PAPEB 79-0133] Measurement and analysis of airport emission</pre>	A79-21347 L systems N79-17012 N79-17014 Wing N79-16641 engine conments N79-16860 of an A79-23578
<pre>Static electricity hazards in aircraft fue: [AD-A061450] Evaluation of motor gasoline in the jet fu thermal oxidation tester fuel for gas furbine aircraft engines [AD-A061027] JET ENGINES Fluctuating loads measured on an over-the supersonic jet model [NASA-TP-1366] Testing of coatings and materials for jet components in simulated operational envir [NIE-NP-78001-0] JET ENHAUST Influence of fundamental parameters on the supersonic hase flow problem in presence exhaust jet [AIAA PAPEM 79-0133] Measurement and analysis of airport emission [AD-A061295]</pre>	A79-21347 L systems N79-17012 21 5 N79-17014 Wing N79-16641 20gine conments N79-16660 of an A79-23578
Static electricity hazards in aircraft fue: [AD-A061450] Evaluation of motor gasoline in the jet fue thermal oridation tester fuel for gas turbine aircraft engines [AD-A061027] JET ENGINES Pluctuating loads measured on an over-the- supersonic jet model [NASA-TP-1366] Testing of coatings and materials for jet of components in simulated operational envir [NIE-MP-78001-0] JET ENAUST Influence of fundamental parameters on the supersonic tase flow problem in presence exhaust jet [AIAA PAPEE 79-0133] Measurement and analysis of airport emission [AD-A061295] JET FLAPS	A79-21347 L systems N79-17012 21 5 N79-17014 Wing N79-16641 20gine conments N79-16860 of an A79-23578 N79-17361
<pre>Static electricity hazards in aircraft fue: [AD-A061450] Evaluation of motor gasoline in the jet fu thermal oxidation tester fuel for gas furbine aircraft engines [AD-A061027] JET ENGINES Fluctuating loads measured on an over-the supersonic jet model [NASA-TP-1366] Testing of coatings and materials for jet components in simulated operational envir [NIE-NP-78001-0] JET ENHAUST Influence of fundamental parameters on the supersonic hase flow problem in presence exhaust jet [AIAA PAPEM 79-0133] Measurement and analysis of airport emission [AD-A061295]</pre>	A79-21347 L systems N79-17012 21 5 N79-17014 Wing N79-16641 20gine conments N79-16860 of an A79-23578 N79-17361
Static electricity hazards in aircraft fue: [AD-A061450] Evaluation of motor gasoline in the jet fue thermal oridation tester fuel for gas [AD-A061027] JET ENGINES Pluctuating loads measured on an over-the- supersonic jet model [NASA-TF-1366] Testing of coatings and materials for jet of components in simulated operational envir [NLE-MP-78001-0] JET EIHADST Influence of fundamental parameters on the supersonic base flow problem in presence exhaust jet [ATAA PAPEB 79-0133] Measurement and analysis of airport emission [AD-A061295] JET FLAPS An alternative approach to the high aspect	A79-21347 L systems N79-17012 N79-17014 Wing N79-16641 engine conments N79-16860 of an A79-23578 N79-17361 ratio
<pre>Static electricity hazards in aircraft fue: [AD-A061450] Evaluation of motor gasoline in the jet fue thermal oridation tester fuel for gas [AD-A061027] JET ENGINES Pluctuating loads measured on an over-the- supersonic jet model [NASA-TP-1366] Testing of coatings and materials for jet of components in simulated operational envir [NLE-MP-78001-0] JET EINAUST Influence of fundamental parameters on the supersonic base flow problem in presence exhaust jet [ATAA PAPER 79-0133] Measurement and analysis of airport emission [AD-A061295] JET FLAPS An alternative approach to the high aspect wing with jet flap by matched asymptotic expansions</pre>	A79-21347 L systems N79-17012 21 5 N79-17014 Wing N79-16641 20gine conments N79-16860 of an A79-23578 N79-17361
<pre>Static electricity hazards in aircraft fue: [AD-A061450] Evaluation of motor gasoline in the jet fue thermal oxidation tester fuel for gas [AD-A061027] JET ENGINES Fluctuating loads measured on an over-the supersonic jet model [NASA-TP-1366] Testing of coatings and materials for jet of components in simulated operational envir [NIE-NP-78001-0] JET EIMADST Influence of fundamental parameters on the supersonic base flow problem in presence exhaust jet [AIAA PAPEB 79-0133] Measurement and analysis of airport emission [AD-A061295] JET FLAPS An alternative approach to the high aspect wing with jet flap by matched asymptotic expansions</pre>	A79-21347 L systems N79-17012 N79-17014 Wing N79-16641 engine conments N79-16860 of an A79-23578 DN79-17361 ratio A79-21997
<pre>Static electricity hazards in aircraft fue: [AD-A061450] Evaluation of motor gasoline in the jet fue thermal oridation tester fuel for gas [AD-A061027] JET ENGINES Pluctuating loads measured on an over-the- supersonic jet model [NASA-TP-1366] Testing of coatings and materials for jet of components in simulated operational envir [NLE-MP-78001-0] JET EINAUST Influence of fundamental parameters on the supersonic base flow problem in presence exhaust jet [ATAA PAPER 79-0133] Measurement and analysis of airport emission [AD-A061295] JET FLAPS An alternative approach to the high aspect wing with jet flap by matched asymptotic expansions</pre>	A79-21347 L systems N79-17012 N79-17014 Wing N79-16641 engine conments N79-16860 of an A79-23578 DN79-17361 ratio A79-21997
<pre>Static electricity hazards in aircraft fue: [AD-A061450] Evaluation of motor gasoline in the jet fue thermal oridation tester fuel for gas [AD-A061027] JET ENGINES Fluctuating loads measured on an over-the supersonic jet model [NASA-TP-1366] Testing of coatings and materials for jet of components in simulated operational envir [NIE-NP-78001-0] JET EIMADST Influence of fundamental parameters on the supersonic base flow problem in presence exhaust jet [AIAA PAPEE 79-0133] Measurement and analysis of airport emission [AD-A061295] JET FLAPS An alternative approach to the high aspect wing with jet flap by matched asymptotic expansions JET PLOW Ground effects on USB configurations 0 Surface Blowing</pre>	A79-21347 L systems N79-17012 N79-17014 Wing N79-16641 engine conments N79-16860 of an A79-23578 N79-17361 ratio A79-21997 oper A79-21525
<pre>Static electricity hazards in aircraft fue: [AD-A061450] Evaluation of motor gasoline in the jet fue thermal oridation tester fuel for gas [AD-A061027] JET ENGINES Fluctuating loads measured on an over-the- supersonic jet model [NASA-TF-1366] Testing of coatings and materials for jet of components in simulated operational envir [NIE-MP-78001-0] JET ENHAUST Influence of fundamental parameters on the supersonic tase flow problem in presence exhaust jet [AIAA PAPEE 79-0133] Measurement and analysis of airport emission [AD-A061295] JET FLAPS An alternative approach to the high aspect wing with jet flap by matched asymptotic expansions JET FLOW Ground effects on USB configurations Up Surface Blowing Some low speed experimental results on the</pre>	A79-21347 L systems N79-17012 N79-17014 Wing N79-16641 engine conments N79-16860 of an A79-23578 N79-17361 ratio A79-21997 oper A79-21525
<pre>Static electricity hazards in aircraft fue: [AD-A061450] Evaluation of motor gasoline in the jet fue thermal oridation tester fuel for gas [AD-A061027] JET ENGINES Pluctuating loads measured on an over-the- supersonic jet model [NASA-TF-1366] Testing of coatings and materials for jet of components in simulated operational envir [NLE-MP-78001-0] JET ENAUST Influence of fundamental parameters on the supersonic tase flow problem in presence exhaust jet [ATA PAPER 79-0133] Measurement and analysis of airport emissio [AD-A061295] JET PLAPS An alternative approach to the high aspect wing with jet flap by matched asymptotic expansions JET PLOW Ground effects on USB configurations Up Surface Blowing Sone low speed experimental results on the of swirl and velocity distribution on an</pre>	A79-21347 L systems N79-17012 N79-17014 Wing N79-16641 engine conments N79-16860 of an A79-23578 N79-17361 ratio A79-21997 oper A79-21525
<pre>Static electricity hazards in aircraft fue: [AD-A061450] Evaluation of motor gasoline in the jet fue thermal oridation tester fuel for gas [AD-A061027] JET ENGINES Fluctuating loads measured on an over-the- supersonic jet model [NASA-TF-1366] Testing of coatings and materials for jet of components in simulated operational envir [NIE-MP-78001-0] JET ENHAUST Influence of fundamental parameters on the supersonic tase flow problem in presence exhaust jet [AIAA PAPEE 79-0133] Measurement and analysis of airport emission [AD-A061295] JET FLAPS An alternative approach to the high aspect wing with jet flap by matched asymptotic expansions JET FLOW Ground effects on USB configurations Up Surface Blowing Some low speed experimental results on the</pre>	A79-21347 L systems N79-17012 N79-17014 Wing N79-16641 engine conments N79-16860 of an A79-23578 N79-17361 ratio A79-21997 oper A79-21525 effects
<pre>Static electricity hazards in aircraft fue: [AD-A061450] Evaluation of motor gasoline in the jet fue thermal oridation tester fuel for gas turbine aircraft engines [AD-A061027] JET ENGINES Fluctuating loads measured on an over-the- supersonic jet model [NASA-TF-1366] Testing of coatings and materials for jet of components in simulated operational envir [NLE-MP-76001-0] JET ENHOST Influence of fundamental parameters on the supersonic base flow problem in presence exhaust jet [AIAA PAPEB 79-0133] Measurement and analysis of airport emission [AD-A061295] JET FLAPS An alternative approach to the high aspect wing with jet flap by matched asymptotic expansions JET FLOW Ground effects on USB configurations DI Surface Blowing Some low speed experimental results on the of swirl and velocity distribution on an air-symmetric jet</pre>	A79-21347 L systems N79-17012 21 5 N79-17014 Wing N79-16641 engine conments N79-16660 of an A79-23578 DN N79-17361 ratio A79-21997 Oper A79-21525 effects
<pre>Static electricity hazards in aircraft fue: [AD-A061450] Evaluation of motor gasoline in the jet fue thermal oridation tester fuel for gas turbine aircraft engines [AD-A061027] JET ENGINES Fluctuating loads measured on an over-the supersonic jet model [NASA-TP-1366] Testing of coatings and materials for jet of components in simulated operational envir [NIR-NP-78001-0] JET EIMADST Influence of fundamental parameters on the supersonic base flow problem in presence exhaust jet [AIAA PAPEE 79-0133] Measurement and analysis of airport emission [AD-A061295] JET FLAPS An alternative approach to the high aspect wing with jet flap by matched asymptotic expansions JET PLOW Ground effects on USB configurations Up Surface Blowing Some low speed experimental results on the of swirl and velocity distribution on an axi-symmetric jet</pre>	A79-21347 L systems N79-17012 N79-17014 Ving N79-16641 engine conments N79-16860 of an A79-23578 n N79-17361 ratio A79-21997 oper A79-21525 effects A79-21999 et decay
<pre>Static electricity hazards in aircraft fue: [AD-A061450] Evaluation of motor gasoline in the jet fue thermal oridation tester fuel for gas [AD-A061027] JET ENGINES Fluctuating loads measured on an over-the- supersonic jet model [NASA-TF-1366] Testing of coatings and materials for jet of components in simulated operational envir [NLE-NP-76001-0] JET EIMDUST Influence of fundamental parameters on the supersonic base flow problem in presence exhaust jet [AIAA PAPEB 79-0133] Measurement and analysis of airport emission [AD-A061295] JET PLAPS An alternative approach to the high aspect wing with jet flap by matched asymptotic expansions JET PLOW Ground effects on USB configurations DJ Surface Blowing Some low speed experimental results on the of swirl and velocity distribution on an axi-symmetric jet Experimental investigation of effects of ju- rate on jet-induced pressures on a flat p Tabulated data</pre>	A79-21347 L systems N79-17012 N79-17014 Wing N79-16641 engine conments N79-16860 of an A79-23578 D N79-17361 ratio A79-21997 Oper A79-21999 et decay Date:
<pre>Static electricity hazards in aircraft fue: [AD-A061450] Evaluation of motor gasoline in the jet fu- thermal oridation tester fuel for gas furbine aircraft engines [AD-A061027] JET ENGINES Fluctuating loads measured on an over-the supersonic jet model [NASA-TF-1366] Testing of coatings and materials for jet of components in simulated operational envir [NLE-MP-78001-0] JET ENADST Influence of fundamental parameters on the supersonic base flow problem in presence exhaust jet [AIAA PAPEE 79-0133] Measurement and analysis of airport emission [AD-A061295] JET FLAPS An alternative approach to the high aspect wing with jet flap by matched asymptotic expansions JET FLOW Ground effects on USB configurations DJ Surface Blowing Some low speed experimental results on the of swirl and velocity distribution on an aii-symmetric jet</pre>	A79-21347 L systems N79-17012 N79-17014 Ving N79-16641 engine conments N79-16860 of an A79-23578 n N79-17361 ratio A79-21997 oper A79-21525 effects A79-21999 et decay
<pre>Static electricity hazards in aircraft fue: [AD-A061450] Evaluation of motor gasoline in the jet fue thermal oridation tester fuel for gas [AD-A061027] JET ENGINES Fluctuating loads measured on an over-the supersonic jet model [NASA-TP-1366] Testing of coatings and materials for jet of components in simulated operational envir [NIR-NP-78001-0] JET EIMADST Influence of fundamental parameters on the supersonic base flow problem in presence exhaust jet [AIAA PAPEB 79-0133] Measurement and analysis of airport emission [AD-A061295] JET FLAPS An alternative approach to the high aspect wing with jet flap by matched asymptotic expansions JET PLOW Ground effects on USB configurations Up Surface Blowing Some low speed experimental results on the of swirl and velocity distribution on an aii-symmetric jet Experimental investigation of effects of perimetal [NASA-CE-158990] JET JENGENEE INTIGEMENT</pre>	A79-21347 L systems N79-17012 N79-17014 Wing N79-16641 engine conments N79-16860 of an A79-23578 D N79-17361 ratio A79-21997 Oper A79-21999 et decay Date:
<pre>Static electricity hazards in aircraft fue: [AD-A061450] Evaluation of motor gasoline in the jet fu- thermal oridation tester fuel for gas furbine aircraft engines [AD-A061027] JET ENGINES Fluctuating loads measured on an over-the supersonic jet model [NASA-TF-1366] Testing of coatings and materials for jet of components in simulated operational envir [NLE-MP-78001-0] JET ENADST Influence of fundamental parameters on the supersonic base flow problem in presence exhaust jet [AIAA PAPEE 79-0133] Measurement and analysis of airport emission [AD-A061295] JET FLAPS An alternative approach to the high aspect wing with jet flap by matched asymptotic expansions JET FLOW Ground effects on USB configurations DJ Surface Blowing Some low speed experimental results on the of swirl and velocity distribution on an aii-symmetric jet</pre>	A79-21347 L systems N79-17012 N79-17014 Wing N79-16641 engine conments N79-16860 of an A79-23578 D N79-17361 ratio A79-21997 Oper A79-21999 et decay Date:

Jet-induced aerodynamics of V/STOL aircra	ft over a
BOVING DECK [AINA PAPER 79-0337]	A79-23556
JET LIFT	ATJ-23550
Some basic test results of V/STOL jet ind	uced lift
effects in hover [AIAA PAPER 79-0339]	179-23553
JET BIXING PLOW	_
Coaxial flow noise - Isothermal flow turbojet engine exhaust	tor
	A79-21595
JET VANES Repair of directionally solidified airfoi	,
components	-
	A79-24134
JOINTS (JUNCTIONS) Nondestructive testing of adhesive bonded	structure
-	A79-20817
К	
<b>REVLAB (TRADEMARK)</b> Overtest results for the 7.3-m /24-ft/ di	amotor
hybrid Kevlar-29/nylon ribbon parachute	
	A79-21524
1	
L	
L-1011 AIRCRAFT	<b>+</b> -
Extensive cost reduction studies: Composi empennage component - L-1011 commercial	
	A79-20807
Puel conservative subsonic transport surfaces activated by computers	control
surfaces accivated by computers	N79-16874
LAMINAR BOUNDARY LAYPR	
Distribution of the intermittency factor transition region between laminar and t	
boundary-layers	
A theoretical investigation of forebody s	A79-21421
designed for natural laminar boundary-1	
[ NA SA-TP-1375 ]	N79-15903
Evaluation of laminar flow control system for subsonic commercial transport aircr	
[NASA-CR-158976]	N79-15942
LAMINAR FLOW Detection of the transitional layer between	~ ~
laminar and turbulent flow areas on a w	ing surface
laminar and turbulent flow areas on a w using an accelerometer to measure no	oise
levels during wind tunnel tests [NASA-CASE-LAR-12261-1]	N79-16805
LABINATES	
Bffects of lightning current waveform com on graphite/epoxy composite material	
aircraft hazards	
W.14.3	A79-20865
Multidimensional advanced composites for impact resistance	Lmproved
•	A79-24080
Heat transfer investigation of laminated airfoils	turbine
	A79-24291
Small laminated axial turbine hot-rig tes	
[AD-A061062] LANDING AIDS	N79-16856
Evaluation of threshold and prethreshold	
for medium intensity approach lighting : [FAA-NA-78-44]	N79-16878
Approach light aiming criteria	
[NAEC-911] LAP JOINTS	N79-16880
	cength of
Moisture/temperature effects upon mean st: composite-to-metal adhesively bonded jc	int
elements for P-16 aircraft	A79-24087
LASER APPLICATIONS	
An aircraft compatible laser induced fluo system - In situ and remote measurement:	rescence
system - in situ and remote measurement: trace gases	
-	A79-21989
Air Porce Space Laser Communications	¥79-24236
LASBE GUIDANCE	

LASEB GUIDANCE Optoelectronic devices for flight vehicle control systems --- Bussian book A79-20665

#### LATEBAL STABILITY

LATERAL STABILITY The estimation of lateral-directional aerodynamic derivatives at subsonic speeds N79-15909 LAUNCBERS. Launch and Recovery --- technology assessment 179-15951 LAW (JURISPBUDENCE) The role of metallurgy in aircraft accident investigation and litigation \$79-22710 LEADING POGES Non-conical flow past slender wings with leading edge vortex sheets [ARC-R/M-3814] N79-15920 LRAKAGR Adhesive sealing - A fuel leak deterrent --- for aircraft tanks A79-24123 LEAR JET AIRCBAFT Longhorns into service --- Learjet 28/29 structures and performance capabilities A79-24183 LIFE CYCLE COSTS The logistics of life cycle cost --- in operations and support systems for fighter aircraft 179-23628 LIFT An inverse problem of vertical-axis wind turbines A79-20800 Lifting-line theory of chlique wings in transonic A79-21520 Numerical predictions of the unsteady lift development on airfoils in a viscous fluid A79-24216 LIFT AUGREBITATION C-5A load alleviation --- active lift distribution control system N79-16875 LIPT DEVICES Powered wind tunnel testing of the AV-8E - A straightfcrward approach pays off [AIAA PAPER 79-0333] A79-23557 LIFTING BOTOBS Calculated howering helicopter flight dynamics with a circulation-controlled rotor A79-24179 LIGHT ATRCRAFT Trislander fatigue test progress A79-20885 Flight test evaluation of predicted light aircraft drag, performance, and stability [NASA-CR-158076] N79-15943 LIGHTNING Relative behavior of graphite/epoxy and aluminum in a lightning environment --- aircraft safety considerations A79-20864 Effects of lightning current waveform components on graphite/epoxy composite material --aircraft hazards A79-20865 Lightning conductive characteristics of graphite composite structures --- for aircraft protection 179-20866 The effects of lightning and nuclear electromagnetic pulse on the composite aircraft 179-24077 Lightning hazards to aircraft N79-17420 The prediction of lightning-induced voltages on metallic and composite aircraft 179-17422 Summary report of the lightning and Static Flectricity Committee N79-17427 LIGHTNING SUPPRESSION Lightning protection techniques for graphite/epoxy aircraft structures a79-20875 LINBAR SYSTEMS Improved wave drag predictions using modified linear theory A79-21523 LIQUID HYDROGEN The potential of liquid hydrogen as a military aircraft fuel A79-20773

SUBJECT INDER

Suntan

N79-17001 Bydrogen technology, 1900-1945 N79-17008 LIQUID ONIGEN Hydrogen technology, 1900-1945 N79-17008 LOAD TESIS A cyclic load test for environmental durability evaluation of bonded honeycomb structure ---aircraft A1 panels A79-24089 Heat treatment studies of aluminum alloy forgings of the AZ 74.61 type. Fatigue crack propagation performance under maneuver spectrum loading [NLE-IE-76074-0] N79-16965 [NLR-IR-76074-U] LOADING BOBBNTS A study of the effects of aircraft dynamic characteristics on structural loads criteria [STI-TB-1099-1] N79-16838 C-5A load alleviation --- active lift distribution control system N79-16875 LOADS (FORCES) Fluctuating loads measured on an over-the-wing supersonic jet model [NASA-TP-1366] N79-16641 LOGISTICS MANAGEMENT Quantification of the storage logistics thermal environment --- environmental criteria for ordnance A79-22162 The logistics of life cycle cost --- in operations and support systems for fighter aircraft A79-23628 LONGITUDINAL STABILITY Longitudinal motion of an aircraft in unsteady flow A79-24194 A review of methods for obtaining subsonic longitudinal aerodynamic derivatives N79-15910 LOUDNESS On the loudness of sonic booms and other impulsive sounds --- auditory perception [UTIAS-236] N79-17658 LOW COST Low budget simulation in weapon aiming N79-15984 LOW DENSITY PLOY The low-density channel of the Aerodynamic Institute A79~20761 LOW SPRED Some low speed experimental results on the effects of swirl and velocity distribution on an ax1-symmetric jet A79-21999 Low speed testing techniques for V/STOL aircraft in the Princeton dynamic model track [AIAA PAPER 79-0334] A79-23558 Effect of compressor geometry on the unsteady Tegimes of a low speed compressor [ONBRA, TP NO. 1978-68] LOW TEMPERATURE ENVIRONMENTS A79-24219 Residual strength of the aluminum alloy 7475-T76 at low temperatures [NRI-TR-76103-D] N79-10 N79-16966 LOWER ATHOSPHERE Simultaneous measurements of turbulence in the lower atmosphere using sodar and aircraft 179-21968 LUBRICANT TESTS Filtration effects on ball hearing life and condition in a contaminated lubricant [ASHE PAPES 78-LUB-34] A79-23246 LUBINOUS INTRUSITY Evaluation of threshold and prethreshold lights for medium intensity approach lighting systems [PAA-NA-78-44] N79-16878 Μ

BACE NUMBER	
Design and demonstration of a system	for routine,
boomless supersonic flights	
[FAA-RD-77-72]	N79-16828
EACHIBING	
Stress-peen straightening of complex aircraft parts	machined
+	A79-24254

#### METEOBOLOGICAL PLIGHT

MAINTAINABILITY Beliability and maintainability growth of a modern, high performance aircraft, the P-14A 179-23629 NAN NACHINE SYSTEMS Computer generated images for aircraft use 179-20792 ATC operations in first decade of en route automation A79-23582 Integrated ATC development - The next decade: The controller's viewpoint A79-23583 Touch entry device for air traffic control A79-23590 Real-time simulation in air traffic control 179-23850 BANAGEBERT METHODS Air traffic control by distributed management in a MIS environment N79-17499 MANEUVERABILITY Bighly maneuverable aircraft technology --remotely piloted research vehicle N79-16871 BANUAL CONTROL The optimal control frequency response problem in manual control --- of manned aircraft systems N79-17476 RANDPACTORING Manufacture of ring rolled components for gas turbine engines 179-20884 MARINE PROPULSION Marine spey - SM1A propulsion module [ASME PAPER 78-GT-58] 179-22337 MARKET RESEARCE Engine requirements for future general aviation aircraft N79-15968 NASSACHUSETTS A study of aircraft towing as proposed for Boston-Logan International Airport --- airfield surface novements [FAA-AEQ-77-5] MATEBIALS HANDLING N79-16881 Design and analysis of an active jet control system for helicopter sling loads [NASA-TF-1397] N79-15970 NATEBIALS TESTS Laboratory fire testing of cabin materials used in commercial aircraft A79-24 177 MATEBEATICAL MODELS Theoretical modeling of high-speed helicopter impulsive noise 179-22474 Parameter identification applied to analytic hingeless rotor modeling 179-22475 Effects of turbalence model selection on the prediction of complex aerodynamic flows [AIAA PAPER 79-0070] 179-23541 On turbulence modeling for unsteady transonic flows [AIAA PAPER 79-0071] A79-23542 Measurement and analysis of airport emissions 179-23741 Updated model assessment of pollution at major U.S. airports A79-23745 Non-Gaussian structure of the simulated turbulent environment in piloted flight simulation N79-15980 A method to determine the delays of landing aircraft with respect to runway capacity [NLB-MP-77016-U] N79-16835 Pressure modeling of vertically burning aircraft materials [ BC78-BT-29 ] N79-16932 BAXIAUE LIKELIBOOD BSTINATES Estimation of reliability from multiple independent grouped censored samples with failure times known 179-23643 MECHANICAL DEIVES Engineering studies of aircraft hydraulic drives -- Russian took 179-20671

The rotary combustion engine: A candidate for general aviation --- conferences [ HASA-CP-2067 ] 879-15961 Development status of rotary engine at Toyo Kogyo --- for general aviation aircraft N79-15964 Update of development on the new Audi NSU rotary engine generation --- for application to aircraft engines N79-15965 Review of the Rhein-Flugzeugbau Wankel powered aircraft program --- ducted fan engines N79-15966 Rotary engine developments at Curtiss-Wright over the past 20 years and review of general aviation engine potential --- with direct chamber injection N79-15967 Engine requirements for future general aviation aircraft N79-15968 NECHANICAL PROPERTIES. Plexible polyimide fuel tank sealants --- for military aircraft A79-20868 Some engineering property comparisons for 7050 and A2 74.61 die forgings A79-23895 Hot isostatic pressing structural materials for ramjet applications A79-24103 BECHANICAL SHOCK Polyurethane foams for aircraft shock mounts. 1: Polyether based foams [AD-A061482] N79-16 N79-16989 The Shock and Vibration Digest, volume 10, no. 9 N79-17046 MERIDIONAL FLOW An integrated quasi-3D finite element calculation program for turbomachinery flows [ASME PAPEB 78-GT-56] A79-22 A79-22336 METAL BONDING Moisture/temperature effects upon mean strength of composite-to-metal adhesively bonded joint elements --- for F-16 aircraft 179-24087 Oxide morphologies on aluminum prepared for adhesive bonded aircraft structures A79-24106 BETAL PATIGUE Thermomechanical treatment of aluminum alloys --airframe materials [NIR-MP-77031-0] N79-16967 BETAL JOINTS The comparative evaluation of prebond surface treatments for titanium --- military aircraft structures A79-24086 **HETAL SUBFACES** Oxide morphologies on aluminum prepared for adhesive bonded aircraft structures A79-24106 BETAL WORKING Application of the isothermal square bend process to P14 wing beams A79-24099 BETAL-BETAL BONDING Phosphoric acid non-tank anodize /PANTA/ process for repair bonding --- of aluminum aircraft surfaces A79-20815 The PABST program - A validation of bonding primary structure --- Primary Adhesively Bonded primary structure --- rimar, numbers, structure Technology for aluminum aircraft parts A79-24083 BETALLOGBAPHY Pailure analysis of aerospace components A79-20235 METALLURGY The role of metallurgy in aircraft accident investigation and litigation 179-22710 BETBOBOLOGICAL FLIGHT A comparison of temperatures and winds reported by the Concorde SST with data obtained from rawinsonde and satellite A79-21991 Analysis of air motion measurements from aircraft A79-21992

#### METECBOLOGICAL INSTRUMENTS

BETEOROLOGICAL INSTRUMENTS Aircraft dropwindsonde system A79-21466 Response and other characteristics of a flat bladed, dual pitch propeller anemometer 179-21914 An omnidirectional, tilt insensitive, wind speed threshold detector A79-21915 Cloud physics observations inside hallstorms with an armored aircraft data system A79-21960 A modular approach to airborne research instrumentation 179-21963 An aircraft compatible laser induced fluorescence system - In situ and remote measurements of trace gases 179-21989 Design of a flexible aircraft data acquisition system --- for meteorological research A79-21994 Alrcraft Toing ¥79-17418 METEOROLOGICAL PARAMETERS Availability and use of weather data --- in general aviation A79-22711 Alrcraft Icing N79-17418 METEOBOLOGICAL BADAR Echo interpretation of severe storms on airport surveillance radars FAD-A0610851 N79-17123 BETBOROLOGICAL BESBARCH AIRCRAFT Cloud physics observations inside hallstorms with an armored aircraft data system A79-21960 A modular approach to airtorne research instrumentation 179-21963 A new airborne data system for atmospheric research 179-21964 Research aircraft and their capabilities --- in atmospheric environmental measurements A79-21971 A small aircraft gust-probe system for studies of boundary layer convection and transport 179-21972 The status of air action measurements on NCAR aircraft A79-21973 The Cessna-207 aircraft turbulence and temperature measuring system A79-21974 Design of a flexible arcraft data acquisition system --- for meteorological research A79-21994 HETECROLOGICAL SERVICES Availability and use of weather data --- in general aviation A79-22711 Joint aircraft-ground systems automation: Real time data transmission requirements --- for wind hazard warning A79-23592 Summary report of the Weather Services Committee N79-17431 BETEOROLOGY Proposed advancements in simulation of atmospheric phencmena for improved training N79-15979 Summary Report of the Icing Committee N79-17425 Summary report of the Visibility Committee N79-17026 Summary of the Aircraft Crerations Committee N79-17428 Summary report of the Human Pactors Committee N79-17429 Summary report of the Aircraft Design Committee N79-17430 Summary report of the Data Acquisition and **Dtilization** N79-17432 MICRCCOMPUTEES An airborne sicrocomputer for radio navigation

#### SUBJECT INDEX

HTCROPROCESSORS Microprocessor control of aircraft DHE A79-21965 Flight test control by means of a microprocessor. 179-24349 NTCROBAVE LANDING SYSTEMS Aerospace and military - Progress in space structure research, aircraft landing systems, integrated optics, and digital communications 179-20559 Status of the Federal Aviation Administration's microwave landing system [PB-287275/2] N79-15936 Air traffic control by distributed management in a MLS environment N79-17499 MICROWAVE SCANNING BEAM LANDING SYSTEM Test evaluation of phase III Bendix basic narrow and small community time reference scanning beam microwave landing system [FAA-RD-78-127] N79-16829 HILITARY AIR FACILITIES An evaluation of the bird/aircraft strike hazard at Dover Air Force Base, Delaware [AD-A061297] N79-16819 An evaluation of the bird/aircraft strike hazard (EASH) at area C-62, Eglin APB, FL [AD-A061371] N79-16820 MILITÀBY AIBCBAPT An analysis of the new construction regulations for military and civil aircraft construction with respect to the demonstration of serviceability [DGLE PAPEE 78-193] A79 Army outlook - Flight control systems --- for A79-20494 helicopters A79-22772 Introducing cost effectiveness into the tactical airplane design cycle in a cost effective manner A79-23568 [AIÀA PAPER 79-0235] The development of a parametric method of measuring fin fatigue loads based on flight measurements on a lightning Mk.T5 [ARC-R/M-3824] N79-15956 Air Force turbine engine emission survey. States. Volume 1: Test summaries **United** [AD-A061532] N79-16858 US Air Force turbine engine emission survey. Volume 3: Engine model summaries N79-16859 [ AD-A061483] Testing of coatings and materials for jet engine components in simulated operational environments [NLE-MP-78001-U] N79-16860 BILITARY AVIATION In-flight refuelling and the world of the eighties /Second Sir Alan Cobham Memorial Lecture/ A79-20790 Army outlook - Flight control systems --- for helicopters 179-22772 The logistics of life cycle cost --- in operations and support systems for fighter aircraft 179-23628 MILITARY BELICOPTERS The development and use of simulators for helicopter flight training in the Royal Bavy 179-20791 Army outlook - Flight control systems --- for belicopters A79-22772 HILITARY OPERATIONS In-flight refuelling and the world of the eighties /Second Sir Alan Cobham Memorial Lecture/ A79-20790 The development and evaluation of a g seat for a high performance military aircraft training simulator N79-15994 BILITABY TECHNOLOGY Aerospace and military - Progress in space structure research, aircraft landing systems, integrated optics, and digital communications A79-20559 The potential of liquid hydrogen as a military aircraft fuel A79-20773 Naval Air Development Center's unique environmental test facilities

A79-22161

A79-23250

NUMBRICAL AWALYSIS

Air Force Space Laser Communications
179-24236
<b>HINICOEPUTERS</b>
DEBD-NC - The new ATC system in the FEG
Display of Extracted Radar Data-HiniComputer
A79-23589
NODAL BESPONSE Design and development of a system to measure the
mode shapes of a vibrating, rotating helicopter
blade in a vacuum
N79-15937
BOISTORE CONTENS
Moisture/temperature effects upon mean strength of
composite-tc-metal adhesively bonded joint
elements for P-16 aircraft
A79-24087
HOLDING BATEBIALS
Pressure-controlled thermal expansion molding of advanced composite RPV wing structure
advanced composite RPV wing structure A79-24093
HOLECULAR FLOW
The low-density channel of the Aerodynamic Institute
A79-20761
NONTE CABLO HETEOD
A method to determine the delays of landing
arcraft with respect to runway capacity
[NLB-MP-77016-0] N79-16835
BOTION SINULATORS Jet-induced aerodypamics of V/STOL aircraft over a
moving deck
[AIAA PAPEE 79-0337] A79-23556
Visually induced motion in flight simulation
N79-15989
Motion versus visual cues in pilcted flight
simulation
N79-15990
Notion and force culng regulrements and techniques
for advanced tactical aircraft simulation N79-15991
Influence of motion wash-out filters on pilot
tracking performance
N79-15992
Dynamic characteristics of flight simulator motion
systems
N79-15993
Six degrees of freedom large motion system for
flight simulators
N79-15995
Lateral-longitudinal cross-coupling effects on
aircraft stability
N79-15912
MTBF
Estimation of reliability from multiple
independent grouped censored samples with
failure times known
NULTISPECTBAL BAND SCABNERS A five channel MSS for aircraft platform
A five channel HSS for allocatt platform A79-22578
n/9-22376

## Ν

NACBLLES		
Effect of lip and centerbody gecmetry on		
aerodynamic performance of inlets for		
tilting-macelle VTOL aircraft		
FAIAA PAPER 79-0381]	A79-23509	
HASA PROGRAMS		
Composite structure applications for competition	rcial	
aircraft		
ditordit	A79-20874	
The NASA high pressure facility and turbing		
the wasa migh presence institut and cuttin	A79-21296	
Development of noise and vitration ride co		
criteria		
CLITELIA		
	A79-22921	
NASA plans and programs in support of integrated		
ATC development		
	A79-23588	
Overview of NASA general aviation program		
	N79-15962	
General aviation energy-conservation research		
programs		
	N79-15963	
NAVIER-STOKES EQUATION		
Computational aerodynamics development and	outlook	
/Dryden Lecture in Research for 1979/		
[AIAA PAPER 79-0129]	A79-23515	
-		

BAVIGATION AIDS DERD-NC - The new ATC system in the PEG	
Display of Extracted Badar Data-MiniComputer	
A79-2358 BAVSTAR SATELLITES	9
Ravstar aircraft aerial system. Some initial	
considerations [RAE-TH-RAD-NAV-44] N79-1618	
[RAE-TN-RAD-NAV-44] N79-1618 BITROGRN OXIDES	2
Emissions of oxides of nitrogen from aircraft	
air guality impact A79-2374.	3
BOISE (SOUND)	
Applications of velocity potential function to acoustic duct propagation and radiation from	
inlets using finite element theory	
[NASA-TM-79071] N79-1595	Э
Effects of inflow distortion profiles on fan tone	
noise calculated using a 3-D theory [NASA-TM-79082] N79-1664	,
Detection of the transitional layer between	<i>'</i>
laminar and turbulent flow areas on a wing surface	e
using an accelerometer to measure noise levels during wind tunnel tests	
[NASA-CASE-LAR-12261-1] N79-1680	5
NOISE BEDUCTION Evaluation of two inflow control devices for	
flight simulation of fan noise using a JT15D	
engine [NASA-IM-79072] N79-1596	9
Full-scale engine tests of bulk absorber acoustic	
<pre>inlet treatment [NASA-TM-79079] N79-1664!</pre>	5
NOISE SPECTRA	,
On the loudness of sonic booms and other impulsive sounds auditory perception	
[UTIAS-236] N79-1765	3
NOISE TOLERANCE	
Development of noise and vibration ride comfort criteria	
A79-2292	1
NONDESTRUCTIVE IESIS Nondestructive testing of adhesive bonded structure	
A79-2081	
	′
Assessment of state-of-the-art of in-service	,
Assessment of state-of-the-art of in-service inspection methods for graphite epoxy composite structures on commercial transport aircraft	
Assessment of state-of-the-art of in-service inspection methods for graphite epoxy composite structures on commercial transport aircraft [NASA-CE-158969] N79-1725;	
Assessment of state-of-the-art of in-service inspection methods for graphite epory composite structures on commercial transport aircraft [NASA-CR-158969] N79-1725; NONLINGRE SYSTEMS Vibration and flutter investigations of aircraft	
Assessment of state-of-the-art of in-service inspection methods for graphite epoxy composite structures on commercial transport aircraft [NASA-CE-158969] N79-17252 NONLINEAR SYSTERS Vibration and flutter investigations of aircraft with special nonlinear structural properties	2
Assessment of state-of-the-art of in-service inspection methods for graphite epory composite structures on commercial transport aircraft [NASA-CR-158969] N79-1725; NONLINGRE SYSTEMS Vibration and flutter investigations of aircraft	2
Assessment of state-of-the-art of in-service inspection methods for graphite epoxy composite structures on commercial transport aircraft [NSA-CE-158969] NONLINERE SYSTERS Vibration and flutter investigations of aircraft with special nonlinear structural properties A79-24073 BOSE FINS Effects of scanwise blowing on the surface	2
Assessment of state-of-the-art of in-service inspection methods for graphite epoxy composite structures on commercial transport aircraft [NASA-CE-158969] N79-17252 NONLINBAB SYSTERS Vibration and flutter investigations of aircraft with special nonlinear structural properties A79-24072 NOSE PINS	2
Assessment of state-of-the-art of in-service inspection methods for graphite epoty composite structures on commercial transport aircraft [NASA-CR-158969] N79-17252 NONLINEAR SYSTERS Vibration and flutter investigations of aircraft with special nonlinear structural properties A79-24072 BOSE FINS Effects of sfanwise blowing on the surface pressure distribution and vorter-lift characteristics of a trapezoidal wing-strake configuration	2
Assessment of state-of-the-art of in-service inspection methods for graphite epoxy composite structures on commercial transport aircraft [NASA-CR-158969] N79-1725; NONLINEAE SYSTERS Vibration and flutter investigations of aircraft with special nonlinear structural properties A79-2407; BOSE PINS Effects of spanwise blowing on the surface pressure distribution and vortex-lift characteristics of a trapezoidal wing-strake configuration [NASA-TP-1290] N79-1680; BOZZLE EPFICIENCY	2
Assessment of state-of-the-art of in-service inspection methods for graphite epoty composite structures on commercial transport aircraft [NASA-CR-158969] N79-17252 NONLINEAR SYSTERS Vibration and flutter investigations of aircraft with special nonlinear structural properties A79-24072 BOSE FINS Effects of spanwise blowing on the surface pressure distribution and vorter-lift characteristics of a trapezoidal wing-strake configuration [NASA-TP-1290] N79-16802 BOZZIE BFPICIENCY Aerodynamic performance of scarf inlets	2
Assessment of state-of-the-art of in-service inspection methods for graphite epoty composite structures on commercial transport aircraft [NSA-CE-158969] N79-17252 NONLINEAR SYSTERS Vibration and flutter investigations of aircraft with special nonlinear structural properties A79-24073 BOSE PINS Effects of spanwise blowing on the surface pressure distribution and vortex-lift characteristics of a trapezoidal wing-strake configuration [NASA-TP-1290] N79-16803 BOZZIE BPFICIENCY Aerodynamic performance of scarf inlets [AIAA FAPEE 79-0380] A79-23510	2
Assessment of state-of-the-art of in-service inspection methods for graphite epoxy composite structures on commercial transport aircraft [NASA-CR-158969] N79-17252 NONLINGAR SYSTERS Vibration and flutter investigations of aircraft with special nonlinear structural properties A79-24072 BOSE FINS Effects of sfanwise blowing on the surface pressure distribution and vorter-lift characteristics of a trapezoidal wing-strake configuration [NASA-TP-1290] N79-16802 BOZZLE BFPICIENECY Aerodynamic performance of scarf inlets [AIAA PAPE5 79-0380] A79-23510 Performance characteristics of nonaxisymmetric nozzles installed on the P-18 aircraft	2 3 3
Assessment of state-of-the-art of in-service inspection methods for graphite epoxy composite structures on commercial transport aircraft [NASA-CR-158969] N79-1725; NONLINEAE SYSTERS Vibration and flutter investigations of aircraft with special nonlinear structural properties A79-2407; BOSE PINS Effects of stanvise blowing on the surface pressure distribution and vortex-lift characteristics of a trapezoidal wing-strake configuration [NASA-TP-1290] N79-1680; BOZZLE EPFICIENCT Aerodynamic performance of scarf inlets [ATA PAPE5 79-0380] Performance characteristics of nonaxisymmetric	2 3 3
Assessment of state-of-the-art of in-service inspection methods for graphite epoty composite structures on commercial transport aircraft [NASA-CR-158969] N79-17252 NOWLINEAR SYSTERS Vibration and flutter investigations of aircraft with special nonlinear structural properties A79-24072 BOSE FINS Effects of spanwise blowing on the surface pressure distribution and vorter-lift characteristics of a trapezoidal wing-strake configuration [NASA-TP-1290] N79-16802 BOZZIE BPFICIENCY Aerodynamic performance of scarf inlets [AIAA PAPES 79-0380] A79-23510 Performance characteristics of nonaxisymmetric nozzles installed on the P-18 aircraft [AIAA PAPES 79-0101] A79-23532 NOZZIE PIOW Theoretical study of simultaneous two-dimensional	2 3 3
Assessment of state-of-the-art of in-service inspection methods for graphite epoty composite structures on commercial transport aircraft [NASA-CR-158969] N79-1725; WOLLINERE SYSTERS Vibration and flutter investigations of aircraft with special nonlinear structural properties A79-2407; BOSE FINS Effects of spanwise blowing on the surface pressure distribution and vortex-lift characteristics of a trapezoidal wing-strake configuration [NASA-TP-1290] N79-1680; BOZZIE EFFICIENCT Aerodynamic performance of scarf inlets [AIAA PAPES 79-0380] A79-23510; Performance characteristics of nonaxisymmetric nozies installed on the P-18 aircraft [AIAA PAPES 79-0101] A79-23532; HOZZIE FLOW Theoretical study of simultaneous two-dimensional high-pressure and one-dimensional low-pressure	2 3 3
Assessment of state-of-the-art of in-service inspection methods for graphite epoty composite structures on commercial transport aircraft [NASA-CR-158969] N79-17252 NOWLINEAR SYSTERS Vibration and flutter investigations of aircraft with special nonlinear structural properties A79-24072 BOSE FINS Effects of sfanwise blowing on the surface pressure distribution and vorter-lift characteristics of a trapezoidal wing-strake configuration [NASA-TP-1290] N79-16802 BOZZLE BPFICIENEY Aerodynamic performance of scarf inlets [AIAA PAPES 79-0380] A79-23510 Performance characteristics of nonaxisymmetric nozzles installed on the P-18 aircraft [AIAA PAPES 79-0101] A79-23532 NOZZLE PIOW Theoretical study of simultaneous two-dimensional high-pressure and one-dimensional low-pressure flows of an ideal gas in ejector nozzles A79-24332	2 3 3 3 5 2 2
Assessment of state-of-the-art of in-service inspection methods for graphite epoty composite structures on commercial transport aircraft [NASA-CR-158969] N79-17255 WONLINERE SYSTERS Vibration and flutter investigations of aircraft with special nonlinear structural properties A79-24075 BOSE PINS Effects of spanwise blowing on the surface pressure distribution and vorter-lift characteristics of a trapezoidal wing-strake configuration [NASA-TP-1290] N79-16805 BOZZLE EPFICIENCY Aerodynamic performance of scarf inlets [AIAA PAPEE 79-0380] A79-23510 Performance characteristics of nonaxisymmetric nozies installed on the F-18 aircraft [AIAA PAPEE 79-0101] A79-23535 NOZZLE FLOW Theoretical study of simultaneous two-dimensional high-pressure and one-dimensional low-pressure flows of an ideal gas in ejector nozzles NUMPER 1900 Numerical investigation of the gasdynamic	2 3 3 3 5 2 2
Assessment of state-of-the-art of in-service inspection methods for graphite epoty composite structures on commercial transport aircraft [NASA-CR-158969] N79-17255 NOWLINEAR SYSTERS Vibration and flutter investigations of aircraft with special nonlinear structural properties A79-24075 BOSE FINS Effects of sfanwise blowing on the surface pressure distribution and vorter-lift characteristics of a trapezoidal wing-strake configuration [NASA-TP-1290] N79-16805 BOZZLE BPFICIENEY Aerodynamic performance of scarf inlets [AIAA PAPES 79-0380] A79-23510 Performance characteristics of nonaxisymmetric nozzles installed on the P-18 aircraft [AIAA PAPES 79-0101] A79-23535 NOZZLE PLOW Theoretical study of simultaneous two-dimensional high-pressure and one-dimensional low-pressure flows of an ideal gas in ejector nozzles A79-22435	2 3 3 5 2 7
Assessment of state-of-the-art of in-service inspection methods for graphite epoty composite structures on commercial transport aircraft [NASA-CR-158969] N79-17255 WONLINEAR SYSTERS Vibration and flutter investigations of aircraft with special nonlinear structural properties A79-24075 BOSE PINS Effects of spanwise blowing on the surface pressure distribution and vorter-lift characteristics of a trapezoidal wing-strake configuration [NASA-TP-1290] N79-16805 BOZZLE EPFICIENCY Aerodynamic performance of scarf inlets [AIAA PAPES 79-0380] A79-23510 Performance characteristics of nonaxisymmetric nozzles installed on the F-18 aircraft [AIAA PAPES 79-0101] A79-23535 NOZZLE FLOW Theoretical study of simultaneous two-dimensional high-pressure and one-dimensional low-pressure flows of an ideal gas in ejector nozzles A79-22435 Numerical investigation of the gasdynamic characteristics of control nozzles A79-22435 Total pressure recovery of flared fan nozzles used	2 3 3 5 2 7
Assessment of state-of-the-art of in-service inspection methods for graphite epoty composite structures on commercial transport aircraft [NASA-CR-158969] N79-17255 NOWLINEAR SYSTERS Vibration and flutter investigations of aircraft with special nonlinear structural properties A79-24075 BOSE FINS Effects of sfanwise blowing on the surface pressure distribution and vorter-lift characteristics of a trapezoidal wing-strake configuration [NASA-TP-1290] N79-16805 BOZZLE BPFICIENEY Aerodynamic performance of scarf inlets [AIAA PAPES 79-0380] A79-23510 Performance characteristics of nonaxisymmetric nozzles installed on the P-18 aircraft [AIAA PAPES 79-0101] A79-23535 NOZZLE PLOW Theoretical study of simultaneous two-dimensional high-pressure and one-dimensional low-pressure flows of an ideal gas in ejector nozzles A79-22435	2 3 3 3 0 2 7
Assessment of state-of-the-art of in-service inspection methods for graphite epoty composite structures on commercial transport aircraft [NASA-CR-158969] N79-17255 NULINERE SYSTERS Vibration and flutter investigations of aircraft with special nonlinear structural properties A79-24075 BOSE FINS Effects of spanwise blowing on the surface pressure distribution and vorter-lift characteristics of a trapezoidal wing-strake configuration [NASA-TP-1290] N79-16805 BOZZLE BFFICIENCY Aerodynamic performance of scarf inlets [AIAA PAPES 79-0380] A79-23510 Performance characteristics of nonaxisymmetric noziles installed on the F-18 aircraft [AIAA PAPES 79-0101] A79-23535 NOZZLE FLOW Theoretical study of simultaneous two-dimensional high-pressure and one-dimensional low-pressure flows of an ideal gas in ejector nozzles A79-24435 Numerical investigation of the gasdynamic characteristics of control nozzles A79-22435 Nouserical pressure recovery of flared fan nozzles used as inlets A79-24175	2 3 3 3 0 2 7
Assessment of state-of-the-art of in-service inspection methods for graphite epoty composite structures on commercial transport aircraft [NASA-CR-158969] N79-17255 NOWLINEAR SYSTERS Vibration and flutter investigations of aircraft with special nonlinear structural properties A79-24073 BOSE FINS Effects of stanwise blowing on the surface pressure distribution and vorter-lift characteristics of a trapezoidal wing-strake configuration [NASA-TP-1290] N79-16803 BOZZLE BFPICIENCY Aerodynamic performance of scarf inlets [AIAA PAPEE 79-0380] A79-23510 Performance characteristics of nonaxisymmetric nozzles installed on the P-18 aircraft [AIAA PAPEB 79-0101] A79-23533 HOZZLE FLOW Theoretical study of simultaneous two-dimensional high-pressure and one-dimensional low-pressure flows of an ideal gas in ejector nozzles N79-2435 Numerical investigation of the gasdynamic characteristics of control nozzles A79-22435 Total pressure recovery of flared fan nozzles used as inlets A79-24176	2 3 3 3 0 2 7
Assessment of state-of-the-art of in-service inspection methods for graphite epoty composite structures on commercial transport aircraft [NASA-CR-158969] N79-17255 NULINEAR SYSTERS Vibration and flutter investigations of aircraft with special nonlinear structural properties A79-24075 BOSE FINS Effects of spanwise blowing on the surface pressure distribution and vorter-lift characteristics of a trapezoidal wing-strake configuration [NASA-TP-1290] N79-16805 BOZZLE BFFICIENCY Aerodynamic performance of scarf inlets [AIAA PAPES 79-0380] A79-23516 Performance characteristics of nonaxisymmetric noziles installed on the F-18 aircraft [AIAA PAPES 79-0101] A79-23535 NUBERICAL Study of simultaneous two-dimensional high-pressure and one-dimensional low-pressure flows of an ideal gas in ejector nozzles NTheoretical investigation of the gasdynamic characteristics of control nozzles A79-24375 Numerical investigation of the gasdynamic characteristics of control nozzles A79-24375 Numerical pressure recovery of flared fan nozzles used as inlets A79-24176 BOZZLE GBOMETRY Performance characteristics of nonaxisymmetric nozzles installed on the F-18 aircraft [AIAA PAPES 79-0101] A79-224375 NUMERICAL investigation of the gasdynamic characteristics of control nozzles A79-24176 BOZZLE GBOMETRY Performance characteristics of nonaxisymmetric nozzles installed on the F-18 aircraft [AIAA FAPES 79-0101] A79-23532	233302277933
Assessment of state-of-the-art of in-service inspection methods for graphite epoxy composite structures on commercial transport aircraft [NASA-CR-158869] N79-17255 NOWLINEAR SYSTERS Vibration and flutter investigations of aircraft with special nonlinear structural properties A79-24075 BOSE PINS Effects of sfanwise blowing on the surface pressure distribution and vortex-lift characteristics of a trapezoidal wing-strake configuration [NASA-TP-1290] N79-16805 MOZZLE PFFCIENCT Aerodynamic performance of scarf inlets [AIAA PAPE5 79-0380] A79-23510 Performance characteristics of nonaxisymmetric nozzles installed on the P-18 aircraft [AIAA PAPE5 79-0101] A79-23537 NOZZLE FLOW Theoretical study of simultaneous two-dimensional high-pressure and one-dimensional low-pressure flows of an ideal gas in ejector nozzles Numerical investigation of the gasdynamic characteristics of control nozzles A79-22437 Numerical investigation of the gasdynamic characteristics of nonaxisymmetric nozzles installed on the F-18 aircraft [AIAA PAPE5 79-0101] A79-23537 NUMERICAL AMALYSIS	233302277933
Assessment of state-of-the-art of in-service inspection methods for graphite epoty composite structures on commercial transport aircraft [NASA-CR-158969] N79-17255 NUBLINEAR SYSTERS Vibration and flutter investigations of aircraft with special nonlinear structural properties A79-24075 BOSE FINS Effects of spanwise blowing on the surface pressure distribution and vorter-lift characteristics of a trapezoidal wing-strake configuration [NASA-TP-1290] N79-16805 BOZZLE BFPICIBNCY Aerodynamic performance of scarf inlets [AIAA PAPES 79-0380] A79-23510 Performance characteristics of nonaxisymmetric nozzles installed on the P-18 aircraft [AIAA PAPES 79-0101] A79-23535 NOZZLE PLOW Theoretical study of simultaneous two-dimensional high-pressure and one-dimensional low-pressure flows of an ideal gas in ejector nozzles A79-24437 Numerical investigation of the gasdynamic characteristics of control nozzles A79-24176 BOZZLE GBOMETRY Performance characteristics of nonaxisymmetric nozzles installed on the P-18 aircraft [AIAA PAPES 79-0101] A79-23535 A79-24176 BOZZLE GBOMETRY Performance characteristics of nonaxisymmetric nozzles installed on the P-18 aircraft [AIAA PAPES 79-0101] A79-23535 A surface source and vorticity panel method for potential flow in arbitrary and wing/body	233302277933
Assessment of state-of-the-art of in-service inspection methods for graphite epoxy composite structures on commercial transport alrcraft [NASA-CR-158969] N79-17255 NOWLINEAR SYSTERS Vibration and flutter investigations of aircraft with special nonlinear structural properties A79-24075 BOSE PINS Effects of sfanwise blowing on the surface pressure distribution and vorter-lift characteristics of a trapezoidal wing-strake configuration [NASA-TP-1290] N79-16805 MOZZLE BFPICIENCT Aerodynamic performance of scarf inlets [AIAA PAPE5 79-0380] A79-23510 Performance characteristics of nonaxisymmetric nozzles installed on the F-18 aircraft [AIAA PAPE5 79-0101] A79-23532 NOZZLE FIOW Theoretical study of simultaneous two-dimensional high-pressure and one-dimensional low-pressure flows of an ideal gas in ejector nozzles Numerical investigation of the gasdynamic characteristics of control nozzles A79-22437 Numerical investigation of the gasdynamic characteristics of nonaxisymmetric nozzles installed on the F-18 aircraft [AIA PAPE7 79-0101] A79-22437 Numerical investigation of the gasdynamic characteristics of control nozzles A79-22437 Numerical investigation of the gasdynamic characteristics of control nozzles A79-22437 NozzlE GBOMETRY Performance characteristics of nonaxisymmetric nozzles installed on the F-18 aircraft [AIAA PAPE7 79-0101] A79-23532 NOTENETCH AMANYSIS A surface source and vorticity panel method for potential flow in arbitrary and wing/body geometries	22 33 33 33 33 33 33 7 7 7 33 33 33 22
Assessment of state-of-the-art of in-service inspection methods for graphite epoxy composite structures on commercial transport aircraft [NASA-CR-158969] N79-1725; NONLINEAR SYSTERS Vibration and flutter investigations of aircraft with special nonlinear structural properties A79-2407; BOSE PINS Effects of spanwise blowing on the surface pressure distribution and vorter-lift characteristics of a trapezoidal wing-strake configuration [NASA-TP-1290] N79-1680; BOZZLE EFFICIENCT Aerodynamic performance of scarf inlets [AIAA PAPES 79-0380] A79-2353; NOZZLE PIOW Theoretical study of simultaneous two-dimensional high-pressure and one-dimensional low-pressure flows of an ideal gas in ejector nozzles NUMERICAL investigation of the gasdynamic characteristics of control nozzles A79-22437; NUMERICAL investigation of the gasdynamic characteristics of nonaxisymmetric nozzles installed on the P-18 aircraft [AIAA PAPES 79-0101] A79-2353; NUMERICAL investigation of the gasdynamic characteristics of control nozzles A79-22437; Numerical investigation of the gasdynamic characteristics of control nozzles A79-22437; Numerical investigation of the gasdynamic characteristics of nonaxisymmetric nozzles installed on the P-18 aircraft [AIAA PAPES 79-0101] A79-2353; HOMERICAL AMALYSIS A surface source and vorticity panel method for potential flow in arbitrary and wing/body geometries A79-21998; Becent advances in the solution of	22 33 33 33 33 33 33 7 7 7 33 33 33 22
Assessment of state-of-the-art of in-service inspection methods for graphite epoxy composite structures on commercial transport aircraft [NASA-CR-158969] N79-17255 NOWLINEAR SYSTERS Vibration and flutter investigations of aircraft with special nonlinear structural properties A79-24075 BOSE PINS Effects of sfanwise blowing on the surface pressure distribution and vorter-lift characteristics of a trapezoidal wing-strake configuration [NASA-TP-1290] N79-16805 MOZZLE BFFICIENCT Aerodynamic performance of scarf inlets [AIAA PAPE5 79-0380] A79-23510 Performance characteristics of nonaxisymmetric nozzles installed on the F-18 aircraft [AIAA PAPE5 79-0101] A79-23537 NOZZLE FIOW Theoretical study of simultaneous two-dimensional high-pressure and one-dimensional low-pressure flows of an ideal gas in ejector nozzles Numerical investigation of the gasdynamic characteristics of control nozzles A79-22437 Numerical investigation of the gasdynamic characteristics of nonaxisymmetric nozzles installed on the F-18 aircraft [AIAA PAPE7 79-0101] A79-22437 Numerical investigation of the gasdynamic characteristics of control nozzles A79-22437 Numerical investigation of the gasdynamic characteristics of control nozzles A79-22437 Notal pressure recovery of flared fan nozzles used as inlets A79-24176 MOZELE GBOMETRY Performance characteristics of nonaxisymmetric nozzles installed on the F-18 aircraft [AIAA PAPE7 79-0101] A79-23537 NUMERICAL AMALYSIS A surface source and vorticity panel method for potential flow in arbitrary and wing/body geometries A79-21996 Recent advances in the solution of three-dimensional flow over wings with leading	22 33 33 33 33 33 33 7 7 7 33 33 33 22
Assessment of state-of-the-art of in-service inspection methods for graphite epoxy composite structures on commercial transport aircraft [NASA-CR-158969] N79-1725; NONLINEAR SYSTERS Vibration and flutter investigations of aircraft with special nonlinear structural properties A79-2407; BOSE PINS Effects of spanwise blowing on the surface pressure distribution and vorter-lift characteristics of a trapezoidal wing-strake configuration [NASA-TP-1290] N79-1680; BOZZLE EFFICIENCT Aerodynamic performance of scarf inlets [AIAA PAPES 79-0380] A79-2353; NOZZLE PIOW Theoretical study of simultaneous two-dimensional high-pressure and one-dimensional low-pressure flows of an ideal gas in ejector nozzles NUMERICAL investigation of the gasdynamic characteristics of control nozzles A79-22437; NUMERICAL investigation of the gasdynamic characteristics of nonaxisymmetric nozzles installed on the P-18 aircraft [AIAA PAPES 79-0101] A79-2353; NUMERICAL investigation of the gasdynamic characteristics of control nozzles A79-22437; Numerical investigation of the gasdynamic characteristics of control nozzles A79-22437; Numerical investigation of the gasdynamic characteristics of nonaxisymmetric nozzles installed on the P-18 aircraft [AIAA PAPES 79-0101] A79-2353; HOMERICAL AMALYSIS A surface source and vorticity panel method for potential flow in arbitrary and wing/body geometries A79-21998; Becent advances in the solution of	22 33 33 30 22 77 33 33

A numerical prediction of typical articulated roter impedance		
rocor impedance	N79-15905	
NUEBBICAL CONTROL		
Microprocessor control of aircraft DHE		
	A79-21965	
Flight test control by means of a microprocessor. I		
	A79-24349	
A computer-controlled avionics-data acquisition		
system		
FNLF-MP-78004-0]	N79-16847	
NUMERICAL PLCS VISUALIZATION		
Computational aerodynamics development and	outlock	
/Dryden Lecture in Research for 1979/		
[AIAA PAPER 79-0129]	A79-23515	
NYLON (TBADBBARK)		
Overtest results for the 7.3-m /24-ft/ diameter		
hybrid Kevlar-29/nylon ribbon parachute		
	A79-21524	
•		
0		

OBLIQUE WINGS Lifting-line theory of oblique wings in transonic flows A79-21520 OCEAN DATA ACOULSTITIONS SYSTEMS U.S. Coast Guard utilization of remote sensing techniques for ocean surveillance A79-22673 OGIVES Computation of supersonic viscous flows over ogive-cylinders at angle of attack [AIAA PAPER 79-0131] OMEGA HAVIGATION SYSTEM 179-23517 An airborne microcomputer for radio navigation A79-23250 Omega and VIP aircraft installations [RAE-TM-RAD-NAV-66] N79-15930 ONE DIMENSIONAL FLOW Theoretical study of simultaneous two-dimensional high-pressure and one-dimensional low-pressure flows of an ideal gas in ejector nozzles A79-22437 OPERATIONAL PECELENS ATC delays - The number one problem in the next decade A79-23586 OPTICAL COMMUNICATION Air Force Space Laser Communications A79-24236 OPTIMAL CONTROL The optimal control frequency response problem in manual control --- of manned aircraft systems N79-17476 **OPTIBIZATION** To the problem of starting and airfoil-shape optimization of the supersonic compressor cascade A79-20566 Weight optimisation with flutter constraints [ARC-R/N-3823] Ejector optimization N79-15972 [AD-A061251] N79-17172 ORDNANCE Quantification of the storage logistics thermal environment --- environmental criteria for ordnance A79-22162 OSCILLATING PLOW On turbulence modeling for unsteady transonic flows [AIAA FAPTE 79-0071] A79-2354 A79-23542 Effects of periodic changes in free stream velocity on flows over airfoils near static stall A79-24214 Engineering analysis of dynamic stall A79-24215 Drag on an oscillating airfoil in a fluctuating free stream --- helicopter rotor blade application A79-24217 An experimental study of pulsating flow in a three stage axial flcw compressor A79-24221 Prediction of unsteady aerodynamic forces in high frequency oscillatory flow N79-15915 OSCILLATIONS Free oscillations of a large drop in space [AIAA PAPER 79-0225] A79-23571

OXIDATION Evaluation of motor gasoline in the jet fuel thermal oxidation tester --- fuel for gas turbine aircraft engines [ AD-A061027 ] N79-17014 Ρ PAINTS Conspicuity assessment of selected propeller and tail rotor paint schemes [FAA-AM-78-29] N79-16813 PANELS A cyclic load test for environmental durability evaluation of bonded honeycomb structure ---aircraft Al panels A79-24089 The use of panel methods with a view to problems in aircraft dynamics [NLR-MP-77009-0] N79-15916 PARACHUTE PABRICS Overtest results for the 7.3-m /24-ft/ diameter hybrid Kevlar-29/nylon ribbon parachute A79-21524 PASSENGERS Development of noise and vibration ride comfort criteria A79-22921 PAYLOADS An RPV design study N79-15946 PEENING Stress-peen straightening of complex machined aircraft parts A79-24254 PERFORMANCE PREDICTION Improved wave drag predictions using modified inear theory A79-21523 Prediction of unsteady aerodynamic forces in high frequency oscillatory flow N79-15915 N/9-1591 Flight test evaluation of predicted light aircraft drag, performance, and stability [NASA-CR-158076] N79-1594 A study of the effect of different cam designs on Mark 7 Mod 1 arresting gear performance Control of the state of N79-15943 [AD-A061486] N79-16882 analytical technique for predicting the characteristics of a flexible wing equipped with an active flutter-suppression system and λn comparison with wind-tunnel data [ NASA-TP-1367] N79-17264 PERPORMANCE TESTS Overtest results for the 7.3-m /24-ft/ diameter hybrid Revlar-29/nylon ribbon parachute 179-21524 An experimental study of pulsating flow in a three stage axial flow compressor A79-24221 Test of crash-resistant fuel system for general aviation aircraft [ PAA-RD-78-122 ] N79-16815 Test evaluation of phase III Bendix basic narrow and small community time reference scanning beam microwave landing system [FAA-RD-78-127] N79-16829 PHOSPHOBIC ACID Phosphoric acid non-tank anodize /PANTA/ process for repair bonding --- of alumnum aircraft surfaces A79-20815 An automated system for phosphoric acid anodizing of aluminum alloys A79-24107 PHOTOGRAPHIC MEASURBBENT Design and development of a system to measure the mode shapes of a vibrating, rotating helicopter blade in a vacuum N79-15937 PILOT PERFORMANCE Influence of motion wash-out filters on pilot tracking performance N79-15992 Summary report of the Human Factors Committee N79-17429 The optimal control frequency response problem in manual control --- of manned aircraft systems N79-17476

PRESSURE SENSORS

PILOT TRAINING Computer generated images for aircraft use x79-20792 Piloted Aircraft Environment Simulation Techniques [AGABD-CP-249] 879 15973 Differences between simulation and real world at the IABG air to air combat simulator with a wide angle visual system N79-15997 Hanned air combat simulation: A tool for design development and evaluation for modern fighter wearon systems and training of aircrevs N79-15998 Use of piloted simulation for studies of fighter departure/spin susceptibility N79-15999 PILOTLESS AIECENFT Propulsion --- remotely piloted vehicles N79-15950 PIPE PLOW The effect of the aerodynamic resistance of the feeder line on the operation of safety valves 179-20760 PITOT TUBES Pitot-tubes at 90 and 180 degrees of yaw A79-20793 PLASTIC ATRCRAFT STRUCTURES Sucke hazards from aircraft materials A79-20856 Advanced composite 727 elevator and 737 stabilizer programs A79-20873 Lightning protection techniques for graphite/epoxy aircraft structures A79-20875 Applicability of certain Flastics in aviation industry from viewpoint of toxicology 179-24195 PLUMES Sodar and aircraft measurements of turbulence parameters within cooling tower plumes 179-21967 PNEUBATIC CONTROL The effect of the aerodynamic resistance of the feeder line on the operation of safety valves 179-20760 POLLUTION CONTROL Hydrogen enrichment for low-emission jet combustion 179-21347 Reducing air pollutant emissions at airports by controlling aircraft ground operations A79-23744 The feasibility of controlling turbine engine test cell particulate emissions with a baghouse [AD-A061120] N N79-16855 Boundary conditions for pollution abatement of fast cock-offs and static tests FAD-A0610931 N79-17362 POLLUTION MONITORING An aircraft compatible laser induced fluorescence system - In situ and reacte measurements of trace gases A79-21989 Measurement and analysis of airport emissions A79-23741 POLYINIDE BESINS Plexible polyimide fuel tank sealants --- for military aircraft 179-20868 POLYNER CERMISTRY Thermochemical characterization of some thermally stable thermoglastic and thermoset polymers 179-22774 POLYBERS Smoke hazards from aircraft materials 179-20856 POLYUBETHANE POAR Polyurethane foams for aircraft shock mounts. 1: Polyether based foams [AD-A061482] N79-16989 POTENTIAL PLOW An alternative approach to the high aspect ratio wing with jet flar by matched asymptotic expansions 179-21997 A surface source and vorticity panel method ---for potential flow in arbitrary and wing/body deometries A79-21998

Experience with net-shape processes for titanium alloys 179-24100 POWDERED ALURINUS A feasibility study for development of structural aluminum alloys from rapidly solidified powders for aerospace structural applications [AD-A061428] N79-16 N79-16958 POWER SERIES On the evaluation of wall interference in two-dimensional ventilated wind tunnels by subsonic linear theory [ARC-B/M-3819] N79-15922 POVER SPECTRA Gust response analyses for ten general aviation aircraft using a two-degree-of-freedom power spectral technique [ ÅRAP-344 ] N79-16861 PRECIPITATION PARTICLE MEASUREMENT Cloud physics observations inside hallstorms with an armored aircraft data system A79-21960 PREDICTION ABALYSTS TECHNIQUES Engineering analysis of dynamic stall A79-24215 Numerical predictions of the unsteady lift development on airfoils in a viscous fluid A79-24216 Blown flap noise prediction [NASA-CR-158978] N79-1 The prediction of lightning-induced voltages on metallic and composite aircraft N79-16648 879-17422 PRESSURE DISTRIBUTION Effect of the entropy layer on the hypersonic flow around aerodynamic control surfaces A79-21418 Improved wave drag predictions using modified linear theory A79-21523 Hypersonic flow over conical wing-body combinations A79-22000 The effect of a transversely injected stream on the flow through turbine cascades. III -Influence of aspect ratio [ASME PAPER 78-GT-24] A79-22330 Some features of the unsteady pressure field in transonic airfoil buffeting A79-23550 [AIAA PAPER 79-0351] Effects of spanwise blowing on the surface pressure distribution and vortex-lift characteristics of a trapezoidal wing-strake configuration FNASA-TP-12901 N79-16803 PRESSURE EFFECTS Experimental investigation of effects of jet decay Tate on jet-induced pressures on a flat plate: Tabulated data [NASA-CR-158990] N79-1 N79-15941 PRESSURE GRADIENTS An experimental investigation into the influence of acoustic disturbances on the development of a turbulent boundary layer [ARC-R/H-3825] N79-16238 Pressure modeling of vertically burning aircraft materials
[ EC78-EI-29 ] N79-16932 PRESSURE MEASUREMENTS Floctuating loads measured on an over-the-wing supersonic jet model [NASA-TP-1366] N79 N79-16641 Measurements of acoustic sources in motion [NASA-IM-78819] PRESSURE OSCILLATIONS N79-16649 Experimental investigation of unsteady phenomena in vaneless radial diffusers
[ASHE PAPER 78-GT-23] A79-22329 PRESSURE RECOVERY Total pressure recovery of flared fan nozzles used as inlets 179-24178 PRESSURE REGULATORS Pressure-controlled thermal expansion molding of advanced composite RPV wing structure A79-24093 PRESSURE SENSORS Pitot-tubes at 90 and 180 degrees of yaw A79-20793

PORDER METALLURGY

PROBLEM SOLVING

SUBJECT INDEX

An omnidirectional, tilt insensitive, wind speed threshold detector A79-21915 The Dulles Airport pressure-sensor array for qust-front detection - System design and preliminary results A79-21919 PROBLEM SOLVING Aerodynamic inputs for problems in aircraft Aerodynamic inputs for problems in aircraft dynamics, volume 2 [VKI-LS-99-VOI-2] N79-1! PROCESS CONTBOL (INDUSTRY) Material and process control - Aircraft integral N79-15914 fuel tanks A79-24122 PROCORRERT Current deficiences in simulation for training N79-15974 PRODUCT DEVELOPMENT Present and future developments in aerospace materials and structures A79-24081 PRODUCTION BUGINEERING Manufacture of ring rolled components for gas turbine engines A79-20884 Reliability based quality /BBQ/ technique for evaluating the degradation of reliability during manufacturing --- for army helicopter systems and components A79-23631 Composite wing/fuselage integral concept A79-24078 The PABST program - A validation of bonding primary structure --- Primåry Adhesively Bonded Structure Technology for aluminum aircraft parts A79-24083 Cast aluminum structures technology --- for large primary aircraft A79-24084 PROJECT HANAGEBERT Current deficiences in simulation for training N79-15974 PROJECT PLANNING Overview of NASA general aviation program N79-15962 Engineering and development program plan: Terminal/tower control [FAA-ED-14-2A] N79-16832 PROPELLER BLADES Conspiculty assessment of selected propeller and tail rotor paint schemes [PAN-AM-78-29] N79-1 N79-16813 The analysis of propellers including interaction effects [NASA-CE-158111] N79-16851 PROPELLERS Response and other characteristics of a flat bladed, dual pitch propeller anemometer A79-21914 PROPULSION A model of external burning propulsion [AIAA PAPER 79-0358] A79-23549 PROPULSION SYSTEM COMPIGURATIONS Projected aircraft systems development [AAS PAFER 78-194] A79-21278 Propulsion --- remotely filoted vehicles N79-15950 PROPULSICE SYSTEM PERFORMANCE Effect of fcrward velocity and crosswind on the reverse-thrust performance of a variable-pitch fan engine [AIAA PAPER 79-0105] LAING FAFER /9-0105] Bnergy efficient engine: Propulsion system-aircraft integration evaluation [NASA-CF-159488] PROTECTIVE COATINGS A79-23512 N79-16850 Lightning protection techniques for graphite/epoxy aircraft structures 179-20875 Exploratory development of an overhaul coating process for gas turbine proponents [AD-A061270] N79-N79-16854 Relicopter icing research N79-17421 PTROIVSIS Smoke hazards from aircraft materials 179-20856

## Q

OUNTITY CONTROL Reliability based quality /RBQ/ technique for evaluating the degradation of reliability during manufacturing --- for army helicopter systems and components A79-23631 Material and process control - Aircraft integral fuel tanks A79-24122 QUIET BEGINE PROGRAM Advanced composite fan frame for the Quiet Clean Short-Haul Experimental Engine /QCSEE/ A79-20879 Effect of forward velocity and crosswind on the reverse-thrust performance of a variable-pitch fan engine [AIAA PAPER 79-0105] A79-23512 R RADAR BEACONS Airborne measurements of ATCRBS fruit [ATC-84] N79-16823 FAA BCAS concept, appendices A-E [FAA-EM-78-5-3-A] N79-16830 FAA BCAS concept, appendices F-M [FAA-EM-78-5-3-B] N79-16831 RADAR DATA The future - ARTS III --- Automated Radar Terminal Systems for air traffic control A79-22705 BADAR DETECTION Applied ECM. Volume 1 --- Book A79-21800 RADAR ECHORS Echo interpretation of severe storms on airport surveillance radars [AD-A061085] N79-17123 BADAR BOUIPHENT Bvolution of a TRACON --- terminal guidance system for New York area airports A79-23597 RADAR MEASURRNENT Airborne measurements of ATCRBS fruit [ATC-84] N79-16823 RADIAL DISTRIBUTION Effect of compressor geometry on the unsteady regimes of a low speed compressor [ONERA, TP NO. 1978-68] A7 179-24219 RADIAL PLOW Method for design and manufacture of the stage of a radial ccupressor A79-24196 BADIO COMMUNICATION Analysis of noise in US army aircraft [AD-A061351] N79-16844 RADIO FREQUENCY INTERPERENCE Omega and VIF aircraft installations [RAE-TB-RAD-NAV-66] N79-15930 BADIO BAVIGATION An airborne microcomputer for radio navigation A79-23250 REDORRS Radome design/fabrication criteria for supersonic BW alrcraft --- EF-111 A79-24091 BANJET ENGINES Hot isostatic pressing structural materials for ramjet applications A79-24103 Introductory studies of SOFRAM, a RAM engine with solid propellant [FOA-C-20229-D3] RABBFIED GAS DYNAMICS N79-17022 The low-density channel of the Aerodynamic Institute A79-20761 BAY TRACING Computation of the radiation characteristic of antennas on complicated structures in the high frequency case. Principle of the geometrical theory of diffraction [DFVIE-FB-78-02] N79-10 N79-16184 BEACTION KINETICS Alternative hydrocarbon fuels: Combustion and chemical kinetics --- synthetic aircraft fuels [AD-A061050] N79-17011

BOTABY WINGS

REAL TIME OPERATION Real-time simulation in air traffic control A79-23850 BECONNAISSANCE AIBCRAFT Design and operation of Epervier reconnaissance RPV 179-15952 RECOVERABILITY Launch and Recovery --- technology assessment N79-15951 REGRESSION ANALYSIS On the application of certain statistical methods to wind-tunnel testing [ARC-CP-1390] N79-15919 RELIABILITY AWALYSIS Estimation of reliability from multiple independent grouped censored samples with failure times known A79-23643 RELIABILITY ENGINEERING Reliability and maintainability growth of a modern, high performance aircraft, the P-14A A79-23629 Reliability based guality /RBQ/ technique for evaluating the degradation of reliability during manufacturing --- for army helicopter systems and components A79-23631 CP-140 aircraft reliability program - A 'tailored' management approach A79-23632 BENOTE SENSORS AV-AWOS and AUTOB - An update --- Aviation Automated Weather Observation System and AUTomated OBservation systems A79-21920 A five channel MSS for aircraft platform A79-22578 Infrared remote sensing on geothermal areas by helicopter A79-22620 D.S. Coast Guard utilization of remote sensing techniques for ocean surveillance A79-22673 Operational aspects of remote sensing from aircraft [NLB-MP-77036-U1 N79-17304 REMOTELY PILOTED VEHICLES Remotely piloted vehicles - aerodynamics and related topics, volume 1 [VKI-LS-101-VOL-1] N N79-15944 Introduction tc, ground station systems of, and civil applications of remotely piloted vehicles N79-15945 An RPV design study N79-15946 Aerodynamics 879-15947 Remotely filoted vehicles - aerodynamics and related topics, volume 2 [VKI-LS-101-VCL-2] N N79-15949 Propulsion --- remotely filoted vehicles N79-15950 Launch and Recovery --- technology assessment N79-15951 pesign and operation of Epervier reconnaissance RP N79-15952 Feasibility study of mini-RPV for attack N79-15953 Bighly maneuverable aircraft technology --remotely pilcted research vehicle N79-16871 REPORTS 20BTS The Shock and Vibration Digest, volume 10, no. 9 N79-17046 REQUIREMENTS Visual simulation requirements and hardware 879-15983 RESEARCH NACA research on hydrogen for high altitude aircraft N79-16999 Helicopter icing research N79-17821 RESEARCH AND DEVELOPMENT The role of fluid mechanics in aviation technology {DGLR PAPER 78-218} A79-204 A79-20477 Research and development in the area of fluid mechanics and aerodynamics in the Federal Republic of Germany [DGLR PAPER 78-223]

BESBARCH BANAGEBENT Overview of NASA general aviation program N79-15962 General aviation energy-conservation research programs N79-15963 RESEARCE PROJECTS NASA plans and programs in support of integrated ATC development A79-23588 BESOLUTICS Visual criteria for out of the cockpit visual scenes N79-15976 RESONANT VIBRATION Experimental evaluation of the effect of inlet distortion on compressor blade vibrations N79-16300 [NASA-IM-79066] BIBBON PABACEUTES Overtest results for the 7.3-m /24-ft/ diameter hybrid Kevlar-29/nylon ribbon parachute A79-21524 RIDING QUALITY Development of noise and vibration ride comfort criteria A79-22921 B-1 ride control N79-16876 RIGID BOTORS Parameter identification applied to analytic hingeless rotor modeling A79-22475 Gust response and its alleviation for a hingeless helicopter rotor in cruising flight [AD-A061134] N79-16862 BINS Jet cooling at the rim of a rotating disk [ASME PAPEB 78-GT-25] A79-22331 BING STRUCTORES Manufacture of ring rolled components for gas turbine engines A79-20884 Separation and collision risk in air traffic control A79-23858 BOADS Roads and runways, snow removal and detcing techniques. A bibliography with abstracts [NTIS/PS-78/1284/5] N79-16884 BOCKET BEGINES Configuration development study of the X-24C hypersonic research airplane, phase 2 [NASA-CR-145074] N79-16839 BOCKET NOZZLES Performance characteristics of nonaxisymmetric nozzles installed on the P-18 aircraft [AIAA PAPER 79-0101] A79-23532 RODS Analysis of radiation patterns of interaction tones generated by inlet rods in the J115D engine [NASA-TM-79074] N79-15960 ROLL Aerodynamics of slender bodies at high angles of attack A79-22393 BOLLER BEARINGS A functional evaluation of a thrust carrying cylindrical roller bearing design [ASME PAPER 78-LUB-28] A A79-23241 BOTARY WINGS Belicopter aerodynamics
[DG1R PAPER 78-225] A79-20482 An advanced composite helicopter main rotor hub A79-20876 A calculation of rotor impedance for howering articulated-rotor helicopters A79-21521 Theoretical modeling of high-speed helicopter impulsive noise A79-22474 A numerical prediction of typical articulated rotor impedance N79-15905 Design and development of a system to measure the mode shapes of a vibrating, rotating helicopter blade in a vacuum N79-15937

A79-20481

Experimental investigation of effects of blade tip geometry on loads and performance for an articulated rotor system [NASA-TP-1303] N79-15938 Artificial icing test phobic coatings on OB-1H belicopter retor blades [AD-A059875] N79-15954 Impedance measurements on a spinning model helicopter rctor [ARC-CP-1389] N79-15955 Aeroelastic response and stability of a coupled rotor/support system with application to large horizontal axis with turbines N79-16346 Interactional aerodynamics of the single rotor helicopter configuration. Volume 2-A: Harmonic analyses of airframe surface pressure data, runs 7-14, forward section [AD-A061359] N79-16807 Interactional aerodynamics of the single rotor helicopter configuration. Volume 2-C: Harmonic analysis of airframe surface pressure data, runs 7-14, aft section [AD-A061360] N79-16808 Interactional aerodynamics of the single rotor helicopter configuration. Volume 2-D: Harmonic analyses of airframe surface pressure data, runs [AD-A061079] Interactional aerodynamics of the single rotor belicopter configuration. Volume 2-F: Harm N79-16809 Harmonic analyses of airframe surface pressure data, runs 15-22, aft section [AD-A061080] N79-168 N79-16810 Interactional aerodynamics of the single rotor helicopter configuration. Volume 2-6: Harmonic analyses of airframe surface pressure data, runs 23-33, forward section [AD-A061361] N79-16811 Gust response and its alleviation for a hingeless helicopter rotor in cruising flight [AD-A061134] N79-16862 ROTATING DISKS Jet cooling at the rim of a rotating disk (ASME PAPER 78-GT-25] A79-22331 ROTATING SHAFTS A functional evaluation of a thrust carrying cylindrical roller bearing design [ASME PAPER 78-LUE-28] A A79-23241 Impedance measurements on a spinning model helicopter rctor [ARC-CP-1389] N79-15955 ROTATING STALLS Effects of periodic changes in free stream velocity on flows over airfoils near static stall A79-24214 A fundamental criterion for the application of rotor casing treatment --- in axial flow compressors A79-24220 ROTOR ABBODYNAMICS Relicopter aerodynamics [DGLR PAPER 78-225] A79 A calculation of rotor impedance for hovering 179-20482 articulated-rotor helicopters A79-21521 Parameter identification applied to analytic hingeless rotor modeling 179-22475 Calculated howering helicopter flight dynamics with a circulation-controlled rotor A79-24179 Effects of periodic changes in free stream velocity on flows over airfoils near static stall A79-24214 Drag on an oscillating airfoil in a fluctuating free stream --- helicopter rotor blade application A79-24217 Wake induced time-variant aerodynamics including rotor-stator axial spacing effects A79-24218 A fundamental criterion for the application of rotor casing treatment --- in axial flow compressors A79-24220

Interactional aerodynamics of the single rotor helicopter configuration. Volume 2-A: Harmonic analyses of airframe surface pressure data, runs 7-14, forward section [AD-A061359] N79-16807 Interactional aerodynamics of the single rotor helicopter configuration. Volume 2-C: Harmonic analysis of airframe surface pressure data, runs 7-14, aft section [AD-A061360] N79-16808 Interactional aerodynamics of the single rotor helicopter configuration. Volume 2-D: Harm Harmonic analyses of airframe surface pressure data, runs 15-22, forward section [AD-A061079] N79-16809 Interactional aerodynamics of the single rotor helicopter configuration. Volume 2-P: Harmonic analyses of airframe surface pressure data, runs 15-22, aft section [AD-A061080] N79-16810 Interactional aerodynamics of the single rotor helicopter configuration. Volume 2-G: Barmonic analyses of airframe surface pressure data, runs 23-33, forward section [AD-A061361] N79-16811 Effect of casing treatment on performance of a two-stage bigh-pressure-ratio fan [NASA-TP-1409] N79-16852 BOTOR BLADES ROTOR BLADES
Periodically unsteady flow in an imbedded stage of
a multistage, amal-flow turbomachine
[ASMP PAPEN 78-GT-6] A79-22328
ROTOR BLADES (TURBOMACHINENY)
Wind-tunnel impellers in fiber-composite design
for the Swiss Aircraft Works in Emmen, Switzerland
[DGLE PAPEN 78-196] A79-20496
Nethod for design and manufacture of the stage of
a radial compressor
A79-24196 A79-24196 A fundamental criterion for the application of rotor casing treatment --- in axial flow compressors A79-24220 Effect of casing treatment on performance of a two-stage high-pressure-ratio fan [NASA-TP-1409] N79-16852 BOTORCEAPT AIRCEAPT Mission environment simulation for Army rotorcraft development: Requirements and capabilities N79-15977 RUNWAY LIGHTS Evaluation of threshold and prethreshold lights for medium intensity approach lighting systems [FAA-NA-78-44] N79-1 N79-16878 RENWAYS A method to determine the delays of landing aircraft with respect to runway capacity [NLR-MP-77016-0] N79-16835 Roads and runways, snow removal and deicing techniques. A bibliography with abstracts [NTIS/PS-78/1284/5] N79-16884 RUSTING Influence of corrosion damage on fatigue crack initiation [NLE-TE-75080-01 N79-17269 S

SAFETY DEVICES The effect of the aerodynamic resistance of the feeder line on the operation of safety valves A79-20760 SAFETY FACTORS Some environmental and safety aspects of using hydrogen as a fuel A79-20774 SAFRTY MANAGEMENT Conspicuity assessment of selected propeller and tail rotor paint schemes [FAA-AM-78-29] N79-16813 Summary report of the Human Factors Committee N79-17429 SATELLITE NETWORKS Strategic satellite communications come of age ---Air Force airborne and ground UHP teletype terminals A79-21350

SOUND NAVES

SATELLITE SOLAE ENERGY CONVERSION Aerospace and military - Progress in space structure research, aircraft landing systems, integrated optics, and digital communications A79-20559 SEALERS Material and process control - Aircraft integral fuel tanks 179-20122 Adhesive sealing - A fuel leak deterrent --- for aircraft tanks A79-24123 Development and flight test evaluation of fuel tank sealants for Mach 3+ aircraft 179-24124 Dynamic laboratory evaluation of integral fuel-tank sealants 179-24125 SEALS (STOPPERS) Flexible polyimide fuel tank sealants --- for military aircraft A79-20868 SECONDARY FLOW Study of mean- and turbulent-velocity fields in a large-scale turbine-vane passage [NASA-CR-3067] N79-16853 SENSITIVITY A sensitivity analysis for the P100 turbofan engine using the multivariable Nyguist array ---feedback control design A79-23797 SEPARATED FLOW Experimental results on boundary layers and detached flows [DGIR PAPER 78-220] A79-20479 Effect of compressor geometry on the unsteady regimes of a low speed compressor [ONERA, TP NO. 1978-68] A79-24219 new boundary-layer interaction techniques for separated flows [NASA-TH-78690] N79-16802 SERVICE LIPE Analytical life estimation for helicopter components [DGIR FAPER 78-195] A79-2 Estimation of the useful life of the lower chord A79-20495 of the girder of the FC-7 "Turbc-Trainer" [DGLR PAPER 78-198] A79-20498 SHAKERS A second series of exploratory acoustic fatigue tests using a shaker [NLR-TR-78002-0] N79-17270 SHAPES A theoretical investigation of forebody shapes designed for natural laminar boundary-layer flow [NASA-TP-1375] N79-15903 SHARP LEADING EDGES Recent advances in the solution of three-dimensional flow over wings with leading edge wortex separation [AIAA PAPER 79-0282] A79-23562 SHEAR STRESS IDADES a computer program for determining the shear, bending moment and axial loads for fuselage type structures [NASA-CR-151905] N79 N79-17262 SHIPS Jet-induced aerodynamics of V/STOL aircraft over a moving deck [AIAA PAPEB 79-0337] A79-23556 SHOCK ABSOBBBBS Polyurethane foams for aircraft shock mounts. 1: Polyether based foams [AD-A061482] N79-16989 SHOCK LAYERS Hypersonic flow over conical wing-body combinations A79-22000 SHOCK WAVES Investigation of cross flow shocks on delta wings in supersonic flow [AIAA PAPEE 79-0345] A79-23: SHORT HAUL AIRCRAFT A79-23551 Advanced composite fan frame for the Quiet Clean Short-Baul Experimental Engine /QCSPE/ A79-20879 SHORT TAKBOFF AIRCRAFT Bandling gualities of a simulated STCL aircraft in natural and computer-generated turbulence and shear N79-15981

SIDBBANDS Capture-effect and sideband-reference glide-slope performance in the presence of deep snow 1977. [EEE-36-1] N79-SIKOBSET AIBCRAFT -1978 N79-16833 Sikorsky S-76 stresses performance A79-22839 SILICON Artificial icing test phobic coatings on UB-18 helicopter rotor blades [AD-A059875] 879-15954 SINGULABITY (MATERNATICS) A surface source and vorticity panel method ---for potential flow in arbitrary and wing/body geometries A79-21998 SKIN (STRUCTORAL MEMBER) Advanced composite cover to substructure attachment technology --- for aircraft wing skin A79-24079 SKIN TEMPERATURE (NON-BIOLOGICAL) Quantification of the storage logistics thermal environment --- environmental criteria for ordnance A79-22162 Temperature measurements on the Vickers Viscount stabilizer in flight under icing conditions [FFAP-A-396] N79-16845 SLENDER BODIES Experimental results on boundary layers and detached flows [DGLB PAPER 78-220] A79-20479 Aerodynamics of slender bodies at high angles of attack 179-22393 SLENDER WINGS An alternative approach to the high aspect ratio wing with jet flap by matched asymptotic expansions A79-21997 Non-conical flow past slender wings with leading edge vortex sheets [ARC-R/8-3814] N79-15920 SHOKE Smoke hazards from aircraft materials A79-20856 SHOW Capture-effect and sideband-reference glide-slope performance in the presence of deep snow 1977 -1978 [228-36-1] N79-16833 Roads and runways, snow removal and deicing techniques. A bibliography with abstracts [NTIS/PS-78/1284/5] N79-16884 SOLAR CBLLS The Sunship --- solar powered airship design A79-22324 SOLID BOCKET PROPELLANTS Introductory studies of SOPRAH, a RAH engine with solid propellant [POA-C-20229-D3] N79-17 N79-17022 SOLIDIFICATION A feasibility study for development of structural aluminum alloys from rapidly solidified powders for aerospace structural applications [AD-A061428] N79-16958 SONIC BOOMS On the loudness of sonic booms and other impulsive sounds --- auditory perception [UTIAS-236] N79-17658 SOUND DETECTING AND BANGING Sodar and aircraft measurements of turbulence parameters within cooling tower plumes A79-21967 Simultaneous measurements of turbulence in the lower atmosphere using sodar and aircraft A79-21968 SOUND PRESSURE Free oscillations of a large drop in space [AIAA PAPEE 79-0225] SOUND \$BANSMISSION A79-23571 General aviation interior noise study N79-16640 SOUND WAVES Analysis of radiation patterns of interaction tones generated by inlet rods in the JT15D engine [NASA-TM-79074] N79-1596 N79-15960 Jet noise radiation from discrete vortices [ABC-R/M-3826] N79-16652 SPACE PROCESSING

#### SPACE PROCESSING Free oscillations of a large drop in space [AIAA PAPER 79-0225] SPACECRAFT COMPONENTS 179-23571 Failure analysis of aerospace components A79-24235 SPECTRAL SIGNATURES On the loudness of sonic booms and other impulsive sounds --- auditory perception [UTIAS-236] N79-17658 SPECTEUM ANALYSIS Experimental investigation of unsteady phenomena in vaneless radial diffusers [ASME PAPIE 78-GT-23] A79-2 A79-22329 SPIN TESTS Use of piloted simulation for studies of fighter departure/spin susceptibility N79-15999 STABILITY DERIVATIVES The estimation of lateral-directional aerodynamic derivatives at subsonic speeds N79-15909 A review of methods for obtaining subsonic longitudinal aerodynamic derivatives N79-15910 Transonic/supersonic longitudinal aerodynamic derivatives --- prediction methods in aircraft design N79-15911 Transonic/supersonic lateral aerodynamic derivatives --- stability and control estimates for aircraft design N79-15913 STABILIZERS (PLUID DIMANICS) Advanced composite 727 elevator and 737 stabilizer Frograms A79-20873 Temperature measurements on the Vickers Viscount stabilizer in flight under icing conditions [ FFAP-A-396] N79-16845 STAGNATION PRESSURE The effect of a transversely injected stream on the flow through turbine cascades. III -Influence of aspect ratio [ASHE PAPER 78-GT-24] A79-A79-22330 STANDARDIZATION Standard avionic module study [AD-A061349] N79-16846 STATIC BLECTBICITY Static electricity hazards in aircraft fuel systems [AD-A061450] Summary report of the Lightning and Static N79-17012 Electricity Committee N79-17427 STATIC TESTS Boundary conditions for pollution atatement of fast cock-offs and static tests [AD-A061093] STATISTICAL ANALYSIS N79-17362 Annual review of aircraft accident data: general aviation, calendar year 1977 N79-15925 Arcraft accident reports: Brief format US Civil Aviation issue number 5 - 1976 accidents [MTSB-BA-77-3] N79-159 ¥79-15926 STATISTICAL COBBBIATION The development of a parametric method of measuring fin fatigue loads based on flight measurements on a lightning Mk.15 [ARC-B/H-3824] N79-15956 STATOR BLADES Wake induced time-variant aerodynamics including rotor-stator axial spacing effects A79-24218 A79-Bffect of casing treatment on performance of a two-stage high-pressure-ratio fan [NASA-TF-1409] N79-STOCHASTIC PROCESSES N79-16852 Separation and collision risk in air traffic control A79-23858 STORICE Quantification of the storage logistics thermal environment --- environmental criteria for ordnance A79-22162 STORES (BETEOBOLOGY) Echo interpretation of severe storms on airport surveillance radars [AD-A061085] N79-17123

#### SUBJECT INDEX

STRAIN GAGES The development of a parametric method of measuring fin fatigue loads based on flight measurements on a lightning Mk.T5 [ARC-R/M-3824] N79-15956 STRAPDOWN INBETIAL GUIDANCE The implementation and application of a sensor interfacing unit for strapdown inertial systems [NAL-TR-532] N79-16821 STRATOSPHERE A comparison of temperatures and winds reported by the Concorde SST with data obtained from ravinsonde and satellite A79-21991 STRESS ABALYSIS Stress-peen straightening of complex machined aircraft parts A79-24254 Structural analysis of hollow blades: Torsional stress analysis of hollow fan blades for aircraft jet engines [NAL-IR-533] STRESS HEASUBEMENT N79-17261 A second series of exploratory acoustic fatigue tests using a shaker [NLR-TR-78002-0] N79-17270 STRUCTURAL ANALYSIS Towards a realistic structural analysis/design system --- computerized aircraft design A79-22946 Adaptive approximations in finite element structural analysis --- for aircraft components A79-22951 Structural analysis of hollow blades: Iorsional stress analysis of hollow fan blades for aircraft jet engines [NAL-TE-533] N79-17261 STRUCTUBAL DESIGN Towards a realistic structural analysis/design system --- computerized aircraft design A79-22946 A theoretical investigation of forebody shapes designed for natural laminar boundary-layer flow [NASA-TP-1375] N79-15903 Design outline for a new multiman ATC simulation facility at NASA-Ames Research Center N79-17501 STRUCTURAL DESIGN CRITERIA Radome design/fabrication criteria for supersonic EW aircraft --- EP-111 A79-24091 Temperature/humidity criteria for advanced composite structures A79-24131 Summary report of the Aircraft Design Committee N79-17430 STRUCTURAL BEGINBERING A feasibility study for development of structural aluminum alloys from rapidly solidified powders for aerospace structural applications [AD-A061428] N79-16958 Some engineering property comparisons for 7050 and AZ 74.61 die forgings [NLR-NP-77040-U] N79-1696 N79-16968 STRUCTURAL PAILURE Analytical life estimation for helicopter components [CGIR PAPEB 78-195] A79-20495 The role of metallurgy in aircraft accident investigation and litigation A79-22710 The development of a parametric method of measuring fin fatigue loads based on flight measurements on a lightning Mk.T5 [ARC-R/M-3824] N79-15956 STRUCTURAL RELIABILITY Material and process control - Aircraft integral fuel tanks A79-24122 STRUCTURAL STRAIN Bibliography on the fatigue of materials, components and structures. Volume 2 - 1951-1960 --- Eook A79-21725 STRUCTURAL VIBRATION Engineering studies of aircraft hydraulic drives - Russian book A79-20671

SWEEP EPPECT

Vibration and flutter investigations of aircraft with special nonlinear structural properties A79-24073 The Shock and Vibration Digest, volume 10, no. 9 N79-17046 SUBSORIC PLUTTER Unsteady flows --- subscnic and supersonic aeroelasticity oscillating airfoils and displacement bodies [DGIR PAPER 78-222] 179-20480 SUBSONIC SPEED The estimation of lateral-directional aerodynamic derivatives at subsonic speeds N79-15909 A review of methods for obtaining subsonic longitudinal aerodynamic derivatives 879-15910 SUBSONIC WIND TUNNELS ONERA Wind tunnels --- Fauga pressurized subsonic and CERI transonic induction operations A79-21192 SUCTION Suction fuel supply systems for turbine powered general aviation aircraft A79-24304 SULPOR Ion chromatographic determination of sulfur in fuels A79-21222 SUDBRCONDUCTIVITY System considerations for airborne, high power superconducting generators A79-20548 SUPERCRITICAL FLOW Calculation of the planar supercritical flow over a NASA supercritical profile [NASA-CE-111888] N79-15904 SUPEBCRITICAL WINGS Research and development in the area of fluid mechanics and aerodynamics in the Federal Republic of Germany [DGIR PAPEF 78-223] A79-Some features of the unsteady pressure field in A79-20481 transonic airfoil buffeting (AIAA PAPES 79-0351) A79-The design of supercritical wings by the use of three-dimensional transcnic theory A79-23550 [NASA-TF-1400] N79-16804 SUPERPLASTICITY Superplastic forming/diffusion bonding technology in the USAF/McDonnell BIATS program --- Built-up Low-cost Advanced Titanium Structures for F-15 179-24082 SUPERSONIC AIRCRAFT Research and development in the area of fluid mechanics and aerodynamics in the Federal Republic of Germany [DGIR PAPER 78-223] A79-20481 Impact of cruise speed on productivity of supersonic transforts [AIAA PAPER 79-0231] A79-Development and flight test evaluation of fuel A79-23570 tank sealants for Mach 3+ aircraft 879-20120 SUPERSONIC ATRIOTLS Effects of turbulence model selection on the prediction of complex aerodynamic flows [ATAA PAPER 79-0070] A79-2 Some features of the unsteady pressure field in A79-23541 transonic airfoil buffeting [AIAA PAPER 79-0351] A79-23550 SUPERSONIC COMPRESSORS To the problem of starting and airfoil-shape optimization of the supersonic compressor cascade A79-20566 SUPERSONIC CRUISE AIRCRAFT RESPARCE Propulsion integration of a supersonic cruise strike-fighter [AIAA PAPER 79-0100] A79-23531 Pluctuating loads measured on an over-the-wing supersonic jet mcdel [NASA-TP-1366] N79-N79-16641 SUPBBSONIC DIPPUSPES The flow at the inlet and in the throat region of a plane supersonic air intake A79-21420 Ejectcr optimizaticn [AD-A061251] N79-17172

SUPERSONIC DRAG Improved wave drag predictions using modified linear theory A79-21523 SUPERSONIC PLIGHT A model of external burning propulsion [ATAA PAPEB 79-0358] A79-23 Design and demonstration of a system for routine, 179-23549 boomless supersonic flights [FAA-RD-77-72] N79-16828 SUPERSONIC PLOW Influence of the transverse curvature of the lower surface on the conical supersonic flow field on a delta vehicle A79-21635 Experimental study on flow in a supersonic centrifugal impeller [ASME PAPER 78-GT-2] A79-22327 Computation of supersonic viscous flows over ogive-cylinders at angle of attack [AIAA FAPPE 79-0131] A79-23 Investigation of cross flow shocks on delta wings A79-23517 IN SUPERSONIC flow [AINA PAPER 79-0345] A79-23551 Influence of fundamental parameters on the supersonic base flow problem in presence of an enhaust jet [AIAA PAPER 79-0133] SUPBRSONIC FLOTTER Unsteady flows --- subsonic and supersonic aeroelasticity oscillating airfoils and 179-23578 displacement bodies [DGLR PAPER 78-222] SUPERSONIC SPEEDS 179-20480 Computer calculation of aerodynamic characteristics of aircraft at supersonic velocities A79-21634 Transonic/supersonic longitudinal aerodynamic derivatives --- prediction methods in aircraft design N79-15911 Transonic/supersonic lateral aerodynamic derivatives --- stability and control estimates for aircraft desian N79-15913 SUPERSONIC TRANSPORTS Projected aircraft systems development [AAS PAPER 78-194] Impact of cruise speed on productivity of A79-21278 supersonic transports [AIAA PAPEE 79-0231] SUPERSONIC TURBINES A79-23570 Aurodynamics and heat transfer of transonic turbine blades at off-design angles of incidence A79-24295 SUPERSONICS Improved wave drag predictions using modified linear theory A79-21523 SUPPORT SYSTEMS The logistics of life cycle cost --- in operations and support systems for fighter aircraft A79-23628 SURFACE FINISHING The comparative evaluation of prebond surface treatments for titanium --- military aircraft structures A79-24086 An automated system for phosphoric acid anodizing of aluminum alloys A79-24107 SUBVBILLANCE RADAR The future - ARTS III --- Automated Radar Terminal Systems for air traffic control A79-22705 Echo interpretation of severe storms on airport surveillance radars [AD-A061085] N79-17123 SUBARAS Operational aspects of remote sensing from aircraft [NLB-MP-77036-0] SWBBP BFFBCT N79-17304 The influence of sweep on the aerodynamic loading of an oscillating NACA0012 airfoil. Volume 2: Data report [NASA-CB-1453501 N79-16801 SWEPT WINGS

#### SUBJECT INDEX

SWEPT WINGS Computational transonic design procedure for three-dimensional wings and wing-body combinations [AIAA PAPEF 79-0344] A79-23552 Recent advances in the solution of three-dimensional flow over wings with leading edge wortex separation [ATAN PAPER 79-0282] A79-2: A79-23562 On the stability of the boundary layer cn a transonic swept wing [AIAA FAPFF 79-0264] A79-23 Amplification factors at transition on an unswept A79-23563 wing in free flight and on a swept wing in wind tunnel --- aircraft stability analysis [AIAA PAPER 79-0267] 179-23564 SVIRIING Some low speed experimental results on the effects of swirl and velocity distribution on an axi-symmetric jet A79-21999 SYNTHETIC FUELS Evaluation of the application of some gas chromatographic methods for the determination of properties of synthetic fuels [NASA-TH-79035] N79-16930 Alternative hydrocarbon fuels: Concustion and chemical kinetics --- synthetic aircraft fuels [AD-A061050] N79-17011 SYSTEM EFFECTIVENESS Feasibility study of mini-RPV for attack N79-15953 SYSTEMS ENGINEERING System considerations for airborne, high power superconducting generators A79-20548 The Dulles Airport pressure-sensor array for gust-front detection - System design and preliminary results A79-21919 Advanced weapons carriage concepts through Integrated design --- for aircraft [AIAA PAPER 79-0092] Air Force Space Laser Communications A79-23534 179-24236 Design and development of a system to measure the mode shapes of a vibrating, rotating helicopter blade in a vacuum N79-15937 Evaluation of laminar flow control system concepts for subsonic commercial transport aircraft [NASA-CE-158976] 879-15942 SYSTERS HANAGEMENT Impact of area navigation on controller productivity and ATC system caracity [FAA-BD-78-51] N79-16825

#### Т

T-28 AIRCRAFT Cloud physics cbservations inside hailstorms with an armored aircraft data system A79-21960 T-55 ENGINE Effect of forward velocity and crosswind on the reverse-thrust performance of a variable-pitch fan engine [AINA PAPER 79-0105] A79-23512 TABLES (DATA) Annual review of aircraft accident data: US general aviation, calendar year 1977 N79-15925 TACAN Motion and force cuing requirements and techniques for advanced tactical aircraft simulation N79-15991 TAIL ASSEMBLIES Extensive cost reduction studies: Composite empennage component - L-1011 commercial airliner A79-20807 TAIL BOTORS Interactional aerodynamics of the single rotor belicopter configuration. Volume 2-C: Harmonic analysis of airframe surface pressure data, runs 7-14, aft section [AD-A061360] N79-16808

Interactional aerodynamics of the single rotor helicopter configuration. Volume 2-P: Barmonic analyses of airframe surface pressure data, runs 15-22, aft section [AD-A061080] N79-16810 Conspiculty assessment of selected propeller and tail rotor paint schemes [FAA-AM-78-29] N79-10 N79-16813 TANKER AIRCEAFT Winglets give USAF KC-135 new look in life A79-23975 TARGET ACQUISITION Design and operation of Epervier reconnaissance RPV N79-15952 TARGET RECOGNITION Low budget simulation in weapon aiming N79-15984 TECHNOLOGICAL POBECASTING Projected allcraft systems development [AAS PAPER 78-194] A79-A look at the near future --- computerized flow A79-21278 control systems for ATC A79-23585 Integrated AIC development - The next decade: A Safety Board viewpoint A79-23587 New opportunities for future small civil turbine engines: Overviewing the GATE studies [NASA-TH-79073] N79-16849 TECHNOLOGY ASSESSMENT The role of fluid mechanics in aviation technology [DGLE PAPER 78-218] A79-20477 Present and future developments in aerospace materials and structures 179-24081 Large cargo aircraft: A technology assessment, volume [PB-286896/6] N79-15927 Large cargo aircraft: A technology assessment, volume [PB-286897/4] N79-15928 Launch and Recovery --- technology assessment N79-15951 Recent advances in television visual systems N79-15986 Air traffic control in the year 2000 [FAA-NA-78-4] N79-16827 New initiatives in high altitude aircraft N79-17000 Hydrogen technology, 1900-1945 N79-17008 TECHNOLOGY UTILIZATION **U.S.** Coast Guard utilization of remote sensing techniques for ocean surveillance A79-22673 TELETYPEWRITER SYSTEMS Strategic satellite communications come of age ---Air Force airborne and ground UHF teletype terminals A79-21350 TEMPERATURE DISTRIBUTION The aerodynamic and thermodynamic characteristics of fountains and some far field temperature distributions --- vertical takeoff aircraft ground effect [AD-A061335] N79-16843 TEMPERATURE EFFECTS Quantification of the storage logistics thermal environment --- environmental criteria for ordnance A79-22162 Temperature/humidity criteria for advanced composite structures 179-24131 TEMPERATORE NEASUREMENT The Cessna-207 allocaft turbulence and temperature measuring system A79-21974 Temperature measurements on the Vickers Viscount stabilizer in flight under icing conditions [ PPAP-A-396 ] N79-16845 TERDINAL CONFIGURED VEHICLE PROGRAM Comparative study of flare control laws ---optimal control of b-737 aircraft approach and landing [NASA-CR-158114] N79-16822

TRAINING SIMULATORS

TBRAINAL FACILITIES Engineering and development program plan: Terminal/tower control [ PAA-ED-14-2A] N79-16832 TERMINAL GUIDANCE Evolution of a TRACON --- terminal guidance system for New York area airports A79-23597 TEST BOUIPBENT Evaluation of motor gasoline in the jet fuel thermal oxidation tester --- fuel for gas turbine aircraft engines
[AD-A061027] N79-17014 TEST PACILITIES The low-density channel of the Aerodynamic Institute A79-20761 Naval Air Development Center's unique environmental test facilities 179-22161 Low speed testing techniques for V/SICL aircraft in the Princeton dynamic model track [AIAA PAPEE 79-0334] 179-23558 Design outline for a new sultiman ATC simulation facility at NASA-Ames Research Center N79-17501 THEREAL CONTROL COATINGS NASA thermal barrier coatings - Summary and update 179-21295 THERMAL EXPANSION Pressure-controlled thermal expansion molding of advanced composite BPV wing structure A79-24093 THERBAL PATIGUE Patigue acceleration in box beams under mechanical and thermal stress (second series) [ARC-R/H-3817] N79-16311 THEREAL STABILITY Thermochemical characterization of some thermally stable thermoplastic and thermoset polymers A79-22770 THERBAL STRESSES Fatigue acceleration in box beams under mechanical and thermal stress (second series) [ARC-B/M-3017] THERMOCHEMICAL FROPERTIES N79-16311 Thermochemical characterization of some thermally stable thermoplastic and thermoset polymers A79-22774 THERMODYNABIC PROPERTIES Evaluation of motor gasoline in the jet fuel thermal oxidation tester --- fuel for gas turbine aircraft engines FAD-A061027] N79-17014 THERBONECEANICAL TREATEENT Thermomechanical treatment of aluminum alloys ---airframe materials [NIB-RP-77031-7] N79-16 N79-16967 THBBBOPLASTIC BESINS Thermochemical characterization of some thermally stable thermcplastic and thermoset polymers A79-22774 THERBOSETTING RESINS Thermochemical characterization of some thermally stable thermoplastic and thermoset polymers A79-22774 Adhesive sealing - A fuel leak deterrent --- for aircraft tanks A79-24123 THEBE DIBEBSIONAL COMPOSITES Multidimensional advanced composites for improved impact resistance \$79-28080 THREE DIBENSIONAL PLON Lifting-line theory of chlique wings in transonic flows A79-21520 Numerical investigation of the gasdynamic characteristics of control nozzles 179-22439 Recent advances in the solution of three-dimensional flow over wings with leading edge vortex separation [AIAA PAPEB 79-0282] A79-2 The design of supercritical wings by the use of 179-23562 three-dimensional transonic theory [ NASA-TE-1400 ] 879-16804

THBUST BEABINGS A functional evaluation of a thrust carrying cylindrical roller bearing design [ASME PAPES 78-108-28] A79-23241 THBUST REVERSAL Effect of forward velocity and crosswind on the reverse-thrust performance of a variable-pitch fan engine [AIAA FAPPE 79-0105] 179-23512 Total pressure recovery of flared fan nozzles used as inlets A79-24178 TINE DEPENDENCE Test evaluation of phase III Bendix basic narrow and small community time reference scanning beam microwave landing system [FAA-RD-78-127] N79-16829 TITABIDB Superplastic forming/diffusion bonding technology in the USAF/McDonnell BLATS program --- Built-up Low-cost Advanced Titanium Structures for P-15 A79-24082 Lowercost structure by substituting AF1410 steel for titanium --- in airframes A79-24085 The comparative evaluation of prebond surface treatments for titanium --- military aircraft structures A79-24086 TITANIUS ALLOYS Experience with net-shape processes for titanium allovs A79-24100 TOLLEBIN-SCHLICETING WAVES Amplification factors at transition on an unswept wing in free flight and on a swept wing in wind tunnel --- aircraft stability analysis [AIAA FAPPE 79-0267] A79-23564 TOOLING Tooling and assembly procedures, serviceability program elements --- for aircraft composite structures A79-24090 TOWRES Sodar and aircraft measurements of turbulence parameters within cooling tower plumes A79-21967 TOWING A study of aircraft towing as proposed for Boston-Logan International Airport --- airfield surface movements [FAA-AEQ-77-5] TOXIC HAZARDS N79-16881 Smoke hazards from aircraft materials 179-20856 TOITCOLOGY Applicability of certain plastics in aviation industry from viewpoint of toxicology 179-24195 TRACE CONTABINANTS An aircraft compatible laser induced fluorescence system - In situ and remote measurements of trace gases 179-21989 TRACKING PILTERS Influence of motion wash-out filters on pilot tracking performance R79-15992 TRAINING AIBCRAPT Estimation of the useful life of the lower chord of the girder of the PC-7 'Turbo-Trainer' [DGIB PAPEE 78-198] TRAINING DEVICES A79-20498 The development and use of simulators for helicopter flight training in the Royal Navy A79-20791 Proposed advancements in simulation of atmospheric phenomena for improved training N79-15979 Recent advances in television visual systems N79-15986 TRAINING SIMULATORS Real-time simulation in air traffic control A79-23850 Current deficiences in simulation for training N79-15974

SUBJECT INDEX

The development and evaluation of a g seat for a high performance military aircraft training simulator N79-15994 TRAJECTORY ABALYSIS In-flight measurement of aerodynamic loads on captive stores, Description of the measurement equipment and comparison of results with data from other sources [NLB-MP-77028-U] N79-16812 TRANSITION FLOW Distribution of the intermittency factor along the transition region between laminar and turbulent boundary-layers A79-21421 TRANSONIC FLOW Determination of the wave drag of an airfoil in a transonic flow by shear interferometry 179-21417 Lifting-line theory of chlique wings in transonic flows A79-21520 Numerical investigation of the gasdynamic characteristics of control nozzles A79-22439 Effects of turbulence model selection on the prediction of complex aerodynamic flows [AIAA PAPER 79-0070] A79-23541 On turbulence modeling for unsteady transonic flows [AIAA PAPEB 79-0071] A79-23542 Some features of the unsteady pressure field in transonic airfoil buffeting [AINA PAPER 79-0351] A Computational transonic design procedure for A79-23550 three-dimensional wings and wing-body combinations [ATAN PAPES 79-0344] A79-The design of supercritical wings by the use of three-dimensional transonic theory A79-23552 [NASA-TF-1400] N79-16804 Mass injection and jet flow simulation effects on transonic afterbody drag [AD-A061378] N79-17178 TRANSONIC FLUTTER On the stability of the boundary layer on a transonic swept wing [AIAA PAPPE 79-0264] A79-23563 TRANSONIC SPEED A study of canard-wing interference using experimental pressure data at transcnic speeds [NASA-TP-1355] N79-1 N79-15902 Transonic/supersonic longitudinal aerodynamic derivatives --- prediction methods in aircraft design N79-15911 Transonic/supersonic lateral aerodynamic derivatives --- stability and control estimates for aircraft design N79-15913 TRANSONIC WIND TUNNELS ONERA wind tunnels --- Fauga pressurized subsonic and CERT transonic induction operations A79-21192 Computational optimization and wind tunnel test of transonic wing designs [AIAA PAPEB 79-0080] A79-23526 On the evaluation of wall interference in two-dimensional ventilated wind tunnels by subsonic linear theory [ARC-B/H-3819] N79-15922 An experimental investigation into the influence of acoustic disturbances on the development of a turbulent boundary layer [ARC-R/M-3825] N79-16238 TRANSPORT AIBCRAFT Trislander fatigue test progress A79-20885 Evaluation of laminar flow control system concepts for subsonic commercial transport aircraft [NASA-CR-158976] N N79-15942 Energy efficient engine: Fropulsion system-aircraft integration evaluation FNASA-CR-1594881 N79-16850 Active controls for civil transports N79-16873 TRANSPORTATION BNEEGY In-flight refuelling and the world of the eighties /Second Sir Alan Cobham Memorial lecture/ A79-20790

TUBBINE BLADES An inverse problem of vertical-axis wind turbines A79-20800 The effect of a transversely injected stream on the flow through turbine cascades. III -Influence of aspect ratio [ASME PAPPE 78-GT-24] A79-22: An integrated guasi-3D finite element calculation program for turbomachinery flows [ASME PAPER 78-GT-56] A79-22: Determination of friction losses in a turbine A79-22330 A79-22336 blade boundary layer A79-23377 Turbine airfoil repair A79-24144 Heat transfer investigation of laminated turbine airfoils 179-24291 Aerodynamics and heat transfer of transonic turbine blades at off-design angles of incidence A79-24295 Small laminated axial turbine hot-rig test program fAD-A0610621 N79-16856 TURBINE ENGINES Suction fuel supply systems for turbine powered general aviation aircraft A79-24304 The gate studies: Assessing the potential of future small general aviation turbine engines [NASA-IM-79075] New opportunities for future small civil turbine N79-15958 engines: Overviewing the GATE studies [NASA-TM-79073] N79-168 The feasibility of controlling turbine engine test cell particulate emissions with a baghouse N79-16849 [AD-A061120] TURBINE WHEELS N79-16855 Jet cooling at the rim of a rotating disk [ASHE PAPER 78-GT-25] A79-22331 TURBINES Fluid dynamics of diffuser-augmented wind turbines A79-20798 TURBOCOMPRESSORS ABOCOMPRESSORS Periodically unsteady flow in an imbedded stage of a multistage, axial-flow turbomachine [ASWB PAPER 78-GT-6] A79-223: Propagation of inlet flow distortions through an A79-22328 axial compressor stage [ASME FAPER 78-GT-34] A79-22335 Effect of compressor geometry on the unsteady regimes of a low speed compressor [ONERA, TP NO. 1978-68] A79-A fundamental criterion for the application of A79-24219 rotor casing treatment --- in axial flow compressors A79-24220 An experimental study of pulsating flow in a three stage axial flow compressor A79-24221 TURBOPAN ENGINES Impact behavior of filament-wound graphite/epoxy fan blades --- foreign object damage to turbofan engines A79-20880 Effect of forward velocity and crosswind on the reverse-throat performance of a variable-pitch fan engine [AIAA FAPER 79-0105] A79-23512 A sensitivity analysis for the F100 turbofan engine using the sultivariable Nyquist array ---feedback control design A79-23797 Total pressure recovery of flared fan nozzles used as inlets A79-24178 Measured and predicted noise of the Avco-Lyconing YF-102 turbofan noise [NASA-TH-79069] N79-15957 Analysis of radiation patterns of interaction tones generated by inlet rods in the JT15D engine [NASA-TH-79074] N79-15960 Evaluation of two inflow control devices for flight simulation of fan noise using a JI15D engine [NASA-IN-79072] N79-15969 Energy efficient engine: Propulsion system-aircraft integration evaluation [NASA-CB-159488] N79-16850

Small laminated axial turbine hot-rig test program [AD-A061062] 179-16856 Operating and performance characteristics of a duct burning turbofan engine with variable area turtines [AD-A061026] N79-16857 Characteristics of aeroelastic instabilities in turbomachinery - NASA full scale engine test results [ NASA-TH-79085 ] N79-17263 TURBOPANS Effects of inflow distortion profiles on fan tone noise calculated using a 3-D theory [ NASA-TH-79082 ] N79-16647 TURBOJET ENGINES Coaxial flow noise - Isotherwal flow --- for turbojet engine exhaust A79-21595 Experimental evaluation of the effect of inlet distortion on compressor blade vibrations [NASA-TH-79066] N79-16300 Characteristics of aeroelastic instabilities in turbomachinery - NASA full scale engine test results [NASA-T#-79085] N79-17263 TURBCHACHINE BLACES Impact behavior of filament-wound graphite/epoxy fan blades --- foreign object damage to turbofan engines A79-20880 Characteristics of aeroelastic instabilities in turicmachinery - NASA full scale engine test results [NASA-TM-79085] N79-17263 TURBOMACBINEBY Aerodynamics of fluid flow engines [DGLE PAPER 78-226] A79-20483 An integrated quasi-3D finite element calculation program for turbemachinery flows [ASME PAFIF 78-GT-56] A79-22 A79-22336 TUBBULEBT BOUNDARY LAYEB Distribution of the intermittency factor along the transition region between laminar and turbulent boundary-layers A79-21421 An experimental investigation into the influence of acoustic disturbances on the development of a turbulent boundary layer [ARC-R/M-3825] TURBULENT PLOW ₩79-16238 Effects of turbulence model selection on the prediction of complex aerodynamic flows [AIAA PAPER 79-0070] A79-2354 On turbulence modeling for unsteady transonic flows [AIAA PAPER 79-0071] A79-2354; Evaluation of two inflex control devices for A79-23541 179-23542 flight simulation of fan noise using a JT15D engine [NASA-TM-79072] N79-15969 Detection of the transitional layer between laminar and turbulent flow areas on a wing surface --- using an accelerometer to measure noise levels during wind tunnel tests [NASA-CASE-LAR-12261-1] N79-16805 Study of mean- and turbulent-velocity fields in a large-scale turbine-vane passage [NASA-CR-3067] N79-16853 TURBOLENT JETS Some low speed experimental results on the effects of swirl and velocity distribution on an ax1-symmetric jet A79-21999 TWO DIMENSIONAL FLOW Propagation of inlet flow distortions through an axial compressor stage [ASHE PAPER 78-GT-34] A79-22 Theoretical study of simultaneous two-dimensional 179-22335 high-pressure and one-dimensional low-pressure flows of an ideal gas in ejector nozzles 179-22037 TWO PHASE PLOW Suction fuel supply systems for turkine powered general aviation aircraft A79-24304

## U

0H-1 BELICOPTER Artificial icing test phobic coatings on UE-18 helicopter rotor blades [AD-A059875] N79-N79-15954 ULTRABIGE PERQUENCIES Strategic satellite communications come of age ---Air Force airborne and ground UHP teletype terminals A79-21350 Design of VHF and UHP communications air/ground antennas [FAA-BD-79-7] N79-17078 UNCARBBBBBD WINGS Non-conical flow past slender wings with leading edge vortex sheets [ARC-R/M-3814] N79-15920 UNITED STATES OF AMBRICA Annual review of aircraft accident data: US general aviation, calendar year 1977 N79-15925 Aircraft accident reports: Erief format US Civil Aviation issue number 5 - 1976 accidents [NTSB-BA-77-3] N79-15 N79-15926 UNSTRADY PLOW Unsteady flows --- subsonic and supersonic aeroelasticity oscillating airfoils and displacement bodies [DGLR PAPER 78-222] A79-20480 Periodically unsteady flow in an imbedded stage of a multistage, axial-flow turbomachine [ASME PAPEF 78-GT-6] A79-2232 Experimental investigation of unsteady phenomena A79-22328 in vaneless radial diffusers [ASME PAPEE 78-GT-23] A79-Some features of the unsteady pressure field in A79-22329 transonic airfoil buffeting [AIAA PAPER 79-0351] A79-2355 Longitudinal motion of an aircraft in unsteady flow A79-23550 A79-24194 Numerical predictions of the unsteady lift development on airfoils in a viscous fluid A79-24216 Drag on an oscillating airfoil in a fluctuating free stream --- helicopter rotor blade application A79-24217 Effect of compressor geometry on the unsteady regimes of a low speed compressor [CNEFA, TP NO. 1978-68] DNSWPPT WINGS A79-20219 Amplification factors at transition on an unswept wing in free flight and on a swept wing in wind tunnel --- allcraft stability analysis [AIAA PAPEB 79-0267] A79-23564 UPPEB SURFACE BLOWN FLAPS Ground effects on USB configurations --- Upper Surface Blowing A79-21525 USER NANUALS (COMPUTER PROGRAMS) General aviation airplane structural crashworthiness programmers manual [FAA-RD-78-120] N79-16814 USER BEQUIREBENTS An analysis of the new construction regulations for military and civil aircraft construction with respect to the demonstration of serviceability [DGLE PAPEE 78-193] UTILITY AIBCRAFT 179-20494 Sikorsky S-76 stresses performance A79-22839

## V

V/STOL AIBCBAPT Some basic test results of V/STOL jet induced lift effects in hover [AIAA PAPEB 79-0339] A79-23553 Jet-induced aerodynamics of V/STOL aircraft over a moving deck [AIAA PAPEB 79-0337] A79-23556 Low speed testing techniques for V/STOL aircraft in the Princeton dynamic model track [ATAA PAPEB 79-0334] A79-23558

#### VANELESS DIFFUSERS

VANELESS DIFFUSERS Experimental investigation of unsteady phenomena in vaneless radial diffusers [ASME PAPER 78-GI-23] A79-23 179-22329 VARIABLE CYCLE ENGINES Projected aircraft systems development [AAS PAFES 78-194] A79-21 Operating and performance characteristics of a duct burning turbefan engine with variable area 179-21278 turbines [ AD-A0610261 N79-16857 VARIABLE PITCH PROPELLERS Effect of fcrward velocity and crosswind on the reverse-thrust performance of a variable-pitch fan engine [AIAA PAPER 79-0105] 179-23512 VELOCITY DISTBIBUTION Some low speed experimental results on the effects of swirl and velocity distribution on an axi-symmetric jet A79-21999 Periodically unsteady flow in an imbedded stage of a multistage, axial-flow turbomachine [ASME PAPER 78-GI-6] A79-2232 A79-22328 [NSAL FAFE /0-GF0] Study of mean- and turbulent-velocity fields in a large-scale turbine-vane passage [NASA-CR-3067] N79-16 N79-16853 VERTICAL TAKEOFF Environmental requirements for simulated helicopter/VTOL operations from small ships and carriers N79-15978 VERTICAL TAKEOFF AIRCBAFT Effect of lip and centerbody geometry on aerodynamic performance of inlets for tilting-nacelle VIOL aircraft [AIAA PAPER 79-0381] Bowironmental reguirements for simulated A79-23509 helicopter/VICL operations from small ships and carriers N79-15978 The aerodynamic and thermodynamic characteristics of fountains and some far field temperature distributions --- vertical takecff aircraft

#### ground effect [AD-A0613351 N79-16843 VERY HIGH PREQUENCIES Automated VHF Frequency Assignment System (PAS) for PAA air traffic centrol communications N79-16172 [AD-A061336] Design of VHF and UHP communications air/ground antennas (FAA-RD-79-7) VERT LOW PRECOBNCIES N70-17078 Omega and VIF aircraft installations [RAE-TM-RAD-NAV-66] N79-15930 VIBRATION DAMPING An analytical technique for predicting the characteristics of a flexible wing equipped with an active flutter-suppression system and comparison with wind-tunnel data [NASA-TF-1367] N79-17264 VIBRATION BFFBCTS

Development of noise and vibration ride comfort criteria A79-22921 VIBRATION MEASUREMENT

- Experimental evaluation of the effect of inlet distortion on compressor blade vibrations [NASA-TH-79066] N79 N79-16300 VISCOUNT AIECEAFT Temperature measurements on the Vickers Viscount stabilizer in flight under icing conditions N79-16845
- [FFAP-A-396] VISCOUS FLOW Computation of supersonic viscous flows over ogive-cylinders at angle of attack [AIAA PAPEE 79-0131] A79-23517
- Numerical predictions of the unsteady lift development on airfoils in a viscous fluid
- 179-24216 VISIBILITY Visibility modelling for a landing simulator with special reference to low visibility
  - N79-15982 Evaluation of threshold and pretbreshold lights for medium intensity approach lighting systems [PAA-NA-78-44] N79-16878

SUBJECT INDEX

Visibility in aviation N79-17419 Summary report of the Visibility Committee N79-17426 VISUAL AIDS Visual criteria for out of the cockpit visual scenes N79-15976 Recent advances in television visual systems N79-15986 A high resolution visual system for the simulation of in-flight refuelling N79-15987 Wide angle visual system developments N79-15988 Differences between simulation and real world at the IABG air to air combat simulator with a wide angle visual system N79-15997 Approach light aiming criteria [NAEC-911] VISUAL CONTROL N79-16880 Evaluation of threshold and prethreshold lights for medium intensity approach lighting systems [FAA-NA-78-44] N79-1 N79-16878 VISUAL PLIGHT Simulating the visual approach and landing ₩79-15975 VISUAL SIGNALS Visually induced motion in flight simulation N79-15989 Hotion versus visual cues in piloted flight simulation N79-15990 VORTEX SHRETS Recent advances in the solution of three-dimensional flow over wings with leading edge vortex separation [AIAA PAPER 79-0282] A79-23 Non-conical flow past slender wings with leading A79-23562 edge vortex sheets [APC-R/M-3814] N79-15920 VORTTERS Experimental results on boundary layers and detached flows [DGLB PAPEB 78-220] Jet noise radiation from discrete vortices A79-20479 [ARC-R/M-3826] N79-16652 W WARES Wake induced time-wariant aerodynamics including rotor-stator axial spacing effects 179-24218 WALL PLOW A fundamental criterion for the application of rotor casing treatment --- in axial flow compressors A79-24220 On the evaluation of wall interference in two-dimensional ventilated wind tunnels by subsonic linear theory [ARC-R/M-3819] N79-15922 WABNING SYSTEMS Joint aircraft-ground systems automation: Real time data transmission requirements --- for wind hazard warning A79-23592 En route minimum safe altitude warning /E-MSAW/ A79-23594 WAVE AMPLIFICATION Amplification factors at transition on an unswept wing in free flight and on a swept wing in wind tunnel --- aircraft stability analysis [AIAA PAPER 79-0267] WAVE DIFFERCTION A79-23564 Computation of the radiation characteristic of superation of the fadiation characteristic of antennas on complicated structures in the high frequency case. Principle of the geometrical theory of diffraction [DPVLB-PB-78-02] N79-1 N79-16184

- WAVE DEAG Improved wave drag predictions using modified linear theory
- A79-21523 WAVE RESISTANCE Determination of the wave drag of an airfoil in a transonic flow by shear interferometry 179-21417

WING OSCILLATIONS

WAVEPORES Effects of lightning current waveform components on graphite/epoxy composite material -aircraft hazards A79-20865 WEAPON SYSTEMS Applied ECS. Volume 1 --- Book A79-21800 Advanced weapons carriage concepts through integrated design --- for aircraft [AIAA PAPES 79-0092] A79-23534 Remotely filoted vehicles - aerodynamics and related torics, volume 2 [VKI-LS-101-VOL-2] B N79-15949 Peasibility study of mini-BPV for attack N79-15953 Low budget simulation in weapon aiming N79-15984 Manned air combat simulation: A tool for design development and evaluation for modern fighter wearon systems and training of aircrews N79-15998 WEATBER DATA BECCEDEBS Analysis of air motion measurements from aircraft A79-21992 WBATBER POBECASTING Summary report of the Weather Services Committee 179-17431 WRATHER RECONNATSSANCE AIRCRAFT A comparison of temperatures and winds reported by Concorde SST with data obtained from the rawinsonde and satellite A79-21991 WRATERR STATIONS Summary report of the Weather Services Committee N79-17431 WEIGHT (BASS) Weight optimisation with flutter constraints [ARC-R/H-3823] N79-15972 WIDE ANGLE LENSES Wide angle visual system developments N79-15988 WIND DIRECTION Response and other characteristics of a flat bladed, dual pitch propeller anemometer A79-21914 WIND REFECTS Effect of fcrward velocity and crosswind on the reverse-thrust performance of a variable-pitch fan engine [AIAA PAPER 79-0105] WIND MEASURBEENT 179-23512 Aircraft dropwindsonde system 179-21466 The Dulles Airport pressure-sensor array for gust-front detection - System design and preliminary results A79-21919 A comparison of temperatures and winds reported by the Concorde SST with data obtained from rawinsonde and satellite A79-21991 Analysis of air motion measurements from aircraft A79-21992 Joint aircraft-ground systems automation: Real time data transmission requirements --- for wind hazard warning A79-23592 WIND SHEAR An omnidirectional, tilt insensitive, wind speed threshold detector A79-21915 Acquisition of control information in a wind shear 879-17518 WIND TUNNEL APPARATUS Wind-tunnel impellers in fiber-composite design for the Swiss Aircraft Works in Emmen, Switzerland [DGIR PAPER 78-196] A79-20496 Pitot-tubes at 90 and 180 degrees of yaw A79-20793 ONERA wind tunnels --- Fauga pressurized subsonic and CERT transonic induction operations 179-21192 WIND TURNEL STABILITY TESTS Amplification factors at transition on an unswept wing in free flight and cn a swept wing in wind tunnel --- aircraft stability analysis [AIMA PAPEF 79-0267] A79-23 A79-23564

WIND TUNNEL TESTS Research and development in the area of fluid mechanics and aerodynamics in the Federal Republic of Germany [DGLE PAPEE 78-223] A79-2 The importance of experimenting in aerodynamics A79-20481 and fluid mechanics --- on-line wind tunnel-computer integration [DGIE FAPER 78-229] A79-20485 Fluid dynamics of diffuser-augmented wind turbines 179-20798 ONERA wind tunnels --- Fauga pressurized subsonic and CERT transonic induction operations A79-21192 Aerodynamics of slender bodies at high angles of attack A79-22393 Aro-22 Aerodynamic performance of scarf inlets [AIAA PAPEE 79-0380] A79-23 Preliminary flight and wind tunnel comparisons of A79-23510 the inlet/airframe interaction of the P-15 aırplane [AIÀA PAPEB 79-0102] A79-23513 Computational optimization and wind tunnel test of transonic wing designs [AIAA PAPEE 79-0080] A79-23526 Propulsion integration of a supersonic cruise strike-fighter [AIAA PAPES 79-0100] A79-23531 Performance characteristics of nonaxisymmetric nozzles installed on the F-18 aircraft [AIAA PAPER 79-0101] A79-23532 Some basic test results of V/STOL jet induced lift effects in hover [AIAA PAPEE 79-0339] A79-23553 Powered wind tunnel testing of the AV-8B - A straightforward approach pays off [AIAA PAPEE 79-0333] A79-23557 A study of canard-wing interference using experimental pressure data at transonic speeds [NASA-TP-1355] N79-1 N79-15902 αO the application of certain statistical methods to wind-tunnel testing [ARC-CP-1390] N79-15919 Experimental investigation of effects of blade tip geometry on loads and performance for an articulated rotor system [NASA-TP-1303] N79-15938 Detection of the transitional layer between --- using an accelerometer to measure noise levels during wind tunnel tests [NASA-CASE-LAR-12261-1] N79-16805 Study of mean- and turbulent-velocity fields in a large-scale turbine-wane passage [NASA-CR-3067] N79-16853 An analytical technique for predicting the characteristics of a flexible wing equipped with an active flutter-suppression system and concarison with wind-tunnel data [NASA-TP-1367] N79-17264 WIND VELOCITY MEASUREMENT Response and other characteristics of a flat bladed, dual pitch propeller anemometer A79-21914 An omnidirectional, tilt insensitive, wind speed threshold detector A79-21915 WINDPOWERED GENERATORS Pluid dynamics of diffuser-augmented wind turbines A79-20798 An inverse problem of vertical-axis wind turbines A79-20800 Aeroelastic response and stability of a coupled rotor/support system with application to large horizontal axis with turbines N79-16346 WING LOADING Estimation of the useful life of the lower chord of the girder of the PC-7 'Turbo-Trainer' [DGLE PAPER 78-198] A79-2 A79-20498 WING OSCILLATIONS Unsteady flows --- subsonic and supersonic aeroelasticity oscillating airfoils and displacement bodies [DGLR PAPER 78-222] A79-20480 Drag on an oscillating airfoil in a fluctuating free stream --- helicopter rotor blade application A79-24217

The influence of sweep on the aerodynamic loading of an oscillating NACA0012 airfoil. Volume 2: Data report [NASA-CF-145350] N79-16801 WING PAWELS Recent advances in the solution of three-dimensional flow over wings with leading edge vortex separation [AIAA PAPER 79-0282] A79-23562 Advanced composite cover to substructure attachment technology --- for aircraft wing skin A79-24079 WING PLANFORMS Experimental verification of annular wing theory A79-20661 A surface source and vorticity panel method ---for potential flow in arbitrary and wing/body deometries A79-21998 WING PROFILES Computational optimization and wind tunnel test of 

 transcole wing designs

 [AIAA PAPEE 79-0080]

 Calculation of the planar supercritical flow over

 a NASA supercritical profile

 [NASA-CB-111888]

 A79-23526 N79-15904 WING SPAN Bffects of spanwise blowing on the surface pressure distribution and vortex-lift characteristics of a trapezoidal wing-strake configuration N79-16803 [ NASA-TP-1290] WINGLETS Winglets give USAF KC-135 new lock in life 179-23975 NTRGS Ground effects on USB configurations --- Opper Surface Blowing 179-21525 Pressure-controlled thermal expansion molding of advanced composite RPV wing structure A79-24093 Application of the isothermal square bend process to F14 wing beams A79-24099 Detection of the transitional layer between --- using an accelerometer to measure hoise levels during wind tunnel tests [NASA-CASE-LAR-12261-1] WORKLOADS (PSYCHOPHYSIOLOGY) N79-16805 Integrated AIC development - The next decade: The controller's viewpoint A79-23583 Impact of area navigation on controller productivity and ATC system capacity [FRA-RD-78-51] N79-16825

## X

I BAY SPECTBOSCOPY

TAV

Failure analysis of aerospace components A79-24235 1-24 AIRCEAFT Configuration development study of the X-24C hypersonic research airplane, phase 1 [NASA-CR-145032] N79-15939 Configuration development study of the X-24C hypersonic research airplane [NASA-CF-145274] N79-15940 Configuration development study of the X-24C hypersonic research airplane, phase 2 [NASA-CB-145074] N79-16839 Configuration development study of the I-24C hypersonic research airplane, phase 3 [NASA-CE-145103] N79-16840

#### Y

Pitot-tubes at 90 and 160 degrees of yaw A79-20793 YC-14 AIBCEAPT Experimental techniques used to evaluate propulsion system interference effects on the cruise configuration of the Boeing C-14 [AIAA PAPEF 79-0335] A79-23555 YF-16 AIRCBAFT Structural design, tooling and manufacturing of a composite YF-16 forward fuselage A79-24111

#### Ζ

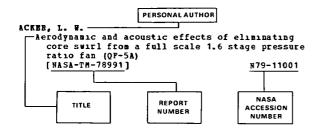
ZERO LIFT Analysis of the zero-lift wave drag measured on delta wings [ARC-R/M-3818] N79-15921

# PERSONAL AUTHOR INDEX

#### AERONAUTICAL ENGINEERING / A Continuing Bibliography (Suppl 109)

MAY 1979

#### Typical Personal Author Index Listing



Listings in this index are arranged alphabetically by personal author. The title of the document provides the user with a brief description of the subject matter. The report number helps to indicate the type of document cited (e.g. NASA report translation NASA contractor report). The accession number is located beneath and to the right of the title e.g. N79-11001. Under any one authors name the accession numbers are arranged in sequence with the *IAA* accession numbers appearing first.

#### Α

ABBINK, F. J.	
A computer-controlled avionics-data acquis	ition
system	
[NIR-MP-78004-0]	N79-16847
ABBOTT, J. M.	
Aerodynamic performance of scarf inlets	
[AIAA PAPER 79-0380]	A79-23510
ABDELHANID, A. N.	
Experimental investigation of unsteady phe	nomena
in vaneless radial diffusers [ASME PAPER 78-GT-23]	A79-22329
ABEL. I.	A /9-22329
An analytical technique for predicting the	
characteristics of a flexible wing equip	ned with
an active flutter-suppression system and	
comparison with wind-tunnel data	
[NASA-TP-1367]	N79-17264
ABURNIN, B. A.	
The effect of a transversely injected stre	am on
the flow through turbine cascades. III -	
Influence of aspect ratio	
[ASME PAPER 78-GT-24]	A79-22330
ADAMS, B. I.	
Helicopter icing research	
	N79-17421
Summary Report of the Icing Committee	
1415515	₩79-17425
AGARWAL, R.	
Computation of supersonic viscous flows ov ogive-cylinders at angle of attack	er
(AIAA PAPER 79-0131)	A79-23517
ALAKA, H.	R/3-23317
Summary report of the Data Acquisition and	
Otilization	
00111101	N79-17432
ALBERY, W. B.	
Hotion and force cuing requirements and te	chniques
for advanced tactical aircraft simulation	р <u>-</u> 2
	N79-15991
ALDEBS, G. J.	
In-flight measurement of aerodynamic loads	
captive stores, Description of the measure	
equipment and comparison of results with	data
from other sources	
[NLR-MP-77028-0]	N79-16812
ALLEN, J. D.	
Aerospace usage versus commercial utilizat	
graphite fiber reinforced epoxy composite	es A79-20861
	A/9-20861

ALLEN, V. Reliability based gnality (RBO/ technique	for
Reliability based quality /RPQ/ technique evaluating the degradation of reliabilit manufacturing	y during
-	179-23631
ALLSOPP, W. J. Proposed advancements in simulation of atm	ospheric
phenomena for improved training	N79-15979
ALPERT, R. L.	
Pressure modeling of vertically burning ai materials	rcraft
[RC78-BT-29] AMANA, O. M.	N79-16932
Aerodynamics and heat transfer of transoni	c
turbine blades at off-design angles of i	
AMASON, M. P. Lightning conductive characteristics of gr	aphite
composite structures	-
	A79-20866
ANDERSON, C. A.	
F-16 multi-national fighter	N79-16869
ANDERSON, B.	
Reliability based quality /RBQ/ technique	for
evaluating the degradation of reliabilit	y during
manufacturing	A79-23631
ABSPACH, W. P.	1175 25051
Dynamic laboratory evaluation of integral	
fuel-tank sealants	A79-24125
ABTOINE, A. C.	
Evaluation of the application of some gas chromatographic methods for the determin properties of synthetic fuels	
chromatographic methods for the determin	atıon of
properties of synthetic fuels	
[NASA-TM-79035] Aoki, R.	₩79-16930
Composite components under impact load and	effects
of defects on the loading capacity [DGLR PAPER 78-190]	A79-20491
	R73-20431
В	
BABCOCK, D. F.	
Joint aircraft-ground systems automation:	Real
time data transmission requirements	A79-23592
BAILEY, D. A.	_
Study of mean- and turbulent-velocity fiel large-scale turbine-vane passage	ds in a
[NASA-CR-3067]	N79-16853
BALDERES, T. Towards a realistic structural analysis/de	slan
system	•
BANERJEE, D.	A79-22946
Parameter identification applied to analyt	10
hingeless rotor modeling	
BANSENIR, H.	A79-22475
Wind-tunnel impellers in fiber-composite d	esign
for the Swiss Aircraft Works in Emmen, S	witzerland
[DGLE PAPER 78-196]	A79-20496
BANTA, F. L. Hot isostatic pressing structural material	s for
ramjet applications	~ 171
	A79-24103
BARAN, N.	

BABAN, F. Determination of friction losses in a turbine blade boundary layer BARET, M.

BARET, H. Six degrees of freedom large motion system for flight simulators N79-15995 BARGER, R. L. A theoretical investigation of forebody shapes designed for natural laminar boundary-layer flow [NASA-TP-1375] N79-15903 BARNES. A. G. Simulating the visual approach and landing N70-15075 BARROWS, J. F. Experimental investigation of unsteady phenomena in vaneless radial diffusers [ASME PAPER 78-GT-23] A79-22329 BATZER, H.-J. DERD-MC - The new ATC system in the FRG A79-23589 BAUMEISTER, K. J. Applications of velocity potential function to acoustic duct propagation and radiation from inlets using finite element theory [NASA-TH-79071] N79-N79-15959 BEAIRSTO, R. Touch entry device for air traffic control A79-23590 BECK, C. E. A modular approach to airborne research instrumentation A79-21963 BEDARD, A. J., JR. An omnidirectional, tilt insensitive, wind speed threshold detector A79-21915 The Dulles Airport pressure-sensor array for gust-front detection - System design and preliminary results A79-21919 BENNETT, G. V. Iowercost structure by substituting AF1410 steel for titanium A79-24085 BBNNETT, W. A. Wake induced time-variant aerodynamics including rotor-stator axial spacing effects A79-24218 BERGEY, K. H. Assessment of new technologies for general aviation aircraft [GARC-4] N79-16837 BERGIUS, K. Estimation of the useful life of the lower chord of the girder of the PC-7 'Turbo-Trainer' [DGIR PAPPE 78-198] 179-20498 BERGHANN, H. Y. Effects of turbulence model selection on the prediction of complex aerodynamic flows AIAA PAPEE 79-00701 A79-23541 BERTELEUD, A. Temperature measurements on the Vickers Viscount stabilizer in flight under icing conditions [FPAP-A-396] N79-16845 BIGEL. G. Reliability and maintainability growth of a modern, high performance aircraft, the F-14A A79-23629 BILIKAN, J. B. Estimation of reliability from multiple independent grouped censored samples with failure times known A79-23643 BIRKELAND, J. Alternative hydrocarbon fuels: Combustion and chemical kinetics [ AD-A061050 ] N79-17011 BIRKEN, J. The prediction of lightning-induced voltages on metallic and composite aircraft N79-17422 BISHOP. Artificial 1cing test phobic coatings on UH-1H helicopter rotor blades [AD-A059875] N79-15954 BOKSBE, V. D. Determination of the wave drag of an airfoil in a transonic flow by shear interferometry A79-21417

#### PERSONAL AUTHOR INDEX

BOLTON. H. J. P. A high resolution visual system for the simulation of in-flight refuelling N79-15987 BOLZ. E. H. Impact of area navigation on controller productivity and ATC system capacity [FAA-RD-78-51] N79-16825 BOND, E. Q. Impact of cruise speed on productivity of Supersonic transports [AIAA PAPER 79-0231] 179-23570 BOOTH, H. J. Polyurethane foams for aircraft shock mounts. 1: Polyether based foams FAD-A061482] N79-16989 BORLAND, C. J. B-1 ride control N79-16876 BORYSIAK, M. L. A sensitivity analysis for the F100 turbofan engine using the multivariable Nyquist array 179-23797 BOWLES, K. J. Impact behavior of filament-wound graphite/epoxy fan blades 179-20880 BOWNAN, C. T. Alternative hydrocarbon fuels. Combustion and chemical kinetics N79-17011 FAD-A0610501 BRADLEY, J. T. AV-AWOS and AUTOB - An update 179-21920 BRADLEY, R. P. Evaluation of motor gasoline in the jet fuel thermal oxidation tester [AD-A061027] N79-17014 BREEDLOVE, W. J., JR. Comparative study of flare control laws [NASA-CR-158114] N79-16822 BREWER, G. D. Some environmental and safety aspects of using hydrogen as a fuel A79-20774 BROADBENT, E. G. Jet noise radiation from discrete vortices [ARC-R/M-3826] N79-16652 BRODERICK, A. J. Emissions of oxides of nitrogen from aircraft A79-23743 BROWN, A. J. Analysis of noise in US army aircraft [AD-A061351] N79-16844 BROWN, C. D. NWN, C. D. Current deficiences in simulation for training N79-15974 BROWN, E. N. The status of air motion measurements on NCAR aircraft 179-21973 BROWN, G. S. Evaluation of threshold and prethreshold lights for medium intensity approach lighting systems [PAA-NA-78-44] N79-1 N79-16878 BROWN, R. A new airborne data system for atmospheric research 179-21964 BROWN, R. J. Roads and runways, snow removal and deicing techniques. A bibliography with abstracts [NTIS/PS-78/1284/5] N N79-16884 BROWN, S. R. F-8 active control N79-16870 BUCKNER, J. K. P-16 high-alpha flight control characteristics and control system concept [AIRA PAPER 79-0403] A79-235 179-23577 BURCHAN, P. W., JR. Propulsion-flight control integration technology N79-16872 BURLEY. R. R. Effect of lip and centerbody geometry on aerodynamic performance of inlets for tilting-nacelle VTOL aircraft [AIAA PAPER 79-0381] A79-23509

BORNS, A. The development of a parametric method of weasuring fin fatigue loads based on flight
measurements on a lightning Mk.T5
[ARC-R/B-3824] N79-15956
BURNS, B. E. A.
Transonic/supersonic lateral aerodynamic derivatives
N79-15913
Control-configured combat aircraft
N79-16868
BURTON, B. V., JR. Development and flight test evaluation of fuel tank sealants for Mach 3+ aircraft
tank sealants for mach J+ alfcraft A79-24124

## С

CALARRSE. W.

CALARESE, W.	
Mass injection and jet flow simulation	effects on
transonic afterbody drag	
[AD-A061378]	N79-17178
CAMPBBLL, D. H.	
Configuration development study of the	x-24C
hypersonic research airplane	770 15040
[NASA-CR-145274]	N79-15940
CAMPBELL, J. P.	
Effects of spanwise blowing on the surface pressure distribution and vortex-lift	ace
characteristics of a trapezoidal wing	otrako
configuration	strake
[NASA-TP-1290]	N79-16803
CANSDALE, R.	N75- 10005
Inpedance measurements on a spinning mod	de l
helicopter rotor	
[ARC-CP-1389]	N79-15955
CAPONE, P. J.	
Performance characteristics of nonaxisy	metric
nozzles installed on the F-18 aircraft	
FAINA PAPER 79-0101]	A79-23532
CARLSON, D. B.	
CARLSON, D. B. Advanced weapons carriage concepts through	ugh
integrated design	
[AIAA PAPER 79-0092]	A79-23534
CARR, K.	
Transonic/supersonic lateral aerodynamic	
61007 B	N79-15913
CABRI, R. The effects of lightning and nuclear	
electromagnetic pulse on the composite	a aircraft
efectionadheric barse on the composition	A79-24077
CARRILLO, G.	A/)-240//
An automated system for phosphoric acid	anodizing
of aluminum alloys	
	A79-24107
CARROLL, E. A.	
Impact of cruise speed on productivity of	
Impact of cruise speed on productivity of supersonic transports	of
Impact of cruise speed on productivity of supersonic transports [AIAA PAPER 79-0231]	of A79-23570
Impact of cruise speed on productivity of supersonic transports [AIAA PAPER 79-0231]	of A79-23570
Impact of cruise speed on productivity of supersonic transports [AIAA PAPER 79-0231] CARTA, P. O. The influence of sweep on the aerodynam:	of A79-23570 LC loading
Impact of cruise speed on productivity of supersonic transports [AIAA PAPER 79-0231] CARTA, P. O. The influence of sweep on the aerodynamic of an oscillating NACA0012 airfoil.	of A79-23570 LC loading
<pre>Impact of cruise speed on productivity of supersonic transports [AIAA PAPER 79-0231] CARTA, F. O. The influence of sweep on the aerodynamic of an oscillating NACA0012 airfoil. Data report</pre>	A79-23570 LC loading Volume 2:
<pre>Impact of cruise speed on productivity of supersonic transports [AIAA PAPER 79-0231] CARTA, P. 0. The influence of sweep on the aerodynamic of an oscillating NACA0012 airfoil. Data report [NASA-CR-145350]</pre>	of A79-23570 LC loading
<pre>Impact of cruise speed on productivity of supersonic transports [AIAA PAPER 79-0231] CARTA, P. O. The influence of sweep on the aerodynam: of an oscillating NACA0012 airfoil. Data report [NASA-CR-145350] CARTER, J. E.</pre>	of A79-23570 LC loading Folume 2: N79-16801
<pre>Impact of cruise speed on productivity of supersonic transports [AIAA PAPER 79-0231] CARTA, P. 0. The influence of sweep on the aerodynamic of an oscillating NACA0012 airfoil. Data report [NASA-CR-145350] CARTER, J. E. A new boundary-layer interaction technic separated flows</pre>	of A79-23570 LC loading Folume 2: N79-16801
<pre>Impact of cruise speed on productivity of supersonic transports [AIAA PAPER 79-0231] CARTA, P. 0. The influence of sweep on the aerodynam: of an oscillating NACA0012 airfoil. Data report [NASA-CR-145350] CARTER, J. E. A new boundary-layer interaction technic separated flows [NASA-TM-78690]</pre>	of A79-23570 LC loading Folume 2: N79-16801
<pre>Impact of cruise speed on productivity of supersonic transports [AIAA PAPER 79-0231] CARTA, P. O. The influence of sweep on the aerodynami of an oscillating NACA0012 airfoil. Data report [NASA-CR-145350] CARTER, J. E. A new houndary-layer interaction technic separated flows [NASA-TM-78690] CARTER, N. J.</pre>	of A79-23570 LC loading Volume 2: N79-16801 gues for
<pre>Impact of cruise speed on productivity of supersonic transports [AIAA PAPER 79-0231] CARTA, F. O. The influence of sweep on the aerodynamic of an oscillating NACA0012 airfoll. Data report [NASA-CR-145350] CARTER, J. E. A new boundary-layer interaction technic separated flows [NASA-TM-78690] CARTER, M. J. Omega and VIP aircraft installations</pre>	of A79-23570 LC loading Yolume 2: N79-16801 gues for N79-16802
<pre>Impact of cruise speed on productivity of supersonic transports [AIAA PAPER 79-0231] CARTA, F. O. The influence of sweep on the aerodynam: of an oscillating NACA0012 airfoil. Data report [NASA-CR-145350] CARTER, J. E. A new boundary-layer interaction technic separated flows [NASA-TM-78690] CARTER, W. J. Omega and VLP aircraft installations [RAE-TM-RAD-NAV-66]</pre>	of A79-23570 LC loading Volume 2: N79-16801 gues for
<pre>Impact of cruise speed on productivity of supersonic transports [AIAN PAPER 79-0231] CARTA, P. O. The influence of sweep on the aerodynami of an oscillating NACA0012 airfoil. Data report [NASA-CR-145350] CARTER, J. E. A new boundary-layer interaction technic separated flows [NASA-TM-78690] CARTER, W. J. Onega and VLF aircraft installations [RAE-TM-RAD-NAV-66] CASSET, E. W.</pre>	of A79-23570 LC loading Yolume 2: N79-16801 gues for N79-16802
<pre>Impact of cruise speed on productivity of supersonic transports [AIAA PAPER 79-0231] CARTA, F. O. The influence of sweep on the aerodynam: of an oscillating NACA0012 airfoil. Data report [NASA-CR-145350] CARTER, J. E. A new boundary-layer interaction technic separated flows [NASA-TM-78690] CARTER, W. J. Omega and VLP aircraft installations [RAE-TM-RAD-NAV-66]</pre>	of A79-23570 Loloading Yolume 2: N79-16801 gues for N79-16802 N79-15930
<pre>Impact of cruise speed on productivity of supersonic transports [AIAN PAPER 79-0231] CARTA, P. O. The influence of sweep on the aerodynam: of an oscillating NACA0012 airfoil. Data report [NASA-CR-145350] CARTER, J. E. A new boundary-layer interaction technic separated flows [NASA-TM-78690] CARTER, W. J. Onega and VLP aircraft installations [RAE-TM-RAD-NAV-66] CASSEY, H. W. Plexible polyimide fuel tank sealants</pre>	of A79-23570 LC loading Yolume 2: N79-16801 gues for N79-16802
<pre>Impact of cruise speed on productivity of supersonic transports [AIAA PAPER 79-0231] CARTA, P. O. The influence of sweep on the aerodynami of an oscillating NACA0012 airfoil. Data report [NASA-CR-145350] CARTER, J. E. A new boundary-layer interaction technic separated flows [NASA-TM-78690] CARTER, N. J. Onega and VLP aircraft installations (RAE-TM-RAD-NAV-66] CASSET, R. H. Flexible polyimide fuel tank sealants CASSIDY, H. D.</pre>	Df A79-23570 Lc loading Yolume 2: W79-16801 gues for W79-16802 W79-15930 A79-20868
<pre>Impact of cruise speed on productivity of supersonic transports [AIAN PAPER 79-0231] CARTA, P. O. The influence of sweep on the aerodynam: of an oscillating NACA0012 airfoil. Data report [NASA-CR-145350] CARTER, J. E. A new boundary-layer interaction technic separated flows [NASA-TM-78690] CARTER, W. J. Onega and VLP aircraft installations [RAE-TM-RAD-NAV-66] CASSEY, H. W. Plexible polyimide fuel tank sealants</pre>	Df A79-23570 Lc loading Yolume 2: W79-16801 gues for W79-16802 W79-15930 A79-20868
<pre>Impact of cruise speed on productivity of supersonic transports [AIAA PAPER 79-0231] CARTA, F. O. The influence of sweep on the aerodynami of an oscillating NACA0012 airfoil. Data report [NASA-CR-145350] CARTBR, J. E. A new boundary-layer interaction technic separated flows [NASA-TM-78690] CARTBR, W. J. Omega and VLP aircraft installations [RAE-TM-RAD-NAV-66] CASSEY, H. B. Plexible polyimide fuel tank sealants CASSIDY, M. D. Configuration development study of the polyimide fuel tank sealants</pre>	Df A79-23570 Lc loading Yolume 2: W79-16801 gues for W79-16802 W79-15930 A79-20868
<pre>Impact of cruise speed on productivity of supersonic transports [AIAA PAPER 79-0231] CAETA, F. O. The influence of sweep on the aerodynami of an oscillating NACA0012 airfoil. Data report [NASA-CR-145350] CAETER, J. E. A new boundary-layer interaction technic separated flows [NASA-TM-78690] CAETER, M. J. Omega and VLP aircraft installations [RAE-TM-RAD-NAV-66] CASSEY, H. B. Plexible polyimide fuel tank sealants CASSIDY, M. D. Configuration development study of the D hypersonic research airplane [NASA-CR-145274] CAETERALL, D.</pre>	Df A79-23570 Loading Yolume 2: N79-16801 gues for N79-16802 N79-15930 A79-20868 X-24C N79-15940
<pre>Impact of cruise speed on productivity of supersonic transports [AIAA PAPER 79-0231] CARTA, P. O. The influence of sweep on the aerodynam: of an oscillating NACA0012 airfoil. Data report [NASA-CR-145350] CARTRE, J. E. A new boundary-layer interaction technic separated flows [NASA-TM-78690] CARTER, W. J. Omega and VLP aircraft installations (RAS-TM-78690] CASSEY, H. W. Plexible polyimide fuel tank sealants CASSIDY, M. D. Configuration development study of the D hypersonic research airplane [NASA-CB-145274] CATBERALL, D. On the evaluation of wall interference in Cassidiant of the study of the later of the study of the</pre>	of A79-23570 Lc loading Yolume 2: N79-16801 gues for N79-16802 N79-15930 A79-20868 x-24C N79-15940 Ju
<pre>Impact of cruise speed on productivity of supersonic transports [AIAA PAPER 79-0231] CARTA, P. O. The influence of sweep on the aerodynami of an oscillating NACA0012 airfoil. In Data report [NASA-CR-145350] CARTER, J. E. A new boundary-layer interaction technic separated flows [NASA-TM-78690] CARTER, W. J. Onega and VLF aircraft installations [RAE-TM-RAD-NAV-66] CASSET, B. W. Flexible polyimide fuel tank sealants CASSIDY, M. D. Configuration development study of the D hypersonic research airplane [NASA-CR-145274] CATHERALL, D. On the evaluation of wall interference in two-dimensional ventilated wind tunned</pre>	of A79-23570 Lc loading Yolume 2: N79-16801 gues for N79-16802 N79-15930 A79-20868 x-24C N79-15940 Ju
<pre>Impact of cruise speed on productivity of supersonic transports [AIAA PAPER 79-0231] CAETA, F. O. The influence of sweep on the aerodynami of an oscillating NACA0012 airfoil. Data report [NASA-CR-145350] CAETER, J. E. A new boundary-layer interaction technic separated flows [NASA-TM-78690] CAETER, W. J. Omega and VLF aircraft installations [RAE-TM-RAD-NAV-66] CASSEY, H. B. Plexible polyimide fuel tank sealants CASSIDY, M. D. Configuration development study of the D hypersonic research airplane [NASA-CR-145274] CATBERALL, D. On the evaluation of wall interference if two-dimensional ventilated wind tunnel subsonic linear theory</pre>	of A79-23570 Loading Yolume 2: N79-16801 gues for N79-16802 N79-15930 A79-20868 X-24C N79-15940
<pre>Impact of cruise speed on productivity of supersonic transports [AIAN PAPER 79-0231] CARTA, P. O. The influence of sweep on the aerodynam: of an oscillating NACA0012 airfoil. Data report [NASA-CR-145350] CARTER, J. E. A new boundary-layer interaction technic separated flows [NASA-TH-78690] CARTER, W. J. Omega and VLP aircraft installations [RAZ-TH-RAD-NAV-66] CASSEY, H. H. Plexible polyimide fuel tank sealants CASSIDY, M. D. Configuration development study of the D hypersonic research airplane [NASA-CB-145274] CATHERALL, D. On the evaluation of wall interference if two-dimensional ventilated wind tunnel subsonic linear theory [ARC-R/M-3819]</pre>	of A79-23570 Lc loading Yolume 2: N79-16801 gues for N79-16802 N79-15930 A79-20868 x-24C N79-15940 Ju
<pre>Impact of cruise speed on productivity of supersonic transports [AlAA PAPER 79-0231] CARTA, P. O. The influence of sweep on the aerodynami of an oscillating NACA0012 airfoil. Data report [NASA-CR-145350] CARTER, J. E. A new boundary-layer interaction technic separated flows [NASA-TH-78690] CARTER, W. J. Omega and VLF aircraft installations [RAE-TM-RAD-NAV-66] CASSEY, H. H. Flexible polyimide fuel tank sealants CASSIDY, M. D. Configuration development study of the J hypersonic research airplane [NASA-CR-145274] CATBERALL, D. On the evaluation of wall interference f two-dimensional ventilated wind tunnel subsonic linear theory [ARC-R/M-3819] CATTOM, I.</pre>	of A79-23570 Loading Yolume 2: N79-16801 gues for N79-16802 N79-15930 A79-20868 X-24C N79-15940
<pre>Impact of cruise speed on productivity of supersonic transports [AIAA PAPER 79-0231] CAETA, F. O. The influence of sweep on the aerodynami of an oscillating NACA0012 airfoil. Data report [NASA-CR-145350] CAETER, J. E. A new boundary-layer interaction technic separated flows [NASA-TM-78690] CAETER, N. J. Omega and VLF aircraft installations [RAE-TM-RAD-NAV-66] CASSEY, H. H. Flexible polyimide fuel tank sealants CASSIDY, H. D. Configuration development study of the D hypersonic research airplane [NASA-CR-145274] CATHERLL, D. On the evaluation of wall interference i two-dimensional ventilated wind tunnel subsonic linear theory [ARC-R/M-3819] CATTOR, I. A model of external burning propulsion</pre>	of A79-23570 Loading Yolume 2: N79-16801 gues for N79-16802 N79-15930 A79-20868 X-24C N79-15940 Ls by N79-15922
<pre>Impact of cruise speed on productivity of supersonic transports [AIAA PAPER 79-0231] CARTA, P. O. The influence of sweep on the aerodynam: of an oscillating NACA0012 airfoil. Data report [NASA-CR-145350] CARTER, J. E. A new boundary-layer interaction technic separated flows [NASA-TM-78690] CARTER, W. J. Onega and VLP aircraft installations (RAE-TM-RAD-NAV-66] CASSEY, H. W. Plexible polyimide fuel tank sealants Configuration development study of the J hypersonic research airplane [NASA-CB-145274] CATHERALL, D. On the evaluation of wall interference if two-dimensional ventilated wind tunnel subsonic linear theory [ARC-R/M-3819] CATON, I. A model of external burning propulsion [AIAA PAPER 79-0358]</pre>	of A79-23570 Loading Yolume 2: N79-16801 gues for N79-16802 N79-15930 A79-20868 X-24C N79-15940
<pre>Impact of cruise speed on productivity of supersonic transports [AlAA PAPER 79-0231] CAETA, P. 0. The influence of sweep on the aerodynam: of an oscillating NACA0012 airfoil. Data report [NASA-CR-145350] CARTER, J. E. A new boundary-layer interaction technic separated flows [NASA-TH-78690] CARTER, W. J. Omega and VLF aircraft installations [EAE-TH-RAD-NAV-66] CASSEY, H. H. Flexible polyimide fuel tank sealants CASSIDY, H. D. Configuration development study of the D hypersonic research airplane [NASA-CB-145274] CATBERLL, D. On the evaluation of wall interference i two-dimensional ventilated wind tunnel subsonic linear theory [AEC-R/H-3819] CATTOM, I. A model of external burning propulsion [AIAA PAPER 79-0358] CAWLEY, J.</pre>	of A79-23570 Loading N79-16801 gues for N79-16802 N79-15930 A79-20868 C-24C N79-15940 N79-15940 N79-15922 A79-23549
<pre>Impact of cruise speed on productivity of supersonic transports [AIAA PAPER 79-0231] CARTA, P. O. The influence of sweep on the aerodynam: of an oscillating NACA0012 airfoil. Data report [NASA-CR-145350] CARTER, J. E. A new boundary-layer interaction technic separated flows [NASA-TM-78690] CARTER, W. J. Onega and VLP aircraft installations (RAE-TM-RAD-NAV-66] CASSEY, H. W. Plexible polyimide fuel tank sealants Configuration development study of the J hypersonic research airplane [NASA-CB-145274] CATHERALL, D. On the evaluation of wall interference if two-dimensional ventilated wind tunnel subsonic linear theory [ARC-R/M-3819] CATON, I. A model of external burning propulsion [AIAA PAPER 79-0358]</pre>	of A79-23570 Loading N79-16801 gues for N79-16802 N79-15930 A79-20868 C-24C N79-15940 N79-15940 N79-15922 A79-23549

CELIKOVSKY. K. To the problem of starting and airfoil-shape optimization of the supersonic compressor cascade A79-20566 CHANBERLIN, K. Capture-effect and sideband-reference glide-slope performance in the presence of deep snow 1977-1978 [EER-36-1] N79-16833 CHANBERS, J. R. Aerodynamic characteristics at high angles of attack N79-15917 CHAPBAN, D. R. Computational aerodynamics development and outlook /Dryden Lecture in Research for 1979/ [AIAA PAPER 79-0129] A79-23515 CHEN, J. B. Oxide morphologies on aluminum prepared for adhesive bonded aircraft structures 179-24106 CEBNG, H. K. Lifting-line theory of oblique wings in transonic flows A79-21520 CHOPRA, I. Calculated hovering helicopter flight dynamics with a circulation-controlled rotor 179-24179 CLARK. B. J. Measured and predicted noise of the Avco-Lyconing YP-102 turbofan noise [NASA-TM-79069] N79-15957 CLARK, C. K. P-16 high-alpha flight control characteristics and control system concept [AIAA PAPER 79-0403] A79-23577 CLARK, F. B. An advanced composite helicopter main rotor hub A79-20876 CLARK, L. T. An evaluation of the bird/aircraft strike hazard at Dover Air Force Base, Delaware [AD-A061297] N79-16819 An evaluation of the bird/aircraft strike hazard (BASH) at area C-62, Eglin AFB, FL [AD-A061371] N79-16820 CLARK, R. W. Non-conical flow past slender wings with leading edge vortex sheets [ARC-B/M-3814] N79-15920 CLAYTON, B. H. Hydrogen enrichment for low-emission jet combustion A79-21347 CLEVENSON, S. A. Development of noise and vibration ride comfort criteria A79-22921 COARLEY, T. J. Effects of turbulence model selection on the prediction of complex aerodynamic flows [AIAA PAPER 79-0070] A 179-23541 COLBT, S. J. Introduction to, ground station systems of, and civil applications of remotely piloted vehicles N79-15 N79-15945 COLE, J. D. Computational transonic design procedure for three-dimensional wings and wing-body combinations [AIAA PAPER 79-0344] A79-23552 COLPIN, J. Propagation of inlet flow distortions through an axial compressor stage [ASME PAPER 78-GT-34] A79-22335 COLWILL, W. H. Experimental investigation of unsteady phenomena in vaneless radial diffusers [ASME PAPER 78-GT-23] A79-22 A79-22329 COMBS, H. G. Configuration development study of the X-24C hypersonic research airplane, phase 1 [NASA-CR-145032] N79-15939 Configuration development study of the X-24C hypersonic research airplane [NASA-CR-145274] N79-15940 [NASA-CH-1452/4] Configuration development study of the X-24C hypersonic research airplane, phase 2 [NASA-CR-145074] N Configuration development study of the X-24C N79-16839 hypersonic research airplane, phase 3 [NASA-CR-145103] N79-16840

COOPER, G. E.

COOPER, G. E. Summary report of the Human Factors Committee N79-17429 CORN, P. B. Lightning hazards to aircraft N79-17420 COSTANZA, L. J. Tooling and assembly procedures, serviceability program elements A79-24090 COTTINGTON, B. V. Dynamic response testing of gas turbines [ASHE PAPER 78-GT-31] A75 COULTER, R. L. Sodar and aircraft measurements of turbulence A79-22-32 parameters within cooling tower plumes A79-21967 Simultaneous measurements of turbulence in the lower atmosphere using sodar and aircraft A79-21968 COURTNEY, G. R. Standard avionic module study [AD-A061349] N79-16846 CRAIG, R. J. Pailure modes and redundancy analysis for the Multifunction Inertial Reference Assembly (MIRA) [AD-A061449] N79-16834 [AD-A061449] CRECELIUS, W. J. A functional evaluation of a thrust carrying cylindrical roller bearing design [ASME PAPER 78-LUB-28] AT A79-23241 CREWS, S. T. Parameter identification applied to analytic hingeless rotor modeling A79-22475 CROTERR, C. A. Bighly maneuverable aircraft technology N79-16871 CRUISE, D. R. Boundary conditions for pollution abatement of fast cook-offs and static tests [AD-A061093] N79-17362 CULLIAN, C. A. The status of air motion measurements on NCAR aircraft A79-21973 CORTISS, H. C., JR. Low speed testing techniques for V/STOL aircraft in the Princeton dynamic model track [AIAA PAPPE 79-0334] A79-23558

## D

DALEY, P. S.	
Measurement and analysis of airport emission	ons
	A79-23741
The feasibility of controlling turbine eng	ine test
cell particulate emissions with a baghous	
[AD-A061120]	N79-16855
Air Force turbine engine emission survey.	Inited
States. Volume 1: Test summaries	
[AD-A061532]	N 79-16858
US Air Force turbine engine emission survey	7.
Volume 3: Engine model summaries	
[AD-A061483]	N79-16859
Measurement and analysis of airport emission	
[AD-A061295]	N79-17361
DAS, D. K.	
An experimental study of pulsating flow in	a three
stage axial flow compressor	
••••	A79-24221
DAVIS, D. D.	
An aircraft compatible laser induced fluore	
system - In situ and remote measurements	of
trace gases	
	A79-21989
DEETS, D. A.	•
Highly maneuverable aircraft technology	
	N79-16871
DRLBLAZO, J. N.	
Air traffic control in the year 2000	
[PAA-NA-78-4]	N79-16827
DEMPSEY, T. R.	. fort
Development of noise and vibration ride con criteria	LOIL
VII(ELIO	179-22921
	a/J=24521

#### PERSONAL AUTHOR INDEX

DBRIJK, P.	
A second series of exploratory acoustic fa	tigue
tests using a shaker	
[NLR-TR-78002-U]	N79-17270
DEROSSI, G.	
Air Force Space Laser Communications	
	179-24236
DBROUCK, C.	
Design and operation of Epervier reconnais	sance KPV
577777 5 T	N79-15952
DEVINE, P. J. ATARS/ATC simulation tests with site-adapt	
logic	.ation
[FAA-NA-78-42]	N79-16879
DICKSON, R. B.	
Feasibility study of mini-RPV for attack	
······································	N79-15953
DIETRICH, D. A.	
Total pressure recovery of flared fan nozz	les used
as inlets	
	A79-24178
DIMARCO, R. J.	
A study of the effects of aircraft dynamic	
characteristics on structural loads crit	
[STI-TR-1099-1]	N79-16838
DISNEY, T. B.	
C-5A load alleviation	N79-16875
DIX, R. E.	a15-10015
In-flight measurements of captive loads on	a store
as compared with wind tunnel and mathema	
simulations	
[ AD-A060960 ]	N79-16806
DMITBIEVA, V. B.	
Determination of the wave drag of an airfo	il in a
transonic flow by shear interferometry	
5077 5 T	A79-21417
DORR, D. J. Superplastic forming/diffusion bonding tec	
in the USAF/HcDonnell BLATS program	morogy
in the toki/hobonheii bakis program	A79-24082
DOTEN, F. S.	R75-24002
DOTEN, F. S. Artificial icing test phobic coatings on U	
DOTEN, F. S. Artificial icing test phobic coatings on U helicopter rotor blades	
Artificial icing test phobic coatings on U	
Artificial icing test phobic coatings on U helicopter rotor blades [AD-A059875] DOUGLAS, C. A.	18-18
Artificial icing test phobic coatings on U helicopter rotor blades [AD-A059875] DOUGLAS, C. A. Approach light aiming criteria	18-18 N79-15954
Artificial icing test phobic coatings on U helicopter rotor blades [AD-A059875] DOUGLAS, C. A. Approach light aiming criteria [NAEC-911]	18-18
Artificial icing test phobic coatings on U helicopter rotor blades [AD-A059875] DOUGLAS, C. A. Approach light aiming criteria [NABC-911] DOUGLAS, C. O.	18-18 N79-15954
Artificial icing test phobic coatings on U helicopter rotor blades [AD-A059875] DOUGLAS, C. A. Approach light aiming criteria [NAEC-911]	18–18 N79–15954 N79–16880
Artificial icing test phobic coatings on U helicopter rotor blades [AD-A059875] DOUGLAS, C. A. Approach light aiming criteria [NAEC-911] DOUGLAS, C. O. Visibility in aviation	18-18 N79-15954
Artificial icing test phobic coatings on U helicopter rotor blades [AD-A059875] DOUGLAS, C. A. Approach light aiming criteria [WABC-911] DOUGLAS, C. O. Visibility in aviation DRISKBLL, C. R.	18–18 N79–15954 N79–16880
Artificial icing test phobic coatings on U helicopter rotor blades [AD-A059875] DOUGLAS, C. A. Approach light aiming criteria [NAEC-911] DOUGLAS, C. O. Visibility in aviation	18–18 N79–15954 N79–16880
Artificial icing test phobic coatings on U helicopter rotor blades [AD-A059875] DOUGLAS, C. A. Approach light aiming criteria [NABC-911] DOUGLAS, C. O. Visibility in aviation DRISKELL, C. R. Wide angle visual system developments DUC, J. H.	18–18 N79–15954 N79–16880 N79–17419 N79–15988
Artificial icing test phobic coatings on U helicopter rotor blades [AD-A059875] DOUGLAS, C. A. Approach light aiming criteria [NAEC-911] DOUGLAS, C. O. Visibility in aviation DRISKELL, C. R. Wide angle visual system developments	VH-1H N79-15954 N79-16880 N79-17419 N79-15988 Dby
<pre>Artificial icing test phobic coatings on t helicopter rotor blades [AD-A059875] DOUGLAS, C. A. Approach light aiming criteria [NAEC-911] DOUGLAS, C. O. Visibility in aviation DRISKBLL, C. R. Wide angle visual system developments DUC, J. H. Control configured vehicle design philosop</pre>	18–18 N79–15954 N79–16880 N79–17419 N79–15988
<pre>Artificial 1cing test phobic coatings on 0 helicopter rotor blades [AD-A059875] DOUGLAS, C. A. Approach light aiming criteria [NAEC-911] DOUGLAS, C. O. Visibility in aviation DRISKELL, C. R. Wide angle visual system developments DUC, J. H. Control configured vehicle design philosop DUFPY, J. V.</pre>	VB-18 N79-15954 N79-16880 N79-17419 N79-15988 N79-16866
<pre>Artificial icing test phobic coatings on t helicopter rotor blades [AD-A059875] DOUGLAS, C. A. Approach light aiming criteria [WABC-911] DOUGLAS, C. O. Visibility in aviation DRISKELL, C. R. Wide angle visual system developments DUC, J. H. Control configured vehicle design philosop DUPPY, J. V. Polyurethane foams for aircraft shock mount and the system development of the system of the s</pre>	VB-18 N79-15954 N79-16880 N79-17419 N79-15988 N79-16866
<pre>Artificial icing test phobic coatings on t helicopter rotor blades [AD-A059875] DOUGLAS, C. A. Approach light aiming criteria [NAEC-911] DOUGLAS, C. O. Visibility in aviation DRISKELL, C. R. Wide angle visual system developments DUC, J. H. Control configured vehicle design philosop DUFPY, J. V. Polyurethane foams for aircraft shock moun Polyether based foams</pre>	<pre>H=-1H N79-15954 N79-16880 N79-17419 N79-15988 N79-16866 uts. 1:</pre>
<pre>Artificial icing test phobic coatings on t helicopter rotor blades [AD-A059875] DOUGLAS, C. A. Approach light aiming criteria [NAEC-911] DOUGLAS, C. O. Visibility in aviation DRISKELL, C. R. Wide angle visual system developments DUC, J. H. Control configured vehicle design philosop DUPPY, J. V. Polyurethane foams for aircraft shock moun Polyether based foams [AD-A0614802]</pre>	VB-18 N79-15954 N79-16880 N79-17419 N79-15988 N79-16866
<pre>Artificial icing test phobic coatings on 0 helicopter rotor blades [AD-A059875] DOUGLAS, C. A. Approach light aiming criteria [WABC-911] DOUGLAS, C. 0. Visibility in aviation DRISKELL, C. R. Wide angle visual system developments DUC, J. H. Control configured vehicle design philosop DUFPY, J. V. Polyurethane foams for aircraft shock moun Polyether based foams [AD-A061482] DUKEK, W. G.</pre>	VH-1H N79-15954 N79-16880 N79-17419 N79-15988 Oby N79-16866 ots. 1: N79-16989
<pre>Artificial icing test phobic coatings on the helicopter rotor blades   [AD-A059875] DOUGLAS, C. A.   Approach light aiming criteria   [NAEC-911] DOUGLAS, C. 0.   Visibility in aviation DRISKELL, C. R.   Wide angle visual system developments DUC, J. H.   Control configured vehicle design philosop DUFPY, J. V.   Polyurethane foams for aircraft shock mount Polyether based foams   [AD-A061482] DUKEK, W. G.   Static electricity hazards in aircraft fue </pre>	<pre>H=-1H N79-15954 N79-16880 N79-17419 N79-15988 Dy N79-16866 ets. 1: N79-16889 et systems</pre>
<pre>Artificial 1cing test phobic coatings on t helicopter rotor blades [AD-A059875] DOUGLAS, C. A. Approach light aiming criteria [NBC-911] DOUGLAS, C. O. Visibility in aviation DRISKELL, C. R. Wide angle visual system developments DUC, J. M. Control configured vehicle design philosop DUPPY, J. V. Polyurethane foams for aircraft shock moun Polyether based foams [AD-A061482] DUKEK, W. G. Static electricity hazards in aircraft fue [AD-A061450]</pre>	VH-1H N79-15954 N79-16880 N79-17419 N79-15988 Oby N79-16866 ots. 1: N79-16989
<pre>Artificial icing test phobic coatings on the helicopter rotor blades   [AD-A059875] DOUGLAS, C. A.   Approach light aiming criteria   [NAEC-911] DOUGLAS, C. 0.   Visibility in aviation DRISKELL, C. R.   Wide angle visual system developments DUC, J. H.   Control configured vehicle design philosop DUFPY, J. V.   Polyurethane foams for aircraft shock mount Polyether based foams   [AD-A061482] DUKEK, W. G.   Static electricity hazards in aircraft fue </pre>	<pre>H=-1H N79-15954 N79-16880 N79-17419 N79-15988 Oby N79-16866 its. 1: N79-16989 Playstems N79-17012</pre>
<pre>Artificial 1cing test phobic coatings on 0 helicopter rotor blades [AD-A059875] DOUGLAS, C. A. Approach light aiming criteria [NBC-911] DOUGLAS, C. O. Visibility in aviation DRISKELL, C. R. Wide angle visual system developments DUC, J. H. Control configured vehicle design philosop DUPPY, J. V. Polyurethane foams for aircraft shock moun Polyether based foams [AD-A061482] DUREK, W. G. Static electricity hazards in aircraft fue [AD-A061450] DURUP, P. C. Improvement of overload capability of air aircraft tires</pre>	<pre>H=-1H N79-15954 N79-16880 N79-17419 N79-15988 Oby N79-16866 its. 1: N79-16989 Playstems N79-17012</pre>
<pre>Artificial 1cing test phobic coatings on 0 helicopter rotor blades [AD-A059875] DOUGLAS, C. A. Approach light aiming criteria [NABC-911] DOUGLAS, C. O. Visibility in aviation DRISKELL, C. R. Wide angle visual system developments DUC, J. H. Control configured vehicle design philosop DUFPY, J. V. Polyurethane foams for aircraft shock moun Polyether based foams [AD-A061482] DUKEK, W. G. Static electricity hazards in aircraft fue [AD-A061450] DURUP, P. C. Improvement of overload capability of air aircraft tires [FAA-RD-78-133]</pre>	<pre>H=-1H N79-15954 N79-16880 N79-17419 N79-15988 Oby N79-16866 its. 1: N79-16989 Playstems N79-17012</pre>
<pre>Artificial 1cing test phobic coatings on 0 helicopter rotor blades [AD-A059875] DOUGLAS, C. A. Approach light aiming criteria [NAEC-911] DOUGLAS, C. O. Visibility in aviation DRISKELL, C. R. Wide angle visual system developments DUC, J. H. Control configured vehicle design philosop DUFPY, J. V. Polyurethane foams for aircraft shock moun Polyether based foams [AD-A061482] DUKEK, W. G. Static electricity hazards in aircraft fue [AD-A061450] DURUF, P. C. Improvement of overload capability of air aircraft tires [FAA-RD-78-133] DUSTERERENT, J. C.</pre>	<pre>H=-1H N79-15954 N79-16880 N79-17419 N79-15988 N79-16866 ets. 1: N79-16889 sts. 1: N79-16989 st systems N79-17012 Carrier N79-17229</pre>
<pre>Artificial 1cing test phobic coatings on 0 helicopter rotor blades [AD-A059875] DOUGLAS, C. A. Approach light aiming criteria [NABC-911] DOUGLAS, C. O. Visibility in aviation DRISKELL, C. R. Wide angle visual system developments DUC, J. H. Control configured vehicle design philosop DUFPY, J. V. Polyurethane foams for aircraft shock moun Polyether based foams [AD-A061482] DUKEK, W. G. Static electricity hazards in aircraft fue [AD-A061450] DURUP, P. C. Improvement of overload capability of air aircraft tires [FAA-RD-78-133]</pre>	UB-1H N79-15954 N79-16880 N79-17419 N79-15988 Pby N79-16866 ets. 1: N79-16989 et systems N79-17012 carrier N79-17229 re
<pre>Artificial 1cing test phobic coatings on the helicopter rotor blades [AD-A059875] DOUGLAS, C. A. Approach light aiming criteria [NAEC-911] DOUGLAS, C. O. Visibility in aviation DRISKELL, C. R. Wide angle visual system developments DUC, J. H. Control configured vehicle design philosop DUFPY, J. V. Polyurethane foams for aircraft shock moun Polyether based foams [AD-A061482] DUKEK, W. G. Static electricity hazards in aircraft fue [AD-A061480] DURUP, P. C. Improvement of overload capability of air aircraft tires [PA-RD-78-133] DUSTERBERET, J. C. Visual simulation requirements and hardwar</pre>	<pre>H=-1H N79-15954 N79-16880 N79-17419 N79-15988 N79-16866 ets. 1: N79-16889 sts. 1: N79-16989 st systems N79-17012 Carrier N79-17229</pre>
<pre>Artificial 1cing test phobic coatings on the helicopter rotor blades [AD-A059875] DOUGLAS, C. A. Approach light aiming criteria [NAEC-911] DOUGLAS, C. 0. Visibility in aviation DRISKELL, C. R. Wide angle visual system developments DUC, J. H. Control configured vehicle design philosop DUPPY, J. V. Polyurethane foams for aircraft shock moun Polyether based foams [AD-A061482] DUKEK, W. G. Static electricity hazards in aircraft fue [AD-A061450] DURUP, P. C. Improvement of overload capability of air aircraft tires [FAA-RD-78-133] DUSTEBRERT, J. C. Visual simulation requirements and hardwar DVORETSKII, V. B.</pre>	UB-1H N79-15954 N79-16880 N79-17419 N79-15988 Dby N79-16866 dts. 1: N79-16989 Systems N79-17012 carrier N79-17229 re
<pre>Artificial 1cing test phobic coatings on the helicopter rotor blades [AD-A059875] DOUGLAS, C. A. Approach light aiming criteria [NBC-911] DOUGLAS, C. O. Visibility in aviation DRISKELL, C. R. Wide angle visual system developments DUC, J. H. Control configured vehicle design philosop DUPPY, J. V. Polyurethane foams for aircraft shock moun Polyether based foams [AD-A061482] DUKEK, W. G. Static electricity hazards in aircraft fue [AD-A061450] DUBUP, P. C. Improvement of overload capability of air aircraft tires [FAA-RD-78-133] DOSTEBBERBY, J. C. Visual simulation requirements and hardwar DVORETSKII, V. B. Numerical investigation of the gasdynamic</pre>	UB-1H N79-15954 N79-16880 N79-17419 N79-15988 Dby N79-16866 dts. 1: N79-16989 Systems N79-17012 carrier N79-17229 re
<pre>Artificial 1cing test phobic coatings on the helicopter rotor blades [AD-A059875] DOUGLAS, C. A. Approach light aiming criteria [NAEC-911] DOUGLAS, C. 0. Visibility in aviation DRISKELL, C. R. Wide angle visual system developments DUC, J. H. Control configured vehicle design philosop DUPPY, J. V. Polyurethane foams for aircraft shock moun Polyether based foams [AD-A061482] DUKEK, W. G. Static electricity hazards in aircraft fue [AD-A061450] DURUP, P. C. Improvement of overload capability of air aircraft tires [FAA-RD-78-133] DUSTEBRERT, J. C. Visual simulation requirements and hardwar DVORETSKII, V. B.</pre>	H-1H N79-15954 N79-16880 N79-17419 N79-15988 Shy N79-16866 Sts. 1: N79-16989 Systems N79-17012 Carrier N79-17229 e N79-15983
<pre>Artificial 1cing test phobic coatings on the helicopter rotor blades [AD-A059875] DOUGLAS, C. A. Approach light aiming criteria [NBC-911] DOUGLAS, C. O. Visibility in aviation DRISKELL, C. R. Wide angle visual system developments DUC, J. H. Control configured vehicle design philosop DUPPY, J. V. Polyurethane foams for aircraft shock moun Polyether based foams [AD-A061482] DUKEK, W. G. Static electricity hazards in aircraft fue [AD-A061450] DUBUP, P. C. Improvement of overload capability of air aircraft tires [FAA-RD-78-133] DUSTEBBERBY, J. C. Visual simulation requirements and hardwar DVORETSKII, V. B. Numerical investigation of the gasdynamic</pre>	UB-1H N79-15954 N79-16880 N79-17419 N79-15988 Dby N79-16866 dts. 1: N79-16989 Systems N79-17012 carrier N79-17229 re
<pre>Artificial 1cing test phobic coatings on the helicopter rotor blades [AD-A059875] DOUGLAS, C. A. Approach light aiming criteria [NBC-911] DOUGLAS, C. O. Visibility in aviation DRISKELL, C. R. Wide angle visual system developments DUC, J. H. Control configured vehicle design philosop DUPPY, J. V. Polyurethane foams for aircraft shock moun Polyether based foams [AD-A061482] DUKEK, W. G. Static electricity hazards in aircraft fue [AD-A061450] DUBUP, P. C. Improvement of overload capability of air aircraft tires [FAA-RD-78-133] DUSTEBBERBY, J. C. Visual simulation requirements and hardwar DVORETSKII, V. B. Numerical investigation of the gasdynamic</pre>	H-1H N79-15954 N79-16880 N79-17419 N79-15988 Shy N79-16866 Sts. 1: N79-16989 Systems N79-17012 Carrier N79-17229 e N79-15983

#### Ε

BLDERKIN, C. B.
Summary report of the Turbulence Committee
N79-17424
BLIASSON, R.
Introductory studies of SOFRAN, a RAM engine with solid propellant
[FOA-C-20229-D3] N79-17022
BLLBAN, D. D.
Free oscillations of a large drop in space
[AIAA PAPBE 79-0225] A79-23571

ELY, R. A.	
Analysis of noise in US army aircraft	
[AD-A061351]	879-16844
EMMANUEL, C. B.	
Research aircraft and their capabilities	
Finite Contain and there output fires	A79-21971
EPTON, H. A.	A/J-213/1
Recent advances in the solution of	
three-dimensional flow over wings with le	
edge vortex separation	eading
[AIAA PAPER 79-0282]	
	A79-23562
ERICKSOF, G. E.	
Effects of spanwise blowing on the surface	
pressure distribution and vorter-lift	
characteristics of a trapezoidal wing-st	rake
configuration	
[NASA-TP-1290]	N79-16803
ERICSSON, L. E.	
Engineering analysis of dynamic stall	
	λ79-2ª215
ERKELENS, L. J. J.	
The use of panel methods with a view to pro	oblems
in aircraft dynamics	
[NLB-MP-77009-0]	N79-15916
ERNAKOV, S. A.	
Engineering studies of aircraft hydraulic (	111005
	A79-20671
EVANS. D. C.	A
Computer generated images for aircraft use	
computer generated images for affectate use	179-20792
EVANS, D. S.	K/J-20/32
Gas turbine combustor cooling by augmented	
backside convection	
[ASHE PAPER 78-GT-33]	179-22334
BWALD, B.	
The importance of experimenting in aerodyna	Malcs
and fluid mechanics	
[DGLR PAPER 78-229]	179-20485

#### F

FABRI, J. Effect of compressor geometry on the unsteady regimes of a low speed ccapresscr [ONFRA, TP NC. 1978-68] A79-2: FAIRBANKS, J. W. Heat transfer investigation of laminated turbine 179-24219 airfoils A79-24291 PAB, H. S. L. Reducing air pollutant emissions at airports by controlling aircraft ground operations A79-23744 PARRAR, P. Design of VHF and UHF communications air/ground antennas [PAA-BD-79-71 . N79-17078 PASSBENDER, B. Nondestructive testing of adhesive bonded structure A79-20817 FEDOROV, E. F. Auxiliary gas turbine engines for aircraft A79-20672 PEJBB, A. A. Bffects of periodic changes in free stream velocity on flows over airfoils near static stall A79-2421 A79-24214 PBLSEN, B. J. The comparative evaluation of prebond surface treatments for titanium A79-24086 PERRARO, J. S. Static electricity hazards in aircraft fuel systems Static electricity marked in director inc. \_\_\_\_\_ [AD-A061450] N79-170 PILIPPOV, V. H. Distribution of the intermittency factor along the transition region between laminar and turbulent N79-17012 boundary-layers A79-21421 PILLIDS, A. W. ATARS/ATC simulation tests with site-adaptation logic [FAA-NA-78-42] 879-16879 FLEETER, S. Wake induced time-variant aerodynamics including rotor-stator axial spacing effects A79-24218

PLUME, R. A.	
Impact of cruise speed on productivity of	
supersonic transports	
[AIAA PAPEB 79-0231]	A79-23570
POERSCHING, E.	
Prediction of unsteady aerodynamic forces frequency oscillatory flow	in high
irequency oscillatory flow	N79-15915
PORICHEV, V. E.	N/9-13913
Engineering studies of aircraft hydraulic	4
Engineering scuttes of affectate hydraulic	A79-20671
POREMAN, K. H.	
Fluid dynamics of diffuser-augmented wind	turbines A79-20798
PORSCE, E.	
Advanced composite cover to substructure	
attachment technology	
	A79-24079
POSS, R. L.	
Fuel conservative subsonic transport	
	N79-16874
POX, S. B.	
Flight test evaluation of predicted light	aircraft
drag, performance, and stability	
[NASA-CR-158076]	N79-15943
PREEZER, D. R.	
D.S. Coast Guard utilization of remote sen	sing
techniques for ocean surveillance	A79-22673
PRTRATE 1 P	A/9-220/3
<pre>FBIESEN, 3. B. A new airborne data system for atmospheric</pre>	
A new alloothe data system for atmospheric	A79-21964
The status of air motion measurements on N	
aircraft	CAR
allclaic	A79-21973
PBONCZAR, P. J.	R/J-2(5/5
Design and development of a system to meas	nro the
mode shapes of a vibrating, rotating hel	
blade in a vacuum	
	N79-15937
PUJITA, T. T.	
An omnidirectional, tilt insensitive, wind	speed
threshold detector	
	A79-21915

G

GALLAGHER, O.	
Design outline for a new multiman ATC simu	lation
facility at NASA-Ames Research Center	
	N79-17501
GARO, M.	
The Cessna-207 aircraft turbulence and tem	Dorataro
neasuring system	peracure
measuring system	A79-21974
A185-55	A/9-219/4
GARDNER, R. L.	
Summary report of the Visibility Committee	
	N79-17426
GAENER, J.	
The aerodynamic and thermodynamic characte	ristics
of fountains and some far field temperat	ure
distributions	
[ AD-A061335 ]	N79-16843
GAUKROGER, D. R.	
Impedance measurements on a spinning model	
helicopter rotor	
[ARC-CP-1389]	N79-15955
GEIGER, J. B.	N13-13333
The feasibility of controlling turbine eng	
cell particulate emissions with a bachou	
[AD-A061120]	N79-16855
GEISSLER, W.	
Unsteady flows	
[DGLE PAPEE 78-222]	A79-20480
GELINAS, C. G.	
Reducing air pollutant emissions at airpor	ts by
controlling aircraft ground operations	
	A79-23744
GEORGE-PALVY, D.	
Amplification factors at transition on an	unsvent
wing in free flight and on a swept wing	
tunnel	
[AIAA PAPER 79-0267]	A79-23564
GBORGE, L. L.	A/J-2JJ04
Discrete time slice simulation of replacem	+
	ent
reguirements	170 13704
	179-23796

GBORGE, N. F., JR. Development and flight test evaluation of fuel tank sealants for Mach 3+ aircraft A79-24124 GILBBET, B. L. Fluid dynamics of diffuser-augmented wind turbines 179-207 179-20798 GILBERT, V. P. Use of piloted simulation for studies of fighter departure/spin susceptibility N79-15999 GILBER, B. O. A small aircraft gust-probe system for studies of boundary layer convection and transport 379-21972 GILWEE, W. J., JR. Thermochemical characterization of some thermally stable thermoplastic and thermoset polymers 179-22774 GLOSS, B. B. A study of canard-wing interference using experimental pressure data at transcnic speeds [NASA-TP-1355] N79-1 N79-15902 GODSEY, E. R. An evaluation of the bird/aircraft strike hazard (BASB) at area C-62, Eglin AFB, FL [AD-A061371] N79+16820 GOEBLER, D. D. Cast aluminum structures technology 179-24084 GOUGE, H. N., JB. Advanced weapons carriage concepts through integrated design [AIAA PAPEB 79-0092] GOVIND, P. K. A79-23534 Microprocessor control of aircraft DME A79-21965 GOWADIA, N S Performance characteristics of nonaxisymmetric nozzles installed on the F~18 aircraft FAIAA PAPEE 79-0101] A79-23532 GREGORY, D. Towards a realistic structural analysis/design system 179-22946 GREITZER, E. M. A fundamental criterion for the application of rotor casing treatment A79-24220 GRIFFITH. M. L. Superplastic forming/diffusion bonding technology in the USAF/McDonnell BLATS program 179-24082 GRIPPITE, T. W. A helicopter fuselage design concept A79-24142 GROCHOWSKY, L. D. Jet cooling at the rim of a rotating disk [ASME PAPER 78-GT-25] A79-22331 GROBNEWBG, J. F. Effects of inflow distorticn profiles on fan tone noise calculated using a 3-D theory [NASA-TH-79082] N79-16647 GROSKŌ, J. J. Pressure-controlled thermal expansion molding of advanced composite RPV wing structure A79-24093 GRUETZHACHBB, J. H. Strategic satellite communications come of age A79-21350 GUENTBER, S. Flight test control by means of a microprocessor. I A79-24349 GUN, D. R. Notion and force cuing requirements and techniques for advanced tactical aircraft simulation N79-15991 GUNN, D. Fatigue acceleration in box beams under mechanical and thermal stress (second series) [ARC-R/M-3817]

#### Η

HADDAD, D. B. A fundamental criterion for the application of rotor casing treatment

A79-24220

N79-16311

#### PERSONAL AUTHOR INDEX

HAGEMAIER. D. Nondestructive testing of adhesive bonded structure A79-20817 HAJJAR, P. G. Aerodynamics and heat transfer of transonic turbine blades at off-design angles of incidence A79-242 A79-24295 BALL, C. L. Jet-induced aerodynamics of V/STOL aircraft over a moving deck [AINA PAPER 79-03371 A79-23556 HALL, J. R. Notion versus visual cues in piloted flight simulation N79-15990 BALVERSON, A. G. Terminal area delay and fuel consumption analysis [FAA-E8-78-20] N79-16826 BALYO, N. Development of a digital guidance and control law for steep approach automatic landings using modern control techniques f NASA-CR-30741 N79-16824 [NSIGNA 3. T. Projected aircraft systems development [AAS PAPER 78-194] HANEY, H. P. A79-21278 Computational optimization and wind tunnel test of transonic wing designs [AIAA PAPER 79-0080] A79-23526 BANSER, W. Manufacture of ring rolled components for gas turbine engines A79-20884 HARBERT, B. V., JR. Dynamic laboratory evaluation of integral fuel-tank sealants A79-24125 BARMAN, W. H. Airborne measurements of ATCRBS fruit [ATC-84] N79-16823 HARBINAN, K. H. A cyclic load test for environmental durability evaluation of bonded honeycomb structure A79-24089 BARRINGTON, W. W. The optimal control frequency response problem in N79-17476 HARRIS. R. B. Active-control design criteria N79-16867 HARRISON, M. J. An evaluation of the bird/aircraft strike hazard (BASH) at area C-62, Eglin APB, PL [AD-A061371] N79-16820 BART. S. Air traffic control by distributed management in a MLS environment N79-17499 HARTHANN, G. L. F-8 active control N79-16870 HARVEY, D. W. A model of external burning propulsion [AIAA PAPER 79-0358] A79-23549 BASINGER, S. H. Ejector optimization [AD-A061251] N79-17172 BASTBACKA, A. Touch entry device for air traffic control A79-23590 BAWKINS, L. D. Introducing cost effectiveness into the tactical airplane design cycle in a cost effective manner [AIAA PAPER 79-0235] A79-235 A79-23568 BAYABI, B. Experimental study on flow in a supersonic centrifugal impeller [ASME PAPER 78-GT-2] A79-22327 BEALT, J. V. An inverse problem of vertical-axis wind turbines A79-20800 BEASLIP, T. W. Failure analysis of aerospace components A79-24235

JOBNSON, D. B.

BEIDELBEEG, L. J.
Full-scale engine tests of bulk absorber acoustic
inlet treatment [WASA-TM-79079] N79-16645
BEIDHANN, M. P. Analysis of radiation patterns of interaction
tones generated by inlet rods in the J115D engine
HENDRICKS, C. L.
Lightning protection techniques for graphite/epory aircraft structures
HENSLER, T. C.
Automated VHP Prequency Assignment System (PAS)
for PAA air traffic control communications [AD-A061336] 879-16172
EERRICK, J. W. Multidimensional advanced composites for improved
impact resistance
HEBTRICH, E. A79-24080
The role of fluid mechanics in aviation technology [DGIR PAPER 78-218] A79-20477
HETS, J. V.
Aerospace usage versus connercial utilization of graphite fiber reinforced epoxy composites
HICKS, R. H.
Computational optimization and wind tunnel test of
transonic wing designs [AIAA PAPER 79-0080] A79-23526
HIGHBERGER, W. T. Experience with net-shape processes for titanium
alloys
HILL, B. G.
Omega and VLF aircraft installations [RAE-TM-RAD-NAV-66] N79-15930
BILLIBR, R. Hypersonic flow over conical wing-body combinations
A79-22000
BINZ, W. W. Propulsion integration of a supersonic cruise
strike-fighter [AIAA PAPER 79-0100] A79-23531
BIRSCH, CH. An integrated guasi-3D finite element calculation
program for turbomachinery flows
[ASHE PAPER 78-GI-56] A79-22336 HIRSI, M.
Longhorns into service A79-24183
BITCH, H. Active controls for civil transports
N79-16873
HODGES, J. An experimental investigation into the influence
of acoustic disturbances on the development of a turbulent boundary layer
[ARC-R/B-3825] N79-16238
BODSHIRE, J. O. Exploratory development of an overhaul coating
process for gas turbine proponents [AD-A061270] N79-16854
BOBERERSER, R. H. Parameter identification applied to analytic
hingeless rotor mcdeling
HOLBBOOK, G. J.
Periodically unsteady flow in an imbedded stage of a multistage, axial-flow turbomachine
[ASME PAPER 78-GT-6] A79-22328 HOLDER, D. W.
Peasibility study of mini-RPV for attack
N79-15953
The implementation and application of a sensor interfacing unit for strapdown inertial systems
[NAL-TR-532] N79-16821
HONYAR, L. Measured and predicted noise of the Avco-Lycoming
YF-102 turkofan noise [NASA-TH-79069] N79-15957
Evaluation of two inflow control devices for flight simulation of fan noise using a JT15D
engine
[NASA-TH-79072] N79-15969

Pull-scale engine tests of bulk absorber a inlet treatment	acoustic
[NASA-TH-79079] HOOD, W. B.	₩79-16645
Detection of the transitional layer betwee laminar and turbulent flow areas on a w: [NASA-CASE-LAR-1226]-1]	en 1ng surface N79+16805
BOOKE, W. H. The Dulles Airport pressure-sensor array f	
gust-front detection - System design and preliminary results	1
BOPKIN, V. D.	A79-21919
Real-time simulation in air traffic contro	A79-23850
BOPPING, B. Oxide morphologies on aluminum prepared fo	or
adhesive bonded aircraft structures	A79-24106
BOULE, J. L.	
An airborne microcomputer for radio naviga	A79-23250
HOUSE, T. A. Arrborne Early Warning Nimrod /Chadwick Me Lecture/	emorial
,	A79-20886
BUBBR, H. Helicopter aerodynamics [DGLR PAPER 78-225]	A79-20482
Helicopter aerodynamics [DGLR PAPER 78-225] EUNT, D. N.	A79-20482
Helicopter aerodynamics [DGLR PAPER 78-225] HUNT, D. N. Experimental techniques used to evaluate propulsion system interference effects o cruise configuration of the Boeing C-14	
Helicopter aerodynamics [DGLR PAPER 78-225] HUNT, D. N. Experimental techniques used to evaluate propulsion system interference effects o cruise configuration of the Boeing C-14 [AIAA PAPER 79-0335]	
Helicopter aerodynamics [DGLE PAPER 78-225] HUNT, D. N. Experimental techniques used to evaluate propulsion system interference effects of cruise configuration of the Boeing C-14 [AIAA PAPER 79-0335] BUTH, B. An analysis of the new construction regula for military and civil aircraft construct with respect to the demonstration of	n the A79-23555
Helicopter aerodynamics [DGLE PAPER 78-225] HUNT, D. N. Experimental techniques used to evaluate propulsion system interference effects o cruise configuration of the Boeing C-14 [AIAA PAPER 79-0335] HUTH, H. An analysis of the new construction regula for military and civil aircraft construct with respect to the demonstration of serviceability [DGLE PAPER 78-193]	n the A79-23555
Helicopter aerodynamics [DGLR PAPER 78-225] HUNT, D. N. Experimental techniques used to evaluate propulsion system interference effects o cruise configuration of the Boeing C-14 [AIAA PAPER 79-0335] BUTH, H. An analysis of the new construction regula for military and civil aircraft construc with respect to the demonstration of serviceability	n the A79-23555 tlons tlon A79-20494
Helicopter aerodynamics [DGLR PAPER 78-225] HUNT, D. N. Experimental techniques used to evaluate propulsion system interference effects o cruise configuration of the Boeing C-14 [AIAA PAPER 79-0335] BUTB, H. An analysis of the new construction regula for military and civil aircraft construct with respect to the demonstration of serviceability [DGLR PAPER 78-193] BUUSKOBEN, N. T. Hanufacture of ring rolled components for	n the A79-23555 tlons tlon A79-20494

#### 1

IACCARINO, S. Towards a realistic structural analysis/design system A79-22946

ISOBE, T. Structural analysis of hollow blades: Torsional stress analysis of hollow fan blades for aircraft jet engines [NAL-TR-533] N79-17261

#### J

JACOBI, N. Pree oscillations of a large drop in space [AIAA PAPEE 79-0225] A79-23571 JANES, R. P. Configuration development study of the X-24C hypersonic research airplane [NASA-CR-145274] N79-15940 JANSSEN, R. L. Preliminary flight and wind tunnel comparisons of Preliminary flight and wind tunnel comparisons of the inlet/airframe interaction of the P-15 aırplane [AIAA PAPER 79-0102] JAY, R. L. A79-23513 Wake induced time-variant aerodynamics including rotor-stator axial spacing effects A79-24218 JOERGENS, D. The low-density channel of the Aerodynamic Institute 179-20761 JOBNSON, D. Visibility modelling for a landing simulator with special reference to low visibility N79-15982 JOHNSON, D. B. Powered wind tunnel testing of the AV-8B - A straightforward approach pays off [AIAA PAPER 79-0333] A7 A79-23557

JOENSON, P. T.

JOHNSON, F. T. Recent advances in the solution of three-dimensional flow over wings with leading edge vortex separation [AIAA PAPEE 79-0282] A79-23562 JOHNSON, G. N. Cloud physics observations inside hailstorms with an armored aircraft data system A79-21960 JOBNSON, B. B. Computational optimization and wind tunnel test of transonic wing designs [AIAA PAPEB 79-0080] A79-23526 JOBNSON, W. Calculated hovering helicopter flight dynamics with a circulation-controlled rotor A79-24179 JOLITZ, G Terminal area delay and fuel consumption analysis [FAA-EM-78-20] N79-16826 JONES, C. Rotary engine developments at Curtiss-Wright over the past 20 years and review of general aviation engine potential N79-15967 JONES, R. J. Flexible polyimide fuel tank sealants A79-20868 JONES, W. L. Evaluation of two inflow control devices for flight simulation of fan noise using a JT15D engine [NASA-TH-79072] JOBDAH, B. C. N79-15969 Emissions of oxides of nitrogen from aircraft A79-23743 JOSEPH, G. A five channel MSS for aircraft platform A79-22578 JOSLYN, J. D. A fundamental criterion for the application of rotor casing treatment

## Κ

KACHEL, B. J.	
Configuration development study of the X-24	c
hypersonic research airplane	
[NASA-CR-145274]	N79-15940
KAMAT, D. S.	
A five channel MSS for aircraft platform	
	A79-22578
KAMMAN, J. H.	
Jet-induced aerodynamics of V/STOL aircraft	; over a
noving deck	
[AIAA PAPEE 79-0337]	A79-23556
KARBEAN, A.	
"he aerodynamic and thermodynamic character	
of fountains and some far field temperate	lre
distributions	
[AD-A061335]	₹1684 №79 - 1684
KATO, K.	
A calculation of rotor impedance for hovers	ng
articulated-rotor helicopters	
	A79-21521
A numerical prediction of typical articulat	ed
rotor impedance	
	N79-15905
<b>REATES, F. E.</b> Fatigue acceleration in box beams under med	
and thermal stress (second series)	indhical
[ARC-R/H-3817]	N79-16311
KEITE, T. G., JE.	a73-10311
Total pressure recovery of flared fan nozzl	hos neod
as inlets	Les used
	A79-24178
KBEMERLING, P. T., JR.	
Dynamic characteristics of flight simulator	motion
systems	
	N79-15993
KENDALL, J. M.	
Pree oscillations of a large drop in space	
[AIAA PAPER 79-0225]	A79-23571
KENT, J. S.	
An evaluation of the bird/aircraft strike !	nazard
at Dover Air Force Ease, Delaware	
[ AD-AOE 1297 ]	N79-16819

#### PERSONAL AUTHOR INDEX

KBY, D. L. Mission environment simulation for Army rotorcraft development: Requirements and capabilities N79-15977 KHASKI, E. Transonic/supersonic longitudinal aerodynamic derivatives N79-15911 KECURY, G. The Sunship A79-22324 RIDA, T. An alternative approach to the high aspect ratio wing with jet flap by matched asymptotic expansions A79-21997 RIDDLE, F. B. Patigue acceleration in box beams under mechanical and thermal stress (second series) [ARC-R/M-3817] N79-16311 KILLINGER, J. H. Cloud physics observations inside hailstorms with an armored aircraft data system A79-21960 KILVINGTON, J. Omega and VLF aircraft installations [RAE-IN-RAD-NAV-66] N79-15930 KING, C. Analysis of the zero-lift wave drag measured on delta wings [ARC-R/M-3818] ₩79-15921 KINNEY, B. B. Numerical predictions of the unsteady lift development on airfoils in a viscous fluid A79-24216 KINOSHITA, Y. Experimental study on flow in a supersonic Centrifugal impeller [ASME PAPER 78-GT-2] 179-22327 ROBAYASHI, H. Bffects of inflow distortion profiles on fan tone noise calculated using a 3-D theory [NASA-TM-79082] N79-16647 KOENKE, E. J. PAA BCAS concept, appendices A-E [PAA-EM-78-5-3-A] N79-16830 FAA BCAS concept, appendices F-M [FAA-EM-78-5-3-B] N79-16831 KOGER, G. L. The development and implementation of algorithms for an A-7P performance calculator [ AD-A061344 ] N79-16841 KOSYKH, A. P. Influence of the transverse curvature of the lower surface on the conical supersonic flow field on a delta vehicle A79-21635 KOTTAPALLI, S. B. R. Drag on an oscillating airfoil in a fluctuating free stream A79-24217 KOURTIDES, D. A. Thermochemical characterization of some thermally stable thermoplastic and thermoset polymers A79-22774 KRAFT, C. L. Visual criteria for out of the cockpit visual scenes N79-15976 RRABER, J. J. NASA plans and programs in support of integrated ATC development A79-23588 KRBIFBLDT, J. G. Air traffic control by distributed management in a MLS environment N79-17499 Design outline for a new multiman ATC simulation facility at NASA-Ames Research Center N79-17501 KRICHAKIN, V. I. Auxiliary gas turbine engines for aircraft 179-20672 KRON, G. J. Notion and force cuing requirements and techniques for advanced tactical aircraft simulation N79-15991

A79-24220

KUBLBAB, J. H.	
Experimental investigation of effects of jet de	
rate on jet-induced pressures on a flat plate	: 1
Tabulated data	
[ NASA-CR-158990 ] N79-	15941
KOIVIBEN, D. B.	
Ion chromatographic determination of sulfur in	fuels
	21222
KULIKOWSKI, A. J.	
ATC operations in first decade of en route	
automation	
	23582
KONG, J. T.	
Lightning conductive characteristics of graphit	e
composite structures	
	20866
KURZBALS, P. E.	
Active controls in aircraft design	
(	16864
Active controls in aircraft design. Executive	
summary	
N79-	16865
KUZNETSOV, V. E.	

#### L

A79-21595

LABARGE, W. L.	
General aviation airplane structural	
crashworthiness programmers manual	
[PAA-RD-78-120]	N79-16814
LABRUJERE, T. B.	
The use of panel methods with a view to pro in aircraft dynamics	blems
[NLR-MP-77009-U]	N79-15916
LACEY, T. R.	
Powered wind tunnel testing of the AV-8E -	٩
straightforward approach pays off [AIAA PAPEF 79-0333]	A79-23557
LAMBRS, G. L.	A/9-23357
Operational aspects of remote sensing from	alteraft
[NLR-MP-77036-0]	N79-17304
LAN, C. B.	175 17504
Ground effects on USB configurations	
	A79-21525
LANEY, J. M.	
An evaluation of the bird/aircraft strike h	azard
at Dover Air Force Base, Delaware	
[AD-A061297]	₹79 <b>-1</b> 6819
LAPINS, E.	
Low speed testing techniques for V/STCL air	craft
in the Princeton dynamic model track	
FAIAA PAPEE 79-0334]	A79-23558
LAVOIE, H.	
An airborne microcomputer for radio navigat	ion A79+23250
LAZABEV, L. P.	
Optoelectronic devices for flight vehicle o	ontrol
systems	
	A79-20665
LAZABEV, V. I.	
Optoelectronic devices for flight vehicle of	ontrol
systems	A79-20665
17 000 8	A/9-20000
LE BOT, Y.	4-
Effect of compressor geometry on the unstea regimes of a low speed compressor	uy
[ONERA, TP NO. 1978-68]	179-24219
LEACY, A. C.	A/J-2421J
Airborne Farly Warning Nimrod /Chadwick Men	orial
Lecture/	
2000010)	A79-20886
LEATBERWOOD, J. D.	
Development of noise and vibration ride com	fort
criteria	
•	A79-22921
LBB, J. W.	
Repair of directionally solidified airfoil	
components	
•	A79-24134
LEPROWITZ, H.	
AV-AWOS and AUTOB - An update	
-	A79-21920
LEININGER, G. G.	
A sensitivity analysis for the P100 turbofa	n
engine using the multivariable Nyguist ar	ray
	A79-23797

DACKS T. D.	SAC	K,	L.	۲.
-------------	-----	----	----	----

LENSCHOW, D. H. The status of air motion measurements on NCAR aircraft A79-21973 LEVY, L. L., JR. On turbulence modeling for unsteady transonic flows [AIAA PAPER 79-0071] A79-2354: LEWIS, R. E. 179-23542 A feasibility study for development of structural aluminum alloys from rapidly solidified powders for aerospace structural applications [AD-A061428] N79-16958 LEWOLT, J. G. Fuel conservative subsonic transport N79-16874 LINNG, G. P. Heat transfer investigation of laminated turbine airfoils A79-24291 LIBBE, P. A. Evolution of a TRACON A79-23597 LOBODA, I. N. Engineering studies of aircraft hydraulic drives A79-20671 LOCKE. M. C. Phosphoric acid non-tank anodize /PANTA/ process for repair bonding 179-20815 A cyclic load test for environmental durability evaluation of bonded honeycomb structure A79-24089 LOEWENTHAL, S. H. Piltration effects on ball bearing life and condition in a contaminated lubricant [ASME PAPER 78-LUB-34] A79-23246 LOTZ, H. Research and development in the area of fluid mechanics and aerodynamics in the Federal Republic of Germany [DGLE FAPEE 78-223] LOUIS, J. F. Aerodynamics and heat transfer of transonic A79-20481 turbine blades at off-design angles of incidence A79-24295 LOUISE, M. P. A study of the effect of different cam designs on Mark 7 Mod 1 arresting gear performance [AD-A061486] N79-16 N79-16882 LOVE, J. Configuration development study of the X-24C hypersonic research airplane [NASA-CR-145274] N79-15940 LU, P. LU, P. Recent advances in the solution of three-dimensional flow over wings with leading edge vortex separation [AIAA PAPER 79-0282] A79-2: LUBONSKI, J. P. Experimental evaluation of the effect of inlet distortion on compressor blade vibrations [NUSLET=70066] A79-23562 [NASA-TM-79066] N79-Characteristics of aeroelastic instabilities in turbomachinery - NASA full scale engine test N79-16300 results [NASA-TH-79085] N79-17263 LUTA, J. Applicability of certain plastics in aviation industry from viewpoint of toxicology A7 A79-24195 LUZEIR, A. A. Auxiliary gas turbine engines for aircraft x79-20672

## Μ

HACCALLUH, W. R. L. The effect of a transversely injected stream on the flow through turbine cascades. III -Influence of aspect ratio [ASMP PAPER 78-GT-24] A79-22330 HACK, L. H. On the stability of the boundary layer on a transonic swept wing [AIAA PAPEE 79-0264] A79-23563 MACKIN, C. W.

MACKIN, C. W. Test evaluation of phase III Bendix basic narrow and small community time reference scanning beam microwave landing system [FAA-RD-78-127] N79-16829 HADDOX, A. R. In-flight measurements of captive loads on a store as compared with wind tunnel and mathematical simulations FAD-A0609601 N79-16806 MABSTRELLO, L. Measurements of acoustic sources in motion [ NASA-TH-78819] N79-16649 MAGNUS, R. Calculation of the planar supercritical flow over a NASA supercritical profile [NASA-CR-111888] N79-15904 MAI, B. U. A low-frequency aeroelastic element method and its application to the harmonic gust response analysis of a flexible airplane A79-21475 MAJJIGI, R. K. Applications of velocity potential function to acoustic duct propagation and radiation from inlets using finite element theory [NASA-TM-79071] N79-N79-15959 MALLORY, W. R. Dynamic laboratory evaluation of integral fuel-tank sealants A79-24125 MALHUTE, N. D. Computational transonic design procedure for three-dimensional wings and wing-body combinations FAIAA PAPER 79-03441 A79-23552 MANN, J. Y. Bibliography on the fatigue of materials, components and structures. Volume 2 - 1951-1960 A79-21725 MANN, M. J. The design of supercritical wings by the use of three-dimensional transonic theory [NASA-TP-1400] N79-16804 MANVILLE, P. Low budget simulation in weapon aiming N79-15984 MARINO, P. F. HYFOSH (Hydraulic Power Sharing system) [AD-A061408] N79-16863 MARSDEN, J. Longhorns into service A79-24183 BARTIN, C. A. The development and evaluation of a g seat for a high performance military aircraft training N79-15994 MARTIN. S. B. Smoke hazards from aircraft materials A79-20856 MARVIN. J. G. On turbulence modeling for unsteady transonic flows [AIAA PAPER 79-0071] A79-2354: A79-23542 MASON, J. F. Aerospace and military - Progress in space structure research, aircraft landing systems, integrated offics, and digital communications 179-20559 MASON. P. Towards a realistic structural analysis/design system 179-22946 NATHENS, R. H. Manned air combat simulation: A tool for design development and evaluation for modern fighter weapon systems and training of aircrews N79-15998 MATHIS, W. J. Jet cooling at the rim of a rotating disk [ASME PAPER 78-GT-25] 179-22331 HATOUSSEK, 0. Method for design and manufacture of the stage of a radial compressor A79-24196 MATTASITS, G. B. In-flight measurements of captive loads on a store as compared with wind tunnel and mathematical simulations [AD-A060960] N79-16806

#### PERSONAL AUTHOR INDEX

HATTHEWS, N. O. The development and evaluation of a g seat for a high performance military aircraft training simulator N79-15994 MAYS, J. C. Small laminated axial turbine hot-rig test program [AD-A061062] N79-16856 MAZZAWY, R. S. A fundamental criterion for the application of rotor casing treatment A79-24220 MCADAMS. P. H. Integrated ATC development - The next decade: A Safety Board viewpoint A79-23587 MCARDLE, J. G. Reasured and predicted noise of the Avco-Lycoming YF-102 turbofan noise [NASA-TH-79069] N79-15957 Evaluation of two inflow control devices for flight simulation of fan noise using a JI15D engine [NASA-TH-79072] N79-15969 BCBRAYER, D. B. Standard avionic module study [AD-A061349] N79-16846 ECCORBICK, B. W. The analysis of propellers including interaction effects [NASA-CR-158111] N79-16851 INASE CONFICE, J. B. In-flight refuelling and the world of the eighties /Second Sir Alan Cobham Memorial Lecture/ 179-207 A79-20790 HCDBRHOTT, P. H. The future - ARTS III A79-22705 MCGAVIN, B. E. A small aircraft gust-probe system for studies of boundary layer convection and transport A79-21972 SCINTURFF, B. H. A comparison of temperatures and winds reported by the Concorde SST with data obtained from rawinsonde and satellite A79-21991 MCKBE, R. G. Smoke hazards from aircraft materials A79-20856 BCKIE, J. On the application of certain statistical methods to wind-tunnel testing [ARC-CP-1390] N79-15919 HCHABARA, D. K. Oxide morphologies on aluminum prepared for adhesive bonded aircraft structures A79-24106 MEIER, H. U. Experimental results on boundary layers and detached flows [DGLR PAPER 78-220] A79-20479 BEIBE, R. Estimation of the useful life of the lower chord of the girder of the PC-7 'Turbo-Trainer' [DGLE PAPEE 78-198] A79-20 A79-20498 HBNG, s. ¥. Lifting-line theory of oblique wings in transonic flows A79-21520 MERBITT, M. J. Design of a flexible aircraft data acquisition system A79-21994 METCALPE, A. G. Application of the isothermal square bend process to F14 wing beams 179-24099 BETZGER, D. E. Jet cooling at the rim of a rotating disk [ASME PAPER 78-GT-25] A79-22331 [NLR-TR-76074-0] N79-16965

■IGDAL, D. Some basic test results of V/STOL jet induced lift effects in hover [AIAA PAPEE 79-0339] A79-23553 BIROLOWSKY, W. T. The potential of liquid hydrogen as a military aircraft fuel A79-20773 WILLER. R. H. Propulsion integration of a supersonic cruise strike-fighter FAIAA PAPES 79-0100] 479-23531 HIBAILOS, A. H. Influence of the transverse curvature of the lower surface on the conical supersonic flow field on a delta vehicle A79-21635 BIYAI, Y. An alternative approach to the high aspect ratio wing with jet flap by matched asymptotic expansions A79-21997 HIZISIN, C. J. Ion chromatographic determination of sulfur in fuels 179-21222 HIZUMACHI, B. Separation and collision risk in air traffic control A79-23858 HOJOLA, 0. 0. Pitot-tubes at 90 and 180 degrees of yaw A79-20793 MOORE, A. H. Estimation of reliability from multiple independent grouped censored samples with failure times known A79-23643 MORPITT, G. ATARS/ATC simulation tests with site-adaptation 10010 [FAA-NA-78-42] N79-16879 MORISSET, J. ONERA wind tunnels A79-21192 HORKOVIN. N. V. Effects of periodic changes in free stream velocity on flows over airfoils near static stall A79-24214 MORRISON, P. B. A functional evaluation of a thrust carrying cylindrical roller bearing design [ASME PAPER 78-LUB-28] A' A79-23241 BOSS, A. B. Plan for the reliability and maintainability evaluation of the Discrete Address Beacon System (DAES) engineering laboratory models [FAA-NA-78-31] N79-17253 HOUSLEY, R. F. Fatigue acceleration in box beams under mechanical and thermal stress (second series) [ARC-R/8-3817] N79-16311 HOWFORTH, B. The Sunship A79-22324 HOYBE, D. W. Piltration effects on ball bearing life and condition in a contaminated lubricant [ASME PAPER 78-LOB-34] A79-23246 MUNIN, A. G. Coaxial flow noise - Isothermal flow A79-21595 HUSICHAN, A. Composite wing/fuselage integral concept 179-24078 BUSIL D. J. Cloud physics observations inside hailstorms with an armored aircraft data system A79-21960

#### Ν

NADKABNI, A. A. Comparative study of flare control laws (NASA-CB-158114] N79-16822 NADLPB, B. A. Composite wing/fuselage integral concept A79-24078

Tooling and assembly procedures, serviceability program elements A79-24090

NAGLE-ESELEMAN, J. The Shock and Vibration Digest, volume 10, no. 9 879-17046 WAISE, J. M. Acquisition of control information in a wind shear N79-17518 BARA, M. The implementation and application of a sensor interfacing unit for strapdown inertial systems [NAL-TE-532] N79-16821 NASSETTE, J. H. Influence of corrosion damage on fatigue crack initiation [NLR-TR-75080-0] 'N79-17269 NAUGLÈ, D. P. Measurement and analysis of airport emissions A79-23741 NEDERVEEN, A. Influence of corrosion damage on fatigue crack 1n1t1ation [NLR-TR-75080-0] N79-17269 NEILAND, V. IA. Effect of the entropy layer on the hypersonic flow around aerodynamic control surfaces A79-21418 BEBI, L. Reliability based guality /RBQ/ technique for evaluating the degradation of reliability during manufacturing 179-23631 NEVSKII, L. B. Determination of the wave drag of an airfoil in a transonic flow by shear interferometry 179-21417 NGUYEN, L. T. Use of piloted simulation for studies of fighter departure/spin susceptibility N79-15999 NIBLETT, L. T. Weight optimisation with flutter constraints [ARC-B/M-3823] N N79-15972 NICHOLAS, B. B. Laboratory fire testing of cabin materials used in commercial aircraft 179-24177 NIEDZWIBCKI, A. On the loudness of sonic booms and other impulsive sounds [UTIAS-236] N79-17658 NIEMEIBE, W. H. An evaluation of the bird/aircraft strike hazard (BASH) at area C-62, Eglin AFB, FL [AD-A061371] N79-16820 NIRKABBE, J. P. A fundamental criterion for the application of rotor casing treatment A79-24220 NOBLE, M. L. Gas turbine combustor cooling by augmented backside convection [ASHE PAPEB 78-GT-33] A79-22334 HOGGLE, L. W. The potential of liquid hydrogen as a military aircraft fuel A79-20773 NOLTE, W. E. LOADS: a computer program for determining the sbear, bending moment and axial loads for fuselage type structures [NASA-CR-151905] N79 N79-17262

NORDH, T. D. Measurements of acoustic sources in motion [NASA-TH-78819] N79-16649 MORVAISIS, B. K. Operating and performance characteristics of a duct burning turbofan engine with variable area turbines [AD-A061026] N79-16857

## 0

OBBE, T. H. Total pressure recovery of flared fan nozzles used as inlets A79-24178

OBERLY, C. B. System considerations for airborne, high power superconducting generators A79-20548

B-11

OBRIEN, P. J.

OBRIEN, P. J. Dynamic simulation studies of fuel conservation procedures used in terminal areas A79-23581 OCH, P. Analytical life estimation for helicopter components [DGLE PAPEE 78-195] A79-20495 ODWEAL, B. L. IEAL, B. L. Mission environment simulation for Army rotorcraft development: Requirements and capabilities N79-15977 OGAWA, A. Structural analysis of bollow blades: Torsional stress analysis of bollow fan blades for aircraft jet engines [NAI-TR-533] N79-1 N79-17261 OHGI, G. Y. Advanced composite 727 elevator and 737 stabilizer programs A79-20873 OHNURA, T. Separation and collision risk in air traffic control A79-23858 ORIISHI, T. H. Periodically unsteady flow in an imbedded stage of a multistage, axial-flow turbomachine [ASME PAPER 78-GT-6] A79-223; A79-22328 ONAN, R. A. Fluid dynamics of diffuser-augmented wind turbines A79-20798 OSTEBBECK, P. G. Introducing cost effectiveness into the tactical airplane design cycle in a cost effective manner [AIAA PAPEE 79-0235] A79-23568 OTTERSON, D. A. Ion chromatographic determination of sulfur in fuels A79-21222 OUSTEREOUT. D. S. Experimental investigation of effects of jet decay rate on jet-induced pressures on a flat plate: Tabulated data [NASA-CR-158990] N79-15941 OWENS, R. R. Energy efficient engine: Fropulsion system-aircraft integration evaluation [NASA-CE-159488] N79~16850

#### Ρ

PACALA, T.	
Exploratory development of an overhaul coat	ting
process for gas turbine proponents	
[AD-A061270]	N79-16854
PACK, C. B.	
Marine spey - SM1A propulsion module	
[ASME PAPES 78-GT-58]	A79-22337
PABZ, C. A.	
Present and future developments in aerospace	ce .
materials and structures	
	A79-24081
Radome design/fabrication criteria for supe	ersonic
FV aircraft	
	A79-24091
PAGE, K. G.	
Marine spey - SN1A propulsion module	
[ASME PAPER 78-GT-58]	A79-22337
PALAFR, B. A.	A1J-22JJ1
Dynamic simulation studies of fuel conserva	tion
procedures used in terminal areas	11100
procedures used in cerminal areas	A79-23581
	A/9-23081
PALMER, I. G.	
A feasibility study for development of stru	
aluminum alloys from rapidly solidified p	powders
for aerospace structural applications	
[AD-A061428]	N79-16958
PARDUE, B. D.	
Design and analysis of an active jet contro	<b>1</b>
system for beliccpter sling loads	
[NASA-TF-1397]	N79-15970
PABKER, J. A.	
Thermochemical characterization of some the	ermally
stable thermoplastic and thermoset polyme	ers
	A79-22774
PARKIN, L.	_
Air traffic control by distributed manageme	ent in a
Air traffic control by distributed manageme MLS environment	ent in a

#### PERSONAL AUTHOR INDEX

PASINI, A. Adaptive approximations in finite element	
structural analysis	
73 CARTI 8	179-22951
PASQUILL, P. Atmospheric dispersion modeling	
	179-23742
PASSON, B. T. Configuration development study of the X-2	4C
hypersonic research airplane	
[NASA-CR-145274]	N79-15940
PATON, H. B. An investigation into voltage modulation i	n
aircraft V.S.C.P. systems	
PBACOCK, B. B.	N79-17158
An experimental study of pulsating flow in	a three
stage axial flow compressor	A79-24221
PEANO, A.	
Adaptive approximations in finite element structural analysis	
·	A79-22951
PEASE, C. B. Dynamic response testing of gas turbines	
[ASNE PAPER 78-GT-31]	A79-22332
PEPPER, W. B.	
Overtest results for the 7.3-m /24-ft/ dia hybrid Revlar-29/nylon ribbon parachute	merer
•	A79~21524
PBBRINS, P. J. Aircraft Icing	
-	N79-17418
PERLEY, R. Design and demonstration of a system for r	
boomless supersonic flights	outine,
[FAA-BD-77-72]	N79-16828
PERONNET, J. B. The logistics of life cycle cost	
	A79-23628
PBRBELLA, W. B., JR. Test of crash-resistant fuel system for ge	eneral
aviation aircraft	
[FAA-RD-78-122] PESCHIER, T. D.	N79-16815
General aviation interior noise study	
PETERSEN, K. L.	N79-16640
F-8 active control	
PETRIE, J. A. H.	N79-16870
A surface source and vorticity panel metho	
PETRO, D.	A79-21998
Suction fuel supply systems for turbine po	
	wered
general aviation aircraft	
-	A79-24304
general aviation aircraft PETROVSKII, V. S. Auxiliary gas turbine engines for aircraft	A79-24304
PETROVSKII, V. S. Auxiliary gas turbine engines for aircraft	<b>∆</b> 79-24304
PETROVSKII, V. S. Auxiliary gas turbine engines for aircraft PBELPS, B. L. Assessment of state-of-the-art of in-servi	A79-24304 A79-20672
PETROVSKII, V. S. Auxiliary gas turbine engines for aircraft PHELPS, H. L. Assessment of state-of-the-art of in-servi inspection methods for graphite epoxy co	A79-24304 A79-20672 ce mposite
PETROVSKII, V. S. Auxiliary gas turbine engines for aircraft PHELPS, H. L. Assessment of state-of-the-art of in-servi inspection methods for graphite epoxy co structures on commercial transport aircr [NASA-CR-158969]	A79-24304 A79-20672 ce mposite
PETROVSKII, V. S. Auxiliary gas turbine engines for aircraft PHELPS, H. L. Assessment of state-of-the-art of in-servi inspection methods for graphite epoxy co structures on commercial transport aircr [NASA-CR-158969] PHILEN, D.	A79-24304 A79-20672 ce mposite aft N79-17252
PETROVSKII, V. S. Auxiliary gas turbine engines for aircraft PHELPS, H. L. Assessment of state-of-the-art of in-serve inspection methods for graphite epoxy co structures on commercial transport aircr [NASA-CR-158969] PHILEN, D. An aircraft compatible laser induced fluor system - In situ and remote measurements	A79-24304 A79-20672 ce mposite aft N79-17252
PETROVSKII, V. S. Auxiliary gas turbine engines for aircraft PHELPS, H. L. Assessment of state-of-the-art of in-servi inspection methods for graphite epoxy co structures on commercial transport aircr [NASA-CR-158969] PHILEN, D.	A79-24304 A79-20672 ce mposite aft N79-17252 escence of
PETROVSKII, V. S. Auxiliary gas turbine engines for aircraft PHELPS, H. L. Assessment of state-of-the-art of in-serve inspection methods for graphite epoxy co structures on commercial transport aircr [NASA-CR-158969] PHILEN, D. An aircraft compatible laser induced fluor system - In situ and remote measurements	A79-24304 A79-20672 ce mposite aft N79-17252
PETROVSKII, V. S. Auxiliary gas turbine engines for aircraft PHELPS, H. L. Assessment of state-of-the-art of in-serva inspection methods for graphite epoxy co structures on commercial transport aircr [NASA-CR-158969] PHILEN, D. An aircraft compatible laser induced fluor system - In situ and remote measurements trace gases PIERCE, G. A. Drag on an oscillating airfoil in a flucture	A79-24304 A79-20672 Ce mposite aft N79-17252 escence of A79-21989
PETROVSKII, V. S. Auxiliary gas turbine engines for aircraft PBELPS, B. L. Assessment of state-of-the-art of in-servi inspection methods for graphite epoxy co structures on commercial transport aircr [NASA-CR-158969] PHILEN, D. An aircraft compatible laser induced fluor system - In situ and remote measurements trace gases PIERCE, G. A.	A79-24304 A79-20672 Ce mposite aft N79-17252 escence of A79-21989
PETROVSKII, V. S. Auxiliary gas turbine engines for aircraft PHELPS, H. L. Assessment of state-of-the-art of in-servi inspection methods for graphite epoxy co structures on commercial transport aircr [NASA-CR-158969] PHILEN, D. An aircraft compatible laser induced fluor system - In situ and remote measurements trace gases PIERCE, G. A. Drag on an oscillating airfoil in a fluctur free stream PIESNEE, V.	A79-24304 A79-20672 CC mposite aft N79-17252 escence of A79-21989 ating A79-24217
PETROVSKII, V. S. Auxiliary gas turbine engines for aircraft PHELPS, H. L. Assessment of state-of-the-art of in-servi inspection methods for graphite epoxy co structures on commercial transport aircr [NASA-CR-158969] PHILER, D. An aircraft compatible laser induced fluor system - In situ and remote measurements trace gases PIERCE, G. A. Drag on an oscillating airfoil in a fluctur free stream PIESNER, V. Determination of friction losses in a turb	A79-24304 A79-20672 CC mposite aft N79-17252 escence of A79-21989 ating A79-24217
<ul> <li>PETROVSKII, V. S. Auxiliary gas turbine engines for aircraft</li> <li>PHELPS, N. L. Assessment of state-of-the-art of in-servin inspection methods for graphite epoxy constructures on commercial transport aircra [NASA-CR-158969]</li> <li>PHILEN, D. An aircraft compatible laser induced fluor system - In situ and remote measurements trace gases</li> <li>PIERCE, G. A. Drag on an oscillating airfoil in a fluctur free stream</li> <li>PIESNEB, V. Determination of friction losses in a turb blade boundary layer</li> </ul>	A79-24304 A79-20672 CC mposite aft N79-17252 escence of A79-21989 ating A79-24217
<ul> <li>PETROVSKII, V. S. Auxiliary gas turbine engines for aircraft</li> <li>PHELPS, H. L. Assessment of state-of-the-art of in-servi inspection methods for graphite epoxy co structures on commercial transport aircr [NASA-CR-158969]</li> <li>PHILEN, D. An aircraft compatible laser induced fluor system - In situ and remote measurements trace gases</li> <li>PIERCE, G. A. Drag on an oscillating airfoil in a fluctur free stream</li> <li>PIESNEE, V. Determination of friction losses in a turb blade boundary layer</li> <li>PIENCKNEY, R. W.</li> </ul>	A79-24304 A79-20672 ce mposite aft N79-17252 escence of A79-21989 ating A79-24217
<ul> <li>PETROVSKII, V. S. Auxiliary gas turbine engines for aircraft</li> <li>PHELPS, H. L. Assessment of state-of-the-art of in-servin inspection methods for graphite epoxy constructures on commercial transport aircra [NASA-CR-158969]</li> <li>PHILEN, D. An aircraft compatible laser induced fluor system - In situ and remote measurements trace gases</li> <li>PIERCE, G. A. Drag on an oscillating airfoil in a fluctur free stream</li> <li>PIESNEB, V. Determination of friction losses in a turb blade boundary layer</li> <li>PINCKNEY, R. W. A helicopter fuselage design concept</li> </ul>	A79-24304 A79-20672 ce mposite aft N79-17252 escence of A79-21989 ating A79-24217
<ul> <li>PETROVSKII, V. S. Auxiliary gas turbine engines for aircraft</li> <li>PHELPS, H. L. Assessment of state-of-the-art of in-servininspection methods for graphite epoxy constructures on commercial transport aircraft (NASA-CR-158969)</li> <li>PHILEN, D. An aircraft compatible laser induced fluor system - In situ and remote measurements trace gases</li> <li>PIERCE, G. A. Drag on an oscillating airfoil in a fluctur free stream</li> <li>PIESNEE, V. Determination of friction losses in a turb blade boundary layer</li> <li>PIENCKNEY, R. W. A helicopter fuselage design concept</li> <li>PIENVICS, J.</li> </ul>	A79-24304 A79-20672 Cemposite aft N79-17252 escence of A79-21989 ating A79-24217 oine A79-23377 A79-24142
<ul> <li>PETROVSKII, V. S. Auxiliary gas turbine engines for aircraft</li> <li>PHELPS, H. L. Assessment of state-of-the-art of in-servi inspection methods for graphite epoxy co structures on commercial transport aircr [NASA-CR-158969]</li> <li>PHILEN, D. An aircraft compatible laser induced fluor system - In situ and remote measurements trace gases</li> <li>PIERCE, G. A. Drag on an oscillating airfoil in a fluctur free stream</li> <li>PIESNEB, V. Determination of friction losses in a turb blade boundary layer</li> <li>PINCKNEY, R. W. A helicopter fuselage design concept</li> <li>PIRVICS, J. A functional evaluation of a thrust carryin cylindrical roller bearing design</li> </ul>	A79-24304 A79-20672 Cemposite aft N79-17252 escence of A79-21989 ating A79-24217 oine A79-23377 A79-24142
<ul> <li>PETROVSKII, V. S. Auxiliary gas turbine engines for aircraft</li> <li>PHELPS, H. L. Assessment of state-of-the-art of in-servi inspection methods for graphite epoxy co structures on commercial transport aircr [NASA-CR-158969]</li> <li>PHILEN, D. An aircraft compatible laser induced fluor system - In situ and remote measurements trace gases</li> <li>PIERCE, G. A. Drag on an oscillating airfoil in a fluctur free stream</li> <li>PIESNEE, V. Determination of friction losses in a turb blade boundary layer</li> <li>PINCKNEY, R. W. A helicopter fuselage design concept</li> <li>PIEVICS, J. A functional evaluation of a thrust carryin cylindrical roller bearing design [ASME PAPER 78-UDE-28]</li> </ul>	A79-24304 A79-20672 Cemposite aft N79-17252 escence of A79-21989 ating A79-24217 oine A79-23377 A79-24142
<ul> <li>PETROVSKII, V. S. Auxiliary gas turbine engines for aircraft</li> <li>PHELPS, H. L. Assessment of state-of-the-art of in-servininspection methods for graphite epoxy constructures on commercial transport aircraft (NASA-CR-158969)</li> <li>PHILEN, D. An aircraft compatible laser induced fluor system - In situ and remote measurements trace gases</li> <li>PIERCE, G. A. Drag on an oscillating airfoil in a fluctur free stream</li> <li>PIESNEB, V. Determination of friction losses in a turbilade boundary layer</li> <li>PINCKNEY, R. W. A helicopter fuselage design concept</li> <li>PIEVICS, J. A functional evaluation of a thrust carryin cylindrical roller bearing design [ASME PAPER 78-LUB-28]</li> <li>PITASA A. P.</li> </ul>	A79-24304 A79-20672 Cemposite M79-17252 escence of A79-21989 ating A79-24217 Dine A79-23377 A79-24142 Dg A79-23241
<ul> <li>PETROVSKII, V. S. Auxiliary gas turbine engines for aircraft</li> <li>PHELPS, H. L. Assessment of state-of-the-art of in-servi inspection methods for graphite epoxy co structures on commercial transport aircr [NASA-CR-158969]</li> <li>PHILEN, D. An aircraft compatible laser induced fluor system - In situ and remote measurements trace gases</li> <li>PIERCE, G. A. Drag on an oscillating airfoil in a fluctur free stream</li> <li>PIESNEE, V. Determination of friction losses in a turb blade boundary layer</li> <li>PINCKNEY, R. W. A helicopter fuselage design concept</li> <li>PIEVICS, J. A functional evaluation of a thrust carryin cylindrical roller bearing design [ASME PAPER 78-UDE-28]</li> </ul>	A79-24304 A79-20672 Cemposite M79-17252 escence of A79-21989 ating A79-24217 Dine A79-23377 A79-24142 Dg A79-23241

R	
	A79-22437
flows of an ideal gas in ejector nozzles	
high-pressure and one-dimensional low-pre-	essure
Theoretical study of simultaneous two-dimen	nsional
in the Princeton dynamic model track (AIAA PAPER 79-0334) PUZYBEV, V. H.	A79-23558
Low speed testing techniques for V/STCL and	rcraft
PUTHAN, W. P.	
The response of allocaft to discrete ramp ( [BAF-TR-77165]	gusts N79-15971
PURCELL. A. G.	A79-22393
Aerodynamics of slender bodies at high ang attack	les of
PRZIBENBEL, C. E. G.	N79-15953
Peasifility study of mini-RPV for attack	
POWEIL, R. B.	179-21634
POPYTALOV, S. A. Computer calculation of aerodynamic characteristics of aircraft at supersonic velocities	c
POPOV, D. N. Fngineering studies of aircraft hydraulic of	drives A79-20671
Auxiliary gas turbine engines for aircraft	N79-20672
Longitudinal motion of an aircraft in unsta POLIAKOV. A. H.	eady flow 179-24194
POKOBHY, V.	N79-17427
PLUMER, J. A. Summary report of the Lightning and Static Flectricity Committee	
PIVKO, S. Experimental verification of annular wing	theory A79-20661
DTVKO, S	

RAKICH, J. V.	
Computation of supersonic viscous flows ov	er
ogive-cylinders at angle of attack	
[AIAA PAPER 79-0131]	A79-23517
	R13-23311
RAMSEY, C.	
Advanced composite cover to substructure	
attachment technology	
	A79-29079
RAO, K. H.	
Some low speed experimental results on the	
some tow speed experimental results on the	effects
of swirl and velocity distribution on an	
axı-symmetric jet	
	A79-21999
RASHUSSEN, P. G.	
Conspicuity assessment of selected propelly	
tonspiculty assessment of selected property	er ann
tail rotor paint schemes	
[FAA-AM-78-29]	N79-16813
READ, W.	
AV-AWCS and AUTOB - An update	
- · · · · · · · · · · · · · · · · · · ·	A79-21920
REDDY, N. N.	A/J 21J20
Blown flap noise prediction	
[NASA-CE-158978]	N79-16648
REDING. J. P.	
Engineering analysis of dynamic stall	
physically and for a hughe start	A79-24215
222247 F C 12	A75-24215
REDHON, H. S., JR.	
The role of metallurgy in aircraft accident	t
investigation and litigation	
	A79-22710
REEMSHYDER, D. C.	
Effect of forward velocity and crosswind or	
Effect of forward verocity and crosswind of	
reverse-thrust performance of a variable	-pitch
fan engine	
[AIAA PAPER 79-0105]	A79-23512
REINKING, B. P.	
A small aircraft gust-probe system for stud	lies of
boundary layer convection and transport	TES OF
connection and transport	
	A79-21972
RICCIONI, R.	
Adaptive approximations in finite element	
structural analysis	
	A79-22951
BICKABD, W. W.	a.j-263.j
Active-control design criteria	
	379-16867

RIETBROBLLER, M.	
Review of the Rhein-Flugzeughau Wankel pow	ered
aircraft program	
• •	N79-15966
BILEY, B. E.	
A Modular C3 concept for air traffic contr	ol
•	A79-23591
ROGEBS, J. T.	
Summary report of the Aircraft Design Comm	ittee
· ····; ···; ····; ····; ····; ····;	879-17430
ROOS, F. W.	
Some features of the unsteady pressure fie	ld in
transonic airfoll buffeting	
[AIAA PAPER 79-0351]	A79-23550
ROOS, R.	1.5 20000
The use of panel methods with a view to pr	oblems
in aircraft dynamics	OUTCED
[NLB-MP-77009-0]	N79-15916
ROPBLEWSKI, B. R.	
Sikorsky S-76 stresses performance	
bixdebaj b to berebseb performance	A79-22839
ROSENLIEB, J. W.	
Aircraft engine sump fire mitigation, phas	e 2
[NASA-CR-135379]	₹ 17219
ROSSITER, S. B.	
ATARS/ATC simulation tests with site-adapt	ation
logic	
[FAA-NA-78-42]	N79-16879
ROTE, D. H.	
Updated model assessment of pollution at m	алог
U.S. airports	-101
	A79-23745
ROBYAN, L. J.	115 20140
Amplification factors at transition on an	unewoot
wing in free flight and on a swept wing	
tunnel	Id VINU
(AIAA PAPER 79-0267)	A79-23564
ROSSBLL, J.	A/J-2JJ04
Failure modes and redundancy analysis for	the
Nultifunction Inertial Reference Assembl	
[AD-A061449]	N79-16834
[AD-AVO1443]	8/9-16834

## S

0	
SAPARIK, P.	
To the problem of starting and airfoil-shap	
optimization of the supersonic compressor	
	A79-20566
SAGEBSER, D. A.	
Effect of forward velocity and crosswind of	
reverse-thrust performance of a variable-	-pitch
fan engine	
[AIAA PAPER 79-0105]	A79-23512
SANSOROV, V. V.	
Computer calculation of aerodynamic	
characteristics of aircraft at supersonic	3
velocities	
	179-21634
SANDFORD, J.	
Lateral-longitudinal cross-coupling effect:	5
	879-15912
SARDELLA, L.	
Adaptive approximations in finite element	
structural analysis	
	A79-22951
SARKOS, C. P.	u.,
Laboratory fire testing of cabin materials	used in
connercial aircraft	
	A79-24177
SAULE, A. V.	
Analysis of radiation patterns of interact:	ION
tones generated by inlet rods in the JT1	
[NASA-TH-79074]	N79-15960
SAIBBA, L. S.	
Effects of periodic changes in free stream	
velocity on flows over airfoils pear stat	ic stall
	A79-24214
SCARDINO, W. H.	
Phosphoric acid non-tank anodize /PANTA/ pi	ncess
for repair bonding	
In Infair brading	A79-20815
Adhesive sealing - A fuel leak deterrent	20013
Added to bearing A reer reak detorreat	A79-24123
SCHAEPER, R. P.	ary 24123
Repair of directionally solidified airfoil	
components	
componence	179-24134

PERSONAL AUTHOR INDEX

SCHAFER, H. C. Quantification of the storage logistics thermal environment 179-22162 SCHAUBERT, D. Design of VHF and JHF communications air/ground antennas [FAA-RD-79-7] N79-17078 SCHIER, J. P. Superplastic forming/diffusion bonding technology in the USAF/McDonnell BLATS program A79-24082 SCHIJVE. J. A second series of exploratory acoustic fatigue tests using a shaker [NLR-TR-78002-0] N79-17270 SCHHITZ, P. B. Theoretical modeling of high-speed belicopter impulsive noise A79-22474 SCHNFIDER, S. D. Lightning protection techniques for graphite/epoxy aircraft structures A79-20875 SCHOEN, B. Vibration and flutter investigations of aircraft with special nonlinear structural properties A79-24073 SCHRA, L. Some engineering property comparisons for 7050 and AZ 74.61 die forgings A79-23895 Heat treatment studies of aluminum alloy forgings of the AZ 74.61 type. Fatigue crack propagation performance under maneuver spectrum loading [NLR-TR-76074-0] N79-16965 Some engineering property comparisons for 7050 and AZ 74.61 die forgings [NLR-MP-77040-0] N79-16968 SCHROTT, A. Computation of the radiation characteristic of antennas on complicated structures in the high frequency case. Frinciple of the geometrical theory of diffraction [DFVIE-FE-78-02] N79-10 N79-16184 SCHUETZ, D. An analysis of the new construction regulations for military and civil aircraft construction with respect to the demonstration of serviceability [DGLR PAPER 78-193] A79-20494 SCHULTE, E. H. Effects of lightning current waveform components on graphite/epoxy composite material A79-20865 SBEGHILLER, H. L. On turbulence modeling for unsteady transonic flows [AIAA PAPER 79-0071] A79-23543 A79-23542 SBITZ, E. Configuration development study of the X-24C hypersonic research airplane [NASA-CE-145274] N79-15940 SEKIOKA, B. Infrared remote sensing on geothermal areas by helicopter A79-22620 SENCO. Y. Experimental study on flow in a supersonic centrifugal impeller [ASME PAPER 78-GT-2] A79-22327 SENSBURG, C. Vibration and flutter investigations of aircraft with special nonlinear structural properties A79-24073 SEBBBBIISKII, IA. M. Determination of the wave drag of an airfoil in a transonic flow by shear interferometry A79-21417 SHAPPER, L. W. Visual criteria for out of the cockpit visual scenes N79-15976 SHALMAN, IU. I. Auxiliary gas turbine engines for aircraft A79-20672 SHANKAR, V. Computational transonic design procedure for three-dimensional wings and wing-body combinations [AIAA PAPER 79-0344] A79-23552

SHAUGHNESSY, J. D. Design and analysis of an active jet control system for helicopter sling loads [NASA-TP-1397] N79-15970 SHEREDA, D. E. Aerodynamics of slender bodies at high angles of attack ¥79-22393 SHERIDAN, P. P. Interactional aerodynamics of the single rotor helicopter configuration. Volume 2-A: Harmonic analyses of airframe surface pressure data, runs 7-14, forward section [AD-A061359] N79-16807 Interactional aerodynamics of the single rotor helicopter configuration. Volume 2-C: Harmonic analysis of airframe surface pressure data, runs 7-14, aft section [AD-A061360] N79-16808 Interactional aerodynamics of the single rotor helicopter configuration. Volume 2-D+ Harm Harmonic analyses of airframe surface pressure data, runs 15-22, forward section [AD-A061079] N79-16809 Interactional aerodynamics of the single rotor helicopter configuration. Volume 2-F: Harmonic analyses of airframe surface pressure data, runs 15-22, aft section [AD-A061080] N79-168 N79-16810 Interactional aerodynamics of the single rotor belicopter configuration. Volume 2-6: Barmonic analyses of airframe surface pressure data, runs 23-33, forward section [AD-A061361] N79-SHOCKLEY, Q. O. Exploratory development of an overhaul coating N79-16811 process for gas turbine proponents Î AD-A0612701 N79-16854 SHUMAKER, G. Lightning protection techniques for graphite/epoxy aircraft structures A79-2087 A79-20875 SHUMILOV, I. S. Engineering studies of aircraft hydraulic drives 179-20671 SICLARI, N. J. Investigation of cross flow shocks on delta wings in supersonic flow [AIAA PAPER 79-0345] A79-23551 SIDFORD, N. J. Navstar aircraft aerial system. Some initial considerations [RAE-TM-RAD-NAV-44] N79-16183 SINONOV, I. S. The flow at the inlet and in the throat region of a plane supersonic air intake A79-21420 SINACORI, J. B. Mission environment simulation for Army rotorcraft development: Requirements and capabilities N79-15977 SINCLAIR, S. R. M. Bandling gualities of a simulated STOI aircraft in natural and computer-generated turbulence and shear N79-15981 SINDORIS, A. Design of VHF and UHF communications air/ground antennas [FAA-RD-79-7] N79-17078 SKINNÈB, B. D. Stress-peen straightening of complex machined aircraft parts A79-24254 SKOUBY, C. D. Belative behavior of graphite/epoxy and aluminum in a lightning environment A79-20864 SHALLEY, J. H. Aircraft dropwindsonde system A79-21466 SHEDLEY, R. D. An evaluation of the bird/aircraft strike bazard (BASH) at area C-62, Eglin AFB, FL [AD-A061371] N79-16820 SHETAWA, F. C. Flight test evaluation of predicted light aircraft drag, performance, and stability [NASA-CR-158076] N79-15943

SHILLIE, D. G. Composite structure applications for commercial
aircraft A79-20874
SHITH, C. H. Availability and use of weather data A79-22711
SHITE, C. W. The aerodynamic and thermodynamic characteristics
of fountains and some far field temperature distributions
[AD-A061335] N79-16843 SHITH, P. L., JB.
Cloud physics observations inside hailstorms with an armored aircraft data system
A79-21960
Artificial icing test phobic coatings on UH-1H helicopter retor blades
[AD-A059875] N79-15954 SOFUE, Y.
Structural analysis of hollow blades: Torsional stress analysis of hollow fan blades for
aircraft jet engines [NAI-TR-533] N79-17261
SOROLOV, L. A. Effect of the entropy layer on the hypersonic flow
around aerodynamic control surfaces A79-21418
SOUTBALL, H. L. System considerations for airborne, high power
superconducting generators A79-20548
SOUZA, A. F. Air Force turbine engine emission survey. ' United
States. Volume 1: Test summaries [AD-A061532] N79-16858
US Air Force turbine engine emission survey. Volume 3: Engine model summaries
[AD-A061483] N79~16859 SPALDING, R. W.
En route minimum safe altitude warning /E-NSAW/ A79-23594 SPELCE, P.
Structural design, tooling and manufacturing of a composite YP-16 forward fuselage
A79-24111 SPENCER, L. J.
Summary report of the Weather Services Committee N79-17431
SPURGEON, J. C. Laboratory fire testing of cabin materials used in
commercial aircraft A79-24177
ST.BILAIRE, A. O. The influence of sweep on the aerodynamic loading of an oscillating NACA0012 airfoil. Volume 2:
Data report [NASA-CR-145350] N79-16801
STINCIL, B. T. Improved wave drag predictions using modified
linear theory A79-21523
STAPLEFOED, B. L. A study of the effects of autoraft dynamic
characteristics on structural loads criteria
STARKEB, E.
Aerodynamics of fluid flow engines [DGLR FAPER 78-226] A79-20483
STAUFFEB, W. A. Fuel conservative subsonic transport N79-16874
STEPABOV, S. A. The flow at the inlet and in the throat region of
a plane supersonic air intake A79-21420
STBIN, G. P-8 active control
STEINER, R. P.
CP-140 aırcraft reliability program - A 'tailored' management approach
A79-23632
Material and process control - Mircraft integral fuel tanks
A79-24122

STEPHENSON, B. Propulsion	
Launch and Becovery	N79-15950
STEPRA, P. S.	N79-15951
NASA thermal barrier coatings - Summary and	A79-21295
The NASA high pressure facility and turbing	e test rig A79-21296
STEVENS, S. C. Army outlook - Plight control systems	
•	A79-22772
STICKLE, J. W. Engine requirements for future general avia	ation
aircraft	N79-15968
STIVER, J. Adhesive sealing - A fuel leak deterrent	A79-24 123
STOTLER, C. L. Advanced composite fan frame for the Quiet	Clean
Short-Haul Experimental Engine /QCSEE/	A79-20879
STOWE, R. J.	A75 20075
Trislander fatigue test progress	A79-20885
STRACK, W. C. The gate studies: Assessing the potential	of
future small general aviation turbine eng [NASA-TH-79075]	
New opportunities for future small civil to	
engines: Cverviewing the GATE studies [NASA-TH-79073]	N79-16849
STRICKLAND, D.	
Adhesive sealing - A fuel leak deterrent	A79-24123
SUMPTER, C. D. Configuration development study of the X-24	+C
hypersonic research airplane	
[NASA-CR-145274] SUN, f. S.	N79-15940
Oxide morphologies on aluminum prepared for	<b>C</b>
adhesive bonded aircraft structures	A79-24106
SUTTON, E. C. Introducing cost effectiveness into the tac airplane design cycle in a cost effective	e manner
[AIÀA PAPER 79-0235] SWAN, P.	A79-23568
An RPV design study	N79-15946
Aerodynamics	N79-15947
SWEERS, P. C., III Integrated ATC development - The next decad	
controller's viewpoint	A79-23583
SZALAI, K. J.	
F-8 active control	N79-16870

## Т

•	
TAGG, B. P.	
Free oscillations of a large drop in space	
[AIAA PAPER 79-0225]	A79-23571
TAGIBOV, B. K.	
Theoretical study of simultaneous two-dimen	nsional
high-pressure and one-dimensional low-pro	
flows of an ideal gas in ejector nozzles	
110%3 OF di idear gas in ejector norries	A79-22437
TAIT, N.	
Naval Air Development Center's unique	
environmental test facilities	
	A79-22161
TASKER, L. H.	
Material and process control - Aircraft in fuel tanks	tegral
	A79-24 122
TAYLOB, R. P.	
Static electricity hazards in aircraft fue	1 systems
[AD-A061450]	N79-17012
TELPOED, J. W.	
Analysis of air motion measurements from a	ircraft
	A79-21992

PERSONAL AUTHOR INDEX

TBTBLBAN, A. S. The role of metallurgy in aircraft accident investigation and litigation A79-22710 THART, W. G. J. Residual strength of the aluminum alloy 7475-T76 at low temperatures N79-1 [NRL-TR-76103-U] N79-16966 Influence of corrosion damage on fatigue crack initiation [NLE-TE-75080-0] N79-17269 THOMAS, B. B. B. N. The estimaticn of lateral-directional aerodynamic derivatives at subsonic speeds N79-15909 THOMPSON, J. P. The development of a parametric method of measuring fin fatigue loads based on flight measurements on a lightning Mk.T5 [ARC-R/M-3824] N79-15956 THOMSON, D. W. Simultaneous measurements of turbulence in the lower atmosphere using scdar and aircraft A79-21968 THORSRUD, B. C. Application of the isothermal square bend process to F14 wing beams A79-24099 THRAIL, E. W., JE. The PABSI program - A validation of bonding primary structure A79-24083 TTHOCO. E. H. Recent advances in the solution of three-dimensional flow over wings with leading edge vortex separation [AIAA PAPEE 79-0282] 179-23562 TOBIAS, L. Dynamic simulation studies of fuel conservation procedures used in terminal areas A79-23581 TOMME, A. E. Standard avionic module study [AD-A061349] N79-16846 TULDCH. J. S. Artificial icing test phobic coatings on UH-1H helicopter rctor blades [AD-A059875] N79-15954 TURNER, V. R. Response and other characteristics of a flat bladed, dual pitch propeller anemometer A79-21914

## U

UFDEBWOOD, K. B. Sodar and aircraft measurements of turbulence parameters within ccoling tower plumes N79-21967 URASEK, D. C. Effect of casing treatment on performance of a two-stage high-pressure-ratio fan [NASA-TF-1409] N79-16852

#### V

VAN BRUNT, L. B. Applied ECM. Volume 1 A79-21800 VAN HABBBSVELD, J. Extensive cost reduction studies: Composite empennage component - 1-1011 commercial airliner A79-20807 VAN LEBUWEN, H. P. Some engineering property comparisons for 7050 and AZ 74.61 die forgings A79-23895 VANBASSHUYSEN, R. Update of development on the new Audi NSU rotary engine generation N79-15965 VANDEMOESDIJK, G. A. J. Non-Gaussian structure of the simulated turbulent environment in piloted flight simulation N79-15980 VANDERVET, W. J. Testing of coatings and materials for jet engine components in simulated operational environments [NLR-MP-78001-0] N79-16860

VANDERWILT, M. A method to determine the delays of landing aircraft with respect to runway capacity [NLR-NP-77016-U] N79-16835 VANEK, V. Nethod for design and manufacture of the stage of a radial compressor A79-24 196 VANGESTEL, G. F. J. A. Thermomechanical treatment of aluminum alloys [NIR-MP-77031-U] **N**79-16967 VANGOOL, H. P. C. Influence of motion wash-out filters on pilot tracking performance N79-15992 VANLEBUWEN, H. P. Heat treatment studies of aluminum alloy forgings of the AZ 74.61 type. Fatigue crack propagation performance under maneuver spectrum loading [NLE-TE-76074-U] N79-16965 Some engineering property comparisons for 7050 and AZ 74.61 die forgings [NLR-NP-77040-U] N79-1696 N79-16968 VANWIJK, A. Influence of corrosion damage on fatigue crack initiation [NLB-TR-75080-U] N79-17269 VAUGEN, J. A. Conspiculty assessment of selected propeller and tail rotor paint schemes [FAA-AM-78-29] N79-16813 VAZIRI, A. Analysis of air motion measurements from aircraft A79-21992 VENABLES, J. D. Oxide morphologies on aluminum prepared for adhesive bonded aircraft structures A79-24106 VERDONK, G. Theoretical and experimental investigation of the flow at the inlet of the vaned diffuser for a Nigh pressure ratio centrifugal compressor [VKI-TN-125] [UBE, R. W., JR. N79-16241 VERSHÜRE, R. W., JR. Small laminated axial turbine hot-rig test program [AD-A061062] N79-16856 VIGNERON, Y. C. Computation of supersonic viscous flows over ogive-cylinders at angle of attack [AIAA PAPER 79-0131] A79-23517 VODA, J. J. Powered wind tunnel testing of the AV-8B - A straightforward approach pays off [AIAA PAPER 79-0333] A79-23557 VOBHRINGER, C. A. Repair of directionally solidified airfoil components A79-24134 VOGL. в. Differences between simulation and real world at the IABG air to air combat simulator with a wide angle visual system 879-15997 VOLLMERS, B. R. U.S. Coast Guard utilization of remote sensing techniques for ocean surveillance A79~22673 VON TAPAVICZA, H. Analytical life estimation for helicopter components [DGLE PAPES 78-195] A79-20495

#### W

WAGBER, B.
Influence of fundamental parameters on the supersonic base flow problem in presence of an exhaust jet

[AIAA PAPER 79-0133]
A79-23578

WAGBER, J. H.

Periodically unsteady flow in an imbedded stage of a multistage, axial-flow turbomachine

[ASBE PAPEE 78-GT-6]
A79-22328

WAIKER, J. E.

P-16 high-alpha flight control characteristics and control system concept

[AIAA PAPEE 79-0403]
A79-23577

WOLPF, B. V.

WALTBBICK, B. B.	
Mass injection and jet flow simulation eff transonic afterbody drag	ects on
[AD-A061378]	1979-17178
WALTERS, J.	
Configuration development study of the X-2 hypersonic research airplane	40
[NASA-CB-145274]	N79-15940
WALTEBS, H. H.	•
Jet-induced aerodynamics of V/STCL aircraf moving deck	t over a
[AIAA PAPEB 79-0337]	A79-23556
WANG, T. G.	
Pree oscillations of a large drop in space [AIAA PAPER 79-0225]	A79-23571
WABBILL, B. J. H.	
Some engineering property comparisons for AZ 74.61 die forgings	7050 and
AZ 74.01 die forgings	A79-23895
Thermomechanical treatment of aluminum all	
[NIR-MP-77031-U] Scme engineering property comparisons for	N79-16967
AZ 74.61 die forgings	1020 9110
[NLR-MP-77040-U]	N79-16968
WARCUP, B. W. Experimental investigation of effects of j	et decav
rate on jet-induced pressures on a flat	
Tabulated data	
[NASA-CE-158990] WARHAFT, Z.	N79-15941
Simultaneous measurements of turbulence in	the
lower atmosphere using sodar and aircraf	
WARNBRODT, W.	A79-21968
Aeroelastic response and stability of a co	upled
rotor/support system with application to borizontal axis with turbines	large
norizontal dais with tartines	N79-16346
WARNER, R. T.	
Summary of the Aircraft Operations Committ	ee 17428
WARZEE, G.	
An integrated guasi-3D finite element calc	ulation
program for turtemachinery flows [ASME PAPER 78-G1-56]	A79-22336
WASHBORN, K. B.	
A study of canard-wing interference using experimental pressure data at transonic	croade
[NASA-TP-1355]	N79-15902
WEBB, L. D.	-
Preliminary flight and wind tunnel compari the inlet/airframe interaction of the F-	
airplane	15
[AIAA PAPER 79-0102]	A79-23513
WEBER, H. A. The aerodynamic and thermodynamic characte	ristics
of fountains and some far field temperat	ure
distributions	<b>7</b> 0 10000
[AD-A061335] WEBER, J.	N79-16843
Analysis of the zero-lift wave drag measur	ed on
delta wings [ARC-R/H-3818]	N79-15921
WEBSTER, D.	
A feasibility study for development of str	notono 1
aluminum alloys from rapidly solidified for aercspace structural applications	
for aercspace structural applications [AD-A061428]	
for aercspace structural applications [AD-A061428] WEEKS, D. J.	powders N79-16958
for aercspace structural applications [AD-A061428]	powders N79-16958 luence
for aercspace structural applications [AD-A061428] WEBKS, D. J. An experimental investigation into the inf of acoustic disturbances on the developm turbulent boundary layer	powders N79-16958 luence ent of a
<pre>for aercspace structural applications [AD-A061428] WEBKS, D. J. An experimental investigation into the inf of acoustic disturbances on the developm turbulent boundary layer [ARC-R/M-3825]</pre>	powders N79-16958 luence
for aercspace structural applications [AD-A061428] WEBKS, D. J. An experimental investigation into the inf of acoustic disturbances on the developm turbulent boundary layer	powders N79-16958 Luence ent of a N79-16238
for aercspace structural applications [AD-A061428] WEBKS, D. J. An experimental investigation into the inf of acoustic disturbances on the developm turbulent boundary layer [ARC-R/M-3825] WEKWERTH, B.	powders N79-16958 luence ent of a N79-16238 visual
<pre>for aercspace structural applications   [AD-A061428] WEEKS, D. J.   An experimental investigation into the inf    of acoustic disturbances on the developm    turbulent boundary layer    [ARC-R/M-3825] WEKWEETH, M.    The Lufthansa day/night computer generated    system</pre>	powders N79-16958 Luence ent of a N79-16238
for aercspace structural applications [AD-A061428] WEBKS, D. J. An experimental investigation into the inf of acoustic disturbances on the develope turbulent boundary layer [ARC-R/M-3825] WEKWERTH, M. The Lufthansa day/night computer generated	powders N79-16958 luence ent of a N79-16238 visual N79-15985 ms
<pre>for aercspace structural applications [AD-A061428] WEBKS, D. J. An experimental investigation into the inf of acoustic disturbances on the developm turbulent boundary layer [ARC-R/M-3825] WEKWERTH, M. The Lufthansa day/night computer generated system WELCE, B. L. Recent advances in television visual system</pre>	powders N79-16958 luence ent of a N79-16238 wisual N79-15985
<pre>for aercspace structural applications [AD-A061428] WEEKS, D. J. An experimental investigation into the inf of acoustic disturbances on the developm turbulent boundary layer [ARC-R/N-3825] WEKWEETH, M. The Lufthansa day/night computer generated system WELCH, B. L.</pre>	powders N79-16958 luence ent of a N79-16238 visual N79-15985 ms N79-15986
<pre>for aercspace structural applications [AD-A061428] WEBKS, D. J. An experimental investigation into the inf of acoustic disturbances on the developm turbulent boundary layer [ARC-B/M-3825] WEKWEETH, M. The Lufthansa day/night computer generated system WELCE, B. L. Recent advances in television visual system WELLER, W. H. Experimental investigation of effects of h geometry cn lcads and performance for an</pre>	powders N79-16958 luence ent of a N79-16238 visual N79-15985 ms N79-15986 lade tip
<pre>for aercspace structural applications [AD-A061428] WEERS, D. J. An experimental investigation into the inf of acoustic disturbances on the developm turbulent boundary layer [ARC-R/M-3825] WEEWBETH, H. The Lufthansa day/night computer generated system WELCH, B. L. Recent advances in television visual system WELLER, W. H. Experimental investigation of effects of b </pre>	powders N79-16958 luence ent of a N79-16238 visual N79-15985 M79-15986 lade tip

WELLS, E. W.	
The development of a parametric method of	
measuring fin fatigue loads based on fl	lght
measurements on a lightning Mk.T5 [ARC-R/M-3824]	N79-15956
WELSH, K. W.	R73-15550
Conspicuity assessment of selected propel	ler and
tail rotor paint schemes [FAA-AM-78-29]	N79-16813
WEST, T. C.	N/3-10013
Bandling gualities of a simulated STOL an	rcraft 10
natural and computer-generated turbulen	ce and
shear	N79-15981
WHITE, J. R.	
D.S. Coast Guard utilization of remote se	nsing
techniques for ocean surveillance	A79-22673
WHITB, M. L.	
An advanced composite helicopter main rot	
WEITE, B. A.	A79-20876
Influence of fundamental parameters on th	e
supersonic base flow problem in presence	e of an
exhaust jet [AIAA PAPER 79-0133]	A79-23578
WHITHOBE, S. A.	
Preliminary flight and wind tunnel compar	
the inlet/airframe interaction of the F airplane	- 15
[AIAA PAPER 79-0102]	A79-23513
WHYBBAY, B. D.	
Low budget simulation in weapon aiming	N79-15984
WILLIAMS, B. L.	
Environmental requirements for simulated	
helicopter/VTOL operations from small s carriers	hips and
	N79-15978
WILLIAMSON, G. G. Gust response analyses for ten general av	1 3 <b>*</b> 1 An
aircraft using a two-degree-of-freedom	
spectral technique	
[ARAP-344] WILLIANSON, J. R.	N79-16861
Superplastic forming/diffusion bonding te	chnology
in the USAF/McDonnell BLATS program	179-24082
WILLIS, C. H.	A79-24002
Fluctuating loads measured on an over-the	-wing
supersonic jet model [NASA-TP-1366]	N79-16641
WILLIS, B. A.	
General aviation energy-conservation rese programs	arch
programs	N79-15963
WINBLADE, R. L.	
Overview of NASA general aviation program	N79-15962
WINDLE, J. B.	
ATARS/ATC simulation tests with site-adap	tation
logic [FAA-NA-78-42]	N79-16879
WINGATE, G. J. P.	
The development and use of simulators for helicopter flight training in the Royal	
action tradition that the start of the start	A79-20791
WINSTEN, J.	_
Reliability and maintainability growth of modern, high performance aircraft, the	
	A79-23629
WITT, B. H. Experience with net-shape processes for t	3 <b>*</b> 9 N 7 H M
alloys	renrem
•	
	A79-24100
VITTLIN, G. Development, experimental verification an	
WITTLIN, G. Development, experimental verification an application of program KRASH for genera	đ
Development, experimental verification an application of program KRASH for genera aviation airplane structural crash dyna	d l mics
Development, experimental verification an application of program KRASH for genera aviation airplane structural crash dyna [LR-28682]	d 1
Development, experimental verification an application of program KRASH for genera aviation airplane structural crash dyna	d 1 m1cs N79-16817
Development, experimental verification an application of program KRASH for genera aviation airplane structural crash dyna [LR-28682] WOBLLEBB, P. A. Some basic test results of V/STOL jet ind effects in hover	d 1 mics N79-16817 uced lift
Development, experimental verification an application of program KRASH for genera aviation airplane structural crash dyna [IR-28682] WOHLLEBE, P. A. Some basic test results of V/STOL jet ind effects in hower [AIAA PAPEE 79-0339]	d 1 m1cs N79-16817
Development, experimental verification an application of program KRASH for genera aviation airplane structural crash dyna [LR-28682] WOELLEBB, F. A. Some basic test results of V/STOL jet ind effects in hower [AIAA PAPEE 79-0339] WOLFF, B. V. Moisture/temperature effects upon mean st	d 1 mics N79-16817 uced lift A79-23553 rength of
Development, experimental verification an application of program KRASH for genera aviation airplane structural crash dyna [LR-28682] WOELLEBB, F. A. Some basic test results of V/STOL jet ind effects in hower [AIAA PAPEE 79-0339] WOIFF, B. V. Hoisture/temperature effects upon mean st composite-to-metal adhesively bonded jo	d 1 mics N79-16817 uced lift A79-23553 rength of
Development, experimental verification an application of program KRASH for genera aviation airplane structural crash dyna [LR-28682] WOELLEBB, F. A. Some basic test results of V/STOL jet ind effects in hower [AIAA PAPEE 79-0339] WOLFF, B. V. Moisture/temperature effects upon mean st	d 1 mics N79-16817 uced lift A79-23553 rength of

WOLLNER, B.

WOLLNER, B. Temperature/humidity criteria for advanced	
composite structures WOOMEBE, C. W.	A79-24131
Environmental requirements for simulated helicopter/VIOL operations from small sh carriers	ıps and
WOOTEN, W. H.	N 79-15978
Performance characteristics of nonaxisymme	tric
nozzles installed on the F-18 aircraft [AIAA PAPEE 79-0101]	A79-23532
WRIGET, B. R. Impact of cruise speed on productivity of	
supersonic transports	
[AIAA PAPER 79-0231] WUGALTER, S.	A79-23570
A look at the near future	A79-23585
WURZEL, D. Composite components under impact load and	effects
of defects on the loading capacity [DGIR PAPER 78-190]	A79-20491
WYKES, J. H. B-1 ride control	
	N79-16876

## Υ

YANAHOTO, H.	
The implementation and application of a se	nsor
interfacing unit for strapdown inertial	systems
[NAL-TR-532]	N79-16821
YAHAHOTO, K.	
Development status of rotary engine at Toy	o Koqyo
	N79-15964
	13564
YAMAHOTO, S.	
The Cessna-207 aircraft turbulence and tem	perature
measuring system	-
medsaring sistem	- 70 04075
	A79-21974
YAMANB, T.	
A calculation of rotor impedance for hover	חתר
	109
articulated-rotor helicopters	
	A79-21521
A numerical prediction of typical articula	
	Led
rotor impedance	
	N79-15905
TIMIDATIO D T	
YAMABTINO, R. J.	
Updated model assessment of pollution at m	aior
U.S. airports	2
0.5. alteores	
	A79-23745
YAMASAKI, H.	
Experimental study on flow in a supersonic	
centrifugal impeller	
[ASME PAPER 78-GT-2]	A79-22327
YASUE, H.	
	-
Gust response and its alleviation for a hi	ngeless
beliconter rotor in cruising flight	
helicopter rotor in cruising flight	N70 10000
[AD-A061134]	N79-16862
	N79-16862
[AD-A061134] YOKOTAMA, O.	
[AD-A061134] YOKOYAMA, O. The Cessna-207 aircraft turbulence and tem	
[AD-A061134] YOKOTAMA, O.	perature
[AD-A061134] YOKOYAMA, O. The Cessna-207 aircraft turbulence and tem	
[AD-A061134] YOKOTANA, C. The Cessna-207 aircraft turbulence and tem measuring system	perature
[AD-A061134] YOKOYAMA, O. The Cessna-207 aircraft turbulence and tem measuring system YOSHIHARA, H.	perature A79-21974
<ul> <li>[AD-A061134]</li> <li>YOKOTANA, C.</li> <li>The Cessna-207 aircraft turbulence and tem measuring system</li> <li>YOSBIHARA, B.</li> <li>Calculation of the planar supercritical fl</li> </ul>	perature A79-21974
[AD-A061134] YOKOYAMA, O. The Cessna-207 aircraft turbulence and tem measuring system YOSHIHARA, H.	perature A79-21974
<ul> <li>[AD-A061134]</li> <li>YOKOTANA, C.</li> <li>The Cessna-207 aircraft turbulence and tem measuring system</li> <li>YOSBIHARA, B.</li> <li>Calculation of the planar supercritical fl a NASA supercritical profile</li> </ul>	perature A79-21974 ow over
<pre>[AD-A061134] YOROTANA, C. The Cessna-207 aircraft turbulence and tem measuring system YOSHIHARA, H. Calculation of the planar supercritical fl a NASA supercritical profile [NASA-CR-111888]</pre>	perature A79-21974
<ul> <li>[AD-A061134]</li> <li>YOKOYAMA, C.</li> <li>The Cessna-207 aircraft turbulence and temmeasuring system</li> <li>YOSBIHARA, B.</li> <li>Calculation of the planar supercritical flances and supercritical profile [NASA-CR-111888]</li> <li>YOUNG, A. B.</li> </ul>	perature A79-21974 ow over N79-15904
<pre>[AD-A061134] YOROTANA, C. The Cessna-207 aircraft turbulence and tem measuring system YOSHIHARA, H. Calculation of the planar supercritical fl a NASA supercritical profile [NASA-CR-111888]</pre>	perature A79-21974 ow over N79-15904
<pre>[AD-A061134] YOKOTAMA, C. The Cessna-207 aircraft turbulence and tem measuring system YOSHIHARA, E. Calculation of the planar supercritical fl a NASA supercritical profile [NASA-CE-111888] YOUNG, A. B. A review of methods for obtaining subsonic</pre>	perature A79-21974 ow over N79-15904
<ul> <li>[AD-A061134]</li> <li>YOKOYAMA, C.</li> <li>The Cessna-207 aircraft turbulence and temmeasuring system</li> <li>YOSBIHARA, B.</li> <li>Calculation of the planar supercritical flances and supercritical profile [NASA-CR-111888]</li> <li>YOUNG, A. B.</li> </ul>	perature A79-21974 ow over N79-15904
<ul> <li>[AD-A061134]</li> <li>YOKOTAMA, C.</li> <li>The Cessna-207 aircraft turbulence and temmeasuring system</li> <li>YOSBIHARA, B.</li> <li>Calculation of the planar supercritical flance and supercritical profile [NASA-CR-111888]</li> <li>YOUNG, A. B.</li> <li>A review of methods for obtaining subsonic longitudinal aerodynamic derivatives</li> </ul>	perature A79-21974 ow over N79-15904
<ul> <li>[AD-A061134]</li> <li>YOKOTAMA, C.</li> <li>The Cessna-207 aircraft turbulence and temmeasuring system</li> <li>YOSBIHARA, B.</li> <li>Calculation of the planar supercritical flance and supercritical profile [NASA-CR-111888]</li> <li>YOUNG, A. B.</li> <li>A review of methods for obtaining subsonic longitudinal aerodynamic derivatives</li> </ul>	perature A79-21974 ow over N79-15904
<ul> <li>[AD-A061134]</li> <li>YOKOYAMA, C.</li> <li>The Cessna-207 aircraft turbulence and temmeasuring system</li> <li>YOSHIHARA, B.</li> <li>Calculation of the planar supercritical flanks supercritical profile [NASA-CE-111888]</li> <li>YOUNG, A. B.</li> <li>A review of methods for obtaining subsonic longitudinal aerodynamic derivatives</li> <li>YOUNG, A. D.</li> </ul>	perature A79-21974 ow over N79-15904 N79-15910
<ul> <li>[AD-A061134]</li> <li>YOKOTAMA, C.</li> <li>The Cessna-207 aircraft turbulence and temmeasuring system</li> <li>YOSHIHARA, H.</li> <li>Calculation of the planar supercritical flance and supercritical profile [NASA-CR-111888]</li> <li>YOUNG, A. B.</li> <li>A review of methods for obtaining subsonic longitudinal aerodynamic derivatives</li> <li>YOUNG, A. D.</li> <li>Some low speed experimental results on the</li> </ul>	perature A79-21974 ow over N79-15904 N79-15910 effects
<ul> <li>[AD-A061134]</li> <li>YOKOYAMA, C.</li> <li>The Cessna-207 aircraft turbulence and temmeasuring system</li> <li>YOSHIHARA, B.</li> <li>Calculation of the planar supercritical flanks supercritical profile [NASA-CE-111888]</li> <li>YOUNG, A. B.</li> <li>A review of methods for obtaining subsonic longitudinal aerodynamic derivatives</li> <li>YOUNG, A. D.</li> </ul>	perature A79-21974 ow over N79-15904 N79-15910 effects
<ul> <li>[AD-A061134]</li> <li>YOKOYAMA, C.</li> <li>The Cessna-207 aircraft turbulence and temmeasuring system</li> <li>YOSHIHARA, H.</li> <li>Calculation of the planar supercritical flance and supercritical profile [NASA-CR-111888]</li> <li>YOUNG, A. B.</li> <li>A review of methods for obtaining subsonic longitudinal aerodynamic derivatives</li> <li>YOUNG, A. D.</li> <li>Some low speed experimental results on the of swirl and velocity distribution on an analysis.</li> </ul>	perature A79-21974 ow over N79-15904 N79-15910 effects
<ul> <li>[AD-A061134]</li> <li>YOKOTAMA, C.</li> <li>The Cessna-207 aircraft turbulence and temmeasuring system</li> <li>YOSHIHARA, H.</li> <li>Calculation of the planar supercritical flance and supercritical profile [NASA-CR-111888]</li> <li>YOUNG, A. B.</li> <li>A review of methods for obtaining subsonic longitudinal aerodynamic derivatives</li> <li>YOUNG, A. D.</li> <li>Some low speed experimental results on the</li> </ul>	perature A79-21974 ow over N79-15904 N79-15910 effects
<ul> <li>[AD-A061134]</li> <li>YOKOYAMA, C.</li> <li>The Cessna-207 aircraft turbulence and temmeasuring system</li> <li>YOSHIHARA, H.</li> <li>Calculation of the planar supercritical flance and supercritical profile [NASA-CR-111888]</li> <li>YOUNG, A. B.</li> <li>A review of methods for obtaining subsonic longitudinal aerodynamic derivatives</li> <li>YOUNG, A. D.</li> <li>Some low speed experimental results on the of swirl and velocity distribution on an analysis.</li> </ul>	perature A79-21974 ow over N79-15904 N79-15910 effects
<ul> <li>[AD-A061134]</li> <li>YOKOYAMA, C.</li> <li>The Cessna-207 aircraft turbulence and temmeasuring system</li> <li>YOSHIHARA, H.</li> <li>Calculation of the planar supercritical flance and supercritical profile [NASA-CR-111888]</li> <li>YOUNG, A. B.</li> <li>A review of methods for obtaining subsonic longitudinal aerodynamic derivatives</li> <li>YOUNG, A. D.</li> <li>Some low speed experimental results on the of swirl and velocity distribution on an analysis.</li> </ul>	perature A79-21974 ow over N79-15904 N79-15910 effects
<ul> <li>[AD-A061134]</li> <li>YOKOYAMA, C.</li> <li>The Cessna-207 aircraft turbulence and temmeasuring system</li> <li>YOSHIHARA, H.</li> <li>Calculation of the planar supercritical flance and supercritical profile [NASA-CR-111888]</li> <li>YOUNG, A. B.</li> <li>A review of methods for obtaining subsonic longitudinal aerodynamic derivatives</li> <li>YOUNG, A. D.</li> <li>Some low speed experimental results on the of swirl and velocity distribution on amaxi-symmetric jet</li> <li>YOUNG, L. R.</li> </ul>	perature A79-21974 ow over N79-15904 P79-15910 effects A79-21999
<ul> <li>[AD-A061134]</li> <li>YOKOTAMA, O.</li> <li>The Cessna-207 aircraft turbulence and temmeasuring system</li> <li>YOSHIHARA, E.</li> <li>Calculation of the planar supercritical flanks supercritical profile [NASA-CR-111888]</li> <li>YOUNG, A. B.</li> <li>A review of methods for obtaining subsonic longitudinal aerodynamic derivatives</li> <li>YOUNG, A. D.</li> <li>Some low speed experimental results on the of swirl and velocity distribution on an ari-symmetric jet</li> </ul>	perature A79-21974 ow over N79-15904 N79-15910 effects A79-21999 on
<ul> <li>[AD-A061134]</li> <li>YOKOYAMA, C.</li> <li>The Cessna-207 aircraft turbulence and temmeasuring system</li> <li>YOSHIHARA, H.</li> <li>Calculation of the planar supercritical flance and supercritical profile [NASA-CR-111888]</li> <li>YOUNG, A. B.</li> <li>A review of methods for obtaining subsonic longitudinal aerodynamic derivatives</li> <li>YOUNG, A. D.</li> <li>Some low speed experimental results on the of swirl and velocity distribution on amaxi-symmetric jet</li> <li>YOUNG, L. R.</li> </ul>	perature A79-21974 ow over N79-15904 P79-15910 effects A79-21999
<ul> <li>[AD-A061134]</li> <li>YOKOTAMA, C.</li> <li>The Cessna-207 aircraft turbulence and temmeasuring system</li> <li>YOSHIHARA, E.</li> <li>Calculation of the planar supercritical flance in the supercritical profile [NASA-CR-111888]</li> <li>YOUNG, A. B.</li> <li>A review of methods for obtaining subsonic longitudinal aerodynamic derivatives</li> <li>YOUNG, A. D.</li> <li>Some low speed experimental results on the of swirl and velocity distribution on an axi-symmetric jet</li> <li>YOUNG, L. R.</li> <li>Visually induced motion in flight simulation</li> </ul>	perature A79-21974 ow over N79-15904 N79-15910 effects A79-21999 on
<ul> <li>[AD-A061134]</li> <li>YOKOYAMA, C.</li> <li>The Cessna-207 aircraft turbulence and temmeasuring system</li> <li>YOSHIHARA, H.</li> <li>Calculation of the planar supercritical flance and supercritical profile [NASA-CE-111888]</li> <li>YOUNG, A. B.</li> <li>A review of methods for obtaining subsonic longitudinal aerodynamic derivatives</li> <li>YOUNG, A. D.</li> <li>Some low speed experimental results on the of swirl and velocity distribution on an axi-symmetric jet</li> <li>YOUNG, L. R.</li> <li>YIOUNG, V. R.</li> </ul>	perature A79-21974 ow over N79-15904 N79-15910 effects A79-21999 on
<ul> <li>[AD-A061134]</li> <li>YOKOTAMA, C.</li> <li>The Cessna-207 aircraft turbulence and temmeasuring system</li> <li>YOSHIHARA, E.</li> <li>Calculation of the planar supercritical flance in the supercritical profile [NASA-CR-111888]</li> <li>YOUNG, A. B.</li> <li>A review of methods for obtaining subsonic longitudinal aerodynamic derivatives</li> <li>YOUNG, A. D.</li> <li>Some low speed experimental results on the of swirl and velocity distribution on an axi-symmetric jet</li> <li>YOUNG, L. R.</li> <li>Visually induced motion in flight simulation</li> </ul>	perature A79-21974 ow over N79-15904 N79-15910 effects A79-21999 N79-15989
<ul> <li>[AD-A061134]</li> <li>YOKOYAMA, C.</li> <li>The Cessna-207 aircraft turbulence and temmeasuring system</li> <li>YOSHIHARA, H.</li> <li>Calculation of the planar supercritical flance and supercritical profile [NASA-CE-111888]</li> <li>YOUNG, A. B.</li> <li>A review of methods for obtaining subsonic longitudinal aerodynamic derivatives</li> <li>YOUNG, A. D.</li> <li>Some low speed experimental results on the of swirl and velocity distribution on an axi-symmetric jet</li> <li>YOUNG, L. R.</li> <li>YIOUNG, V. R.</li> </ul>	perature A79-21974 ow over N79-15904 N79-15910 effects A79-21999 on
<ul> <li>[AD-A061134]</li> <li>YOKOTAMA, C.</li> <li>The Cessna-207 aircraft turbulence and temmeasuring system</li> <li>YOSHIHARA, E.</li> <li>Calculation of the planar supercritical flanks supercritical profile [NASA-CR-111888]</li> <li>YOUNG, A. B.</li> <li>A review of methods for obtaining subsonic longitudinal aerodynamic derivatives</li> <li>YOUNG, A. D.</li> <li>Some low speed experimental results on the of swirl and velocity distribution on an axi-symmetric jet</li> <li>YOUNG, L. R.</li> <li>Visually induced motion in flight simulation</li> <li>YOUNG, W. R.</li> <li>Turbine airfoil repair</li> </ul>	perature A79-21974 ow over N79-15904 N79-15910 effects A79-21999 N79-15989
<ul> <li>[AD-A061134]</li> <li>YOKOYAMA, C.</li> <li>The Cessna-207 aircraft turbulence and temmeasuring system</li> <li>YOSHIHARA, H.</li> <li>Calculation of the planar supercritical flance and supercritical profile [NASA-CB-111888]</li> <li>YOUNG, A. B.</li> <li>A review of methods for obtaining subsonic longitudinal aerodynamic derivatives</li> <li>YOUNG, A. D.</li> <li>Some low speed experimental results on the of swirl and velocity distribution on an axi-symmetric jet</li> <li>YOUNG, L. R.</li> <li>Yisually induced motion in flight simulation</li> <li>YOUNG, W. R.</li> <li>Turbine airfoil repair</li> <li>YU, Y. H.</li> </ul>	perature A79-21974 ow over N79-15904 effects A79-21999 ON N79-15989 A79-24144
<ul> <li>[AD-A061134]</li> <li>YOKOYAMA, C.</li> <li>The Cessna-207 aircraft turbulence and temmeasuring system</li> <li>YOSBIHARA, B.</li> <li>Calculation of the planar supercritical flance and supercritical profile (NASA-CR-111888)</li> <li>YOUNG, A. B.</li> <li>A review of methods for obtaining subsonic longitudinal aerodynamic derivatives</li> <li>YOUNG, A. D.</li> <li>Some low speed experimental results on the of swirl and velocity distribution on an axi-symmetric jet</li> <li>YOUNG, L. R.</li> <li>Visually induced motion in flight simulation</li> <li>YOUNG, W. R.</li> <li>Turbine airfoil repair</li> <li>YU, Y. H.</li> <li>Theoretical modeling of high-speed helicop</li> </ul>	perature A79-21974 ow over N79-15904 effects A79-21999 ON N79-15989 A79-24144
<ul> <li>[AD-A061134]</li> <li>YOKOYAMA, C.</li> <li>The Cessna-207 aircraft turbulence and temmeasuring system</li> <li>YOSBIHARA, B.</li> <li>Calculation of the planar supercritical flance and supercritical profile (NASA-CR-111888)</li> <li>YOUNG, A. B.</li> <li>A review of methods for obtaining subsonic longitudinal aerodynamic derivatives</li> <li>YOUNG, A. D.</li> <li>Some low speed experimental results on the of swirl and velocity distribution on an axi-symmetric jet</li> <li>YOUNG, L. R.</li> <li>Visually induced motion in flight simulation</li> <li>YOUNG, W. R.</li> <li>Turbine airfoil repair</li> <li>YU, Y. H.</li> <li>Theoretical modeling of high-speed helicop</li> </ul>	perature A79-21974 ow over N79-15904 effects A79-21999 ON N79-15989 A79-24144
<ul> <li>[AD-A061134]</li> <li>YOKOYAMA, C.</li> <li>The Cessna-207 aircraft turbulence and temmeasuring system</li> <li>YOSHIHARA, H.</li> <li>Calculation of the planar supercritical flance and supercritical profile [NASA-CE-111888]</li> <li>YOUNG, A. B.</li> <li>A review of methods for obtaining subsonic longitudinal aerodynamic derivatives</li> <li>YOUNG, A. D.</li> <li>Some low speed experimental results on the of swirl and velocity distribution on an axi-symmetric jet</li> <li>YOUNG, L. R.</li> <li>Yisually induced motion in flight simulation</li> <li>YOUNG, W. R.</li> <li>Turbine airfoil repair</li> <li>YU, Y. H.</li> </ul>	perature A79-21974 ow over N79-15904 effects A79-21999 N79-15989 A79-24144 ter
<ul> <li>[AD-A061134]</li> <li>YOKOYAMA, C.</li> <li>The Cessna-207 aircraft turbulence and temmeasuring system</li> <li>YOSBIHARA, B.</li> <li>Calculation of the planar supercritical flance and supercritical profile (NASA-CR-111888)</li> <li>YOUNG, A. B.</li> <li>A review of methods for obtaining subsonic longitudinal aerodynamic derivatives</li> <li>YOUNG, A. D.</li> <li>Some low speed experimental results on the of swirl and velocity distribution on an axi-symmetric jet</li> <li>YOUNG, L. R.</li> <li>Visually induced motion in flight simulation</li> <li>YOUNG, W. R.</li> <li>Turbine airfoil repair</li> <li>YU, Y. H.</li> <li>Theoretical modeling of high-speed helicop</li> </ul>	perature A79-21974 ow over N79-15904 effects A79-21999 ON N79-15989 A79-24144

YUHARA, K. Infrared remote sensing on geothermal areas by helicopter A79-22620

## Ζ

ZELENTSOV, V. V. Numerical investigation of the gasdynamic	
characteristics of control nozzles	
A79-2243	9
ZELLER UND B, H.	
The effect of the aerodynamic resistance of the	
feeder line on the operation of safety valves	
A79-2076	0
ZITTEL, W. D.	
Echo interpretation of severe storms on airport	
surveillance radars	
	~
[AD-A061085] N79-1712	3

# **CONTRACT NUMBER INDEX**

#### AERONAUTICAL ENGINEERING / A Continuing Bibliography (Suppl. 109)

MAY 1979

505-11-23-13 N79-15902

#### Typical Contract Number Index Listing



Listings in this index are arranged alphanumerically by contract number Under each contract number the accession numbers denoting documents that have been produced as a result of research done under that contract are arranged in ascending order with the IAA accession numbers appearing first The accession number denotes the number by which the citation is identified in either the IAA or STAR section

AF PROJ. 2103	FAA PROJ. 052-241-04
N79-17361	N79-16823
AF PROJ. 2404	FAA PROJ. 071-412-550
N79-17178	N79-16878
AF PROJ. 3048	FAA PROJ. 184-521-100
N79-17012	N79-16815
AF PROJ. 7312	FAA PROJ. 975-001-01A
N79-16854	N79-16827
AF-AFOSR-76-2916	F08637-78-8-0252
A79-22328	N79-16855
AP-A FOSE-77-3300	F19628-78-C-0002
A79-22393	N79-16823
AF-AFOSF-78-3501	F29601-75-C-0046
A79-23796	N79-16858
AF-AFOSR-2808-75	N79-16859
N79-17658	P33615-69-C-1541
ARPA ORDER 3417	
N79-16958	A79-20868 F33615-71-C-1397
BNVG-T/RF-42/70016/71415	A79-20868
A79-23578	F33615-75-C-5114
DA PROJ. 1L2-62209-AH-76	
N79-15938	A79-24134
DAAB07-76-C-1746	F33615-76-C-0039
N79-16844	N79-15989
DAAF02-77-C-0020	F33615-76-C-2176
	N79-16856
N79-16811 DAAJ02-77-C-0020	F33615-76-C-3111
N79-16807	A79-24084
N79-16808	F33615-76-C-5130
N79-16809	N79-16854
N79-16810	P33615-76-C-5151 A79-24134
DAHC04-75-G-0142	F33615-76-C-5253
A79-24214	A79-24125
DOT-FAA77NA-4048	P33615-76-C-5344
N79-16952	A79-24090
DOT-FA72WA-3098	F33615-77-C-2046
N79-16825	N79-17012
DOT-FA74WA-3363	F33615-77-C-3015
N79-16828	N79-16834
DOT-FA75WA-3707	F33615-77-C-3126
N79-16814	A79-23551
N79-16817	F33615-77-C-5134
DOT-PA/6WAI-612	A79-20868
N79-16172	F33615-77-C-5169
DOT-FA77WA-3936	A79-24077
N79-16838	F33615-77-C-5186
DOT-FA77WA-3941	N79-16958
N79-16833	F33657-76-C-0713
DOT-FA77WA-4069	A79-24093
n 79-17229	P44620-76-C-0044
DOT-FA77WAI-724	A79-23552
N79-17123	F49620-77-C-0024
DOT-FA77WAI-727	A79-24218
N79-16823	NAS1-9308 N79-15904
DOT-FA77WAI-786	NAS1-14000 A79-20807
N79-16880	NAS1-14088 N79-16824
DOT-FA78WAI-851	NAS1-14222 N79-15939
N79-17078	N79-15940
E(11-1)-2463 A79-21967	N79-16839
A79-21968	N79-16840
F(11-1)-261E A79-20798	NAS1-14630 N79-15942
FPA-R-800397 A79-21968	NAS1-14873 N79-16801
EY-76-C-05-5035	NAS1-15068 N79-16648
A 79-24291	NAS1-15169 A79-23562
PAA PROJ. 045-390-100	NAS1-15275 A79-23562
N79-16829	NAS1-15304 N79-17252

NA 52-7613 NA 53-19436	A79-22475
NAS3-19436 NAS3-19752	N79-17219 N79-16853
NAS3-20646	R79-16850
NA 57-100	A79-21347
	A79-23563 A79-23571
NA 59-14520	N79-17262
NAVY 5018-00	2-4
NCA2-08-730-6	A79-24100
NCA2-08-730-0	A79-21520
NCR-730-501	A79-21520
NGL-47-003-03	39 N79-15941
NGR-16-002-0	
	A79-23517
NIVR-1764 NR PROJ. 098-	N79-16966
NA PROJ. 090	N79-17011
NSF ATH-76-8	
NSP C-760	A79-21989 A79-21960
NSF C-1061	N79-15928
NSF C-2062	N79-15927
NSF ERS-76-80	N79-15927
	N79-15928
NSG-1075	A79-21989
NSG-1077 NSG-1139	N79-15943 A79-21525
NSG-1308	N79-16851
NSG-1480	N79-16822
NSG-2156	N79-17499 N79-17501
NSG-2236	N79-15989
NSG-3084	A79-23797
NSG-3171	A79-23797
N00014-75-C-0	A79-21520
N00014-75-C-1	1143
N00014-76-C-0	N79-17011
100014-70-0-0	A79-24295
N00014-76-C-C	0698
N00019-70-C-C	N79-16843
100013-70-0-0	A79-24100
N00019-74-C-C	0301
N00019-76-C-C	A79-24100
100013-70-C-C	A79-24100
N00019-76-C-C	
N00019-77-C-0	N79-16862
000015-77-0-0	A79-24080
N00019-77-C-C	
N00123-77-C-C	N79-16862
	N79-16846
N62269-78-M-8	3416
N68335-78-C-2	N79-16863
	N79-16880
PROJ. SQUID	79-17011 - 79א
PROJECT SQUIT	A79-21295
	A79-21296
RNLAF-RB-KLU-	
RNLAP-RB-KLU-	N79-16965 -C11
	N79-17269
WF32323202	N79-16806 N79-16863
WP41400000 W1-78-5504-1	N79-16837
505-02-23-02	N79-17264
505-03-13-17	N79-16649
505-04 505-06-33-08	N79-16852 N79-16802
505-09-23-11	N79-16641
505-09-53-01 505-10-23-03	N79-15970 N79-15938
505-11-13-03	N79-16804
505-11-21-02	N79-16803
505-11-23-01	N79-15903

1. Report No NASA SP-7037 (109)	2 Government Accessio	on No.	3. Recipient's Catalog	Νο
4. Title and Subtitle AERONAUTICAL ENGINEERING A Continuing Bibliography	(Supplement		<ul> <li>5 Report Date May 1979</li> <li>6. Performing Organiz</li> </ul>	ation Code
7 Author(s)			8 Performing Organiza	ation Report No
9 Performing Organization Name and Address			10 Work Unit No.	
National Aeronautics and Washington, D. C. 20546	Space Administ	tration	11 Contract or Grant	No
12 Sponsoring Agency Name and Address	<del>,</del>	[1	13 Type of Report an	d Period Covered
			14 Sponsoring Agency	Code
15 Supplementary Notes				
16 Abstract This bibliography li introduced into the system in April 1979 1979 17 Key Words (Suggested by Author(s))	NASA scientif			
Aerodynamics Aeronautical Engineering Aeronautics Bibliographies			ed - Unlimite	ed
19. Security Classif. (of this report) Unclassified	20 Security Classif (of Unclassifie		21 No of Pages 138	22 Price <sup>®</sup> EO2 \$4.75 HC

-

## PUBLIC COLLECTIONS OF NASA DOCUMENTS

## DOMESTIC

NASA distributes its technical documents and bibliographic tools to ten special libraries located in the organizations listed below Each library is prepared to furnish the public such services as reference assistance, interlibrary loans, photocopy service and assistance in obtaining copies of NASA documents for retention

CALIFORNIA University of California, Berkeley COLORADO University of Colorado, Boulder DISTRICT OF COLUMBIA Library of Congress GEORGIA Georgia Institute of Technology, Atlanta ILLINOIS The John Crerar Library, Chicago MASSACHUSETTS

Massachusetts Institute of Technology, Cambridge MISSOURI Linda Hall Library, Kansas City NEW YORK Columbia University, New York PENNSYLVANIA Carnegie Library of Pittsburgh

WASHINGTON University of Washington, Seattle

NASA publications (those indicated by an "\*" following the accession number) are also received by the following public and free libraries

#### CALIFORNIA

0

Los Angeles Public Library San Diego Public Library

COLORADO Denver Public Library CONNECTICUT Hartford Public Library

MARYLAND Enoch Pratt Free Library, Baltimore MASSACHUSETTS Boston Public Library MICHIGAN

Detroit Public Library MINNESOTA Minneapolis Public Library

MISSOURI Kansas City Public Library St Louis Public Library NEW JERSEY

Trenton Public Library

#### NEW YORK Brooklyn Public Library Buffalo and Eric County

Buffalo and Erie County Public Library Rochester Public Library New York Public Library OHIO Akron Public Library Cincinnati Public Library Cleveland Public Library Dayton Public Library Toledo Public Library

OKLAHOMA Oklahoma County Libraries, Oklahoma City TENNESSEE Memphis Public Library TEXAS Dallas Public Library Fort Worth Public Library WASHINGTON Seattle Public Library WISCONSIN Milwaukee Public Library

0

An extensive collection of NASA and NASA-sponsored documents and aerospace publications available to the public for reference purposes is maintained by the American Institute of Aeronautics and Astronautics, Technical Information Service, 750 Third Avenue New York, New York, 10017

## EUROPEAN

An extensive collection of NASA and NASA-sponsored publications is maintained by the British Library Lending Division, Boston Spa, Wetherby, Yorkshire, England By virtue of arrangements other than with NASA, the British Library Lending Division also has available many of the non-NASA publications cited in *STAR* European requesters may purchase facsimile copy or microfiche of NASA and NASA-sponsored documents, those identified by both the symbols "#" and "\*", from ESRO/ELDO Space Documentation Service, European Space Research Organization, 114, av Charles de Gaulle, 92-Neuilly-sur-Seine, France

# National Aeronautics and Space Administration

Washington, D.C. 20546

Official Business Penalty for Private Use, \$300 Postage and Fees Paid National Aeronautics and Space Administration NASA-451



NASA

POSTMASTER

If Undeliverable (Section 158 Postal Manual) Do Not Return

## NASA CONTINUING BIBLIOGRAPHY SERIES

NUMBER	TITLE	FREQUENCY
NASA SP-7011	AEROSPACE MEDICINE AND BIOLOGY Aviation medicine, space medicine, and space biology	Monthly
NASA SP-7037	AERONAUTICAL ENGINEERING Engineering, design, and operation of aircraft and aircraft components	Monthly
NASA SP-7039	NASA PATENT ABSTRACTS BIBLIOGRAPHY NASA patents and applications for patent	Semiannually
NASA SP-7041	EARTH RESOURCES Remote sensing of earth resources by aircraft and spacecraft	Quarterly
NASA SP-7043	ENERGY Energy sources, solar energy, energy conversion, transport, and storage	Quarterly
NASA SP-7500	MANAGEMENT Program, contract, and personnel management, and management techniques	Annually

Details on the availability of these publications may be obtained from

SCIENTIFIC AND TECHNICAL INFORMATION OFFICE

NATIONAL AERONAUTICS AND SPACE ADMINISTRATION

Washington, D.C. 20546