

Electrodynamic Dust Shield Testing on the Materials on International Space Station Experiment 11

Michael Johansen NASA Kennedy Space Center




Overview

- Dust has a large impact on Lunar systems (Pervasive, abrasive, and adhesive properties)
- Kennedy Space Center's Electrostatics and Surface Physics Lab (ESPL) has created the Electrodynamic Dust Shield (EDS) to mitigate these impacts

"I think dust is probably one of our greatest inhibitors to a nominal operation on the Moon. I think we can overcome other physiological or physical or mechanical problems except dust."

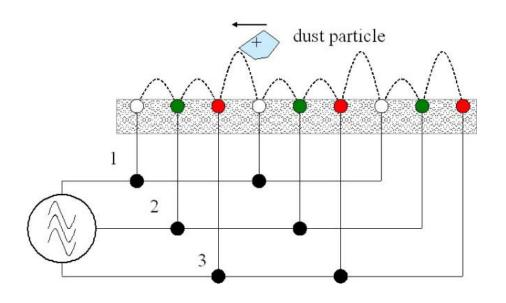
-Apollo 17 Astronaut Gene Cernan

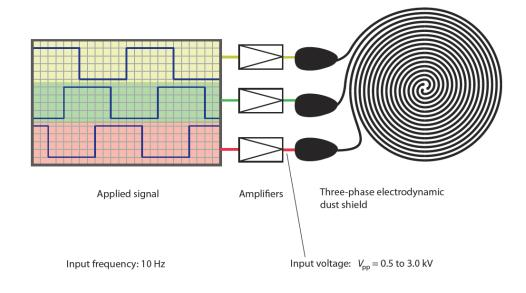







Electrodynamic Dust Shield












Electrodynamic Dust Shield



Materials on ISS Experiment



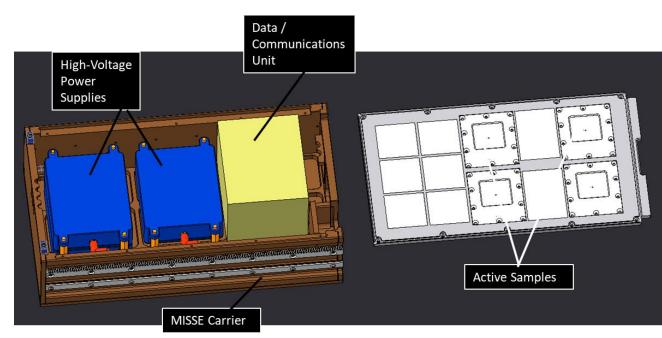





Photos courtesy of Alpha Space and NASA



EDS Integration onto MISSE-11 Payload






Photos courtesy of Alpha Space



Experiment Design: Materials

On the EDS MISSE-11 Experiment:

- Two active EDS (for optical and thermal systems)
- Ten passive EDS (for laboratory study upon return)







Experimental Testing

Pre-launch structural/thermal testing:

Environment	Test	Parameter	Value
Vibration		Frequency Sweep Acceleration (RMS) Duration	20 - 2000 Hz 8.8 g 1 min
Thermal Vacuum	Cold Storage	Temperature Duration Pressure	-40°C 90min $3 \times 10^{-5}\text{Torr}$
	Hot Storage	Temperature Duration Pressure	$60 ^{\circ}\text{C}$ $90 ^{\circ}\text{min}$ $3 \times 10^{-5} ^{\circ}\text{Torr}$
	Powered	Temperature Duration Pressure	$0, 5, \dots, 40, 45$ °C (10 trials) 1 min at each temperature 3×10^{-5} Torr



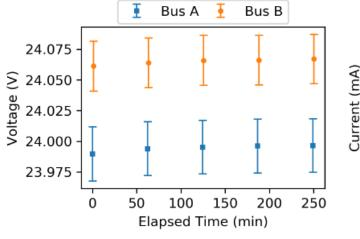


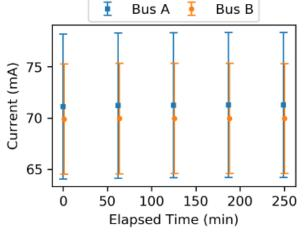


Pre-flight Electrical Testing

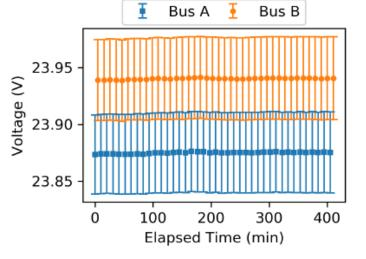
Bus A: Kapton

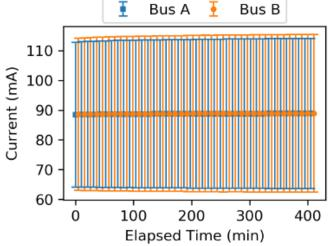
Bus B: Glass





Mean voltages and currents for flight DCU testing at hourly intervals

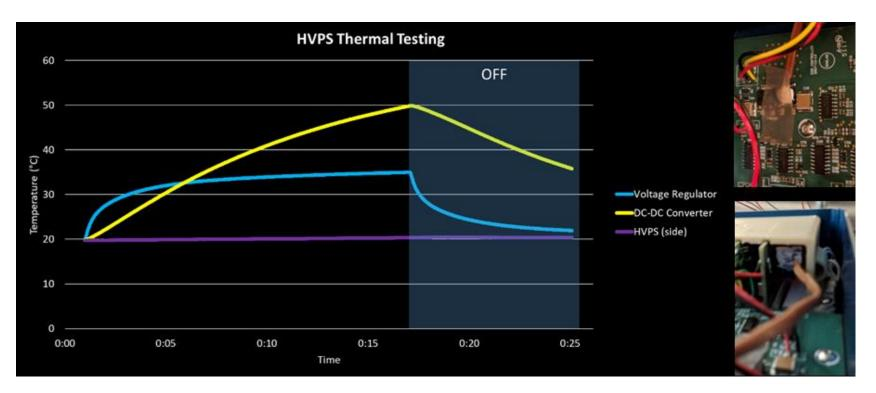




Mean voltages and currents from DCU stress testing at ten minute intervals with capacitive loads



Thermal Vacuum Experimental Testing



HVPS testing results with thermocouples mounted to low voltage regulator (upper right) and high voltage converter (bottom right)




EDS MISSE-11 Launch



Photo Courtesy of Michael Johansen, NASA KSC



EDS MISSE-11 aboard ISS











Next Steps

- Initial data indicates that EDS hardware is performing nominally
- Looking for follow-on flight opportunities for active EDS
- Further studies for active and passive dust mitigation integrated systems
- Preparing EDS for integration with lunar payloads and landers