
Overview

HP ProDesk 600 G3 Desktop Mini Business PC



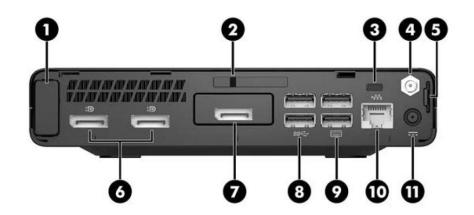
- 1. USB Type-C[™] charging port
- 2. USB 3.1 Gen 1 port (5 Gbit/s data speed)
- 3. USB 3.1 Gen 1 charging port (5 Gbit/s data speed)
- 4. Universal Audio Jack with CTIA headset support

- 5. Headset Connector
- 6. Hard drive activity light
- 7. Dual-state power button



Overview

HP ProDesk 600 G3 Desktop Mini Business PC



- 1. Antenna cover
- 2. Cover lock switch
- 3. Cable lock slot
- 4. External antenna connector
- 5. Padlock loop
- 6. (2) Dual-Mode DisplayPort[™] 1.2 (DP++)

Not Shown

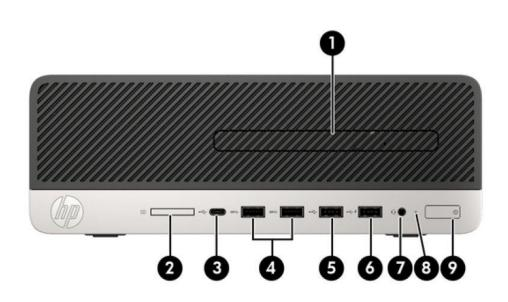
- Slots (1) internal M.2 PCIe 2230 connector for optional wireless NIC (1) internal M.2 SSD storage (2230 or 2280 connector)
- Bays (1) 2.5" internal storage drive bay
- VESA Support for VESA 100 mounting system on bottom of PC chassis

- Choice of port (DisplayPort[™] 1.2, HDMI, VGA, Serial or USB-C[™]) (USB-C[™] option has alt mode DisplayPort[™] 1.2 or 15W output)
- 8. (2) USB 3.1 Gen 1 (5 Gbit/s data speed) (black)
- 9. (2) USB 3.1 Gen 1 (5 Gbit/s data speed) (black), allows for wake from S4/S5 with keyboard/mouse when connected and enabled in BIOS
- 10. RJ-45 Network connector
- 11. Power connector



Overview

HP ProDesk 600 G3 Small Form Factor Business PC

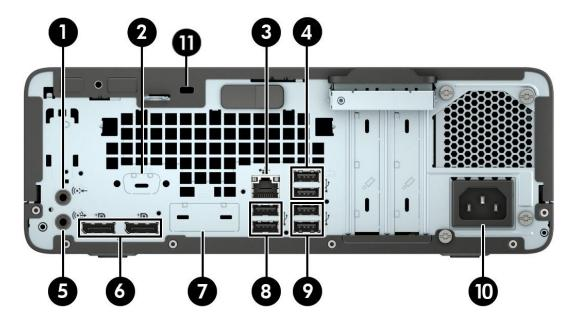


- 1. Slim Optical Drive (optional)
- 2. SD card 4.0 reader (optional)
- 3. USB Type-C[™] charging port
- 4. (2) USB 3.1 Gen1 ports
- 5. USB 2.0 port

- 6. USB 2.0 (fast charging port)
- 7. Universal Audio Jack with CTIA headset support
- 8. Hard drive activity light
- 9. Power button



Overview



HP ProDesk 600 G3 Small Form Factor Business PC

- 1. Audio-in connector
- 2. Optional serial port available
- 3. RJ-45 (network) jack
- 4. (2) USB 3.1 Gen1 ports
- 5. Audio-out connector for powered audio devices
- 6. (2) Dual-Mode DisplayPort[™] (DP++)

- Optional port (DisplayPort[™], HDMI, VGA, or USB-C[™]) (USB-C[™] option has alt mode DisplayPort[™] or 15W output)
- 8. (2) USB 2.0 ports with wake from S4/S5 feature
- 9. (2) USB 3.1 Gen1 ports
- 10. Power cord connector
- 11. Cable lock slot

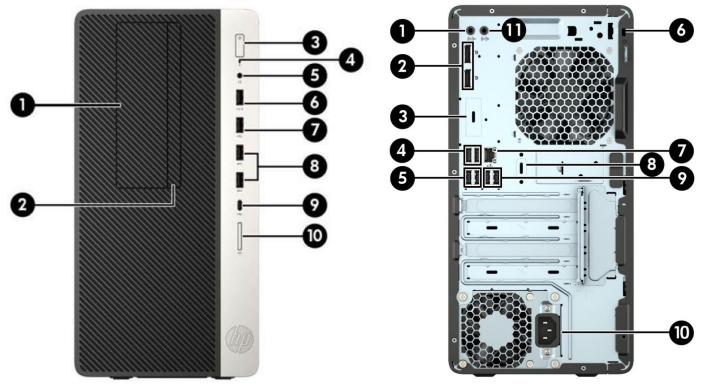
NOTE: The serial port is no longer standard to the chassis but is available as an option. A second serial port and PS/2 port PCIe combination are available.

<u>Not Shown</u>

- Slots (1) PCI Express x 16 graphics connector
 - PCI Express x 4 connector
 - (1) internal M.2 PCIe x1 connector for optional wireless NIC
 - (1) internal M.2 PCIe x4 connector for optional Turbo Drive SSD
- Bays (1) 3.5" internal storage drive bay or 2.5" internal storage drive bay (2.5" drive needs adapter) (1) 9.5mm slim optical drive bay



Overview



HP ProDesk 600 G3 and 680 G3 Microtower Business PC

- 1. 5.25-inch drive bay (behind bezel)
- 2. Slim optical drive (optional)
- 3. Dual-state power button
- 4. Hard drive activity light
- 5. Universal Audio Jack with CTIA headset support
- 6. USB 2.0 (fast charging port*)
- 7. USB 2.0 port
- 8. (2) USB 3.1 Gen1 ports
- 9. USB Type-C[™] charging port
- 10. SD card 4.0 reader (optional)

- 1. Audio-in connector
- 2. Dual-Mode DisplayPort[™] 1.2 (DP++) (2)
- Optional port (DisplayPort[™] 1.2, HDMI, VGA, or USB-C[™]) (USB-C[™]option has alt mode DisplayPort[™] 1.2 or 15W output)
- 4. (2) USB 2.0 Ports with Wake from S4/S5 feature
- 5. (2) USB 3.1 Gen1 ports
- 6. Cable lock slot
- 7. RJ-45 (network) jack
- 8. Optional serial port available
- 9. (2) USB 3.1 Gen1 ports
- 10. Power cord connector
- 11. Audio-out connector for powered audio devices

*This port connects a USB device, provides high-speed data transfer, and even when the computer is off, charges products such as a cell phone, camera, activity tracker, or smartwatch.

NOTE: When a device is plugged into the headset jack, a dialog box will open asking if you want to use the connector for a microphone line-in device or a headphone. You can reconfigure the connector at any time by double-clicking the Audio Manager icon in the Windows[®] taskbar.

The serial port is no longer standard to the chassis but is available as an option. A second serial port and PS/2 port PCIe combination are available.



Overview

Not Shown

- Slots (2) PCI Express x16 graphics connectors; one wired as an x4
 - (1) PCI Express x1 accessory connector
 - (1) PCI Express x1 accessory connector or PCI x1 accessory connector
 - (1) internal M.2 PCIe x1 connector for optional wireless NIC
 - (1) internal M.2 PCIe x4 connector for optional Turbo Drive SSD

NOTE: Select models will offer (1) PCI Express x1 accessory connector and (1) PCI connector instead of (2) PCI Express x1 accessory connectors

NOTE: Maximum total of 4 PCI slots supported on MT.

- Bays (1) 5.25" internal half-height drive bay or (2) 2.5" internal storage drive bays
 - (1) 3.5" internal storage drive bays
 - (1) 9.5mm internal optical drive bay



Overview

HP ProOne 600 G3 21.5-inch All-in-One Business PC



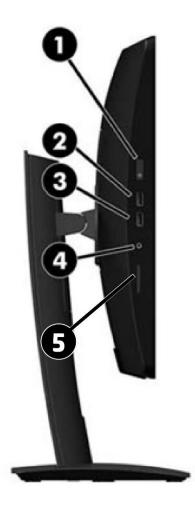
- 1. Webcam Microphone
- 2. Webcam LED
- 3. Webcam shutter

- 4. Webcam lens
- 5. Speakers




Overview

HP ProOne 600 G3 21.5-inch All-in-One Business PC



- 1. Power button
- 2. USB 3.1 Gen 1 charging port (5 Gbit/s data speed)
- 3. USB 3.1 Gen 1 port(5 Gbit/s data speed)

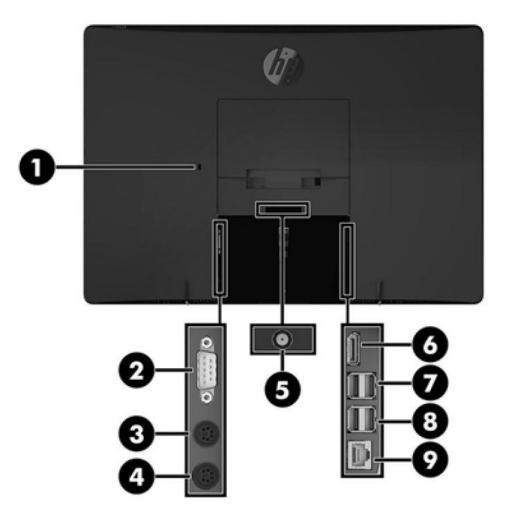


- 4. Headset jack
- 5. Media card reader
- 6. Optical disc drive
- 7. Optical disc drive eject button



Overview

HP ProOne 600 G3 21.5-inch All-in-One Business PC



REAR/PORTS (BEHIND SECURITY COVER)

6.

- 1. Security cable slot
- 2. Serial port (optional)
- 3. PS/2 keyboard connector (optional)
- 4. PS/2 mouse connector (optional)
- 5. Power connector

- 7. (2) USB 3.1 Gen 1 charging ports (5 Gbit/s data
- speed)8. (2) USB 2.0 Type-A ports with Wake from S4/S5 feature

Dual-Mode DisplayPort[™] 1.2 (DP++) connector

9. RJ-45 (network) jack

- Not Shown
- Slots (1) internal M.2 PCIe x1 connector for optional wireless NIC (1) internal M.2 PCIe x4 connector for optional Turbo Drive SSD
- Bays (1) 2.5" internal storage drive bay
- VESA Support for VESA 100 mounting system on bottom of PC chassis*



Overview

*Mounting hardware sold separately (see Accessories section).



Overview

AT A GLANCE

- Choice of four form factors: Desktop Mini, Small Form Factor, Microtower and All-in-One Non-Touch only
- New commercial design on Desktop Mini, Small Form Factor, Microtower
- HP developed- and engineered UEFI BIOS supporting security, manageability and software image stability
- Intel[®] Q270 chipset supporting both Intel[®] 7 Generation and Intel[®] 6th generation Core[™] processors, featuring integrated Intel[®] HD Graphics and optional Intel[®] vPro[™] Technology (vPro is optional and requires factory configuration, available with Core i5 and Core i7 processors only)
- Processor support up to 65W (MT/SFF/AiO), 35W (DM)
- Support for Windows 10 to Windows 7 Downgrade with Intel[®] 6th Generation processors
- Intel[®] Ethernet Connection I219LM GbE LOM integrated network connection
- DDR4 Synchronous Dynamic Random Access Memory (SDRAM)
- Support for up to three monitors (on MT/SFF/DM form factors) via two standard DisplayPort[™] 1.2connectors and an optional third video port connector which provides the following choices: HDMI, VGA, DisplayPort[™] 1.2, or USB Type-C[™] with DisplayPort[™] 1.2 (see Ports section or pages 1-8 for port availability by platform).
- Configurable 3rd rear I/O video port (HDMI, DisplayPort™ 1.2, VGA, Type-C with DisplayPort™ 1.2) (except AiO) NOTE: Multiple data drives setup in a RAID array is optional and requires product to be configured with vPro at purchase
- HP BIOSphere Gen3
- HP Manageability Integration Kit
- HP WorkWise
- Standard and high efficiency energy saving power supply options (Standard AiO power supply is high efficiency, energy saving)
- ENERGY STAR[®] certified. EPEAT[®] Gold registered where applicable/supported. Registration may vary by country. See www.epeat.net for registration status by country.
- CCC, CECP & SEPA Certified
- Optimized for Skype for Business (AiO only)
- TCO AiO and TCO Edge (AiO only)
- PC chassis and all internal components and modules are manufactured with low halogen content³
- Arsenic-free
- Dust filter available for Desktop Mini, Small Form Factor, Microtower
- Protected by HP Services, including limited warranties up to 3-3-3 (terms and conditions vary by country; certain restrictions and exclusions apply); Care Packs available with up to 5 years Next Business Day Onsite Hardware Support
- Lengthy purchase lifecycles and image stability

NOTE: See important legal disclosures for all listed specs in their respective features sections.

- 1. Multi-Core is designed to improve performance of certain software products. Not all customers or software applications will ecessarily benefit from use of this technology. Performance and clock frequency will vary depending on application workload and your hardware and software configurations. Intel's numbering is not a measurement of higher performance.
- 2. DisplayPort[™] multi-stream monitors 'daisy-chained' together.
- 3. External power supplies, power cords, cables and peripherals are not low halogen. Service parts obtained after purchase may not be low halogen.



OPERATING SYSTEMS

Preinstalled

Windows 10 Pro 64¹ Windows 10 Pro 64 (National Academic License)³ Windows 10 Home 64¹ Windows 10 Home Single Language 64¹ Windows 7 Professional 64 (available through downgrade rights from Windows 10 Pro)^{2, 4} Windows 7 Professional 32 (available through downgrade rights from Windows 10 Pro)^{2, 4}

Pre-installed (other) FreeDOS 2.0

NeoKylin Linux® 64

Web-supported only Windows 10 Enterprise 64¹ Windows 7 Enterprise 64⁴

1. Not all features are available in all editions or versions of Windows. Systems may require upgraded and/or separately purchased hardware, drivers, software or BIOS update to take full advantage of Windows functionality. Windows 10 is automatically updated, which is always enabled. ISP fees may apply and additional requirements may apply over time for updates. See http://www.windows.com.

2. This system is preinstalled with Windows 7 Pro software and also comes with a license and media for Windows 10 Pro software. You may only use one version of the Windows software at a time. Switching between versions will require you to uninstall one version and install the other version. You must back up all data (files, photos, etc.) before uninstalling and installing operating systems to avoid loss of your data.

3. Some devices for academic use will automatically be updated to Windows 10 Pro Education with the Windows 10 Anniversary Update. Features vary; see https://aka.ms/ProEducation for Windows 10 Pro Education feature information.

4. Only available with 6th generation (Intel) processors.

CHIPSET

Intel® Q270

PROCESSORS*, **

*NOTE: In accordance with Microsoft's support policy, HP does not support the Windows® 8 or Windows 7 operating system on products configured with Intel and AMD 7th generation and forward processors or provide any Windows® 8 or Windows 7 drivers on http://www.support.hp.com

**Note: Multi-Core is designed to improve performance of certain software products. Not all customers or software applications will necessarily benefit from use of this technology. Performance and clock frequency will vary depending on application workload and your hardware and software configurations. Intel's numbering is not a measurement of higher performance.

Intel® 7th Generation Core™ i7 Processors	DM	<u>SFF</u>	<u>MT</u>	<u>Ai0</u>
Intel [®] Core™ i7-7700 Processor		X	Х	Х
65W				
Up to 4.2 GHz Max. Turbo Frequency (3.6 GHz base frequency)				
8 MB cache, 4 cores, 8 threads				
Intel [®] HD Graphics 630				
Supports DDR4 memory up to 2400 MT/s data rate				
Supports Intel® vPro™ Technology and Intel® Stable Image				
Platform Program (SIPP)				



Intel [®] Core™ i7-7700T Processor	Х		
35W			
Up to 3.8 GHz Max. Turbo Frequency (2.9 GHz base frequency)			
8 MB cache, 4 cores, 8 threads			
Intel® HD Graphics 630			
Supports DDR4 memory up to 2400 MT/s data rate			
Supports Intel® vPro™ Technology and Intel® Stable Image			
Platform Program (SIPP)			

Intel® 7th Generation Core™ i5 Processors	<u>DM</u>	<u>SFF</u>	<u>MT</u>	<u>Ai0</u>
<u>Intel® Core™ i5-7500 Processor</u>		Х	Х	X
65W				
Up to 3.8 GHz Max. Turbo Frequency (3.4 GHz base frequency)				
6 MB cache, 4 cores, 4 threads				
Intel® HD Graphics 630				
Supports DDR4 memory up to 2500 MT/s data rate				
Supports Intel [®] vPro [™] Technology and Intel [®] Stable Image				
Platform Program (SIPP)				
Intel [®] Core™ i5-7500T Processor	Х			
35W				
Up to 3.3 GHz Max. Turbo Frequency (2.7 GHz base frequency)				
6 MB cache, 4 cores, 4 threads				
Intel [®] HD Graphics 630				
Supports DDR4 memory up to 2400 MT/s data rate				
Supports Intel® vPro TM Technology and Intel® Stable Image				
Platform Program (SIPP)				
Intel [®] Core™ i5-7600 Processor		Х	х	X
65W				
Up to 4.1 GHz Max. Turbo Frequency (3.5 GHz base frequency)				
6 MB cache, 4 cores, 4 threads				
Intel® HD Graphics 630 Supports DDR4 memory up to 2400 MT/s data rate				
Supports Intel® vPro [™] Technology and Intel® Stable Image				
Platform Program (SIPP)				
<u>Intel® Core™ i5-7600T Processor</u> 35W	х			
Up to 3.7 GHz Max. Turbo Frequency (2.8 GHz base frequency) 6 MB cache, 4 cores, 4 threads				
Intel® HD Graphics 630				
Supports DDR4 memory up to 2400 MT/s data rate				
Supports Intel [®] vPro TM Technology and Intel [®] Stable Image				
Platform Program (SIPP)				
r acronin rogram (JIFF)				

Intel® 7th Generation Core™ i3 Processors	DM	<u>SFF</u>	<u>MT</u>	<u>Ai0</u>
Intel [®] Core™ i3-7100 Processor		Х	Х	X
51W				
3.9 GHz base frequency				
3 MB cache, 2 cores, 4 threads				
Intel® HD Graphics 630				
Supports DDR4 memory up to 2400 MT/s data rate				
Intel [®] Core™ i3-7100T Processor	Х			
35W				
3.4 GHz base frequency				



3 MB cache, 2 cores, 4 threads Intel® HD Graphics 630 Supports DDR4 memory up to 2400 MT/s data rate				
Intel® Core™ i3-7300 Processor 51W 4.0 GHz base frequency 4 MB cache, 2 cores, 4 threads Intel® HD Graphics 630 Supports DDR4 memory up to 2400 MT/s data rate		X	X	X
<u>Intel® Core™ i3-7300T Processor</u> 35W 3.5 GHz base frequency 4 MB cache, 2 cores, 4 threads Intel® HD Graphics 630 Supports DDR4 memory up to 2400 MT/s data rate	X			
Intel® Core™ i3-7320 Processor 51W 4.1GHz base frequency 4 MB cache, 2 cores, 4 threads Intel® HD Graphics 630 Supports DDR4 memory up to 2400 MT/s data rate		X	X	X

Intel [®] 7th Generation Pentium [®] Processors	<u>DM</u>	<u>SFF</u>	<u>MT</u>	<u>AiO</u>
Intel [®] Pentium [®] G4560 Processor		X	X	X
54W				
3.5 GHz Base Frequency				
3 MB cache, 2 cores, 4 threads				
Intel [®] HD Graphics 610				
Supports DDR4 memory up to 2400 MT/s data rate				
Intel [®] Pentium [®] G4560T Processor	X			
35W				
2.9 GHz Base Frequency				
3 MB cache, 2 cores, 4 threads				
Intel [®] HD Graphics 610				
Supports DDR4 memory up to 2400 MT/s data rate				
Intel [®] Pentium [®] G4600 Processor		X	X	X
51W				
3.6 GHz Base Frequency				
3 MB cache, 2 cores, 4 threads				
Intel [®] HD Graphics 610				
Supports DDR4 memory up to 2400 MT/s data rate				
Intel [®] Pentium [®] G4600T Processor	X			
35W				
3.0 GHz Base Frequency				
3 MB cache, 2 cores, 4 threads				
Intel® HD Graphics 610				
Supports DDR4 memory up to 2400 MT/s data rate				
Intel [®] Pentium [®] G4620 Processor		X	X	X
51W				
3.7 GHz Base Frequency				
3 MB cache, 2 cores, 4 threads				
Intel [®] HD Graphics 610				
Supports DDR4 memory up to 2400 MT/s data rate				



Intel [®] 7th Generation Celeron [®] Processors	DM	<u>SFF</u>	<u>MT</u>	<u>Ai0</u>
Intel [®] Celeron [®] G3930 Processor		Х	Х	Х
51W				
2.9 GHz Base Frequency				
2 MB cache, 2 cores, 2 threads				
Intel [®] HD Graphics 610				
Supports DDR4 memory up to 2133 MT/s data rate				
Intel [®] Celeron [®] G3930T Processor	x			
35W	A			
2.7 GHz Base Frequency				
2 MB cache, 2 cores, 2 threads				
Intel [®] HD Graphics 610				
Supports DDR4 memory up to 2133 MT/s data rate				
Intel [®] Celeron [®] G3950 Processor		X	X	X
51W				
3.0 GHz Base Frequency				
2 MB cache, 2 cores, 2 threads				
Intel [®] HD Graphics 610				
Supports DDR4 memory up to 2133 MT/s data rate				
Intel® 6th Generation Core™ i7 Processors	DM	<u>SFF</u>	<u>MT</u>	<u>Ai0</u>
Intel [®] Core™ i7-6700 Processor		X	X	X
65W				
Up to 4.0 GHz Max. Turbo Frequency (3.4 GHz base frequency)				
8 MB cache, 4 cores, 8 threads				
Intel [®] HD Graphics 530				
Supports DDR4 memory up to 2133 MT/s data rate				
Supports Intel® vPro [™] Technology and Intel® Stable Image				
Platform Program (SIPP)				
Intel [®] Core™ i7-6700T Processor	X			
35W				
Up to 3.6 GHz Max. Turbo Frequency (2.8 GHz base frequency)				
8 MB cache, 4 cores, 8 threads				
Intel [®] HD Graphics 530				
Supports DDR4 memory up to 2133 MT/s data rate				
Supports Intel [®] vPro [™] Technology and Intel [®] Stable Image				
Platform Program (SIPP)				
Intel® 6th Generation Core™ i5 Processors	<u>DM</u>	<u>SFF</u>	<u>MT</u>	<u>Ai0</u>
Intel® Core™ i5-6500 Processor		X	Х	Х
65W				
Up to 3.6 GHz Max. Turbo Frequency (3.2 GHz base frequency)				
6 MB cache, 4 cores, 4 threads				
Intel® HD Graphics 530				
Supports DDR4 memory up to 2133 MT/s data rate				
Supports Intel® vPro™ Technology and Intel® Stable Image				
Platform Program (SIPP)				
Intel [®] Core™ i5-6600T Processor	Х	1		
35W				
Up to 3.5 GHz Max. Turbo Frequency (2.7 GHz base frequency)				
6 MB cache, 4 cores, 4 threads				
Intel® HD Graphics 530				
Supports DDR4 memory up to 2133 MT/s data rate				
אין איז		1	1	



Supports Intel [®] vPro [™] Technology and Intel [®] Stable Image				
Platform Program (SIPP)				
Intel [®] Core™ i5-6600 Processor		Х	х	Х
Up to 3.9 GHz Max. Turbo Frequency (3.3 GHz base frequency)				
6 MB cache, 4 cores, 4 threads				
Intel [®] HD Graphics 530				
Supports DDR4 memory up to 2133 MT/s data rate Supports Intel® vPro™ Technology and Intel® Stable Image				
Platform Program (SIPP)				
	х			
Intel [®] Core™ i5-6500T Processor 35W	X			
Up to 3.1 GHz Max. Turbo Frequency (2.5 GHz base frequency)				
6 MB cache, 4 cores, 4 threads				
Intel® HD Graphics 530				
Supports DDR4 memory up to 2133 MT/s data rate				
Supports Intel® vPro™ Technology and Intel® Stable Image				
Platform Program (SIPP)				
Intel® 6th Generation Core™ i3 Processors	DM	<u>SFF</u>	<u>MT</u>	<u>Ai0</u>
Intel [®] Core™ i3-6100 Processor		Х	Х	Х
51W				
3.7 GHz base frequency				
3 MB cache, 2 cores, 4 threads				
Intel® HD Graphics 530				
Supports DDR4 memory up to 2133 MT/s data rate				
Intel® Core™ i3-6100T Processor	х			
35W				
3.2 GHz base frequency				
3 MB cache, 2 cores, 4 threads				
Intel® HD Graphics 530				
Supports DDR4 memory up to 2133 MT/s data rate				
Intel® 6th Generation Pentium® Processors	DM	SFF	<u>MT</u>	AiO
Intel® Pentium ® G4400 Processor		<u></u>	<u>x</u>	X
54W			ň	A
3.3 GHz Base Frequency				
3 MB cache, 2 cores, 2 threads				
Intel [®] HD Graphics 510				
Supports DDR4 memory up to 2133 MT/s data rate				
		1	I	AiO
Intel [®] 6th Generation Celeron [®] Processors	DM	<u>SFF</u>	<u>MT</u>	
Intel [®] Celeron [®] G3900 Processor				Х
51W				
2.8 GHz Base Frequency				
2 MB cache, 2 cores, 2 threads				
Intel® HD Graphics 510				



Supports DDR4 memory up to 2133 MT/s data rate

MEMORY*

Form Factor	Туре	Maximum	Number of Slots
Desktop Mini	DDR4-2400 (Transfer rates up to 2400 MT/s)	32 GB	2 SODIMM
Small Form Factor	DDR4-2400 (Transfer rates up to 2400 MT/s)	64 GB	4 DIMM
Microtower	DDR4-2400 (Transfer rates up to 2400 MT/s)	64 GB	4 DIMM
All-in-One	DDR4-2400 (Transfer rates up to 2400 MT/s)	32 GB	2 SODIMM

Memory modules available. Memory options vary by platform. All slots are customer accessible / upgradeable.

- 2,048 MB (2048 MB x 1) (AMO only)
- 4,096 MB (4096 MB x 1)
- 8,192 MB (8192 MB x 1)
- 16,384 MB (16,384 MB x 1)

* Full availability of 4 GB or more of memory requires a 64-bit operating system. With Windows 32-bit operating systems, the amount of usable memory is dependent upon your configuration, so that above 3 GB all memory may not be available due to system resource requirements.

Memory modules support data transfer rates up to 2400 MT/s; actual data rate is determined by the system's configured processor. See processor specifications for supported memory data rate.

STORAGE*

2.5 inch 7.2k RPM Hard Disk Drives	DM	<u>SFF</u>	<u>MT</u>	<u>Ai0</u>
1TB SATA	Х	Х	Х	Х
500GB SATA	Х	Х	Х	Х
3.5" SATA 7.2k RPM Hard Disk Drives	DM	<u>SFF</u>	<u>MT</u>	<u>Ai0</u>
500GB 7200RPM 3.5in		Х	Х	
1TB 7200RPM 3.5in		Х	Х	
2TB 7200RPM 3.5in		Х	Х	
2.5 inch Solid State Hybrid Drives (SSHD) 1TB 5400RPM 2.5in 8GB Hybrid	DM X	<u>SFF</u> X	<u>MT</u> X	AiO X
500GB 5400RPM 2.5in 8GB Hybrid	Х	X	X	X
3.5 inch Solid State Hybrid Drives (SSHD)	DM	SFF	<u>MT</u>	<u>Ai0</u>
1TB 7200RPM 3.5in SSHD (SSHD)		Х	Х	
2.5 inch Self-encrypting Drives (SED HDD)	DM	<u>SFF</u>	MT	<u>Ai0</u>
500GB 5400RPM 2.5in Federal Information Processing Standard (FIPS) SED	Х	X	Х	Х
500GB 7200RPM 2.5in SED 0PAL2	Х	Х	Х	Х



2.5 inch Self-encrypting Drives (SED SSD)	DM	<u>SFF</u>	<u>MT</u>	<u>Ai0</u>
256GB TLC SED SSD Opal 2 Drive	Х	Х	Х	X
512GB TLC SED SSD Opal 2 Drive	Х	Х	Х	X
256GB TLC SED SSD 2.5in Federal Information Processing Standard (FIPS) SED	X	X	X	X
512GB TLC SED SSD 2.5in Federal Information Processing Standard (FIPS) SED	X	Х	Х	X

PCIe NMVe SSD Drives	DM	<u>SFF</u>	<u>MT</u>	<u>Ai0</u>
HP 256GB Turbo Drive G2 PCIe TLC SSD Drive	Х	Х	Х	
HP 512GB Turbo Drive G2 PCIe TLC SSD Drive	Х	Х	Х	
HP 1TB Turbo Drive G2 PCIe TLC SSD Drive	Х	Х	Х	
HP 256GB PCIe NVMe SSD Drive				X
HP 512GB PCIe NVMe SSD Drive				X
HP 256GB PCIe NVMe TLC SSD Drive				X
HP 512GB PCIe NVMe TLC SSD Drive				X
HP 1TB PCIe NVMe TLC SSD Drive				Х

2.5 SATA SSD Drives	DM	<u>SFF</u>	<u>MT</u>	<u>Ai0</u>
HP SATA 128GB SSD Drive	Х	Х	Х	
HP SATA 256GB SSD Drive	Х	Х	Х	
HP SATA 256GB TLC SSD Drive				X
HP SATA 512GB TLC SSD Drive				X

*For storage drives, GB = 1 billion bytes, TB = 1 trillion bytes. Actual formatted capacity is less. Up to 30GB of system disk is reserved for system recovery software.

Optical Disc Drives

tical Disc Drives	DM	<u>SFF</u>	<u>MT</u>	<u>Ai0</u>
HP 9.5mm G3 800/600 Tower DVD-Writer*			Х	
HP 9.5mm G3 800/600 Tower DVD-ROM			Х	
HP 9.5mm G3 800/600/400 SFF G4 400 Microtower DVD-Writer*		Х		
HP 9.5mm G3 800/600/400 SFF G4 400 Microtower DVD-ROM		Х		
HP 9.5mm ProOne AIO 600 G3 Ultra slim DVD-Writer Drive				Х
HP 9.5mm ProOne AIO 600 G3 Ultra slim DVD-ROM Drive				Х

*HD-DVD discs cannot be played on this drive. No support for DVD-RAM. Actual speeds may vary. Don't copy copyright-protected materials. Double Layer discs can store more data than single layer discs. Discs burned with this drive may not be compatible with many existing single-layer DVD drives and players.

Remova	ble	<u>DM</u>	<u>SFF</u>	<u>MT</u>	<u>Ai0</u>
HPS	9.5mm Slim Removable SATA 500GB		Х	Х	Х
HP 3	3.5" Removable SATA HDD Frame/Carrier			Х	



Media Card Reader (optional)*	DM	<u>SFF</u>	<u>MT</u>	<u>Ai0</u>
SD4 with 5-in-1 Interface from SD option to PCA is USB (Supports SD, SDXC, SDHC, UHS-I, UHS-II)		X	Х	
SD3 with 4-in-1 Interface from SD option to PCie (Supports SD, SDXC, SDHC, UHS-I)				X

*Card sold separately

GRAPHICS

System Integrated Graphics

ystem Integrated Graphics	<u>DM</u>	<u>SFF</u>	<u>MT</u>	<u>Ai0</u>
Intel [®] HD Graphics 530 (integrated on 6 th gen Core i7/i5/i3 processors)	Х	Х	Х	Х
Intel® HD Graphics 630 (integrated on 7 th gen Core i7/i5/i3 processors and Pentium G4620, 4600, 4600T)	Х	X	Х	Х
Intel® HD Graphics 610 (integrated on Pentium G4560, G4560T, Celeron G3950, G3930, G3930T)	Х	X	Х	Х

Optional Discrete Graphics Solutions

(optional and RX 460 devices and GT 730 1GB HDMI card, they	must			
be configured at purchase)	<u>DM</u>	<u>SFF</u>	<u>MT</u>	<u>Ai0</u>
AMD Radeon™ R7 430 2GB LP 2DP PCIe x16 GF card		Х	Х	
AMD Radeon™ R7 450 4GB FH PCIe x16*			Х	
AMD Radeon™ RX 460 2GB FH PCIe x16*			Х	
NVIDIA [®] GeForce [®] GT 730 1GB PCIe x8 HDMI		Х	Х	
NVIDIA [®] GeForce [®] GT 730 2GB PCIe x8 DP		Х	Х	
*Requires 250W chassis				
2 nd Graphics Cards	DM	<u>SFF</u>	<u>MT</u>	<u>Ai0</u>
AMD Radeon™ R7 430 2GB LP 2DP PCIe x16 GF card 2 ^{nd**}			Х	
AMD Radeon™ R7 450 4GB FH PCIe x16 G5 2 ^{nd**}			Х	
NVIDIA [®] GeForce [®] GT 730 1GB PCIe x8 HDMI 2 ^{nd***}			Х	
NVIDIA [®] GeForce [®] GT 730 2GB PCIe x8 DP 2 nd ****			Х	

**Available only with AMD Radeon™ R7 450.

***Available only with NVIDIA® GeForce® GT730 1GB.

****Available only with NVIDIA® GeForce® GT730 2GB.

Display (All-in-One models only)

21.5" diagonal IPS widescreen WLED backlit anti-glare LCD display Orientation designed to operate in portrait or landscape mode (Additional stand or mount needed for AiO to be used in portrait mode.) Non-touch

Display Panel

Type Viewable image area (mm) **IPS WLED Backlit LCD** 476.064 x 267.786



Screen opening (mm)	478.06 x 269.79
Native Resolution (HxV)	1920 x 1080
Aspect ratio	16:9
Pixel pitch (HxV)(mm)	0.247 x 0.247
Contrast ratio (typical)	1000:1
Brightness (typical)	Non-Touch 250nits (cd/m2)
Viewing angle (typical) (HxV)	178°x 178°
Backlight lamp life (to half brightness)	30,000 hours minimum
Color support	Over 16 million colors
Color gamut (typical)	72%
Anti-glare	Yes
Default color temperature	Warm (6500K)
Response Time	14 ms

NOTE: All performance specifications represent the typical specifications provided by HP's component manufacturers; actual performance may vary either higher or lower.

Easel Stand	Tilt Angle	-5° (+/-3°) to +70° (+/-3°)
Adjustable Height Stand:	Height - vertical/landscape adjustment:	126.55 mm (±3 mm)
	Tilt Angle - Landscape	-5° to +20° (+/-3°)
	Title Angle – Low Position	-5° to +20° (+/-3°)
	Rotation(swivel)	None

WEBCAM & MIC (All-in-One models only)

Optional integrated 1 MP webcam & microphone; maximum resolution of 1280 x 720; up to 30 frames/sec Optional integrated 2 MP webcam & microphone; maximum resolution of 1920 x 1080; up to 30 frames/sec

AUDIO/MULTIMEDIA

	DM	<u>SFF</u>	<u>MT</u>	<u>Ai0</u>
Conexant CX20632 Audio Codec	Х	Х	Х	
Conexant CX5001 Codec				Х
Headset* front connector (3.5mm)	Х	Х	Х	
Headphone front connector (3.5mm)	Х			
Line-out rear connector* (3.5mm)		Х	Х	
Line-in rear connector* (3.5mm)		Х	Х	
Headset side port (3.5mm)				Х
Multi-streaming capable*	Х	Х	Х	



Internal speaker (standard)	Х	Х	Х	
High performance integrated stereo speakers				Х

* The DM, SFF, MT front headset connector supports CTIA style headsets. The AIO front headset connector supports both CTIA and OMTP style headsets. Headset connectors are retaskable to function as a Line-In, Microphone-In, Line-out or Headphone-out port. Rear audio input ports are re-taskable as a Line-in or Microphone-in port. External speakers must be powered externally. Multi-streaming can be enabled in the audio control panel to allow independent audio streams to be sent to/from the front and rear jacks. This allows for different audio applications to use separate audio ports on the system. For example, the front jacks could be used with a headset for a communications application while the rear jacks are being used with external speakers and a multimedia application.

NETWORKING/COMMUNICATIONS*

Ethernet (RJ-45) Integrated	<u>DM</u>	<u>SFF</u>	<u>MT</u>	<u>Ai0</u>
Intel [®] I219LM Gigabit Network Connection LOM (standard	Х	Х	Х	Х
Ethernet (RJ-45) Optional	<u>DM</u>	<u>SFF</u>	<u>MT</u>	<u>Ai0</u>
Intel® Ethernet I210-T1 PCIe x1 Gb Network Interface Card (optional)	1	v	v	

Wireless LAN (optional and all except for 7265 for SFF/MT must be bought at purchase)	<u>DM</u>	<u>SFF</u>	<u>MT</u>	<u>Ai0</u>
Intel® 8265 802.11AC 2x2 Wi-Fi +Bluetooth® M.2 Combo Card vPro™ (802.11AC Wave 2 supported)	Х	Х	Х	х
Intel® 8265 802.11AC 2x2 Wi-Fi +Bluetooth® M.2 Combo Card non-vPro™ (802.11AC Wave 2 supported)	Х	Х	Х	х
Intel® 7265 802.11AC 2x2 Wi-Fi +Bluetooth [®] M.2 Combo Card non-vPro™	Х	Х	Х	Х
Intel® 7260 802.11 a,b,g,n 2x2 M.2 Bluetooth® Disabled NIC**	Х			
Intel® 3168 802.11AC 2x2 Wi-Fi +Bluetooth [®] M.2 Combo Card non-vPro™	Х	Х	Х	Х

* Wireless access point and Internet service required and not included. Availability of public wireless access points limited.

**Wake on Lan feature is not available.

SLOTS

	DM	<u>SFF</u>	<u>MT</u>	AiO
Turbo Drive (M.2 PCIe)	1 ea. M.2 PCle x1-2230 (for WLAN) 1 ea. M.2 PCle x4-	1 ea. M.2 PCIe x1- 2230 (for WLAN) 1 ea. M.2 PCIe x4-	(for WLAN)	1 ea. M.2 PCle x1-2230 (for WLAN) 1 ea. M.2 PCle x4- 2280/2230 combo (for
	2280/2230 (for storage)	2280 (for storage)		storage)
PCI Express x1 (v3.0)	N/A	N/A	2 ea.* (1 optional)) 4.2" full height 6.6" length 10W max. power	N/A
PCI Express x 4 (v3.0)	N/A	1 ea. 2.5" low profile 6.6" length 35W max. power	N/A	N/A



PCI Express x16 (v3.0) (wired as a x4)	N/A	N/A	1 ea. 2.5" low profile 6.6" length 35W max. power	N/A
PCI Express x16 (v3.0)	N/A	1 ea. 2.5" low profile 6.6" length 35W max. power	1 ea. 4.2" full height 6.6" length 75W max. power	N/A
Optional PCI	N/A	N/A	1 ea. 4.2" full height 6.6" length	N/A

*Models configured with optional PCI slot with 1 PCI Express x1(v3.0) instead of 2. NOTE: Maximum total of 4 PCI slots supported on MT.

PORTS

	DM	<u>SFF</u>	<u>MT</u>	<u>Ai0</u>
USB 2.0	N/A		2 (front) including 1 fast charging; 2 (rear)	2 (rear)
USB 3.1 Gen1	2 (front) including 1 fast charging; 4 (rear)	2 (front); 4 (rear)	2 (front); 4 (rear)	2 (side) including 1 fast charging, 2 (rear)
USB Type-C™3.1 Gen1 port	1 (front); 1 (optional) (rear)		1 (front); 1 (optional) (rear)	N/A
Video	multi-stream 1 port (choice of DisplayPort™ 1.2, HDMI, VGA or USB-C™) (USB-C™ option has alt	1 Optional port (DisplayPort™ 1.2, HDMI, VGA or USB-C™) (USB-C™ option has alt mode DisplayPort™ 1.2	multi-stream 1 Optional port (DisplayPort™ 1.2, HDMI, VGA or USB-C™) (USB-C™ option has alt	1 DisplayPort™ 1.2 with multi-stream
Audio	Front: 1 Headset and Headphone		Front: 1 Headset Rear: 1 Audio-out 1 Audio-in	Side: 1 Headset
Network Interface	RJ-45	RJ-45	RJ-45	RJ-45
Serial (RS-232)	1 (optional)*	1 (optional)	1 (optional)	N/A
Serial (RS-232) and (2) PS/2 combination*	N/A	1 (optional) (rear)	1 (optional) (rear)	N/A
Serial (RS-232), PS/2, and Hood sensor combination	N/A	N/A	N/A	1 (optional)(rear)

*This card comes with a Serial Port and 2 PS/2 ports (3 ports total)

I/O Ports — Internal ports

	DM	<u>SFF</u>	TWR	<u>Ai0</u>
DM SATA storage connector	1	N/A	N/A	N/A
AiO SATA storage connector	N/A	N/A	N/A	2



Internal SATA storage connector(s)	N/A	2	4	N/A
---------------------------------------	-----	---	---	-----

BAYS

	<u>DM</u>	<u>SFF</u>	<u>MT</u>	<u>Ai0</u>
5.25" Half Height **	N/A	N/A	1 ea.	N/A
9mm Slim ODD	N/A	1 ea.	1 ea.	1 ea.
Secure Digital (SD) 4 Reader	N/A	1 ea.	1 ea.	N/A
Secure Digital (SD) 3 Reader	N/A	N/A	N/A	1 ea.
2.5" internal storage drive	1 ea.	1 ea.*	2 ea.	1 ea.
3.5" internal storage drive	N/A	1 ea.*	1 ea.	N/A

*SFF can be configured with either (1) 3.5" or (1) 2.5" internal storage drive (2.5 inch drive needs adapter)

**The HP G2 5.25 ODD is also compatible with the G3 MT Chassis



KEYBOARDS AND POINTING DEVICES (optional)

Keyboards	DM	<u>SFF</u>	<u>MT</u>	<u>Ai0</u>
HP Conferencing Keyboard	Х	Х	Х	Х
HP USB PS/2 Washable Keyboard*	Х	Х	Х	Х
HP USB Business Slim CCID SmartCard Keyboard	Х	Х	Х	Х
HP USB Business Slim Keyboard	Х	Х	Х	Х
HP PS/2 Business Slim Keyboard*		Х	Х	Х
HP USB Business Slim Keyboard (China only)	Х	Х	Х	Х
HP USB Business Slim Grey Keyboard	Х	Х	Х	Х
Mice	DM	<u>SFF</u>	<u>MT</u>	<u>Ai0</u>
HP PS/2 Mouse*		Х	Х	Х
HP USB 1000dpi Laser Mouse	Х	Х	Х	Х
HP Grey V2 Mouse	Х	Х	X.	Х
HP USB Mouse	Х	Х	Х	Х
HP USB PS/2 Washable Mouse*	Х	Х	Х	Х
HP USB Mouse (China only)	Х	Х	Х	Х
HP USB Hardened Mouse	Х	Х	Х	Х
Combo	DM	<u>SFF</u>	<u>MT</u>	<u>Ai0</u>
HP Wireless Business Slim Keyboard and Mouse	Х	Х	Х	Х
HP USB Keyboard and Mouse (China only)	Х	Х	Х	Х
Other	DM	<u>SFF</u>	<u>MT</u>	<u>Ai0</u>
HP Mouse Pad	Х	Х	Х	Х
to the set UD laterase I Control / DC / 2 Dents is we evided to ever out this device				

*Optional HP Internal Serial/PS/2 Ports is required to support this device.

ADAPTERS AND CABLES (optional)

	DM	<u>SFF</u>	<u>MT</u>	<u>Ai0</u>
HP DisplayPort™ 1.2 Cable	Х	Х	Х	Х
HP DisplayPort™ 1.2 to DVI-D Adapter	Х	Х	Х	Х
HP DisplayPort™ 1.2 to HDMI 4K Adapter	Х	Х	Х	Х
HP DisplayPort™ 1.2 to VGA Adapter	Х	Х	Х	Х
HP DVI Cable	Х	Х	Х	Х
HP 700mm DisplayPort™ 1.2 Cable Kit	Х			
HP USB to Serial Port Adapter	Х			Х

I/O Devices

Optional Ports (only one can be chosen) must be configured at purchase except for PCIe x1 cards.

	<u>DM</u>	<u>SFF</u>	<u>MT</u>	<u>Ai0</u>
HP DisplayPort™ 1.2 Port	Х	Х	Х	
HP USB Type-C™ 1.2 Port	Х	Х	Х	
HP HDMI Port	Х	Х	Х	
HP VGA Port	Х	Х	Х	



HP Internal Serial Port	Χ*	Х*	
HP Internal Serial/PS/2 Ports	Х*	Χ*	
HP Serial / PS/2 / Hood Sensor Module			Х
HP PCIe x1 Parallel Port Card	Х	Х	
HP PCIe x1 SuperSpeed USB 3.1 Gen 2 Type-C Card	Х	Х	

DUST FILTERS

	<u>DM</u>	<u>SFF</u>	<u>MT</u>	<u>Ai0</u>
HP ProDesk 600 G3 Microtower Dust Filter			Х	
HP ProDesk 600/400 G3 SFF Dust Filter		Х		
HP G3 Mini Dust Filter	Х			

* Internal Serial Port and HP Internal Serial/PS/2 Ports can both be selected for MT and SFF

DESKTOP MINI ACCESSORIES (optional)

	<u>DM</u>	<u>SFF</u>	<u>MT</u>	<u>AiO</u>
HP Desktop Mini DVD-Writer ODD Expansion Module	Х			
HP Desktop Mini 500GB HDD/ I/O Expansion Module	Х			
HP Desktop Mini I/O Expansion Module	Х			
HP Desktop Mini Security/Dual VESA Sleeve	Х			
HP DM VESA Power Supply Holder	Х			
HP DM VESA Quick Deploy Adhesive	Х			
HP Desktop Mini Vertical Chassis Stand	Х			
HP Desktop Mini Port Cover Kit	Х			
HP Quick Release Bracket	Х			
HP DM Antenna/Wiring WLAN Kit	Х			
HP PC Mounting Bracket for Monitors	Х			

AIO STANDS (optional)

	DM	<u>SFF</u>	<u>MT</u>	<u>Ai0</u>
HP 600 G3 AIO no stand (Ships with cosmetic VESA cover)				Х
HP 600 G3 AIO Adjustable Height Stand				Х
HP 600 G3 AIO Easel Stand				Х

SOFTWARE COMPONENTS AND APPLICATIONS WITH WINDOWS

BIOS

HP BIOSphere Gen3¹ HP DriveLock | HP Automatic DriveLock BIOS Update via Network Master Boot Record Security Power On Authentication Secure Erase² Absolute Persistence Module³ Pre-boot Authentication



HP LAN-WLAN Protection HP Wireless Wakeup

Multi Media

CyberLink Power Media Player (select models only) CyberLink Power2Go (select models only)

Communication / Connectivity

Native Miracast Support⁴

HP Value Add Software

HP ePrint Driver + JetAdvantage⁵ HP Hotkey Support - CMIT HP Recovery Manager HP Recovery Disc Creator (Windows 7 only) HP Jumpstart HP Support Assistant HP Noise Cancellation Software HP Velocity HP Notifications

3rd Party

Foxit PhantomPDF Express for HP (Windows 7 only)

Microsoft Products

Buy Office Bing Search Skype⁶

Manageability

HP Driver Packs⁷ HP SoftPaq Download Manager (SDM) HP System Software Manager (SSM)⁷ HP BIOS Config Utility (BCU)⁷ HP Client Catalog⁸ HP Manageability & Integration Kit (MIK)⁷ LANDESK Management⁸

For more information on HP Client Management Solutions refer to: http://www.hp.com/go/clientmanagement

Client Security Software

HP Client Security

- HP Security Manager (including Credential Manager and Password Manager)
- HP Drive Lock
- HP Password Manager
- Absolute Persistence Module
- Power On Authentication

Microsoft Security Essentials⁹ (Windows 7 only) Microsoft Defender (Windows 10 only) HP WorkWise (requires Bluetooth[®])¹⁰

Standard

Trusted Platform Module (TPM) 2.0 (Infineon SLB9670). Common Criteria EAL4+ Certified.



QuickSpecs

Downgradeable to TPM 1.2. Convertible to FIPS 140-2 Certified mode. (TPM 2.0 is not available for Win 7 32-bit.) Restrictions apply; contact your account manager for more details.

For more information on HP Client Security Software Suite, refer to http://www.hp.com/go/clientsecurity.

1 HP BIOSphere Gen 3 requires Intel® or AMD 7th generation processors.

- 2 For the methods outlined in the National Institute of Standards and Technology Special Publication 800-88.
- 3 Absolute agent is shipped turned off, and will be activated when customers activate a purchased subscription. Subscriptions can be purchased for terms ranging multiple years. Service is limited, check with Absolute for availability outside the U.S. The Absolute Recovery Guarantee is a limited warranty. Certain conditions apply. For full details visit: http://www.absolute.com/company/legal/agreements/ computrace-agreement. Data Delete is an optional service provided by Absolute Software. If utilized, the Recovery Guarantee is null and void. In order to use the Data Delete service, customers must first sign a Pre-Authorization Agreement and either obtain a PIN or purchase one or more RSA SecurID tokens from Absolute Software.

4 Miracast is a wireless technology your PC can use to project your screen to TVs, projectors, and streaming media players that also support Miracast. You can use Miracast to share what you're doing on your PC and present a slide show. For more information:

http://windows.microsoft.com/en-us/windows-8/project-wireless-screen-miracast

5 Requires an Internet connection to HP web-enabled printer and HP ePrint account registration (for a list of eligible printers, supported

documents and image types and other HP ePrint details, see www.hp.com/go/eprintcenter). Print times and connection speeds may vary. 6 Skype is not offered in China.

6 Not preinstalled, however available for download at http://www.hp.com/go/clientmanagement.

7 HP Management Integration Kit is available for download at http://www.hp.com/go/clientmanagement.

9 Opt in and internet connection required for updates.

10 HP WorkWise smartphone app is available as a free download on the App Store and Google Play. Requires Windows 10 Build 1607 or higher).

HP BIOS

Key features of the HP BIOS include:

- Deployment and manageability HP BIOS provides several technologies that help integrate the HP Pro 600 G3 Business PC into the enterprise, such as PXE, remote configuration, remote control, and F10 Setup support for 14 languages.
- Update your BIOS via the cloud or standardize on a BIOS version hosted on Enterprise network.
- Stability HP BIOS supports the HP stable product roadmap by releasing only critical BIOS changes to the factory and advanced change notification.
- UEFI specification 2.5
- Absolute Persistence agent For tracking and tracing services, available in select countries, separate software and purchase of a subscription is required.
- Thermal and power management The HP BIOS provides and enables thermal and power management technologies so component temperatures are managed for high reliability and to assist in operating the HP Business Desktop computer in any enterprise environment.
- Acoustic performance Industry leading acoustic emissions across the range of operating conditions.
- Serviceability HP BIOS provides diagnostic and detailed service information.
- Upgrades and recovery HP BIOS provides numerous ways to upgrade HP Business Desktop computers, including BIOS updates from within Windows (HPBIOSUPDREC), HP Client Manager, and fail-safe recovery. In addition, the HP Business Desktop BIOS Utilities tool enables replicated BIOS setup throughout the Enterprise; it is available from within the BIOS software and from the support website.
- HP BIOS uses PKI signing of the BIOS for trusted BIOS upgrades and recovery.

Additional HP BIOS Features:

- Power-On password Helps prevent an unauthorized user from powering on the system.
- Administrator password Also known as the setup password, this helps prevent unauthorized changes to the system configuration. If the administrator password is not known, the BIOS version cannot be changed and changes cannot be made to BIOS settings using F10 setup or under the OS.



- Advanced Configuration and Power Interface (ACPI) Represents a significant innovation in power and configuration management, allowing operating systems and applications to manage power based on activity and usage. HP Pro models use ACPI to provide power conservation features.
- HP BIOS Protection prevents unauthorized updates or changes to the BIOS due to malware, viruses, or malicious BIOS updates. Based on NIST SP800-147 policy guidelines.

S5 Max Power Savings setting supports EU Lot6 requirement and allows the computer to power down below 0.5W in S5 (when turned off). When S5 Max Power Savings feature is enabled below features are turned off:

• Power to slots

QuickSpecs

- Wake events other than power buttons (such as Wake on LAN)
- USB charging ports

Core™ vPro™ Processors*

Intel[®] 6th & 7th Generation Core™ vPro™ Processors

All HP Pro 600 G3 Business PC models featuring this technology include processors that are part of the Intel[®] Stable Image Platform Program (SIPP) designed to ensure the stability promise inherent in the value proposition of the HP Pro 600 G3 Business PC, thus making these models the most stable, secure, and manageable platforms available to enterprises today.

Intel® Advanced Management Technology (AMT) v11** – An advanced set of remote management features and functionality which provides network administrators the latest and most effective tools to remotely discover, heal, and protect networked client systems regardless of the system's health or power state. AMT 11 includes the following advanced management functions:

- Support for configuration of Intel[®] AMT 11.0 new capabilities
- No reset after provisioning
- Support changes to BIOS table 130
- Support for Microsoft Windows Server 2012 R2
- Support for New Microsoft SQL Server Versions including Standard and Enterprise editions
- Support for Intel[®] SSD Prop 2500 Series
- Support for Intel[®] Enterprise Digital Fence
- The Platform Discovery Utility can now discover these additional Intel[®] products:
- Intel[®] SSD Pro 2500 Series; Enterprise Digital Fence
- Intel[®] Identity Protection Technology with One Time Password; Public Key Infrastructure; Multi Factor Authentication
- Intel[®] Identity Protection Technology with Intel[®] WiGig
- New Profile Editor and Profile Editor Plugin Interface
- New Required Permissions for Solutions Framework

*Some functionality of this technology, such as Intel Active management technology and Inte^{l®} Virtualization technology, requires additional 3rd party software in order to run. Availability of future "virtual appliances" applications for Intel vPro™ technology is dependent on 3rd party software providers. Compatibility with future "virtual appliances" is yet to be determined.

** Intel[®] Active Management Technology requires an Intel[®] AMT-enabled chipset, network hardware and software, as well as connection with a power source and a corporate network connection. Setup requires configuration by the purchaser and may require scripting with the management console or further integration into existing security frameworks to enable certain functionality. It may also require modifications of implementation of new business processes.

HARDWARE SECURITY

SATA 0,1 port disablement (via BIOS)



Serial, USB enable/disable (via BIOS) Solenoid Lock/Intrusion Sensor (MT only) Intrusion Sensor (Optional for SFF and AiO only) Hood Sensor for DM (integrated in the PCA, can be enabled/disabled through BIOS) Support for chassis padlocks and cable lock devices



POWER SUPPLY

	DM	<u>SFF</u>	<u>MT</u>	AiO
Standard Efficiency	65W EPS, 89% average efficiency at 115V & 230Vac	N/A	N/A	N/A
80 PLUS Bronze	N/A	180W active PFC 82/85/82% efficient at 20/50/100% load (115V)	180W active PFC 82/85/82% efficient at 20/50/100% load (115V) 250W active PFC 82/85/82% efficient at 20/50/100% load (115V)	N/A
80 PLUS Gold	N/A	N/A	N/A	160W active PFC 87/90/87% efficient at 20/50/100% load (115V) 88/91/88% efficient at 20/50/100% load (230V)
80 PLUS Platinum	N/A	20/50/100% load (115V) 91/93/90% efficient at	250W active PFC 90/92/89% efficient at 20/50/100% load (115V) 91/93/90% efficient at 20/50/100% load (230V)	N/A
Operating Voltage Range	90 – 264 VAC	90 – 264 VAC	90 – 264 VAC	90 – 264 VAC
Rated Voltage Range	100-240V AC	100-240V AC	100-240V AC	100-240V AC
Rated Line Frequency	50/60 HZ	50/60 HZ	50/60 HZ	50/60 HZ
Operating Line Frequency	47 – 63 Hz	47 – 63 Hz	47 – 63 Hz	47 – 63 Hz
Rated Input Current	N/A	N/A	N/A	N/A
Rated Input Current with Energy Efficient* Power Supply	65W/1.6A 90W/1.4A	180W/2.3A	180W/2.3A 250W Bronze/3.5A 250W Platinum/3A	2A
DC Output	+19.5V	+12.1V	+12.1V	+12.1V
Current Leakage (NFPA 99: 2102)	Less than 500 microamps of leakage current at 120 Vac with the ground wire disconnected, as	Less than 500 microamps of leakage current at 120 Vac with the ground wire disconnected, as		Less than 500 microamps of leakage current at 120 Vac with the ground wire disconnected, as



	required for Non-patient Electrical Appliances and Equipment used in a patient care facility or that contact patients in normal use. Per section 10.3.5.1.	contact patients in norma 10.3.5.1.	al use. Per section	required for Non-patient Electrical Appliances and Equipment used in a patient care facility or that contact patients in normal use. Per section 10.3.5.1.
	current at 120 Vac with the ground wire intact			Less than 100 microamps of leakage current at 120 Vac with the ground wire intact with normal polarity, as required for Non-patient Electrical Appliances and Equipment used in a patient care facility or that contact patients in normal use. Per section 10.3.5.1.
Power Supply Fan	N/A	70mm variable speed	70mm variable speed	N/A
Power cord length	6.0 ft. (1.83 m)	6.0 ft. (1.83 m)	6.0 ft. (1.83 m)	6.0 ft. (1.83 m)
External Power Adapter	Yes	N/A	N/A	N/A
Dimensions	N/A	N/A	N/A	N/A
Total Cord Length	30mm x 113.5mm x 55mm	N/A	N/A	N/A

The harmonic input current requirements must be met under the following operating conditions: Load Requirements: 50% and 100%

Input Voltage: 230Vac/50Hz.

For active power factor correction the power factor at 50% &100% loads shall be greater than 0.9 over the entire nominal input voltage range (100-127VAC and 200-240VAC).

Condition	Standard Efficiency	82/85/82%	85/88/85%	87/90/87%	90/92/89%	Input Voltage
10% of Rated Load	-	75%	81%	84%	84%	115Vac/60HZ
20% of Rated Load	-	82%	85%	87%	90%	115Vac/60HZ
50% of Rated Load	-	85%	88%	90%	92%	115Vac/60HZ
50% OF Rated Load	PF>0.9	PF>0.9	PF>0.9	PF>0.9	PF>0.95	115VaC/60HZ
100% of Rated Load	70%	82%	85%	87%	89%	115Vac/60HZ
	PF>0.9	PF>0.9	PF>0.9	PF>0.9	PF>0.9	230Vac/50HZ



WEIGHTS & DIMENSIONS

	DM	<u>SFF</u>	<u>MT</u>	<u>Ai0</u>
Chassis (W x D x H) Not including bezel	6.97 x 6.88 x 1.35 in 177 x 174.7 x 34.2 mm	3.7 10.6 x 11.7 in 95 x 270 x 296 mm	6.69 x10.79 x 13.3 in 170 x 274 x 338 mm	See table below.
System Volume	64 cu in 1.06 L	463 cu in 7.6 L	960 cu in 15.74 L	
System Weight*	2.67 lb 1.21 kg	9.98 lb 4.53 kg	15.77 lb 7.14 kg	
Max Supported Weight (desktop orientation)	N/A	77 lb 35 kg	77 lb 35 kg	
Packaging (W x D x H)	9.1 x 19.6 x 5.7 in 231.1 x 497.8 x 144.8 mm	15.71 x 9.06 x 19.65 in 399 x 230 x 499 mm	15.35 x 11.73 x 19.65 x in 390 x 298 x 499 mm	
Shipping Weight	6.1 lb 2.8 kg	16.12 lb. 7.32 kg	22.64 lb. 10.28 kg	
Packaging (with Expansion Pack, W x D x H)	10.0 x 19.6 x 7.8 in 255 x 497.8 x 198 mm			
Multi-Unit Packaging (10 units)	20.28 x 16.54 x 25 in 515 x 420 x 636 mm			
Shipping Weight	68 lbs /31 kg			
Shipping Weight (fully loaded)	11.5 lbs / 5.22 kg			
Palletization Profile	20-units per layer 4 layer max 80-units per pallet Footprint-39.21 x 46.61 in (996 x 1184 mm)	6-units per layer 10 layer max 60 per pallet 47.24 x 39.37 x 94.49 in (including pallet)	6-units per layer 7 layer max 42 per pallet 47.24 x 39.37 x 86.85 in (including pallet)	
	Dependent on 40-Ft Stnd. Sea Container or 40-Ft High-cube Sea Container is used)			

ALL-IN-ONE WEIGHTS AND DIMENSIONS

Weight	Without Stand	With Easel Stand	With Adjustable Height Stand (without VESA cover)
System Weight	14.07 lb	15.56 lb	20.92 lb
	6.38 kg	7.06 kg	9.49 kg
Shipping Weight	17.77 lbs	19.27 lbs	27.15 lbs
	8.07kg	8.74 kg	12.31 kg

Dimensions (W x D x H)



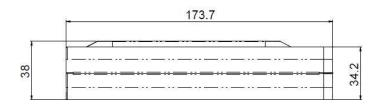
Product Dimensions	Without Stand 20.92 x 14.63 x 2.04 in 531.39 x 371.68 x 51.69 mm	Easel Stand 20.92 x 14.63 x 5.85 in 531.45 x 371.8x 148.72 mm	Adjustable Height Stand (maximum) 20.92 x 20.92 x 8.27 in 531.45 x 531.44 x 209.95 mm
			Adjustable Height Stand (minimum) 20.92 x 15.94 x 8.27 in 531.45 x 404.89 x209.95 mm

Shipping Dimensions

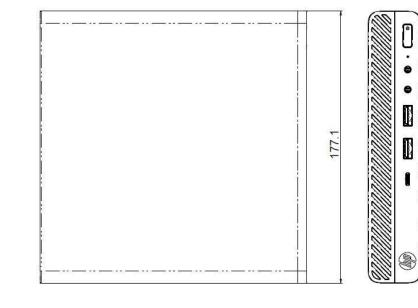
Shipping Dimensions Boxed	Without Stand 24.09x7.28x18.98(H) in 612x185x482(H) mm	Easel Stand N/A	Adjustable Height Stand 24.21 x 11.54 x 19.69 (H) in 615 x 293 x 500 (H) mm
Shipping Dimensions Pallet	Without Stand (40 units) 48 x 40 x 81.61 (H) in 1219 x 1016 x2073 (H) mm	Easel Stand (40 units) 48 x 40 x 81.61(H) in 1219 x 1016 x 2073 (H) mm	Adjustable Height Stand (24 units) 48 x 40 x 84.44 (H) in 1219 x 1016 x 2145(H) mm



DESKTOP MINI DIMENSIONS



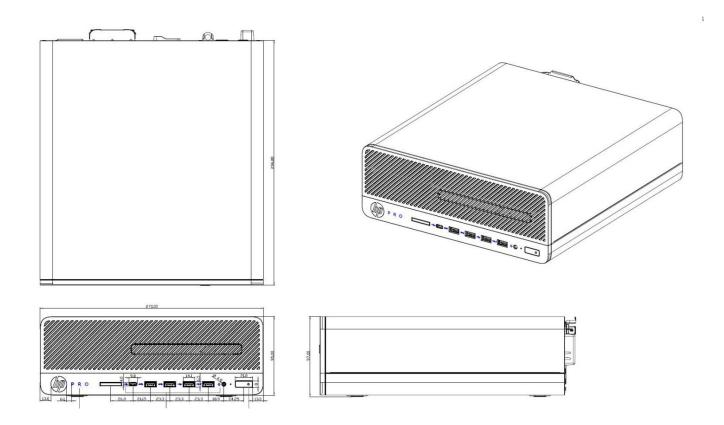




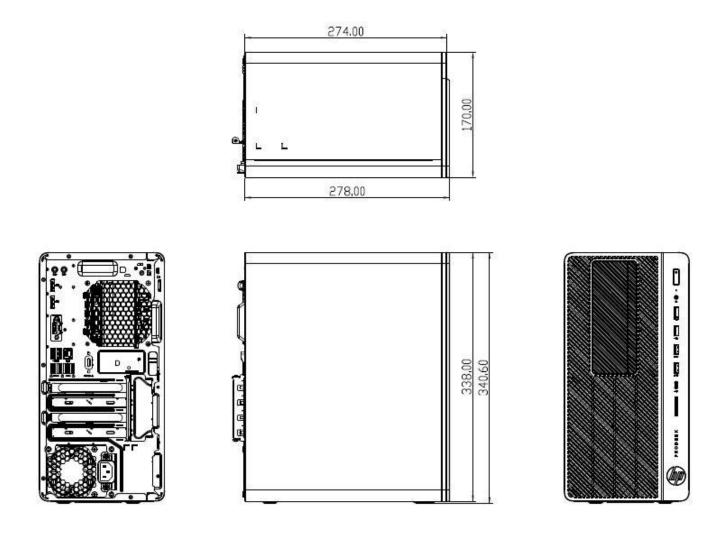
Γ		
	<u> </u>	



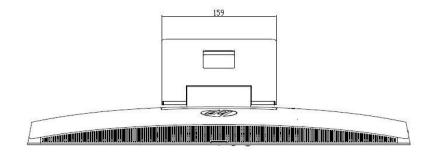
SMALL FORM FACTOR DIMENSIONS

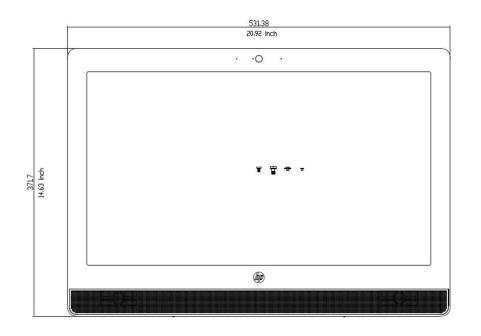


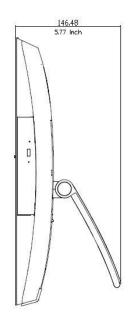
MICROTOWER DIMENSIONS



ALL-IN-ONE EASEL STAND DIMENSIONS

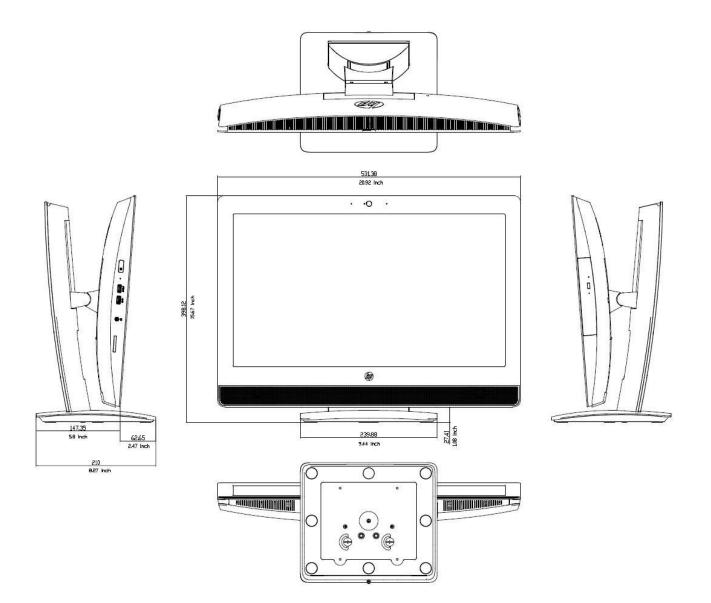




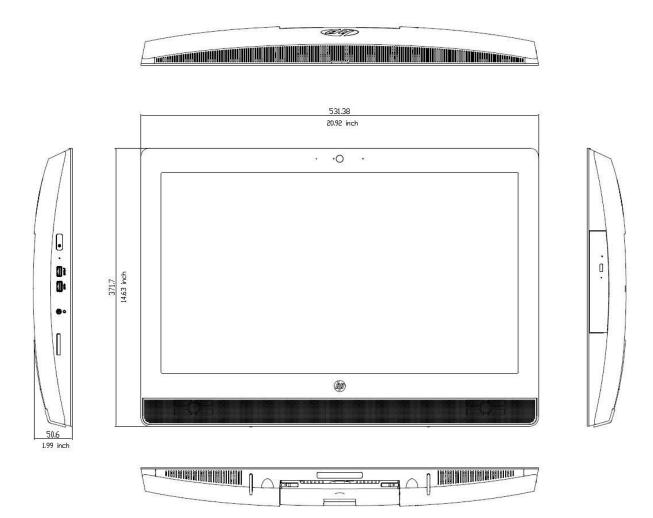




ALL-IN-ONE ADJUSTABLE HEIGHT STAND DIMENSIONS



ALL-IN-ONE NO STAND DIMENSIONS





ENVIRONMENTAL & INDUSTRY

HP ProDesk 600 G3 Desktop Mini Business PC

IP PTODESK OUD G5 DESKU	•				
Eco-Label Certifications &	This product has received or is in the process of being certified to the following approvals and				
declarations	 may be labeled with one or more of these marks: IT ECO declaration US ENERGY STAR[®] EPEAT Gold registered in the United States. See http://www.epeat.net for registration 				
	status in your country.				
System Configuration	The configuration used for the Energy Consumption and Declared Noise Emissions data for the				
	All-in-One PC model is based on a typically configured PC featuring a hard disk drive, a high				
	efficiency power supply, and a	Microsoft Windows® operating	system.		
Energy Consumption					
(in accordance with US					
ENERGY STAR [®] test method)	115VAC, 60Hz	230VAC, 50Hz	100VAC, 50Hz		
Normal Operation (Short idle)	8.22 W	9.80 W	8.56 W		
Normal Operation (Long idle)	7.66 W	7.69 W	7.70 W		
Sleep	1.25 W	1.25 W	1.23 W		
Off	1.03 W	1.03 W	1.10 W		
			mpliant product if offered within		
			AR® Logo are compliant with the		
		Protection Agency (EPA) ENER(
	computers. If a model family d	oes not offer ENERGY STAR® co	mpliant configurations, then		
			aturing a hard disk drive, a high		
	efficiency power supply, and a	Microsoft Windows® operating	system.		
	115VAC. 60Hz 230VAC. 50Hz 100VAC. 50Hz				
Heat Dissipation*	115VAC, 60Hz	230VAC, 50Hz	100VAC, 50Hz		
Heat Dissipation* Normal Operation (Short idle)	115VAC, 60Hz 28 BTU/hr	230VAC, 50Hz 34 BTU/hr	100VAC, 50Hz 29 BTU/hr		
		-			
Normal Operation (Short idle)	28 BTU/hr	34 BTU/hr	29 BTU/hr		
Normal Operation (Short idle) Normal Operation (Long idle)	28 BTU/hr 26 BTU/hr	34 BTU/hr 26 BTU/hr	29 BTU/hr 26 BTU/hr		
Normal Operation (Short idle) Normal Operation (Long idle) Sleep	28 BTU/hr 26 BTU/hr 4 BTU/hr 4 BTU/hr	34 BTU/hr 26 BTU/hr 4BTU/hr 4 BTU/hr	29 BTU/hr 26 BTU/hr 4 BTU/hr 4 BTU/hr		
Normal Operation (Short idle) Normal Operation (Long idle) Sleep	28 BTU/hr 26 BTU/hr 4 BTU/hr 4 BTU/hr *NOTE: Heat dissipation is calc	34 BTU/hr 26 BTU/hr 4BTU/hr 4 BTU/hr	29 BTU/hr 26 BTU/hr 4 BTU/hr 4 BTU/hr		
Normal Operation (Short idle) Normal Operation (Long idle) Sleep	28 BTU/hr 26 BTU/hr 4 BTU/hr 4 BTU/hr	34 BTU/hr 26 BTU/hr 4BTU/hr 4 BTU/hr	29 BTU/hr 26 BTU/hr 4 BTU/hr 4 BTU/hr		
Normal Operation (Short idle) Normal Operation (Long idle) Sleep Off	28 BTU/hr 26 BTU/hr 4 BTU/hr 4 BTU/hr *NOTE: Heat dissipation is calc is attained for one hour.	34 BTU/hr 26 BTU/hr 4BTU/hr 4 BTU/hr	29 BTU/hr 26 BTU/hr 4 BTU/hr 4 BTU/hr watts, assuming the service level		
Normal Operation (Short idle) Normal Operation (Long idle) Sleep Off Declared Noise Emissions	28 BTU/hr 26 BTU/hr 4 BTU/hr 4 BTU/hr *NOTE: Heat dissipation is calc is attained for one hour. Sound Power	34 BTU/hr 26 BTU/hr 4BTU/hr 4 BTU/hr	29 BTU/hr 26 BTU/hr 4 BTU/hr 4 BTU/hr watts, assuming the service level Sound Pressure		
Normal Operation (Short idle) Normal Operation (Long idle) Sleep Off Declared Noise Emissions (in accordance with	28 BTU/hr 26 BTU/hr 4 BTU/hr 4 BTU/hr *NOTE: Heat dissipation is calc is attained for one hour.	34 BTU/hr 26 BTU/hr 4BTU/hr 4 BTU/hr	29 BTU/hr 26 BTU/hr 4 BTU/hr 4 BTU/hr watts, assuming the service level		
Normal Operation (Short idle) Normal Operation (Long idle) Sleep Off Declared Noise Emissions (in accordance with ISO 7779 and ISO 9296)	28 BTU/hr 26 BTU/hr 4 BTU/hr 4 BTU/hr *NOTE: Heat dissipation is calc is attained for one hour. Sound Power (L _{WAd} , bels)	34 BTU/hr 26 BTU/hr 4BTU/hr 4 BTU/hr	29 BTU/hr 26 BTU/hr 4 BTU/hr 4 BTU/hr watts, assuming the service leve Sound Pressure (L _{pAm} , decibels)		
Normal Operation (Short idle) Normal Operation (Long idle) Sleep Off Declared Noise Emissions (in accordance with ISO 7779 and ISO 9296) Typically Configured – Idle	28 BTU/hr 26 BTU/hr 4 BTU/hr 4 BTU/hr *NOTE: Heat dissipation is calc is attained for one hour. Sound Power	34 BTU/hr 26 BTU/hr 4BTU/hr 4 BTU/hr	29 BTU/hr 26 BTU/hr 4 BTU/hr 4 BTU/hr watts, assuming the service leve Sound Pressure		
Normal Operation (Short idle) Normal Operation (Long idle) Sleep Off Declared Noise Emissions (in accordance with ISO 7779 and ISO 9296)	28 BTU/hr 26 BTU/hr 4 BTU/hr 4 BTU/hr *NOTE: Heat dissipation is calc is attained for one hour. Sound Power (L _{WAd} , bels)	34 BTU/hr 26 BTU/hr 4BTU/hr 4 BTU/hr	29 BTU/hr 26 BTU/hr 4 BTU/hr 4 BTU/hr watts, assuming the service leve Sound Pressure (L _{pAm} , decibels)		
Normal Operation (Short idle) Normal Operation (Long idle) Sleep Off Declared Noise Emissions (in accordance with ISO 7779 and ISO 9296) Typically Configured – Idle	28 BTU/hr 26 BTU/hr 4 BTU/hr *NOTE: Heat dissipation is calc is attained for one hour. Sound Power (Lwad, bels) 3.0	34 BTU/hr 26 BTU/hr 4BTU/hr 4 BTU/hr	29 BTU/hr 26 BTU/hr 4 BTU/hr 4 BTU/hr watts, assuming the service level Sound Pressure (L _{pAm} , decibels)		
Normal Operation (Short idle) Normal Operation (Long idle) Sleep Off Declared Noise Emissions (in accordance with ISO 7779 and ISO 9296) Typically Configured – Idle Optical Drive – Sequential	28 BTU/hr 26 BTU/hr 4 BTU/hr *NOTE: Heat dissipation is calc is attained for one hour. Sound Power (Lwad, bels) 3.0 3.1	34 BTU/hr 26 BTU/hr 4BTU/hr 4 BTU/hr ulated based on the measured	29 BTU/hr 26 BTU/hr 4 BTU/hr 4 BTU/hr watts, assuming the service level Sound Pressure (L _{pAm} , decibels) 19 20		
Normal Operation (Short idle) Normal Operation (Long idle) Sleep Off Declared Noise Emissions (in accordance with ISO 7779 and ISO 9296) Typically Configured – Idle Optical Drive – Sequential reads	28 BTU/hr 26 BTU/hr 4 BTU/hr 4 BTU/hr *NOTE: Heat dissipation is calc is attained for one hour. Sound Power (LwAd, bels) 3.0 3.1 This product can be upgraded,	34 BTU/hr 26 BTU/hr 4BTU/hr 4 BTU/hr ulated based on the measured	29 BTU/hr 26 BTU/hr 4 BTU/hr 4 BTU/hr watts, assuming the service level Sound Pressure (L _{pAm} , decibels) 19 20 fe by several years. Upgradeable		
Normal Operation (Short idle) Normal Operation (Long idle) Sleep Off Declared Noise Emissions (in accordance with ISO 7779 and ISO 9296) Typically Configured – Idle Optical Drive – Sequential reads	28 BTU/hr 26 BTU/hr 4 BTU/hr 4 BTU/hr *NOTE: Heat dissipation is calc is attained for one hour. Sound Power (LwAd, bels) 3.0 3.1 This product can be upgraded,	34 BTU/hr 26 BTU/hr 4BTU/hr 4 BTU/hr ulated based on the measured	29 BTU/hr 26 BTU/hr 4 BTU/hr 4 BTU/hr watts, assuming the service level Sound Pressure (L _{pAm} , decibels) 19 20 fe by several years. Upgradeable		
Normal Operation (Short idle) Normal Operation (Long idle) Sleep Off Declared Noise Emissions (in accordance with ISO 7779 and ISO 9296) Typically Configured – Idle Optical Drive – Sequential reads	28 BTU/hr 26 BTU/hr 4 BTU/hr 4 BTU/hr *NOTE: Heat dissipation is calc is attained for one hour. Sound Power (L _{WAd} , bels) 3.0 3.1 This product can be upgraded, features and/or components c	34 BTU/hr 26 BTU/hr 4BTU/hr 4 BTU/hr ulated based on the measured	29 BTU/hr 26 BTU/hr 4 BTU/hr 4 BTU/hr watts, assuming the service level Sound Pressure (L _{pAm} , decibels) 19 20 fe by several years. Upgradeable		
Normal Operation (Short idle) Normal Operation (Long idle) Sleep Off Declared Noise Emissions (in accordance with ISO 7779 and ISO 9296) Typically Configured – Idle Optical Drive – Sequential reads	28 BTU/hr 26 BTU/hr 4 BTU/hr 4 BTU/hr *NOTE: Heat dissipation is calcuis attained for one hour. Sound Power (LwAd, bels) 3.0 3.1 This product can be upgraded, features and/or components c 8 USB ports 2 memory slots	34 BTU/hr 26 BTU/hr 4BTU/hr 4 BTU/hr ulated based on the measured	29 BTU/hr 26 BTU/hr 4 BTU/hr 4 BTU/hr watts, assuming the service level Sound Pressure (LpAm, decibels) 19 20 fe by several years. Upgradeable clude:		
Normal Operation (Short idle) Normal Operation (Long idle) Sleep Off Declared Noise Emissions (in accordance with ISO 7779 and ISO 9296) Typically Configured – Idle Optical Drive – Sequential reads	28 BTU/hr 26 BTU/hr 4 BTU/hr 4 BTU/hr *NOTE: Heat dissipation is calcuis attained for one hour. Sound Power (LwAd, bels) 3.0 3.1 This product can be upgraded, features and/or components c 8 USB ports 2 memory slots	34 BTU/hr 26 BTU/hr 4BTU/hr 4 BTU/hr ulated based on the measured possibly extending its useful lin ontained in the product may ind	29 BTU/hr 26 BTU/hr 4 BTU/hr 4 BTU/hr watts, assuming the service level Sound Pressure (L _{pAm} , decibels) 19 20 fe by several years. Upgradeable clude:		
Normal Operation (Short idle) Normal Operation (Long idle) Sleep Off Declared Noise Emissions (in accordance with ISO 7779 and ISO 9296) Typically Configured – Idle Optical Drive – Sequential reads	28 BTU/hr 26 BTU/hr 4 BTU/hr 4 BTU/hr *NOTE: Heat dissipation is calcuis attained for one hour. Sound Power (Lwad, bels) 3.0 3.1 This product can be upgraded, features and/or components c 8 USB ports 2 memory slots 1 internal M.2 PCIe 2230 com	34 BTU/hr 26 BTU/hr 4BTU/hr 4 BTU/hr ulated based on the measured possibly extending its useful line ontained in the product may incomplete the product may incomplete the product may incomplete the product of t	29 BTU/hr 26 BTU/hr 4 BTU/hr 4 BTU/hr watts, assuming the service level Sound Pressure (L _{pAm} , decibels) 19 20 fe by several years. Upgradeable clude:		
Normal Operation (Short idle) Normal Operation (Long idle) Sleep Off Declared Noise Emissions (in accordance with ISO 7779 and ISO 9296) Typically Configured – Idle Optical Drive – Sequential reads	28 BTU/hr 26 BTU/hr 4 BTU/hr 4 BTU/hr *NOTE: Heat dissipation is calco is attained for one hour. Sound Power (Lwad, bels) 3.0 3.1 This product can be upgraded, features and/or components c 8 USB ports 2 memory slots 1 internal M.2 PCIe 2230 con 1 internal M.2 SSD storage (2)	34 BTU/hr 26 BTU/hr 4BTU/hr 4 BTU/hr ulated based on the measured possibly extending its useful lin ontained in the product may ind mector for optional wireless NI 2230 or 2280 connector) bay	29 BTU/hr 26 BTU/hr 4 BTU/hr 4 BTU/hr watts, assuming the service level Sound Pressure (L _{pAm} , decibels) 19 20 fe by several years. Upgradeable clude:		
Normal Operation (Short idle) Normal Operation (Long idle) Sleep Off Declared Noise Emissions (in accordance with ISO 7779 and ISO 9296) Typically Configured – Idle Optical Drive – Sequential reads	28 BTU/hr 26 BTU/hr 4 BTU/hr 4 BTU/hr *NOTE: Heat dissipation is calcuis attained for one hour. Sound Power (Lwad, bels) 3.0 3.1 This product can be upgraded, features and/or components co	34 BTU/hr 26 BTU/hr 4BTU/hr 4 BTU/hr ulated based on the measured possibly extending its useful lin ontained in the product may ind mector for optional wireless NI 2230 or 2280 connector) bay	29 BTU/hr 26 BTU/hr 4 BTU/hr 4 BTU/hr watts, assuming the service level Sound Pressure (L _{pAm} , decibels) 19 20 fe by several years. Upgradeable clude:		
Normal Operation (Short idle) Normal Operation (Long idle) Sleep Off Declared Noise Emissions (in accordance with ISO 7779 and ISO 9296) Typically Configured – Idle Optical Drive – Sequential reads	28 BTU/hr 26 BTU/hr 4 BTU/hr 4 BTU/hr *NOTE: Heat dissipation is calc is attained for one hour. Sound Power (Lwad, bels) 3.0 3.1 This product can be upgraded, features and/or components c 8 USB ports 2 memory slots 1 internal M.2 PCIe 2230 con 1 internal M.2 SSD storage (i 1 2.5" internal storage drive Spare parts are available throu	34 BTU/hr 26 BTU/hr 4BTU/hr 4 BTU/hr ulated based on the measured possibly extending its useful line ontained in the product may independent of the product may independent of the product may independent of the product of the	29 BTU/hr 26 BTU/hr 4 BTU/hr 4 BTU/hr watts, assuming the service level Sound Pressure (LpAm, decibels) 19 20 fe by several years. Upgradeable clude: C or for up to "5" years after the		



	Dattarias	Lin the product do not contain:			
	Batteries used in the product do not contain:				
	Mercury greater the1ppm by weight Cadmium greater than 20ppm by weight				
	Cauffiulti grea				
	Battery size: 0	R2032 (coin cell)			
	Battery type:				
Additional Information	This product is 2011/65/EC.	s in compliance with the Restrictions of Hazardous Substances	(RoHS) directive -		
		ct is designed to comply with the Waste Electrical and Electron	ic Equipment		
		ive – 2002/96/EC.			
		s in compliance with California Proposition 65 (State of Californ	iia; Safe Drinking		
		kic Enforcement Act of 1986).			
	www.epeat.ne	s in compliance with the IEEE 1680 (EPEAT) standard at the Gol at	a level, see		
	-	weighing over 25 grams used in the product are marked per IS	011469 and		
	IS01043.	weighing over 25 grains used in the product dre marked per 15	511405 and		
		ontains 24.1% post-consumer recycled plastic (by wt.)			
		s 91.4% recycle-able when properly disposed of at end of life.			
Packaging Materials	External:	PAPER/Corrugated	443 g		
	Internal:	PLASTIC/ Polyethylene Expanded - EPE	38 g		
		PLASTIC/ Polyethylene high density - HDPE	4 g		
	The plastic pa	ckaging material is made from 0% recycled content.	Ŧġ		
		terial contains at least 25% recycled content.			
Material Usage		loes not contain any of the following substances in excess of re	gulatory limite		
Fraterial Usage			gulatory limits		
	(refer to the HP General Specification for the Environment at http://www.hp.com/hpinfo/globalcitizenship/environment/pdf/gse.pdf):				
	http://www.np.com/npinio/giobactitzensnip/environment/pur/gse.pur/.				
	Asbestos				
	Certain Azo Colorants				
		nated Flame Retardants – may not be used as flame retardants	s in plastics		
	Cadmium				
	Chlorinated Hydrocarbons				
	Chlorinated Paraffins				
	Formaldehyde				
	Halogenated Diphenyl Methanes				
	Lead carbonates and sulfates				
	Lead and Lead compounds				
	Mercuric Oxide Batteries				
	Nickel – finishes must not be used on the external surface designed to be frequently handled or				
	carried by the user.				
	Ozone Depleting Substances				
	Polybrominated Biphenyls (PBBs)				
	Polybrominated Biphenyl Ethers (PBBEs)				
	Polybrominated Biphenyl Oxides (PBBOs) Polychlorinated Biphenyl (PCB) Polychlorinated Terphenyls (PCT)				
			aging has been		
		ride (PVC) – except for wires and cables, and certain retail pack moved from most applications.	aying has been		
	Radioactive Si	••			
	Tributyl Tin (TBT), Triphenyl Tin (TPT), Tributyl Tin Oxide (TBTO)				



Packaging Usage	 HP follows these guidelines to decrease the environmental impact of product packaging: Eliminate the use of heavy metals such as lead, chromium, mercury and cadmium in packaging materials. Eliminate the use of ozone-depleting substances (ODS) in packaging materials. Design packaging materials for ease of disassembly. Maximize the use of post-consumer recycled content materials in packaging materials. Use readily recyclable packaging materials such as paper and corrugated materials. Reduce size and weight of packages to improve transportation fuel efficiency. Plastic packaging materials are marked according to ISO 11469 and DIN 6120 standards.
End-of-life Management and Recycling	 Hewlett-Packard offers end-of-life HP product return and recycling programs in many geographic areas. To recycle your product, please go to: http://www.hp.com/go/reuse-recycle or contact your nearest HP sales office. Products returned to HP will be recycled, recovered or disposed of in a responsible manner. The EU WEEE directive (2002/95/EC) requires manufacturers to provide treatment information for each product type for use by treatment facilities. This information (product disassembly instructions) is posted on the Hewlett Packard web site at: http://www.hp.com/go/recyclers. These instructions may be used by recyclers and other WEEE treatment facilities as well as HP OEM customers who integrate and re-sell HP equipment.
HP, Inc. Corporate Environmental Information	For more information about HP's commitment to the environment: Global Citizenship Report http://www.hp.com/hpinfo/globalcitizenship/gcreport/index.html Eco-label certifications http://www8.hp.com/us/en/hp-information/environment/ecolabels.html ISO 14001 certificates: http://h20195.www2.hp.com/V2/GetDocument.aspx?docname=c04755842 and http://www.hp.com/hpinfo/globalcitizenship/environment/pdf/cert.pdf

HP ProDesk 600 G3 Small Form Factor Business PC

Eco-Label Certifications & declarations	 This product has received or is in the process of being certified to the following approvals and may be labeled with one or more of these marks: IT ECO declaration US ENERGY STAR[®] EPEAT <gold> registered in the United States. See http://www.epeat.net for registration status in your country.</gold> TCO or TCO Certified Edge 			
System Configuration	The configuration used for the Energy Consumption and Declared Noise Emissions data for the All-in-One PC model is based on a typically configured PC featuring a hard disk drive, a high efficiency power supply, and a Microsoft Windows® operating system.			
Energy Consumption (in accordance with US ENERGY STAR® test method)	115VAC, 60Hz	230VAC, 50Hz	100VAC, 50Hz	
Normal Operation (Short idle)	14.16 W	14.30 W	13.98 W	
Normal Operation (Long idle)	13.39 W	13.43 W	13.29 W	
Sleep	0.83 W	0.84 W	0.83 W	
Off	0.72 W	0.72 W	0.72 W	



1

Standard Features and Configurable Components

	Note: Energy efficiency data listed is for an ENERGY STAR [®] compliant product if offered within the model family. HP computers marked with the ENERGY STAR [®] Logo are compliant with the				
	the model family. HP computers marked with the ENERGY STAR® Logo are compliant with the applicable U.S. Environmental Protection Agency (EPA) ENERGY STAR® specifications for computers. If a model family does not offer ENERGY STAR® compliant configurations, then energy efficiency data listed is for a typically configured PC featuring a hard disk drive, a high efficiency power supply, and a Microsoft Windows® operating system.				
Heat Dissipation*	115VAC, 60Hz	230VAC, 50Hz	100VAC, 50Hz		
Normal Operation (Short idle)	48 BTU/hr	49 BTU/hr	48 BTU/hr		
Normal Operation (Long idle)	46 BTU/hr	46 BTU/hr	45 BTU/hr		
Sleep	3 BTU/hr	3 BTU/hr	3 BTU/hr		
Off	2 BTU/hr	2 BTU/hr	2 BTU/hr		
	is attained for one hour.	ulated based on the measur	ed watts, assuming the service level		
Declared Noise Emissions	Sound Power		Sound Pressure		
(in accordance with	(L _{WAd} , bels)		(L _{pAm} , decibels)		
ISO 7779 and ISO 9296)	2.1				
Typically Configured – Idle	3.1		22		
Optical Drive – Sequential reads	3.2		22		
Longevity and Upgrading	This product can be upgraded, features and/or components c		l life by several years. Upgradeable include:		
Batteries	 1 internal M.2 PCle x1 connector for optional wireless NIC 1 internal M.2 PCle x4 connector for optional Turbo Drive SSD 1 3.5" internal storage drive bay or 2.5" internal storage drive bay (HDD/SSD/SED/SSHD) 1 9.5mm slim optical drive bay Spare parts are available throughout the warranty period and or for up to "5" years after the end of production. This battery(s) in this product comply with EU Directive 2006/66/EC Batteries used in the product do not contain: Mercury greater the1ppm by weight Cadmium greater than 20ppm by weight Battery size: CR2032 (coin cell) 				
Additional Information	 Battery type: lithium This product is in compared to the second sec	bliance with the Restrictions	of Hazardous Substances (RoHS)		
	 directive - 2011/65/EC This HP product is desi Equipment (WEEE) Dire This product is in comp Drinking Water and To This product is in comp see www.epeat.net Plastics parts weighing and IS01043. This product contains This product is 92.7% in 	gned to comply with the Wa ective – 2002/96/EC. bliance with California Propo xic Enforcement Act of 1986 bliance with the IEEE 1680 (E g over 25 grams used in the p 19.8% post-consumer recyc recycle-able when properly o	ste Electrical and Electronic sition 65 (State of California; Safe). PEAT) standard at the gold level, product are marked per ISO11469 led plastic (by wt.) disposed of at end of life.		
Packaging Materials	External: PAPER/Paper	poard	200 g		



1

	Internal:	PLASTIC/Polyethylene Expanded - EPE	143 g
		PLASTIC/Polystyrene Expanded - EPS	118 g
		PLASTIC/Other	98 g
		PLASTIC/Polyethylene low density - LDPE	19 g
	The plastic p	ackaging material is made from 80% recycled content.	
	The paper pa	ckaging materials contains at least 80% recycled content.	
Material Usage	This product (refer to the http://www.l Asbestos Certain Azo C Certain Brom Cadmium Chlorinated H Chlorinated F Formaldehyc Halogenated Lead carbona Lead and Lea Mercuric Oxic Nickel – finist carried by the Ozone Deple Polybromina	does not contain any of the following substances in excess of r HP General Specification for the Environment at np.com/hpinfo/globalcitizenship/environment/pdf/gse.pdf): Colorants inated Flame Retardants – may not be used as flame retardant Hydrocarbons Paraffins le Diphenyl Methanes ates and sulfates id compounds de Batteries hes must not be used on the external surface designed to be free	s in plastics
Packaging Usage	Polychlorina Polyvinyl Chl voluntarily re Radioactive S Tributyl Tin (ted Biphenyl Oxides (PBBOs) Polychlorinated Biphenyl (PCB) ted Terphenyls (PCT) oride (PVC) – except for wires and cables, and certain retail pac emoved from most applications. Substances TBT), Triphenyl Tin (TPT), Tributyl Tin Oxide (TBTO) ese guidelines to decrease the environmental impact of produc	
	 Elimi pack Elimi Desig Maxi mate Use r Redu Plast 	aging materials. In the use of heavy metals such as lead, chromium, mercury aging materials. In the use of ozone-depleting substances (ODS) in packaging gn packaging materials for ease of disassembly. Imize the use of post-consumer recycled content materials in packaging erials. Treadily recyclable packaging materials such as paper and corrust ice size and weight of packages to improve transportation fuel tic packaging materials are marked according to ISO 11469 and dards.	and cadmium in y materials. ackaging gated materials. efficiency.
End-of-life Management and Recycling	geographic a or contact yo	kard offers end-of-life HP product return and recycling program reas. To recycle your product, please go to: <u>http://www.hp.com</u> ur nearest HP sales office. Products returned to HP will be recy n a responsible manner.	n/go/reuse-recycle
	for each proc	directive (2002/95/EC) requires manufacturers to provide trea luct type for use by treatment facilities. This information (prod is posted on the Hewlett Packard web site at: http://www.hp.c	uct disassembly



	These instructions may be used by recyclers and other WEEE treatment facilities as well as HP OEM customers who integrate and re-sell HP equipment.
HP, Inc. Corporate Environmental Information	For more information about HP's commitment to the environment: Global Citizenship Report http://www.hp.com/hpinfo/globalcitizenship/gcreport/index.html Eco-label certifications http://www8.hp.com/us/en/hp-information/environment/ecolabels.html ISO 14001 certificates: http://h20195.www2.hp.com/V2/GetDocument.aspx?docname=c04755842t and http://www.hp.com/hpinfo/globalcitizenship/environment/pdf/cert.pdf

HP ProDesk 600 G3 Microtower Business PC

Eco-Label Certifications & declarations	This product has received or is in the process of being certified to the following approvals and may be labeled with one or more of these marks:				
	IT ECO declaration	•			
	• US ENERGY STAR [®]				
	EPEAT Gold registered	l in the United States. See http://	www.epeat.net for registration		
	status in your country				
System Configuration			red Noise Emissions data for the		
		on a typically configured PC featu			
	efficiency power supply, and a	Microsoft Windows® operating s	system.		
Energy Consumption					
(in accordance with US					
ENERGY STAR [®] test method)	115VAC, 60Hz	230VAC, 50Hz	100VAC, 50Hz		
Normal Operation (Short idle)	12.45 W	12.11 W	12.29 W		
Normal Operation (Long idle)	11.35 W	11.25 W	11.42 W		
Sleep	1.20 W	1.17 W	1.20 W		
Off	0.79 W	0.78 W	0.79 W		
	Note: Energy efficiency data listed is for an ENERGY STAR® compliant product if offered withi the model family. HP computers marked with the ENERGY STAR® Logo are compliant with the applicable U.S. Environmental Protection Agency (EPA) ENERGY STAR® specifications for computers. If a model family does not offer ENERGY STAR® compliant configurations, then energy efficiency data listed is for a typically configured PC featuring a hard disk drive, a high efficiency power supply, and a Microsoft Windows® operating system.				
Heat Dissipation*	115VAC, 60Hz	230VAC, 50Hz	100VAC, 50Hz		
Normal Operation (Short idle)	43 BTU/hr	41 BTU/hr	42 BTU/hr		
Normal Operation (Long idle)	39 BTU/hr	38 BTU/hr	39 BTU/hr		
Sleep	4 BTU/hr	4 BTU/hr	4 BTU/hr		
Off	3 BTU/hr	3 BTU/hr	3 BTU/hr		
	*NOTE: Heat dissipation is calculated based on the measured watts, assuming the service level is attained for one hour.				



Declared Noise Emissions		Sound Power	Sound Pressure		
(in accordance with		(L _{wad} , bels)	(L _{pAm} , decibels)		
ISO 7779 and ISO 9296)		,			
Typically Configured – Idle		3.3	24		
Optical Drive – Sequential reads		3.3	25		
Longevity and Upgrading		an be upgraded, possibly ex or components contained in	tending its useful life by several years. I the product may include:	Upgradeable	
	11 USB port				
	4 PCIe half-l				
		.2 PCIe x1 connector for op			
		.2 PCle x4 connector for op			
		internal storage drive(HE rnal supporting optical driv			
			varranty period and or for up to "5" years	s after the	
	end of producti	-			
Batteries		in this product comply with	n EU Directive 2006/66/EC		
		in the product do not conta	ain:		
		er the1ppm by weight ter than 20ppm by weight			
	Cauffium grea	ter than 20ppin by weight			
	Battery size: C	R2032 (coin cell)			
	Battery type: l	ithium			
Additional Information		roduct is in compliance with ve - 2011/65/EC.	n the Restrictions of Hazardous Substanc	es (RoHS)	
	 This HP product is designed to comply with the Waste Electrical and Electronic Equipment (WEEE) Directive – 2002/96/EC. 				
	 This product is in compliance with California Proposition 65 (State of California; Safe Drinking Water and Toxic Enforcement Act of 1986). 				
	• This product is in compliance with the IEEE 1680 (EPEAT) standard at the gold level,				
		ww.epeat.net	rame used in the product are marked per	10011400	
	 Plastics parts weighing over 25 grams used in the product are marked per ISO11469 and ISO1043. 				
	This product contains 19.8% post-consumer recycled plastic (by wt.)				
	This pi	roduct is 92.7% recycle-abl	e when properly disposed of at end of lif	е.	
Packaging Materials	External:	PAPER/Corrugated		1272 g	
	Internal:	PLASTIC/Polyethylene Ex	(panded – EPE	280 g	
		PLASTIC/Polyethylene lo		28 g	
	The plastic packaging material is made from 75% recycled content				
			t least 47.5% recycled content.		
Material Usage	This product does not contain any of the following substances in excess of regulatory limits (refer to the HB Constal Specification for the Environment at				
	(refer to the HP General Specification for the Environment at http://www.hp.com/hpinfo/globalcitizenship/environment/pdf/gse.pdf):				
	http://www.np.com/npinto/globalchizensnip/environment/pul/gse.pul / .				
	Asbestos				
	Certain Azo Colorants				
	Certain Brominated Flame Retardants – may not be used as flame retardants in plastics				
	Cadmium				
	Chlorinated Hydrocarbons				
	Chlorinated Paraffins Formaldehyde				
	-	liphenyl Methanes			
	natogenated E	ipiteriyer reenanco			



	Lead carbonates and sulfates
	Lead and Lead compounds
	Mercuric Oxide Batteries
	Nickel – finishes must not be used on the external surface designed to be frequently handled or
	carried by the user.
	Ozone Depleting Substances
	Polybrominated Biphenyls (PBBs)
	Polybrominated Biphenyl Ethers (PBBEs)
	Polybrominated Biphenyl Oxides (PBBOs) Polychlorinated Biphenyl (PCB)
	Polychlorinated Terphenyls (PCT)
	Polyvinyl Chloride (PVC) – except for wires and cables, and certain retail packaging has been voluntarily removed from most applications.
	Radioactive Substances
	Tributyl Tin (TBT), Triphenyl Tin (TPT), Tributyl Tin Oxide (TBTO)
Packaging Usage	HP follows these guidelines to decrease the environmental impact of product packaging:
	• Eliminate the use of heavy metals such as lead, chromium, mercury and cadmium in
	packaging materials.
	• Eliminate the use of ozone-depleting substances (ODS) in packaging materials.
	Design packaging materials for ease of disassembly.
	Maximize the use of post-consumer recycled content materials in packaging
	materials.
	• Use readily recyclable packaging materials such as paper and corrugated materials.
	 Reduce size and weight of packages to improve transportation fuel efficiency.
	Plastic packaging materials are marked according to ISO 11469 and DIN 6120
	standards.
End-of-life Management and	Hewlett-Packard offers end-of-life HP product return and recycling programs in many
Recycling	geographic areas. To recycle your product, please go to: http://www.hp.com/go/reuse-recycle
Recycling	or contact your nearest HP sales office. Products returned to HP will be recycled, recovered or
	disposed of in a responsible manner.
	The EU WEEE directive (2002/95/EC) requires manufacturers to provide treatment information
	for each product type for use by treatment facilities. This information (product disassembly
	instructions) is posted on the Hewlett Packard web site at: http://www.hp.com/go/recyclers.
	These instructions may be used by recyclers and other WEEE treatment facilities as well as HP
	OEM customers who integrate and re-sell HP equipment.
HP, Inc. Corporate	For more information about HP's commitment to the environment:
Environmental Information	Clabel Citizenskia Deseut
	Global Citizenship Report
	http://www.hp.com/hpinfo/globalcitizenship/gcreport/index.html Eco-label certifications
	http://www8.hp.com/us/en/hp-information/environment/ecolabels.html
	ISO 14001 certificates:
	http://h20195.www2.hp.com/V2/GetDocument.aspx?docname=c04755842t
	and
	http://www.hp.com/hpinfo/globalcitizenship/environment/pdf/cert.pdf
	and the second se
1	



HP ProDesk 600 G3 Microtower Business PC (with PCI slot)

Eco-Label Certifications &	This product has received or is in the process of being certified to the following approvals and					
declarations	may be labeled with one or more of these marks:IT ECO declaration					
	 US ENERGY STAR[®] 					
	EPEAT Gold registered in the United States. See http://www.epeat.net for registra					
	status in your country.					
System Configuration	The configuration used for the Energy Consumption and Declared Noise Emissions data for th					
	All-in-One PC model is based on a typically configured PC featuring a hard disk drive, a high					
	efficiency power supply, and a	Microsoft Windows®	operating syste	m.		
Energy Consumption						
(in accordance with US						
ENERGY STAR [®] test method)	115VAC, 60Hz	230VAC, 50	Hz	100VAC, 50Hz		
Normal Operation (Short idle)	13.46 W	13.60 W		13.68 W		
Normal Operation (Long idle)	12.53 W	12.26 W		12.44 W		
Sleep	1.22 W	1.20 W		1.22 W		
Off	0.81 W	0.80 W		0.81 W		
011	0.01 11	0.00 11	I	0.01 11		
	Note: Energy efficiency data li	sted is for an ENERGY	' STAR [®] complia	nt product if offered within		
	the model family. HP compute					
	applicable U.S. Environmental					
	computers. If a model family d					
	energy efficiency data listed is					
	efficiency power supply, and a					
	efficiency power supply, and a		operating syste			
Heat Dissipation*	115VAC, 60Hz	230VAC, 50	Hz	100VAC, 50Hz		
Normal Operation (Short idle)	46 BTU/hr			42 BTU/hr		
normat operation (Short late)				47 DIU/III		
Normal Operation (Long idle)	43 BTU/hr	42 BTU/h	r	43 BTU/hr		
Normal Operation (Long idle) Sleep	43 BTU/hr 4 BTU/hr	42 BTU/h 4 BTU/hr	r	43 BTU/hr 4 BTU/hr		
Normal Operation (Long idle)	43 BTU/hr	42 BTU/h	r	43 BTU/hr		
Normal Operation (Long idle) Sleep	43 BTU/hr 4 BTU/hr 3 BTU/hr	42 BTU/h 4 BTU/hr 3 BTU/hr	r	43 BTU/hr 4 BTU/hr 3 BTU/hr		
Normal Operation (Long idle) Sleep	43 BTU/hr 4 BTU/hr 3 BTU/hr *NOTE: Heat dissipation is calc	42 BTU/h 4 BTU/hr 3 BTU/hr	r	43 BTU/hr 4 BTU/hr 3 BTU/hr		
Normal Operation (Long idle) Sleep	43 BTU/hr 4 BTU/hr 3 BTU/hr	42 BTU/h 4 BTU/hr 3 BTU/hr	r	43 BTU/hr 4 BTU/hr 3 BTU/hr		
Normal Operation (Long idle) Sleep Off	43 BTU/hr 4 BTU/hr 3 BTU/hr *NOTE: Heat dissipation is calc is attained for one hour.	42 BTU/h 4 BTU/hr 3 BTU/hr	r neasured watts,	43 BTU/hr 4 BTU/hr 3 BTU/hr , assuming the service leve		
Normal Operation (Long idle) Sleep Off Declared Noise Emissions	43 BTU/hr 4 BTU/hr 3 BTU/hr *NOTE: Heat dissipation is calc is attained for one hour. Sound Power	42 BTU/h 4 BTU/hr 3 BTU/hr	r neasured watts, So	43 BTU/hr 4 BTU/hr 3 BTU/hr , assuming the service leve und Pressure		
Normal Operation (Long idle) Sleep Off Declared Noise Emissions (in accordance with	43 BTU/hr 4 BTU/hr 3 BTU/hr *NOTE: Heat dissipation is calc is attained for one hour.	42 BTU/h 4 BTU/hr 3 BTU/hr	r neasured watts, So	43 BTU/hr 4 BTU/hr 3 BTU/hr , assuming the service leve		
Normal Operation (Long idle) Sleep Off Declared Noise Emissions (in accordance with ISO 7779 and ISO 9296)	43 BTU/hr 4 BTU/hr 3 BTU/hr *NOTE: Heat dissipation is calc is attained for one hour. Sound Power (L _{WAd} , bels)	42 BTU/h 4 BTU/hr 3 BTU/hr	r neasured watts, So	43 BTU/hr 4 BTU/hr 3 BTU/hr , assuming the service leve und Pressure _{DAm} , decibels)		
Normal Operation (Long idle) Sleep Off Declared Noise Emissions (in accordance with ISO 7779 and ISO 9296) Typically Configured – Idle	43 BTU/hr 4 BTU/hr 3 BTU/hr *NOTE: Heat dissipation is calc is attained for one hour. Sound Power (L _{WAd} , bels) 3.3	42 BTU/h 4 BTU/hr 3 BTU/hr	r neasured watts, So	43 BTU/hr 4 BTU/hr 3 BTU/hr , assuming the service leve und Pressure _{DAm} , decibels) 23		
Normal Operation (Long idle) Sleep Off Declared Noise Emissions (in accordance with ISO 7779 and ISO 9296) Typically Configured – Idle Optical Drive – Sequential	43 BTU/hr 4 BTU/hr 3 BTU/hr *NOTE: Heat dissipation is calc is attained for one hour. Sound Power (L _{WAd} , bels)	42 BTU/h 4 BTU/hr 3 BTU/hr	r neasured watts, So	43 BTU/hr 4 BTU/hr 3 BTU/hr , assuming the service leve und Pressure _{DAm} , decibels)		
Normal Operation (Long idle) Sleep Off Declared Noise Emissions (in accordance with ISO 7779 and ISO 9296) Typically Configured – Idle Optical Drive – Sequential reads	43 BTU/hr 4 BTU/hr 3 BTU/hr *NOTE: Heat dissipation is calc is attained for one hour. Sound Power (L _{WAd} , bels) 3.3 3.3	42 BTU/h 4 BTU/hr 3 BTU/hr ulated based on the r	r neasured watts, So (L _i	43 BTU/hr 4 BTU/hr 3 BTU/hr , assuming the service leve und Pressure JAM, decibels) 23 23		
Normal Operation (Long idle) Sleep Off Declared Noise Emissions (in accordance with ISO 7779 and ISO 9296) Typically Configured – Idle Optical Drive – Sequential	43 BTU/hr 4 BTU/hr 3 BTU/hr *NOTE: Heat dissipation is calc is attained for one hour. Sound Power (L _{WAd} , bels) 3.3 3.3 This product can be upgraded,	42 BTU/h 4 BTU/hr 3 BTU/hr ulated based on the r	r neasured watts, So (L _i	43 BTU/hr 4 BTU/hr 3 BTU/hr , assuming the service leve und Pressure _{DAm} , decibels) 23 23 several years. Upgradeable		
Normal Operation (Long idle) Sleep Off Declared Noise Emissions (in accordance with ISO 7779 and ISO 9296) Typically Configured – Idle Optical Drive – Sequential reads	43 BTU/hr 4 BTU/hr 3 BTU/hr *NOTE: Heat dissipation is calc is attained for one hour. Sound Power (L _{WAd} , bels) 3.3 3.3 This product can be upgraded, features and/or components c	42 BTU/h 4 BTU/hr 3 BTU/hr ulated based on the r	r neasured watts, So (L _i	43 BTU/hr 4 BTU/hr 3 BTU/hr , assuming the service leve und Pressure _{DAm} , decibels) 23 23 several years. Upgradeabl		
Normal Operation (Long idle) Sleep Off Declared Noise Emissions (in accordance with ISO 7779 and ISO 9296) Typically Configured – Idle Optical Drive – Sequential reads	43 BTU/hr 4 BTU/hr 3 BTU/hr *NOTE: Heat dissipation is calc is attained for one hour. Sound Power (L _{WAd} , bels) 3.3 3.3 This product can be upgraded, features and/or components c • 11 USB ports	42 BTU/h 4 BTU/hr 3 BTU/hr ulated based on the r	r neasured watts, So (L _i	43 BTU/hr 4 BTU/hr 3 BTU/hr , assuming the service leve und Pressure _{DAm} , decibels) 23 23 several years. Upgradeabl		
Normal Operation (Long idle) Sleep Off Declared Noise Emissions (in accordance with ISO 7779 and ISO 9296) Typically Configured – Idle Optical Drive – Sequential reads	43 BTU/hr 4 BTU/hr 3 BTU/hr *NOTE: Heat dissipation is calc is attained for one hour. Sound Power (L _{WAd} , bels) 3.3 3.3 This product can be upgraded, features and/or components c 11 USB ports 3 PCIe half-length slot	42 BTU/h 4 BTU/hr 3 BTU/hr ulated based on the r	r neasured watts, So (L _i	43 BTU/hr 4 BTU/hr 3 BTU/hr , assuming the service leve und Pressure _{DAm} , decibels) 23 23 several years. Upgradeabl		
Normal Operation (Long idle) Sleep Off Declared Noise Emissions (in accordance with ISO 7779 and ISO 9296) Typically Configured – Idle Optical Drive – Sequential reads	43 BTU/hr 4 BTU/hr 3 BTU/hr *NOTE: Heat dissipation is calc is attained for one hour. Sound Power (L _{WAd} , bels) 3.3 3.3 This product can be upgraded, features and/or components c 11 USB ports 3 PCIe half-length slot 1 PCI half-length slot	42 BTU/h 4 BTU/hr 3 BTU/hr ulated based on the r possibly extending it ontained in the produ	r neasured watts, So (L _r s useful life by s	43 BTU/hr 4 BTU/hr 3 BTU/hr , assuming the service leve und Pressure _{DAm} , decibels) 23 23 several years. Upgradeabl		
Normal Operation (Long idle) Sleep Off Declared Noise Emissions (in accordance with ISO 7779 and ISO 9296) Typically Configured – Idle Optical Drive – Sequential reads	43 BTU/hr 4 BTU/hr 3 BTU/hr *NOTE: Heat dissipation is calc is attained for one hour. Sound Power (L _{WAd} , bels) 3.3 3.3 This product can be upgraded, features and/or components c 11 USB ports 3 PCIe half-length slot 1 PCI half-length slot 1 internal M.2 PCIe x1 conne	42 BTU/h 4 BTU/hr 3 BTU/hr ulated based on the r possibly extending it ontained in the produ	r neasured watts, So (L _I s useful life by s ict may include:	43 BTU/hr 4 BTU/hr 3 BTU/hr , assuming the service leve und Pressure _{DAm} , decibels) 23 23 several years. Upgradeabl		
Normal Operation (Long idle) Sleep Off Declared Noise Emissions (in accordance with ISO 7779 and ISO 9296) Typically Configured – Idle Optical Drive – Sequential reads	43 BTU/hr 4 BTU/hr 3 BTU/hr *NOTE: Heat dissipation is calc is attained for one hour. Sound Power (L _{WAd} , bels) 3.3 This product can be upgraded, features and/or components c 11 USB ports 3 PCIe half-length slot 1 PCI half-length slot 1 internal M.2 PCIe x1 conne 1 internal M.2 PCIe x4 conne	42 BTU/h 4 BTU/hr 3 BTU/hr ulated based on the r possibly extending it ontained in the produ	r neasured watts, So (L _I s useful life by s ict may include: eless NIC po Drive SSD	43 BTU/hr 4 BTU/hr 3 BTU/hr , assuming the service leve und Pressure _{DAm} , decibels) 23 23 several years. Upgradeabl		
Normal Operation (Long idle) Sleep Off Declared Noise Emissions (in accordance with ISO 7779 and ISO 9296) Typically Configured – Idle Optical Drive – Sequential reads	43 BTU/hr 4 BTU/hr 3 BTU/hr *NOTE: Heat dissipation is calc is attained for one hour. Sound Power (L _{WAd} , bels) 3.3 This product can be upgraded, features and/or components c 11 USB ports 3 PCIe half-length slot 1 PCI half-length slot 1 internal M.2 PCIe x1 conne 1 internal M.2 PCIe x4 conne 2 2.5"/ 1 3.5" internal storage	42 BTU/h 4 BTU/hr 3 BTU/hr ulated based on the r possibly extending it ontained in the produ ctor for optional wire ctor for optional Turt ge drive (HDD/SSD/SE	r neasured watts, So (L _I s useful life by s ict may include: eless NIC po Drive SSD	43 BTU/hr 4 BTU/hr 3 BTU/hr , assuming the service leve und Pressure _{DAm} , decibels) 23 23 several years. Upgradeabl		
Normal Operation (Long idle) Sleep Off Declared Noise Emissions (in accordance with ISO 7779 and ISO 9296) Typically Configured – Idle Optical Drive – Sequential reads	43 BTU/hr 4 BTU/hr 3 BTU/hr *NOTE: Heat dissipation is calc is attained for one hour. Sound Power (L _{WAd} , bels) 3.3 This product can be upgraded, features and/or components c 11 USB ports 3 PCIe half-length slot 1 PCI half-length slot 1 internal M.2 PCIe x1 conne 1 internal M.2 PCIe x4 conne	42 BTU/h 4 BTU/hr 3 BTU/hr ulated based on the r possibly extending it ontained in the produ ctor for optional wire ctor for optional Turt ge drive (HDD/SSD/SE	r neasured watts, So (L _I s useful life by s ict may include: eless NIC po Drive SSD	43 BTU/hr 4 BTU/hr 3 BTU/hr , assuming the service leve und Pressure _{DAm} , decibels) 23 23 several years. Upgradeabl		
Normal Operation (Long idle) Sleep Off Declared Noise Emissions (in accordance with ISO 7779 and ISO 9296) Typically Configured – Idle Optical Drive – Sequential reads	43 BTU/hr 4 BTU/hr 3 BTU/hr *NOTE: Heat dissipation is calc is attained for one hour. Sound Power (L _{WAd} , bels) 3.3 3.3 This product can be upgraded, features and/or components c 11 USB ports 3 PCIe half-length slot 1 pCI half-length slot 1 internal M.2 PCIe x1 connel 1 internal M.2 PCIe x4 connel 2 2.5"/ 1 3.5" internal storage 1 5.25" external supporting	42 BTU/h 4 BTU/hr 3 BTU/hr ulated based on the r possibly extending it ontained in the produ octor for optional wire cctor for optional Turt ge drive (HDD/SSD/SE optical drive	r neasured watts, So (L _r s useful life by s ict may include: eless NIC bo Drive SSD (D/SSHD)	43 BTU/hr 4 BTU/hr 3 BTU/hr , assuming the service leve und Pressure _{JAm} , decibels) 23 23 several years. Upgradeable		
Normal Operation (Long idle) Sleep Off Declared Noise Emissions (in accordance with ISO 7779 and ISO 9296) Typically Configured – Idle Optical Drive – Sequential reads	43 BTU/hr 4 BTU/hr 3 BTU/hr *NOTE: Heat dissipation is calc is attained for one hour. Sound Power (L _{WAd} , bels) 3.3 3.3 This product can be upgraded, features and/or components c 11 USB ports 3 PCIe half-length slot 1 pCI half-length slot 1 internal M.2 PCIe x1 connet 1 internal M.2 PCIe x4 connet 2 2.5"/ 1 3.5" internal storag 1 5.25" external supporting Spare parts are available throu	42 BTU/h 4 BTU/hr 3 BTU/hr ulated based on the r possibly extending it ontained in the produ octor for optional wire cctor for optional Turt ge drive (HDD/SSD/SE optical drive	r neasured watts, So (L _r s useful life by s ict may include: eless NIC bo Drive SSD (D/SSHD)	43 BTU/hr 4 BTU/hr 3 BTU/hr , assuming the service leve und Pressure _{JAm} , decibels) 23 23 several years. Upgradeable		
Normal Operation (Long idle) Sleep Off Declared Noise Emissions (in accordance with ISO 7779 and ISO 9296) Typically Configured – Idle Optical Drive – Sequential reads Longevity and Upgrading	43 BTU/hr 4 BTU/hr 3 BTU/hr *NOTE: Heat dissipation is calc is attained for one hour. Sound Power (L _{WAd} , bels) 3.3 3.3 This product can be upgraded, features and/or components c 11 USB ports 3 PCIe half-length slot 1 pCI half-length slot 1 nternal M.2 PCIe x1 connet 1 internal M.2 PCIe x4 connet 2 2.5"/ 1 3.5" internal storag 1 5.25" external supporting Spare parts are available throu end of production.	42 BTU/h 4 BTU/hr 3 BTU/hr ulated based on the r possibly extending it ontained in the produ cctor for optional wire cctor for optional Turt ge drive (HDD/SSD/SE optical drive ghout the warranty p	r neasured watts, So (L ₁ s useful life by s ict may include: eless NIC bo Drive SSD (D/SSHD) eriod and or for	43 BTU/hr 4 BTU/hr 3 BTU/hr assuming the service leve und Pressure pam, decibels) 23 23 several years. Upgradeable		
Normal Operation (Long idle) Sleep Off Declared Noise Emissions (in accordance with ISO 7779 and ISO 9296) Typically Configured – Idle Optical Drive – Sequential reads	43 BTU/hr 4 BTU/hr 3 BTU/hr *NOTE: Heat dissipation is calc is attained for one hour. Sound Power (L _{WAd} , bels) 3.3 3.3 This product can be upgraded, features and/or components c 11 USB ports 3 PCIe half-length slot 1 pCI half-length slot 1 internal M.2 PCIe x1 connet 1 internal M.2 PCIe x4 connet 2 2.5"/ 1 3.5" internal storag 1 5.25" external supporting Spare parts are available throu	42 BTU/h 4 BTU/hr 3 BTU/hr ulated based on the r possibly extending it ontained in the produ cctor for optional wire cctor for optional Turt ge drive (HDD/SSD/SE optical drive ghout the warranty p	r neasured watts, So (L ₁ s useful life by s ict may include: eless NIC bo Drive SSD (D/SSHD) eriod and or for	43 BTU/hr 4 BTU/hr 3 BTU/hr assuming the service leve und Pressure pam, decibels) 23 23 several years. Upgradeable		
Normal Operation (Long idle) Sleep Off Declared Noise Emissions (in accordance with ISO 7779 and ISO 9296) Typically Configured – Idle Optical Drive – Sequential reads Longevity and Upgrading	43 BTU/hr 4 BTU/hr 3 BTU/hr *NOTE: Heat dissipation is calc is attained for one hour. Sound Power (L _{WAd} , bels) 3.3 3.3 This product can be upgraded, features and/or components c 11 USB ports 3 PCIe half-length slot 1 pCI half-length slot 1 internal M.2 PCIe x1 connet 1 internal M.2 PCIe x4 connet 2 2.5"/ 1 3.5" internal storag 1 5.25" external supporting Spare parts are available throu end of production.	42 BTU/h 4 BTU/hr 3 BTU/hr ulated based on the r possibly extending it ontained in the produ contained in the produ ctor for optional wire optical drive ghout the warranty p comply with EU Direct	r neasured watts, So (L ₁ s useful life by s ict may include: eless NIC bo Drive SSD (D/SSHD) eriod and or for	43 BTU/hr 4 BTU/hr 3 BTU/hr assuming the service leve und Pressure pam, decibels) 23 23 several years. Upgradeable		



Additional Information	Cadmium grea Battery size: Cl Battery type: li • This pr directi • This H Equipr • This pr Drinkir • This pr see wv • Plastic and IS	er the1ppm by weight ter than 20ppm by weight R2032 (coin cell) thium roduct is in compliance with the Restrictions of Hazardous S ve - 2011/65/EC. P product is designed to comply with the Waste Electrical a nent (WEEE) Directive – 2002/96/EC. roduct is in compliance with California Proposition 65 (State ng Water and Toxic Enforcement Act of 1986). roduct is in compliance with the IEEE 1680 (EPEAT) standar ww.epeat.net cs parts weighing over 25 grams used in the product are ma 01043. roduct contains 19.6% post-consumer recycled plastic (by w	nd Electronic e of California; Safe d at the gold level, arked per ISO11469
	This pr	oduct is 95.1% recycle-able when properly disposed of at a	end of life.
Packaging Materials	External:	PAPER/Corrugated	1272 g
	Internal:	PLASTIC/Polyethylene Expanded - EPE	280 g
		PLASTIC/Polyethylene low density - LDPE	28 g
		kaging material is made from 75% recycled content	
		kaging materials contains at least 47.5% recycled content.	
Material Usage	(refer to the HI http://www.hp Asbestos Certain Azo Col Certain Bromin Cadmium Chlorinated Hy Chlorinated Pa Formaldehyde Halogenated D Lead carbonate Lead and Lead Mercuric Oxide Nickel – finishe carried by the o Ozone Depletin Polybrominate Polybrominate Polybrominate Polychlorinate Polychlorinate Nickel Polychlorinate	hated Flame Retardants – may not be used as flame retardated reformer and the set of the	ants in plastics frequently handled or



Packaging Usage	 HP follows these guidelines to decrease the environmental impact of product packaging: Eliminate the use of heavy metals such as lead, chromium, mercury and cadmium in packaging materials. Eliminate the use of ozone-depleting substances (ODS) in packaging materials. Design packaging materials for ease of disassembly. Maximize the use of post-consumer recycled content materials in packaging materials. Use readily recyclable packaging materials such as paper and corrugated materials. Reduce size and weight of packages to improve transportation fuel efficiency. Plastic packaging materials are marked according to ISO 11469 and DIN 6120 standards.
End-of-life Management and Recycling	Hewlett-Packard offers end-of-life HP product return and recycling programs in many geographic areas. To recycle your product, please go to: http://www.hp.com/go/reuse-recycle or contact your nearest HP sales office. Products returned to HP will be recycled, recovered or disposed of in a responsible manner. The EU WEEE directive (2002/95/EC) requires manufacturers to provide treatment information for each product type for use by treatment facilities. This information (product disassembly instructions) is posted on the Hewlett Packard web site at: http://www.hp.com/go/recyclers. These instructions may be used by recyclers and other WEEE treatment facilities as well as HP
	OEM customers who integrate and re-sell HP equipment.
HP, Inc. Corporate Environmental Information	For more information about HP's commitment to the environment: Global Citizenship Report http://www.hp.com/hpinfo/globalcitizenship/gcreport/index.html Eco-label certifications http://www8.hp.com/us/en/hp-information/environment/ecolabels.html ISO 14001 certificates: http://h20195.www2.hp.com/V2/GetDocument.aspx?docname=c04755842t and http://www.hp.com/hpinfo/globalcitizenship/environment/pdf/cert.pdf

HP ProOne 600 G3 21.5-inch All-in-One Business PC

Eco-Label Certifications & declarations	 This product has received or is in the process of being certified to the following approvals and may be labeled with one or more of these marks: IT ECO declaration US ENERGY STAR[®] EPEAT^D Gold registered in the United States. See http://www.epeat.net for registration status in your country. TCO or TCO Certified Edge 						
System Configuration	The configuration used for the Energy Consumption and Declared Noise Emissions data for the All-in-One PC model is based on a typically configured PC featuring a hard disk drive, a high efficiency power supply, and a Microsoft Windows® operating system.						
Energy Consumption (in accordance with US							
ENERGY STAR [®] test method)	115VAC, 60Hz 230VAC, 50Hz 100VAC, 50Hz						
Normal Operation (Short idle)	19.37 W	19.37 W 19.44 W 19.44 W					
Normal Operation (Long idle)	8.52 W	8.63 W	8.37 W				



Sleep	0.76 W	0.78 W	0.77 W			
Off	0.63 W	0.64 W	0.62 W			
	Note: Energy efficiency data listed is for an ENERGY STAR® compliant product if of the model family. HP computers marked with the ENERGY STAR® Logo are compl applicable U.S. Environmental Protection Agency (EPA) ENERGY STAR® specificati computers. If a model family does not offer ENERGY STAR® compliant configurati energy efficiency data listed is for a typically configured PC featuring a hard disk efficiency power supply, and a Microsoft Windows® operating system.					
Heat Dissipation*	115VAC, 60Hz	230VAC, 50Hz	100VAC, 50Hz			
Normal Operation (Short idle)	66 BTU/hr	66 BTU/hr	67 BTU/hr			
Normal Operation (Long idle)	29 BTU/hr	30 BTU/hr	29 BTU/hr			
Sleep	3 BTU/hr	3 BTU/hr	3 BTU/hr			
Off	2 BTU/hr	2 BTU/hr	2 BTU/hr			
	is attained for one hour.		d watts, assuming the service level			
Declared Noise Emissions	Sound Power		Sound Pressure			
(in accordance with ISO 7779 and ISO 9296)	(L _{WAd} , bels)		(L _{pAm} , decibels)			
Typically Configured – Idle	3.4		24			
Optical Drive – Sequential	3.5		24			
reads	5.5					
	 This product can be upgraded, possibly extending its useful life by several years. Upgradeable features and/or components contained in the product may include: 6 USB ports 2 memory slots 1 Mini PCIe half-length slot 1 MXM 3.0 Type A - 35W slot 1 mSATA slot 1 2.5" internal bay supporting up to Two 2.5" hard drives (HDD/SSD/SED/SSHD) 1 5.25" external supporting optical drive Spare parts are available throughout the warranty period and or for up to "5" years after the end of production.					
Batteries	This battery(s) in this product comply with EU Directive 2006/66/EC Batteries used in the product do not contain: Mercury greater the1ppm by weight Cadmium greater than 20ppm by weight Battery size: CR2032 (coin cell) Battery type: lithium/manganese dioxide					



Additional Information	nformationThis product is in compliance with the Restrictions of Hazardous Substances (RoHS) directive 2011/65/EC. This HP product is designed to comply with the Waste Electrical and Electronic Equipment (WEEE) Directive – 2002/96/EC. This product is in compliance with California Proposition 65 (State of California; Safe Drinki Water and Toxic Enforcement Act of 1986). This product is in compliance with the IEEE 1680 (EPEAT) standard at the Gold level, see www.epeat.net Plastics parts weighing over 25 grams used in the product are marked per ISO11469 and ISO1043. This product contains 38.7% post-consumer recycled plastic (by wt.) This product is 95.5% recycle-able when properly disposed of at end of life.							
Packaging Materials	External:	PAPER/Corrugated	1320 g					
	Internal:	PLASTIC/EPS (Expanded Polyethylene)	648 g					
		PLASTIC/Polyethylene low density	40 g					
		PLASTIC/Other	23 g					
	The plastic pa	ackaging material contains at least 5% recycled conten	t.					
	The corrugat	ed paper packaging materials contains at least 30% rec	cycled content.					
	Certain Brom Cadmium Chlorinated H	Chlorinated Hydrocarbons						
	Chlorinated Paraffins							
	Formaldehyde Halogenated Diphenyl Methanes							
	Lead carbonates and sulfates							
	Lead and Lead compounds							
	Mercuric Oxide Batteries							
	Nickel – finishes must not be used on the external surface designed to be frequently handled or							
	carried by the user.							
		Ozone Depleting Substances						
		-						
	Polybromina	ed Biphenyls (PBBs)						
	Polybromina Polybromina	ted Biphenyls (PBBs) ted Biphenyl Ethers (PBBEs)	(DCB)					
	Polybromina Polybromina Polybromina	ted Biphenyls (PBBs) ted Biphenyl Ethers (PBBEs) ted Biphenyl Oxides (PBBOs) Polychlorinated Biphenyl ((PCB)					
	Polybromina Polybromina Polybromina Polychlorinat	ted Biphenyls (PBBs) ted Biphenyl Ethers (PBBEs) ted Biphenyl Oxides (PBBOs) Polychlorinated Biphenyl (ed Terphenyls (PCT)						
	Polybromina Polybromina Polybromina Polychlorinat Polyvinyl Chl voluntarily re	ted Biphenyls (PBBs) ted Biphenyl Ethers (PBBEs) ted Biphenyl Oxides (PBBOs) Polychlorinated Biphenyl (ed Terphenyls (PCT) pride (PVC) – except for wires and cables, and certain re moved from most applications.						
	Polybromina Polybromina Polybromina Polychlorinat Polyvinyl Chl voluntarily re Radioactive S	ted Biphenyls (PBBs) ted Biphenyl Ethers (PBBEs) ted Biphenyl Oxides (PBBOs) Polychlorinated Biphenyl (ed Terphenyls (PCT) pride (PVC) – except for wires and cables, and certain re moved from most applications.						



Packaging Usage	 HP follows these guidelines to decrease the environmental impact of product packaging: Eliminate the use of heavy metals such as lead, chromium, mercury and cadmium in packaging materials. Eliminate the use of ozone-depleting substances (ODS) in packaging materials. Design packaging materials for ease of disassembly. Maximize the use of post-consumer recycled content materials in packaging materials. Use readily recyclable packaging materials such as paper and corrugated materials. Reduce size and weight of packages to improve transportation fuel efficiency. Plastic packaging materials are marked according to ISO 11469 and DIN 6120 standards.
End-of-life Management and Recycling	Hewlett-Packard offers end-of-life HP product return and recycling programs in many geographic areas. To recycle your product, please go to: http://www.hp.com/go/reuse-recycle
Ketyting	or contact your nearest HP sales office. Products returned to HP will be recycled, recovered or disposed of in a responsible manner.
	The EU WEEE directive (2002/95/EC) requires manufacturers to provide treatment information
	for each product type for use by treatment facilities. This information (product disassembly instructions) is posted on the Hewlett Packard web site at: http://www.hp.com/go/recyclers . These instructions may be used by recyclers and other WEEE treatment facilities as well as HP OEM customers who integrate and re-sell HP equipment.
HP, Inc. Corporate Environmental Information	For more information about HP's commitment to the environment:
	Global Citizenship Report
	http://www.hp.com/hpinfo/globalcitizenship/gcreport/index.html Eco-label certifications
	http://www8.hp.com/us/en/hp-information/environment/ecolabels.html ISO 14001 certificates:
	http://h20195.www2.hp.com/V2/GetDocument.aspx?docname=c04755842
	and http://www.hp.com/hpinfo/globalcitizenship/environment/pdf/cert.pdf

ENERGY STAR[®] certified models available

EPEAT[®] registered where applicable. EPEAT registration varies by country. See www.epeat.net for registration status by country. Search keyword generator on HP's 3rd party option store for solar generator accessories at www.hp.com/go/options TAA compliant models available

* External power supplies, power cords, cables and peripherals are not Low Halogen. Service parts obtained after purchase may not be Low Halogen.



UNIT ENVIRONMENT AND OPERATING CONDITIONS

General Unit Operating Guidelines

- Keep the computer away from excessive moisture, direct moisture and the extremes of heat and cold, to ensure that unit is operated within the specified operating range.
- Leave a 10.2 cm (4 in) clearance on all vented sides of the computer to permit the required airflow.
- Never restrict airflow into the computer by blocking any vents or air intakes.
- Do not stack computers on top of each other or place computers so near each other that they are subject to each other's re-circulated or preheated air.
- Occasionally clean the air vents on the front, back, and any other vented side of the computer. Lint, dust and other foreign matter can block the vents and limit the airflow.
- If the computer is to be operated within a separate enclosure, intake and exhaust ventilation must be provided on the enclosure, and the same operating guidelines listed above will still apply.

Temperature Range	Operating: 50° to 95° F (10° to 35° C)* Non-operating: -22° to 140° F(-30° to 60° C)
Relative Humidity	Operating: 10% to 90% (non-condensing at ambient) Non-operating: 5% to 95% (non-condensing at ambient)
Maximum Altitude (unpressurized)	Operating: 5000m Non-operating: 50000ft (15240 m)

*Operating temperature is de-rated 1.0 deg C per 300 m (1000 ft) to 3000 m (10,000 ft) above sea level, no direct sustained sunlight. Maximum rate of change is 10 deg C/Hr. The upper limit may be limited by the type and number of options installed.

SERVICE AND SUPPORT

On-site Warranty¹: Three-year (3-3-3) limited warranty delivers three years of on-site, next business day² service for parts and labor and complimentary limited technical support.³ Three-year onsite and labor are not available in all countries. Service offers terms up to 5 years by choosing an optional HP Care Pack.⁴ To choose the right level of service for your HP product, visit HP Care Pack Central: www.hp.com/go/cpc

NOTE 1: Terms and conditions may vary by country. Certain restrictions and exclusions apply. Other warranty variations may be offered in your region.

NOTE 2: On-site service may be provided pursuant to a service contract between HP and an authorized HP third-party provider, and is not available in certain countries. Global service response times are based on commercially reasonable best effort and may vary by country.

NOTE 3: Technical telephone support applies only to HP-configured and third-party HP qualified hardware and software.

NOTE 4: Service levels and response times for HP Care Packs may vary depending on your geographic location. Service starts on date of hardware purchase. Restrictions and limitations apply. For details, visit www.hp.com/go/cpc. HP services are governed by the applicable HP terms and conditions of service provided or indicated to Customer at the time of purchase. Customer may have additional statutory rights according to applicable local laws, and such rights are not in any way affected by the HP terms and conditions of service or the HP Limited Warranty provided with your HP Product.



Technical Specifications – Graphics

Graphics

Dian Law Dawt IM 1 2	Marilations and a second black of the					
DisplayPort™ 1.2	Multimode capable; supports HDCP, DisplayPort™ 1.2 Audio (2 streams), HBR2 link rates and Multi-Stream Technology for a maximum of 3 displays (including the integrated panel)					
Memory	The BIOS has options for selecting the dedicated memory size of 128MB, 256MB or 512MB Additional memory is allocated for graphics as needed using Intel's Dynamic Video Memory Technology (DVMT), to provide an optimal balance between graphics and system memory use.					
Maximum Graphics Memory	Microsoft Windows 7	Windows 8.1	Windows 10			
	Up to 1.7GB	Up to 1.8GB	>4 GB			
	Note: the actual amount of maximum graphics memory can be less than the amounts listed above depending upon your computer's configuration.					
Maximum Color Depth	32 bits/pixel	32 bits/pixel				
Graphics/Video API Support	playback and enha experience Encode/tr Playback Superior i DirectX Video Acce Full AVC/V Advanced Schedule Windows 7, Window DirectX 12.1 OpenGL 4.4 Open CL 1.2 (Intel®	tel® Clear Video Technology H ncement features that improv anscode HD content of high definition content inclu mage quality with sharper, mo leration (DXVA) support for acc /C1/MPEG2/HEVC HW Decode er 2.0, 1.0 ws 8.1, Windows 10, Linux OS S	iding Blu-ray Disc ore colorful images celerating video processing			

Supported Display Resolutions and Refresh Rates

Note: other resolutions may be available but are not recommended as they may not have been tested and qualified by HP. For All in One platforms, resolutions higher than the integrated panel resolution are not supported on the integrated panel.

Resolutio	n	Refresh Rate	VGA	DisplayPort™ 1.2	HDMI	Standard
640 x 480)	60, 75, 85	х	Х	Х	VESA DMT, CVT 0.31M3
720 x 400)	70	Х	Х	х	IBM VGA
800 x 600)	60, 75, 85	Х	Х	Х	VESA DMT, CVT0.48M3



HP ProDesk 600 G3 and HP ProOne 600 G3 Business Desktops PCs

Technical Specifications – Graphics

1024 x 768	60, 75, 85	х	х	Х	VESA DMT, CVT 0.79M3
1152 x 864	60, 75, 85	Х	Х	Х	VESA DMT, CVT 0.83MA
1280 x 720	60, 75, 85	Х	Х	Х	VESA DMT, CVT 0.92M9, CEA-770.3
1280 x 768	60, 60RB, 75, 85	Х	Х	х	VESA DMT, CVT 0.98M9/0.98M9-R
1280 x 800	60, 75, 85	Х	Х	х	VESA DMT
1280 x 960	60, 75, 85	Х	Х	х	VESA DMT
1280 x 1024	60, 75, 85	х	х	х	VESA DMT, CVT 1.31M4
1366 x 768	60, 60RB	х	Х	х	VESA DMT
1440 x 900	60, 60RB	х	х	х	VESA DMT
1600 x 900	60, 60RB, 75, 85	Х	х	х	VESA DMT
1680 x 1050	60, 60RB, 75	х	х	х	VESA DMT, CVT 1.76MA/1.76MA-R
1920 x 1080	60	х	х	х	VESA DMT, CVT 2.07M9, SMPTE 274M
1920 x 1200	60, 60RB, 75, 85	Х*	х	х	DMT, CVT 2.30MA/2.30MA-R
1600 x 1200	60, 75, 85	Х*	х	х	VESA DMT, 1.92M3
1920 x 1440	60, 75, 85		х	х	VESA DMT, CVT 2.76M3
2048 x 1536	60,75		х	х	CVT 3.15M3
2560 x 1440	59.951		Х	х	CVT 3.69M9-R
2560 x 1600	60, 60RB		Х	х	VESA DMT, CVT 4.10MA/4.10MA-R
3840 x 2160	24		Х	х	CVT-RBv1/v2 (8.29M9-R), SMPTE 274M
3840 x 2160	25		х	х	CVT-RBv1/v2 (8.29M9-R), SMPTE 274M
3840 x 2160	30		Х	х	CVT-RBv1/v2 (8.29M9-R), SMPTE 274M
3840 x 2160	50		х	х	CVT-RBv1/v2 (8.29M9-R), SMPTE 274M
3840 x 2160	60		х	х	CVT-RBv1/v2 (8.29M9-R), SMPTE 274M
4096 x 2160	24		х	х	CVT-RBv1/v2 (8.85M-R), SMPTE 274M
4096 x 2160	25		х	х	CVT-RBv1/v2 (8.85M-R), SMPTE 274M
4096 x 2160	30		х	х	CVT-RBv1/v2 (8.85M-R), SMPTE 274M
4096 x 2160	50		х	х	CVT-RBv1/v2 (8.85M-R), SMPTE 274M
4096 x 2160	60		х	х	CVT-RBv1/v2 (8.85M-R), SMPTE 274M
1920 x 1080	60		х	х	VESA (SMPTE 274M)
1920 x 1080	50		х	х	SMPTE 274M
1920 x 1080	30		х	х	SMPTE 274M
1920 x 1080	24		х	Х	SMPTE 274M
1280 x 720	60		х	Х	VESA (CEA-770.3)
1280 x 720	50		х	х	SMPTE 296M



Technical Specifications – Graphics

720 x 480	60	Х	Х	MHL (CEA-770.2)
720 x 576	50	х	х	ITU-R BT.1358
640 x 480	60	х	Х	CEA (VESA DMT)
* 60Hz refresh rate only on VGA				

AMD Radeon™ R7 430 2GB LP 2DP PCIe x16 GF card

Memory	1GB/2GB GDDR5 or 2GB/4GB DDR3
Controller Clock Speed	AMD [®] Radeon™ R7 430 GPU operating up to 780Mhz
Multidisplay Support	A maximum of 2 displays are supported by the card.
Graphics /API support	DIRECTX® 12, Mantle, OpenGL 4.4, Vulkan™
Output Connectors	2x DisplayPort

Resolution	Refresh Rate*	VGA (DVI-VGA adapter)	DisplayPort	Standard
640 x 480	60, 75, 85	Х	Х	VESA DMT, CVT 0.31M3
720 x 400	70	х	Х	IBM VGA
800 x 600	60, 75, 85	Х	Х	VESA DMT, CVT0.48M3
1024 x 768	60, 75, 85	х	Х	VESA DMT, CVT 0.79M3
1152 x 864	60, 75, 85	х	Х	VESA DMT, CVT 0.83MA
1280 x 720	60, 75, 85	х	Х	VESA DMT, CVT 0.92M9, CEA-770.3
1280 x 768	60, 60RB, 75, 85	х	Х	VESA DMT, CVT 0.98M9/0.98M9-R
1280 x 800	60, 75, 85	х	Х	VESA DMT
1280 x 960	60, 75, 85	х	Х	VESA DMT
1280 x 1024	60, 75, 85	х	Х	VESA DMT, CVT 1.31M4
1366 x 768	60, 60RB	х	Х	VESA DMT
1440 x 900	60, 60RB	х	Х	VESA DMT
1600 x 900	60, 60RB, 75, 85	х	Х	VESA DMT
1680 x 1050	60, 60RB, 75	Х	Х	VESA DMT, CVT 1.76MA/1.76MA-R
1920 x 1080	60	Х	Х	VESA DMT, CVT 2.07M9, SMPTE 274M
1920 x 1200	60, 60RB, 75, 85	Х	Х	DMT, CVT 2.30MA/2.30MA-R
1600 x 1200	60, 75, 85	Х	Х	VESA DMT, 1.92M3
1920 x 1440	60, 75, 85	Х	Х	VESA DMT, CVT 2.76M3



HP ProDesk 600 G3 and HP ProOne 600 G3 Business Desktops PCs

Technical Specifications – Graphics

2048 x 1536	60,75	Х	х	CVT 3.15M3
2560 x 1440	59.951		Х	CVT 3.69M9-R
2560 x 1600	60, 60RB		Х	VESA DMT, CVT 4.10MA/4.10MA-R
3840 x 2160	24		Х	CVT-RBv1/v2 (8.29M9-R), SMPTE 274M
3840 x 2160	25		Х	CVT-RBv1/v2 (8.29M9-R), SMPTE 274M
3840 x 2160	30		Х	CVT-RBv1/v2 (8.29M9-R), SMPTE 274M
3840 x 2160	50		Х	CVT-RBv1/v2 (8.29M9-R), SMPTE 274M
3840 x 2160	60		Х	CVT-RBv1/v2 (8.29M9-R), SMPTE 274M
4096 x 2160	24		Х	CVT-RBv1/v2 (8.85M-R), SMPTE 274M
4096 x 2160	25		Х	CVT-RBv1/v2 (8.85M-R), SMPTE 274M
4096 x 2160	30		Х	CVT-RBv1/v2 (8.85M-R), SMPTE 274M
4096 x 2160	50		Х	CVT-RBv1/v2 (8.85M-R), SMPTE 274M
4096 x 2160	60		Х	CVT-RBv1/v2 (8.85M-R), SMPTE 274M
1920 x 1080	60		Х	VESA (SMPTE 274M)
1920 x 1080	50		Х	SMPTE 274M
1920 x 1080	30		Х	SMPTE 274M
1920 x 1080	24		Х	SMPTE 274M
1280 x 720	60		Х	VESA (CEA-770.3)
1280 x 720	50		Х	SMPTE 296M
720 x 480	60		Х	MHL (CEA-770.2)

AMD Radeon™ R7 450 4GB PCIe x16 Graphics Card

Memory	4GB 128-bit wide frame buffer operating at 1125MHz.
Controller Clock Speed	AMD® Radeon™ R9 450 GPU operating at 925 MHz
Multi-display Support	A maximum of 4 displays are supported by the card. A maximum of 2 legacy displays (Native VGA, DVI, or displays connected with passive DisplayPort™ 1.2 adapters are considered as legacy)
Graphics /API support	DIRECTX 12, Open GL 4.3, Open CL1.2, UVD 3
Output Connectors	1 v Dual Link DULL 1v DisplayBortM 1 2:1v HDMI: Includes DULto VCA adaptor

Output Connectors 1 x Dual-Link DVI-I, 1x DisplayPort[™] 1.2; 1x HDMI; Includes DVI to VGA adapter

Supported Display Resolutions and Refresh Rates

Note: other resolutions may be available but are not recommended as they may not have been tested and qualified by HP

Resolution	Refresh Rate*	VGA (DVI-VGA adanter)	DVI-D	DisplayPort ^m 1.2	HDMI	Standard
640 x 480	60, 75, 85	Х	Х	Х	Х	VESA DMT, CVT 0.31M3
720 x 400	70	Х	Х	Х	Х	IBM VGA
800 x 600	60, 75, 85	Х	Х	Х	Х	VESA DMT, CVT0.48M3

HP ProDesk 600 G3 and HP ProOne 600 G3 Business Desktops PCs

Technical Specifications – Graphics

1024 x 768	60, 75, 85	x	х	х	x	VESA DMT, CVT 0.79M3
1152 x 864	60, 75, 85	X	X	x	X	VESA DMT, CVT 0.83MA
1280 x 720	60, 75, 85	х	х	х	x	VESA DMT, CVT 0.92M9, CEA-770.3
1280 x 768	60, 60RB, 75, 85	х	х	х	x	VESA DMT, CVT 0.98M9/0.98M9-R
1280 x 800	60, 75, 85	х	х	х	x	VESA DMT
1280 x 960	60, 75, 85	х	х	х	x	VESA DMT
1280 x 1024	60, 75, 85	х	х	х	x	VESA DMT, CVT 1.31M4
1366 x 768	60, 60RB	х	х	х	x	VESA DMT
1440 x 900	60, 60RB	х	х	х	x	VESA DMT
1600 x 900	60, 60RB, 75, 85	х	х	х	x	VESA DMT
1680 x 1050	60, 60RB, 75	Х	X	х	x	VESA DMT, CVT 1.76MA/1.76MA-R
1920 x 1080	60	х	х	х	x	VESA DMT, CVT 2.07M9, SMPTE 274M
1920 x 1200	60, 60RB, 75, 85	х	х	х	x	DMT, CVT 2.30MA/2.30MA-R
1600 x 1200	60, 75, 85	Х	х	х	x	VESA DMT, 1.92M3
1920 x 1440	60, 75, 85	Х	х	х	x	VESA DMT, CVT 2.76M3
2048 x 1536	60,75	Х	х	х	x	CVT 3.15M3
2560 x 1440	59.951		х	х	X	CVT 3.69M9-R
2560 x 1600	60, 60RB		х	х	x	VESA DMT, CVT 4.10MA/4.10MA-R
3840 x 2160	24			х	x	CVT-RBv1/v2 (8.29M9-R), SMPTE 274M
3840 x 2160	25			х	X	CVT-RBv1/v2 (8.29M9-R), SMPTE 274M
3840 x 2160	30		х	х	X	CVT-RBv1/v2 (8.29M9-R), SMPTE 274M
3840 x 2160	50			х		CVT-RBv1/v2 (8.29M9-R), SMPTE 274M
3840 x 2160	60			х		CVT-RBv1/v2 (8.29M9-R), SMPTE 274M
4096 x 2160	24			х	X	CVT-RBv1/v2 (8.85M-R), SMPTE 274M
4096 x 2160	25			х	X	CVT-RBv1/v2 (8.85M-R), SMPTE 274M
4096 x 2160	30			х	X	CVT-RBv1/v2 (8.85M-R), SMPTE 274M
4096 x 2160	50			х		CVT-RBv1/v2 (8.85M-R), SMPTE 274M
4096 x 2160	60			х		CVT-RBv1/v2 (8.85M-R), SMPTE 274M
1920 x 1080	60	1	х	х	x	VESA (SMPTE 274M)
1920 x 1080	50	1	х	Х	x	SMPTE 274M
1920 x 1080	30		х	Х	X	SMPTE 274M
1920 x 1080	24	1	х	х	x	SMPTE 274M
1280 x 720	60	1	х	х	x	VESA (CEA-770.3)
1280 x 720	50		х	Х	X	SMPTE 296M
720 x 480	60	1	х	х	x	MHL (CEA-770.2)



Technical Specifications – Graphics

* >60 refresh rates only for analog (VGA) signaling

AMD Radeon™ RX 460 2GB FH PCIe x16 Graphics Card

Memory	2GB 128-bit wide frame buffer operating at 1750MHz.
Controller Clock Speed	AMD® Radeon™ RX 460 GPU operating at up to 1.2GHz
Multi-display Support	A maximum of 4 displays are supported by the card.
Graphics /API support	DIRECTX 12, Open GL 4.5, Open CL 2.0, AMD Video Coding Engine (VCE) 3.4 and AMD Universal Video Decoder(UVD)
Output Connectors	1 x Dual-Link DVI-D, 1x DisplayPort™ 1.2; 1x HDMI

Supported Display Resolutions and Refresh Rates

Note: other resolutions may be available but are not recommended as they may not have been tested and qualified by HP

Resolution	Refresh Rate*	DVI-D	DisplayPort™ 1.2	HDMI	Standard
640 x 480	60, 75, 85	Х	Х	х	VESA DMT, CVT 0.31M3
720 x 400	70	Х	Х	х	IBM VGA
800 x 600	60, 75, 85	Х	Х	х	VESA DMT, CVT0.48M3
1024 x 768	60, 75, 85	Х	Х	х	VESA DMT, CVT 0.79M3
1152 x 864	60, 75, 85	Х	Х	х	VESA DMT, CVT 0.83MA
1280 x 720	60, 75, 85	Х	Х	х	VESA DMT, CVT 0.92M9, CEA-770.3
1280 x 768	60, 60RB, 75, 85	Х	Х	х	VESA DMT, CVT 0.98M9/0.98M9-R
1280 x 800	60, 75, 85	Х	Х	х	VESA DMT
1280 x 960	60, 75, 85	Х	Х	х	VESA DMT
1280 x 1024	60, 75, 85	Х	Х	х	VESA DMT, CVT 1.31M4
1366 x 768	60, 60RB	Х	Х	х	VESA DMT
1440 x 900	60, 60RB	Х	Х	х	VESA DMT
1600 x 900	60, 60RB, 75, 85	Х	Х	х	VESA DMT
1680 x 1050	60, 60RB, 75	Х	Х	х	VESA DMT, CVT 1.76MA/1.76MA-R
1920 x 1080	60	Х	Х	х	VESA DMT, CVT 2.07M9, SMPTE 274M
1920 x 1200	60, 60RB, 75, 85	Х	Х	х	DMT, CVT 2.30MA/2.30MA-R
1600 x 1200	60, 75, 85	Х	Х	х	VESA DMT, 1.92M3
1920 x 1440	60, 75, 85	Х	Х	х	VESA DMT, CVT 2.76M3

HP ProDesk 600 G3 and HP ProOne 600 G3 Business Desktops PCs

Technical Specifications – Graphics

r					
2048 x 1536	60, 75	Х	х	Х	CVT 3.15M3
2560 x 1440	59.951	Х	Х	х	CVT 3.69M9-R
2560 x 1600	60, 60 RB	Х	Х	х	VESA DMT, CVT 4.10MA/4.10MA-R
3840 x 2160	24		Х	х	CVT-RBv1/v2 (8.29M9-R), SMPTE 274M
3840 x 2160	25		Х	х	CVT-RBv1/v2 (8.29M9-R), SMPTE 274M
3840 x 2160	30	Х	Х	х	CVT-RBv1/v2 (8.29M9-R), SMPTE 274M
3840 x 2160	50		Х	х	CVT-RBv1/v2 (8.29M9-R), SMPTE 274M
3840 x 2160	60		Х	х	CVT-RBv1/v2 (8.29M9-R), SMPTE 274M
4096 x 2160	24		Х	х	CVT-RBv1/v2 (8.85M-R), SMPTE 274M
4096 x 2160	25		Х	х	CVT-RBv1/v2 (8.85M-R), SMPTE 274M
4096 x 2160	30		Х	х	CVT-RBv1/v2 (8.85M-R), SMPTE 274M
4096 x 2160	50		Х	х	CVT-RBv1/v2 (8.85M-R), SMPTE 274M
4096 x 2160	60		Х	х	CVT-RBv1/v2 (8.85M-R), SMPTE 274M
1920 x 1080	60	Х	Х	х	VESA (SMPTE 274M)
1920 x 1080	50	Х	Х	х	SMPTE 274M
1920 x 1080	30	Х	Х	х	SMPTE 274M
1920 x 1080	24	Х	Х	х	SMPTE 274M
1280 x 720	60	Х	Х	х	VESA (CEA-770.3)
1280 x 720	50	Х	Х	х	SMPTE 296M
720 x 480	60	Х	Х	х	MHL (CEA-770.2)

NVIDIA® GeForce® GT 730 1GB PCIe x8 HDMI Graphics Card

Memory	1GB GDDR5 64-bit wide frame buffer operating at 2.5GHz.
Controller Clock Speed	NVIDIA® Kepler™ GPU operating at 901 MHz
Multi-display Support	A maximum of 2 displays are supported by the card
Graphics /API support	Supports Microsoft DirectX 12, OpenGL 4.4 and OpenCL 2 API, Shade Model 5 and DirectCompute 11
Output Connectors	1 x Dual-Link DVI-I; 1x HDMI; Includes DVI to VGA adapter

Supported Display Resolutions and Refresh Rates

Note: other resolutions may be available but are not recommended as they may not have been tested and qualified by HP



Technical Specifications – Graphics

Resolution	Refresh Rate*	VGA (DVI-VGA adanter)	DVI-D	HDMI	Standard
640 x 480	60, 75, 85	х	Х	Х	VESA DMT, CVT 0.31M3
720 x 400	70	х	Х	Х	IBM VGA
800 x 600	60, 75, 85	х	Х	Х	VESA DMT, CVT0.48M3
1024 x 768	60, 75, 85	х	Х	Х	VESA DMT, CVT 0.79M3
1152 x 864	60, 75, 85	х	Х	Х	VESA DMT, CVT 0.83MA
1280 x 720	60, 75, 85	х	Х	Х	VESA DMT, CVT 0.92M9, CEA-770.3
1280 x 768	60, 60RB, 75, 85	х	Х	Х	VESA DMT, CVT 0.98M9/0.98M9-R
1280 x 800	60, 75, 85	х	Х	Х	VESA DMT
1280 x 960	60, 75, 85	х	Х	Х	VESA DMT
1280 x 1024	60, 75, 85	х	Х	Х	VESA DMT, CVT 1.31M4
1366 x 768	60, 60RB	х	Х	Х	VESA DMT
1440 x 900	60, 60RB	х	Х	Х	VESA DMT
1600 x 900	60, 60RB, 75, 85	х	Х	Х	VESA DMT
1680 x 1050	60, 60RB, 75	х	Х	Х	VESA DMT, CVT 1.76MA/1.76MA-R
1920 x 1080	60	х	Х	Х	VESA DMT, CVT 2.07M9, SMPTE 274M
1920 x 1200	60, 60RB, 75, 85	х	Х	Х	DMT, CVT 2.30MA/2.30MA-R
1600 x 1200	60, 75, 85	х	Х	Х	VESA DMT, 1.92M3
1920 x 1440	60, 75, 85	х	Х	Х	VESA DMT, CVT 2.76M3
2048 x 1536	60,75	х	Х	Х	CVT 3.15M3
2560 x 1440	59.951		Х	Х	CVT 3.69M9-R
2560 x 1600	60, 60RB		Х	Х	VESA DMT, CVT 4.10MA/4.10MA-R
3840 x 2160	24			Х	CVT-RBv1/v2 (8.29M9-R), SMPTE 274M
3840 x 2160	25			Х	CVT-RBv1/v2 (8.29M9-R), SMPTE 274M
3840 x 2160	30		Х	Х	CVT-RBv1/v2 (8.29M9-R), SMPTE 274M
3840 x 2160	50				CVT-RBv1/v2 (8.29M9-R), SMPTE 274M
3840 x 2160	60				CVT-RBv1/v2 (8.29M9-R), SMPTE 274M
4096 x 2160	24			Х	CVT-RBv1/v2 (8.85M-R), SMPTE 274M
4096 x 2160	25			Х	CVT-RBv1/v2 (8.85M-R), SMPTE 274M
4096 x 2160	30			Х	CVT-RBv1/v2 (8.85M-R), SMPTE 274M



Technical Specifications – Graphics

4096 x 2160	50			CVT-RBv1/v2 (8.85M-R), SMPTE 274M
4096 x 2160	60			CVT-RBv1/v2 (8.85M-R), SMPTE 274M
1920 x 1080	60	Х	Х	VESA (SMPTE 274M)
1920 x 1080	50	Х	Х	SMPTE 274M
1920 x 1080	30	Х	Х	SMPTE 274M
1920 x 1080	24	Х	Х	SMPTE 274M
1280 x 720	60	Х	Х	VESA (CEA-770.3)
1280 x 720	50	Х	Х	SMPTE 296M
720 x 480	60	Х	Х	MHL (CEA-770.2)

* >60 refresh rates only for analog (VGA) signaling

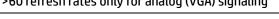
		•						
Introduction		Get impressive graphics and high resolution dual-display performance in a low profile, PCI Express x8 graphics add-in card based on the NVIDIA® Kepler™ Graphics Processor. Improve your everyday PC, Web conferencing, and video or photo editing.						
Memory		2GB GD	DR5 64-b	it wide fra	ame buffe	er operating at 900 MHz		
Controller Clock	Speed	NVIDIA	[®] Kepler™	GPU ope	rating at 9	902 MHz		
Multi-display Su	pport	A maxii	mum of 4	displays a	are suppo	rted by the card.		
Graphics /API su	pport		ts Microso d DirectCo			nGL 4.4 and OpenCL 2 APIs, Shade Model 5, UVD 4.2, VCE		
Output Connecto	rs	1 x Dual-Link DVI-I, 1x DisplayPort™ 1.2; Includes DVI to VGA adapter Display Port output is multi-mode capable, support Audio, HBR2 and MST						
Resolution	Refresh	Rate*	VGA (DVI-VGA adanter)	DVI-D	DisplayPort™ 1.2	Standard		
640 x 480	60, 75	60, 75, 85 X X X VESA DMT, CVT 0.31M3						
720 x 400	70	70 X X				IBM VGA		
800 x 600	60, 75	, 85	Х	Х	Х	VESA DMT, CVT0.48M3		
1024 x 768	60, 75	, 85	Х	Х	Х	VESA DMT, CVT 0.79M3		
1152 x 864	60, 75	, 85	Х	Х	Х	VESA DMT, CVT 0.83MA		



HP ProDesk 600 G3 and HP ProOne 600 G3 Business Desktops PCs

Technical Specifications – Graphics

1280 x 720	60, 75, 85	х	х	Х	VESA DMT, CVT 0.92M9, CEA-770.3
1280 x 768	60, 60RB, 75, 85	х	х	Х	VESA DMT, CVT 0.98M9/0.98M9-R
1280 x 800	60, 75, 85	Х	Х	Х	VESA DMT
1280 x 960	60, 75, 85	Х	Х	Х	VESA DMT
1280 x 1024	60, 75, 85	Х	Х	Х	VESA DMT, CVT 1.31M4
1366 x 768	60, 60RB	Х	Х	Х	VESA DMT
1440 x 900	60, 60RB	Х	Х	Х	VESA DMT
1600 x 900	60, 60RB, 75, 85	Х	Х	Х	VESA DMT
1680 x 1050	60, 60RB, 75	Х	Х	Х	VESA DMT, CVT 1.76MA/1.76MA-R
1920 x 1080	60	Х	Х	Х	VESA DMT, CVT 2.07M9, SMPTE 274M
1920 x 1200	60, 60RB, 75, 85	х	Х	Х	DMT, CVT 2.30MA/2.30MA-R
1600 x 1200	60, 75, 85	х	х	х	VESA DMT, 1.92M3
1920 x 1440	60, 75, 85	х	х	х	VESA DMT, CVT 2.76M3
2048 x 1536	60,75	х	Х	Х	CVT 3.15M3
2560 x 1440	59.951		х	Х	CVT 3.69M9-R
2560 x 1600	60, 60RB		х	Х	VESA DMT, CVT 4.10MA/4.10MA-R
3840 x 2160	24			Х	CVT-RBv1/v2 (8.29M9-R), SMPTE 274M
3840 x 2160	25			Х	CVT-RBv1/v2 (8.29M9-R), SMPTE 274M
3840 x 2160	30		Х	Х	CVT-RBv1/v2 (8.29M9-R), SMPTE 274M
3840 x 2160	60			Х	CVT-RBv1/v2 (8.29M9-R), SMPTE 274M
4096 x 2160	24			Х	CVT-RBv1/v2 (8.85M-R), SMPTE 274M
4096 x 2160	25			Х	CVT-RBv1/v2 (8.85M-R), SMPTE 274M
4096 x 2160	30			Х	CVT-RBv1/v2 (8.85M-R), SMPTE 274M
4096 x 2160	60			Х	CVT-RBv1/v2 (8.85M-R), SMPTE 274M
1920 x 1080	60		х	х	VESA (SMPTE 274M)
1920 x 1080	50		х	Х	SMPTE 274M
1920 x 1080	30		х	х	SMPTE 274M
1920 x 1080	24		х	Х	SMPTE 274M
1280 x 720	60		х	Х	VESA (CEA-770.3)
1280 x 720	50		х	Х	SMPTE 296M
720 x 480	60		х	Х	MHL (CEA-770.2)
720 x 576	50		х	Х	ITU-R BT.1358
640 x 480	60		х	х	CEA (VESA DMT)





HARD DISK AND SOLID STATE STORAGE

NOTE: For hard drives and solid state drives, GB = 1 billion bytes. TB = 1 trillion bytes. Actual formatted capacity is less. Up to 16 GB (for Windows 7) and 36 GB (for Windows 8.1/10) of system disk is reserved for the system recovery software.

HP 1 TB 7.2K SATA 6.0G	b/s 2.5" Hard Disk D	rive	
Capacity	1,000,204,886,016 bytes		
Rotational Speed	7,200 rpm		
Interface	SATA 6 Gb/s		
Buffer Size	32 MB		
Logical Blocks	1,953,525,168		
	Single Track:	2.0 ms	
Seek Time (typical reads, includes controller overhead, includes controller overhead,	Average:	12 ms	
including settling)	Full-Stroke:	25 ms	
Height (nominal)	0.374 in/9.5 mm		
	Media diameter: 2.5 in/63.5 mm		
Width (nominal)	Physical size: 2.75 in/70 mm		
Operating Temperature	41° to 131° F (5° to 55° C)		

^{*}NUTE: For hard drives and solid state drives, GB = 1 billion bytes. TB = 1 trillion bytes. Actual formatted capacity is less. Up 36 GB (for Windows 10) of system disk is reserved for the system recovery software.

HP 500 GB 7.2K SATA 6.0Gb/s 2.5" Hard Disk Drive*			
Capacity	500,107,862,016 bytes		
Rotational Speed	7,200 rpm		
Interface	SATA 6 Gb/s		
Buffer Size	16 MB		
Logical Blocks	976,773,168		
Seek Time (typical reads, includes controller overhead,	Single Track:	2.0 ms	
including settling)	Average:	12 ms	



	Full-Stroke:	25 ms		
Height (nominal)	0.267 in/6.8 mm	0.267 in/6.8 mm		
Wideh (nominal)	Media diameter: 2.5 in/63.5 mm			
Width (nominal)	Physical size: 2.75 in/7	0 mm		
Operating Temperature41° to 131° F (5° to 55° C)		C)		
*NOTE: For hard drives and so	lid state drives GB = 1 hillion	hytes TB = 1 trillion bytes Actual formatted capacity is less. Up to		

*NOTE: For hard drives and solid state drives, GB = 1 billion bytes. TB = 1 trillion bytes. Actual formatted capacity is less. Up to 36 GB (for Windows 10) of system disk is reserved for the system recovery software.

500GB* 7.2K rpm SATA 6.0Gb/s 3.5" Hard Disk Drive

Formatted Capacity	500,107,862,016 bytes		
Spindle Speed	7,200 rpm		
Interface	Serial ATA 3.0 (6.0 Gb/s)		
Buffer Size	16 MB		
Logical Blocks	976,773,168		
	Single Track:	2.0 ms	
Seek Time (average)	Average:	11 ms	
	Full-Stroke:	21 ms	
Height (nominal)	1 in/2.54 cm		
	Media diameter: 3.5 in/8.89 cm		
Width (nominal)	Physical size: 4 in/10.2 cm		
Operating Temperature	41° to 131° F (5° to 55° C)		
*NOTE: For bard drives and s	solid state drives GB = 1	hillion bytes TB = 1 trillion bytes Actual formatted capacity is less. Up to 36	

*NOTE: For hard drives and solid state drives, GB = 1 billion bytes. TB = 1 trillion bytes. Actual formatted capacity is less. Up to 36 GB (for Windows 10) of system disk is reserved for the system recovery software.

HP 1 TB* 7.2K rpm SATA 6.0Gb/s 3.5" Hard Disk Drive*		
Formatted Capacity	1,000,204,886,016 bytes	
Rotational Speed	7,200 rpm	
Interface	Serial ATA 3.0 (6.0 Gb/s)	
Buffer Size	32 MB	



Logical Blocks	1,953,525,168		
	Single Track:	2.0 ms	
Seek Time (average)	Average:	11 ms	
	Full-Stroke:	21 ms	
Height (nominal)	1 in/2.54 cm		
Width (nominal)	Media diameter: 3.5 in/8.89 cm		
wiath (norninal)	Physical size: 4 in/10.2 cm		
Operating Temperature	41° to 131° F (5° to 55° C)		
* For hard drives and sol	id state drives, GB = 1 billion b	ytes. TB = 1 trillion bytes. Actual formatted capacity is less. Up to 36 GB	

* For hard drives and solid state drives, GB = 1 billion bytes. TB = 1 trillion bytes. Actual formatted capacity is less. Up to 36 GI (for Windows 10) of system disk is reserved for the system recovery software.

HP 2 TB* 7.2K rpm SATA 6.0Gb/s 3.5" Hard Disk Drive*

Formatted Capacity	2 TB		
Rotational Speed	7,200 rpm		
Interface	SATA 6Gb/s NCQ		
Cache, Multisegmented (MB)	64 MB		
	Read	<8.5 ms	
Seek Time (average)	Write	<9.5 ms	
Height	1.028 in/26.11 mm		
Width	4.0 in/101.6 mm		
Depth	5.787 in/146.99 mm		
Weight	1.38 lb/626 g		
Operating Temperature	32° to 140° F (0° to 60° C)		
*NOTE: For hard drive	s and solid state drives, GB = 1	billion bytes. TB = 1 trillion bytes. Actual formatted capacity is less. Up to 16	

GB (for Windows 7) and 36 GB (for Windows 8.1/10) of system disk is reserved for the system recovery software.

HP 1 TB* SATA 6G 2.5" 8GB Solid State Hybrid Drive (SSHD)*		
Formatted Capacity	1 TB	
Spindle Speed	5,400 rpm +/- 0.2%	
Drive Type	Solid State Hybrid Drive (SSHD) technology with NAND Flash	
Interface	SATA 6 Gb/s	



Cache Buffer	64 MB			
NAND Flash Commercial Multilevel Cell (cMLC)	8 GB			
Number of Sectors	976,773,168	976,773,168		
	Single Track:	2.0 ms		
Seek Time (typical reads)	Average:	12 ms		
Height	0.374 +/008 in (9.5 +/- 0.2 mm)			
Width	2.750 +/- 0.010 in (69.85 +/- 0.25 mm)			
Length	3.951 +0.008 / -0.010 in (100.35 +0.20 / -0.25 mm)			
Weight	0.254 lb/115 g (max)			
Operating Temperature	32° to 140° F (0° to 60° C)			
* For hard drives and solid sta	te drives, GB = 1 billion by	ytes. TB = 1 trillion bytes. Actual formatted capacity is less. Up to 16 GB		

(for Windows 7) and 36 GB (for Windows 8.1/10) of system disk is reserved for the system recovery software.

HP 500 GB SATA 6G 2.5" 8GB Solid State Hybrid Drive (SSHD)*				
Formatted Capacity	500 GB			
Spindle Speed	5,400 rpm +/- 0.2%			
Drive Type	Solid State Hybrid Drive	e (SSHD) technology with NAND Flash		
Interface	SATA 6 Gb/s			
Cache Buffer	64 MB			
NAND Flash Commercial Multilevel Cell (cMLC)	8 GB			
Number of Sectors	976,773,168	976,773,168		
	Single Track:	2.0 ms		
Seek Time (typical reads)	Average:	12 ms		
Height	0.268 +/008 in (6.8 +/- 0.2 mm)			
Width	2.750 +/- 0.010 in (69.85 +/- 0.25 mm)			
Length	3.951 +0.008 / -0.010	3.951 +0.008 / -0.010 in (100.35 +0.20 / -0.25 mm)		
Weight	0.209 lb/95 g (max)			



Technical Specifications – Hard Disk and Solid State Storage

Operating Temperature	41° to 131° F (5° to 55° C)
*NOTE: For hard drives and solid state drives, GB = 1 billion bytes. TB = 1 trillion bytes. Actual formatted capacity is less. Up to 16 GB (for Windows 7) and 36 GB (for Windows 8.1/10) of system disk is reserved for the system recovery software.	

HP 1-TB SATA 6G 3.5" 8GB Solid State Hybrid Drive (SSHD)*

Operating Temperature	41° to 131° F (5° to 55° C)			
Weight	0.88 lb/400 g			
Length	5.79 in / 14.7 cm			
Width	4 in / 10.2 cm			
Height	0.783 in / 2.01 cm	0.783 in / 2.01 cm		
Seek Time (typical reads)	Average:	11 ms		
	Single Track:	2.0 ms		
Number of Sectors	1,953,525,168	1,953,525,168		
NAND Flash Multilevel Cell (MLC)	8 GB			
Cache Buffer	64 MB			
Interface	Serial ATA (SATA)	Serial ATA (SATA)		
Drive Type	Solid State Hybrid D	Solid State Hybrid Drive (SSHD) technology with NAND Flash		
Spindle Speed	7,200 rpm			
Formatted Capacity	1 TB			

*NOTE: For hard drives and solid state drives, GB = 1 billion bytes. TB = 1 trillion bytes. Actual formatted capacity is less. Up to 16 GB (for Windows 7) and 36 GB (for Windows 8.1/10) of system disk is reserved for the system recovery software.

500GB* 2.5" FIPS 140-2 SED Solid State Drive*		
Formatted Capacity	500 GB	
Architecture	Self-Encrypting (SED) Solid State Drive with SATA interface.	
Interface	Serial ATA (6.0 Gb/s)	



Form Factor	2.5 inch		
Height	6.80 mm ± 0.20		
Width	69.85 mm ± 0.25		
Length	100.35 mm ± 0.25/0.20		
Weight (typical)	<95 g (0.209 lb)		
Bandwidth Performance	Sustained data transfer rate OD	100 MB/s max	
	I/O data-transfer rate	600 MB/s max	
Power	Power consumption: Idle, active: 0.70W Sleep 0.18W		
Environmental	Operating Temperature:		32° to 140° F (0° to 60° C)
(all conditions, non-condensing)	Relative Humidity:		5% to 95%
	Shock:		Maximum 400 G/2 ms

*NOTE: For hard drives and solid state drives, GB = 1 billion bytes. TB = 1 trillion bytes. Actual formatted capacity is less. Up to 16 GB (for Windows 7) and 36 GB (for Windows 8.1/10) of system disk is reserved for the system recovery software.

256GB* TLC SED SSD 2.5" FIPS Drive*		
Unformatted Capacity	256 GB	
Architecture	Self-Encrypting (SED) Solid State Drive with SATA interface.	
Interface	Serial ATA (6.0 Gb/s)	
Form Factor	2.5 inch	
Height	7 mm	
Width	69.85 mm	
Length	100.45 mm	
Weight (typical)	10 g (0.022 lb) max	



Bandwidth Performance	Sequential read (128KB transfer)	530	
	Sequential write (128KB transfer)	500	
	Random read (4KB transfer)	55,000	
	Random write (4KB transfer)	83,000	
Power	SATA Power consumption Active, average: 700 Active maximum (1)		
Environmental (all conditions, non-condensing)	Operating Temperature		32° to 158° F (0° to 70° C)
	Relative Humidity		5% to 95%
	Non-operating Shock		1500 G/0.5ms
	Non-operating Vibration		5-800Hz @ 3.10G

*NOTE: For hard drives and solid state drives, GB = 1 billion bytes. TB = 1 trillion bytes. Actual formatted capacity is less. Up to 16 GB (for Windows 7) and 36 GB (for Windows 8.1/10) of system disk is reserved for the system recovery software.

512GB* TLC SED SSD 2.5" FIPS Drive*		
Unformatted Capacity	512 GB	
Architecture	Self-Encrypting (SED) Solid State Drive with SATA interface.	
Interface	Serial ATA (6.0 Gb/s)	
Form Factor	2.5 inch	
Height	7 mm	
Width	69.85 mm	
Length	100.45 mm	



Weight (typical)	10 g (0.022 lb) max		
Bandwidth Performance	Sequential read (128KB transfer)	530	
	Sequential write (128KB transfer)	500	
	Random read (4KB transfer)	92,000	
	Random write (4KB transfer)	83,000	
Power	SATA Power consumption Active, average:		
Environmental (all conditions, non-condensing)	Operating Temperature		32° to 158° F (0° to 70° C)
	Relative Humidity		5% to 95%
	Non-operating Shock		1500 G/0.5ms
	Non-operating Vibration		5-800Hz @ 3.10G

GB (for Windows 7) and 36 GB (for Windows 8.1/10) of system disk is reserved for the system recovery software.

500 GB* SATA 2.5" Self-Encrypting (SED) Opal 2 Solid State Drive*		
Unformatted Capacity	500GB	
Architecture	Self-Encrypting (SED) Solid State Drive with 25nm MLC NAND Flash and SATA interface	
Interface	Serial ATA 2.0 (3.0 Gb/s)	
NAND Flash	25nm MLC NAND Flash	
Height	.275 in/7mm	
Width	2.75 in/69.85 mm	



QuickSpecs

Technical Specifications – Hard Disk and Solid State Storage

Length	3.95 in/100.5 mm		
Weight	0.161 lb (73 g)		
Bandwidth Performance	Sustained Sequential 128k Read:	Up to 450 MB/s	
	Sustained Sequential 128k Write:	Up to 260 MB/s	
	Random 4k Read:	Up to 46K IOPs	
	Random 4k Write:	Up to 56K IOPs	
Latency	Read:	55 µs	
	Write:	55 µs	
Power	SATA power consumption:	160 mW (active average); <85 mW (idle average)	
Useful Drive Life	72TB written, up to 40GB/day for 5 years		
	Operating Temperature:	32° to 158° F (0° to 70° C)	
Environmental (all conditions, non-condensing)	Relative Humidity:	5% to 95%	
	Shock:	1,500 G/1 ms	

*NOTE: For hard drives and solid state drives, GB = 1 billion bytes. TB = 1 trillion bytes. Actual formatted capacity is less. Up to 16 GB (for Windows 7) and 36 GB (for Windows 8.1/10) of system disk is reserved for the system recovery software.

256 GB SATA 2.5" TLC SED SSD Opal 2 Drive*	
Unformatted Capacity	256 GB 500,118,192 (User Addressable Sectors)
Architecture	Self-Encrypting (SED) Solid State Drive with NAND Flash and SATA interface. Trusted Computing Group (TCG) OPAL 2.0 compliant encrypted solid state drive
Interface	Serial ATA (6.0 Gb/s)



Form Factor	2.5 inch		
Height	6.80 mm ± 0.20		
Width	69.85 mm ± 0.25		
Length	100.20 mm ± 0.25		
Typical Weight	37.4 g		
Bandwidth Performance	Sustained Sequential Read: Up to 520 MB/s		
	Sustained Sequential Write:		
Power	Power consumption: Active: 3.891W; Idle		: 0.085W
Mean Time Between Failure (MTBF)	1,500,000 hours		
Environmental	Operating Temperature:		32° to 158° F (0° to 70° C)
(all conditions, non-condensing)	Relative Humidity:		5% to 95%
	Shock:		1,500 G/0.5 ms

GB (for Windows 7) and 36 GB (for Windows 8.1/10) of system disk is reserved for the system recovery software.

512 GB SATA 2.5" TLC SED SSD Opal 2 Drive*		
Unformatted Capacity	512 GB 1,000,215,216 (User Addressable Sectors)	
Architecture	Self-Encrypting (SED) Solid State Drive with NAND Flash and SATA interface. Trusted Computing Group (TCG) OPAL 2.0 compliant encrypted solid state drive	
Interface	Serial ATA (6.0 Gb/s)	
Form Factor	2.5 inch	
Height	7 mm ± 0.20	
Width	69.85 mm ± 0.25	
Length	100.20 mm ± 0.25	



Sustained Sequential Read:				
Sustained Sequential Write:				
Power consumption:Maximum active power: ≤4,400mWPower consumption:Average power: 70mWSlumber low power mode: 42mW – 52mW		0mW		
Up to 1,750,000 hours				
Operating Temperature: 0°C to 70°C (32°F to 158°F)		Operating Temperature:		0°C to 70°C (32°F to 158°F)
Non-operating temperature and storage		-55°C to +85°C (-67°F to 185°F)		
Operating and non-operating shock 1,500		1,500 G/0.5 ms		
	Read: Sustained Sequential Write: Power consumption: Jp to 1,750,000 hours Operating Temperature: Non-operating temperatu	Read: Up to 515 MB/S Sustained Sequential Write: Up to 490 MB/s Power consumption: Maximum active p Average power: 7 Slumber low power Jp to 1,750,000 hours Slumber low power Operating Temperature: Non-operating temperature and storage		

256GB Turbo Drive G2 TLC Solid State Drive		
Unformatted Capacity	256 GB	
Architecture	Solid State Drive with TLC NAND Flash and PCIE interface. Complies with NVMe Standard Power Saving Modes: L1 substates support Multi Queue support	
Interface	PCI-E Gen3 x 4	
Form Factor	M.2 2280	
Height	3.73 mm	
Width	22.00 ± 0.15 mm	
Length	80.00 ± 0.15 mm	
Weight	Up to 8 g	

Bandwidth Performance	Sustained Sequential Read:	Up to 2600 MB/s	
	Sustained Sequential Write:	Up to 1000 MB/s	
Power	Power consumption:	Active: Typical 6.1W Idle: Typical 80mW L1.2: Typical 5mW	;
Mean Time Between Failure (MTBF)	1,500,000 hours		
Environmental	Operating Temperature:		32° to 158° F (0° to 70° C)
(all conditions, non-condensing)	Relative Humidity:		5% to 95%
	Shock:		1,500 G/0.5 ms

512GB Turbo Drive G2 TLC Solid State Drive			
Unformatted Capacity	512 GB		
Architecture	Solid State Drive with TLC NAND Flash and PCIE interface. Complies with NVMe Standard Power Saving Modes: L1 substates support Multi Queue support		
Interface	PCI-E Gen3 x 4		
Form Factor	M.2 2280		
Height	3.73 mm		
Width	22.00 ± 0.15 mm		
Length	80.00 ± 0.15 mm		
Weight	Up to 8 g		
Bandwidth Performance	Sustained Sequential Read:	Up to 2600 MB/s	
	Sustained Sequential Write:	Up to 1200 MB/s	



Power	Power consumption:	Active: Typical 6.1W; Idle: Typical 80mW L1.2: Typical 5mW	
Mean Time Between Failure (MTBF)	1,500,000 hours		
Environmental	Operating Temperature:		32° to 158° F (0° to 70° C)
(all conditions, non-condensing)	Relative Humidity:		5% to 95%
	Shock:		1,500 G/0.5 ms

1TB Turbo Drive G2 TLC Solid State Drive				
Unformatted Capacity	1 TB			
Architecture	Complies with NVMe Sta	Solid State Drive with TLC NAND Flash and PCIE interface. Complies with NVMe Standard Power Saving Modes: L1 substates support Multi Queue support		
Interface	PCI-E Gen3 x 4			
Form Factor	M.2 2280	M.2 2280		
Height	3.73 mm	3.73 mm		
Width	22.00 ± 0.15 mm	22.00 ± 0.15 mm		
Length	80.00 ± 0.15 mm	80.00 ± 0.15 mm		
Weight	Up to 8 g	Up to 8 g		
Bandwidth Performance	Sustained Sequential Read:	Up to 2600 MB/s		
	Sustained Sequential Write:	Up to 1400 MB/s		
Power	Power consumption:	Active: Typical 6.1W; Idle: Typical 80mW L1.2: Typical 5mW		



Mean Time Between Failure (MTBF)	1,500,000 hours	
Environmental (all conditions, non-condensing)	Operating Temperature:	32° to 158° F (0° to 70° C)
	Relative Humidity:	5% to 95%
	Shock:	1,500 G/0.5 ms

Capacity	1,000,204,886,016 bytes		
Rotational Speed	7,200 rpm		
Interface	SATA 6 Gb/s		
Buffer Size	32 MB		
Logical Blocks	1,953,525,168		
	Single Track:	2.0 ms	
Seek Time (typical reads, includes controller overhead,	Average:	12 ms	
including settling)	Full-Stroke:	25 ms	
Height (nominal)	0.374 in/9.5 mm		
	Media diameter: 2.5 in/63.5 mm		
Width (nominal)	Physical size: 2.75 in/70 mm		
Operating Temperature	41° to 131° F (5° to 55° C)		

36 GB (for Windows 10) of system disk is reserved for the system recovery software.

HP 500 GB 7.2K SATA 6.0Gb/s 2.5" Hard Disk Drive*			
Capacity	500,107,862,016 bytes		
Rotational Speed	7,200 rpm		



Interface	SATA 6 Gb/s		
Buffer Size	16 MB		
Logical Blocks	976,773,168		
Seek Time (typical reads, includes controller overhead, including settling)	Single Track:	2.0 ms	
	Average:	12 ms	
	Full-Stroke:	25 ms	
Height (nominal)	0.267 in/6.8 mm		
Width (nominal)	Media diameter: 2.5 in/63.5 mm		
	Physical size: 2.75 in/70 mm		
Operating Temperature	41° to 131° F (5° to 55° C)		

*NOTE: For hard drives and solid state drives, GB = 1 billion bytes. TB = 1 trillion bytes. Actual formatted capacity is less. Up to 36 GB (for Windows 10) of system disk is reserved for the system recovery software.

Formatted Capacity	500,107,862,016 t	bytes			
Spindle Speed	7,200 rpm				
Interface	Serial ATA 3.0 (6.0	Gb/s)			
Buffer Size	16 MB				
Logical Blocks	976,773,168				
Seek Time (average)	Single Track:		2.0 ms		
	Average:		11 ms		
	Full-Stroke:		21 ms		
Height (nominal)	1 in/2.54 cm				
	Media diameter: 3.5 in/8.89 cm				
Width (nominal)	Physical size: 4 in/10.2 cm				
Operating Temperature	41° to 131° F (5° to 55° C)				

GB (for Windows 10) of system disk is reserved for the system recovery software.



QuickSpecs

Technical Specifications – Hard Disk and Solid State Storage

m SATA 6.0Gb/s 3.	.5" Hard Disk Drive*	
1,000,204,886,016 by	ytes	
7,200 rpm		
Serial ATA 3.0 (6.0 Gb	/s)	
32 MB		
1,953,525,168		
Single Track:	2.0 ms	
Average:	11 ms	
Full-Stroke:	21 ms	
1 in/2.54 cm		
Media diameter: 3.5 in/8.89 cm		
Physical size: 4 in/10.2 cm		
41° to 131° F (5° to 55° C)		
	1,000,204,886,016 by 7,200 rpm Serial ATA 3.0 (6.0 Gb) 32 MB 1,953,525,168 Single Track: Average: Full-Stroke: 1 in/2.54 cm Media diameter: 3.5 in Physical size: 4 in/10.	

* For hard drives and solid state drives, GB = 1 billion bytes. TB = 1 trillion bytes. Actual formatted capacity is less. Up to 36 GB (for Windows 10) of system disk is reserved for the system recovery software.

HP 2 TB* 7.2K rpm SATA 6.0Gb/s 3.5" Hard Disk Drive*

Formatted Capacity	2 TB			
Rotational Speed	7,200 rpm	7,200 rpm		
Interface	SATA 6Gb/s NCQ	SATA 6Gb/s NCQ		
Cache, Multisegmented (MB)	64 MB			
Read		<8.5 ms		
Seek Time (average)	Write	<9.5 ms		
Height	1.028 in/26.11 mm			
Width	4.0 in/101.6 mm			
Depth	5.787 in/146.99 mm			
Weight	1.38 lb/626 g			
Operating Temperature	32° to 140° F (0° to 60° C)			
*NOTE: For bard drive	s and solid state drives GB = 1	I hillion hytes TB = 1 trillion bytes Actual formatted capacity is less. Up to 16		

*NOTE: For hard drives and solid state drives, GB = 1 billion bytes. TB = 1 trillion bytes. Actual formatted capacity is less. Up to 16 GB (for Windows 7) and 36 GB (for Windows 8.1/10) of system disk is reserved for the system recovery software.



Formatted Capacity	500 GB	500 GB		
Spindle Speed	5,400 rpm +/- 0.29	%		
Drive Type	Solid State Hybrid I	Drive (SSHD) technology with NAND Flash		
Interface	SATA 6 Gb/s			
Cache Buffer	64 MB			
NAND Flash Commercial Multilevel Cell (cMLC)	8 GB			
Number of Sectors	976,773,168	976,773,168		
 (Single Track:	2.0 ms		
Seek Time (typical reads)	Average:	12 ms		
Height	0.268 +/008 in (6	0.268 +/008 in (6.8 +/- 0.2 mm)		
Width	2.750 +/- 0.010 in (69.85 +/- 0.25 mm)			
Length	3.951 +0.008 / -0.0	3.951 +0.008 / -0.010 in (100.35 +0.20 / -0.25 mm)		
Weight	0.209 lb/95 g (max	0.209 lb/95 g (max)		
Operating Temperature	41° to 131° F (5° to	41° to 131° F (5° to 55° C)		

HP 1 TB* SATA 6G 2.5" 8GB Solid State Hybrid Drive (SSHD)*			
Formatted Capacity	1 TB		
Spindle Speed	5,400 rpm +/- 0.2%		
Drive Type	Solid State Hybrid Drive (SSHD) technology with NAND Flash		
Interface	SATA 6 Gb/s		
Cache Buffer	64 MB		



NAND Flash Commercial Multilevel Cell (cMLC)	8 GB			
Number of Sectors	976,773,168	976,773,168		
Cook Time (turical yeards)	Single Track:	2.0 ms		
Seek Time (typical reads)	Average:	12 ms		
Height	0.374 +/008 in (9.5 +/- 0.2 mm)			
Width	2.750 +/- 0.010 in (69.85 +/- 0.25 mm)			
Length	3.951 +0.008 / -0.010 in (100.35 +0.20 / -0.25 mm)			
Weight	0.254 lb/115 g (max)			
Operating Temperature	32° to 140° F (0° to 60° C)			

(for Windows 7) and 36 GB (for Windows 8.1/10) of system disk is reserved for the system recovery software.

HP 1-TB SATA 6G 3.5" 8	BGB Solid State Hy	brid Drive (SSHD)*		
Formatted Capacity	1 TB			
Spindle Speed	7,200 rpm			
Drive Type	Solid State Hybrid D	Prive (SSHD) technology with NAND Flash		
Interface	Serial ATA (SATA)			
Cache Buffer	64 MB			
NAND Flash Multilevel Cell (MLC)	8 GB	8 GB		
Number of Sectors	1,953,525,168	1,953,525,168		
	Single Track:	2.0 ms		
Seek Time (typical reads)	Average:	11 ms		
Height	0.783 in / 2.01 cm	0.783 in / 2.01 cm		
Width	4 in / 10.2 cm	4 in / 10.2 cm		
Length	5.79 in / 14.7 cm	5.79 in / 14.7 cm		
Weight	0.88 lb/400 g			
Operating Temperature	41° to 131° F (5° to	55° C)		



*NOTE: For hard drives and solid state drives, GB = 1 billion bytes. TB = 1 trillion bytes. Actual formatted capacity is less. Up to 16 GB (for Windows 7) and 36 GB (for Windows 8.1/10) of system disk is reserved for the system recovery software.

500GB* 2.5" FIPS 140-2	SED Solid State Driv	ŧ	
Formatted Capacity	500 GB		
Architecture	Self-Encrypting (SED) Sol	State Drive with SA	ATA interface.
Interface	Serial ATA (6.0 Gb/s)		
Form Factor	2.5 inch		
Height	6.80 mm ± 0.20		
Width	69.85 mm ± 0.25		
Length	100.35 mm ± 0.25/0.20		
Weight (typical)	<95 g (0.209 lb)		
Bandwidth Performance	Sustained data transfer rate OD	100 MB/s max	
	I/O data-transfer rate	600 MB/s max	
Power	Spinup (max): 1.00Power consumption:Idle, active: 0.70WSleep 0.18W		4
Environmental	Operating Temperature:		32° to 140° F (0° to 60° C)
(all conditions, non-condensing)	Relative Humidity:		5% to 95%
	Shock:		Maximum 400 G/2 ms

 256GB* TLC SED SSD 2.5" FIPS Drive*

 Unformatted Capacity
 256 GB

GB (for Windows 7) and 36 GB (for Windows 8.1/10) of system disk is reserved for the system recovery software.



Architecture	Self-Encrypting (SED) Solid State Drive with SA		ΓA interface.	
Interface	Serial ATA (6.0 Gb/s)			
Form Factor	2.5 inch			
Height	7 mm			
Width	69.85 mm			
Length	100.45 mm			
Weight (typical)	10 g (0.022 lb) max			
Bandwidth Performance	Sequential read (128KB transfer)	530		
	Sequential write (128KB transfer)	500		
	Random read (4KB transfer)	55,000		
	Random write (4KB transfer)	vrite (4KB 83,000		
Power	SATA Power consumption Active, average: 70 Active maximum (1			
Environmental	Operating Temperature		32° to 158° F (0° to 70° C)	
(all conditions, non-condensing)	Relative Humidity		5% to 95%	
	Non-operating Shock		1500 G/0.5ms	
	Non-operating Vibration		5-800Hz @ 3.10G	

GB (for Windows 7) and 36 GB (for Windows 8.1/10) of system disk is reserved for the system recovery software.

512GB* TLC SED SSD 2.5" FIPS Drive*

Unformatted Capacity	512 GB		
Architecture	Self-Encrypting (SED) Solid State Drive with SATA interface.		
Interface	Serial ATA (6.0 Gb/s)		
Form Factor	2.5 inch		
Height	7 mm		
Width	69.85 mm		
Length	100.45 mm		
Weight (typical)	10 g (0.022 lb) max		
Bandwidth Performance	Sequential read (128KB transfer) 530		
	Sequential write (128KB transfer)	500	
	Random read (4KB transfer)	92,000	
	Random write (4KB transfer)	83,000	
Power	SATA Power consumption Active, average: 70m Active maximum (12		
Environmental	Operating Temperature		32° to 158° F (0° to 70° C)
(all conditions, non-condensing)	Relative Humidity		5% to 95%
	Non-operating Shock		1500 G/0.5ms
	Non-operating Vibration		5-800Hz @ 3.10G

Informatted Capacity	500GB		
Architecture	Self-Encrypting (SED) Solid State Drive with 25nm MLC NAND Flash and SATA interface		
nterface	Serial ATA 2.0 (3.0 Gb/s)		
NAND Flash	25nm MLC NAND Flash		
leight	.275 in/7mm		
Nidth	2.75 in/69.85 mm	2.75 in/69.85 mm	
.ength	3.95 in/100.5 mm		
Neight	0.161 lb (73 g)		
Bandwidth Performance	Sustained Sequential 128k Read:	Up to 450 MB/s	
	Sustained Sequential 128k Write:	Up to 260 MB/s	
	Random 4k Read:	Up to 46K IOPs	
	Random 4k Write:	Up to 56K IOPs	
atency	Read:	55 µs	
	Write:	55 µs	
ower	SATA power consumption:	160 mW (active average); <85 mW (idle average)	
Jseful Drive Life	72TB written, up to 40GB/day for 5 years		
	Operating Temperature:	32° to 158° F (0° to 70° C)	
Environmental all conditions, non-condensing)	Relative Humidity:	5% to 95%	



*NOTE: For hard drives and solid state drives, GB = 1 billion bytes. TB = 1 trillion bytes. Actual formatted capacity is less. Up to 16 GB (for Windows 7) and 36 GB (for Windows 8.1/10) of system disk is reserved for the system recovery software.

256 GB SATA 2.5" TLC SED SSD Opal 2 Drive* 256 GB **Unformatted Capacity** 500,118,192 (User Addressable Sectors) Self-Encrypting (SED) Solid State Drive with NAND Flash and SATA interface. Architecture Trusted Computing Group(TCG) OPAL compliant encrypted solid state drive Interface Serial ATA (6.0 Gb/s) **Form Factor** 2.5 inch Height 6.80 mm ± 0.20 Width 69.85 mm ± 0.25 100.20 mm ± 0.25 Length Weight Up to 73 g **Bandwidth Performance** Sustained Sequential Up to 520 MB/s Read: Sustained Sequential Up to 460 MB/s Write: Power Power consumption: Active: 3.891W; Idle: 0.085W **Mean Time Between Failure** 1,500,000 hours (MTBF) Environmental 32° to 158° F (0° to 70° C) **Operating Temperature:** (all conditions, non-condensing) **Relative Humidity:** 5% to 95% Shock: 1,500 G/0.5 ms

*NOTE: For hard drives and solid state drives, GB = 1 billion bytes. TB = 1 trillion bytes. Actual formatted capacity is less. Up to 16 GB (for Windows 7) and 36 GB (for Windows 8.1/10) of system disk is reserved for the system recovery software.

128GB SATA 2.5" Value (Non-SED) Solid State Drive

Unformatted Capacity



Architecture	TLC NAND Flash	TLC NAND Flash		
Interface	SATA 3.2 (6.0 Gb/s)			
Form Factor	2.5 inch	2.5 inch		
Dimensions (W x H x D)	6.98 x 0.7 x 10.05 cm	6.98 x 0.7 x 10.05 cm		
Weight	31g	31g		
Bandwidth Performance	Sustained Sequential Read:	Up to 510 MB/s		
	Sustained Sequential Write:	Up to 330 MB/s		
	Random Read:	Up to 38K IOPs		
	Random Write:	Up to 70K IOPs		
Power	DC power requirement:	5 VDC 5%-100 mV ripple p-p		
	Total power consumption:	50mW (active); 20	mW (idle)	
Useful Drive Life	72TB written, up to 40GB/day for 5 years			
Environmental	Operating Temperature:		32° to 158° F (0° to 70° C)	
(all conditions, non-condensing)	Relative Humidity:		5% to 95%	
	Shock:		1,500 G/0.5 ms	

NOTE: "For hard drives and solid state drives, GB = 1 billion bytes. TB = 1 trillion bytes. Actual formatted capacity is less. Up to 36 GB (for Windows 10) of system disk is reserved for the system recovery software."

256GB SATA 2.5" Value (Non-SED) Solid State Drive		
Unformatted Capacity	256 GB	
Architecture	TLC NAND Flash	
Interface	SATA 3.2 (6.0 Gb/s)	
Form Factor	2.5 inch	



Dimensions (W x H x D)	6.98 x 0.7 x 10.05 cm		
Weight	31g		
Bandwidth Performance	Sustained Sequential Read:	Up to 510 MB/s	
	Sustained Sequential Write:	Up to 330 MB/s	
	Random Read:	Up to 38K IOPs	
	Random Write:	Up to 70K IOPs	
Power	DC power requirement:	5 VDC 5%-100 mV ripple p-p	
	Total power consumption:	50mW (active); 20mW (idle)	
Useful Drive Life	72TB written, up to 40GB/day for 5 years		
Environmental	Operating Temperature:		32° to 158° F (0° to 70° C)
(all conditions, non-condensing)	Relative Humidity:		5% to 95%
	Shock:		1,500 G/0.5 ms

NOTE: "For hard drives and solid state drives, GB = 1 billion bytes. TB = 1 trillion bytes. Actual formatted capacity is less. Up to 36 GB (for Windows 10) of system disk is reserved for the system recovery software."

256GB SATA 2.5" TLC Solid State Drive		
Formatted Capacity	256 GB	
Architecture	Solid State Drive with SATA interface; ATA 8 Compliant and SATA 2.6 compliant	
Interface	Serial ATA 3 (6.0 Gb/s)	
Form Factor	2.5 inch	
Height	7 mm ± 0.20	
Width	69.85 mm ± 0.25	



QuickSpecs

Length	100.2 mm ± 0.25		
Weight (typical)	36.5 g (+2)		
Data Transfer Rate	Sequential Read	Up to 500 MB/s	
(128k Sequential)	Sequential Write	Up to 455 MB/s	
Power Watts	Read: 95 mWPower consumption (avg):Write: 95 mWStandby: 70 mWDEVSLP: <7 mW		
Environmental	Operating Temperature:		32° to 158° F (0° to 70° C)
(all conditions, non-condensing)	Relative Humidity:		5% to 95%
	Shock (2 m Sec half-sine):		1500 G peak 0.5ms (operating)

512 GB SATA 2.5" TLC Solid State Drive*			
Formatted Capacity	512 GB	512 GB	
Architecture	Solid State Drive with S	Solid State Drive with SATA interface; ATA 8 Compliant and SATA 2.6 compliant	
Interface	Serial ATA 3 (6.0 Gb/s)	Serial ATA 3 (6.0 Gb/s)	
Form Factor	2.5 inch	2.5 inch	
Height	7 mm ± 0.20	7 mm ± 0.20	
Width	69.85 mm ± 0.25	69.85 mm ± 0.25	
Length	100.2 mm ± 0.25	100.2 mm ± 0.25	
Weight (typical)	36.5 g (+2)	36.5 g (+2)	
Data Transfer Rate (128k Sequential)	Sequential Read	Up to 500 MB/s	
(120K Sequential)	Sequential Write	Up to 455 MB/s	
	Dower consumption	Read: 95 mW	
Power Watts	Power consumption (avg):	Write: 95 mW Standby: 70 mW	

		DEVSLP: <7 mW	
Environmental (all conditions, non-condensing)	Operating Temperature:		32° to 158° F (0° to 70° C)
	Relative Humidity:		5% to 95%
	Shock (2 m Sec half-sine)	:	1500 G peak 0.5ms (operating)

*NOTE: For hard drives and solid state drives, GB = 1 billion bytes. TB = 1 trillion bytes. Actual formatted capacity is less. Up to 36 GB (for Windows 10) of system disk is reserved for the system recovery software.



Technical Specifications – Optical Drives

OPTICAL DRIVES

HP 9.5mm G3 800/600 Tower DVD-Writer HP 9.5mm G3 800/600/400 SFF G4 400 SFF/MT DVD-Writer HP 9.5mm ProOne AIO 600 G3 Ultra slim DVD-Writer Drive HP 9.5mm ProOne AIO 600 G3 Ultra slim DVD-ROM Drive

Height	12.7mm height	12.7mm height		
Orientation	Either horizontal or vertical	Either horizontal or vertical		
Interface type	SATA/ATAPI	SATA/ATAPI		
Disc recording capacity	Up to 8.5 GB DL or 4.7 GB sta	Up to 8.5 GB DL or 4.7 GB standard		
Dimensions (W x H x D)	5.04 x 0.5 x 5.0 in (128 x 12.	5.04 x 0.5 x 5.0 in (128 x 12.7 x 127 mm) without bezel		
Weight (max)	0.42 lb (190 g)	0.42 lb (190 g)		
	DVD-R DL	Up to 6X		
	DVD+R	Up to 8X		
	DVD+RW	Up to 8X		
hilde an early	DVD+R DL	Up to 6X		
Write speeds	DVD-R	Up to 8X		
	DVD-RW	Up to 6X		
	CD-R	Up to 24X		
	CD-RW	Up to 24X		
	DVD-RW, DVD+RW	Up to 8X		
	DVD-R DL, DVD+R DL	Up to 8X		
	DVD+R, DVD-R	Up to 8X		
Read speeds	DVD-ROM DL, DVD-ROM	Up to 8X		
	CD-ROM, CD-R	Up to 24X		
	CD-RW	Up to 24X		
	Random	DVD-ROM: 170 ms (typical), CD-ROM: 170 ms (typical)		
Access time	Full Stroke	DVD-ROM: 320 ms (typical), CD-ROM: 320 ms (typical)		
(typical reads, including	Stop Time	6 seconds (typical)		
settling)	Source	Slimline SATA DC power receptacle		
	DC Power Requirement	5 VDC ± 5%-100 mV ripple p-p		
Power	DC Current	5 VDC (< 1000 mA typical, 1600 mA maximum)		
	Temperature	41° to 122° F (5° to 50° C)		
	Relative Humidity	10% to 80%		



Technical Specifications – Optical Drives

Environmental conditions (operating - non-condensing)	Maximum Wet Bulb Temperature	84° F (29° C)



Technical Specifications – Memory

SYSTEM MEMORY SUPPORT

The HP ProDesk 600 G3 Business PC supports the 6th & 7th generation Intel[®] Core[™] processor family. Based on a new PC microarchitecture, the processor is designed for a two-chip platform consisting of a processor and Platform Controller Hub (PCH). The 6th generation Intel[®] Core[™] processor includes an Integrated Memory Controller (IMC). The IMC supports DDR4protocols with two independent, 64-bit wide channels each accessing one or two DIMMs.

- Two channels of non-ECC DDR4 unbuffered dual in-line memory modules (UDIMM) or DDR4 unbuffered small outline dual in-line memory modules (SO-DIMM) with a maximum of two DIMMs per channel
- Single-channel and dual-channel memory organization modes
- Data burst length of eight for all memory organization modes
- Memory data transfer rates of up to 2400MT/s; actual supported data transfer rate determined by the configured processor.
- 64-bit wide channels
- DDR4 system memory I/O voltage of 1.25V
- Theoretical maximum memory bandwidth of:
 - 34 GB/s in dual-channel mode assuming 2400 MT/s

PLATFORM MEMORY SUPPORT

- The Small Form Factor (SFF) and Microtower (MT) platforms support up to four (4) industry-standard DDR4-SDRAM DIMMs.
- The Desktop Mini (DM) supports up to two (2) industry-standard DDR4-SDRAM SO-DIMMs.
- The All-in-One (AiO) platform supports up to two (2) industry-standard DDR4-SDRAM DIMMs.

CAUTION: You must shut down the computer and disconnect the power cord before adding or removing memory modules. Regardless of the power-on state, voltage is always supplied to the memory modules as long as the computer is plugged in to an active AC outlet. Adding or removing memory modules while voltage is present may cause irreparable damage to the memory modules or system board.

NOTE: For systems configured with more than 3 GB of memory and a 32-bit operating system, all memory may not be available due to system resource requirements. Addressing memory above 4 GB requires a 64-bit operating system.



NETWORKING AND COMMUNICATIONS

Connector	RJ-45	
System Interface	PCIe + SMBus	
Controller	Intel® I219LM Gigabit Ethernet Controller	
Data rates supported	Supports operation at 10/100/1000 Mb/s data rates	
IEEE Compliance	IEEE 802.3 Ethernet interface for 1000BASE-T, 100BASETX, and 10BASET applications (802.3ab, 802.3u, and 802.3i, respectively). EEE 802.3az support [Low Power Idle (LPI) mode] IEEE 802.3u auto-negotiation conformance	
Performance	Jumbo Frames (up to 9 kB) 802.1Q & 802.1p Receive Side Scaling (RSS) Two Queues (Tx & Rx)	
Power	 Ultra Low Power at cable disconnect (<1 mW) enables platform support for connected standby Reduced power consumption during normal operation and power down modes Integrated Intel® Auto Connect Battery Saver (ACBS) Single-pin LAN Disable for easier BIOS implementation Fully integrated Switching Voltage Regulator (iSVR) Low Power Link-Up (LPLU) 	
MAC/PHY Interconnect	 PCIe-based interface for active state operation (S0 state) SMBus-based interface for host and management traffic (Sx low power state) 	
Management Interface	MDC/MDIO management interface	
Security & Manageability	 Intel[®] vPro[™] support with appropriate Intel chipset components 	

Intel® Ethernet I210-T1 Gigabit Network Adapter		
Connector	RJ-45	
System Interface	PCI Express x1	
Controller	Intel® I210 Gigabit Ethernet Controller	
Memory	Integrated Dual 48K configurable transmit receive FIFO Buffers	
Data rates supported	10/100/1000 Mbps	



IEEE Compliance	802.1P 802.1Q 802.2 802.3 802.3AB 802.3u 802.3u 802.3x flow control		
Bus architecture	PCI-E 2.1		
Data path width	X1, 250 MB/s, Bi-directional inter	face	
Data transfer mode	Bus-master DMA		
Hardware certifications	FCC, B, CE, TUV-c, TUVus Mark Ca	nada and United States, TUV-GS Mark for European Union	
Power requirement	Aux 3.3 V, 3.0 Watts in 1000 base-T and 1.0 Watts in 100 Base-T		
Boot ROM support	Yes 10BASE-T (half-duplex) 10 Mbps 10BASE-T (full-duplex) 20 Mbps		
	10BASE-T (half-duplex) 10 Mbps 10BASE-T (full-duplex) 20 Mbps		
Network transfer rate	100BASE-TX (half-duplex) 100 Mbps		
	100BASE-TX (full-duplex) 200 Mbps		
	1000BASE-T (full-duplex) 2000 Mbps (actual rate limited by PCI bus)		
Environmental	Operating Temperature:	32° to 132° F (0° to 55° C)	
	Operating Humidity:	85% at 131° F (55° C)	
Management	WOL, PXE, DMI, WFM 2.0		

ntel® 8265 802.11ac 2x2 WiFi + Bluetooth® M.2 Combo Card* (802.11AC Wave 2 supported)		
Wireless LAN Standards	IEEE 802.11a	
	IEEE 802.11b	
	IEEE 802.11g	
	IEEE 802.11n	
	IEEE 802.11ac	
Interoperability	Wi-Fi certified	
Frequency Band	802.11b/g/n	
	• 2.402 – 2.482 GHz	
	Note:	
	The FCC has declared as of January 1, 2015 products that utilize passive scanning on channel 12/13 and are capable of transmitting	



	must fully comply with requirements of 15.247 or otherwise
	disable those channels.
	802.11a/n
	• 4.9 – 4.95 GHz (Japan)
	• 5.15 – 5.25 GHz
	• 5.25 – 5.35 GHz
	• 5.47 – 5.725 GHz
	• 5.825 – 5.850 GHz
	Note: Indonesia no support this band)
Data Rates	• 802.11b: 1, 2, 5.5, 11 Mbps
Data Nates	 802.11g: 6, 9, 12, 18, 24, 36, 48, 54 Mbps
	• 802.11a: 6, 9, 12, 18, 24, 36, 48, 54 Mbps
	• 802.11n: MCS 0 ~ MCS 15, (20MHz, and 40MHz)
	• 802.11ac : MCS0 ~ MCS9, (1SS, and 2SS) (20MHz, 40MHz,
Madalasta.	and 80MHz)
Modulation	Direct Sequence Spread Spectrum
a 1	BPSK, QPSK, CCK, 16-QAM, 64-QAM, 256-QAM
Security ¹	IEEE and WiFi compliant 64 / 128 bit WEP encryption for a/b/g
	mode only
	AES-CCMP: 128 bit in hardware
	802.1x authentication
	• WPA, WPA2: 802.1x. WPA-PSK, WPA2-PSK, TKIP, and AES.
	WPA2 certification
	• IEEE 802.11i
	Cisco Certified Extensions, all versions through CCX4 and CCX
	Lite
	WAPI
Network Architecture	Ad-hoc (Peer to Peer)
Models	Infrastructure (Access Point Required)
Roaming	IEEE 802.11 compliant roaming between access points
Output Power ²	• 802.11b : +16dBm minimum
	• 802.11g : +14dBm minimum
	• 802.11a : +14dBm minimum
	• 802.11n HT20(2.4GHz) : +14dBm minimum
	• 802.11n HT40(2.4GHz) : +12dBm minimum
	• 802.11n HT20(5GHz) : +14dBm minimum
	 802.11n HT40(5GHz) : +12dBm minimum
Power Consumption	Transmit: 20W (max)
Power Consumption	Transmit: 2.0 W (max) Receive: 1.6 W (max)
Power Consumption	Receive: 1.6 W (max)
Power Consumption	Receive: 1.6 W (max) Idle mode (PSP): 180 mW (WLAN Associated)
Power Consumption	Receive: 1.6 W (max) Idle mode (PSP): 180 mW (WLAN Associated) Idle mode: 50 mW (WLAN unassociated)
Power Consumption	Receive: 1.6 W (max) Idle mode (PSP): 180 mW (WLAN Associated) Idle mode: 50 mW (WLAN unassociated) Connect Standby: 10 mW (WLAN+BT)
	Receive: 1.6 W (max) Idle mode (PSP): 180 mW (WLAN Associated) Idle mode: 50 mW (WLAN unassociated) Connect Standby: 10 mW (WLAN+BT) Radio disabled: 30 mW
Power Consumption Power Management	Receive: 1.6 W (max) Idle mode (PSP): 180 mW (WLAN Associated) Idle mode: 50 mW (WLAN unassociated) Connect Standby: 10 mW (WLAN+BT) Radio disabled: 30 mW ACPI and PCI Express compliant power management
Power Management	Receive:1.6 W (max)Idle mode (PSP):180 mW (WLAN Associated)Idle mode:50 mW (WLAN unassociated)Connect Standby:10 mW (WLAN+BT)Radio disabled:30 mWACPI and PCI Express compliant power management802.11 compliant power saving mode
	Receive:1.6 W (max)Idle mode (PSP):180 mW (WLAN Associated)Idle mode:50 mW (WLAN unassociated)Connect Standby:10 mW (WLAN+BT)Radio disabled:30 mWACPI and PCI Express compliant power management802.11 compliant power saving mode802.11b,1Mbps: -94dBm maximum
Power Management	Receive:1.6 W (max)Idle mode (PSP):180 mW (WLAN Associated)Idle mode:50 mW (WLAN unassociated)Connect Standby:10 mW (WLAN+BT)Radio disabled:30 mWACPI and PCI Express compliant power management802.11 compliant power saving mode802.11b,1Mbps: -94dBm maximum802.11b,11Mbps: -86dBm maximum
Power Management	Receive:1.6 W (max)Idle mode (PSP):180 mW (WLAN Associated)Idle mode:50 mW (WLAN unassociated)Connect Standby:10 mW (WLAN+BT)Radio disabled:30 mWACPI and PCI Express compliant power management802.11 compliant power saving mode802.11b,11Mbps:-94dBm maximum802.11g,6Mbps:-86dBm maximum802.11g,6Mbps:-88dBm maximum
Power Management	Receive:1.6 W (max)Idle mode (PSP):180 mW (WLAN Associated)Idle mode:50 mW (WLAN unassociated)Connect Standby:10 mW (WLAN+BT)Radio disabled:30 mWACPI and PCI Express compliant power management802.11 compliant power saving mode802.11b,11Mbps : -94dBm maximum802.11b,11Mbps : -86dBm maximum802.11g,6Mbps : -88dBm maximum802.11g,54Mbps : -74dBm maximum
Power Management	Receive:1.6 W (max)Idle mode (PSP):180 mW (WLAN Associated)Idle mode:50 mW (WLAN unassociated)Connect Standby:10 mW (WLAN+BT)Radio disabled:30 mWACPI and PCI Express compliant power management802.11 compliant power saving mode802.11b,1Mbps : -94dBm maximum802.11b,11Mbps : -86dBm maximum802.11g,6Mbps : -74dBm maximum802.11a,6Mbps : -74dBm maximum802.11a,6Mbps : -88dBm maximum
Power Management	Receive:1.6 W (max)Idle mode (PSP):180 mW (WLAN Associated)Idle mode:50 mW (WLAN unassociated)Connect Standby:10 mW (WLAN+BT)Radio disabled:30 mWACPI and PCI Express compliant power management802.11 compliant power saving mode802.11b,1Mbps : -94dBm maximum802.11b,11Mbps : -86dBm maximum802.11g,6Mbps : -88dBm maximum802.11g,54Mbps : -74dBm maximum802.11a,6Mbps : -74dBm maximum802.11a,54Mbps : -74dBm maximum
Power Management	Receive:1.6 W (max)Idle mode (PSP):180 mW (WLAN Associated)Idle mode:50 mW (WLAN unassociated)Connect Standby:10 mW (WLAN+BT)Radio disabled:30 mWACPI and PCI Express compliant power management802.11 compliant power saving mode802.11b,1Mbps : -94dBm maximum802.11g,6Mbps : -86dBm maximum802.11g,54Mbps : -74dBm maximum802.11a,6Mbps : -88dBm maximum802.11a,54Mbps : -74dBm maximum
Power Management	Receive:1.6 W (max)Idle mode (PSP):180 mW (WLAN Associated)Idle mode:50 mW (WLAN unassociated)Connect Standby:10 mW (WLAN+BT)Radio disabled:30 mWACPI and PCI Express compliant power management802.11 compliant power saving mode802.11b,1Mbps : -94dBm maximum802.11b,11Mbps : -86dBm maximum802.11g,6Mbps : -88dBm maximum802.11g,54Mbps : -74dBm maximum802.11a,6Mbps : -74dBm maximum802.11a,54Mbps : -74dBm maximum



I

	802.11ac, 1SS, MCS-9 : -61dBm maximum			
	802.11ac, 2SS, MC			
	802.11ac, 2SS, MC			
Antenna type	High efficiency antenna with spatial diversity, mounted in the		the	
	display enclosure			
			lz antennas are provide	
	card to support WI	LAN MIMO commi	unications and Bluetoo	th®
	communications			
Form Factor	PCI-Express M.2 M	liniCard		
Dimensions	Type 2230 : 2.3 x 2	22.0 x 30.0 mm		
	Or			
Type 1630 : 2.3 x 16.0 x 30.0 mm				
Weight	Type 2230 : 2.8g			
	Or			
	Type 1630 : 2g			
Operating Voltage	3.3v +/- 9%			
Temperature	Operating	14° to 158° F (-		
	Non-operating	–40° to 176° F		
Humidity	Operating		on-condensing)	
	Non-operating	5% to 95% (noi		
Altitude	Operating	0 to 10,000 ft (
	Non-operating	0 to 50,000 ft (
 LED Activity	LED Amber – Radi			
1. Check latest software/driv	•		2	
	may vary by country according to local regulations. easured at a packet error rate of 8% for 802.11b (CKK modulation) and a			
			on) and a	
 packet error rate of 10% f				
HP Integrated Module with Blueto	oth® 4.0/4.1/4.2 Wire	less Technology	1	
		4.0/4.1/4.2 Compliant		
Bluetooth [®] Specification	4.0/4.1/4.2 Complia	ant		
	4.0/4.1/4.2 Complia 2402 to 2480 MHz	ant		
Bluetooth [®] Specification	· · ·			
Bluetooth® Specification Frequency Band	2402 to 2480 MHz	Hz/CH)		
Bluetooth® Specification Frequency Band	2402 to 2480 MHz Legacy : 0~79 (1 MH	Hz/CH) CH)	ut up to 2.17 Mbps	
Bluetooth® Specification Frequency Band Number of Available Channels	2402 to 2480 MHz Legacy : 0~79 (1 MH BLE : 0~39 (2 MHz/0 Legacy : 3 Mbps dat	Hz/CH) CH) ta rate; throughp		
Bluetooth® Specification Frequency Band Number of Available Channels	2402 to 2480 MHz Legacy : 0~79 (1 MH BLE : 0~39 (2 MHz/C Legacy : 3 Mbps dat BLE : 1 Mbps data ra	Hz/CH) CH) ta rate; throughp ate; throughput ι	up to 0.2 Mbps	1 khns
Bluetooth® Specification Frequency Band Number of Available Channels	2402 to 2480 MHz Legacy : 0~79 (1 MH BLE : 0~39 (2 MHz/C Legacy : 3 Mbps dat BLE : 1 Mbps data ra Legacy : Synchrono	Hz/CH) CH) ta rate; throughp ate; throughput ι		ł kbps,
Bluetooth® Specification Frequency Band Number of Available Channels Data Rates and Throughput	2402 to 2480 MHz Legacy : 0~79 (1 MH BLE : 0~39 (2 MHz/0 Legacy : 3 Mbps dat BLE : 1 Mbps data ra Legacy : Synchrono voice channels	Hz/CH) CH) ta rate; throughp ate; throughput u us Connection Or	up to 0.2 Mbps riented links up to 3, 64	
Bluetooth® Specification Frequency Band Number of Available Channels	2402 to 2480 MHz Legacy : 0~79 (1 MH BLE : 0~39 (2 MHz/0 Legacy : 3 Mbps dat BLE : 1 Mbps data ra Legacy : Synchrono voice channels The Bluetooth® con	Hz/CH) CH) ta rate; throughp ate; throughput u us Connection Or nponent shall op	up to 0.2 Mbps riented links up to 3, 64 erate as a Class II Bluet	tooth®
Bluetooth® Specification Frequency Band Number of Available Channels Data Rates and Throughput Transmit Power	2402 to 2480 MHz Legacy : 0~79 (1 MH BLE : 0~39 (2 MHz/C Legacy : 3 Mbps dat BLE : 1 Mbps data ra Legacy : Synchrono voice channels The Bluetooth® con device with a maxin	Hz/CH) CH) ta rate; throughp ate; throughput u us Connection Or nponent shall op num transmit po	up to 0.2 Mbps riented links up to 3, 64 erate as a Class II Bluet wer of +4 dBm for BR a	tooth®
Bluetooth® Specification Frequency Band Number of Available Channels Data Rates and Throughput	2402 to 2480 MHz Legacy : 0~79 (1 MH BLE : 0~39 (2 MHz/(Legacy : 3 Mbps dat BLE : 1 Mbps data ra Legacy : Synchrono voice channels The Bluetooth® con device with a maxin Modulation	Hz/CH) CH) ta rate; throughp ate; throughput u us Connection Or nponent shall op num transmit po 0.01% BER	up to 0.2 Mbps riented links up to 3, 64 erate as a Class II Bluet wer of +4 dBm for BR a 0.001% BER	tooth®
Bluetooth® Specification Frequency Band Number of Available Channels Data Rates and Throughput Transmit Power	2402 to 2480 MHz Legacy : 0~79 (1 MH BLE : 0~39 (2 MHz/C Legacy : 3 Mbps data BLE : 1 Mbps data ra Legacy : Synchrono voice channels The Bluetooth [®] con device with a maxin Modulation GFSK	Hz/CH) CH) ta rate; throughp ate; throughput u us Connection Or nponent shall op num transmit po 0.01% BER -80 dBm	up to 0.2 Mbps riented links up to 3, 64 erate as a Class II Bluet wer of +4 dBm for BR a 0.001% BER -70 dBm	tooth®
Bluetooth® Specification Frequency Band Number of Available Channels Data Rates and Throughput Transmit Power	2402 to 2480 MHz Legacy : 0~79 (1 MH BLE : 0~39 (2 MHz/(Legacy : 3 Mbps dat BLE : 1 Mbps data ra Legacy : Synchrono voice channels The Bluetooth [®] con device with a maxin Modulation GFSK π/4-DQPSK	Hz/CH) CH) ta rate; throughp ate; throughput u us Connection Or nponent shall op num transmit po 0.01% BER -80 dBm -80 dBm	up to 0.2 Mbps riented links up to 3, 64 erate as a Class II Bluet wer of +4 dBm for BR a 0.001% BER -70 dBm -70 dBm	tooth®
Bluetooth® Specification Frequency Band Number of Available Channels Data Rates and Throughput Transmit Power Receiver Sensitivity	2402 to 2480 MHz Legacy : 0~79 (1 MH BLE : 0~39 (2 MHz/C Legacy : 3 Mbps dat BLE : 1 Mbps data ra Legacy : Synchrono voice channels The Bluetooth [®] con device with a maxin GFSK π/4-DQPSK 8DPSK	Hz/CH) CH) ta rate; throughp ate; throughput u us Connection Or nponent shall op num transmit po 0.01% BER -80 dBm	up to 0.2 Mbps riented links up to 3, 64 erate as a Class II Bluet wer of +4 dBm for BR a 0.001% BER -70 dBm	tooth®
Bluetooth® Specification Frequency Band Number of Available Channels Data Rates and Throughput Transmit Power	2402 to 2480 MHz Legacy : 0~79 (1 MH BLE : 0~39 (2 MHz/(Legacy : 3 Mbps dat BLE : 1 Mbps data ra Legacy : Synchrono voice channels The Bluetooth [®] con device with a maxin GFSK π/4-DQPSK 8DPSK Peak (Tx) 330 mW	Hz/CH) CH) ta rate; throughp ate; throughput u us Connection Or nponent shall op num transmit po 0.01% BER -80 dBm -80 dBm	up to 0.2 Mbps riented links up to 3, 64 erate as a Class II Bluet wer of +4 dBm for BR a 0.001% BER -70 dBm -70 dBm	tooth®
Bluetooth® Specification Frequency Band Number of Available Channels Data Rates and Throughput Transmit Power Receiver Sensitivity	2402 to 2480 MHz Legacy : 0~79 (1 MH BLE : 0~39 (2 MHz/(Legacy : 3 Mbps dat BLE : 1 Mbps data ra Legacy : Synchrono voice channels The Bluetooth [®] con device with a maxin Modulation GFSK π/4-DQPSK 8DPSK Peak (Tx) 330 mW Peak (Rx) 230 mW	Hz/CH) CH) ta rate; throughp ate; throughput u us Connection Or nponent shall op num transmit po 0.01% BER -80 dBm -80 dBm -80 dBm	up to 0.2 Mbps riented links up to 3, 64 erate as a Class II Bluet wer of +4 dBm for BR a 0.001% BER -70 dBm -70 dBm	tooth®
Bluetooth® Specification Frequency Band Number of Available Channels Data Rates and Throughput Transmit Power Receiver Sensitivity Power Consumption	2402 to 2480 MHz Legacy : 0~79 (1 MH BLE : 0~39 (2 MHz/(Legacy : 3 Mbps data BLE : 1 Mbps data ra Legacy : Synchrono voice channels The Bluetooth [®] con device with a maxim Modulation GFSK π/4-DQPSK 8DPSK Peak (Tx) 330 mW Peak (Rx) 230 mW Selective Suspend	Hz/CH) CH) ta rate; throughput u us Connection Or nponent shall op num transmit por 0.01% BER -80 dBm -80 dBm -80 dBm	up to 0.2 Mbps riented links up to 3, 64 erate as a Class II Bluet wer of +4 dBm for BR a 0.001% BER -70 dBm -70 dBm	tooth®
Bluetooth® Specification Frequency Band Number of Available Channels Data Rates and Throughput Transmit Power Receiver Sensitivity	2402 to 2480 MHz Legacy : 0~79 (1 MH BLE : 0~39 (2 MHz/C Legacy : 3 Mbps dat BLE : 1 Mbps data ra Legacy : Synchrono voice channels The Bluetooth [®] con device with a maxim Modulation GFSK π/4-DQPSK 8DPSK Peak (Tx) 330 mW Peak (Rx) 230 mW Selective Suspend 1 Legacy Up to 33 ft (Hz/CH) CH) ta rate; throughp ate; throughput u ous Connection Or nponent shall op num transmit por 0.01% BER -80 dBm -80 dBm -80 dBm -80 dBm 17 mW (10 m)	up to 0.2 Mbps riented links up to 3, 64 erate as a Class II Bluet wer of +4 dBm for BR a 0.001% BER -70 dBm -70 dBm	tooth®
Bluetooth® Specification Frequency Band Number of Available Channels Data Rates and Throughput Transmit Power Receiver Sensitivity Power Consumption Range	2402 to 2480 MHz Legacy : 0~79 (1 MH BLE : 0~39 (2 MHz/(Legacy : 3 Mbps dat BLE : 1 Mbps data ra Legacy : Synchrono voice channels The Bluetooth [®] con device with a maxin Modulation GFSK π/4-DQPSK 8DPSK Peak (Tx) 330 mW Peak (Rx) 230 mW Selective Suspend 7 Legacy Up to 33 ft (BLE Up to 99 ft (30	Hz/CH) CH) ta rate; throughp ate; throughput u ous Connection Or nponent shall op num transmit por 0.01% BER -80 dBm -80 dBm -80 dBm -80 dBm 17 mW (10 m)	up to 0.2 Mbps riented links up to 3, 64 erate as a Class II Bluet wer of +4 dBm for BR a 0.001% BER -70 dBm -70 dBm	tooth®
Bluetooth® Specification Frequency Band Number of Available Channels Data Rates and Throughput Transmit Power Receiver Sensitivity Power Consumption Range Electrical Interface	2402 to 2480 MHz Legacy : 0~79 (1 MH BLE : 0~39 (2 MHz/C Legacy : 3 Mbps dat BLE : 1 Mbps data ra Legacy : Synchrono voice channels The Bluetooth [®] con device with a maxim Modulation GFSK π/4-DQPSK 8DPSK Peak (Tx) 330 mW Peak (Rx) 230 mW Selective Suspend 1 Legacy Up to 33 ft (Hz/CH) CH) ta rate; throughp ate; throughput u ous Connection Or nponent shall op num transmit por 0.01% BER -80 dBm -80 dBm -80 dBm -80 dBm 17 mW (10 m)	up to 0.2 Mbps riented links up to 3, 64 erate as a Class II Bluet wer of +4 dBm for BR a 0.001% BER -70 dBm -70 dBm	tooth®
Bluetooth® Specification Frequency Band Number of Available Channels Data Rates and Throughput Transmit Power Receiver Sensitivity Power Consumption Range	2402 to 2480 MHz Legacy : 0~79 (1 MH BLE : 0~39 (2 MHz/(Legacy : 3 Mbps dat BLE : 1 Mbps data ra Legacy : Synchrono voice channels The Bluetooth [®] con device with a maxin Modulation GFSK π/4-DQPSK 8DPSK Peak (Tx) 330 mW Peak (Rx) 230 mW Selective Suspend 7 Legacy Up to 33 ft (BLE Up to 99 ft (30	Hz/CH) CH) ta rate; throughp ate; throughput u us Connection Or nponent shall op num transmit po 0.01% BER -80 dBm -80 dBm -80 dBm 17 mW (10 m) m)	up to 0.2 Mbps riented links up to 3, 64 erate as a Class II Bluet wer of +4 dBm for BR a 0.001% BER -70 dBm -70 dBm -70 dBm	tooth®
Bluetooth® Specification Frequency Band Number of Available Channels Data Rates and Throughput Transmit Power Receiver Sensitivity Power Consumption Range Electrical Interface	2402 to 2480 MHz Legacy : 0~79 (1 MH BLE : 0~39 (2 MHz/(Legacy : 3 Mbps dat BLE : 1 Mbps data ra Legacy : Synchrono voice channels The Bluetooth® con device with a maxin Modulation GFSK π/4-DQPSK 8DPSK Peak (Tx) 330 mW Peak (Rx) 230 mW Selective Suspend Legacy Up to 33 ft (BLE Up to 99 ft (30 USB 2.0 compliant	Hz/CH) CH) ta rate; throughp ate; throughput u us Connection Or nponent shall op num transmit po 0.01% BER -80 dBm -80 dBm -80 dBm 17 mW (10 m) m)	up to 0.2 Mbps riented links up to 3, 64 erate as a Class II Bluet wer of +4 dBm for BR a 0.001% BER -70 dBm -70 dBm -70 dBm	tooth®
Bluetooth® Specification Frequency Band Number of Available Channels Data Rates and Throughput Transmit Power Receiver Sensitivity Power Consumption Range Electrical Interface Bluetooth® Software Supported	2402 to 2480 MHz Legacy : 0~79 (1 MH BLE : 0~39 (2 MHz/(Legacy : 3 Mbps dat BLE : 1 Mbps data ra Legacy : Synchrono voice channels The Bluetooth® con device with a maxin Modulation GFSK π/4-DQPSK 8DPSK Peak (Tx) 330 mW Peak (Rx) 230 mW Selective Suspend Legacy Up to 33 ft (BLE Up to 99 ft (30 USB 2.0 compliant	Hz/CH) CH) ta rate; throughput u ous Connection Or nponent shall op num transmit por 0.01% BER -80 dBm -80 dBm -80 dBm 17 mW (10 m) m) Bluetooth [®] Softw	up to 0.2 Mbps riented links up to 3, 64 erate as a Class II Bluet wer of +4 dBm for BR a 0.001% BER -70 dBm -70 dBm -70 dBm	tooth®
Bluetooth® Specification Frequency Band Number of Available Channels Data Rates and Throughput Transmit Power Receiver Sensitivity Power Consumption Range Electrical Interface Bluetooth® Software Supported Link Topology	2402 to 2480 MHz Legacy : 0~79 (1 MH BLE : 0~39 (2 MHz/(Legacy : 3 Mbps dat BLE : 1 Mbps data ra Legacy : Synchrono voice channels The Bluetooth® con device with a maxin Modulation GFSK π/4-DQPSK 8DPSK Peak (Tx) 330 mW Peak (Rx) 230 mW Selective Suspend Legacy Up to 33 ft (BLE Up to 99 ft (30 USB 2.0 compliant Microsoft Windows	Hz/CH) CH) ta rate; throughput u us connection Or nponent shall op num transmit po 0.01% BER -80 dBm -80 dBm -80 dBm 17 mW (10 m) m) Bluetooth® Softw	up to 0.2 Mbps riented links up to 3, 64 erate as a Class II Bluet wer of +4 dBm for BR a 0.001% BER -70 dBm -70 dBm -70 dBm -70 dBm	tooth®

Security		
Power Management	Microsoft Windows ACPI, and USB Bus Support	
Power Management Certifications	Self-configurable to optimize power conservation in all operating modes, including Standby, Hold, Park, and Sniff	
Security	All necessary regulatory approvals for supported countries, including:	
Certifications Bluetooth® Profiles Supported	FCC (47 CFR) Part 15C, Section 15.247 & 15.249	
Power Management	ETS 300 328, ETS 300 826	
Certifications	Low Voltage Directive IEC950	
	UL, CSA, and CE Mark	
Certifications Bluetooth [®] Profiles Supported	UL, CSA, and CE Mark Serial Port Profile (SPP)1.2 Service Discovery Application Profile (SDAP) Dial-Up Networking (DUN)1,1 Generic Object Exchange Profile (GOEP)1,2 Object Push Profile (OPP)1,2 Hard Copy Cable Replacement (HCRP)1,2 Personal Area Networking Profile (PAN)1.0 Human Interface Device Profile (HID)1.0 Hands Free Profile (HFP) 1.5/1.6 Advanced Audio Distribution Profile (A2DP) 1.3 Audio Video Remote Control Profile (AVRCP) 1.3/1.4	
Bluetooth [®] V4.1/V4.2 support feature	V4.1: ESR5/6/7 compliant V4.2: ESR8 compliant, LE Secure Connection – Basic	

*Wireless access point and internet access required. Availability of public wireless access points limited. The specifications for the 802.11ac WLAN are draft specifications and are not final. If the final specifications differ from the draft specifications, it may affect the ability of the notebook to communicate with other 802.11ac WLAN devices.

Intel® 7265 802	Intel® 7265 802.11ac 2x2 DualBand Combo PCIe x1 Card		
	Wireless LAN Standards	IEEE 802.11a	
		IEEE 802.11b	
		IEEE 802.11g	
		IEEE 802.11n	
		IEEE 802.11ac	
	Interoperability	Wi-Fi certified	
	Frequency Band	802.11b/g/n	
		• 2.402 – 2.482 GHz	
		Note:	
		The FCC has declared as of January 1, 2015 products that utilize	
		passive scanning on channel 12/13 and are capable of	
		transmitting must fully comply with requirements of 15.247 or	
		otherwise disable those channels.	
		802.11a/n	
		• 4.9 – 4.95 GHz (Japan)	
		• 5.15 – 5.25 GHz	
		• 5.25 – 5.35 GHz	
		• 5.47 – 5.725 GHz	
		• 5.825 – 5.850 GHz	
		Note: Indonesia no support this band)	
	Data Rates	• 802.11b: 1, 2, 5.5, 11 Mbps	
		• 802.11g: 6, 9, 12, 18, 24, 36, 48, 54 Mbps	



	 802.11a: 6, 9, 12, 18, 24, 36, 48, 54 Mbps 802.11n: MCS 0 ~ MCS 15, (20MHz, and 40MHz) 802.11ac : MCS0 ~ MCS9, (1SS, and 2SS) (20MHz, 40MHz, and 80MHz)
Modulation	Direct Sequence Spread Spectrum BPSK, QPSK, CCK, 16-QAM, 64-QAM, 256-QAM
Security ¹	 IEEE and WiFi compliant 64 / 128 bit WEP encryption for a/b/g mode only AES-CCMP: 128 bit in hardware 802.1x authentication WPA, WPA2: 802.1x. WPA-PSK, WPA2-PSK, TKIP, and AES. WPA2 certification IEEE 802.11i Cisco Certified Extensions, all versions through CCX4 and CCX
	Lite • WAPI
Network Architecture	Ad-hoc (Peer to Peer)
Models	Infrastructure (Access Point Required)
Roaming	IEEE 802.11 compliant roaming between access points
Output Power ²	• 802.11b : +16dBm minimum
	 802.11g : +14dBm minimum 802.11a : +14dBm minimum
	 802.11a : +14dBm minimum 802.11n HT20(2.4GHz) : +13dBm minimum
	 802.11n HT20(2.4GHz) : +13dBm minimum 802.11n HT40(2.4GHz) : +13dBm minimum
	 802.11n HT20(5GHz) : +12dBm minimum
	 802.11n HT40(5GHz) : +12dBm minimum
	• 802.11ac 80MHz(5GHz) : +11dBm minimum
Power Consumption	Transmit: 2.0 W (max)
	Receive: 1.6 W (max)
	Idle mode (PSP): 180 mW (WLAN Associated)
	Idle mode: 60 mW (WLAN unassociated)
	Radio disabled: 30 mW
Power Management	ACPI and PCI Express compliant power management 802.11 compliant power saving mode
Receiver Sensitivity ³	802.11b, 1Mbps : -94dBm maximum
Receiver sensitivity	802.11b, 11Mbps : -86dBm maximum
	802.11g, 6Mbps : -88dBm maximum
	802.11g, 54Mbps : -74dBm maximum
	802.11a, 6Mbps : -86dBm maximum
	802.11a, 54Mbps : -72dBm maximum
	802.11n, MCS07 : -69dBm maximum
	802.11n, MCS15 : -66dBm maximum 802.11ac, 1SS, MCS-0 : -86dBm maximum
	802.11ac, 1SS, MCS-9 : -61dBm maximum
	802.11ac, 2SS, MCS-0 : -83dBm maximum
	802.11ac, 2SS, MCS-9 : -58dBm maximum
Antenna type	High efficiency antenna with spatial diversity, mounted in the
	display enclosure
	Two embedded dual band 2.4/5 GHz antennas are provided to the
	card to support WLAN MIMO communications and Bluetooth®
Form Footor	Communications
Form Factor	PCI-Express M.2 MiniCard
Dimensions	Type 2230 : 2.3 x 22.0 x 30.0 mm



	Or				
	Type 1630 : 2.3 x	16.0 x 30.0 mm			
Weight	Type 2230 : 2.8q				
	Or				
	Type 1630 : 2g				
Operating Voltage	3.3v +/- 9%				
Temperature	Operating	14° to 158° F (-	–10° to 70° C)		
	Non-operating	–40° to 176° F			
Humidity	Operating	10% to 90% (n	on-condensing)		
	Non-operating				
Altitude	Operating	0 to 10,000 ft	(3,048 m)		
	Non-operating	0 to 50,000 ft	(15,240 m)		
LED Activity	LED Amber – Radi				
4. Check latest software/dri					
5. Maximum output power r					
6. Receiver sensitivity is me			802.11b (CKK modula	ition) and	
a packet error rate of 10%					
HP Integrated Module with Blueto	oth [®] 4.2 Wireless Tec	hnology			
Bluetooth® Specification	4.2 Compliant				
Frequency Band	2402 to 2480 MHz				
Number of Available Channels	79 (1 MHz) availabl	e channels			
Data Rates and Throughput	3 Mbps data rate; t		2.17 Mbps		
				voice	
	Synchronous Connection Oriented links up to 3, 64 kbps, voice channels Asynchronous Connection Less links 2178.1 kbps/177.1 kbps asymmetric or 1306.9 kbps symmetric		VOICE		
			hpc		
			(uh2		
Transmit Power	The Bluetooth [®] component shall operate as a Class II Bluetooth [®]		otooth®		
Receiver Sensitivity	device with a maximum transmit power of +4 dBm for BR and EI Modulation 0.01% BER 0.001% BER				
Receiver Sensitivity	GFSK	-80 dBm	-70 dBm		
	π/4-DQPSK	-80 dBm	-70 dBm		
	8DPSK	-80 dBm	-70 dBm		
Power Consumption	Peak (Tx) 330 mW	oo abiii	70 0011		
rower consumption	Peak (Rx) 230 mW				
	Selective Suspend	17 mW			
Range	Up to 33 ft (10 m)				
Electrical Interface					
	USB 2.0 compliant				
Bluetooth® Software Supported	MICrosoft Windows	Microsoft Windows Bluetooth [®] Software			
Link Topology Electrical Interface					
Bluetooth® Software Supported	Point to Point, Multipoint Pico Nets up to 7 slaves				
	Full support of Blue	Full support of Bluetooth [®] Security Provisions			
Socurity	Microsoft Windows ACDL and UCD Due Current				
Security Device Monocoment	Microsoft Windows		us Cupport	Microsoft Windows ACPI, and USB Bus Support	
Power Management					
Power Management Power Management	Self-configurable t	o optimize powe	r conservation in all o	perating	
Power Management Power Management Certifications	Self-configurable t modes, including S	o optimize powe tandby, Hold, Pa	r conservation in all o rk, and Sniff		
Power Management Power Management	Self-configurable t modes, including S All necessary regul	o optimize powe tandby, Hold, Pa	r conservation in all o		
Power Management Power Management Certifications Security	Self-configurable t modes, including S All necessary regul including:	o optimize powe tandby, Hold, Par atory approvals (r conservation in all o rk, and Sniff for supported countri		
Power Management Power Management Certifications Security Certifications	Self-configurable t modes, including S All necessary regul	o optimize powe tandby, Hold, Par atory approvals (r conservation in all o rk, and Sniff for supported countri		
Power Management Power Management Certifications Security Certifications Bluetooth® Profiles Supported	Self-configurable t modes, including S All necessary regul including: FCC (47 CFR) Part 1	o optimize powe tandby, Hold, Par atory approvals 5C, Section 15.24	r conservation in all o rk, and Sniff for supported countri		
Power Management Power Management Certifications Security Certifications Bluetooth [®] Profiles Supported Power Management	Self-configurable t modes, including S All necessary regul including: FCC (47 CFR) Part 1 ETS 300 328, ETS 3	o optimize powe tandby, Hold, Par atory approvals 5C, Section 15.24 800 826	r conservation in all o rk, and Sniff for supported countri		
Power Management Power Management Certifications Security Certifications Bluetooth [®] Profiles Supported	Self-configurable t modes, including S All necessary regul including: FCC (47 CFR) Part 1	o optimize powe tandby, Hold, Par atory approvals 5C, Section 15.24 800 826	r conservation in all o rk, and Sniff for supported countri		

	UL, CSA, and CE Mark
	Serial Port Profile (SPP) ¹
	Service Discovery Application Profile (SDAP)
	Dial-Up Networking (DUN) ^{1,2}
	Generic Object Exchange Profile (GOEP) ^{1,2}
	Object Push Profile (OPP) ^{1,2}
	File Transfer Profile (FTP)
Certifications	Synchronization Profile (SYNC)
Bluetooth [®] Profiles Supported	Hard Copy Cable Replacement (HCRP) ^{1,2}
	Personal Area Networking Profile (PAN) ^{1,2}
	Human Interface Device Profile (HID) ^{1,2}
	FAX Profile (FAX)
	Basic Imaging Profile (BIP) ²
	Headset Profile (HSP)
	Hands Free Profile (HFP)
	Advanced Audio Distribution Profile (A2DP)

Wireless LAN Standards	IEEE 802.11a IEEE 802.11b IEEE 802.11g IEEE 802.11n IEEE 802.11n IEEE 802.11ac	
Interoperability	Wi-Fi certification	
Frequency Bands	802.11b/g/n	2.402 – 2.482 GHz Note: The FCC has declared as of January 1, 2015 products that utilize passive scanning on channel 12/13 and are capable of transmitting must fully comply with requirements of 15.247 or otherwise disable those channels.
	802.11a/n	4.9 – 4.95 GHz (Japan) 5.15 – 5.25 GHz 5.25 – 5.35 GHz 5.47 – 5.725 GHz 5.825 – 5.850 GHz Note: Indonesia only supports 5.725 - 5.825 GHz (CH149 - CH161)
Data Rates	 802.11b: 1, 2, 5.5, 11 Mbps 802.11g: 6, 9, 12, 18, 24, 36, 48, 54 Mbps 802.11a: 6, 9, 12, 18, 24, 36, 48, 54 Mbps 802.11n: MCS 0 ~ MCS 15, (20MHz, and 40MHz) 802.11ac : MCS0 ~ MCS7, (1SS) (20MHz, 40MHz, and 80MHz) 	
Modulation	Direct Sequer	nce Spread Spectrum



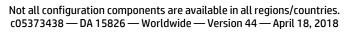
	BPSK, QPSK, CCK, 16-QAM, 64-QAM, 256-QAM
Security ¹	 IEEE and WiFi compliant 64 / 128 bit WEP encryption for a/b/g mode only AES-CCMP: 128 bit in hardware 802.1x authentication WPA, WPA2: 802.1x. WPA-PSK, WPA2-PSK, TKIP, and AES. WPA2 certification IEEE 802.11i Cisco Certified Extensions, all versions through CCX4 and CCX Lite WAPI
	¹ Check latest software/driver release for updates on supported security features.
Network Architecture Models	Ad-hoc (Peer to Peer) Infrastructure (Access Point Required)
Roaming	802.11r Fast Roaming
Output Power ²	 802.11b : +16dBm minimum 802.11g : +14dBm minimum 802.11a : +14dBm minimum 802.11a : +14dBm minimum 802.11n HT20(2.4GHz) : +14dBm minimum 802.11n HT40(2.4GHz) : +12dBm minimum 802.11n HT20(5GHz) : +14dBm minimum 802.11n HT40(5GHz) : +12dBm minimum 802.11n HT40(5GHz) : +12dBm minimum
	² Maximum output power may vary by country according to local regulations.
Power Consumption	Transmit: 2.0 W (max) Receive: 1.6 W (max) Idle mode (PSP): 180 mW (WLAN Associated) Idle mode: 50 mW (WLAN unassociated) Connect Standby: 10 mW (WLAN+BT) Radio disabled: 5 mW
Power Management	ACPI and PCI Express compliant power management 802.11 compliant power saving mode
Receiver Sensitivity ³	802.11b, 1Mbps : -94dBm maximum 802.11b, 11Mbps : -86dBm maximum 802.11g, 6Mbps : -88dBm maximum 802.11g, 54Mbps : -74dBm maximum 802.11a, 6Mbps : -88dBm maximum 802.11a, 54Mbps : -74dBm maximum 802.11n, MCS07 : -69dBm maximum 802.11n, MCS15 : -66dBm maximum 802.11ac, 1SS, MCS-0 : -86dBm maximum 802.11ac, 1SS, MCS-9 : -61dBm maximum



	802.11ac, 2SS, MCS-0 : -83dBm maximu 802.11ac, 2SS, MCS-9 : -58dBm maximu		
	³ Receiver sensitivity is measured at a packet error rate of 8% for 802.11b (CKK modulation) and a packet error rate of 10% for 802.11a/g (OFDM modulation).		
Antenna type	High efficiency antenna with spatial diversity, mounted in the display enclosure Two embedded dual band 2.4/5 GHz antennas are provided to the card to support WLAN MIMO communications and Bluetooth [®] communications		
Form Factors	PCI-Express M.2 MiniCard		
Dimensions	Type 2230 : 2.3 x 22.0 x 30.0 mm Or Type 1630 : 2.3 x 16.0 x 30.0 mm		
Weight	Type 2230 : 2.8g Or Type 1630 : 2g		
Operating Voltage	3.3v +/- 9%		
Temperature	Operating: Non-operating:	14° to 158° F (-10° to 70° C) -40° to 176° F (-40° to 80° C)	
Humidity	Operating: Non-operating:	10% to 90% (non-condensing) 5% to 95% (non-condensing)	
Altitude	Operating: Non-operating:	0 to 10,000 ft (3,048 m) 0 to 50,000 ft (15,240 m)	
LED Activity	LED Amber – Radio OFF; LED White – Rad	lio ON	
* Wireless access point and Inte	rnet service required and not included. Ava	ilability of public wireless access points limited.	
HP Integrated Module with Bl	uetooth [®] 4.0/4.1/4.2 Wireless Technolog	у	
Bluetooth [®] Specification	4.0/4.1/4.2 Compliant		
Frequency Band	2402 to 2480 MHz		
Number of Available Channels	Legacy : 0~79 (1 MHz/CH) BLE : 0~39 (2 MHz/CH)		
Data Rates and Throughput	Legacy : 3 Mbps data rate; throughput up	o to 2.17 Mbps	
	BLE : 1 Mbps data rate; throughput up to Legacy : Synchronous Connection Orient		



	Legacy : Asynchronous Connection Less links 2178.1 kbps/177.1 kbps asymmetric (3-DH5) or 864 kbps symmetric (3-EV5)				
Transmit Power	The Bluetooth [®] component shall operate as a Class II Bluetooth [®] device with a maximum transmit power of + 4 dBm for BR and EDR.				
Receiver Sensitivity Legacy	Modulation	0.01% BER	0.001% BER		
	GFSK	-80 dBm	-70 dBm		
	π/4-DQPSK	-80 dBm	-70 dBm		
	8DPSK	-80 dBm	-70 dBm		
Power Consumption	Peak (Tx) 330 mW				
	Peak (Rx) 230 mW				
	Selective Suspend 17 mW				
Range	Legacy Up to 33 ft (10 m)				
	BLE Up to 99 ft (30 m)				
Electrical Interface	USB 2.0 compliant				
Bluetooth® Software	Microsoft Windows Bluetooth [®] Software				
Supported					
Link Topology					
Electrical Interface	Point to Point, Multipoint Pico Nets up to 7 slaves				
Bluetooth® Software					
Supported Security					
	Full support of Bluetooth® Security Provisions				
Power Management Certifications	Microsoft Windows A	ACPI, and USB Bus S	Support		
	Self-configurable to optimize power conservation in all operating modes, including Standby,				
	Hold, Park, and Sniff				
Security	All necessary regula	All necessary regulatory approvals for supported countries, including:			
Certifications	FCC (47 CFR) Part 15	C, Section 15.247 &	& 15.249		
Bluetooth [®] Profiles					
Supported					
Power Management	ETS 300 328, ETS 30	0 826			
Certifications					
	Low Voltage Directive IEC950				
Certifications	UL, CSA, and CE Mark				
Bluetooth [®] Profiles	Serial Port Profile (SPP) ¹				
Supported	Service Discovery Application Profile (SDAP)				
	Dial-Up Networking (DUN) ^{1,2}				
	Generic Object Exchange Profile (GOEP) ^{1,2}				



	Object Push Profile (OPP) ^{1,2} Hard Copy Cable Replacement (HCRP) ^{1,2} Personal Area Networking Profile (PAN) ^{1,2} Human Interface Device Profile (HID) ^{1,2} Hands Free Profile (HFP) Advanced Audio Distribution Profile (A2DP) Audio Video Remote Control Profile (AVRCP)
Bluetooth [®] V4.1/V4.2 support feature	V4.1: ESR5/6/7 compliant V4.2: ESR8 compliant, LE Secure Connection – Basic.



Technical Specifications - Audio

AUDIO

High Definition Audio – MT/SFF/DM

Туре	Integrated	
HD Stereo Codec	Conexant CX20632	
Audio I/O Ports	Headset connector supports a CTIA style headset and is re-taskable as a Line-in, Line-out, Microphone-in or Headphone-out port	
	Rear Line-In can be retasked to function as a microphone input	
	Rear Line-Out	
	All ports are 3.5mm and support stereo (see above tables for system configurations)	
Internal Speaker Amplifier	2W class D mono amplifier for the internal speaker only External speakers must be powered externally.	
Multi-streaming Capable	Playback multi-streaming can be enabled in the audio control panel to allow independent audio streams to be sent to/from the front and rear jacks or integrated speaker.	
Sampling	Independent sampling rates for DAC's and ADC's; supports resolutions from 16 to 24-bit; 44.1 kHz to 192 kHz for DAC and 44.1 kHz to 96 kHz for ADC	
Wavetable Syntheses	Yes – Uses OS soft wavetable	
Analog Audio	Yes	
# of Channels on Line-Out	Stereo (Left & Right channels)	
Internal Mono Speaker	Yes	

High Definition Audio - AIO		
Туре	Integrated	
HD Stereo Codec	Conexant CX5001	
Audio I/O Ports	Side Headset Jack (Universal Audio Jack 3.5mm) supports CTIA or OMTP style headsets and is re- taskable as a Line-in, Line-out, Microphone-in or Headphone-out port	
	All ports are 3.5mm and support stereo(see above tables for system configurations)	
Internal Speaker Amplifier	2W per channel Class D amplifier for the internal speaker only. External speakers must be powered externally.	
Multi-streaming Capable	Playback multi-streaming can be enabled in the audio control panel to allow independent audio streams to be sent to/from the headset, external or integrated speakers.	
Sampling	Independent sampling rates for DAC's and ADC's; supports resolutions from 16 to 24-bit; 44.1 kHz to 192 kHz for DAC and 44.1 kHz to 96 kHz for ADC	
Wavetable Syntheses	Yes – Uses OS soft wavetable	



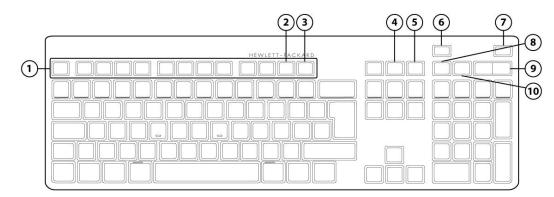
QuickSpecs

Technical Specifications - Audio

Analog Audio	Yes
Internal Stereo Speakers	Yes

INPUT/OUTPUT DEVICES

HP Conferencing Keyboard



	1			
1.	Function Keys			End/Decline a Call
2.	F11 Lync or Skype for Business Contact list *			Answer a Call
3.	F12 Lync or Skype for Bu	isiness Calendar **	8.	Microphone Mute
4.	Share Screen		9.	Volume Up/Down
5.	Stop Webcam		10.	Audio Mute
*Mi	crosoft Lync 2013, or Sky	pe for Business, or Microsoft Outlook 2013	S Conta	ct list
**Mi	crosoft Lync 2013, or Sky	pe for Business, or Microsoft Outlook 2013	8 Calen	dar
Dim	ensions (H x L x W)	0.85 x 17.34 x 6.10 in (2.16 x 44.05	x 15.50) cm)
Weight 24.69 oz. (700 g)				
Connectivity USB cable				
Key	5	110 (US) Layout, 111 (EU) Layout – 0	lepend	ing upon country
Feature SummaryFull-size ultra-quiet keyboard with numerical pad and 12 function keys One-touch simplicity for Microsoft Lync or Skype for Business calls with dedicated keys an light indicators				
Illuminated keys Incoming Call – Blinks Green Call in progress –Green Call in progress –Green Microphone Mute – Orange Audio Mute – Orange Screen Sharing – Orange Screen Sharing – Orange Stop Webcam – Orange Stop Webcam – Orange				
Other Call control keys End/Decline Call				



	Volume up and down rocker key		
Microsoft Lync/Outlook	Fn+F12 – Lync or Skype for Business Calendar will open. If Lync or Skype for Business is not available will bring Outlook Calendar * Fn+F11 – Lync or Skype for Business Contact will open. If Lync or Skype for Business is not available will bring Outlook Contact list * * Fn+11 and Fn+12 function keys are not supported in Microsoft Windows 8.x Metro mode		
Functions Keys	Fn+F10 – System SettingsFn+F9 – DevicesFn+F8 – SearchFn+F7 – BlankFn+F6 – Up Brightness AdjustmentFn+F5 – Down Brightness AdjustmentFn+F4 – Display OptionsFn+F3 – File ExplorerFn+F2 – System LockFn+F1 – System Sleep		
System requirements	 Available USB port Windows 7, Windows 8.x, and Windows 10 Server: Microsoft Lync Server 2010 or 2013 and Skype for Business Server 2015 Client: Microsoft Lync 2013 version 15.0.46xx or newer or Skype for Business Notes: Limited support for Microsoft Lync 2010, Microsoft Lync 2013 Basic and Microsoft Metro Mode Screen brightness functions supported in select HP systems 		
Approvals EMC Product Safety	FCC; CE; ACA(C-tick); EAC UL, CE Mark		

HP USB PS/2 Washable Keyboard			
	Keys	104 (US) Layout, 105 (EU) layout – depending upon country	
Physical Characteristics	Dimensions (L x W x H)	17.67x 6.62 x 1.38 in (449 x 168 x 35 mm)	
	Weight	1.7 lb (0.77 kg) minimum	
	Operating voltage	+ 5VDC ±5%	
	Power consumption	50-mA maximum (with three LEDs ON)	
	System interface	USB Type A plug connector	
Electrical	ESD	CE level 4, 15-kV air discharge	
	EMI - RFI	Conforms to FCC rules for a Class B computing device	
	Microsoft PC 99 - 2001	Functionally compliant	
Mechanical	Keycaps	Stepped -profile design	



	Switch actuation	55-g nominal peak force with tactile feedback
	Switch life	20 million keystrokes
	Switch type	Contamination-resistant switch membrane
	Key-leveling mechanisms	For all double-wide and greater-length keys
	Cable length	7 ft (2.2 m)
	Microsoft PC 99 - 2001	Mechanically compliant
	Acoustics	43-dBA maximum sound pressure level
	Operating temperature	50° to 122° F (10° to 50° C)
	Non-operating temperature	4° to 149° F (-20° to 65° C)
	Operating humidity	10% to 95% (non-condensing at ambient)
	Non-operating humidity	0% to 95% (non-condensing at ambient)
Environmental	Operating shock	40 g, six surfaces
	Non-operating shock	80 g, six surfaces
	Operating vibration	2-g peak acceleration
	Non-operating vibration	4-g peak acceleration
	Drop (out of box)	26 in (66 cm) on carpet, six-drop sequence
	Drop (in box)	42 in (107 cm) on concrete, 16-drop sequence
Operating system support	Windows® 7, Windows Vista, Win	ndows XP Professional
Approvals	UL, cUL, FCC, CE, TUV GS, VCCI, BSMI, C-Tick, KCC, USB-IF, WHQL, EN/IEC 60601-1, IP66/NEMA4X	
Ergonomic compliance	ANSI HFS 100, ISO 9241-4, and T	UVGS
HP USB Business Slim Si	martcard Keyboard	
	Keys	104, 105, 109 layout
	D : .	(depending upon country
Physical Characteristics	Dimensions (H x W x D)	17.34 x 5.68 x 0.78 in (440.6 x 14.45 x 1.98 cm)
	Weight	1.32 lb (0.6± 0.1 kg)
	Operating voltage	5V
	Power consumption	200 mA
Electrical	System interface	USB Interface
	ESD	Air 12.5kV / Contact 8kV
	EMI - RFI	under 3dB
	Microsoft PC 99 - 2001	Conforms to FCC rules for a Class B computing device
	Keycaps	Low-profile design
	Switch actuation	60±15g nominal peak force with tactile feedback
Mechanical	Switch life	10 million keystrokes (Life tester)
	Switch type Contamination-resistant switch membrane	
	Key-leveling mechanisms	For all double-wide and greater-length keys
	Cable length	6 ft (1.8 m)
Environmental	Acoustics	43-dBA maximum sound pressure level
	Operating temperature	50° to 122° F (10° to 50° C)



	Non-operating temperature	-22° to 140° F (-30° to 6	60° C)	
	Operating humidity	10% to 90% (non-conde	ensing at ambient)	
	Non-operating humidity	20% to 80% (non-condensing at ambient)		
	Operating shock	40 g, six surfaces		
	Non-operating shock 80 g, six surfaces			
	Operating vibration			
	Non-operating vibration 4-g peak acceleration			
	Drop (out of box)	26 in (66 cm) on carpet, six-drop sequence		
	Drop (in box)	30 in (76.2 cm) on concr	ete, 16-drop sequence	
	Support	All ISO 7816 smart card	S	
	Interface	Reads from and writes t and microprocessor sm	:o all ISO7816-1, 2, 3, 4 memory art cards (T=0, T=1)	
	Chipset	IDENTIVE CLOUD 2190 F		
	Standard APIs supported	PC/SC, EMV2000, CT-AP	1	
	Power	USB Port		
		Short circuit detection (protects smart card and reader)	
		Power supply compliant with ISO7816 and EMV (5V, 60 mA)		
SmartCard Function		Supports 3-V and 5-V ca	ards	
	Power consumption	100-mA maximum drav	V	
	Communication	From card	9600 bps to 330,000 bps	
		From computer	12 Mbps (USB transfer speed)	
	Landing mechanism	Contact device	Friction contact	
		Card insertions rating	Up to 100,000 insertion cycles	
	Interface modes	CCID protocol		
	Reader performance interface	USB connection		
	Electro-magnetic standards	Europe	2004/108/EC	
		USA	USAFCC part 15	
Approvals	CE Marking; TUV; EAC; FCC; cULus/	CSAus; ICES; RCM; VCCI; KCC	; BSMI	
Ergonomic Compliance	ISO 9241-410, TUV GS			
Kit Contents	Keyboard, I/O Security and Docun	nentation CD, warranty card		
HP USB Business Slir	m Keyboard			
	Keys	104, 105, 106, 107, 109	layout (depending upon country)	
		171.07.00.05.00.07.		

Physical characteristics	Dimensions (L x W x H) 171.97 x 68.35 x 8.27 in (436.8± 1.5 x 137.6± 1.0 cm)	
	Weight	1.32 lb (0.6± 0.08 kg)
	Operating voltage	+ 4.4 – 5.25VDC
Electrical	Power consumption	50-mA maximum (with 5 VDC power supplied and three LEDs ON)



	System interface	USB Type A plug connector
		Contact Discharge: 2, 4,6,8KV
	ESD	Air Discharge: 2, 4, 8,10,12.5KV
	EMI - RFI	Conforms to FCC rules for a Class B computing device
	Microsoft [®] PC 99 - 2001	Functionally compliant
	Кеусарѕ	Low-profile design
	Switch actuation	60±12.5g nominal peak force with tactile feedback
	Switch life	10 million keystrokes (Life tester)
Mechanical	Switch type	Contamination-resistant switch membrane
	Key-leveling mechanisms	For all double-wide and greater-length keys
	Cable length	6 ft (1.8 m)
	Microsoft PC 99 - 2001	Mechanically compliant
	Acoustics	43-dBA maximum sound pressure level
	Operating temperature	50° to 122° F (10° to 50° C)
	Non-operating temperature	-22° to 140° F (-30° to 60° C)
	Operating humidity	10% to 90% (non-condensing at ambient)
	Non-operating humidity	20% to 80% (non-condensing at ambient)
Environmental	Operating shock	40 g, six surfaces
	Non-operating shock	80 g, six surfaces
	Operating vibration	2-g peak acceleration
	Non-operating vibration	4-g peak acceleration
	Drop (out of box)	26 in (66 cm) on carpet, six-drop sequence
	Drop (in box)	30 in (76.2 cm) on concrete, 16-drop sequence
Approvals	UL, FCC, CE Mark, TUV, TUV GS, VC	CI, BSMI, C-Tick, KC
Ergonomic compliance	ANSI HFS 100, ISO 9241-4, and TU	VGS



QuickSpecs

Kit contents	Keyboard	Installation Guide		
	Warranty Card	Safety and Comfort Guide		
HP PS/2 Business Slim Keyboard				
	Keys	104, 105, 106, 107, 109 layout (depending upon country)		
Physical Characteristics	Dimensions (L x W x H)	171.97 x 68.35 x 8.27 in (436.8± 1.5 x 137.6± 1.0 x 21.0± 1.0 cm)		
	Weight	1.32 lb (600± 80 g)		
	Operating voltage	+ 4.4 – 5.25VDC		
	Power consumption	50-mA maximum (with 5 VDC power supplied and three LEDs ON)		
	System interface	PS/2 6-pin mini din connector		
	ESD	Contact Discharge: 2, 4,6,8KV		
	ESD	Air Discharge: 2, 4, 8,10,12.5KV		
	EMI - RFI	Conforms to FCC rules for a Class B computing device		
Electrical	Microsoft PC 99 - 2001	Functionally compliant		
	Кеусарѕ	Low-profile design		
	Switch actuation	60±12.5g nominal peak force with tactile feedback		
	Switch life	10 million keystrokes (Life tester)		
	Switch type	Contamination-resistant switch membrane		
	Key-leveling mechanisms	For all double-wide and greater-length keys		
	Cable length	6 ft (1.8 m)		
	Microsoft PC 99 - 2001	Mechanically compliant		
	Acoustics	43-dBA maximum sound pressure level		
F	Operating temperature	50° to 122° F (10° to 50° C)		
Environmental	Non-operating temperature	-22° to 140° F (-30° to 60° C)		
	Operating humidity	10% to 90% (non-condensing at ambient)		



	Non-operating humidity	20% to 80% (non-condensing at ambient)		
	Operating shock	N/A		
	Non-operating shock	65 inch 2.9 ms, six surface; 30g 266 inch/second; 50g 266 inch/second six surface		
	Operating vibration	2-g peak acceleration		
	Non-operating vibration	Starting at 5 Hz, vary the frequency of vibration from 5 to 500 Hz and back to 5 Hz at a Logarithmic sweep rate of 1 octave per minute.		
	Drop (out of box)	26 in (66 cm) on carpet, six-drop sequence		
	Drop (in box)	29.93 in (76 cm) on concrete, 16-drop sequence		
Approvals	UL, FCC, CE Mark, TUV, TUV GS, VCCI, BSMI, C-Tick, KC			
Ergonomic compliance	ANSI HFS 100, ISO 9241-4, and TUVGS			

HP USB (Grey) Business Slim Keyboard

Physical characteristics	Keys	104, 105, 106, 107, 109 layout (depending upon country)
	Dimensions (L x W x H)	17.19 x 5.41 x 0.82 in (43.68±1.5 x 13.76±1.0 x 2.1 ±1.0 cm)
	Weight	1.32 lb (0.6± 0.08 kg)
Electrical	Operating voltage	+ 4.4 – 5.25VDC
	Power consumption	100-mA maximum (with 5 VDC power supplied and three LEDs ON)
	System interface	USB Type A plug connector
	ESD	Contact Discharge: 4, 6, 8 KV
	EMI – RFI	Air Discharge: 8, 10, 12 KV / 15 KV
	Microsoft PC 99 – 2001	Conforms to FCC rules for a Class B computing device; Functionally compliant
Mechanical	Keycaps	Low-profile design
	Switch actuation	Rubber dome + membrane
	Switch life	10 million
	Switch type	Rubber dome
	Key-leveling mechanisms	Link bar
	Cable length	For all double-wide and greater-length keys
	Microsoft PC 99 – 2001	Yes
Environmental	Acoustics	55-dBA maximum sound pressure level
	Operating temperature	10°C to 50°
	Non-operating temperature	-30°C to 90°
	Operating humidity	10% to 90% (non-condensing at ambient)
	Non-operating humidity	60% to 80% (non-condensing at ambient)
	Operating shock	40 g, six surfaces



	Non-ope	erating shock	80 g, six surface	25
	Operating vibration		2-g peak acceleration	
	Non-operating vib		4-g peak acceleration	
	Drop (ou	out of box) 26 in (66 cm) o		carpet, six-drop sequence
	Drop (in			on concrete, 16-drop sequence
Approvals		VCCI; BSMI; KC; EA		JL; RoHS; WEEE
Ergonomic compliance ANSI HFS 100; ISO 9241-4; and TUVGS HP Wireless Business Slim Keyboard and Mouse				
		Dimensions (L x W x H)		171.97 x 68.35 x 8.27 in (436.8± 1.5 x 137.6± 1.0 x 21.0± 1.0 cm)
Keyboard		Weight – Without Two AA Alkaline Batteries		1.23 lb (560± 80 g)
		Dimensions (H x I	L x W)	1.46 x 4.53 x 2.47 in (37 x 115 x 62.9 mm)
Mouse		Weight – Without Two AA Alkaline Batteries		0.15 lb (67 g)
			L x W)	0.33x 1.79 x 0.72 in (8.4 x 45.5 x 18.4 mm)
Dessiver		Weight		0.21 oz (5.9 g)
Receiver	Receiver		inimum	6 ft (1.8 m)
		Range		32.8 ft (10 m)
System Requirements		Available USB port for the receiver CD-ROM Drive *This system may require upgraded and/or separately purchased hardware and/or a DVD		
		drive to install the Windows 7 software and take full advantage of Windows 7 functionality. See http://www.microsoft.com/windows/windows-7/ for details.		
		Product Safety		UL; CSA /TUV (Europe only); CE Mark; CB Report
		Ergonomics		ANSI; ISO (Europe only); GS Mark (Germany only)
				FCC; CE; ACA (-tick); BSMI; KC ; VCCI
Approvals		CE Mark		EN 55022:2010; EN 55024; EN 301489-1; EN 61000
		Design Guidelines	s for PCs	PC 99 – connector overmold colors; PC 2001 – full functionality
		Telecom		All local telecom requirements and approvals for intended markets
		USA		FCC Title 47 CFR, Par 15, Subpart C; other local requirements



	Country Support	US, Belgium, Switzerland, Spain, Denmark, Netherlands, France, Germany, Italy, Portugal, Sweden, Norway, Finland, UK, Poland, Czech Republic, Turkey, Greece, Austria, Bulgaria, Cyprus, Estonia, Hungary, Ireland, Latvia, Lithuania, Luxemburg, Malta, Romania, Slovakia, Slovenia, Vietnam, HK, Australia, NZ, Malaysia, Singapore, Indonesia, Philippines, Thailand, Canada, China, Japan, Korea, Taiwan, India, Venezuela, Ecuador, Russia, Ukraine, Israel, Croatia, United Arab Emirates, Peru, Brazil, Chile, Argentina, Mexico, South Africa, and up to 193 countries worldwide.
Environmental	Keyboard contains 25% post-consumer recycled plastic material.	

HP PS/2 Mouse						
Dimensions (H x L x W)	1.46 x 2.48 x 4.53 in (3.70 x 6.29 x 11.50 cm)					
Weight	3.53 oz (100g; +10g/- 5 g)					
	Operating temperature	-32° to 104°F (0° to 40° C)				
	Non-operating temperature	-4° to 140°F (-20° to 60° C)				
	Operating humidity	10% to 90% (non condensing at ambient)				
	Non-operating humidity	10% to 90% (non condensing at ambient)				
Environmental	Operating shock	40 g, 6 surfaces				
	Non-operating shock	80 g, 6 surfaces				
	Operating vibration	2 g peak acceleration				
	Non-operating vibration	4 g peak acceleration				
	Drop (out of box)	80 cm height onto asphalt tile over concrete or equivalent, 5- drop in 5 direction except the cable face				
	Operating voltage	5 VDC ± 10%				
	Power consumption	100mA				
Electrical	System consumption	PS/2 mini-din connector				
Electrical	ESD	CE level 4, 15 kV air discharge				
	EMI-RFI	Conforms to FCC rules for a Class B computing device				
	Microsoft PC99 - 2001	Functionally compliant				
	Resolution	800 DPI				
	Tracking speed	10 in/s (25.4 cm/s) maximum				
Mechanical	Acceleration	±15%				
	Switch actuation	65±20 gf				
	Switch life	3,000,000 operations (using Hasco modified tester)				



	Switch type		Low force micro-switches		
	Tracking mechanis	mlife	80 km		
	Cable length		6 ft (1.8 m)		
	Microsoft PC99 - 20	001	Mechanically compliant		
	Width		6 mm		
	Diameter		22.5 ± 0.2 mm		
	Maximum rotation	force	50 gf-cm		
Scroll wheel	Switch type		Light force micro-switch		
	Switch life		1 million operations		
	Mechanical life		Minimum 200,000 revolutions		
Regulatory Approvals	UL/cUL, FCC, CE Ma	ırk, TUV/GS, V	/CCI, KCC, BSMI, C-Tick		
HP USB 1000dpi La	aser Mouse				
Dimensions (H x L x W) 1.47 x 4.53 x 2.47 in		in (37.3 x 114	l.97 x 62.86 mm)		
Weight	3.360 oz (102g)				
Cable length	70.9 in (180 cm)				
System requirements	Available USB port				
Environmental Operating Tem		ature	32° to 104° F (0° to 40° C)		
	Non-operating Ten	nperature	-4° to 140° F (-20° to 60° C)		
	Operating Humidity	у	10% to 90% (non-condensing at ambient)		
Mechanical	Resolution		1000dpi		
	Tracking Speed		45 cm/sec		
	Cable Length		70.9 in (180 cm)		
HP USB PS/2 Wash	able Mouse				
Dimensions (H × L × W)	1.56 x 2.44 x 4.61 in (3.9	5 x 6.21 x 11	.7 cm)		
Weight	4.44 oz (126 g)				
Environmental Operating temperature)4°F (0° to 40° C))°F (–20° to 60° C)		
	Non-operating temperature	-4 (0140	0 F (-20 (080 C)		
	Operating humidity	10% to 90	0% (non-condensing at ambient)		
	Non-operating humidity	10% to 90	0% (non condensing at ambient)		
	Operating shock	40 g, 6 sur	faces		
	Non-operating shock	80 g, 6 sur	faces		
	Operating vibration	2 g peak acceleration			
	Non-operating vibration	4 g peak acceleration			



	Drop (out of box)	80 cm height onto asphalt tile over concrete or equivalent, 5-drop in 5 direction except the cable face			
Electrical	Operating voltage	5 VDC ± 10%			
	Power consumption	100mA			
	System consumption	PS/2 mini-din connector			
	ESD	CE level 4, 15 kV air discharge			
	EMI-RFI	Conforms to FCC rules for a Class B computing device			
	Microsoft® PC99 – 2001	Functionally compliant			
Mechanical	Resolution	400 ± 20% DPI			
	Tracking speed	10 in/s (25.4 cm/s) maximum			
	Acceleration	100 in/s/s (2.54 m/s/s)			
	Switch actuation	61 g nominal peak force			
	Switch life	3,000,000 operations (using Hasco modified tester)			
	Switch type	Low force micro-switches			
	Tracking mechanism life	155 mi (250 km) at average speed of 10 in/s			
	Cable length	6 ft (1.8 m)			
	Microsoft PC99 – 2001	Mechanically compliant			
Scroll wheel	Width	8 mm			
	Diameter	1.01 in (25.6 mm)			
	Maximum rotation speed	48 rats/sec			
	Switch type	Light force micro-switch			
	Switch life	1 million operations			
	Mechanical life	Minimum 200,000 revolutions			
Regulatory approvals	Compliant	UL, CSA, FCC, CE Mark, TUV, TUV GS, VCCI, BSMI, C-Tick, MIC			

HP USB Harde	ned Mouse		
Mouse Type	Wired optical mouse		
Interface	USB 2.0		
Dimensions (H x L x W)	114.97 x 62.92 x 37. (11.49 x 6.29 x 1.46 i		
Weight	92 g (+/-10 g) (3.2 oz)		
Cable length	1.8 M		
Tracking	X-Y Positioning	X-Y Wheel Resolution	1000 DPI
		Tracking Speed	Up to 30 in/sec in either X or Y direction



	Z Axis Wheel	Z Wheel Revolution	24 counts per revolution				
		Tracking Speed	0 ~ 120 rpm				
Environmental	Operating temperature	0° - 40°C					
	Non-operating temperature	-40° - 65°C					
	Operating humidity	90%					
	Agency Approvals	CE FCC RCM VCCI EMC EAC BSMI UL ICES-003 Cla KCC TUV/GS					
Electrical	Input Voltage & Current	4.4 ~ 5.25 VDC / 100 mA					
	Power Consumption		nal 5 VDC power supplied, max current consumption is 100mA g speed up to 30 in/sec				
Color	Black						
System requirements	Windows 10, Windows 8.	1 32/64bit, Wi	ndows 7 32/64bit				

HP Grey V2 Mouse	2				
Dimensions (H x L x W)	1.46 x 4.53 x 2.48 in (3.72 x 11.5 x 6.29 cm) ±1 mm				
Weight	3.53 oz (100g; +10g/- 5 g)	3.53 oz (100g; +10g/- 5 g)			
	Operating temperature	50° to 122°F (10° to 50° C)			
	Non-operating temperature	-22° to 140°F (-30° to 60° C)			
	Operating humidity	10% to 90% (non condensing at ambient)			
Environmental	Non-operating humidity	20% to 80% (non condensing at ambient)			
	Operating shock	40 g, 6 surfaces			
	Non-operating shock	80 g, 6 surfaces			
	Operating vibration	2 g peak acceleration			
	Non-operating vibration	4 g peak acceleration			
Electrical	Operating voltage	4.75~5.25 Vdc			
Electrical	Power consumption (typical)	10mA			
Mechanical	Connector	USB 2.0			



	Туре	3D mouse (3 keys and wheel)				
	Resolution	800 DPI				
	SensorPixArt vendor Optical USB mouse sensor. DIPTracking speed30 inch/sec (max)					
	Tracking acceleration	8G(max), 1G=9.8m/s2				
	Cable length	6 ft (1.8 m)				
Color	Grey					
Regulatory Approvals	FCC, CE, ICES, C-TICK, VCCI, KCC, BSMI, ISO9241, Part 4, Computer Work Station Ergonomics compliance, IEC 801-2, IEC 1000-4-2, EN 55024:1998 + A1:2001 + A2:2003, European Standar EN 55022: 2006 Class B, CE Mark					

HP USB Mouse						
Dimensions (H x L x W)	2.5 x 4.5 x 1.5 in (63.5	2.5 x 4.5 x 1.5 in (63.5 x 114.3 x 38.1 mm)				
Weight	0.22 lb (99.79 g)	0.22 lb (99.79 g)				
Color	Black	Black				
Connector	USB	USB				
Mechanical	Resolution	Resolution 800 DPI sensitivity				
	Buttons	Buttons Two primary buttons and clickable scroll wheel				



Technical Specifications – Miscellaneous Features

MISCELLANEOUS FEATURES

Management Features

- Advanced Configuration and Power Management Interface (ACPI). Allows the system to wake from a low power mode. Controls system power consumption, making it possible to place individual cards and peripherals in a low-power or powered-off state without affecting other elements of the system.
- Intel[®] Wired for Management support; industry wide initiative to make Intel[®] architecture based PCs, servers and mobile computers more inherently manageable out-of-the-box and over the network
- Dual State Power Button; acts as both an on/off button and a suspend-to-sleep button

Serviceability Features

- Dual colored power LED on front of computer to indicate either normal or fault condition
- Diagnostic LED Explanation Table:

.

- Power LED will blink red 2 to 5 times, then blink white 2 or more times, then repeat (with beep tones for each blink initially):
 - 2 red + 2 white User must provide file for BIOS recovery (USB storage, typically)
 - 2 red + 3 white User must enter a key sequence to proceed with recovery by policy
 - 2 red + 4 white BIOS recovery is in progress
 - 3 red + 2 white Memory could not be initialized
 - 3 red + 3 white Graphics adapter could not be found
 - 3 red + 4 white Power supply failure / not connected
 - 3 red + 5 white Processor not installed
 - 3 red + 6 white Current processor does not support an enabled feature
 - 4 red + 2 white Processor has exceeded its temperature threshold / system thermal shutdown
 - 4 red + 3 white System internal temperature has exceeded its threshold
 - 5 red + 2 white System controller firmware is not valid
 - 5 red + 3 white System controller detected BIOS is not executing
 - 5 red + 4 white BIOS could not complete initialization / PCA failure
 - 5 red + 5 white System controller rebooted the system after a health or recovery timer triggered
- HP PC Hardware Diagnostics UEFI:
 - This utility enables hardware level testing outside the operating system on many components. The diagnostics can be invoked by pressing F2 at POST, and is available as a download from HP Support
- System/Emergency ROM
- Flash ROM
- CMOS Battery Holder for easy replacement
- BIOS recovery files are maintained on the local OS drive when updating with HP BIOS Update and Recovery utility (HPBIOSUPDREC) 5 Aux Power LED on System PCA
- Processor ZIF Socket for easy Upgrade
- Over-Temp Warning on Screen (Requires IM Agents)
- Clear Password Jumper
- DIMM Connectors for easy Upgrade
- Clear CMOS Button
- NIC LEDs (integrated) (Green & Amber)
- Dual Color Power and HD LED To Indicate Normal Operations and Fault Conditions
- Color coordinated cables and connectors
- Tool-less Hood Removal
- Front power switch
- System memory can be upgraded without removing the system board or any internal components
- Tool-less Hard Drive, CD & Diskette Removal
- Green Pull Tabs, and Quick Release Latches for easy Identification



Technical Specifications – Environmental

Additional Features	Description
Towerable Orientation	Product can be oriented as either a desktop (horizontal) or a tower (vertical)
Drive Lock	Implementation of the industry standard ATA Security feature set. When enabled, it prevents software access to user data on the drive until one or two user-defined passwords are provided.
Boot Sectors Protection	MBR or GPT boot sectors of the hard drive are critical to securely starting the operating system. By saving the MBR or GPT data (depending on the how the OS was installed), the BIOS will be able to monitor for changes and allow the user to override them with the backup copy at boot-up.
	DPS Access through F10 Setup during Boot
	A diagnostic hard drive self-test. It scans critical physical components and every sector of the hard drive for physical faults and then reports any faults to the user
Drive Protection System	Running independently of the operating system, it can be accessed through a Windows-based diagnostics utility or through the computer's setup procedure. It produces an evaluation on whether the hard drive is the source of the problem and needs to be replaced
	The system expands on the Self-Monitoring, Analysis, and Reporting Technology (SMART), a continuously running systems diagnostic that alerts the user to certain types of failures
SMART Technology (Self-Monitoring, Analysis and Reporting Technology)	Allows hard drives to monitor their own health and to raise flags if imminent failures were predicted
SMART I - Drive Failure Prediction	Predicts failures before they occur. Tracks fault prediction and failure indication parameters such as re-allocated sector count, spin retry count, calibration retry count
SMART II - Off-Line Data Collection	By avoiding actual hard drive failures, SMART hard drives act as "insurance" against unplanned user downtime and potential data loss from hard drive failure
SMART III - Off-Line Read Scanning with	IOEDC: I/O Error Detection Circuitry
Defect Reallocation	Detects errors in Read/Write buffers on HDD cache RAM
SMART IV - End-to-End CRC for hard drives	Interface in F10 setup provides confirmation of SMART IV support.



After-Market Options (availability may vary by region)

After Market Options

Business Monitors (sample list)*	<u>SFF/MT</u>	<u>DM</u>	<u>AiO</u>	<u>Part Number</u>
HP ProDisplay P240va 23.8-inch Monitor	Х	Х		N3H14AA
HP ProDisplay P232 23-inch Monitor	Х	Х		K7X31AA
HP ProDisplay P222c 21.5-inch Video Conferencing Monitor	Х	Х		L4J08AA
*Additional models are available.				
Communication Devices	<u>SFF/MT</u>	DM	AiO	Part Number
Intel® Ethernet I210 - T1 Gbe NIC	Х			E0X95AA
Intel® 7265 802.11ac 2x2 DualBand Combo PCIe x1 Card	Х			N4G85AA
Graphics Solutions	<u>SFF/MT</u>	DM	<u>Ai0</u>	Part Number
NVIDIA® GeForce® GT 730 2GB DP PCIe x8 Card	Х			Z9H51AA
NVIDIA® GeForce® GT 730 1GB HDMI PCIe x8 Card	X			
AMD® Radeon™ R7 450 4GB PCIe x16 Card	MT Only			Z9H52AA
HP UHD USB Graphics Adapter	X	Х	X	N2U81AA
HP DisplayPort™ 1.2 Cable Kit	Х	Х	Х	VN567AA
HP DisplayPort™ 1.2 To DVI-D Adapter	Х	Х	X	FH973AA
HP DisplayPort™ 1.2 To VGA Adapter	Х	Х	X	AS615AA
HP DisplayPort™ 1.2 To HDMI 4k Adapter	Х	Х	Х	K2K92AA
HP DVI to DVI Cable	Х	Х	Х	DC198A
HP (Bulk) 700mm DisplayPort™ 1.2 Cable Kit		Х		V8Y77A6
HP USB-C to VGA Adapter (when Type-C Port is installed)	Х	Х		N9K76AA
HP USB-C to HDMI Adapter (when Type-C Port is installed)	Х	Х		N9K77AA
HP USB-C to DisplayPort™ 1.2 Adapter (when Type-C Port is installed)	Х	Х		N9K78AA
Data Storage Drives	<u>SFF/MT</u>	DM	AiO	Part Number
HP 500GB 7200PRM SATA 6.0Gb/s 3.5" Hard Drive	Х			QK554AA
HP 1TB 7200rpm SATA 6Gb/s 3.5" Hard Drive	Х			QK555AA
HP 256GB SATA TLC Solid State Drive	Х	Х	Х	P1N68AA
HP 512GB Turbo Drive G2 TLC M.2 SSD Drive	Х	Х	X	X8U75AA
HP 9.5mm Slim Removable SATA 500GB	Х		Х	T7G14AA
HP 256GB SATA Non-SED Solid State Drive	Х	Х	Х	W0U55AA
HP 9.5mm G3 800/600 Tower DVD Writer	MT Only			1CA52AA
HP 9.5mm G3 8/4 SFF G4 400 SFF/MT DVD Writer	SFF Only		Ai0 Only	1CA53AA
Input Devices	<u>SFF/MT</u>	DM	AiO	Part Number
HP Conferencing Keyboard	Х	Х	X	K8P74AA
HP USB Business Slim Keyboard	X	X	X	N3R87AA



After-Market Options (availability may vary by region)

X X X X X X X	X X X X X X	X X X X X X	QY449AA Z9H49AA Z9H48AA BU207AA
X X X X X X	X X X	X X	Z9H48AA
X X X X	X X	X	
X X X	X		BU207AA
X X		Х	
X	x		Z9H74AA
	n	Х	Z9H50AA
	Х	Х	P1N77AA
Х			QY775AA
Х	Х	Х	QY777AA
Х	Х	Х	QY778AA
<u>SFF/MT</u>	<u>DM</u>	<u>Ai0</u>	Part Number
	X		K9Q83AA
	X		K9Q82AA
	X		G1K21AA
	X		G1K22AA
	X		L2X04AA
	Х		L4R65AA
	Х		G1K23AA
	Х		1ZE52AA
	Х		K9Q84AA
	Х		G1V61AA
	Х		BT861AA
	Х		EM870AA
	Х		N6N00AT
<u>SFF/MT</u>	<u>DM</u>	<u>AiO</u>	<u>Part Number</u>
Х			Z9H59AA
Х			Z9H60AA
Х			Z9H57AA
	Х	Х	Z9H55AA
	Х	Х	Z9H56AA
	Х	Х	Z9H53AA
	X SFF/MT 	X X SFF/MT DM SFF/MT DM X X	X X X X Image: SFF/MT DM AiO SFF/MT DM AiO X X X

After-Market Options (availability may vary by region)

Multimedia Devices	<u>SFF/MT</u>	DM	<u>Ai0</u>	<u>Part Number</u>
HP Business Headset v2	X	Х	X	T4E61AA
HP USB Business Speakers v2	X	Х		N3R89AA
Security Devices	<u>SFF/MT</u>	DM	AiO	Part Number
HP 600 G3 SFF Intrusion Sensor	SFF only			J6L43AA
HP 600 G3 MT Solenoid Lock and Intrusion Sensor	MT only			J6L42AA
HP Business PC Security Lock v2 Kit	X			N3R93AA
HP Keyed Cable Lock 10mm Kit	X	Х	Х	T1A62AA
HP Dual Head Keyed Cable Lock Kit	X	Х	X	T1A64AA
Stands and Accessories	<u>SFF/MT</u>	DM	<u>Ai0</u>	Part Number
HP (10 Set) 600/800 G3 Tower Bezel Support Kit	Tower only			Z9H63A6
HP (10) 400 G4 600/800 G3 SFF G4 MT Bezel Support Kit	SFF only			Z9H64A6
HP Single Monitor Arm	X	Х		BT861AA
HP 600 G3 800/705/600 G2 AIO Adjustable Height Stand			Х	N7H08AA
HP ProOne 600 G3 Adjustable Height Stand			X	2GU06AA
LANDESK Software (e-delivery)	<u>SFF/MT</u>	DM	<u>AiO</u>	Part Number
Contact your HP representative for available options.			. <u></u>	N/A

© Copyright 2018 HP Development Company, L.P. All rights reserved.

The information contained herein is subject to change without notice. The only warranties for HP products are set forth in the express limited warranty statements accompanying such products. Nothing herein should be construed as constituting an additional warranty. HP shall not be liable for technical or editorial errors or omissions contained herein. Microsoft and Windows are registered trademarks or trademarks of Microsoft Corporation in the U.S. and/or other countries. Intel, Celeron, Core, Pentium are registered trademarks or trademarks of Intel Corporation in the U.S. and/or other countries. Bluetooth[®] is a trademark of its proprietor, used by HP, Inc. under license. USB Type-C[™] and USB-C[™] are trademarks of USB Implementers Forum. NVIDIA, GeForce and NVS are trademarks and/or registered trademarks of NVIDIA Corporation in the U.S. and other countries. AMD and Radeon are trademarks of Advanced Micro Devices, Inc. ENERGY STAR is a registered trademark owned by the U.S. Environmental Protection Agency. DisplayPort[™] and the DisplayPort[™] logo are trademarks owned by the Video Electronics Standards Association (VESA[®]) in the United States and other countries.



Change Log

Version History:		Description of change:
	Launch	QS launched
Version 2 to 3		Weights & Dimensions Section: Chassis (W x H x D) Not including bezel MT
		inches value
Version 3 to 4	Update	Graphics Section updated
Version 4 to 5		Bays section updated (5.25" Half Height text updated, footnote added)
Version 5	Update	Accessories section updated (accessory added), Environmental section updated
Version 5 to 6	Update	Security Devices updated and Hardware Security updated
Version 6 to 7	Update	After market section updated (added accessory)
Version 7 to 8	Update	Graphics section updated
Version 8 to 9	Update	Environmental Section updated
Version 9 to 10	Update	USB ports updated
	-	Slots section updated & Dimensions nomenclature updated (W x D x H)
		HP Bios section updated (NIST 800-147 certification added)
		Overview Section updated
Version 13 to 14		Ports section updated
Version 14 to 15	-	Graphics section updated
		Security Devices section: HP 600 G3 SFF Intrusion Sensor part number
		changed from 1CA50AA to J6L43AA
Version 16 to 17	Added	Added AiO form factor
		Desktop Mini Accessories updated: P3R65AA deleted and replaced
		by 1ZE52AA;
		I/O Ports – Internal ports section added.
Version 18 to 19	Updated	Slots footnote updated
		Environmental disclaimer updated
Version 19 to 20	Updated	"256GB Turbo Drive G2 TLC OPAL 2.0 SED Solid State Drive" removal updated
Version 20 to 21	Update	Webcam & mic resolution spec added.
		Environmental section Table updated.
		Dimensions and weight section updated
Version 23 to 24	Update	Added how many PS/2 ports are on the card with footnote, in the Ports section
Version 24 to 25	Update	Dimensions and weight section updated
Version 25 to 26		Environmental for 600 G3 MD, 600 G3 SFF,600 G3 MT and 600 G3 PCI MT
	•	added individually
Version 26 to 27	Update	DisplayPort ™ version updated in the whole document
Version 27 to 28	Update	"Multi-unit packaging" and "Shipping weight" added to Weights and dimensions table
Version 28 to 29	Update	(5 Gbit/s data speed) added to each USB 3.1 Gen1 Port in all call outs
	-	Power section updated
		Intel [®] vPro [™] Technology bullet corrected on AT A GLANCE section
Version 31 to 32	Update	New spec line added to WEBCAM & MIC (All-in-One models only)
Version 32 to 33	Update	Typo corrected in Intel Core i3-7300T Processor specs / And corrections in Aio SATA Storage connectors
Version 33 to 34	Update	Typo corrected in Slots section, Adjustable Height Stand specs updated
		Serial port updated at 600 G3 SFF
		Power factor information table added to Power supply section
		Slot PCI Express x16 specified to to be designed on MT
• CI JIOH JO LO J/	opuale	stori e expressivio specifica to to be designed on Pri
Version 37 to 38	Update	HP Desktop Mini Lock Box removed from the Accessories section
	Version 1 to 2 Version 2 to 3 Version 3 to 4 Version 4 to 5 Version 5 Version 5 to 6 Version 6 to 7 Version 7 to 8 Version 7 to 8 Version 9 to 10 Version 10 to 11 Version 10 to 11 Version 12 to 13 Version 12 to 13 Version 13 to 14 Version 14 to 15 Version 15 to 16 Version 16 to 17 Version 16 to 17 Version 17 to 18 Version 18 to 19 Version 20 to 21 Version 20 to 21 Version 21 to 22 Version 22 to 23 Version 23 to 24 Version 23 to 24 Version 24 to 25 Version 25 to 26 Version 27 to 28 Version 29 to 30 Version 30 to 31 Version 31 to 32	Version 1 to 2LaunchVersion 2 to 3UpdateVersion 3 to 4UpdateVersion 4 to 5UpdateVersion 5UpdateVersion 5 to 6UpdateVersion 6 to 7UpdateVersion 7 to 8UpdateVersion 9 to 10UpdateVersion 10 to 11UpdateVersion 12 to 13UpdatedVersion 12 to 13UpdatedVersion 15 to 16UpdatedVersion 16 to 17AddedVersion 17 to 18UpdatedVersion 18 to 19UpdatedVersion 20 to 21UpdatedVersion 21 to 22UpdateVersion 22 to 23UpdateVersion 23 to 24UpdateVersion 25 to 26UpdateVersion 26 to 27UpdateVersion 27 to 28UpdateVersion 27 to 28UpdateVersion 27 to 28UpdateVersion 31 to 32UpdateVersion 31 to 32UpdateVersion 31 to 32UpdateVersion 32 to 33UpdateVersion 35 to 36Update



QuickSpecs

Change Log

February 12, 2018	Version 39 to 40	Update	HP ProOne 600 G3 21.5-inch All-in-One Business PC call out reference added to side view image
March 28, 2018	Version 40 to 41	Update	PCI ports updated
April 13, 2018	Version 41 to 42	Update	At a glance section updated
April 15, 2018	Version 42 to 43	Update	AMD Radeon ^{M} R7 430 2GB LP 2DP PCIe x16 GF card specs added to MT and SFF
April 18, 2018	Version 43 to 44	Update	AMD Radeon™ R7 430 2GB LP 2DP PCIe x16 GF card specs updated

