Journal of the Ocean Science Foundation

2020, Volume 35



Notes on fishes of the mesophotic reefs of Réunion Island

YI-KAI TEA

School of Life and Environmental Sciences, University of Sydney, Sydney NSW 2010, Australia Department of Ichthyology, Australian Museum Research Institute, Australian Museum, 1 William Street, Sydney, NSW 2010. Australia E-mail: yi-kai.tea@sydney.edu.au

PATRICK PLANTARD

Poisson Lune, 4 Rue Benjamin Hoarau, 97430 Le Tampon, Réunion

BRIAN D. GREENE

Association for Marine Exploration, 420 N Kalaheo Ave., Kailua, HI 96740, USA

Abstract

Ichthyofaunal assemblages of mesophotic coral ecosystems (MCEs) remain largely uncharacterized in the Western Indian Ocean. Recent underwater exploration of MCEs on the island of Réunion in the Mascarene Archipelago, Western Indian Ocean, resulted in several high-quality photographs of the island's deep reef ichthyofauna. We report new distributional records for *Plectranthias inermis* Randall, 1980 and *Pseudanthias bimarginatus* Randall, 2011 at Réunion Island based on field observations and underwater photographs. Additionally, we provide new live photographs of the little-known Réunion Angelfish, *Apolemichthys guezei* (Randall & Maugé, 1978), representing only the second photographic documentation of this elusive and apparently endemic species.

Key words: ichthyology, coral-reef fishes, Réunion Angelfish, *Apolemichthys guezei*, Indian Ocean.

Citation: Tea, Y.K., Plantard, P. & Greene, B.D. (2020) Notes on fishes of the mesophotic reefs of Réunion Island. *Journal of the Ocean Science Foundation*, 35, 1–7.

doi: https://doi.org/10.5281/zenodo.3608296

Mesophotic coral ecosystems (MCEs) occupy the deeper portions of coral reefs, between 30 and 150 m (Rocha et al. 2018). While studies investigating faunal assemblages of MCEs have increased in recent years (Loya et al. 2016), comparatively little research has been conducted in the western Indian Ocean, particularly in the Mascarenes and surrounding islands. Using closed-circuit rebreathers, the second author surveyed MCEs between 80 and 90 m at two locations on the island of Réunion, at Saint-Leu on the western coast and Sainte-Rose






Figure 1. A mesophotic reef of Réunion, with heavy sponge and encrusting coralline algae cover; at center is a juvenile *Centropyge debelius* (Patrick Plantard).

on the eastern coast. As with most oceanic islands with steep reefs exposed to high surf, the mesophotic reefs of Réunion are rich in encrusting coralline algae, sponges, and gorgonians, with high visibility, up to 30 m (Fig. 1).

Checklists of the fish fauna of the Mascarenes have been published by Fricke (1999), Heemstra et al. (2004), Letourneur et al. (2004), and Fricke et al. (2009). A total of 965 marine fish species in 164 families were recorded for Réunion, yet only 5 species are apparently endemic to the island: *Apolemichthys guezei* (Randall & Maugué, 1978); *Mimoblennius lineathorax* Fricke,1999; *Parupeneus posteli* Fourmanoir & Guézé, 1967; *Oxyurichthys guibei* Smith, 1959; and *Channomuraena bauchotae* Saldanha & Quéro, 1994. Of these, the two latter species may prove to be synonyms of other more widespread species (Fricke, Eschmeyer & Van der Laan 2020). The low number of endemic species may be attributed to the close proximity of Réunion to the other Mascarene islands and the extensive seamounts and ridges connecting them in the southwestern Indian Ocean (Obura 2015).

The photographic surveys reported herein (Fig. 2) add two species not previously reported for Réunion: *Plectranthias inermis* Randall, 1980 and *Pseudanthias bimarginatus* Randall, 2011. Both species have been reported from elsewhere in the region, the former from Mauritius (Heemstra et al. 2004), and the latter from the Maldives (Randall 2011) and South Africa (Luiz Rocha, pers. comm.). A closely allied species to *P. bimarginatus*, *Pseudanthias unimarginatus* Randall, 2011, is known only from the holotype from Mauritius. The species is, however, separated from *P. bimarginatus* by one fewer gill raker, one more pectoral-fin ray and slight live-color differences, thus the distinction is not well established. Nevertheless, we identify the fish from Réunion as *P. bimarginatus* based on the agreement with the color description in Randall (2011). A complete list of fishes observed and photographed in the surveys are presented in Table 1.

One of the apparently endemic species, the Réunion Angelfish, *Apolemichthys guezei*, was photographed at 90 m at Saint Leu. The specimen was not collected, but its identification was confirmed based on the color photographs in Kuiter et al. (2003) and of the holotype in Randall & Maugué (1978). The prior underwater photograph by Hugues Vitry in Kuiter et al. (2003) was of a small individual, about 10 cm SL, taken at a depth

TABLE 1
Fishes observed on the mesophotic reefs of Réunion between depths of 80 and 90 m

Family	Species	Author(s)	Figure
Chaetodontidae	Forcipiger flavissimus	Jordan & McGregor, 1898	Fig. 3
Chaetodontidae	Chaetodon dolosus	Ahl, 1923	Fig. 2E
Chaetodontidae	Chaetodon mitratus	Günther, 1860	Fig. 2D
Gobiidae	Nemateleotris exquisita	Randall & Connell, 2013	Fig. 2O
Labridae	Anampses lineatus	Randall, 1972	Fig. 3
Labridae	Bodianus opercularis	Guichenot, 1847	Fig. 2N
Pomacanthidae	Apolemichthys guezei	Randall & Maugé, 1978	Figs. 3 & 4
Pomacanthidae	Centropyge acanthops	Norman, 1922	Not shown
Pomacanthidae	Centropyge bispinosa	Günther, 1860	Fig. 2A
Pomacanthidae	Centropyge debelius	Pyle, 1990	Fig. 2B
Pomacanthidae	Genicanthus caudovittatus	Günther, 1860	Fig. 2C
Pomacentridae	Chromis axillaris	Bennett, 1831	Fig. 2F
Pomacentridae	Chromis leucura	Gilbert, 1905	Figs. 3 & 4
Serranidae	Cephalopholis aurantia	Valenciennes, 1828	Fig. 2J
Serranidae	Cephalopholis polleni	Bleeker, 1868	Fig. 2K
Serranidae	Plectranthias inermis	Randall, 1980	Fig. 2G
Serranidae	Pseudanthias bimarginatus	Randall, 2011	Fig. 2I
Serranidae	Pseudanthias cooperi	Regan, 1902	Not shown
Serranidae	Pseudanthias pulcherrimus	Heemstra & Randall, 1986	Fig. 2H
Syngnathidae	Dunckerocampus multiannulatus	Regan, 1903	Fig. 2M
Tetraodontidae	Canthigaster smithae	Allen & Randall, 1977	Fig. 2L




Figure 2. Reef fishes photographed on mesophotic reefs of Réunion, at depths between 80 and 90 m (+ denotes species not previously reported from Réunion); from Saint-Leu, western coast of Réunion: *Centropyge bispinosa* (A), *Centropyge debelius* (B), *Genicanthus caudovittatus* (C), *Chaetodon mitratus* (D), *Chaetodon dolosus* (E), *Chromis axillaris* (F), *Plectranthias inermis* (G; +), *Pseudanthias pulcherrimus* (H), *Pseudanthias bimarginatus* (I; +), *Cephalopholis aurantia* (J), *Cephalopholis polleni* (K), *Canthigaster smithae* (L), and *Dunckerocampus multiannulatus* (M); from Sainte-Rose, eastern coast of Réunion: *Bodianus opercularis* (N) and *Nemateleotris exquisita* (O; as *N. decora* in Fricke et al. [2009] but see Randall & Connell [2013]) (Patrick Plantard).

of 65 m. Our photographs are of an adult, approximately 15 cm SL (see Figs. 3 & 4). The species description was originally based on 6 specimens gillnetted in about 60–80 m, with the authors noting that the species was not observed in 6 weeks of intensive surveys; although the dives were no deeper than 60 m. Its apparent rarity is likely a result of its preference for deep mesophotic reefs, which are inaccessible by conventional methods of




Figure 3. *Apolemichthys guezei* individual in Saint-Leu, Réunion at 90 m; note the heavy sponge and gorgonian cover (A) and the associated fishes *Anampses lineatus*, *Forcipiger flavissimus*, and *Chromis leucura* (B) (Patrick Plantard).




Figure 4. Apolemichthys guezei individual in Saint-Leu, Réunion at 90 m; note small *Chromis leucura* in foreground (Patrick Plantard).

diving. Fricke et al. (2009) proposed a red-list category of "endangered" for *A. guezei*, in part due to its narrow distribution and scarce records. Whether this status is warranted requires additional surveys. While *A. guezei* has yet to be documented outside of Réunion, its presence at the surrounding islands remains to be assessed, particularly on deep reefs below 60 m.

Acknowledgments

We thank Rudie H. Kuiter for providing useful information on the photograph of *A. guezei* by Hugues Vitry. The second author thanks Camille Loisil and Jean Pierre Jasmin for dive companionship and boat logistics. The manuscript was reviewed by two referees.

References

Fricke, R. (1999) Fishes of the Mascarene Islands (Réunion, Mauritius, Rodriguez). An annotated checklist, with descriptions of new species. Theses Zoologicae 31, Koeltz Scientific Books, Koenigstein, Germany, viii + 759 pp.

Fricke, R., Eschmeyer, W.N. & Van der Laan, R. (Eds.) (2020) *Eschmeyer's Catalog of Fishes: Genera, Species, References, electronic version (3 January 2020)*, San Francisco, CA, USA. Available at http://researcharchive.calacademy.org/research/ichthyology/catalog/fishcatmain.asp (last accessed 13 January 2020).

Fricke, R., Mulochau, T., Durville, P., Chabanet, P., Tessier, E. & Letourneur, Y. (2009) Annotated checklist of the fish species (Pisces) of La Réunion, including a Red List of threatened and declining species. *Stuttgarter Beiträge Zur Naturkunde A, Neue Serie*, 2, 1–168.

- Heemstra, E., Heemstra, P.C., Smale, M., Hooper, T. & Pelicier, D. (2004) Preliminary checklist of coastal fishes from the Mauritian island of Rodrigues. *Journal of Natural History*, 38, 3315–3344.
- Kuiter, R.H., Debelius, H. & Tanaka, H. (2003) *Angelfishes: Comprehensive guide to Pomacanthidae*. Zoonetics, Melbourne, Australia, 96 pp.
- Letourneur, Y., Chabanet, P., Durville, P., Taquet, M., Teissier, E., Parmentier, M., Quéro J-C. & Pothin, K. (2004) An updated checklist of the marine fish fauna of Reunion Island, south-western Indian Ocean. *Cybium*, 28, 199–216.
- Loya, Y., Eyal, G., Treibitz, Y., Lesser, M.P. & Appledoorn, R. (2016) Theme section on mesophotic coral ecosystems: advances in knowledge and future perspectives. *Coral Reefs*, 35, 1–9.
- Obura, D. (2015) Deep sea and offshore/pelagic habitats. *In*: Paula, J. (Ed.), *Regional State of the Coast Report: Western Indian Ocean*. United Nations Environment Programme, Nairobi Convention Secretariat, Nairobi, Kenya, pp. 111–122.
- Pinheiro, H.T., Shepherd, B., Castillo, C., Abesamis, R.A., Copus, J.M., Pyle, R.L., Greene, B.D., Coleman, R.R., Whitton, R.K., Thillainath, E., Bucol, A.A., Birt, M., Catania, D., Bell, M.V. & Rocha, L.A. (2019) Deep reef fishes in the world's epicenter of marine biodiversity. *Coral Reefs*, 38, 985–995.
- Randall, J.E. (2011) Two new serranid fishes of the genus *Pseudanthias* from the Western Indian Ocean. *Smithiana Bulletin*, 13, 79–87.
- Randall, J.E. & Connell, A.D. (2013) *Nemateleotris exquisita*, a new microdesmid fish from the Indian Ocean (Perciformes: Microdesmidae). *Journal of the Ocean Science Foundation*, 8, 18–29. https://doi.org/10.5281/zenodo.1041970
- Randall, J.E. & Maugé, L.A. (1978) *Holacanthus guezei*, a new angelfish from Reunion. *Bulletin du Muséum national d'histoire naturelle, Paris, Zoologie*, 353, 297–303.
- Rocha, L.A., Pinheiro, H.T., Shepherd, B., Papastamatiou, Y.P., Luiz, O.J., Pyle, R.L. & Bongaerts, P. (2018) Mesophotic coral ecosystems are threatened and ecologically distinct from shallow water reefs. *Science*, 361, 281–284.