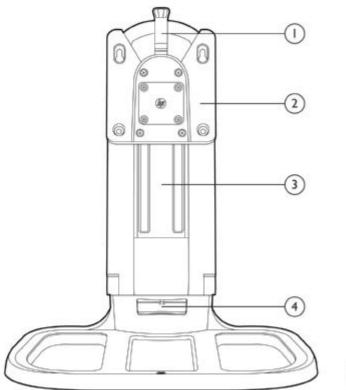
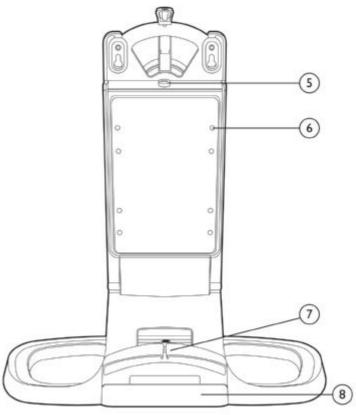
Overview





- 1. HP Quick Release mounting latch
- 2. Integrated HP Quick Release
- 3. Height-adjustable monitor mount
- 4. Integrated cable management slot

- 5. Mounting bracket security thumb-screw
- 6. USDT PC and Thin Client mounting bracket
- 7. Rear cable management clips
- 8. Spring-loaded power supply tray

Models

Part Number: LH526AA



QuickSpecs

Overview

Introduction

The HP Integrated Work Center Stand is designed to help maximize the use of limited desk space without compromising performance or productivity by accommodating an HP Compaq 6005 Pro, or 8000 Series Elite HP Ultra-slim Desktop PC or an HP Thin Client1 and most HP 17 to 24-inch*,2 diagonal LCD monitors (please refer to compatibility list below) with VESA standard mounting brackets.

Simply mount the USDT or Thin Client on to the back plate with four simple screws, and then attach the monitor to the front of the stand with the included HP Quick Release. Next, neatly route the cords into the cable management clip and insert the power supply into the secure spring-loaded drawer to enable the monitor and PC to be combined into a complete system, creating a convenient "all-in-one" form factor.

* Not all 24-inch monitors supported, please refer to compatibility list below

Key features and benefits

- Integrates your HP Compaq 6005 Pro, or 8000 Series Elite HP Ultra-slim Desktop PC or an HP Thin Client1 and most HP 17 to 24-inch*,2 diagonal LCD monitors, allowing you to conveniently put the entire compact system configuration at your fingertips, saving valuable desktop space and making the most efficient use of space-constrained office environments
- Cable management clips help keep cables neatly dressed and concealed behind the stand
- Industry-standard VESA mounting holes enable high or low positioning of the USDT or Thin Client
- An adjustable stand with tilt, height and swivel lets you change positions throughout the day, helping you stay comfortable and productive
- Built-in HP Quick Release enables easy installation and removal of monitor
- Spring loaded retention drawer securely holds power supplies of many sizes
- Cable pass-through design simplifies cable routing and enables a clutter free workspace

Compatibility

The Integrated Work Center Stand USDT / Thin Clients is designed to exclusively accommodate the HP Compaq 6005 Pro, or 8000 Series Elite Ultra-slim Desktop PC or HP Thin Client1 and the HP LCD monitors shown below (each sold separately).

Monitor	Monitor Part Number(s)	<u>Monitor</u>	Monitor Part Number(s)
	ESSENTIAL SERIES	ADV	ANTAGE SERIES
LE1711	EM886AA	L2105tm	EM891AA
LE1851w	NK022AA	LA1751g	EM889AA (available in select
			regions)
LE1851wl	XL867AA (available in select	LA1905wg	NM360AA, NM360A2 (TAA
	regions)		compliant/US only)
LE1901w	NK570AA	LA1951g	EM890AA, EM890A2 (TAA
			compliant/US only)
LE1901wl	XL877AA (available in select	LA1951gl	XL875AA (available in select
	regions)		regions)
LE1901wm	NP446A	LA2006x*	XN374AA
LE1911	EM887AA	LA2205wg	NM274AA, NM274A2 (TAA
			compliant/US only)
LE2001w	NK128AA	LA2206x*	XN376AA
LE2001wl	XL866AA (available in select regions)	LA2206xc*	LW490AA



^{*} Not all 24-inch monitors supported, please refer to compatibility list below

QuickSpecs

Overview

LE2001wm	VN692AA (available in select regions)	LA2306x*	XN375AA
LE2201w	NK571AA	LA2405wg	NL773AA (Product must be used in conjunction with a USDT or Thin Client to be supported.)
LE2002x	LL763AA	LA2405x	A9P21AA
LE2202x	LL649AA	PERFORMANCE SERIES	
	TOUCH SERIES	ZR22w	VM626A4
L2105tm	EM891AA	SPECIALTY	
		L2311c*	A1W80AA

^{*}A 2 mm spacer (included in the box) is needed to mount the monitor to the quick release.



QuickSpecs

Technical Specifications

Mechanical Tilt range -3 to +20 degrees vertical tilt

Swivel range -180° to + 180°

Height adjustable Yes, range: 13,5 cm (5.3 in)

Pivot rotation No.

Dimensions Unpackaged 36,19 x 37,35 x 25,05 cm

(14.25 x 14.7 x 9.93 in)

Packaged 32,0 x 49,0 x 43,8 cm

(12.6 x 19.3 x 17.2 in)

Weight Unpackaged 3,1 kg (6.8 lbs)

Packaged **4,9 kg** (10.8 lbs)

Supported weight

capacity²
Other

The Integrated Work Center Stand has been designed to support 17 to 24-inch diagonal HP LCD

monitors from 2,3 kg to 5.1 kg (5.07 lbs to 11.24 lbs).

Accessories included Exclusive Integrated Work Center VGA video cable, HP Compaq Ultra-

slim Desktop cable cover (rear port cover), PC mounting bracket, HP

Quick Release, 2mm and 7mm spacers, documentation kit.

Quick Start Guide

languages

 $(H \times W \times D)$

English, Spanish, Dutch, French, German, Italian, S. Chinese and

Japanese

Warranty languages English, French, German, Italian, Spanish, Japanese, T. Chinese, S.

Chinese, Korean, Indonesian, Brazilian Portuguese and LA Spanish

Color Black/Silver

VESA external

mounting

Yes (Standard 4 hole pattern, two separate 100 mm patterns on the

mounting bracket)

Option kit contents Integrated Work Center Stand and PC mounting bracket, Integrated

Work Center VGA video cable, HP Compaq Ultra-slim Desktop cable cover (rear port cover), Quick Release bracket (to attach to back of

monitor), " 2mm and 7mm spacers

Limited Warranty The Integrated Work Center Stand carries a one-year limited warranty. Technical support is

available seven days a week, 24 hours a day, by phone, as well as online support forums. Certain

restrictions and exclusions apply.

NOTE:

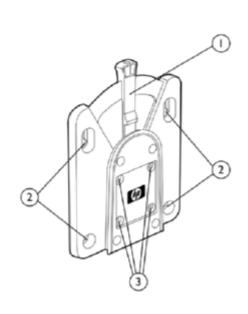
1. With the exception of HP gt7720 and HP gt7225 Thin Clients.

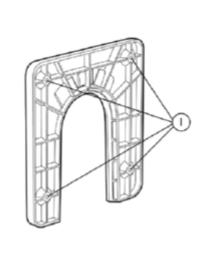
2. HP monitors weighing 3,4 kg to 4,8 kg (7.5 lbs to 10.5 lbs).

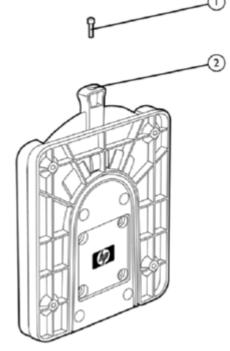


Overview - HP LCD Monitor Quick Release

HP LCD Monitor Quick Release (included)







- 1. Release/locking
- Four 100 mm VESA mount screw holes
- **3.** Mounting holes for attachment to back of monitor stands
- Four 100 mm VESA mount screw holes
- 1. Locking pin screw
- 2. Locking pin hole on release/locking arm

Introduction

The HP Quick Release, which ships standard with the HP Integrated Work Center Stand, is an easy to use, 100 mm VESA-compliant, LCD monitor mounting solution that allows you to quickly and securely attach an LCD monitor to a variety of stands, brackets, arms, wall mounts or to an HP Ultra-slim Desktop PC or Thin Client. The failsafe "Sure-Lock" mechanism snaps the monitor (or mounted device) securely in place, and can be further secured with a theft-deterrent security screw.



Technical Specifications - HP LCD Monitor Quick Release

 Mechanical
 Dimensions
 Packaged:
 7.8 x 6.25 x 1.5 in (19.8 x 15.9 x 3.8 cm)

(H x W x D) **Unpackaged**: 6.3 x 5.2 x 0.65 in (16 x 13.2 x 1.65 cm)

 Weight
 Packaged:
 1.1 lb (0.49 kg)

 Unpackaged:
 0.82 lb (0.37 kg)

Additional components

Eight 10 mm mounting screws (for attachment to VESA compliant monitor mounts)

• Eight 15.5 mm mounting screws (for attachment to HP Compaq t5000 Thin Client products)

• Four 20 mm mounting screws (for attachment to back of select HP LCD monitor stands)

• One Quick Release "locking" screw

2mm and 7mm spacers

O 2 mm spacer accommodates:

Advantage: LA2006x, LA2206x, LA2206xc, LA2306x.

Specialty: L2311c.

o 7 mm spacer accommodates:

_ ZR2240w, ZR2440w, ZR2740w.

Color

Jack Black

Notes

- No HP monitors allow positioning of a thin client product between a monitor screen and its stand.
- 2. The Quick Release device is not to be used between a monitor screen and its stand unless provided that way from the factory.
- 3. Under no circumstances is the Quick Release device intended to be used in an orientation where the Release/Lock lever is oriented downward.

Supported weight capacity

The HP Quick Release has been designed to support a maximum of up to 24 lbs (10.9 kg) depending upon the mounting configuration used. Please note this is a total weight limit for all devices mounted, i.e. the combined weight of the monitor and a second device such as an HP Thin Client cannot exceed 24 pounds. Because mounting surfaces vary widely and the final mounting method and configuration may vary, mounting fasteners are not supplied (other than the VESA-compliant screws). HP recommends that you consult with a qualified engineering, architectural or construction professional to determine the appropriate type and quantity of mounting fasteners required for your application and to ensure that your mounting solution is properly installed to support applied loads.

©2013 Hewlett-Packard Development Company, L.P.

The information contained herein is subject to change without notice. The only warranties for HP products and services are set forth in the express warranty statements accompanying such products and services. Nothing herein should be construed as constituting an additional warranty. HP shall not be liable for technical or editorial errors or omissions contained herein.

