CHECKLIST



# Preliminary report on bycatch fish species collected from the Tokyo Submarine Canyon, Japan

Yusuke Miyazaki<sup>1</sup>, Akinori Teramura<sup>2</sup>, Hiroshi Senou<sup>3</sup>

I Department of Child Studies and Welfare, Shiraume Gakuen College, 1-830 Ogawa-chou, Kodaira, Tokyo 187-8570, Japan 2 Fisheries Laboratory, Graduate School of Agricultural and Life Sciences, The University of Tokyo, 2971-4 Benten-jima, Nishi, Hamamatsu, Shizuoka 431-0214, Japan 3 Kanagawa Prefectural Museum of Natural History, 499 Iryuda, Odawara, Kanagawa 250-0031, Japan

Corresponding author: Yusuke Miyazaki (yukke-bibimba@10.alumni.u-tokyo.ac.jp)

Academic editor: N. Bogutskaya   Received 13 December 2018   Accepted 4 April 2019   Published 9 May 2019			
http://zoobank.org/18B92F0E-A6BE-4C65-8F90-8C956DE4D21C			

**Citation:** Miyazaki Y, Teramura A, Senou H (2019) Preliminary report on bycatch fish species collected from the Tokyo Submarine Canyon, Japan. ZooKeys 843: 117–128. https://doi.org/10.3897/zookeys.843.32410

## Abstract

An ichthyofaunal list of bycatch species was compiled, the fish captured by bottom gill-nets set at approximately 300 m depth in the Uraga Suido Channel central Japan. Fragmentary ichthyofaunal lists are available for this area; these lists have focused on chondrichthyans or commercial actinopterygians, but voucher specimens have not been prepared for museum storage. An initial list of the fish fauna was compiled with vouchers, and seven species not previously recorded from the channel are reported. Most of these species belong to the Class Actinopterygii; *Apristurus platyrhynchus* (Tanaka, 1909), *Beryx decadac-tylus* Cuvier, 1829, *Hoplostethus japonicus* Hilgendorf, 1879, *Sebastes iracundus* (Jordan & Starks, 1904), *Scalicus amiscus* (Jordan & Starks, 1904), *Atrobucca nibe* (Jordan & Thompson, 1911), and an unidentified species of the eelpout family Zoarcidae. The taxonomic identity of the eelpout and the biogeography of the Uraga Suido Channel are considered. Further research is required to resolve outstanding faunistic issues, but live collections will likely end when the aging fishers who provide the specimens retire. At that point, existing museum collections will become increasingly important for future research. Examination of a collection that may have been previously deposited in the Chiba Prefectural Museum will be essential.

#### Keywords

deep sea, distributional boundary, Sagami Sea, western Pacific

## Introduction

The deep ocean is a frontier for ichthyological exploration. The fish fauna of the deep sea is much less well known than that of shallow coastal zones. Efforts to conserve deep-water fish faunas are essential in the face of threats from anthropogenic disturbance, such as seabed mining (Cuyvers et al. 2018). These efforts are hampered by a dearth of data on deep sea fish diversity.

The Tokyo Submarine Canyon has an unusual hydrography. The shoreward end is located at the mouth of Tokyo Bay (in the narrow sense, defined below). About 31 million people live around the shores of the bay's basin (Tokyo Bay Environmental Information Center 2017). The maximum water depth in the Uraga Suido Channel at 5–7 km offshore is about 700 m (Fig. 1). The canyon drops off rapidly into the Sagami Trough (> 1000 m deep), and then plunges deeper to the Japan Trench (8020 m maximum depth) (Kato et al. 1985).

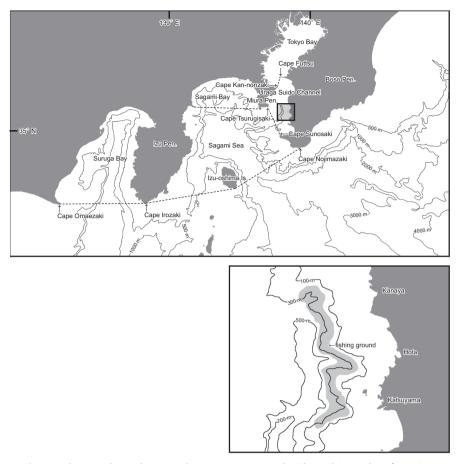
Knowledge of the fish fauna in the submarine canyon is fragmentary. Obara et al. (2008) compiled a list of chondrichthyans, which are represented by 41 species belonging to eight orders. Some checklists have included deep-sea species of commercial interest, such as the splendid alfonsino *Beryx splendens* Lowe, 1834 and the blackthroat seaperch *Doederleinia berycoides* (Hilgendorf, 1879) (Kohno et al. 2011; Kudo 1997, 2011). The non-commercial ray-finned species occurring in deep water have been little studied, and the few reports available have not provided essential information on voucher specimens, so the records cannot be re-verified.

Data for the ichthyological surveys in the deep waters of the channel have been obtained by examining the bycatch in commercial bottom gill nets. These nets are used to catch the Japanese spider crab, *Macrocheira kaempferi* Temminck, 1836, and the Japanese lobster, *Metanephrops japonicus* (Tapparone-Canefri, 1873). The nets have been deployed by a single fishing boat, the *Chougorou-maru*, since the 1980s. The first author of this report was able to sail on this boat with a TV crew, and was provided with bycatch specimens as the nets were hauled onboard. The specimens captured included some of the first records from the Uraga Suido Channel. Here, we provide a checklist of the fishes of the Tokyo Submarine Canyon with voucher specimens and photographs. We discuss ichthyofaunal issues in the region.

## Materials and methods

# Definitions of Tokyo Bay and the Sagami Sea

Biogeographical studies of the Uraga Suido Channel have been confused by conflicting definitions of the regions through which it passes, i.e., Tokyo Bay and the Sagami Sea. Some publications have included the channel within Tokyo Bay, while others consider it a component of the Sagami Sea. The broad definition of Tokyo Bay encompasses the Uraga Suido Channel, which includes almost the entire length of the Tokyo Submarine Canyon (Kanou et al. 2010).



**Figure 1.** Map showing the study site in the eastern Uraga Suido Channel (extending from Cape Tsurugisaki [south-east of the Miura Peninsula] to Cape Sunosaki [south-west of the Boso Peninsula] and from Cape Kan-nonzaki [east of the Miura Peninsula] to Cape Futtsu [west of the Boso Peninsula]). The channel is included within the broad definition of Tokyo Bay (northward from the Uraga-suido Channel) and Sagami Bay (from Cape Irozaki on the southern Izu Peninsula to Cape Nojimazaki, on the southern Boso Peninsula, including Izu-oshima Island). The channel is not included in the narrow definition of Tokyo Bay.

Kudo (1997, 2011) and Kohno et al. (2010) used a broad definition of Tokyo Bay, which is divided into the inner and outer sectors. The inner sector lies to the north of a line from Cape Futtsu to Cape Kan-nonzaki. The outer sector lies south of this line and extends to a southernmost boundary line from Cape Sunosaki to Cape Tsurugisaki (Fig. 1). The outer sector of Tokyo Bay in this broad sense corresponds to the Uraga Suido Channel, which is recognized as a major marine traffic lane and a region for the branding of fish products. However, these definitions are not of biological importance (Furota 1997; Senou et al. 2006). The narrow-definition of Tokyo Bay corresponds to the inner sector.

Senou et al. (2006) compiled an ichthyofaunal list of the Sagami Sea, including the Uraga Suido Channel. We follow this work and use the narrow definition of Tokyo Bay.

## Sampling and specimens

The fishing depth was 100–500 m (averaging 200–300 m) below the water surface within the east Tokyo Submarine Canyon, Chiba Prefecture, Japan (Fig. 1; see also Yano et al. 2007; Obara et al. 2008). The fish specimens were provided by two fishers, Mrs Hisao Tejima and Akio Tejima, who operate commercial bottom gill-nets (total 5000 m in length, 1 m in height, and 10 cm mesh size) set on the steep fishing ground (mostly 200–300 m deep). The voyages were undertaken for the production of a TV program series, "Comprehensive Surveys at the Tokyo Bay (original Japanese title: Tokyo-wan Dai-chousa)", during December 2017, and January and March 2018.

Collected specimens were immediately transferred to a mixture of ambient seawater and ice held in insulated boxes. The fishes were later fixed in 10% formalin, and subsequently preserved in 70% ethanol, except for larger specimens more than approximately 1.0 m total length (TL). Color images were captured after about 1–3 hours fixation. The specimens were deposited in the Kanagawa Prefectural Museum of Natural History, Odawara, Japan (KPM-NI), and in the Museum of Marine Science, Tokyo University of Marine Science and Technology, Tokyo, Japan (MTUF-P). Photographic images of the specimens were deposited in the Image Database of Fishes at the Kanagawa Prefectural Museum of Natural History (KPM-NR).

We were not provided with specimens of fishes with commercial value; these we photographed with an Olympus camera on board the vessel or on the dock. In addition to still shots, we also cut frames from video sequences. These images were also registered to the Image Database of Fishes, and some are available online as "FishPix" (see also Miyazaki et al. 2014).

The systematic arrangement of families, scientific names, and standard Japanese names generally follow Nakabo (2013), with a modification (White et al. 2017).

# **Results and discussion**

Based on examinations of our voucher specimens (56 individuals) and the photographic images, we identified 36 species in 25 families and 13 orders (Table 1; Figs 2–5). The collection included rare chondrichthyans, such as the frilled shark *Chlamydoselachus anguineus* Garman, 1884 and the goblin shark *Mitsukurina owstoni* Jordan, 1898, which were previously reported by Yano et al. (2007) and Obara et al. (2008). The four species, *M. owstoni, Lophiomus setigerus* (Vahl, 1797), *Doederleinia berycoides* (Hilgendorf, 1879), and *Eopsetta grigorjewi* (Herzenstein, 1890), were identified from their database photographic images only (Fig. 5); no voucher specimens were deposited in the museums. The compilation included one agnathan, 13 chondrichthyans species (Figs 2, 5), and 21 actin-opterygian species (Figs 3–5). Among the actinopterygians, the family Macrouridae was the most speciose (four species). Other families were represented by one or two species.

We found seven species (Table 1) that had not been included in the previous reports on the fish fauna of the Uraga-suido Channel (Kudo 1997, 2011; Senou et




Figure 2. Photos of the voucher specimens of the agnathan and chondrichthyans species collected from the Uraga Suido Channel, the Sagami Sea, Japan. A MTUF-P 30681: *Eptatretus atami*, 503 mm TL
B KPN-NI 47883: *Chimaera phantasma*, 481 mm TL (tail broken) C KPM-NI 46348: *Hydrolagus mitsukurii*, 315 mm TL (tail broken) D MTUF-P 30716: *Cephaloscyllium umbratile*, 489 mm TL E KPM-NI 46359, *Apristurus platyrhynchus*, 634 mm TL F KPM-NI 46352: *Chlamydoselachus anguineus*, 1258 mm TL G KPN-NI 47884: *Heptranchias perlo*, 910 mm TL H KPM-NI 46346: *Dalatias licha*, 472 mm TL I KPN-NI 47882: *Deania calcea*, 656 mm TL J KPM-NI 46349: *Deania hystricosa*, 844 mm TL K MTUF-P 30717: *Centrophorus atromarginatus*, 453 mm TL L KPM-NI 46356: *Cirrhigaleus barbifer*, 846 mm TL M KPM-NI 46360: *Squalus mitsukurii*, 581 mm TL.

al. 2006; Obara et al. 2008; Kohno et al. 2011): *Apristurus platyrhynchus* (Tanaka, 1909), *Beryx decadactylus* Cuvier, 1829, *Hoplostethus japonicus* Hilgendorf, 1879, *Sebastes iracundus* (Jordan & Starks, 1904), *Scalicus amiscus* (Jordan & Starks, 1904),

**Table 1.** An ichthyofaunal list with their vouchers collected by our surveys from the seep-sea area (ranges 100–500 m, average 300 m) of the Uraga Suido Channel, the Sea of Sagami, central Japan. The species with an asterisk indicate the first records with voucher(s) from this area.

Order/Family/Species	Standard Japanese name	Voucher number
Myxiniformes		
Myxinidae		
Eptatretus atami (Dean, 1904)	Kuro-nuta-unagi	MTUF-P 30681
Chimaeriformes		
Chimaeridae		
Chimaera phantasma Jordan & Snyder, 1900	Ginzame	KPN-NI 47883
<i>Hydrolagus mitsukurii</i> (Jordan & Snyder, 1904)	Aka-ginzame	KPM-NI 46348; MTUF-P 30679
Lamniformes		
Mitsukurinidae		
Mitsukurina owstoni Jordan, 1898	Mitsukurizame	KPM-NR 193004
Carcharhiniformes		
Scyliorhinidae		
<i>Cephaloscyllium umbratile</i> Jordan & Fowler, 1903	Nanukazame	MTUF-P 30716
Pentanchidae		
<i>Apristurus platyrhynchus</i> (Tanaka, 1909)* Chlamydoselachiformes	Herazame	KPM-NI 46359, 46365
Chlamydoselachidae <i>Chlamydoselachus anguineus</i> Garman, 1884	Rabuka	KPM-NI 46352, 46354
Hexanchiformes		
Hexanchidae		
Heptranchias perlo (Bonnaterre, 1788)	Edo-aburazame	KPN-NI 47884; MTUF-P 30672
Squaliformes		
Dalatiidae		
Dalatias licha (Bonnaterre, 1788)	Yoroizame	KPM-NI 46346, 46351, 46353
Centrophoridae		
Deania calcea (Lowe, 1839)	Hera-tunozame	KPM-NI 47881, 47882
Deania hystricosa (Garman, 1906)	Sagamizame	KPM-NI 46349, 46350, 46364; MTUF-P 30671
Centrophorus atromarginatus Garman, 1913	Aizame	MTUF-P 30717
Squalidae		
Cirrhigaleus barbifer Tanaka, 1912	Hige-tsunozame	KPM-NI 46356
Squalus mitsukurii Jordan & Snyder, 1903	Futo-tsunozame	KPM-NI 46360–46363, 47886; MTUF-P 30673
Polymixiiformes		
Polymixiidae		
Polymixia japonica Günther, 1877	Ginmedai	KPN-NI 47867-47869
Gadiformes		
Macrouridae		
<i>Coryphaenoides marginatus</i> Steindachner & Döderlein, 1887	Heri-dara	KPM-NI 46347, 46358, 47880; MTUF-P 30677
Coelorinchus kishinouyei Jordan & Snyder, 1900	Mugura-hige	KPN-NI 47876
Coelorinchus japonicus (Temminck & Schlegel, 1846)	Tōjin	MTUF-P 30678
Coelorinchus tokiensis (Steindachner &	Miyako-hige	MTUF-P 30680

Order/Family/Species	Standard Japanese name	Voucher number
Lophiiformes		
Lophiidae		
Lophiomus setigerus (Vahl, 1797)	Ankō	KPM-NR 193003
Beryciformes		
Berycidae		
Beryx decadactylus Cuvier, 1829*	Nan'yō-kinme	KPN-NI 47870
Trachichthyidae		
Gephyroberyx japonicus (Döderlein, 1883)	Hashikinme	KPN-NI 47871
Hoplostethus japonicus Hilgendorf, 1879*	Hiuchidai	KPN-NI 47872, 47873; MTUF-P 30682
Perciformes		
Sebastidae		
Helicolenus hilgendorfii (Döderlein, 1884)	Yume-kasago	KPM-NI 47874, 47875
Sebastes iracundus (Jordan & Starks, 1904)*	Ōsaga	KPM-NI 46355
Scorpaenidae		
Scorpaena neglecta Temminck & Schlegel, 1843	Izu-kasago	KPN-NI 47877
Triglidae		
Lepidotrigla guentheri Hilgendorf, 1879	Kanado	KPN-NI 47885
Peristediidae		
Scalicus amiscus (Jordan & Starks, 1904)*	Hige-kihōbō	KPN-NI 47887
Acropomatidae		
Doederleinia berycoides (Hilgendorf, 1879)	Akamutsu	KPM-NR 193002
Malakichthys griseus Döderlein, 1883	Ōme-hata	KPN-NI 47879
Sciaenidae		
Atrobucca nibe (Jordan & Thompson, 1911)*	Kuroguchi	KPM-NI 46357
Pentacerotidae		
Pentaceros japonicus Steindachner, 1883	Tsubodai	MTUF-P 30676
Zoarcidae		
Zoarcidae sp.*	Natsushimachojyagenge	KPN-NI 47888
Gempylidae		
Ruvettus pretiosus Cocco, 1833	Baramutsu	MTUF-P 30674
Pleuronectiformes		
Pleuronectidae		
Tanakius kitaharae (Jordan & Starks, 1904)	Yanagi-mushigarei	KPN-NI 47878; MTUF-P 30675
Eopsetta grigorjewi (Herzenstein, 1890)	Mushi-garei	KPM-NR 193005

Atrobucca nibe (Jordan & Thompson, 1911), and an unidentified species of the eelpout family Zoarcidae (see below). Miya and Aizawa (1995) briefly reported on the ichthyofauna of the same region based on specimens collected with the fishing gear that we used. This work is reported in an abstract for the "Symposium on Taxonomy, Ecology, and Stocks of Elasmobranchs" held at the Ocean Research Institute, University of Tokyo on November 27–28<sup>th</sup>, 1995. However, neither a species list nor details of voucher specimens were provided, and no publication emerged subsequently. Some of the specimens collected in this 1995 study may have been deposited in the Natural History Museum and Institute, Chiba Prefecture to which they have belonged. Examination of previous collections that may have been deposited in the Chiba Prefectural Museum and other museums will be increasingly important




Figure 3. Photos of the voucher specimens of the actinopterygian species (Polymixiiformes, Gadiformes, and Beryciformes) collected from the Uraga Suido Channel, the Sagami Sea, Japan. A KPN-NI 47868, *Polymixia japonica*, 171 mm SL B KPM-NI 47880, *Coryphaenoides marginatus*, 575 mm TL (tail broken)
C KPN-NI 47876, *Coelorinchus kishinouyei*, 302 mm TL (tail broken) D MTUF-P 30680, *Coelorinchus tokiensis*, 772 mm TL (tail broken) E KPN-NI 47870, *Beryx decadactylus*, 210 mm SL F KPN-NI 47871, *Gephyroberyx japonicus*, 204 mm SL G KPN-NI 47872, *Hoplostethus japonicus*, 140 mm SL.

and essential, because live collections will likely end when the aging fishers who provide the specimens retire.

The fishers who provided our specimens are aging, and no successors are likely to take over their operations. Collections will likely cease when the fishing closes down and hence, museum holdings will become increasingly important for faunistic studies.

The specimen that we identified as *Sebastes iracundus* (Fig. 4B) has a black inner surface in the mouth. Nakabo and Kai (2013) indicated that this coloring is characteristic of *Sebastes flammeus* (Jordan & Starks, 1904). However, other morphological traits, such as the patterns of tooth bands, are indicative of *S. iracundus*. A fishing writer also mentioned the same confusion, that is, it is difficult to identify the two species captured from this area based on the external morphology (Shiina 2019). These two species were regarded as conspecifics by Balanov et al. (2004), but genetic differences between the two entities have been reported subsequently (Orr and Hawkins 2008).





Figure 4. Photos of the voucher specimens of the actinopterygian species (Perciformes, and Pleuronectiformes) collected from the Uraga Suido Channel, the Sagami Sea, Japan. **A** KPN-NI 47875, *Helicolenus hilgendorfii*, 146 mm SL **B** KPM-NI 46355, *Sebastes iracundus*, 531 mm SL **C** KPN-NI 47877, *Scorpaena neglecta*, 158 mm SL **D** KPN-NI 47885, *Lepidotrigla guentheri*, 122 mm SL **E**, **F** KPN-NI 47887, *Scalicus amiscus*, 179 mm SL **G** KPN-NI 47879, *Malakichthys griseus*, 150 mm SL **H** KPM-NI 46357, *Atrobucca nibe*, 348 mm SL I MTUF-P 30676, *Pentaceros japonicus*, 162 mm SL J KPN-NI 47888, Zoarcidae sp., 78 mm SL **K** MTUF-P 30674, *Ruvettus pretiosus*, 536 mm SL **L**, **M** KPN-NI 47878, *Tanakius kitaharae*, 228 mm SL.



**Figure 5.** Voucher images deposited to the Image Database of Fishes at the Kanagawa Prefectural Museum of Natural History without specimens collected from the Uraga Suido Channel, the Sagami Sea, Japan. **A–D** KPM-NR 193004A–D, *Mitsukurina owstoni* **E, F** KPM-NR 193003A–B, *Lophiomus setigerus* **G** KPM-NR 193002, *Doederleinia berycoides* **H** KPM-NR 193005, *Eopsetta grigorjewi*.

The Uraga Suido Channel is the southern distribution boundary for these species (Nakabo and Kai 2013), and we provide the southernmost record of *S. iracundus*.

The unidentified eelpout (Fig. 4J) in our collections may be a species shown as "Andriashevia natsushimae" by Nishiguchi et al. (2009). However, the name is not available according to Art. 8 of the International Code of Zoological Nomenclature

(International Commission on Zoological Nomenclature 1999). There are inconsistencies in the original description (the number of vertebrae in the holotype) and morphological details are inadequate (Hatooka 2013; Shinohara and Takami 2014). Based on further observations of the external and internal morphology of additional specimens collected from Suruga Bay and Sagami Bay, Shinohara and Takami (2014) reported that the undescribed species probably belongs to an undescribed genus. The taxonomic study of this new entity is ongoing.

## Acknowledgements

We deeply appreciate H Tejima, A Tejima, and S Takei for kind cooperation to ride on their fishing boat together and to give us the bycatches for making specimens. We also thank J Matsuzawa, T Nagano, N Kawada, T Kanazawa, R Namiki, K Minomo, K Izumori, T. Moriyama, and other staff belonging to the TV Tokyo, and the Kyodo Television for their help our research and provisions of their movies to register to the image database, H Kohno and A Ishikawa for helping us to process specimens, and T Kudo for comments on ichthyofaunal issues of the Tokyo Bay including the Uraga Suido Channel.

## References

- Balanov AA, Kukhlevskiy A, Brykov V (2004) Sebastes flammeus (Jordan et Starks, 1904), a junior synonym of S. iracundus (Jordan et Starks, 1904), with the description of fish from southern part of the Sea of Okhotsk. Journal of Ichthyology 44(1): 1–9.
- Cuyvers L, Berry W, Gjerde K, Thiele T, Wilhem C (2018) Deep Seabed Mining: A Rising Environmental Challenge. IUCN and Gallifrey Foundation, Gland, Switzerland, 74 pp. https://doi.org/10.2305/IUCN.CH.2018.16.en
- Furota T (1997) Ecosystem and environmental status in Tokyo Bay. In: Numata M, Furota T (Eds) Biology in Tokyo Bay. Tsukiji Shokan, Tokyo, 2–23. [in Japanese]
- Hatooka K (2013) Zoarcidae. In: Nakabo T (Ed.) Fishes of Japan with Pictorial Keys to the Species (3<sup>rd</sup> edn). Tokai University Press, Hiratsuka, 1220–1237, 2076–2082. [in Japanese]
- ICZN (1999) International Code of Zoological Nomenclature, (4<sup>th</sup> edn). International Trust for Zoological Nomenclature, London, 306 pp.
- Kato S, Nagai T, Tamaki M, Kondo T, Tomiyasu Y, Kato G, Muneda K, Asada A (1985) Submarine topography of the eastern Sagami Trough to the triple junction. Report of Hydrographic Researches 20: 1–24. [in Japanese with English abstract]
- Kohno H, Yokoo T, Kanou K (2011) How many species recorded from the bay? In: Kohno K, Kanou K, Yokoo T (Eds) A Photographic Guide to the Fishes in Tokyo Bay. Heibonsha, Tokyo, 31–36, 331–340, 358–360. [in Japanese]
- Kudo T (1997) Fish. In: Numata M, Furota T (Eds) Biology in Tokyo Bay. Tsukiji Shokan, Tokyo, 115–142. [in Japanese]

- Kudo T (2011) Fish. In: The Research Committee of the Tokyo Bay (Ed.) Tokyo Bay: the Restoration for the Relationship between Human and Nature. Koseisha-kouseikaku, Tokyo, 157–161. [in Japanese]
- Miya M, Aizawa M (1995) Elasmobranchs of the Tokyo Submarine Canyon. Report of Japanese Society for Elasmobranch Studies 32: 33. [in Japanese]
- Miyazaki Y, Murase A, Shiina M, Naoe K, Nakashiro R, Honda J, Yamaide J, Senou H (2014) Biological monitoring by citizens using Web-based photographic databases of fishes. Biodiversity and Conservation 23(9): 2383–2391. https://doi.org/10.1007/s10531-014-0724-4
- Nakabo T [Ed.] (2013) Fishes of Japan with Pictorial Keys to the Species, Third Edition. Tokai University Press, Hiratsuka, 2432 pp. [in Japanese]
- Nakabo T, Kai Y (2013) Sebastidae. In: Nakabo T (Ed.) Fishes of Japan with Pictorial Keys to the Species (3<sup>rd</sup> edn). Tokai University Press, Hiratsuka, 668–681, 1933–1938. [in Japanese]
- Nishiguchi Y, Miwa T, Kubota S, Taru M, Okada M (2009) Characterization of Andriashevia natsushimae, a new species of eelpout (Pisces, Perciformes: Zoarcidae) from Sagami Bay, Japan, and its phylogenic status as inferred from 16S rRNA. Journal of Japanese Society for Extremophiles 8(1): 20–23. https://doi.org/10.3118/jjse.8.20
- Obara G, Jo K, Yamagami K, Kojima T, Taniguchi T (2008) Species composition of chondrichthyans in the Tokyo Submarine Canyon. Report of Japanese Society for Elasmobranch Studies 44: 8–20. [in Japanese with English abstract]
- Orr JW, Hawkins S (2008) Species of the rougheye rockfish complex: resurrection of *Sebastes melanostictus* (Matsubara, 1934) and a redescription of *Sebastes aleutianus* (Jordan and Evermann, 1898) (Teleostei: Scorpaeniformes). Fishery Bulletin 106(2): 111–134.
- Senou H, Matsuura K, Shinohara G (2006) Checklist of fishes in the Sagami Sea with zoogeographical comments on shallow water fishes occurring along the coastlines under the influence of the Kuroshio Current. Memoirs of the National Science Museum, Tokyo 41: 389–542.

Shiina Y (2019) Beni-akō 1 [the fishes called "Beni-akō"]. Tsuri-Joho 42(1): 92–93. [in Japanese]

- Shinohara G, Takami M (2014) Taxonomy and morphology of the zoarcoid fish named "Natsushima-choja-genge." Advance Abstracts for 47<sup>th</sup> Annual Meeting of the Ichthyological Society of Japan 2014: 41. [in Japanese]
- Tokyo Bay Environmental Information Center (2017) The Environment around the Tokyo Bay. http://www.tbeic.go.jp/kankyo/. [Accessed on 30 August 2018; in Japanese]
- White WT, Mana RR, Naylor GJP (2017) Description of a new species of deepwater catshark *Apristurus yangi* n. sp. (Carcharhiniformes: Pentanchidae) from Papua New Guinea. Zootaxa 4320: 25–40. https://doi.org/10.11646/zootaxa.4320.1.2
- Yano K, Miya M, Aizawa M, Noichi T (2007) Some aspects of the biology of the goblin shark, *Mitsukurina owstoni*, collected from the Tokyo Submarine Canyon and adjacent waters, Japan. Ichthyological Research 54(4): 388–398. https://doi.org/10.1007/s10228-007-0414-2