



# New distribution records of two bamboo species in Yunnan, China with description of the inflorescence for *Melocalamus yunnanensis* (Poaceae, Bambusoideae)

Yu-Xiao Zhang<sup>1,2</sup>, Xia-Ying Ye<sup>1,3</sup>, Hong-Mei Yang<sup>4</sup>, Xian-Zhi Zhang<sup>5</sup>, Ping-Yuan Wang<sup>6</sup>, De-Zhu Li<sup>1,2</sup>

l Germplasm Bank of Wild Species, Kunming Institute of Botany, Chinese Academy of Sciences, Kunming 650201, China 2 Key Laboratory for Plant Diversity and Biogeography of East Asia, Kunming Institute of Botany, Chinese Academy of Sciences, Kunming 650201, China 3 Kunming College of Life Science, University of Chinese Academy of Sciences, Kunming 650201, China 4 Key Laboratory of Southern Subtropical Plant Diversity, Fairylake Botanical Garden, Shenzhen & Chinese Academy of Sciences, Shenzhen 518004, China 5 College of Forestry, Northwest A & F University, Yangling, Shaanxi 712100, China 6 Xishuangbanna Tropical Botanical Garden, Chinese Academy of Sciences, Menglun, Yunnan 666303, China

Corresponding author: De-Zhu Li (dzl@mail.kib.ac.cn)

Academic editor: M. Muasya | Received 22 November 2015 | Accepted 9 February 2016 | Published 25 March 2016

**Citation:** Zhang Y-X, Ye X-Y, Yang H-M, Zhang X-Z, Wang P-Y, Li D-Z (2016) New distribution records of two bamboo species in Yunnan, China with description of the inflorescence for *Melocalamus yunnanensis* (Poaceae, Bambusoideae). PhytoKeys 62: 41–56. doi: 10.3897/phytokeys.62.7276

#### **Abstract**

Ampelocalamus actinotrichus (Merrill & Chun) S. L. Chen, T. H. Wen & G. Y. Sheng and Neomicrocalamus prainii (Gamble) P. C. Keng are reported with new distribution records in southern and southeastern Yunnan, China, respectively. Ampelocalamus actinotrichus was previously recorded to be endemic to Hainan, China, and Neomicrocalamus prainii to be distributed in southern Tibet and western Yunnan in China, northeastern India, and Burma. The identities of individuals collected in southern and southeastern Yunnan of these two species are confirmed by molecular evidence. The new distribution record of Ampelocalamus actinotrichus provides a case at the species level for confirming floristic affinities of southern Yunnan and Hainan Island in south China. The disjunct distribution of Neomicrocalamus prainii in Yunnan is concordant with the ecogeographical diagonal line from northwestern Yunnan to southeastern Yunnan and this may imply a tropical origin of this species. In addition, the inflorescence of Melocalamus yunnanensis (T. H. Wen) T. P. Yi is described.

#### **Keywords**

Ampelocalamus actinotrichus, Neomicrocalamus prainii, biogeographic implications, molecular discrimination, inflorescence

#### Introduction

Although morphological descriptions, distributions, and pictures of most bamboo species and genera in China have been recorded in the *Flora Reipublicae Popularis Sinicae* (FRPS) (Keng and Wang 1996), the *Flora of China* (Li et al. 2006), and the *Iconographia Bambusoidearum Sinicarum* (Yi et al. 2008), there are still many aspects that need to be changed incorporating findings from molecular phylogenetic analyses, the re-evaluation of morphological characters, and additional field investigations. During our field work from 2012 to 2014, two distinct bamboo species were noted. One occurs in Xishuangbanna, southern Yunnan, China, which was initially identified as "*Ampelocalamus menglaensis*" Hsueh & F. Du *nom. nud.* (Du et al. 1999), but closely resembled *A. actinotrichus* (Merrill & Chun) S. L. Chen, T. H. Wen & G. Y. Sheng. The other is distributed in Malipo, southeastern Yunnan, China, where it is called "*teng zhu*" (climbing bamboo) by local people, and was tentatively identified as *Neomicrocalamus prainii* (Gamble) P. C. Keng.

Ampelocalamus actinotrichus, the type species of the genus Ampelocalamus S. L. Chen, T. H. Wen & G. Y. Sheng (Chen et al. 1981), belongs to the tribe Arundinarieae (BPG 2012), and is endemic to the island of Hainan, China, according to the FRPS and the Flora of China. Neomicrocalamus prainii is the type species of the genus Neomicrocalamus P. C. Keng which belongs to the subtribe Bambusinae (Bambuseae) (Keng 1983, BPG 2012), and is distributed in southern Tibet and western Yunnan of China (Keng and Wang 1996, Li et al. 2006), and northeastern India (Meghalaya and Nagaland) (Ohrnberger 1999, Kumari and Singh 2013). If the two species discovered in southern and southeastern Yunnan, are indeed Ampelocalamus actinotrichus and Neomicrocalamus prainii, respectively, their collections would represent new distribution records in China for those species.

In order to further confirm the identities of these two species in southern and southeastern Yunnan, molecular phylogenetic analyses were carried out. Previous molecular phylogenetic studies demonstrated that plastid regions had low resolution at species and generic levels in Arundinarieae (Triplett and Clark 2010, Zeng et al. 2010), and conspicuous conflicts between plastid and nuclear phylogenetic tree topologies have been found (Zhang et al. 2012, Yang et al. 2013). Moreover, nuclear phylogenies were more congruent with morphology-based classifications and had higher resolutions than plastid phylogenies. Therefore, we selected one nuclear gene LEAFY (Yang et al. 2013) for the molecular identification of the "Ampelocalamus menglaensis" sample. The standard DNA barcoding plastid regions had been found to possess a certain discriminative power at species and generic levels in the subtribe Bambusinae and can be obtained by direct sequencing, while obtaining nuclear genes may involve cloning which requires more time and resources (Yang et al. 2010, Goh et al. 2013). Given their convenience and efficiency, we selected four plastid regions (rbcL-psaI, rpl32trnL, trnG-trnT(g), trnG-trnT(t)) that show higher levels of variation than standard DNA barcoding markers (Zhang et al. 2013), for identifying the "teng zhu" sample.

In addition to the two distinct bamboo species, we collected flowering specimens of *Melocalamus yunnanensis* (T. H. Wen) T. P. Yi in the field and the Bamboo Garden of Xishuangbanna Tropical Botanical Garden. The inflorescence of this species is described in this paper, and its identity as a member of the genus *Melocalamus* Bentham reconfirmed.

#### Materials and methods

#### Field collections

Specimens for morphological observations and silica gel-dried leaf samples of "Ampelocalamus menglaensis" and Melocalamus yunnanensis were collected in August 2012 and April 2013 in southern Yunnan (Mengla, Xishuangbanna) and of "teng zhu" in October 2013 and August 2014 in southeastern Yunnan. The distribution map was created using DIVA-GIS (http://www.diva-gis.org).

#### Morphological observations

The specimens collected in southern Yunnan were compared with specimens of *Ampelocalamus actinotrichus* from Hainan Island. The specimens of "teng zhu" from southeastern Yunnan were compared with those of *Neomicrocalamus prainii* from northwestern Yunnan and southern Tibet.

The inflorescence of *Melocalamus yunnanensis* from the Bamboo Garden of Xishuangbanna Tropical Botanical Garden was compared with specimens of this species from Jiangcheng, southern Yunnan. The glumes, lemma, palea, ovary, style, and stamens were observed under a hand-lens (30×).

# Taxon sampling

The phylogeny of Arundinarieae based on *LEAFY* indicated that the genus *Ampelocalamus* is monophyletic, except for *A. calcareus* C. D. Chu & C. S. Chao, and sister to *Drepanostachyum* P. C. Keng and *Himalayacalamus* P. C. Keng (Yang et al. 2013). Thus, samples of the latter two genera were used as outgroup in our study. We aimed to elucidate the identity of "*A. menglaensis*", not to infer phylogenetic relationships. Therefore, only those taxa closely related to *A. actinotrichus* were included (Table 1).

In order to confirm the identity of "teng zhu", representatives of the subtribe Bambusinae were chosen according to Yang et al. (2008), including taxa of Bambusa Schreber, Bonia Balansa, Dendrocalamus Nees, and Melocalamus Bentham (Table 1).

Voucher specimens of all samples are deposited at the herbarium of the Kunming Institute of Botany, Chinese Academy of Sciences (KUN).

**Table 1.** Plant materials, voucher information, and GenBank accession numbers of the samples used in the phylogenetic analyses.

G- (g) (g) (g) (2000) (					GenBar	GenBank accession number	umber	
MPF10001         Ledong, Hainan, China         KM264728         —         —           MPF10003         Ledong, Hainan, China         KM264739         —         —           12167         Mengla, Yunnan, China         KR057499         —         —           13007         Mengla, Yunnan, China         KR057491         —         —           13012         Mengla, Yunnan, China         KR057491         —         —           MPF10142         Mengla, Yunnan, China         KR057491         —         —           MPF10142         Mengla, Yunnan, China         KM264733         —         —           MPF10143         Wuxi, Chongqing, China         KM264785         —         —           GLM081860         Shannan, Xizang, China         KM264785         —         —           GLM081524         Jilong, Xizang, China         KM264785         —         —           GLM081524         Jilong, Xizang, China         —         KF764883         KF764906         KF76506           12329         Pingxiang, Guangxi, China         —         —         —         —           12329         Pingxiang, Yunnan, China         —         KF764883         KF764906         KF764906           12121         Ji	Taxon	Voucher	Locality	I a.f.	Les L.A.	I 12.2 LI	trnG-	trnG-
MPF10001         Ledong, Hainan, China         KM264728         —         —           12167         Mengla, Yunnan, China         KR057489         —         —           13007         Mengla, Yunnan, China         KR057490         —         —           13012         Mengla, Yunnan, China         KR057491         —         —           13012         Mengla, Yunnan, China         KR057491         —         —           13012         Mengla, Yunnan, China         KR057491         —         —           MPF10142         Mengla, Yunnan, China         KM264733         —         —           MPF10123         Wuxi, Chongqing, China         KM264785         —         —           CLM081860         Shannan, Xizang, China         KM264785         —         —           CLM081524         Jilong, Xizang, China         KM264793         —         —           CLM081529         Jiangcheng, Yunnan, China         —         KF764854         KF764906         KF76505           12329         Pingxiang, Guangxi, China         —         KF764849         KF764906         KF76505           12142         Jiangcheng, Yunnan, China         —         KF764849         KF764906         KF76505           12142 </th <th></th> <th></th> <th>•</th> <th>Leafy</th> <th>rbcL-psal</th> <th>rpl32-trnL</th> <th>trnT(g)</th> <th>trnT(t)</th>			•	Leafy	rbcL-psal	rpl32-trnL	trnT(g)	trnT(t)
MPF10001         Ledong, Hainan, China         KM264728         —         —           MPF10003         Ledong, Hainan, China         KM264729         —         —           12167         Mengla, Yunnan, China         KR057490         —         —           13007         Mengla, Yunnan, China         KR057490         —         —           13012         Mengla, Yunnan, China         KR057491         —         —           13012         Mengla, Yunnan, China         KR057491         —         —           MPF10142         Mengla, Yunnan, China         KM264732         —         —           MPF10123         Wuxi, Chongqing, China         KM264732         —         —           AmPF10123         Wuxi, Chongqing, China         KM264793         —         —           CLM081860         Shannan, Xizang, China         KM264792         —         —           CLM081850         Shannan, Xizang, China         KM264792         —         —           CLM081860         Shannan, Xizang, China         —         KF764854         KF764906         KF765049           CLM081874         Jiangcheng, Yunnan, China         —         KF764854         KF764906         KF765050           12329         Pingiang	Arundinarieae Nees ex Asch. & Graebn.							
MPF10003         Ledong, Hainan, China         KM264729         —         —           12167         Mengla, Yunnan, China         KR057489         —         —           13007         Mengla, Yunnan, China         KR057490         —         —           13012         Mengla, Yunnan, China         KR057491         —         —           MPF10142         Luodian, Guizhou, China         KM264733         —         —           MPF10142         Nanchuan, Chongqing, China         KM264734         —         —           AMF10143         Wuxi, Chongqing, China         KM264795         —         —           AMP10123         Wuxi, Chongqing, China         KM264795         —         —           GLM081860         Shannan, Xizang, China         KM264795         —         —           GLM081524         Jilong, Xizang, China         KM264792         —         —           GLM081860         Shannan, Xizang, China         KM264793         KF764890         KF765050           12329         Pingiang, Yunnan, China         —         KK764892         KF764908         KF765050           12329         Pingiang, Yunnan, China         —         KF764893         KF764908         KF765050           12142	Ampelocalamus actinotrichus (Merr. and Chun) S.L. Chen et al.	MPF10001	Ledong, Hainan, China	KM264728	ı	I	1	1
12167         Mengla, Yunnan, China         KR057489         —         —         —           13007         Mengla, Yunnan, China         KR057491         —         —         —           13012         Mengla, Yunnan, China         KR057491         —         —         —           MPF10052         Luodian, Guizhou, China         KM264733         —         —         —           MPF10142         Nanchuan, Chongqing, China         KM264734         —         —         —           Alang07075         Lvchun, Yunnan, China         KM264793         —         —         —           GLM081860         Shannan, Xizang, China         KM264793         —         —         —           GLM081524         Jilong, Xizang, China         KM264792         —         —         —           GLM081524         Jilong, Xizang, China         —         KR264854         KF764906         KF765050           12204         Yingiang, Yunnan, China         —         KF764854         KF764907         KF765051           12329         Pingxiang, China         —         KF764848         KF764909         KF765052           12151         Jiangcheng, Yunnan, China         —         KF764848         KF764904         KF764904 <td>Ampelocalamus actinotrichus (Mert. and Chun) S.L. Chen et al.</td> <td>MPF10003</td> <td>Ledong, Hainan, China</td> <td>KM264729 KM264730</td> <td>I</td> <td>-</td> <td></td> <td>I</td>	Ampelocalamus actinotrichus (Mert. and Chun) S.L. Chen et al.	MPF10003	Ledong, Hainan, China	KM264729 KM264730	I	-		I
13007         Mengla, Yunnan, China         KR057490         —         —         —           13012         Mengla, Yunnan, China         KR057491         —         —         —           MPF10152         Luodian, Guizhou, China         KM264732         —         —         —           MPF10142         Nanchuan, Chongqing, China         KM264734         —         —         —           Zhang07075         Lvchun, Yunnan, China         KM264784         —         —         —           GLM081860         Shannan, Xizang, China         KM264791         —         —         —           GLM081860         Shannan, Xizang, China         KK1264791         —         —         —           GLM081860         Shannan, Xizang, China         —         KF764854         KF764906         KF765050           12204         Yingjang, Yunnan, China         —         KF764851         KF764908         KF765050           12329         Pingxiang, Cuangxi, China         —         KF764891         KF764908         KF765050           12151         Jiangcheng, Yunnan, China         —         KF764891         KF764907         KF765050           12152         Bama, Guangxi, China         —         KF764849         KF764907	Ampelocalamus actinotrichus (Merr. and Chun) S.L. Chen et al.	12167	Mengla, Yunnan, China	KR057489		I	1	
13012         Mengla, Yunnan, China         KR057491         —         —         —           MPF10052         Luodian, Guizhou, China         KM264733         —         —         —           MPF10142         Nanchuan, Chongqing, China         KM264735         —         —         —           Zhang07075         Lvchun, Yunnan, China         KM264735         —         —         —           GLM081524         Jilong, Xizang, China         KM264791         —         —         —           GLM081524         Jilong, Xizang, China         KM264791         —         —         —           GLM081524         Jilong, Xizang, China         KM264792         —         —         —           GLM081524         Jilong, Xizang, China         —         KF764854         KF764906         KF765049           12204         Yingjang, Yunnan, China         —         KF764854         KF764906         KF765049           12327         Bama, Guangxi, China         —         KF764854         KF764906         KF765051           12152         Jiangcheng, Yunnan, China         —         KF764854         KF764906         KF765051           12153         Jiangcheng, Yunnan, China         —         KF764854         KF764909	Ampelocalamus actinotrichus (Merr. and Chun) S.L. Chen et al.	13007	Mengla, Yunnan, China	KR057490		I	ı	I
MPF10052         Luodian, Guizhou, China         KM264733 (MZ64733)         —         —         —           MPF10142         Nanchuan, Chongqing, China         KM264735         —         —         —           Zhang07075         Lvchun, Yunnan, China         KM264735         —         —         —           GLM081524         Jilong, Xizang, China         KM264791         —         —         —           GLM081524         Jilong, Xizang, China         KM264791         —         —         —           GLM081524         Jilong, Xizang, China         KM264792         —         —         —           GLM081529         Jiangcheng, Yunnan, China         —         KF764854         KF764906         KF765049           12329         Pingxiang, Guangxi, China         —         KF764851         KF76490         KF76505           12151         Jiangcheng, Yunnan, China         —         KF764891         KF76490         KF76505           12152         Jiangcheng, Yunnan, China         —         KF764895         KF76490         KF76505           12153         Jiangcheng, Yunnan, China         —         KF764814         KF065049         KF764914         KR057465           LL07236         Mottuo, Xizang, China         —	Ampelocalamus actinotrichus (Merr. and Chun) S.L. Chen et al.	13012	Mengla, Yunnan, China	KR057491		I	1	I
MPF10142         Nanchuan, Chongqing, China         KM264734         —         —           AMPF10123         Wuxi, Chongqing, China         KM264785         —         —         —           Zhang07075         Lvchun, Yunnan, China         KM264791         —         —         —           GLM081860         Shannan, Xizang, China         KM264791         —         —         —           GLM081860         Shannan, Xizang, China         KM264791         —         —         —           GLM081874         Jilong, Xizang, China         KM264792         —         —         —           12152         Jiangcheng, Yunnan, China         —         KF764854         KF764906         KF765050           12204         Yingjiang, Yunnan, China         —         KF764853         KF764906         KF765050           12329         Pingxiang, Guangxi, China         —         KF764853         KF764908         KF765050           12151         Jiangcheng, Yunnan, China         —         KF764848         KF764914         KR057481           12153         Jiangcheng, Yunnan, China         —         KR05747         KR057480         KR057481           12153         Jiangcheng, Yunnan, China         —         KR057475         KR05746	Ampelocalamus luodianensis T.P. Yi & R.S. Wang	MPF10052	Luodian, Guizhou, China	KM264732 KM264733	-	_		I
MPF10123         Wuxi, Chongqing, China         KM264734         —         —         —           Zhang07075         Lvchun, Yunnan, China         KM264793         —         —         —           GLM081860         Shannan, Xizang, China         KM264791         —         —         —           GLM081524         Jilong, Xizang, China         KM264791         —         —         —           12152         Jiangcheng, Yunnan, China         —         KF764854         KF764906         KF765049           12329         Pingxiang, Guangxi, China         —         KF764853         KF764907         KF76505           12151         Jiangcheng, Yunnan, China         —         KF764849         KF764908         KF76505           12153         Jiangcheng, Yunnan, China         —         KR057474         KR057487         KR057481           12153         Jiangcheng, Yunnan, China         —         KR057474         KR057486         KR057488           120726         LL07267         Linzhi, Xizang, China         —         KR057477         KR057486         KR057488           13045         Malipo, Yunnan, China         —         KR057477         KR057487         KR057487           YXX150         Malipo, Yunnan, China	Ampehocalamus melicoideus (P.C. Keng) D.Z. Li & Stapleton	MPF10142	Nanchuan, Chongqing, China	KM264735	-	_		1
Zhang07075         Lvchun, Yunnan, China         KM264785         —         —         —           GLM081860         Shannan, Xizang, China         KM264791         —         —         —           GLM081524         Jilong, Xizang, China         KM264791         —         —         —           12152         Jiangcheng, Yunnan, China         —         KF764854         KF764906         KF765049           12204         Yingjiang, Yunnan, China         —         KF764853         KF764907         KF765050           12329         Pingxiang, Guangxi, China         —         KF764853         KF764907         KF765050           12327         Bama, Guangxi, China         —         KF764853         KF764909         KF765050           12151         Jiangcheng, Yunnan, China         —         KF764848         KF764914         KR057481           12153         Jiangcheng, Yunnan, China         —         KR057476         KR057480         KR057482           LL07236         Motuo, Xizang, China         —         KR057476         KR057488         KR057488           2XZ11027         Gongshan, Yunnan, China         —         KR057478         KR057488         KR057488           13045         Malipo, Yunnan, China         —	Ampelocalamus microphyllus (Hsueh & T.P. Yi) Hsueh & T. P. Yi	MPF10123	Wuxi, Chongqing, China	KM264734	-	-	_	I
GLM081860         Shannan, Xizang, China         KM264791         —         —         —           GLM081524         Jilong, Xizang, China         KM264791         —         —         —           12152         Jiangcheng, Yunnan, China         —         KF764854         KF764906         KF765049           12204         Yingjiang, Yunnan, China         —         KF764853         KF764907         KF765050           12329         Pingxiang, Guangxi, China         —         KF764853         KF764908         KF765051           12327         Bama, Guangxi, China         —         KF764853         KF764908         KF765051           12151         Jiangcheng, Yunnan, China         —         KF76484         KF76491         KR057481           12153         Jiangcheng, Yunnan, China         —         KR057474         KR057481         KR057484           12153         Jiangcheng, Yunnan, China         —         KR057476         KR057488         KR057488           120726         Motuo, Xizang, China         —         KR057479         KR057488         KR057488           12045         Malipo, Yunnan, China         —         KR057478         KR057488         KR057488           YXXY150         Malipo, Yunnan, China	Ampelocalamus patellaris (Gamble) Stapleton	Zhang07075	Lychun, Yunnan, China	KM264785	I	I	-	
GLM081524         Jilong, Xizang, China         KM264791 KM264792         —         —         —           12152         Jiangcheng, Yunnan, China         —         KF764853         KF764906         KF765049           12204         Yingjiang, Yunnan, China         —         KF764853         KF764907         KF765050           12329         Pingxiang, Yunnan, China         —         KF764851         KF764908         KF765051           12151         Jiangcheng, Yunnan, China         —         KF764849         KF764912         KF765051           12142         Jiangcheng, Yunnan, China         —         KF764848         KF764912         KF765052           12153         Jiangcheng, Yunnan, China         —         KR057474         KR057481         KR057482           LL07236         Motuo, Xizang, China         —         KR057477         KR057489         KR057488           ZXZ11027         Gongshan, Yunnan, China         —         KR057478         KR057488         KR057488           YXXY150         Malipo, Yunnan, China         —         KR057488         KR057488         KR057488           YXXY151         Xichou, Yunnan, China         —         KR057479         KR057487         KR057487	Drepanostachyum ampullare (T.P. Yi) Demoly	GLM081860	Shannan, Xizang, China	KM264793		I	1	I
12152       Jiangcheng, Yunnan, China       —       KF764854       KF764906       KF765909         12204       Yingjiang, Yunnan, China       —       KF764851       KF764907       KF765050         12329       Pingxiang, Quangxi, China       —       KF764851       KF764908       KF765051         12151       Jiangcheng, Yunnan, China       —       KF764849       KF764912       KF765051         12142       Jiangcheng, Yunnan, China       —       KF764848       KF764912       KF765055         12153       Jiangcheng, Yunnan, China       —       KR057474       KR057467       KR057481         LL07236       Motuo, Xizang, China       —       KR057477       KR057469       KR057488         ZXZ11027       Gongshan, Yunnan, China       —       KR057476       KR057468       KR057488         YXX150       Malipo, Yunnan, China       —       KR057477       KR057488       KR057488         YXX151       Xichou, Yunnan, China       —       KR057477       KR057488       KR057488	Himalayacalamus falconeri (Munro) P.C. Keng	GLM081524	Jilong, Xizang, China	KM264791 KM264792	-	-		
12152         Jiangcheng, Yunnan, China         —         KF764854         KF764906         KF765049           12204         Yingjiang, Yunnan, China         —         KF764851         KF764908         KF765050           12329         Pingxiang, Guangxi, China         —         KF764851         KF764908         KF765051           12151         Jiangcheng, Yunnan, China         —         KF764848         KF764912         KF765052           12142         Jiangcheng, Yunnan, China         —         KF764848         KF764914         KR057481           LL07236         Motuo, Xizang, China         —         KR057474         KR057467         KR057482           LL07567         Linzhi, Xizang, China         —         KR057476         KR057483         KR057488           ZXZ11027         Gongshan, Yunnan, China         —         KR057480         KR057488         KR057488           YXX150         Malipo, Yunnan, China         —         KR057481         KR057488         KR057488           YXX151         Malipo, Yunnan, China         —         KR057478         KR057488         KR057488           YXX151         Xichou, Yunnan, China         —         KR057479         KR057487         KR057487	Bambuseae Kunth ex Dumort.							
12204         Yingiang, Yunnan, China         —         KF764851         KF764907         KF765050           12329         Pingxiang, Guangxi, China         —         KF764852         KF764908         KF765051           12151         Jiangcheng, Yunnan, China         —         KF764848         KF764912         KF76505           12142         Jiangcheng, Yunnan, China         —         KF764848         KF764914         KR057481           LL07236         Motuo, Xizang, China         —         KR057474         KR057467         KR057484           LL0724         Linzhi, Xizang, China         —         KR057476         KR057489         KR057484           LL07567         Linzhi, Xizang, China         —         KR057476         KR057489         KR057488           ZXZ11027         Gongshan, Yunnan, China         —         KR057478         KR057488         KR057488           YXX150         Malipo, Yunnan, China         —         KR057478         KR057488         KR057488           YXX151         Malipo, Yunnan, China         —         KR057478         KR057487         KR057488	Bambusa lapidea McClure	12152	Jiangcheng, Yunnan, China		KF764854	KF764906	KF765049	KF765025
12329         Pingxiang, Guangxi, China         —         KF764851         KF764908         KF765051           12327         Bama, Guangxi, China         —         KF764849         KF764902         KF765052           12151         Jiangcheng, Yunnan, China         —         KF764848         KF764912         KR057481           12142         Jiangcheng, Yunnan, China         —         KR057474         KR057491         KR057481           LL07236         Motuo, Xizang, China         —         KR057477         KR057489         KR057484           LL07567         Linzhi, Xizang, China         —         KR057477         KR057489         KR057484           ZXZ11027         Gongshan, Yunnan, China         —         KR057476         KR057483         KR057488           13045         Malipo, Yunnan, China         —         KR057478         KR057468         KR057488           YXX150         Malipo, Yunnan, China         —         KR057478         KR057478         KR057488           YXX151         Xichou, Yunnan, China         —         KR057479         KR057487         KR057487	Bambusa teres Buchanan-Hamilton ex Munro	12204	Yingjiang, Yunnan, China	I	KF764853	KF764907	KF765050	KF765026
12327         Bama, Guangxi, China         —         KF764852         KF764909         KF765052           12151         Jiangcheng, Yunnan, China         —         KF764848         KF764912         KF765055           12142         Jiangcheng, Yunnan, China         —         KF054848         KF764914         KR057481           LL07236         Motuo, Xizang, China         —         KR057474         KR057469         KR057484           LL07236         Linzhi, Xizang, China         —         KR057476         KR057489         KR057484           ZXZ11027         Gongshan, Yunnan, China         —         KR057476         KR057489         KR057488           13045         Malipo, Yunnan, China         —         KR057476         KR057488         KR057488           YXX150         Malipo, Yunnan, China         —         KR057478         KR057478         KR057488           YXX151         Xichou, Yunnan, China         —         KR057479         KR057487         KR057488	Bonia amplexicaulis (L. C. Chia et al.) N. H. Xia	12329	Pingxiang, Guangxi, China		KF764851	KF764908	KF765051	KF765027
12151         Jiangcheng, Yunnan, China         —         KF764849         KF764912         KF765055           12142         Jiangcheng, Yunnan, China         —         KF764848         KF764914         KR057481           12153         Jiangcheng, Yunnan, China         —         KR057474         KR057467         KR057482           LL07236         Motuo, Xizang, China         —         KR057476         KR057489         KR057484           LL07567         Linzhi, Xizang, China         —         KR057477         KR057489         KR057488           ZXZ11027         Gongshan, Yunnan, China         —         KR057478         KR057488         KR057488           YXX150         Malipo, Yunnan, China         —         KR057478         KR057481         KR057488           YXX150         Malipo, Yunnan, China         —         KR057478         KR057471         KR057486           YXX151         Xichou, Yunnan, China         —         KR057479         KR057487         KR057487	Bonia saxatilis (L. C. Chia et al.) N. H. Xia var. saxatilis	12327	Bama, Guangxi, China		KF764852	KF764909	KF765052	KF765028
12142         Jiangcheng, Yunnan, China         —         KF764848         KF764914         KR057481           12153         Jiangcheng, Yunnan, China         —         KR057474         KR057467         KR057482           LL07236         Motuo, Xizang, China         —         KR057477         KR057470         KR057484           LL07567         Linzhi, Xizang, China         —         KR057477         KR057487         KR057485           ZXZ11027         Gongshan, Yunnan, China         —         KR057487         KR057483         KR057488           YXX150         Malipo, Yunnan, China         —         KR057478         KR057488         KR057488           YXX150         Malipo, Yunnan, China         —         KR057478         KR057481         KR057486           YXX151         Xichou, Yunnan, China         —         KR057479         KR057487         KR057486	Dendrocalamus barbatus Hsueh & D. Z. Li	12151	Jiangcheng, Yunnan, China		KF764849	KF764912	KF765055	KF765021
12153         Jiangcheng, Yunnan, China         —         KR057474         KR057467         KR057482           LL07236         Motuo, Xizang, China         —         KR057476         KR057496         KR057484           LL07567         Linzhi, Xizang, China         —         KR057477         KR057470         KR057488           ZXZ11027         Gongshan, Yunnan, China         —         KR057480         KR057488         KR057488           YXX150         Malipo, Yunnan, China         —         KR057478         KR057488         KR057488           YXX151         Xichou, Yunnan, China         —         KR057479         KR057487         KR057486	Dendrocalamus brandisii (Munro) Kurz	12142	Jiangcheng, Yunnan, China		KF764848	KF764914	KR057481	KF765023
LL07236         Motuo, Xizang, China         —         KR057476         KR057460         KR057481           LL07567         Linzhi, Xizang, China         —         KR057470         KR057470         KR057485           ZXZ11027         Gongshan, Yunnan, China         —         KR057480         KR057478         KR057488           YXX150         Malipo, Yunnan, China         —         KR057478         KR057488         KR057488           YXX151         Xichou, Yunnan, China         —         KR057479         KR057487         KR057486	Melocalamus yunnanensis (T. H. Wen) T. P. Yi	12153	Jiangcheng, Yunnan, China		KR057474	KR057467	KR057482	KR057461
LL07567         Linzhi, Xizang, China         —         KR057477         KR057470         KR057485           ZXZ11027         Gongshan, Yunnan, China         —         KR057476         KR057473         KR057488           YXX150         Malipo, Yunnan, China         —         KR057475         KR057468         KR057483           YXX151         Malipo, Yunnan, China         —         KR057479         KR057486         KR057486           YXX151         Xichou, Yunnan, China         —         KR057479         KR057487         KR057486	Neomicrocalanus prainii (Gamble) P.C. Keng	LL07236	Motuo, Xizang, China	-	KR057476		KR057484	KR057463
ZXZ11027         Gongshan, Yunnan, China         —         KR057480         KR057473         KR057483           13045         Malipo, Yunnan, China         —         KR057475         KR057468         KR057483           YXX150         Malipo, Yunnan, China         —         KR057478         KR057471         KR057486           YXX151         Xichou, Yunnan, China         —         KR057479         KR057472         KR057486	Neomicrocalamus prainii (Gamble) P.C. Keng	TT07567	Linzhi, Xizang, China		KR057477	KR057470	KR057485	KR057464
13045 Malipo, Yunnan, China — KR057475 KR057468 KR057486  YXY150 Malipo, Yunnan, China — KR057478 KR057471 KR057486  YXXY151 Xichou, Yunnan, China — KR057479 KR057472 KR057487	Neomicrocalanus prainii (Gamble) P.C. Keng	ZXZ11027	Gongshan, Yunnan, China		KR057480	KR057473	KR057488	I
YXY150         Malipo, Yunnan, China         —         KR057478         KR057471         KR057486           YXX151         Xichou, Yunnan, China         —         KR057479         KR057472         KR057487	Neomicrocalamus prainii (Gamble) P.C. Keng	13045	Malipo, Yunnan, China		KR057475	KR057468	KR057483	KR057462
YXY151   Xichou, Yunnan, China   —   KR057479   KR057472   KR057487	Neomicrocalamus prainii (Gamble) P.C. Keng	YXY150	Malipo, Yunnan, China	I	KR057478	KR057471		KR057465
	Neomicrocalamus prainii (Gamble) P.C. Keng	YXY151	Xichou, Yunnan, China	1	KR057479	KR057472	KR057487	KR057466

#### DNA isolation, amplification, and sequencing

Total genomic DNA was extracted from silica gel-dried leaves using a modified CTAB procedure (Doyle and Doyle 1987). Primers and protocols for the PCR amplification of the nuclear gene *LEAFY* and four plastid regions (*rbcL-psaI*, *rpl32-trnL*, *trnG-trnT*(g), *trnG-trnT*(t)) followed prior studies (Yang et al. 2013, Zhang et al. 2013). PCR products were checked on 1% agarose gels, and purified using ExoSAP–IT (USB, Cleveland, OH, USA). Double–stranded and purified PCR products were sequenced by the dideoxy chain termination method with ABI PRISM Bigdye Terminator Cycle Sequencing Ready Reaction Kit with AmpliTaq DNA polymerase FS (Perkin Elmer, Waltham, MA, USA). PCR reactions and programs were chosen according to the recommendations of the handbook, with slight modifications in some cases. Bidirectional sequencing was performed on an ABI 3730xl automated sequencer.

#### Phylogenetic analyses

Sequences were assembled and edited with SeqMan (DNA STAR package; DNA Star Inc., Madison, WI, USA), aligned by MUSCLE (Edgar 2004), and adjusted manually where necessary. Informative indels introduced by the sequence alignment were coded as binary characters using the simple indel coding method of Simmons and Ochoterena (2000). Due to no obvious conflicts among individual plastid trees, we used a combined data set of four plastid regions for phylogenetic analyses. All data matrices are available on request from the first author. Sequences newly obtained in this study have been deposited in GenBank (Table 1). Accession numbers initialed with 'KM' and 'KF' were downloaded directly from GenBank, and the others were obtained in this study.

For phylogeny reconstructions, we used three methods, namely maximum parsimony (MP), maximum likelihood (ML), and Bayesian inference (BI). The MP and ML analyses were conducted with PAUP\* version 4.0b10 (Swofford 2002). For the ML analyses, the best-fitting models were selected using jModeltest v2.1.4 under the Akaike Information Criterion (AIC) (Darriba et al. 2012). The TIM3 model and TPM1uf+G model were selected for LEAFY and combined plastid regions, respectively. MP and ML analyses were conducted with the same parameter setting for the heuristic search and the bootstrap calculation. The heuristic search was performed with 1000 random addition sequence replicates and TBR branch swapping, MULTREES option in effect. Strict consensus trees were calculated for all MP analyses. Branch support was estimated with 1000 bootstrap replicates (Felsenstein 1985) using the heuristic search method as described above (with 100 random addition sequence replicates). The same models were used for Bayesian analyses with MrBayes version 3.2.5 (Ronquist et al. 2012). Two independent runs were conducted simultaneously starting with random trees, and each run consisted of one cold and three hot chains. Chains were run for 150000 generations for LEAFY and 200000 generations for the combined plastid data set, and trees sampled every 100 generations. The average standard deviation of split frequencies between both runs reached a value below 0.01. The convergence of the chains and the number of trees to be discarded were determined using Tracer version 1.6 (http://tree.bio.ed.ac. uk/software/tracer). The initial 25% trees were discarded as burn-in, and the remaining trees were used to construct a 50% majority-rule consensus trees. MP and ML bootstrap values  $\geq$  50% and BI posterior probabilities  $\geq$  0.95 were labeled on the tree branches.

#### Results

#### Phylogenetic analysis

The aligned length of *LEAFY* was 738 bp, and six indels were coded as additional absent/present (0/1) characters, giving a total of 744 characters in the MP matrix, of which 26 were parsimony-informative. Sequences of the four plastid regions were obtained for all samples, except *trn*G-*trn*T(t) for the sample ZXZ11027. The combined plastid matrix was 3737 bp long and included 14 indel characters in the MP matrix, 113 of which were parsimony-informative. There were inversions in the *rbc*L-*psa*I and *rpl32-trn*L sequences (Zeng et al. 2010, Zhang et al. 2013) and gaps were introduced to separate the inverted regions to avoid overweighting the inversions. Those gaps were not scored and treated as missing data.

The 50% majority-rule consensus tree from BI for *LEAFY* is presented in Fig. 1. The ML tree and the MP strict consensus tree were consistent with the Bayesian tree except for a few branches with very low support (not shown). The statistical support was shown along the branches (MP/ML/BI). All individuals of *Ampelocalamus* formed a clade with high support (MP/ML/BI = 98/98/1.00). The samples of "*A. menglaensis*" (voucher numbers 12167, 13007, and 13012) fell with the *Ampelocalamus actinotrichus* samples collected from Hainan.

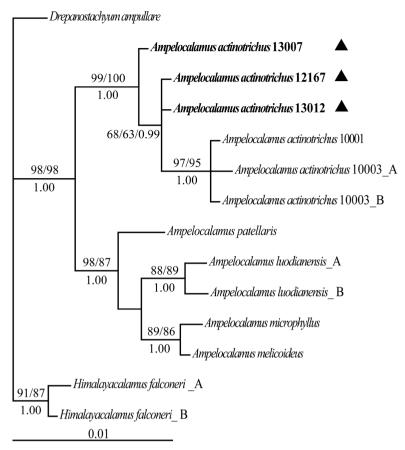
The 50% majority-rule consensus tree from BI for the combined plastid data set is presented in Fig. 2. The ML tree and the MP strict consensus tree were the same with the Bayesian tree. The statistical support is shown along the branches (MP/ML/BI). Individuals of "teng zhu" collected from southeastern Yunnan and Neomicrocalamus prainii ZXZ11027 from northwestern Yunnan fell in one clade with high support (MP/ML/BI = 89/89/1.00), and they subsequently formed a monophyletic group with N. prainii from Tibet (MP/ML/BI = 100/100/1.00).

# Description of the inflorescence of Melocalamus yunnanensis

# Melocalamus yunnanensis (T. H. Wen) T. P. Yi, 2007 Fig. 3

Racemobambos yunnanensis T. H. Wen, J. Bamboo Res. 5: 11. 1986; Neomicrocalamus yunnanensis (T. H. Wen) Ohrnberger, The Bamboos of the World: Introduction to the Work, 4: 19.1997.

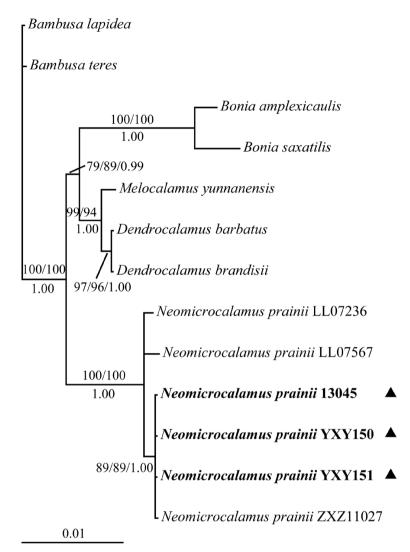
Melocalamus yunnanensis (T. H. Wen) T. P. Yi, J. Sichuan Forest. Sci. Tech. 28: 18. 2007.



**Figure 1.** Phylogram of the 50% majority-rule consensus tree from Bayesian analysis of *LEAFY* sequences. Bootstrap values over 50% and Bayesian posterior probabilities over 0.95 are shown along branches (MP/ML/BI). Individuals of *Ampelocalamus actinotrichus* from Yunnan are in bold and indicated by solid triangles. Letters **A** and **B** after taxon names denote different alleles of *LEAFY*.

# Type. CHINA. Yunnan: Jinping, W. W. Zhou ZP. 83311(holotype, ZJFI).


Culms scrambling, 6–15 m, 5–10 mm in diam.; internodes 20–60 cm, smaller culms solid or nearly so, white pubescent, especially dense below corky nodes. Dominant branches equal in size to culm, other branches slender and many. Culm leaf sheaths brown scabrous, lower portion very tough, upper papery and thin, margins glabrous, shoulders protruding conspicuously; ligules inconspicuous; auricles and oral setae absent; blades lanceolate, recurved. Leaves 3-4 per ultimate branch; leaf sheaths slightly pubescent, margins ciliate; ligules 1–1.5 mm; auricles absent; oral setae erect to spreading, short; blades lanceolate, 4– $7 \times 0.8$ –1.3 cm, glabrous, veins 4 pairs, without tessellation. Flowering branches with or without leaves, internodes with dense white pubescence. Pseudospikelets 0.8-1.2 cm, several to many clustered on nodes, glomerate, 2–3 florets for each pseudospikelet with the top one sterile; rachilla ca. 1.5 mm;



**Figure 2.** Phylogram of the 50% majority-rule consensus tree from Bayesian analysis of the combined plastid data set (*rbcL-psaI*, *rpl32-trnL*, *trnG-trnT*(g), and *trnG-trnT*(t)). Bootstrap values over 50% and Bayesian posterior probabilities over 0.95 are shown along branches (MP/ML/BI). Individuals of *Neomicrocalamus prainii* from southeastern Yunnan are in bold and indicated by solid triangles.

glumes 2, 2–4 mm; lemma purple red, 5–6 mm, glabrous; palea a little longer than lemma, purple red, 6–7 mm, 2–keeled, glabrous; lodicules 3, nearly equal, margins ciliate; stamens 6, yellow; ovary ovate–lanceolate; style 1, stigmas 2, plumose. Caryopsis unknown.

**Voucher specimens. CHINA. Yunnan:** Jiangcheng, 860 m, 22°28.429'N, 101°29.938'E, 12 August 2012, *Y. X. Zhang, Y. X. Xu & M. Y. Zhou 12153, 12154* (KUN); Mengla, 790 m, 21°36.55'N, 101°33.683'E, 8 April 2013, *Y. X. Zhang & Y.* 



**Figure 3.** *Melocalamus yunnanensis.* **A** Habitat (*12153*) **B** Culm leaf (*12153*) **C** Flowering branches (*12154*) **D–E** Pseudospikelets (**D** *12154*, **E** *C130104*).

X. Xu 13006, 13009 (KUN); Menglun, the Bamboo Garden of Xishuangbanna Tropical Botanical Garden (cultivated), 12 March 2012, *P. Y. Wang C130104* (HITBC).

#### **Discussion**

Ampelocalamus actinotrichus in southern Yunnan and its biogeographic implications


Our collections (specimens 12167, 13007, and 13012) were identified as *Ampelocala-mus menglaensis nom. nud.* by bamboo taxonomists. This species was initially published

without proper description and designation of the type specimen, and it was reported that this bamboo was originally distributed in Mengla, Yunnan, China (Du et al. 1999). In the Flora Yunnanica (Sun et al. 2003), it was suggested that this species could represent a misidentification of *Dinochloa puberula* McClure and was not included in the genus Ampelocalamus. Later, Wang (2004) described this species briefly in Chinese with two colored photos in his book Ornamental Bamboos. Based on the brief description and our observations in the field, we inferred that this species should be Ampelocalamus actinotrichus. Major morphological diagnostic characters included: culms pendulous or scrambling; rhizomes pachymorph; internodes with sparsely brown setae initially; nodal sheath scars prominent; branches two to several, occasionally with one dominant branch replacing the main culm and scrambling to other plants; culm leaves tardily deciduous, much shorter than internodes, sheaths with sparse setae abaxially, auricles ovate, oral setae radiate and initially purple, margins of ligules with long and purple hairs, blades lanceolate; leaf sheaths glabrous or with sparse setae abaxially, auricles kidney-shaped, oral setae radiate and initially purple, ligules fimbriate, blades with long pubescence on both epidermises (Fig. 4).

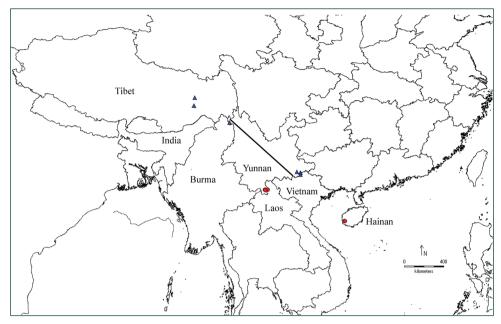
Yang (2005) analyzed the anatomy of leaves and roots of 13 species of *Drepanostachyum* P.C. Keng and *Ampelocalamus*, including *A. actinotrichus* and *A. menglaensis nom. nud. Ampelocalamus actinotrichus* and *A. menglaensis nom. nud* had similar features but distinct from other species, such as two layers of mesophyll cells in leaf transverse sections, large fusoid cells, fewer prickles on abaxial and adaxial epidermises, microhairs developed. Moreover, our molecular phylogenetic analyses demonstrated that our collections from Yunnan grouped together with *Ampelocalamus actinotrichus* from Hainan, and there was a little genetic divergence between these two biogeographic entities (Fig. 1). On grounds of the aforementioned evidence we can confirm that *Ampelocalamus menglaensis nom. nud.* is conspecific with *A. actinotrichus*.

Ampelocalamus actinotrichus was recorded to occur only on the island of Hainan before our confirmation of its occurence in southern Yunnan (Fig. 5). During our field investigations in Mengla, Xishuangbanna, southern Yunnan we went to the border of China and Laos (collecting voucher specimens 13012 and 13013; 13013 was not used here for the molecular analyses). We were told by the local people that this bamboo could also be found in northern Laos. Chen and Wen (2008) reported that this bamboo is distributed in tropical montane rainforests of Mengsong, southern Yunnan, which is adjacent to Burma. It suggests that Ampelocalamus actinotrichus may be distributed in Burma. Additional field explorations are needed to clarify whether this species is more widely distributed on the Indo-China peninsula. The new distribution record of this species has a great significance in resolving the origin and divergence of the genus Ampelocalamus.

Mengla and Mengsong are both parts of Xishuangbanna, in southern Yunnan. The flora of Xishuangbanna is part of the Indo-Malesian flora, and has a close affinity with floras of adjacent areas (i.e., southern China including tropical Guangxi and Hainan, Burma, Laos, Thailand, and Vietnam) (Zhu 1994, Zhu et al. 2001, Zhu and Roos 2004). The distribution of *Ampelocalamus actinotrichus* in both Hainan and southern



**Figure 4.** *Ampelocalamus actinotrichus* from Hainan and Yunnan, China. **A–C** Individuals from Hainan **A** Culm leaf (*MPF10001*) **B** Branches and young culm (*MPF10001*) **C** Leaves (*MPF10003*) **D–H** Individuals from Yunnan **D** Culms climbing on trees (*13012*) **E** Culm leaf (*13001*, collected at the same locality with *12167*) **F** Young culm (*13001*) **G** Leaves (*13001*) **H** Branches (*13001*).



**Figure 5.** Distribution of *Ampelocalamus actinotrichus* and *Neomicrocalamus prainii* in China (based on specimens cited in this paper). Solid triangles: *N. prainii*; solid circles: *A. actinotrichus*; the solid line: the ecogeographical diagonal line from northwestern Yunnan to southeastern Yunnan (Li 1994).

Yunnan (and likely in Burma and Laos) provides a case at the species level for confirming the affinity of floras across southern China including Xishuangbanna (and likely adjacent areas).

## Neomicrocalamus prainii in southeastern Yunnan and its biogeographic implications

From the point of view of morphology, individuals of "teng zhu" (specimens 13045, YXY150, YXY151) from southeastern Yunnan share many features of Neomicrocalamus prainii, including culms scrambling, nearly solid, branches many with the dominant branch equal in size to the culm and other small branches seldom branching again, culm leaf sheaths with purple—brown spots and white pubescence abaxially, culm leaf blades acicular, and others (Fig. 6). The habitats of "teng zhu" in southeastern Yunnan are mainly rocky mountains which are similar to those we found in Gongshan, northwestern Yunnan (voucher No. ZXZ11027). The molecular phylogenetic analyses illustrated that those individuals fell with Neomicrocalamus prainii from southern Tibet and northwestern Yunnan, especially close to the individual from northwestern Yunnan (voucher No. ZXZ11027) (Fig. 2). Based on molecular and morphological evidence, we concluded that "teng zhu" should be identified as Neomicrocalamus prainii.



Figure 6. Neomicrocalamus prainii (YXY150). A Habitat B Branches C-D Culm leaves.

Li (1994) inferred that an ecogeographical diagonal line from northwestern Yunnan to southeastern Yunnan was caused by a northward and clockwise rotation of the Shan–Malay Plate (Burma–Malaya Geoblock) since the Miocene, and that northwestern and southeastern Yunnan were once at the same latitude both with a tropical environment. One of the biological effects of this plate movement was that some species were discontinuously distributed at both ends of the diagonal and some were concentrated on the southwestern side (Li et al. 1999, Zhu and Yan 2002). The disjunct distribution of *Neomicrocalamus prainii* in northwestern and southeastern Yunnan are concordant with this biogeographical line (Fig. 5). *Neomicrocalamus prainii* is distributed at both ends of the diagonal. The distribution pattern of *N. prainii* may imply that this species has a tropical origin, and it provides another example for verifying the reality of the ecogeographical diagonal line in Yunnan.

#### Melocalamus yunnanensis

This species was initially described as *Racemobambos yunnanensis* based on incomplete, poor specimens (Wen 1986). However, it is easily identified by observing the peculiar culm leaves. It was transferred to the genus *Neomicrocalamus* (Ohrnberger 1999), and subsequently subsumed into *Melocalamus* (Yi et al. 2007). Molecular studies also showed that it was not a member of *Racemobambos* or *Neomicrocalamus* and had a

close relationship with *Melocalamus* (Yang et al. 2008). Main inflorescence features of *Melocalamus* include pseudospikelets 2-flowered, glumes 2, palea 2-keeled, lodicules 3, stamens 6, stigmas 2 or 3, plumose. *Melocalamus yunnanensis* as a member of the genus *Melocalamus* was confirmed by inflorescence characters reported in the current paper.

## **Acknowledgements**

We thank Mr Bin Wen of Xishuangbanna Tropical Botanical Garden, Chinese Academy of Sciences, Dr Peng-Fei Ma, Mr Yu-Xing Xu, and Ms Cen Guo of Kunming Institute of Botany, Chinese Academy of Sciences (KIB) for help in field investigation, and Ms Meng-Yuan Zhou of KIB for help in laboratory work. Special thanks go to Dr Michael Möller of Royal Botanic Garden Edinburgh for constructive comments. This study was funded by the National Natural Science Foundation of China (Grant No. 31100148), NSFC-Yunnan province joint foundation (Grant No. U1136603), and Doctor Startup Fund of Northwest A & F University: Molecular Phylogenetics of *Ampelocalamus*.

#### References

- Bamboo Phylogeny Group (BPG) (2012) An updated tribal and subtribal classification of the bamboos (Poaceae: Bambusoideae). In: Gielis J, Potters G (Eds) Proceedings of the 9th World Bamboo Congress, 10-15 April 2012. World Bamboo Organization, Antwerp, Belgium, 3–27.
- Chen SL, Sheng GY, Wen TH (1981) *Ampelocalamus*—a new genus of Chinese bamboo. Acta Phytotaxonomica Sinica 19: 332–334.
- Chen YJ, Wen B (2008) Liana diversity and abundance of a tropical montane rainforest in Mengsong, Southern Yunnan, China. Guihaia 28: 67–72.
- Darriba D, Taboada GL, Doallo R, Posada D (2012) jModelTest 2: more models, new heuristics and parallel computing. Nature Methods 9: 772. doi: 10.1038/nmeth.2109
- Doyle JJ, Doyle JL (1987) A rapid DNA isolation procedure for small quantities of fresh leaf material. Phytochemical Bulletin 19: 11–15.
- Du F, Hui CM, Xue JR, Yin WY, Yang YM (1999) A checklist of bamboos in the bamboo garden of EXPO'99 Kunming. Journal of Bamboo Research 18: 59–66.
- Edgar RC (2004) MUSCLE: multiple sequence alignment with high accuracy and high throughput. Nucleic Acids Research 32: 1792–1797. doi: 10.1093/nar/gkh340
- Felsenstein J (1985) Confidence limits on phylogenies: An approach using the bootstrap. Evolution 39: 783–791. doi: 10.2307/2408678
- Goh WL, Chandran S, Franklin DC, Isagi Y, Koshy KC, Sungkaew S, Yang HQ, Xia NH, Wong KM (2013) Multi-gene region phylogenetic analyses suggest reticulate evolution and a clade of Australia origin among paleotropical woody bamboos (Poaceae: Bambusoideae: Bambuseae). Plant Systematics and Evolution 299: 239–257. doi: 10.1007/s00606-012-0718-1

- Keng PC (1983) A revision of the genera of bamboos from the world (IV). Journal of Bamboo Research 2: 1–17.
- Keng PC, Wang ZP (1996) Flora Reipublicae Popularis Sinicae, vol. 9(1). Science Press, Beijing.
- Kumari P, Singh P (2013) Bamboos of Meghalaya. Botanical Survey of India, CGO Complex, Salt Lake City, Kolkata.
- Li DZ, Wang ZP, Zhu ZD, Xia NH, Jia LZ, Guo ZH, Yang GY, Stapleton CMA (2006) Bambuseae (Poaceae). In: Wu ZY, Raven PH, Hong DY (Eds) Flora of China, vol. 22. Science Press, Beijing, Missouri Botanical Garden Press, St. Louis.
- Li H (1994) The biological effect to the flora of Dulongjiang caused by the movement of the Burma–Malaya Geoblock. Acta Botanica Yunnanica supplement VI: 113–120.
- Li H, He DM, Bartholomew B, Long CL (1999) Re-examination of the biological effect of plate movement—Impact of Shan-Malay Plate displacement (the Movement of Burma- Malaya Geoblock) on the biota of the Gaoligong Mountains. Acta Botanica Yunnanica 21: 407–425.
- Ohrnberger D (1999) The Bamboos of the World: Annotated nomenclature and literature of the species and the higher and lower Taxa. Elsevier Science BV, Amsterdam.
- Ronquist F, Teslenko M, van der Mark P, Ayres DL, Darling A, Höhna S, Larget B, Liu L, Suchard MA, Huelsenbeck JP (2012) MrBayes3.2: Efficient Bayesian phylogenetic inference and model choice across a large model space. Systematic Biology 61: 539–542. doi: 10.1093/sysbio/sys029
- Simmons MP, Ochoterena H (2000) Gaps as characters in sequence-based phylogenetic analyses. Systematic Biology 49: 369–381. doi: 10.1093/sysbio/49.2.369
- Sun BX, Li DZ, Xue JR (Hsueh CJ) (2003) Flora Yunnanica, vol. 9. Science Press, Beijing.
- Swofford DL (2002) PAUP\*. Phylogenetic analysis using parsimony (\*and other methods). Version 4.0. b10. Sinauer, Sunderland, Massachusetts.
- Triplett JK, Clark LG (2010) Phylogeny of the temperate bamboos (Poaceae: Bambusoideae: Bambuseae) with an emphasis on *Arundinaria* and allies. Systematic Botany 35: 102–120. doi: 10.1600/036364410790862678
- Wang KL (2004) Ornamental Bamboos. China Architecture and Building Press, Beijing.
- Wen TH (1986) Some issues of taxa of Bambusoideae in China. Journal of Bamboo Research 5: 10–27.
- Yang HM, Zhang YX, Yang JB, Li DZ (2013) The monophyly of *Chimonocalamus* and conflicting gene trees in Arundinarieae (Poaceae: Bambusoideae) inferred from four plastid and two nuclear markers. Molecular Phylogenetics and Evolution 68: 340–356. doi: 10.1016/j.ympev.2013.04.002
- Yang HQ, Yang JB, Peng ZH, Gao J, Yang YM, Peng S, Li DZ (2008) A molecular phylogenetic and fruit evolutionary analysis of the major groups of the paleotropical woody bamboos (Gramineae: Bambusoideae) based on nuclear ITS, GBSSI gene and plastid *trnL*-F DNA sequences. Molecular Phylogenetics and Evolution 48: 809–824. doi: 10.1016/j. ympev.2008.06.001
- Yang JB, Yang HQ, Li DZ, Wong KM, Yang YM (2010) Phylogeny of *Bambusa* and its allies (Poaceae: Bambusoideae) inferred from nuclear GBSSI gene and plastid *psbA-trnH*, *rpl32-trnL* and *rps16* intron DNA sequences. Taxon 59: 1102–1110.

- Yang ZP (2005) Study on the comparative anatomy of leaves and roots of *Drepanostachyum* and *Ampelocalamus*. Master thesis, Southwest Forestry University, Kunming, Yunnan, China.
- Yi TP, Shi JY, Wang HT, Ma LS, Yang L (2007) A new species, some new combinations and new distributions of Bambusoideae, China. Journal of Sichuan Forestry Science and Technology 28: 15–18.
- Yi TP, Shi JY, Ma LS, Wang HT, Yang L (2008) Iconographia Bambusoidearum Sinicarum. Science Press, Beijing.
- Zeng CX, Zhang YX, Triplett JK, Yang JB, Li DZ (2010) Large multi-locus plastid phylogeny of the tribe Arundinarieae (Poaceae: Bambusoideae) reveals ten major lineages and low rate of molecular divergence. Molecular Phylogenetics and Evolution 56: 821–839. doi:10.1016/j.ympev.2010.03.041
- Zhang YX, Xu YX, Ma PF, Zhang LN, Li DZ (2013) Selection of potential plastid DNA barcodes for Bambusoideae (Poaceae). Plant Diversity and Resources 35: 743–50. doi: 10.7677/ynzwyj201313199
- Zhang YX, Zeng CX, Li DZ (2012) Complex evolution in Arundinarieae (Poaceae: Bambusoideae): Incongruence between plastid and nuclear GBSSI gene phylogenies. Molecular Phylogenetics and Evolution 63: 777–797. doi: 10.1016/j.ympev.2012.02.023
- Zhu H (1994) The floristic characteristics of the tropical rainforest in Xishuangbanna. Chinese Geographical Science 4: 174–185. doi: 10.1007/BF02664300
- Zhu H, Li YH, Xu ZF, Wang H, Li BG (2001) Characteristics and affinity of the flora of Xishuangbanna, SW China. Guihaia 21: 127–136.
- Zhu H, Roos MC (2004) The tropical flora of southern China and its affinity to Indo-Malesian flora. Telopea 10: 639–648.
- Zhu H, Yan LC (2002) A discussion on biogeographical lines of the tropical-subtropical Yunnan. Chinese Geographical Science 12: 90–96.