



Primula longipilosa (Primulaceae), a new species from Yunnan, China

Ze-Huan Wang¹, Yi Wang^{2,3}, Li Chen⁴, Hua Peng⁴, Zhi-Kun Wu¹, Guang Guo⁵

I Department of Traditional Chinese Medicine Resources and Development, College of Pharmacy, Guizhou University of Traditional Chinese Medicine, Guiyang 550025, Guizhou, China 2 Key Laboratory of Forest Plant Cultivation, Development and Utilization of Yunnan Province, Yunnan, China 3 Yunnan Key Laboratory of Conservation and Breeding of Rare and Endangered Forest Plants, State Forestry Administration, Yunnan Academy of Forestry & Grassland Science Kunming 650201, Yunnan, China 4 CAS Key Laboratory for Plant Diversity and Biogeography of East Asia, Kunming Institute of Botany, Chinese Academy of Sciences, Kunming 650201, Yunnan, China 5 Forestry and Grassland Bureau, Lincang 677000, Yunnan, China

Corresponding author: Yi Wang (22825818@qq.com)

Academic editor: Bo Li | Received 30 January 2022 | Accepted 18 March 2022 | Published 11 April 2022

Citation: Wang Z-H, Wang Y, Chen L, Peng H, Wu Z-K, Guo G (2022) *Primula longipilosa* (Primulaceae), a new species from Yunnan, China. PhytoKeys 194: 15–22. https://doi.org/10.3897/phytokeys.194.81335

Abstract

Primula longipilosa from SW Yunnan, China, is described as a species new to science and illustrated. The systematic placement of this new species is also discussed based on an nrITS molecular tree. It is morphologically most similar to *P. mollis*, but differs from the latter in its racemose inflorescence, green calyx tube, pink to pink rose corolla, stamens at 1/3 length above the base of the corolla tube and applanate globose capsule.

Keywords

Morphological characteristics, nrITS, phylogenetic analysis, Primula mollis

Introduction

Primula L. is one of the largest genera of Primulaceae, including ca. 500 species mostly indigenous to the north temperate zone. There are ca. 300 species of 24 sections in China, mostly distributed in western Sichuan, eastern Xizang, and northwestern Yunnan (Hu 1990; Hu and Kelso 1996). Section *Cortusoides* Balf. f. (39: 140, 1913) of the genus *Primula* comprises ca. 20 species, mainly distributed in Eastern Himalaya

and Hengduan Mountain in China. The species of this section can be distinguished by a set of morphological characters: Perennial herb, plants always with multicellular hairs; Leaves entire, shallowly undulate or palmately divided, base cordate or rounded, with long stipe; Inflorescences umbellate in 1–10 whorls, rarely racemose; flowers usually heteromorphic; Calyx narrowly campanulate to tubular, shorter than corolla tube, with many longitudinal veins; Corolla pink to violet; Capsule split into several pieces.

As one of the hotspots of biodiversity in China, Yunnan Province has ca. 130 species of *Primula* distributed all over its range (Fang 2003). The number is still increasing with new taxa constantly being reported in this province over the past two decades (Rankin et al. 2002; Gong and Fang 2003; Xue and Zhang 2004; Shui and Chen 2006; Li and Hu 2009; Hu and Hao 2011; Yang et al. 2017; Wu et al. 2019; Ma et al. 2021).

During the National Survey of Traditional Chinese Medicine Resources field survey in Gengma County, Yunnan province, we discovered one flowering population of *Primula* with distinct long white soft multicellular hairs, racemose inflorescences, and pink corolla. After further morphological studies and molecular phylogenetic analysis, we confirmed that it represents a species new to science, which is described and illustrated here.

Materials and methods

Morphological analysis

The morphological description of the new species was based on examining the type specimens (KUN) collected from the type locality and corresponding photos taken in the field. We referred to the keys to sections and species in Flora Reipublicae Popularis Sinicae (Hu 1990) and Flora of China (Hu and Kelso 1996). The comparison with morphologically similar species (*Primula mollis*) was based on studies of the descriptions and illustrations in the protologue (Hooker 1854), Flora Reipublicae Popularis Sinicae (Hu 1990), and Flora of China (Hu and Kelso 1996).

Taxon sampling and outgroup selection

The phylogenetic analysis was mainly based on the recently published framework of *Primula* (Xu et al. 2016); we performed nuclear nrITS sequencing of *P. longipilosa* and remained all the taxa of subgen. *Auganthus* (Link) Wendelbo (11: 34, 1961) and subgen. *Carolinella* (Hemsl.) Wendelbo (11: 36, 1961), added a few species available on GenBank to make our analysis focus on the sect. *Cortusoides* and sect. *Malvacea* Balf. f. (39: 145, 1913). *Androsace sublanata* Hand.-Mazz. was used as the outgroup to keep consistent with the former framework. All the sequences downloaded from GenBank (www.ncbi.nlm.nih.gov/Genbank) were marked with the accession number in the phylogenetic tree.

DNA extraction, sequencing, and phylogenetic analysis

For the molecular phylogenetic analysis, DNA sequences were newly generated with the protocols described by Wang et al. (2013) for the nuclear ribosomal internal transcribed spacer (nrITS). The GenBank accession number of the new sequence is OM436005. The nrITS dataset was analyzed for phylogenetic tree reconstruction with Bayesian Inference and Maximum Parsimony as described by Wang et al. (2013); SYM + I + G substitution model was selected using jModelTest2 2.1.6 (Darriba et al. 2012) for Bayesian inference (BI) analysis.

Results

Phylogenetic reconstruction

As the Bayesian and Maximum Parsimony analysis generated similar results, only the Jackknife 50% majority-rule consensus tree is presented here (Fig. 1). The phylogenetic analysis showed that the sequence of the new species nested within the subgen. *Auganthus*, forming a clade with the sect. *Malvacea*, sect. *Pycnoloba* Balf. f. (39: 144,

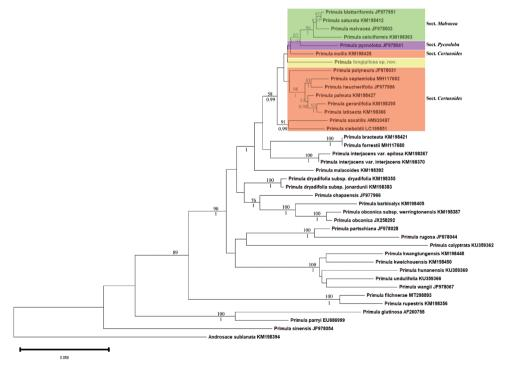


Figure 1. Jackknife 50% majority-rule tree of selected species from *Primula* (Primulaceae) based on the nrITS region, focusing on the subgen. *Auganthus* and the subgen. *Carolinella*. The MP jackknife support (JK) values are shown above the branches, and the BI posterior probabilities (PP) are given below the branches.

1913) and P mollis of the sect. Cortusoides with low support value (JK < 50; BI < 0.9). However, if we collapse all the low support nodes, the relationships between the new species with these three sections will remain unresolved.

Taxonomic treatment

Primula longipilosa Ze H. Wang & H. Peng, sp. nov.

urn:lsid:ipni.org:names:77296980-1 Figs 2, 3

Type. China, Yunnan Province, Gengma County, Gengma Town, new Aiguo Village. 23°39.91'N, 99°32.44'E, alt. 1384 m, 31 July 2020, Gengma TCM Resources Survey Exped. 5309260482 (holotype: KUN!, isotypes: KUN!).

Diagnosis. *Primula longipilosa* is most similar to *P. mollis* in the long soft multicellular hairs all over the plant, the shape of their leaves and corolla. But it differs from the latter mainly in its racemose inflorescence, green calyx tube, pink to pink rose corolla, stamens of the pin flowers at 1/3 length above the base of corolla tube, and applanate globose capsule. The main morphological differences between *P. longipilosa* and *P. mollis* are summarized in Table 1.

Description. Perennial herbs with several robust fibrous roots. The whole plant is covered with long white soft multicellular hairs. Stem extremely shortened, inconspicuous. Leaves all rising from the root, forming a rosette; petiole 5-20 cm, clothed with long spreading soft multicellular hairs, slightly sheathing at the base; leaf blade cordate to broad cordate, 3.5–19 cm long, 4–16 cm wide, covered with white soft multicellular hairs on both sides; apex obtuse, base cordate or deeply cordate, margin undulate; basal veins usually 3-5, lateral veins 5-6, all raised abaxially and further branched to form reticulate fine veins. Scapes 7–17 cm long, 2–3 rising from the middle of the rosette leaves, shorter than or almost equal to the leaves, densely covered with long soft multicellular hairs, each scape has 7-25 flowers arranged in a racemose inflorescence, or sometimes several nearby flowers grow close to each other to form an umbel in some part of the inflorescence; bracts narrowly lanceolate, 0.5-1 cm long, with long soft multicellular hairs. Pedicel 1.5-2.5 cm, extended to 4 cm in fruit, densely covered with long soft multicellular hairs. Flowers heterostylous. Calyx narrowly campanulate, green, 6–10 mm, covered with long soft multicellular hairs abaxially, parted to the middle; lobes triangulate to ovate-triangulate; veins 3–5. Corolla pink to pink rose, with long soft multicellular hairs outside; tube 1–1.2 cm long; limb ca.1.5-2 cm in diameter; lobes obcordate, ca. 9 mm, with several rays sending out from the mouth, which is prominent especially at the base, bifid at the apex; pin flowers: stamens at ca 3 mm above the base of corolla tube, their style ca 8 mm long; thrum flowers: stamens at 2/3 length of corolla tube, ca. 1 cm above the base of corolla tube, their style ca 2 mm. Ovary applanate globose, stigma a depressed globose disc. Capsule applanate globose, ca. 5 mm in diameter, hidden by the persistent calyx, 5-toothed split.

Distribution and habitat. *Primula longipilosa* is currently encountered and seen growing on the moist mountain slopes along the valley forest margin near the new Aiguo Village, Gengma County, Yunnan Province, China.




Figure 2. *Primula longipilosa* sp. nov. **A** habit **B–C** pin flowers **D–E** thrum flowers **F** capsule with dissected calyx. Drew by Dr. Yuan Luo.

Phenology. Flowering and fruiting from July to August.

Etymology. The specific epithet refers to the impressive long spreading white soft multicellular hairs on the whole plant.




Figure 3. *Primula longipilosa* sp. nov. **A** habit **B** upper face of leaves **C** lower face of leaves **D** hairs on the petiole **E** racemose inflorescence **F–G** thrum flowers **H** pin flower **I** front side of corolla **J** calyx in late-flowering **K** capsule with dissected calyx. Photographed by Li Chen.

Character	P. longipilosa	P. mollis
Leave blade	margin undulate	margin sinuate-lobulate and denticulate-crenulate
Inflorescence	racemose, shorter than or almost equal to the leaves	umbellate, umbels 3-10, superimposed, significantly
		longer than leaves
Pedicel	covered with dense hairs	covered with sparse hairs
Calyx	tube green	tube deep red
Corolla	pink to pink rose	deep red
Stamens of Pin flowers	stamens at 1/3 length above the base of corolla tube	stamens at the middle of the corolla tube
Capsule	applanate globose	Ellipsoid

Table 1. Comparison of the morphological characters between *Primula longipilosa* and *P. mollis*.

Vernacular name. Simplified Chinese: 长毛报春; Chinese Pinyin: Chángmáo Bàochūn.

Threat status. Currently, the authors have discovered only one population of *Primula longipilosa* with ca. 30 individuals from the type locality. Some plants grow very close to the path to face a stronger strength from human activities. However, as the authors conducted no detailed field survey for this new species in the adjacent districts, whether some other populations exist remains unknown. Considering its localized distribution in SW Yunnan, its status should nevertheless be of concern and addressed by further investigations.

Relationship with related species. According to the keys of *Primula* in Flora Reipublicae Popularis Sinicae (Hu 1990) and Flora of China (Hu and Kelso 1996), *Primula longipilosa* should be ascribed to the sect. *Cortusoides* by a combination of the following morphological characters: long soft multicellular hairs all over the plant; leaves with long stipe, base cordate or deeply cordate, margin undulate; Flowers heterostylous; Calyx narrowly campanulate, veins 3–5; Corolla pink to pink rose.

The molecular phylogenetic study also showed that *P. longipilosa* had a close relationship with the species of the sect. *Cortusoides*. It was most closely related to *P. mollis* of this section in terms of the long soft multicellular hairs all over the plant, the shape of their leaves and corolla, and also their distribution area. As there are some discrepancies or feature omissions in the description of *P. mollis* in different flora, we referred to its protologue and color illustration for the morphological comparison between them. The detailed morphological comparison between both species is shown in Table 1.

Acknowledgements

The authors are grateful to Dr. Y. Luo for her illustrations and Dr. F. Zhao for his help in finding the old literature. This study was supported by the National Natural Science Foundation of China (grant no. 31500168) and the specific funds for the Fourth National Survey on Chinese Material Medica Resources (GZY-KJS-2018-004).

References

Balfour BI (1913) Chinese species of *Primula*. Journal of the Royal Horticultural Society of London 39: 128–167.

- Darriba D, Taboada GL, Doallo R, Posada D (2012) jModelTest 2: More models, new heuristics and parallel computing. Nature Methods 9(8): e772. https://doi.org/10.1038/nmeth.2109
- Fang RZ (2003) *Primula* L. In: Wu CY (Ed.) Flora Yunnanica, vol. 15. Science Press, Beijing, 400–509.
- Gong X, Fang RC (2003) *Primula calyptrata*, a new species in section *Carolinella* (Primulaceae) from Yunnan, China. Novon 13(2): 193–195. https://doi.org/10.2307/3393517
- Hooker WJ (1854) Curtis's botanical magazine, comprising the plants of the Royal Gardens of Kew, and of other botanical establishments in Great Britain; with suitable descriptions. Vol. X. of the third series. John Edward Taylor Printer, 211 pp.
- Hu CM (1990) *Primula*. In: Chen FH, Hu CM (Eds) Flora Reipublicae Popularis Sinicae, Chapter 59. Science Press, Beijing, 1–245.
- Hu CM, Hao G (2011) New and noteworthy species of *Primula* (Primulaceae) from China. Edinburgh Journal of Botany 68(2): 297–300. https://doi.org/10.1017/S096042861100014X
- Hu CM, Kelso S (1996) Primulaceae. In: Wu ZY, Raven PH (Eds) Flora of China. Beijing: Science Press & St. Louis: Missouri Botanical Garden Press, 99–185.
- Li R, Hu CM (2009) *Primula lihengiana* (Primulaceae), a new species from Yunnan, China. Annales Botanici Fennici 46(2): 130–132. https://doi.org/10.5735/085.046.0208
- Ma XD, Wang WG, Shi JP, Shen JY (2021) *Primula longistyla* (Primulaceae), a new species from Yunnan, China. Nordic Journal of Botany 39(10): 1–5. https://doi.org/10.1111/njb.03341
- Rankin DWH, Fang ZD, Sun H (2002) A new species of *Primula* in section *Crystallophlomis*. Plantsman (London, England) 1(3): 154–159. [New Series]
- Shui YM, Chen WH (2006) Seed plants of the Karst region in China vol. 1 (Southeast Yunnan). Science Press, Beijing, 159 pp.
- Wang ZH, Peng H, Kilian N (2013) Molecular phylogeny of the *Lactuca* alliance (Cichorieae subtribe Lactucinae, Asteraceae) with focus on their Chinese center of diversity detects potential events of reticulation and chloroplast capture. PLoS ONE 8: e82692. https://doi.org/10.1371/journal.pone.0082692.
- Wendelbo P (1961) Studies in Primulaceae II: An account of *Primula* subgenus *Sphondylia* with a review of the subdivisions of the genus. Arbok for University of Bergen Mat-Naturv Serie. 11: 1–49.
- Wu ZK, Zhao FW, Chen JH, Huang Y (2019) Primula dongchuanensis (Primulaceae), a new species from northern Yunnan, China. PhytoKeys 130: 171–181. https://doi.org/10.3897/ phytokeys.130.35047
- Xu Y, Yu XL, Hu CM, Hao G (2016) Morphological and molecular phylogenetic data reveal a new species of *Primula* (Primulaceae) from Hunan, China. PLoS ONE 11(8): e0161172. https://doi.org/10.1371/journal.pone.0161172
- Xue DW, Zhang CQ (2004) *Primula sinolisteri* var. *longicalyx*, a new variety of the Primulaceae from Yunnan, China. Zhiwu Fenlei Xuebao 42(3): 263–264.
- Yang B, Ding HB, Li ZH, Tan YH (2017) *Primula zhui* (Primulaceae) sp. nov. from south Yunnan, southwest China. Nordic Journal of Botany 35(6): 681–686. https://doi.org/10.1111/njb.01656