



# Guide to Some Common Fouling Invertebrates of Alaska with focus on known and potential invasives



Introduction

Invasive species are a concern in many parts of the world, but nowhere is the threat more evident than in the state of Alaska. With 30-40 thousand miles of pristine coastline and commercial fisheries worth billions of dollars annually, introductions to Alaskan waters have the potential for great impact, both environmentally and economically. To meet this threat, a citizen science monitoring network called Plate Watch was established in 2007 (http://platewatch.nisbase.org/) to help monitor for invasive marine invertebrates in Alaska. The invertebrate fauna of the Pacific Northwest is varied and diverse and can provide challenges to identification, thus the idea of a field guide was born, to ensure that monitors could distinguish Alaskan native species from non native invasives. This work is the result of a collaboration of the Smithsonian Environmental Research Center and Kachemak Bay Research Reserve. Many thanks to Ann Eissinger of the Puget Sound Marine Invasive Species Volunteer Monitoring Program (MISM) and Ray McNally at the Puget Sound Partnership, for giving us access to the Marine Invasive Species Guide for the Puget Sound Area which provided the basic framework for our Guide. As much as possible, the species descriptions include key features discernable with the naked eye, to help separate them from similar species without the aid of a microscope. Distributional information is focused primarily on the west coast.

For questions or further information about the field guide, contact Linda McCann <u>mccannl@si.edu</u> or Catie Bursch <u>cmbursch@alaska.edu</u> We thank Bureau of Ocean Energy Management (BOEM) for funding to Kachemak NERR for recent expansion of the tunicate section. Work on the Guide is ongoing, so check the websites for updates!



Cover Photos: *Molgula retortiformis* tunicate: Catie Bursch, *Botrylloides violaceus* and *Corella inflata* tunicates on settlement plate: Kim Holzer, *Distaplia alaskensis*: Heather Meuret Woody, Plate covered with *Ciona* spp, San Francisco Bay: Chela Zabin. Photo this page: *Didemnum vexillum* fouling a floating shed in Whiting Harbor, Sitka Alaska: Kim Holzer.

This Field Guide can be downloaded from the Plate Watch website at <u>http://platewatch.nisbase.org</u> and is also linked to the KBRR website. Species are in order within Family groupings. Those with an asterick have unclear origins.

## Field Guide Species List

## Marine Fouling Invertebrates

Phyla

Taxonomic Name	Common Name	Status Pacific NW
Aplidium sp.*		Native?
Aplidium californicum	sea pork	Native
Aplidium coei		Native
Ascidia callosa	sea blister	Native
Boltenia echinata	cactus sea squirt	Native
Boltenia villosa	spiny headed tunicate	Native
Botryllus schlosseri	golden star tunicate	NIS
Botrylloides violaceus	chain or sheath tunicate	NIS
Chelysoma productum	flat topped tunicate	Native
Ciona robusta	vase tunicate	NIS
Ciona savignyi	vase tunicate	NIS
Corella inflata	brooding transparent tunicate	Native
Corella willmeriana	transparent tunicate	Native
Didemnum vexillum	marine or sea vomit	NIS
Distaplia alaskensis	compound tunicate	Native
Distaplia occidentalis	mushroom compound tunicate	Native
Halocynthia aurantium	sea peach	Native
Halocynthia igaboja	Hedge hog tunicate	Native
Molgula citrina*	sea grape	Native?
Molgula manhattensis	sea grape	NIS
Molgula pacifica	sea grape	Native
Molgula retortiformis	sea grape	Native
Riterella pulchra	Sea salmonberry	Native
Pyura haustor	wrinkled sea squirt	Native
Cnemidocarpa finmarkiensis	broad base tunicate	Native

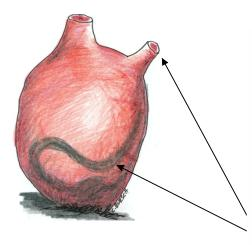
.

Taxonomic Name	Common Name	Status Pacific NW
Metandrocarpa taylori	orange social sea squirt	Native
Styela clava	club tunicate	NIS
Styela yakutatensis	Club tunicate	Native
Synoicum irregulare	Gnomes toes	Native
<i>Synoicum</i> sp. aff. <i>jordani</i> or <i>kincaidi</i>	sea pork	Native
Bryozoa		
Amathia verticillata	Spaghetti bryozoan	NIS
Watersipora subtorquata	red rust bryozoan	NIS
Schizoporella japonica	orange ripple bryozoan	NIS
Bugula neritina	brown bryozoan	NIS
Decapoda		
Carcinus maenas	European green crab	NIS
Metacarcinus magister	Dungeness crab	NIS
Macroalgae		
Phaeophyta		
Undaria pinnitifida	Japanese kelp	NIS

•

## **Key Features**

#### Tunicata





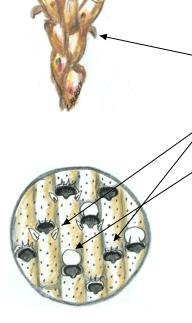
#### Bryozoa

- Solitary or Colonial
- Firm or spongy
- Position of siphons lateral, terminal
- Tunic smooth, hairy or bumpy
- Presence of spicules (microscopic)
- Shape of gut

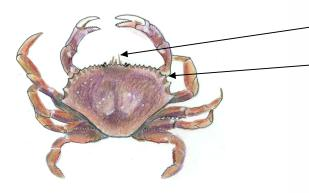


• Shape and orientation of siphons


- Erect or Encrusting
- Soft or Calcareous
- Color
- Presence of spines
- Presence of avicularia
- Presence of ovicells



#### Decapoda



Macroalgae



- Presence of 10 legs
- Number of spines between eyes
- Number of spines laterally
- Swimming or walking legs
- Shape and color of claw


- Brown, Red or Green Alga
- Presence of midrib
- Blade divided or whole
- Presence of sporophyll
- Presence of air bladders

#### Bryozoa (branching) - Amathia verticillatum (Zoobotryon)

upright bryozoan, with limp, cellophane noodle like branches
First described from the Gulf of Naples, Italy in 1822. In the southeastern US and
on the west coast from San Diego to San Francisco Bay, California. Possibly
native to the Caribbean, it is now invasive worldwide.
Zooids in single rows on long, wide, branches; grows up to 1 meter length
Invasive
clear to opaque
A warm water species, it is often found on docks and man made structures, but
also grows on hard natural substrate such as mangroves
subtidal
15-35 ppt, optimum between 20-30°C
10 - 35°C with large colonies forming over 22°C
Recently revised to be a member of the genus Amathia, the species can be
distinguished from others in this genus by it's longer, wider, spaghetti-like
branches that can reach up to a meter in length and the linear arrangements of the
zooids.



© Linda McCann






© Linda McCann

©Joao Canning-Clode

## Tunicate (colonial) - Aplidium californicum

DESCRIPTION	This colonial tunicate, commony called Sea Pork, is very smooth, round and often glossy. Sometimes sand is in folds of the tunic, but never embedded. Form is extremely variable including mounds, lobes or sheets.
RANGE	Alaska to southern California
SIZE	1-3 cm tall, to 20 cm in diameter.
STATUS	Native
COLOR	Variable, white, pink, peach or brown with yellow to orange spots within the tunic, to nearly colorless.
HADITAT	-
HABITAT	Intertidal to subtidal, rocks, sand and common on man-made substrates to 85 m.
<b>TIDAL HEIGHT</b>	Lower intertidal, subtidal to 85 m.
SALINITY	25.4 to 35 ppt
TEMPERATURE	-0.4 to 16.2 °C
SIMILAR SPECIES	Glossy surface distinctive. Species is highly variable in form and can look similar
	to A. solidum, but the latter is generally much larger and has 5 lobes on the atrial
	siphon, whereas A. californicum has none.



©P. Norwood Sitka

©SERC San Diego

## Tunicate (colonial) *- Aplidium coei*

DESCRIPTION	Colonial tunicate with 1-4 enlarged lobes arising from a common base. The top of lobes are gathered looking, with the zooids columnar like <i>Distaplia</i> .
RANGE	Alaska: Ritter described and collected them on Kodiak Island during the Harriman expedition (Ritter, 1901). Gretchen Lambert identified them again in Kodiak in 2001 and reported that they were fairly common in the low rocky intertidal. They were also seen in Kachemak Bay in low rocky intertidal and in Scow Bay, near Sitka.
SIZE	Lobes to 5.5 cm tall. Colonies photographed ~ 15 cm wide or less.
STATUS	Native
COLOR	Bright yellow or orange.
HABITAT	Sand and rock, on the latter sometimes under dense kelp cover.
<b>TIDAL HEIGHT</b>	Low intertidal and subtidal.
SALINITY	15.2 to 33.3 ppt. (Homer & Seldovia Harbor range)
TEMPERATURE	-2.3 to 14.9 °C (Homer and Seldovia Harbor range)
SIMILAR SPECIES	Can be confused with <i>Distaplia</i> spp which do not have a puckered top to the lobes. There are many <i>Aplidium</i> and <i>Synoicum</i> spp. <i>As well</i> as other compound tunicates in the Pacific Northwest that can be difficult to tell apart without a microscope.







©K. Iken



©K. Stanley Photos 1-3 from Kachemak Bay



©P. Norwood Sitka

#### Tunicate (colonial) - Aplidium sp.

DESCRIPTION	Tunicate white or grayish. Attachment narrower than body with zooids organized at top. Zooids have 3 body regions.
RANGE	Unknown. Common in Kachemak Bay, Alaska
SIZE	Up to 3 cm in diameter and/or height
STATUS	Native
COLOR	Yellowish white or grayish
HABITAT	Hard substrates. Rocky overhangs.
<b>TIDAL HEIGHT</b>	Intertidal down to unknown depth
SALINITY	15.2 to 33.3 ppt. (Homer & Seldovia harbor range)
TEMPERATURE	neg 2.3 to 14.9° C (Homer & Seldovia harbor range)
SIMILAR SPECIES	This species has been looked at by ascidian expert Gretchen Lambert.
	Examination of well relaxed specimen lead to <i>Aplidium coei</i> but it is not that species. For now it is an unknown <i>Aplidium</i> .



©KBRR-C.Bursch

©K.Iken



©KBRR-C.Bursch



©KBRR-C.Bursch

## Tunicate (solitary) *- Ascidia callosa*

DESCRIPTION	This solitary tunicate is soft, hairless, ~1-2 mm thick and easily torn. Its body is wider than it is tall with a somewhat flattened appearance. The tunic margins are rounded and in old individuals looks wrinkled. Since this animal is lying mostly on its left side, the oral siphon is at the extreme anterior end of body, the atrial siphon is close to it but slightly posterior. Both siphons 6 lobed.
RANGE	Circumboreal in northern seas. In North America it's found from Alaska to Puget Sound, Washington. In Alaska it is found in Homer, Cordova, and Chenega.
SIZE	Body length up to 5 cm, $\sim$ 3 cm in diameter.
STATUS	Native
COLOR	Clear, white to orange. More transparent when young.
HABITAT	Attaches to firm substrates, rocks in the intertidal and floats and ropes in harbors.
<b>TIDAL HEIGHT</b>	Low intertidal and sub-tidal to 146 m
SALINITY	15.2 to 33.3 ppt. (Homer & Seldovia Harbor range)
TEMPERATURE	neg 2.3 to 14.9 °C (Homer and Seldovia Harbor range)
SIMILAR SPECIES	It can be distinguished from <i>Ascidia columbiana</i> by the lack of a dense circle of papillae around the siphons. Rather, its siphons look a bit like those of <i>Cnemidocarpa finmarkiensis</i> , in that they cramp up when shut and have smooth edges. Also, the edges of its tunic are rounded and may roll up whereas the tunic of <i>A. columbiana</i> is wide and sheet-like at the base. It is a brooder, releasing tadpoled larvae, while <i>A. columbiana</i> is not a brooder. Locally it could be confused with <i>Molgula</i> but is flatter and attached on it's side.



©ADF&G - KBRR

©Chela Zabin



SIDE VIEW

©C.Bursch - KBRR



TOPVIEW



©C.Bursch - KBRR

#### Tunicate (solitary) *- Boltenia echinata*

DESCRIPTION	Globular to ovoid solitary, sessile tunicate. Tunic thick and leathery covered with hairs. Bright red siphons on top with clear four-lobed openings. Hairs or spines are fine, radially branched near the tips. No stalk. Attached to the substrate at its base. Tunic is visible between sipines.
RANGE	North Pacific, North Atlantic, and the Arctic: Canadian Arctic Archipelago and
	Europe. Temperate to polar climates.
SIZE	Up to 4.5 cm in diameter, but more commonly ~2 cm About as tall as it is wide.
STATUS	Native
COLOR	Yellowish or light brown.
HABITAT	Hard substrates. In Alaska found on brick hung 1 m below surface in Seldovia boat
	harbor.
<b>TIDAL HEIGHT</b>	Subtidal to 350 m
SALINITY	15.2 to 33.3 ppt. (Homer & Seldovia harbor range)
TEMPERATURE	neg 2.3 to 14.9 ° C (Homer & Seldovia harbor range)
SIMILAR SPECIES	Boltenia villosa and Halocynthia igajoba are similar species. Each of these species is characterized by the presence of spines. <i>B. villosa</i> is stalked, without secondary spine-lets at the tip of each spine. (Spine density varies; in all 3 spp.; if very dense, the tunic may not be very visible and may be covered in debris). The bristly spines of <i>H. igajoba</i> also have secondary spine-lets but these are arranged in several rings along the length of the spine. There are so many spines on <i>H. igajoba</i> that the rest of the tunic is usually obscured.





© KBRR-C.Bursch

© E.McKittrick

#### Tunicate (solitary) - Boltenia villosa

DESCRIPTION	Small, solitary tunicate with stalked, hairy body. The stalk can be long relative to size of tunicate.
RANGE	Alaska to California
SIZE	Up to 3 cm wide and 10 cm long
STATUS	Native
COLOR	Orange, red or brown and aperaturs often red
HABITAT	Among colonies of tubeworms that grow on submerged man-made structures or hard substrates.
<b>TIDAL HEIGHT</b>	Lower intertidal to 100 m subtidal.
SALINITY	15.2 to 33.3 ppt (Homer & Seldovia harbor range)
TEMPERATURE	neg 2.3 to 14.9 C (Homer & Seldovia harbor range)
SIMILAR SPECIES	Halocynthia igaboja, but the latter is not stalked, is more densely covered with long spines and can get quite large. Another species of the genus, <i>B. ovifera</i> which is stalked but does not have the spiny tunic, is circumpolar and may be in Alaska but we have no records at present.



©ADF&G - Shawn Harper



©E.McKittrick-Ground Truth Trekking

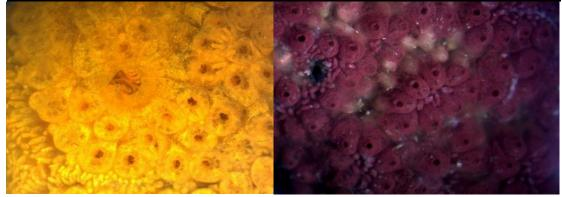


©Paul Norwood Sitka

#### Tunicate (colonial) - Botrylloides violaceus

DESCRIPTION	This colonial tunicate is thin and lobe-like with zooids forming long double rows or chains. Short chains sometimes look similar to the flower-like pattern in <i>Botryllus schlosseri</i> . The tunic is relatively tough and leathery to the touch.
RANGE	Alaska to California. It was first noted on the west coast in San Francisco, CA in the early 1970's. Native to Japan and China, it has become abundant in Sitka and Ketchikan, AK over the last decade.
SIZE	Colonies can be large, up to 0.3 m diameter
STATUS	Invasive; see the full record at http://invasions.si.edu/nemesis/
COLOR	Solid color, variable - often orange but can be red, yellow, purple, or tan, occasionally brown or lavender.
HABITAT	It generally grows subtidally in protected areas on a variety of surfaces such as docks, boat hulls, buoys, ropes, pilings, on top of and underneath rocks, on mussels and solitary sea squirts, seaweeds (see photo) and eelgrass.
<b>TIDAL HEIGHT</b>	Shallow subtidal, < 50m, but can be found in the intertidal in protected areas
SALINITY	18-40 ppt
TEMPERATURE	-0.6 -25°C but generally found above 8°C
SIMILAR SPECIES	Botrylloides diegensis is two toned with a light colored ring around the siphons and darker test. Botrylloides spp. do not form the star-like pattern found in Botryllus schlosseri, rather the zooids form long chains or ladders. Also distinctive, Botrylloides violaceus has numerous very large vascular ampulae that are visible

in the lower left hand corner in the first photo to the left. Brooded larvae of Botrylloides violaceus are much larger than those of Botryllus schlosseri.



©M. Frey



©Gary Freitag note meandering rows

©M. Frey




on algae ©Heather Meuret Woody

## **INVASIVE TUNICATES**

#### Tunicate (colonial) - *Botryllus schlosseri*

DESCRIPTION	The zooids in this colonial tunicate are organized in a star pattern (usually conspicuous). Colonies are flat, but can develop lobes as they mature.
RANGE	Alaska to California. First noted in California and Washington in the 1970's. Native to Europe, and the Mediterranean. Now abundant in Sitka and recently found at one locality in Ketchikan but no clear evidence of establishment yet.
	· · · · · · · · · · · · · · · · · · ·
SIZE	Forms flat irregular sheets 3-4 mm thick, and up to around 15 cm.
STATUS	Invasive, see the complete record at http://invasions.si.edu/nemesis/
COLOR	Often two-toned, the color patterns are extremely variable, white, purple, orange or brown to almost black.
HABITAT	Docks, boat hulls, buoys, ropes, pilings, on top of and underneath rocks, on mussels and solitary sea squirts, seaweeds and eelgrass.
<b>TIDAL HEIGHT</b>	Subtidal to 200 m, occasionally found in lower intertidal
SALINITY	<14-44 ppt. Found in marine and estuarine habitats.
TEMPERATURE	Species dies below 3°C and needs at least 11°C to reproduce
SIMILAR SPECIES	<i>Botrylloides</i> has long rows of zooids, numerous large vascular ampulae along the exterior margins of the colony (present in <i>B. schlosseri</i> but fewer in number), and much larger brooded larvae.



©H. Meuret-Woody

©SERC/RTC



©SERC/RTC




©M Frey

©M. Frey Plate Watch Monitoring Progam

#### Bryozoa (encrusting) - Bugula neritina

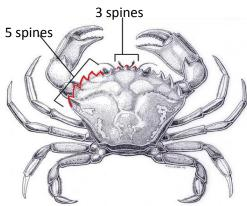
DESCRIPTION	This upright branching bryozoan can be distinguished from the west coast Bugula species by it's dark purple/maroon color
RANGE	First reported on the west coast in Baja, California in 1905, it is now abundant up and down the west coast and was recently found in Ketchikan, Alaska. A species complex found around the world, it's origin is unclear.
SIZE	Zooids have pointed corners, but without spines, ovicells large and globular, no avicularia (birds heads)
STATUS	Invasive/Cryptogenic
COLOR	dark purple, maroon to brick red colored, sometimes pale
HABITAT	Very common on docks and man made structures but also abundant on natural substrates
<b>TIDAL HEIGHT</b>	lower intertidal to subtidal with a deeper water morphotype
SALINITY	14-50 ppt
TEMPERATURE	12 - 30 C
SIMILAR SPECIES	There are several other 'red' Bugulas, but not that currently occur on the US west coast. All the other Bugula's have avicularia, making this species easy to



©Melissa Frey Bugula neritina


#### European Green Crab *- Carcinus maenas*

DESCRIPTION	Pagurid marine crab with 5 spines on each side of the eye stalk and 3 between.
RANGE	San Diego, CA to British Columbia. Native to Europe, they are now as far north as the northern end of Vancouver Island in BC.
SIZE	A small species, adults up to 10 cm across carapace.
STATUS	Invasive
COLOR	mottled greens and browns, older specimens becoming very orange, especially on the ventral side
HABITAT	rocky shores, cobble beaches, sand flats, eel grass beds and salt marshes.
<b>TIDAL HEIGHT</b>	low intertidal to about 6 m
SALINITY	6-35 ppt, estuarine and marine
TEMPERATURE	tolerant of a broad range of temperatures from below freezing to 35°C, though larvae do not survive below 10°C
SIMILAR SPECIES	Other similar crabs include Dungeness ( <i>Metacarcinus magister</i> ) and the Red Rock Crab ( <i>Cancer productus</i> ), but they have 10 spines on each side and can be much larger, Pygmy Cancer crabs ( <i>Cancer oregonensis</i> ), which have black tipped claws and a more circular shell, and the Helmet or horse crab ( <i>Telmessus</i> <i>cheiragonus</i> ) which has large spines on the edge of it's more round carapace and is covered with stiff hairs.





©ADFG






© Janna Nichols Dungeness crab

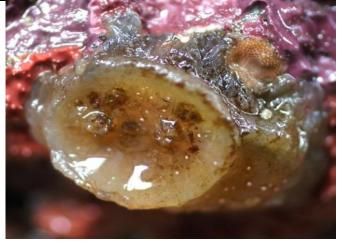
Red Rock crab ©www.wallawalla.edu/academics/de partments/biology/rosario/inverts

#### Tunicate (solitary) - Chelysoma productum

DESCRIPTION	Solitary, sessile tunicate. Tunic translucent or opaque, usually tan in color. Incurrent and excurrent siphons short and on flat disk shaped top. There are plates on the top that can be used for identification. 6 plates surround each of the siphons, plus 2 plates between the siphons; all have concentric growth rings. Muscle strands that connect the two dentral disk plates are not visible through the tunic. Body is oval shaped, leaning slightly sideways.
RANGE	Alaska to southern California
SIZE	6 cm tall. Disk diameter 2.5 cm. Taller than wide.
STATUS	Native
COLOR	Can be covered with fouling organisms. Tunic is tan, gray or whitish.
HABITAT	In Kachemak Bay, found on rocks.
TIDAL HEIGHT	Very low intertidal and subtidal to 50 m
SALINITY	15.2 to 33.3 ppt. (Homer & Seldovia harbor range)
TEMPERATURE	neg 2.3 to 14.9° C (Homer & Seldovia harbor range)
SIMILAR SPECIES	

*Chelyosoma columbianum;* also has disk plates but there are intermediary plates between the plates surrounding the siphons and the edge of the disk, and the disk is without growth lines. The muscle strands are visible between the siphons.





© C. Bursch- KBRR

© E.McKittrick-Ground Truth Trekking



siphon plates © Lisa Needles - CalPoly

# **INVASIVE TUNICATES**

#### Tunicate (Solitary) - Ciona robusta formerly intestinalis

DESCRIPTION	This solitary tunicate is long and transparent with orange to red dots on the scalloped edges of the siphons. The body is easily torn. They can form large groups.
RANGE	Puget Sound, Washington to San Diego, California on the west coast and globally in ports and harbors. Native to Japan and the NW Pacific. First reported on the west coast (as <i>C. intestinalis</i> ) in San Diego in 1897.
SIZE	to 15 cm.
STATUS	Invasive (find the complete record at http://invasions.si.edu/nemesis/index.html)
COLOR	Body yellowish, often transparent, with orange dots on the top edges of the siphon
HABITAT	They are found in protected harbors and marinas growing on docks, boat hulls, buoys, ropes, pilings, but also on natural substrates such as rocks, shells and boulders.
<b>TIDAL HEIGHT</b>	Subtidal, but sometimes in low intertidal
SALINITY	11-50 ppt. Highly tolerant species that can reproduce up to 40 ppt
TEMPERATURE	cold temperate to tropical, 10-30°C, but can withstand temperatures as cold as - 1°C for months at a time
SIMILAR SPECIES	<i>Ciona savignyi</i> has a more fragile tunic than <i>C. robusta</i> with much brighter yellow markings on the siphon edges (rather than orange) and a white rather than a red dot on the vas deferens (upper left photo).



©California Academy of Science Red dot on vas deferens.

© Melissa Frey



© Melissa Frey

## Tunicate (Solitary) *- Ciona savignyi*

DESCRIPTION	This solitary tunicate is long and transparent with orange dots and broad yellow markings on the scalloped edges of the siphons. The body is fragile and easily torn. They can form large groups.
RANGE	Puget Sound, Washington to southern California. They are native to Japan and were first reported in the lower 48 in 1985 in Long Beach, California. First possible record in Alaska in Loring in 1903.
SIZE	Body long, up to 15 cm.
STATUS	Invasive. See the full record at http://invasions.si.edu/nemesis/
COLOR	Pale yellow, often transparent with white and yellow dots in body cavity. The tip of vas deferens is white.
HABITAT	Often found on docks and manmade structures such as boat hulls. They can form dense aggregates.
<b>TIDAL HEIGHT</b>	Subtidal to 60m.
SALINITY	18-35 ppt
TEMPERATURE	Broad temperature range, 11-27°C
SIMILAR SPECIES	In California <i>Ciona robusta</i> (formerly <i>intestinalis</i> ) is distinguished by its red/orange dots on the siphon edges ( <i>C savignyi</i> has bright yellow streaking on the siphon edges as in photo below), and the red dot on the vas deferents seen through the body wall. The tunic also gets tougher and browner in <i>C. robusta</i> . Genetic analyses is showing that these patterns may be regional, making the taxonomy





©Melissa Frey

©California Academy of Science

#### Tunicate (solitary) - Cnemidocarpa finmarkiensis

**DESCRIPTION** The tunic is opaque and smooth, the body is low and dome-shaped to flattened, and broadly attached to the substrate. The tunic is thin but tough and shiny. When out of water, siphons can fully retract and siphons look like small crosses making identity as a tunicate difficult. There are 5 to 12 tubular, hermaphroditic gonads in the atrial wall on each side, but there are usually more on the right side.

RANGE	Circumpolar. Western distribution Japan, and Alaska to California.
SIZE	up to 5 cm in diameter.
STATUS	Native
COLOR	Red, orange, rose or pinkish-red. White when juvenile.
HABITAT	Rocks and hard substrates in areas with moderate to high wave action. Uncommon on artificial substrates.
<b>TIDAL HEIGHT</b>	Low intertidal to at least 50m.
SALINITY	25.4 to 33.3 ppt. (Homer & Seldovia Harbor deep sonde range)
TEMPERATURE	-0.4 to 12.4 °C (Homer & Seldovia Harbor deep sonde range)
SIMILAR SPECIES	Halocynthia aurantium is similar with a smooth orange tunic but it is taller than wide.



©K. Iken Kachemak Bay



©Paul Norwood Sitka

## Tunicate (solitary) *- Corella inflata*


DESCRIPTION	This solitary tunicate has an oblong-oval body, with a bumpy surface. Its atrial chamber is greatly enlarged into a brood chamber, giving it a roughly cubical outline. The tunic is translucent and it has poorly developed siphons.
RANGE	Common throughout Alaska. Found to the San Juan Islands, WA. Recently extended range south to San Francisco, CA, probably due to boat fouling.
SIZE	To 5 cm high
STATUS	Native
COLOR	Clear and colorless, often with flecks of white, gold or orange.
HABITAT	On rocks and floats and other man-made structure.
<b>TIDAL HEIGHT</b>	Low intertidal zone to sub tidal depths of 20 m
SALINITY	Minimum 27 ppt
TEMPERATURE	neg 2.3 to 14.9 °C (Homer and Seldovia Harbor range)
SIMILAR SPECIES	<i>Ciona intestinalis</i> is several times taller than wide and has visible longitudinal muscle bands. <i>Corella willmeriana</i> is very similar to this species but its' color is more beige than white and its atrial siphon is not expanded into a brood chamber (bottom photo).
<b>MORE FACTS</b>	This tunicate is more than 99 percent water, yet it is preyed upon by several



©G. Lambert

©Chela Zabin

brood chamber



©Melissa Frey

## Tunicate (solitary) *- Corella willmeriana*

DESCRIPTION	Solitary, sessile tunicate. Tunic transparent or translucent. Incurrent and excurrent siphons directed upwards, away from substratum. Oral & atrial apertures terminal; gut on right side of body (instead of left like most other solitary ascidians).
RANGE	Pacific Ocean from Alaska to Southern California. Often found in harbors and
	fouling communities. It is a primary colonizer, as the tadpoles have demonstrated
	preference to settle on clean, unfouled surfaces.
SIZE	1-5 cm tall. Taller than wide.
STATUS	Native
COLOR	Clear, with a faint pink or peach colored tinge. Glass-like. Tunic with small
	wrinkles. May have small white spots.
HABITAT	In Alaska found on settling plates hung 1m below water surface in harbors. Also,
	down to low intertidal and subtidally on hard surfaces.
<b>TIDAL HEIGHT</b>	Subtidal to 75 m
SALINITY	15.2 to 33.3 ppt. (Homer & Seldovia harbor range)
TEMPERATURE	neg 2.3 to 14.9° C (Homer & Seldovia harbor range)
SIMILAR SPECIES	Corella inflata; more white in color, has short intestine about half the body length,
	and a large expanded atrial brood pouch usually containing a clump of developing
	embryos.





©KBRR-C.Bursch

©KBRR-C.Bursch

## Tunicate (solitary) *- Dendrodoa pulchella*

DESCRIPTION	Solitary tunicate but grows together in clumps. Tunicate globular, tough and wrinkled. Siphons can be pale red or pink in contrast to the rest of the tunicate.
RANGE	Circumpolar Arctic species, in the Pacific from Kamchatka to the Bering Strait. In Alaska, found in Nunivak Island and Kachemak Bay
SIZE	To 2.5 cm in diameter.
STATUS	Native
COLOR	Grey, orange to pinkish.
HABITAT	Muddy sand. In Kachemak Bay seen washed up on beach after storms and on lines in harbors.
<b>TIDAL HEIGHT</b>	Subtidal to 100m.
SALINITY	25.4 to 33.3 ppt. (Homer & Seldovia Harbor deep sonde range)
TEMPERATURE	-0.4 to 12.4 °C (Homer & Seldovia Harbor deep sonde range)
SIMILAR SPECIES	Distinguished from other species of the genus by the numerous oral tentacles (only visible in water) and the3 branched gonad (requires dissection).







©ADF&G - KBRR

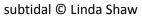
Photos from Kachemak Bay, AK

## Tunicate (colonial) *Didemnum vexillum*

DESCRIPTION	Extremely variable in form, the colony can be sheet like, leathery, lobed, or hang in droopy, pendulous extensions. The tunic contains distinctive spike or star shaped spicules that are visible only under a microscope.
RANGE	Considered a native of Asia, the specie has been introduced all over the world. First described on the west coast in 1993 in San Francisco, it is now present from CA to British Columbia, and most recently in Sitka, Alaska.
SIZE	Can form extensive matts, meters across.
STATUS	Invasive, see the complete record at http://invasions.si.edu/nemesis/
COLOR	variable, pale tan to orange.
HABITAT	colonizes most hard surfaces, both natural and man-made, but common at aquaculture facilities. Will grow over most species and can smother organisms, forming vast sheets.
<b>TIDAL HEIGHT</b>	low intertidal to about 81 m
SALINITY	18-40 ppt, but survives best between 26-30 ppt
TEMPERATURE	-2 - 24°C, needs temperatures > 9°C to reproduce
SIMILAR SPECIES	Native <i>Didemnum</i> and <i>Trididemnum</i> species can be hard to distinguish from <i>D. vexillum</i> without dissection. The brooded larvae of <i>D. vexillum</i> have 6 pairs of lateral ampullae, a characteristic unique to this Didemnid only. The native species

do not form the extensive matts, nor the drip-like dangles that often occur in *D. vexillum* (photo bottom right).







intertidal ©Heather Meuret Woody



©Ian Davidson Pictures all from Whiting harbor, Sitka, Alaska



"dangle" ©Marnie Chapman

## Tunicate (colonial) *- Distaplia alaskensis*

DESCRIPTION	Colonies consist of several cone-shaped lobes generally narrowing from the top to the base with a small area of attachment. The lobes are elongated and flat-topped. Lateral offshoots can sometimes cover settling plate surface without many lobes attached.
RANGE	This species was undescribed until 2001 and was only found on manmade structures in Homer Harbor and Cordova Marina.
SIZE	Colonies up to 5 cm in length always subdivided into numerous lobes < 3 cm in diameter.
STATUS	Unknown origin
COLOR	Orange, peach or yellow to tan. Translucent, shiny tunic.
HABITAT	Preferred habitat is sheltered surfaces, rocks and crevices. In shallow water, but never exposed at low tide. Situated away from very much light. Found on harbor pilings, ropes and settling plates. Overgrows molgulas, mussels and has been seen on decorator crabs.
<b>TIDAL HEIGHT</b>	Shallow sub tidal.
SALINITY	15.2 to 33.3 ppt. (Homer & Seldovia Harbor range)
TEMPERATURE	-2.3 to 14.9 °C (Homer and Seldovia Harbor range)
SIMILAR SPECIES	Distaplia occidentalis is often purple or pinkish and is much shorter and mushroom-like in growth form. The latter species is also often larger, ranging to many centimeters and feels firmer to the touch.









All photos ©ADF&G - KBRR

## Tunicate (colonial) *- Distaplia occidentalis*

DESCRIPTION	This colonial tunicate, commonly called the mushroom ascidian, is globular (sometimes flat) with a short, narrow attachment stalk. The mushroom-like globe can be pale orange, yellow, pink, dark purplish-red, or brown. Each zooid has its own incurrent siphon and pharynx, but share a slightly raised common excurrent siphon and atrial cavity.
RANGE	Alaska to Southern California. In Alaska it has been seen in Prince William Sound, Kodiak Island and in the Sitka area.
SIZE	Most colonies are less than 2 cm in diameter, though they can be as large as 10 cm.
STATUS	Native
COLOR	Variable, pale orange, yellow, pink, dark purplish-red, or brown
HABITAT	rocky shore, and man-made structures.
<b>TIDAL HEIGHT</b>	Intertidal to 50 m.
SALINITY	High salinity species
TEMPERATURE	Cold water species
SIMILAR SPECIES	Distaplia alaskensis can be distinguished from this species by its more columnar lobes and often paler color.



©Paul Norwood



©Heather Meuret Woody

## Tunicate (solitary) *- Halocynthia aurantium*

DESCRIPTION	A large, solitary tunicate with a barrel shaped body that is directly attached to the substrate. Two uneven large siphons on top. Tunic can be smooth or slightly wrinkled. Often found in groups.
RANGE	Occurs from the Arctic, throughout the Bering Sea, and south to Puget Sound. Common north of the Alaska Peninsula. the SE Bering, NE Bering, and SE Chukchi Seas.
SIZE	<18 cm
STATUS	Native
COLOR	Bright orange-red, often unfouled and may appear shiny. Looks like a peach.
HABITAT	Attaches to rocks. Often seen washed up on beach or comes up on hooks when fishing for bottom fish.
TIDAL HEIGHT	0 to 100 m deep. Most common in depths of 40-100 m in the SE Bering, NE Bering, and SE Chukchi Seas.
SALINITY	28.0-33.3 ppt Seldovia, AK station
TEMPERATURE	0-12.4 °C Seldovia, AK station
SIMILAR SPECIES	<i>Cnemidocarpa finlandiensis</i> is similar in color and has the same smooth tunic, and can look the same out of water, but it is much more broad and squat. There is another species in the same genus in Alaska, <i>H. hispida</i> (previously <i>hilgendorfi</i> or <i>igabajo</i> ), but the latter is tan and covered with spines.
OTHER FACTS	Another tunicate in this family is cultivated for human consumption in Japan and Korea. The tunic is removed before it is eaten. Along Alaskan coasts they are prey to predatory snails, nudibranchs, sharks and skates, crab, sea stars and bottom fish.





©D. Hondolero

©Katrin Iken

#### Tunicate (solitary) *- Halocynthia igaboja*

DESCRIPTION	Common name: Sea hedgehog. Body unstalked, stout. Distinctive flexible bristles. Bristles sometimes completely covered in silt making the animal hard to detect.
RANGE	Japan, Aleutian Islands, and Alaska south to Southern California.
SIZE	5 cm across to 10 cm tall
STATUS	Native
COLOR	Dark brown tunic under bristles: siphons red or orange.
HABITAT	Rocky or gravel areas. Usually near current.
<b>TIDAL HEIGHT</b>	Intertidal to 175m.
SALINITY	15.2 to 33.2 ppt. (Homer & Seldovia Harbor range)
TEMPERATURE	neg 2.3 to 14.9° C (Homer & Seldovia Harbor range)
SIMILAR SPECIES	This may be one species or a group of cryptic species under several names including <i>Halocynthia hispida</i> , <i>H hilgendorfi, H. hilgendorfi hilgendorfi, H hilgendorfi igajoba</i> and <i>H. igaboja</i> , depending on the publication. If they are all the same species, the spines make it very distinctive, though <i>Pyura haustor</i> , which is warty and often has many things growing on it, can look similar at first glance.

glance.



©K. Iken, Kachemak Bay, AK



©E. McKittrick-Ground Truth Trekking



©E. McKittrick-Ground Truth Trekking

## **NATIVE DECAPODA**

#### Dungeness crab - Metacarcinus magister

DESCRIPTION	This crab has white-tipped pinchers on the claws, and the top edges and upper pincers are sawtoothed with dozens of teeth along each edge. The last three joints of the last pair of walking legs have a comb-like fringe of hair on the lower edge. Also the tip of the last segment of the tail flap is rounded as compared to the pointed last segment of many other crabs.
RANGE	Alaska's Aleutian Islands south to Pt Conception in California
SIZE	Carapace width to 25 cm (9 inches), but typically less than 20 cm
STATUS	Native; see the full record at http://www.dfg.ca.gov/marine/dungeness_crab.asp
COLOR	Light reddish brown on the back, with a purplish wash anteriorly in some
	specimens. Underside whitish to light orange.
HABITAT	Rock, sand and eelgrass
TIDAL HEIGHT	Subtidal to offshore
SALINITY	Normal range 10–32ppt; 15ppt optimum for hatching
TEMPERATURE	Normally found from 3–19°C
SIMILAR SPECIES	Unlike the green crab, it has 10 spines on either side of the eye sockets and grows much larger. It can be distinguished from <i>Metacarcinus gracilis</i> which also has white claws, by the carapace being widest at the 10th tooth vs the 9th in <i>M. gracilis</i> . Unlike the red rock crab it has a tooth on the dorsal margin of its white



©Aaron Baldwin



© bioweb.uwlax.edu red rock crab - note black tipped claws

#### *Tunicate (colonial) - Metandrocarpa taylori*

DESCRIPTION	A colonial species with small globular bright orange or red zoolds. Siphons are short and anterior. Colonies may be up to 20cm in size, zoolds are usually densly packed. This tunicate is considered "social" because the individual zoolds are connected by stolons (runners) but are not embedded in a common sheet of tunic. Asexual reproduction occurs by "budding "-from the solons; sexual reproduction also occurs.
RANGE	NE Pacific from Alaska to California
SIZE	Individual zooids up to 6mm across and 5 mm tall
STATUS	Native
COLOR	Most commonly bright orange or red. Yellow or green morphs also occur.
HABITAT	Rocky. Seen on high current, high energy beaches in Kachemak Bay, Alaska.
<b>TIDAL HEIGHT</b>	Intertidal to about 20 m subtidal
SALINITY	15.2 to 33.3 ppt. (Homer & Seldovia harbor range)
TEMPERATURE	neg 2.3 to 14.9° C (Homer & Seldovia harbor range)
SIMILAR SPECIES	Metandrocarpa dura has similar small red zooids all embedded in a common tunic. Cnemidocarpa finmarkiensis is a solitary, bright red species that is much

larger, with siphons further apart.



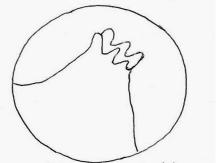
©E. McKettrick-Ground Truth Trekking

## Tunicate (solitary) *- Molgula citrina*

DESCRIPTION	This small, round to oval tunicate has 6 lobes on the oral (incurrent) siphon and a flattened, u-shaped gut oriented horizontally. The siphons are sometimes ringed with spines. The tunic can be bare, to hairy or sediment covered. Larvae with a tail and brooded.
RANGE	Current distribution is the Atlantic Arctic, Oregon (oyster aquaculture), Seldovia,
	Alaska, and San Diego Bay, California, however there are other Pacific records
	from early Museum collections that are yet to be confirmed; Circumpolar species.
SIZE	Body length usually 6-8 mm but can reach 2.3 cm
STATUS	Unknown: introduced or a range extension
COLOR	Clear to dull greenish or olive green
HABITAT	Attaches to firm substrates such as rocks
<b>TIDAL HEIGHT</b>	Low intertidal and sub tidal to offshore
SALINITY	27.9 - 32.4 ppt (Seldovia Harbor range)
TEMPERATURE	1.7-11.6 °C (Seldovia Harbor range)
SIMILAR SPECIES	Unlike Ascidia which is attached on its side, it is attached at its base. <i>Molgula citrina</i> is smaller than other Molgulids, has the flattened, u shaped gut (less flattened in <i>M. manhattensis</i> ), has 7 branchial folds (requires dissection), broods its larvae and has distinctively long, slender oviducts (marked with the arrow in

first photo, requires dissection).

©Gretchen Lambert



6 lobes on oral siphon



© Gretchen Lambert

Plate	Watch	Monitoring	Program
-------	-------	------------	---------


#### Tunicate (solitary) - *Molgula manhattensis*

DESCRIPTION	grape-like tunicate, sometimes laterally flattened, with 6 lobes on the oral (incurrent) siphon, thick tunic, often with some papillae (hair-like projections). Larvae with a tail
RANGE	Mexico to British Columbia; First recorded on the west coast in Tamales Bay, CA in 1949, it's introduced around the world. Native to the Atlantic coast of North America
SIZE	Body length to 1-5 cm.
STATUS	Invasive
COLOR	Clear, grey with a 'u' shaped intestine sometimes visible through the body wall, oriented vertically, body often sediment covered.
HABITAT	Attaches to firm substrates, such as rocks, boulder, shell and cobble as well as man-made structures. Can be found on sands as well. Tolerates pollution.
<b>TIDAL HEIGHT</b>	Low intertidal, but generally subtidal to 90 meters depth.
SALINITY	5-40 ppt: estuarine to marine
TEMPERATURE	tolerates a broad temperature range
SIMILAR SPECIES	Unlike Ascidia which is attached on its side, it is attached at its base. To identify <i>M. manhattensis</i> from other Molgulids can be difficult: look for the u shaped gut (see pictures), tadpole larvae (unlike <i>M. citrina</i> ) and 6 branchial folds (requires dissection) as opposed to the 7 found in <i>M. retortiformis</i> , <i>M. pacifica</i> and <i>M. citrina</i> . Siphons are long and similar in length (unlike <i>M. retortiformis</i> and <i>M. pacifica</i> ). Larvae are not brooded.



©Andrew Cohen





© CA Academy of Science Plate Watch Monitoring Program

## Tunicate (solitary) *- Molgula pacifica*

DESCRIPTION	small, grape-like tunicate with one siphon (atrial) extending upwards about twice as high as the the other, often covered with debris. Siphons appear orange.
RANGE	Alaska and Washington
SIZE	Body length to 2.5cm
STATUS	Native
COLOR	Clear, with 's' shaped intestine visible through the body wall, though body often covered with foreign materials, including algae. Siphons are pink to orange
HABITAT	Attaches to firm substrates, rocks intertidally. In harbor; floats, ropes. One of the most common species in Arctic waters.
<b>TIDAL HEIGHT</b>	Low intertidal and sub tidal to offshore
SALINITY	
TEMPERATURE	
SIMILAR SPECIES	Unlike Ascidia which is attached on its side, Molgulas are attached at the base. All Molgulids have 6 lobes on the oral siphons and 4 lobes on the atrial siphon, whereas Ascidia spp have the same number of lobes on both siphons. Differs from other <i>Molgula</i> species in the orange siphons, one twice as long as the other, and the often accessive amount of debris attached to the body. It is a free spawner, it does not brood, and the embryos develop directly so there is no tadpole larvae.



©Billie Swalla, University of Washington

#### Tunicate (solitary) - Molgula retortiformis

DESCRIPTION	This grape-like tunicate is one of the largest Arctic ascidians. It is oval with a thick, firm tunic that is clear, but often covered in debris. When cleaned, the tunic appears rough or wrinkled. The two siphons are unequal with the atrial siphon being the longest, usually equal in length to the diameter of the body. The oral siphon is 1/4 as long as the atrial and has 4 lobes.
RANGE	Alaska and Washington, circumpolar species
SIZE	Body length to 10 cm
STATUS	Native
COLOR	Clear tunic, with an s shaped intestine visible through the body wall, oriented horizontally. Overall, the body appears light olive or grayish green.
HABITAT	Attaches to firm substrates, rocks and man-made structures.
<b>TIDAL HEIGHT</b>	Low intertidal and sub tidal to offshore to 80 m
SALINITY	15.2 to 33.3 ppt. (Homer & Seldovia Harbor range)
TEMPERATURE	neg 2.3 to 14.9 °C (Homer and Seldovia Harbor range)
SIMILAR SPECIES	Unlike Ascidia which is attached on its side, it is attached at its base. It differs from other <i>Molgula</i> species mainly in the much larger size, and in having the flattened, horizontally oriented gut. Though it has 6 lobes on the oral siphon and 4

This species doesn't brood and has direct development. TATATAT TO A PARTY AND PARTY CONTRACTOR OF THE PARTY OF 10m 2 3 4

©Paul Norwood Sitka , AK



©SERC, Note 4 lobes on atrial siphon

lobes on the atrial as in all Molgulids, one siphon is very long (Photo upper right).



©C.Bursch-KBRR



©C. Bursch-KBRR

## Tunicate (solitary) - Pyura haustor

DESCRIPTION	Solitary tunicate roughly globular. Brown or reddish tunic tough, thick and wrinkled. Siphons half total height of body with red siphon tips. Broad attachment, no stalk. No spines on the tunic.
RANGE	Alaska to California
SIZE	Up to 5 cm tall and 3.5 cm wide
STATUS	Native
COLOR	Brown to reddish. Can be covered with encrusting organisms. Siphons bright red but can be retracted making the tunicate much harder to see.
HABITAT	Rocky habitats and cryptic crevices. Among kelp holdfasts.
<b>TIDAL HEIGHT</b>	Low intertidal to 200 m.
SALINITY	15.2 to 33.3 ppt. (Homer & Seldovia harbor range)
TEMPERATURE	neg 2.3 to 14.°9 C (Homer & Seldovia harbor range)
SIMILAR SPECIES	Nothing similar in Alaska.



©E.Mckettrick-Ground Truth Trekking

### Tunicate (colonial) - Ritterella pulchra

DESCRIPTION	Clean transparent tunic with large bright yellow-orange zooids visible in lobes. Lobes are flatter at top, narrow in the middle and expand again at base and are 2-4 cm long. At the base of each zooid the moderately long post abdomen is an opaque light yellow-white oval. Sometimes many of these lobes grow together in a group and sometime just one short lobe.
RANGE	Alaska to southern California
SIZE	Colony up to 10 cm across. Individual lobes about 3 times longer than wide.
STATUS	Indigenous (or Native)
COLOR	Reddish-orange zooids with base yellow. Tunic is quite transparent.
HABITAT	Rocky cliffs or overhangs where shaded. May be washed up on beach after storm.
<b>TIDAL HEIGHT</b>	Extreme low intertidal down to shallow subtidal.
SALINITY	15.2 to 33.3 ppt. (Homer & Seldovia harbor range)
TEMPERATURE	neg 2.3 to 14.9° C (Homer & Seldovia harbor range)
SIMILAR SPECIES	<i>Ritterella rubra</i> forms deep or bright ruby red colonies of stalked, rounded lobes. <i>Synoicum parfustis</i> forms stalked, sand covered colonies with orange tunics and

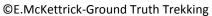
Synoicum parfustis forms stalked, sand covered colonies with orange tunics and zooids and is more likely to be found in locations with moderate to strong wave action.



©KBRR-C.Bursch

©KBRR-C.Bursch







©E.McKettrick-Ground Truth Trekking

# **INVASIVE BRYOZOANS**

#### Bryozoa (encrusting) - Schizoporella japonica

-	
DESCRIPTION	This encrusting bryozoan is sheet-like and the zooids are pale to bright orange, with ridged and porous ovicells.
RANGE	From San Diego, California to Alaska. Common all along the west coast.
	Originally from Japan, It was recorded in British Columbia as early as 1970.
SIZE	Zooids basically rectangular, more rounded distally, zooids alternating and
	regularly spaced.
STATUS	Invasive
COLOR	pale to bright orange.
HABITAT	Often found on panels, but also common on natural substrates.

<b>TIDAL HEIGHT</b>	lower intertidal to subtidal
SALINITY	
TEMPERATURE	
SIMILAR SPECIES	Watersipora subtorquata (first photo) is also orange and looks similar at first glance, but the black opercula or black outline around each zooid distinguishes it

from Schizoporella.



© Melissa Frey W. subtorquata



©Linda McCann Schizoporella japonica

# Tunicate (Solitary) *- Styela clava*

DESCRIPTION	This solitary tunicate has a leathery, bumpy and creased tunic. Its body is cylindrical or club-shaped narrowing to a stalk that is anchored to the substrate by a disk shaped holdfast. The wrinkled stalk is often 20-50% of the total body length.
RANGE	It is native to China, Japan and Korea and introduced to both coasts of North
	America and to Europe, Australia and New Zealand. It was first reported on the
	west coast in 1933 in Newport, Oregon and can now be found from British
	Columbia to Southern California.
SIZE	Body usually 8-12 cm. long, but up to 20 cm. Stalk about 1/3 total length
STATUS	Invasive; see the complete record at
	http://invasions.si.edu/nemesis/browseDB/SpeciesSummary.jsp?TSN=159337
COLOR	Colors can range from yellowish to reddish to brownish. Sometimes they are
	yellow white stripes on the siphons. The juveniles often pale orange.
HABITAT	Found in protected harbors and marinas growing on docks, boat hulls, buoys,
	ropes, pilings, but it also grows on natural substrates such as rocksand shell.
<b>TIDAL HEIGHT</b>	Low intertidal to shallow subtidal
SALINITY	18-35 ppt. Found in marine and estuarine habitats.
TEMPERATURE	11-27°C , found to -2 °C but need at least 15 °C to reproduce
SIMILAR SPECIES	Styela truncata (pictured below top left) and Styela gibbsii (native, bottom left
	photo) may have stripes on the siphons, but they are not stalked. The most similar
	species, Styela montereyensis is longer (up to 30 cm), with a longer stalk relative
	to the body size, distinctive stripes the entire length of the body, the oral siphon
	opens laterally rather than upward, and the tunic is smooth rather than wrinkled.

The latter grows in high energy areas



*Styela truncata* ©Stachowitz lab UCDavis

Styela clava © Janna Nichols



Styela gibbsii ©Janna Nichols

Styela clava ©M. Frey

### Tunicate (solitary) - Styela yakutatensis

DESCRIPTION	Solitary tunicate, cylindrical body tapering rather abruptly to a stalk that is usually shorter than the body. Yellow-brown with prominent longitudinal wrinkles. Red siphons, one straight, one curved in a semicircle at the anterior end. Internally there are 2 elongate gonads per side. This species broods its embyos; during the breeding season (summer) there is usually a large group of developing embyos including hatched tadpoles i the atrial chambber.
RANGE	Katchemak Bay, Alaska to Vancouver Island, Canada.
SIZE	Up to 7 cm
STATUS	Native
COLOR	Reddish near siphons, body yellow-orangish, stalk darker to brown.
HABITAT	Hangs from rocks by a distinct stalk in rocky habitats on exposed shores
<b>TIDAL HEIGHT</b>	Low intertidal to 30 m
SALINITY	15.2 to 33.3 ppt. (Homer & Seldovia harbor range)
TEMPERATURE	neg 2.3 to 14.9° C (Homer & Seldovia harbor range)
SIMILAR SPECIES	<i>Styela montereyensis</i> has a slender stalk as long or longer than the body, 2 elongate slender gonnads/side, and does not brood its embryos. (However, <i>S. yakutatensis</i> can also have stalk as long as body, see left photo). <i>Styela clava</i>

and is not a brooder. It is an introduced species that could come to Alaska, (It is currently found as far north as BC, Canada).

has warty tubercles at upper part of body, internally 5-7 elongated gonads/side,



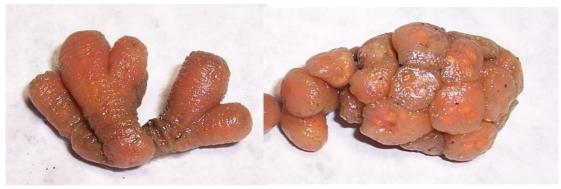
©C.Bursch-KBRR



©E.Mckettrick-Ground Truth Trekking

## Tunicate (colonial) *- Synoicum irregulare*

DESCRIPTION	This colonial tunicate is sometimes called "Gnomes toes" due to its tough and wrinkly texture. The colonies can be large or small, maybe only a few pieces.
RANGE	Range not well known. Originally collected from the Pribilof Islands, Ritter, W. E. 1899. Commonly seen on the beaches of Kachemak Bay.
SIZE	Usually <10 cm in colony diameter.
STATUS	Native
COLOR	Bright orange or pinkish when fresh.
HABITAT	Unknown, often seen when washed up on beaches.
<b>TIDAL HEIGHT</b>	Subtidal to 115 m Depth.
SALINITY	25.4 to 33.3 ppt. (Homer & Seldovia Harbor deep sonde range)
TEMPERATURE	-0.4 to 12.4 °C (Homer & Seldovia Harbor deep sonde range)
SIMILAR SPECIES	Many species of the family Polyclinidae, such as <i>Aplidium</i> and <i>Synoicum</i> look similar. They often require microscope work to tell them apart. Species of these groups are sometimes mistaken for a sponge.



©ADF&G - KBRR

### Tunicate (colonial) - Synoicum sp. aff. jordani or kincaidi

DESCRIPTION	Colonies are thick, massive, with a rounded shape. Tunic is smooth and mostly transparent. Attachment area is narrower than the width of the colony. Difficult to tell it's a tunicate out of water (photo upper right and lower left). Individual zooids long and slender, up to 20-25 mm. Commonly called Sea Pork.
RANGE	Found in Bering Sea and Japan. In Alaska found from the Aleutians to Kachemak Bay. Also found in Washington state.
SIZE	Colonies 10 cm in diameter or greater
STATUS	Native
COLOR	Variable, white, pink, orange, peach or brown.
HABITAT	Wave washed rocks, open coast. Rocky overhangs and vertical walls. May be washed up on beaches after storms.
<b>TIDAL HEIGHT</b>	Lower intertidal, subtidal to 366 m.
SALINITY	15.2 to 33.3 ppt. (Homer & Seldovia harbor range)
TEMPERATURE	neg 2.3 to 14.9° C (Homer & Seldovia harbor range)
SIMILAR SPECIES	Often mistaken for a sponge. Members of this Genus and several other compound tunicates are very difficult to tell apart and without a microscope. Photo in upper left has been sliced in half.



©C. Bursch KBRR-All photos from Kachemak Bay, Alaska

#### Macroalgae (Brown) - Undaria pinnitifida

DESCRIPTION	brown kelp with long blades, a midrib and 'ruffled' reproductive structure or sporophyll at base, attaches by a root-like holdfast. No swim bladders and stipe (stem) is short relative to the rest of the plant.
RANGE	Islas de Todos, Mexico (Baja) to San Francisco Bay, Ca. Native to Japan, first record on the west coast from Long Beach and Los Angeles, California, 2000.
SIZE	Body from 1-3 m long, but typically up to 1.5 m
STATUS	Invasive, see complete record at http://undaria.nisbase.org
COLOR	appears yellow green to dark brown colored when you remove from the water
HABITAT	Often found growing on hard surfaces, both natural and man-made structures such as docks and boat hulls. Can form dense kelp forests in sheltered areas.
<b>TIDAL HEIGHT</b>	low intertidal to 25 m, but most common at 1-3 m
SALINITY	20-38 ppt, but grows best above 27ppt
TEMPERATURE	0-27C, but grows best below 12C
SIMILAR SPECIES	Can be confused with other kelps such as <i>Alaria fistulosa</i> (see picture), <i>Egregia menziesii</i> (has swim bladders and small paddle like blades unlike <i>Undaria</i> ) and several native <i>Laminarias</i> , but the midrid and distinctive ruffled sporophyte



© Chela Zabin sporophyte



mature Undaria with sporophyte



©Chela Zabin juvenile Undaria pinnitifida

©Chela Zabin Alaria fistulosa

## **INVASIVE BRYOZOANS**

#### Bryozoa (encrusting) - Watersipora subtorquata

-	• • •
DESCRIPTION	This encrusting bryozoan is sheet-like to erect and the zooids are bright orange outlined in black with black opercula clearly visible to the naked eye.
RANGE	From Baja California to Coos Bay, Oregon. First record on the west coast in Cabo
	San Lucas, Mexico in 1937 based on collecting in 1888. Considered an Atlantic and Carribean species, it is now invasive worldwide.
SIZE	Zooids with slight mid expansion, but basically rectangular, alternating and
JILL	regularly spaced. Can form large, upright, chip-like growths that form colonies up
	to 25 cm tall
STATUS	Invasive
COLOR	bright orange with black opercula, zooids outlined in black.
HABITAT	Often found on docks and man made structures including aquaculture
	infrastructure. Its resistence to copper based paints allows it to colonize boat hulls
	and provide substrate for other invading species.
<b>TIDAL HEIGHT</b>	lower intertidal to subtidal
SALINITY	20-50 ppt
TEMPERATURE	12 - 28 C
SIMILAR SPECIES	Schizoporella japonica, another invasives species in Alaska, and Tegella
	aquilirostris (native) are also orange and look very similar at first glance, but
	neither of these speces has the black opercula or black outline around each zooid.
	There are 2 other Watersipora speces that may be confused with it, Watersipora

arcuata (opercula has a distinctive arch proximally) and Watersipora edmonsoni



(has a much narrower, longer opercular sinus).

© Melissa Frey

©SERC



©Melissa Frey

©Linda McCann Tegella aquilirostris


# **INVASIVE BRYOZOANS**

### Bryozoa (branching) - Amathia verticillata (Zoobotryon)

-	•
DESCRIPTION	upright bryozoan, with limp, cellophane noodle like branches
RANGE	First described from the Gulf of Naples, Italy in 1822. In the southeastern US
	and on the west coast from San Diego to San Francisco Bay, California.
	Possibly native to the Caribbean, it is now invasive worldwide.
SIZE	Zooids in single rows on long, wide, branches; grows up to 1 meter length
STATUS	Invasive
COLOR	clear to opaque
HABITAT	A warm water species, it is often found on docks and man made structures, but
	also grows on hard natural substrate such as mangroves
<b>TIDAL HEIGHT</b>	subtidal
SALINITY	15-35 ppt, optimum between 20-30°C
TEMPERATURE	10 - 35°C with large colonies forming over 22°C
SIMILAR SPECIES	Recently revised to be a member of the genus Amathia, the species can be distinguished from others in this genus by it's longer, wider, spaghetti-like branches that can reach up to a meter in length and the linear arrangement of the zooids.



© Linda McCann





© Linda McCann

#### **References used for this tunicate guide:**

Papers

Grosholz ED, Ruiz GM. 1995. Spread and potential impact of the recently introduced European green crab, *Carcinus maenas*, in central California. Mar Biol. 122:239–247

Lambert, G. 2003. New records of ascidians from the NE Pacific: a new species of *Trididemnum*, range extension and redescription of *Aplidiopsis pannosum* (Ritter, 1899) including its larga and several non-indigenous species. Zoosystema. 25(4): 665-679.

Lambert, G. 2009. Adventures of a sea squirt sleuth: unraveling the identity of Didemnum vexillum, a global ascidian invader. Aquatic Invasions 4: 5-28.

Lambert, C.C. and Lambert G. 2003. Persistence and Differential Distribution of non indigenous ascidians in harbors of the southern California Bight. Marine Ecology Progress Series. 259: 145-161.

http://www.int-res.com/articles/meps2003/259/m259p145.pdf

Lambert, C. C., & Lambert G. 1998. Non-indigenous ascidians in southern California harbors and marinas. Marine Biology. 130: 675-688.

Lambert, G. Shenkar, N. and Swalla, B.J. 2010. First Pacific record of the north Atlantic ascidian *Molgula citrina* – bioinvasion or circumpolar distribution? Aquatic Invasions 5(4): 369-378.

http://www.aquaticinvasions.net/2010/AI\_2010\_5\_4\_Lambert\_etal.pdf

Lambert, G. and Sanamyan, K. 2001. *Distaplia alaskensis* sp. nov. (Ascidiacea, Aplousobranchia) and other new ascidian records from south-central Alaska, with a redescription of *Ascidia Columbiana* (Huntsman, 1912). Can. J. Zool. 79: 1766-1781.

Therriault, TW and Herborg, LM. 2008. Predicting the potential distribution of the vase tunicate *Ciona intestinalis* in Canadian waters: informing a risk assessment. ICES Journal of Marine Science, 65:788-794.

Sanamyan, K. 2000. Ascidians from the North-Western Pacific Region. 7. Styelidae. Ophelia 53 (2): 67-78.

Sanamyan, K. 1999. Ascidians from the North-Western Pacific Region. 6. Didemnidae. Ophelia 51(2): 143-161.

Sanamyan, K. 1998. Ascidians from the North-Western Pacific Region. 4. Polyclinidae and Plactentelidae. Ophelia 48(2): 103-135.

Sanamyan, K. 1996. Ascidians from the North-western Pacific Region. 3. Pyuridae. Ophelia 45(3): 199-209/

Van Name, W.G. 1945. The North and South American Ascidians. Bulletin of the American Museum of Natural History. Vol. 84.

#### Books

<u>The Light and Smith Manual: Intertidal Invertebrates from Central California to Oregon</u>. 2007. Fourth Edition, Completely Revised and Expanded. James T Carlton, editor. Univ. of California Press.

The Beachcombers Guide to Seashore Life in the Pacific Northwest

By: J. Duane Sept. 1999 Harbour Publishing.

Marine Invertebrates of the Pacific Northwest;

By: Eugene N. Kozloff. 1987 University of Washington Press

Marine Life of the Pacific Northwest. 2005.

By: Andy Lamb And Bernard Hanby

Southeast Alaska's Rocky Shores;

By: Rita M. O'Clair and Charles E. O'Clair. 1998 Plant Press

#### **Online resources:**

North American East coast Pictures and locality records for east coast species http://www.rosm.ca/recherche\_espece/fiche\_espece.php?recordID=96

Salem Sound Coastwatch program: <u>http://www.salemsound.org/chimp.htm</u> main page <u>http://www.sms.si.edu/irlspec/Species\_Rpts.htm</u>

<u>http://www.salemsound.org/SSCW\_MIS\_Monitoring\_Guide.pdf</u> A good resource for citizen monitors. <u>http://www.salemsound.org/mis/misid.htm</u>

#### North American West Coast

http://wiki.seaknature.org/Category:Marine\_Invertebrate

Ritter W.E. and R.H. Forsythe. 1917 The Ascidians of the Littoral zone of Southern California. California Univ. California Publ., Zool., 16: 439-512. <u>http://books.google.com/books?</u> id=D4sHAQAAMAAJ&pg=PA439&lpg=PA439&dq=Ritter+and+Forsythe, +1917+Ascidians+of+the+littoral+zone+of+southern+california&source=bl&ots=dCPpXcO65F&sig=IRi bvZl6fGDqrwdvEpeBEf426Kk&hl=en&sa=X&ei=gwmHULiPIdDSigLDvYDYDg&ved=0CCQQ6AEw AQ#v=onepage&q=Ritter%20and%20Forsythe%2C%201917%20Ascidians%20of%20the%20littoral %20zone%20of%20southern%20california&f=false

Link to BC Shellfish Growers Assoc. Aquatic Invasive Species Guide <a href="http://www.bcsga.ca/research-development/invasive-tunicates-monitoring-project/identifying-tunicates">http://www.bcsga.ca/research-development/invasive-tunicates-monitoring-project/identifying-tunicates</a>

Intertidal marine Invertebrates of the South Puget Sound

Http://www.nwmarinelife.com/htmlswimmers/a\_callosa.html

Guide and key to species in Washington state <u>http://www.wallawalla.edu/academics/departments/biology/rosario/inverts/index.html</u>

Marine Invaders of the Northeast pacific

http://marineinvaders.lifedesks.org/image

http://bcbiodiversity.lifedesks.org/

Puget Sound Marine Invasive Species Volunteer Monitoring Program Guide

http://psp.wa.gov/downloads/ANS/MISM\_Online.pdf

San Francisco area invasive species guide <a href="http://www.exoticsguide.org/">http://www.exoticsguide.org/</a>

species in the California Marine sanctuaries <u>http://www.sanctuarysimon.org/species/index.php</u>

Arctic Bryozoa http://www.iopan.gda.pl/ekologia/Atlas\_of\_Arctic\_Bryozoa/index.php

General Tunicates http://depts.washington.edu/ascidian/

Europe http://www.marlin.ac.uk/howtorecord.php

http://ascidians.com/

http://species-identification.org/about.php

http://www.marinespecies.org/aphia.php?p=webservice

http://www.habitas.org.uk/marinelife/index.html

Invertebrates of Italy http://www.faunaitalia.it/checklist/introduction.html

http://bryozone.myspecies.info/category/bryozoa/bryozoa

http://data.gbif.org/welcome.htm