I.S.S.N.: 0212-5919

Thalassas An International Journal of Marine Sciences

Number 28 (2)

July 2012



Universida_dVigo

Servizo de Publicacións

Thalassas greek voice meaning..." of the sea"

Cover photograph: Effect of desalination plants on the marine environment along the Red Sea, Egypt. (Case Study)

THALASSAS is included in the following **DATABASES**:

THE BOWKER INTERNATIONAL SERIALS DATABASE (Ulrich's International Periodicals Directory). USA.

ÍNDICE ESPAÑOL DE CIENCIA Y TECNOLOGÍA (I.C.Y.T.). SPAIN

FAO: FISHERY INFORMATION. DATA AND STATISTICS SERVICE ITALY

MS. MEDIA SERVICE GMBH. GERMANY

CATÁLOGO CSIC, SPAIN

LATINDEX, MÉXICO

SCOPUS

THOMSON REUTERS MASTER JOURNAL LIST

JOURNAL CITATION REPORTS: THOMSON-REUTERS WEB OF KNOWLEDGE

DIALNET

GEOREF

SCIENCE CITATION INDEX EXPANDED

ZOOLOGICAL RECORD

WEB PAGE: http://webs.uvigo.es/thalassas/ Electronic submission of Manuscripts: http://recyt.fecyt.es/index.php/Thal

© Universidade de Vigo, 2012

I.S.S.N.: 0212-5919 **Dep. Leg.:** C379-83 N° 28 (2) - 2012 Edita: Servizo de Publicacións Universidade de Vigo. Campus das Lagoas, Marcosende 36310 Vigo. España.

Impresa: en Vigo. España

Volume 28(2)



EDITORIAL BOARD

Editor-in-Chief

MANUEL J. REIGOSA ROGER Departament of Plant Biology and Soil Science University of Vigo, Spain

Scientific Committee

ALFREDO ARCHE MIRALLES Instituto de Geología Económica. C.S.I.C., Madrid, Spain

ANTONIO CENDRERO UCEDA D.C.I.T.T.Y.M. Facultad de Ciencias. University of Cantabria, Santander, Spain

CARLOS SOUTO Faculty of Marine Sciences University of Vigo, Spain

CÁSTOR GUISANDE Faculty of Marine Sciences University of Vigo, Spain

DANIEL REY Faculty of Marine Sciences University of Vigo, Spain

FEDERICO ISLA Centro de Geología de Costas University of Mar del Plata, Argentina

FEDERICO VILAS MARTÍN Faculty of Marine Sciences University of Vigo, Spain

FRANCISCO RAMIL Faculty of Marine Sciences University of Vigo, Spain

GUILLERMO FRANCÉS Faculty of Marine Sciences University of Vigo, Spain

GABRIEL ROSÓN Faculty of Marine Sciences University of Vigo, Spain JESÚS SOUZA TRONCOSO Faculty of Marine Sciences University of Vigo, Spain

JOHN L. LARGIER Bodega Marine Laboratory Department of EnvironmentalScience and Policy, University of California, Davis

LUÍS GONZÁLEZ Departament of PlantBiology and SoilScience University of Vigo, Spain

LUISA ANDRADE Departament of PlantBiology and SoilScience University of Vigo, Spain

MIGUEL Á. NOMBELA Faculty of Marine Sciences University of Vigo, Spain

M. RUFUS KITTO Marine BiologyDepartment, Faculty of Marine Sciences King AbdulazizUniversity, Jeddah, Saudi Arabia

NORBERT P. PSUTY Center forCoastal and EnvironmentalStudies University of New Jersey, USA

TAKESHI YASUMOTO Department of Chemistry, AgriculturalFaculty, University of Tohoku, Japan

TOMOHIRO KAWAGUCHI Department of EnvironmentalHealthSciences The Norman J. ArnoldSchool of PublicHealth University of South Carolina, USA

INSTRUCTIONS FOR THE AUTHORS

Papers should be submitted using the web-based application. If you want to add some materials (software, extended maps, additional material) please contact thalassas@uvigo.es for instructions. The application is accessed from the Journal web page (http://webs.uvigo.es/thalassas). There you should select "Send an article" and follow the instructions. Alternatively, you can directly access the application in the following address: http://recyt.fecyt.es/index.php/Thal

Thalassas publishes papers related to all fields of marine sciences. Bothregular papers, short notes and review papers are accepted. You can also contact previously with the Editor-in-Chief (Manuel Reigosa, mreigosa@uvigo.es) this is especially encouraged before submitting review papers or letters.

Articles

Thalassas is an international journal that accepts original papers, review papers and short notes about every aspect of marine sciences, especially when a multidisciplinary approach is followed. Language accepted is English. The journal will provide also a summary in Spanish.

Authors are allowed to post their accepted papers in their own Web pages. Thalassas will, in any case, provide free to all the scientificcommunity, a version of the published papers to download from the Thalassas Web page.

Revision of papers will be done using electronic facilities (that is, referees would receive by e-mail the papers under revision and should answerno later than two weeks after receiving the article by e-mail or fax).

Authors can apply for a picture or graphics to be used as a full colour cover image for the paper version. Please state it when you submit your paper.

Full-length papers:

Those are original previously unpublished works about any aspect of marine sciences. The title should be indicative of contents, and no longer than 60characters. The first page should include the names of authors and complete affiliations, including e-mail addresses and Web page addresses if any. They will include an abstract (100 - 300 words), followed by less than 15 keywords (both included in the abstract andadditional). Materials and Methods sections will be followed by Results and Discussion. Those sections can be put together if this fits the content of the Manuscript. Manuscripts should be written in simple sentences, conforming to accepted Scientific Standard English. Texts should be clearconsidering the great scope of the audience (this is not a very specialised journal, covering a broad range of disciplines, although always related to marine or coastal ecosystems).

After those sections, Acknowledgements and References should follow. The style of citation will be as follows:

Journal articles:

Author AA, Author BB (year). Title of article, Complete name of Journal, number: pages

Book articles:

Author AA, Author BB (year). Title of article. In: A Editor, B Editor, eds, Title of Book, Ed, number, Vol number, Publisher, City, pages.

Theses Author AA (year) Title of thesis.University, City.

The citations should be arranged in the text from earliest to most recent year, alphabetised by name within the same year. In the references list,order by author (s) name, after by year.

Finally, figures, tables and captions for figures and tables should be included.

Review papers:

Those papers will be published mainly by invitation. But suggestions are also welcome. If you feel that you can contribute with a review, pleasecontact Editor-in-Chief by e-mail.

Technical papers:

These papers are especially welcome for the electronic version, but if the editors appreciate their interest, they can also be published in the paperversion. The structure of the article should follow the same recommendations as full-length papers.

Letters:

Correspondence prepared for publication in the paper version should not exceed two printed pages. For the electronic version (that will be thepreferred for letters because the speed of publication and the possibility of several responses) no page limit is applied, although the shorter thebest.

Meeting reports and Conference Proceedings:

For meeting reports of Conferences about Marine Sciences, the coordinator of the Congress who wishes an abstract to appear in Thalassas (eitherin electronic or paper versions) should contact Editor-in-Chief (thalassas@uvigo.es). Congress Proceedings could also be published as specialnumbers of the journal.



Cover Photograph: Effect of desalination plants on the marine environment along the Red Sea, Egypt. (Case Study).

INDEX

9-15 Aseer Manilal, Sugathan Sujith, Joseph Selvin, Mamkoottahil Velayudhan Nataraja Panikkar & Shiney George Anticoagulant potential of polysaccharide isolated from the Indian red alga, Asparagopsis taxiformis (Delile) Trevisan.

17-26 Tarek Abdel-Aziz A. Mohammed

Coral reefs quantitatively assessment along the egyptian Red Sea Coast.

27-36 Mohamed Abd El Wahab & Amr Zakria Hamoda

Effect of desalination plants on the marine environment along the Red Sea, Egypt. (Case Study)

37-43 V. Rajasree, S. Satheesh & S.G. Prakash Vincent

Antifouling activity of seaweed associated bacterium.

45-56 **Leandro Fainburg, María Trassens, Julián Bastida, Marcelo Farenga, Federico Isla & Ricardo Bastida** Nearshore benthic communities and bioengineers from the macrotidal San Jorge Gulf: Patagonia, Argentina.

57-63 Craig W. Steele, Patrick R. Pontzer & John Antonelli

Distribution of inland silversides *Menidia beryllina* (COPE) as a function of wave crest velocity at Pelican Island, Chincoteague Inlent, Virginia, USA.





NEARSHORE BENTHIC COMMUNITIES AND BIOENGINEERS FROM THE MACROTIDAL SAN JORGE GULF: PATAGONIA, ARGENTINA

LEANDRO FAINBURG⁽¹⁾, MARÍA TRASSENS^(1,2), JULIÁN BASTIDA⁽¹⁾, MARCELO FARENGA⁽¹⁾, FEDERICO ISLA^(1,2) & RICARDO BASTIDA^(1,2)

> (1) Universidad Nacional de Mar del Plata. Funes 3350 (7600) Mar del Plata, ARGENTINA
> (2) Consejo Nacional de Investigaciones Científicas y Técnicas (CONICET) ARGENTINA e-mail: rbastida@mdp.edu.ar

ABSTRACT

San Jorge Gulf, located in northern Patagonia, is characterized by extensive soft bottoms and large tidal ranges. A marine bottom section of 3 x 2 km, located off Caleta Olivia (Santa Cruz Province, Argentina) was sampled intensively during August 2008, covering a total of 35 oceanographic stations, with depths ranging from 25 to 48 m. Despite the small size of the surveyed area, and the short distance between stations, the study showed important bottom diversity, with patchiness distribution and associated with different biological assemblages. Through the geological and biological samples analysis, and subsequent statistical treatment, four main types of substratum were defined in the area, from those with very fine dominant sedimentary fraction to others with gravel dominance and also rocky platforms. The study area, of high hydrological energy, impacts on sediment dynamics, thus clogging phenomena are observed on rocky bottoms benthic communities. This clogging effect is mitigated in part by the bioengineering action of the polychaete *Eunice fraunfeldi*, whose long leathery tubes allow the settlement of various epibenthic species in areas dominated by soft bottoms, and thus reflecting the importance of bioengineering species creating special substrate for epibenthic communities.

Key words: benthic communities, bioengineers, macrotides, San Jorge gulf, Patagonia.

RESUMEN (Comunidades bentónicas costeras y bioingenieras macromareales del Golfo San Jorge: Patagonia, Argentina)

El Golfo San Jorge, ubicado en el norte de la Patagonia (Argentina), se caracteriza por extensos fondos blandos y amplios rangos mareales. Una porción del fondo marino de 3 x 2 km, ubicado costa afuera de Caleta Olivia (Provincia de Santa Cruz) fue muestreado según 35 estaciones oceanográficas en agosto de 2008, y a profundidades entre 25 y 48 m. A pesar del pequeño tamaño del área analizada, y la escasa distancia entre estaciones, se constató una significativa diversidad de fondos, con distribución según parches y asociados a diferentes conjuntos biológicos. A través de muestras geológicas y biológicas, y su tratamiento estadístico, cuatro tipos de sustratos fueron definidos para el área, desde los dominados por sedimentos muy finos a los compuestos por grava o plataformas rocosas. La alta energía de la zona impacta en la dinámica sedimentaria, y así se reconocieron fenómenos de sofocamiento de las comunidades bentónicas en fondos rocosos. Este efecto es mitigado en parte por la actividad del poliqueto *Eunice fraunfeldi*, cuyos largos tubos coriáceos permiten el asentamiento de varias especies epibentónicas en fondos blandos, y así reflejando la importancia de las especies bioingenieras en la creación de sustratos especiales para comunidades epibentónicas.

Palabras clave: comunidades bentónicas, bioingenieros, macromareas, Golfo San Jorge, Patagonia.

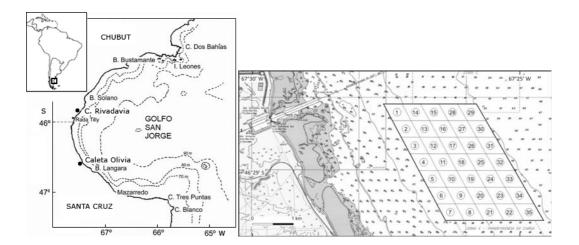


Figure 1: Location map of San Jorge Gulf, with detail of sampling stations at Caleta Olivia (Santa Cruz).

INTRODUCTION

Macroinvertebrates from subtidal environments are conditioned by the bottom composition and the hydrological dynamics. Epifauna dominates in rocky bottoms, while infaunal benthic communities dominate where soft bottoms are stable (Elías 1995; López Gappa & Sueiro, 2007). Sediment transport can favour the food supply of bottom organisms but it can also induce clogging of benthic communities, especially in reduced extension areas where both types of bottoms coexist. Epifaunal subtidal assemblages are less studied than infaunal communities, although the former- in many areas- are continuously subject to instability related to sediment dynamics (Nichols *et al.* 2007).

In regard to hydrological dynamics, bays with low tidal range respond in relation to wave/wind effects. On the other hand, in macrotidal bays the benthic community is subject to intense currents twice a day. Therefore, nearshore fauna has significant changes in its composition in relation to the stress induced by the erosion of the substrate or the episodic sedimentation of mud over the benthos (Moreira *et al.* 2010).

Besides the effects of the bottom type as a limiting factor, epibiosis consortium process is another important factor in the structure of benthic communities. Some species offer a hard biological substrate for other organisms through their exoskeletons, in order to avoid assemblages clogging by soft sediments. Although epibiosis processes have been very well known since long time ago, in the last decades they were associated directly with other more complex ecological mechanisms (Jones *et al.* 1994).

46 ■ Thalassas, 28(2) · July 2012

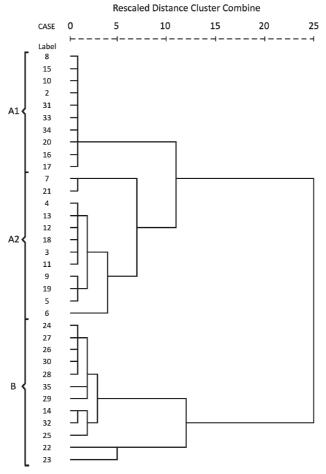
These biological substrates, in many cases, create mesocosmos environments above the benthic layer subject to more stress due to clogging. Some of the organisms may also take advantage of these conditions living above the original bottom, avoiding predator actions or having a better access to water column preys, and also increasing community biodiversity (Margalef 1962, 1974; Rützler 1970; Jones *et al.* 1994; Nybakken & Bertness 2004; Levington 2009).

This process is fundamental in the development of epibenthic communities, and it can be easily observed in all the marine regions of the world. In our days this phenomena is included in the bioengineering concepts (Margalef 1962, 1974; Bastida *et al.* 1977; Bastida & Lichtschein 1978; Jones *et al.* 1994; Sosa 2006).

In the present paper, a reduced bottom area (3 x 2 km), between 25 and 48 m depth, was analyzed in order to study the composition and distribution of benthic macroinvertebrates and their relationships with different substrates and also in terms of determining bioengineering processes (Fig. 1).

SETTING

Argentine continental shelf is dominated by sandy bottoms (Fray & Ewing 1963; Vozza *et al.* 1974; Bastida *et al.* 1981, 1992) that vary in response to tidal energy, distance to coast, bioclastic abundance and bioturbation activity. The initial surveys conducted on the continental shelf of Buenos Aires Province (Olivier *et al.* 1968, Cortelezzi *et al.* 1971) and throughout the continental shelf (Bastida *et al.* 1981, 1992; Fernández *et al.* 2003, 2007a, 2007b, 2008) confirm the clear dominance of



Dendrogram using Average Linkage (Between Groups)

Figure 2: Dendrogram based on the Euclidean distance of the sediments grain size and bottom characteristics of studied stations.

soft bottoms. However, in many of these surveys rocky bottoms were also detected, although of reduced surface and low altitude, thus clogging processes in areas of high energy may be frequent (Brankevich, 1990). Also the interaction between hard and soft bottoms has been recorded photographically in different parts of the continental shelf (Bastida, unpublished) (Fig. 6).

The San Jorge Gulf (Fig.1) is characterized by a significant amount of wave energy dispersed (Pousa *et al.* 1995).Tidal range increases towards the interior of the gulf to a macrotidal semidiurnal regime (Isla *et al.* 2002). Temperature fluctuates within the gulf between 7 and 13°C; salinity is rather stable between 33.2 and 33.6 psu (Roux *et al.* 1995; Fernández *et al.* 2007a, 2008). The gulf is silted by mud, although fine, medium and coarse sand can be sampled from the shallow areas (Fernández *et al.* 2003). Gravel and rocky bottoms dominate towards

the northern and southern capes (Cabo Tres Puntas, Cabo Dos Bahías and Cabo Blanco) and surrounded by areas composed of fine sand (Roux *et al.* 1995). Fine silt dominates towards the southwest area of the gulf.

San Jorge Gulf is important for its biological and commercial activities. It is part of the nursery area of the hake (*Merluccius hubbsi*), the main fish resource from Argentina, and a the fishing ground of the shrimp (*Pleoticus muelleri*) the more valuable fishing species of the country (Roux *et al.* 1995; Boschi 1997; Fernández *et al.* 2003; Fernández *et al.* 2007b,. San Jorge Gulf is also a major reproductive area of the lobster krill (*Munida gregaria*), one of the most important prey for top predators as big fish, birds and marine mammals of Patagonia (Vinuesa & Varisco 2007; Fainburg, 2010) The *Macrocystis pyrifera* kelp forests are also frequent in the gulf and other coastal localities of the Patagonian region.

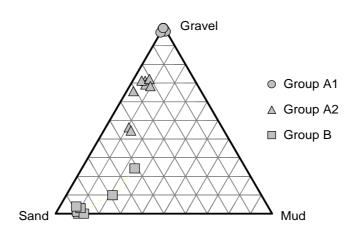
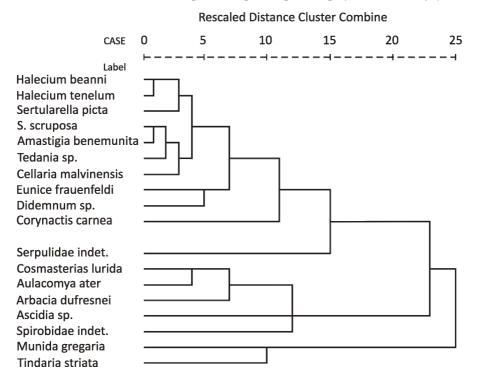


Figure 3: Bottom substrate compositional triangle.

METHODS

Bottom sampling spanned between $46^{\circ} 28' 02''$ S and $46^{\circ} 29'54''$ S, and depths between 25 and 48 m in front of Caleta Olivia harbour (Fig. 1). A total of 35 stations were sampled at distances of 500 m between each other. Quantitative Picard dredges of 60 x 20 cm were used to collect benthic macroinvertebrates and sediment samples.

Sediment samples were sieved in lab between 1 and 0.1 cm mesh. Data obtained from sediment were included in tables indicating percentages of gravel, coarse-very coarse sand, medium sand, fine sand, very fine sand, silt and clay (Table 1). Cluster analyses based on Euclidean distances were performed by the mean of the SPSS 11.5 package.



Dendrogram using Average Linkage (Between Groups)

Figure 4: Dendrogram based on the Pearson correlation coefficient showing the main association between benthic species.

Biological samples were obtained from sieved sediment or fragmented rocks. Benthic organisms were classified to species or genus level and fixed in formalin and kept in alcohol 70%.

Based on the identified benthic species, a faunal inventory of the studied area was achieved (Table 2) and a basic data matrix was used for statistical handling.

In order to analyze the association among the most frequent benthic species, a dendrogram based in Pearson correlation R-mode was performed (Fig. 4) and a Q-mode dendrogram (Fig. 4) was designed to determine the biological affinity between stations.

RESULTS

Marine bottom characteristics.

Despite the small size of the studied area, there was a great diversity in its bottom substrates. Some sectors were dominated by rocky bottoms, others by gravel and sand, others exclusively by sand and finally bottom sectors with less sediment selection, composed by gravel, sands, silt and clay (Table1 and Fig. 8).

Dendrogram related with sea bottom characteristics, based on the Euclidean distance (Fig. 2), indicates two major groupings of stations (A and B). The subgroup A 1 consists of stations with a clear dominance of gravel representing 99% of the sample and directly linked to the platform rocky outcrops. In the subgroup A2 gravel is still the sediment dominant fraction, represented mostly as fragments of the rocky platform, but with values ranging between 45 and 70%; the sediment matrix is also integrated by other smaller grain size fractions.

Group B is characterized by stations with greater grain size variability, including different percentages of sand and mud; while few stations are composed by small size gravels.

The clustering shown in the last dendrogram is also expressed in the triangular graph (Fig. 3). In its upper angle we can observe the gravel dominance stations (A1), below them the medium sedimentary fractions (A2) and in the lower sector of the graph, the sand and pelites dominance in the sedimentary fraction (B).

Benthic community distribution

Benthic assemblages of the studied area are represented by 8 phyla, 35 genus and at least 37 species (Table 2). Stations biodiversity values (S) varies between 20 and 22. The Shannon index of ecological diversity is of 2.49, with H max= log S 3.178 and an evenness of 0.783.

The Pearson correlation dendrogram (Fig. 4) defines a total of three main groups. Group A concentrates all the fauna that colonize *Eunice frauenfeldi* polychaete tubes, a bioengineer species of this assemblage, which enables epizoites settlement of other species of small or medium size (Porifera 11.11%, Anthozoans and Hydrozoans 44.44%, Bryozoans 33.33% and Tunicates 11.11%) (Fig. 5).

Group B is an indicator of hard-bottom assemblage; its diversity is lower than in group A. It is dominated by sessile species such as Spirorbidae and Serpulidae polychaetes and the bivalve *Aulacomya ater*; between mobile species we can also mention the Echinoderms *Arbacia dufresnei* and *Cosmasterias lurida*.

Group C is poorly diversified and dominated by the filtering Pelecypod *Tindaria striata*, a soft bottom indicator species. The crustacean *Munida gregaria* is the subdominant species of the group, and because of its great mobility and food habits, it can be linked with both rocky and soft bottoms benthic assemblages (Group A and Group B, respectively) (Fig. 4).

Annelida and Mollusca are the dominant phyla (Table 2) in the studied area. Most of these species are subject to stress induced by high-energy waves or clogging when mud becomes dominant on the bottom. Some polychaetes species, as *Eunice frauenfeldi*, are able to construct large and resistant tubes as refuge. These tubes constitute a three dimensional protruding substrate where other benthic species find stability and shelter (Fig. 6 and 7).

In order to define the affinity between the various benthic stations, a Q-mode dendrogram was performed, using the Pearson correlation test (Fig. 8). Based on this dendrogram, and despite the small size of the study area, three main clusters were differentiated.

Group A is formed by stations inhabited by soft bottoms organisms. It is mainly characterized by the presence of *Tindaria striata* - *Munida gregaria* and some species of polychaetes poorly represented.

Group B is composed by stations with bioengineering processes promoted by the presence of *Eunice frauenfeldi* and its leathery tubes.

Group C clusters rocky bottom stations, mainly colonized by calcareous polychaete tubes of the Spirorbidae and Serpulidae family, and the Mytilidae mollusk *Aulacomya ater*.

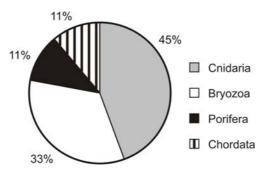


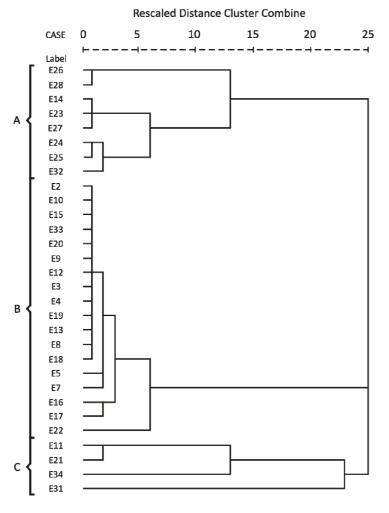
Figure 5: Percentage of faunistic groups that act as epizoites of Eunice frauenfeldi polychaete tubes.



Figure 6: Underwater photograph of benthic assemblages colonizing polychaete tubes.



Figure 7: Detail of the bioengineer polychaete Eunice frauenfeldi; specimen and tube.



Dendrogram using Average Linkage (Between Groups)

Figure 8

Dendrogram based on the Pearson correlation coefficient showing stations clustering, according to the presence of benthic species.

DISCUSSION AND CONCLUSIONS

The scarcity of hard bottoms and the abundance of larvae of epifaunal species make these small rocky bottoms a competitive substrate for the development of epibenthic communities. Same processes take place over hard biological substrates as mollusk shells or polychaete tubes, resulting these mechanisms, in some cases, a good palliative against the clogging effects (Jumars & Nowell 1984; Miller *et al.* 1984). Particularly for the San Jorge Gulf, wind resuspension by strong wind is a factor that can induce clogging most of the year (Ward 1985; Demers *et al.* 1987).

Another aspect to consider is that most of oceanographic surveys of coastal and shelf bottoms of Argentina were planned to cover relatively large areas with low density of stations. This aspect made them impossible to determine the real level of variability of the marine bottom substrates in small areas.

The present study based on a small area, but with a high number of stations, allowed us to observe a high variability of substrates not recorded in previous studies. The bottoms in the area of Caleta Olivia are distributed as irregular patches that occupy small areas, suggesting high energy dynamics (mostly conditioned by large tidal ranges) and seasonal variations in the bottom structure related to storm events. The shallow depth of the study area 25 - 48m is another factor that affects water dynamics (Fig. 9).

Considering the geological aspects, rocky platforms dominate at the bottom of the gulf, with gentle slopes

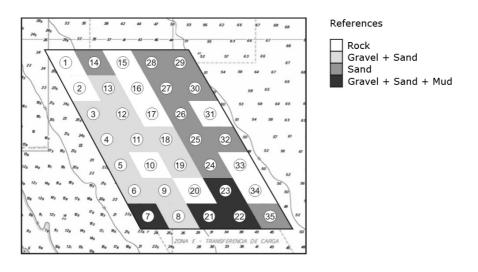


Figure 9: Classification of marine bottom substrates along the studied stations.

without significant irregularities, and with a thin cover of sediment, responsible of the clogging processes. At the area of this study, significant variations of the composition of the marine bottom were distributed into 4 types of substrates (Fig. 9).

From the biological point of view, the effect of clogging in the study area is clearly evidenced by the rocky bottom communities, which show low biodiversity or no colonization because they were covered by a sedimentary mantle until shortly before the time of this sampling. At some stations, through fragments of abiotic sedimentary rocks, it was possible to confirm historical clogging events by imprints and remains of calcareous organisms attached to the substrate (Polychaeta Serpulidae, Spirorbidae, Bryozoans Membraniporidae and Balanidae Cirripeds).

The statistical treatment of biological samples indicate the presence of different benthic assemblages or communities in the study area (Fig. 4) and each of these assemblages (Group A, B and C) is associated in turn with substrates of different features confirming the conditioning exerted by the substrate on the type and abundance of benthic communities (Fig 8).

The rocky bottom benthic assemblage (group B) shows low abundance of organisms and low diversity, as a result of the effect of clogging. In short, it is an impoverished community when compared with another assemblage of the Patagonian coast not affected by clogging phenomena (Olivier *et al.* 1966; Cuevas *et al.* 2006).

The group C has low diversity and is dominated by *Tindari striata*, a good indicator species of sandy sediments, however *Munida gregaria* (subdominant species) is not a good indicator of substrates, because due to their high mobility and plasticity (Perez Barros 2004; Vinuesa & Varisco 2007) can be integrated into other assemblages and hence its links with groups A and B of the corresponding dendrogram (Fig. 8).

The group A assemblage is characterized by the dominance of epizoites species colonizing the leathery tube of the polychaete *Eunice frauenfeldi*, so that assemblage is not directly linked with the sediment but with the biological substrate. *Eunice frauenfeldi* may be present in variable-grained soft bottoms, but the organism must have certain percentage of gravel to allow the initial anchoring of the tube. With the passage of time and the growth of the polychaete, the tube can remain supported directly over the fine sediments surrounding the gravel initially colonized by the bioengineer polychaete.

Today, due to the rise of the concept of bioengineering, the phenomenon of epibiosis consortium has increased in consideration by ecologists as an important mechanism in structuring benthic communities and ecosystems.

The community controlled by bioengineers was not recognized in other macrotidal bays dominated by mud in the Patagonian coast, although bioengineering processes has been detected in certain soft bottom areas of the Argentine Continental Shelf (Olivier *et al.* 1968; Bastida *et al.* 1992).

The study of consortia, as a biological and ecological phenomena, has attracted the attention of naturalists since ancient times. However, the wide range of diverse consortia has not been addressed with similar dedication. Most of the efforts have been devoted to the knowledge

		Sand fraction				
Station	Gravel	coarse and very coarse sand	Medium sand	Fine sand	Very fine sand	Mud
1	99,60%	0,40%	0,00%	0,00%	0,00%	0,00%
2	99,61%	0,39%	0,00%	0,00%	0,00%	0,00%
31	99,64%	0,36%	0,00%	0,00%	0,00%	0,00%
8	99,60%	0,40%	0,00%	0,00%	0,00%	0,00%
15	99,60%	0,40%	0,00%	0,00%	0,00%	0,00%
10	99,59%	0,41%	0,00%	0,00%	0,00%	0,00%
33	99,54%	0,46%	0,00%	0,00%	0,00%	0,00%
34	99,52%	0,48%	0,00%	0,00%	0,00%	0,00%
20	99,47%	0,53%	0,00%	0,00%	0,00%	0,00%
17	99,08%	0,92%	0,00%	0,00%	0,00%	0,00%
3	71,66%	0,63%	0,41%	2,14%	19,37%	5,79%
11	71,11%	0,92%	0,37%	2,09%	19,60%	5,92%
18	70,01%	1,05%	0,43%	2,40%	20,29%	5,82%
12	69,90%	1,05%	0,43%	2,40%	20,24%	5,97%
4	69,81%	0,72%	0,47%	2,44%	21,80%	5,49%
13	68,42%	1,16%	0,45%	2,68%	22,20%	5,09%
19	66,69%	2,71%	2,20%	4,33%	18,34%	5,72%
9	66,04%	5,91%	1,08%	4,61%	17,45%	4,90%
5	65,19%	3,12%	1,91%	7,37%	16,67%	5,73%
6	58,65%	3,20%	1,80%	9,33%	20,52%	6,49%
7	44,79%	8,59%	2,61%	8,08%	23,24%	12,69%
21	44,53%	8,60%	2,61%	7,95%	23,73%	12,57%
22	24,16%	4,71%	1,99%	9,30%	35,37%	24,47%
23	9,81%	8,33%	9,13%	7,49%	43,84%	21,40%
29	0,01%	0,03%	0,10%	5,12%	86,70%	8,04%
14	0,00%	1,88%	1,60%	10,12%	75,80%	10,59%
24	0,00%	0,13%	0,38%	6,66%	80,48%	12,35%
25	0,00%	3,44%	1,61%	5,00%	77,20%	12,75%
26	0,00%	0,06%	0,12%	6,77%	83,54%	9,52%
27	0,00%	0,03%	0,29%	5,17%	81,44%	13,06%
28	0,00%	0,14%	0,16%	8,67%	80,68%	10,36%
30	0,00%	0,06%	0,15%	6,88%	82,41%	10,49%
32	0,00%	0,05%	0,23%	11,75%	75,59%	12,39%
35	0,00%	0,03%	0,09%	3,72%	84,10%	12,05%

 Table 1:

 Grain-size percentages of sampled stations.

of those consortia of practical consequences as parasitism and others of striking features, as is the case of symbiosis and foresia, among others (Margalef 1962, 1974; Bastida *et al.* 1977).

Perhaps epibiosis - the relationship between two different species, were one of the species act as a biological substratum and the other as a benthic colonizer (epizoites or epiphytes)- was of less interest for naturalists, or it was considered a phenomenon of difficult interpretation, and for that reasons have not been thoroughly treated. This relationship between two or more species can have a highly variable significance in the economy of ecosystems, ranging from a very close relationship to indifference between the associated species.

Biological consortia can provide, from the ecological point of view, valuable knowledge in relation to the evolutionary process of marine benthic communities. In the case of exclusive epibionts (organisms that are linked to a particular species or genus as a biological substrate for settlement) these have undoubtedly supported during the evolutionary process the effect of selection pressure, that has led to an adaptation of one or both parties involved, both in regard to morphological aspect, general behavior and, in some cases, chemicals production for promoting

		Cellaria malvinensis	
Phylum Bryozoa		Scrupocellaria scruposa puelcha	
		Amastigia benemunita	
		Harmotoinae indet.	
		Lepidonotidae indet.	
		Terebillides stroemii	
		Nephtys magellanica	
Phylum Annelida	Clase Polychaeta	Syllidae indet	
		Maldanidae indet.	
		Eunice frauenfeldi	
		Serpulidae indet.	
		Spirobidae indet.	
		Photinula coerulescens	
		Calyptrea pileus	
	Clase Gasteropoda	Calyptrea pileolus	
		Calliostoma coppingeri	
Phylum Mollusca		Polinices patagonicus	
	Clase Bivalvia	Aulacomya ater	
		Tindaria striata	
	Clase Polplacophora	Tonicia chilensis	
		Munida gregaria	
Phylum Arthropoda	Subphylum Crustacea	Peltarion spinosulum	
		Anfípodo gamárido indet.	
	Clase Asteroidea	Platisteria sp.	
		Cosmasterias lurida	
Phylum Echinodermata		Pseudechinus magellanicus	
	Clase Echinoidea	Arbacia dufresnei	
		Tripylaster philippi	
	Clase Ophiuroidea	Ophiura sp.	
		<i>Ascidia</i> sp.	
Phylum Chordata	Subphylum Urochordata	Molgulidae indet.	
		Didemnum sp.	

 Table 2:

 List of the principal benthic species of the studied area.

attachments. These aspects are well manifested in the epibionts with specialized adhesive organs, chemical receptors, or those that are set in certain parts of the body of the substrate organism in connection with some of the vital activities it develops (Wilson 1952; Crisp & Williams 1960; Margalef 1962; Williams 1964; Rützler 1970; Stebbing 1971, 1972; Bastida *et al.* 1977).

Experimental studies on epibenthic communities have shown in Argentine harbour areas the importance of the phenomenon of epibiosis during different stages of the ecological succession of these communities and provide also important knowledge for biofouling control systems (Rascio *et al.* 1969; Bastida 1971; Bastida & Torti, 1973; Piriz 1972; Bastida *et al.* 1977, 1978, 2011).

In the particular case of *Eunice frauenfeldi*, it plays a significant role in the ecology of the study area. Their leathery tubes can reach several meters in length and allow the development of epibenthic species typical of rocky bottoms on soft-bottom areas (Fainburg 2010).

ACKNOWLEDGEMENTS

This work could not have been possible without the help of YPF company and the crew of the research vessel "Mr. Bigg". We also want to thank Dr. Juan Pablo Martin (UNPA) for his collaboration in the identification of polychaetes and Dr. Viviana Quse (IUCN- UNL) for the manuscript review.

REFERENCES

- Bastida, R. (1971). Las incrustaciones biológicas en el puerto de Mar del Plata, Período 1966/1967. Revista del Museo de Ciencias Naturales. "Bernardino Rivadavia", Hidrobiol., III (2): 203-285.
- Bastida, R. & M. R. Torti. 1973. Estudios preliminares sobre las incrustaciones biológicas de Puerto Belgrano (Argentina). Corrosión y Protección, 5: 3-11.
- Bastida, R., E. Spivak, S. L'Hoste & H. Adabbo. 1977. Las incrustaciones biológicas de Puerto Belgrano. II. Estudio de los procesos de epibiosis registrados sobre paneles

mensuales. Corrosión y Protección 8:25-33

- Bastida, R. & V. Lichtschein. 1978. Las incrustaciones biológicas de Puerto Belgrano. III. Estudio de los procesos de epibiosis registrados sobre paneles acumulativos. CIDEPINT Anales 1978, Ser. II. (368): 57-97.
- Bastida, R., C. Urien, V. Lichtschein, A. Roux & P. Arias, 1981. Investigaciones sobre comunidades bentónicas. I. Características generales del sustrato (Campañas IV, V, X y XI del BIP Shinkai Maru).Contribución INIDEP 383: 318-339.
- Bastida, R., A. Roux & D. Martinez, 1992. Benthic communities of the Argentine Continental Shelf. Oceanologica Acta 15 (6): 687- 698.
- Bastida, R., M. Trassens, J. P. Martin & M. Grosso, 2011. El papel de los sedimentos en la formación y conservación de los sitios arqueológicos subacuáticos: el caso de la HMS Swift (1770). Sección Estudios Especializados: 27-57. En: Elkin, D., C. Murray, R. Bastida, M. Grosso, A. Argüeso, D. Vainstub, C. Underwood y N. Ciarlo. 2011. El naufragio de la HMS Swift (1770). Arqueología marítima en la Patagonia, Vázquez Mazzini Editores, Buenos Aires.
- E. Boschi, 1997. Las pesquerías de crustáceos decápodos en el litoral de la República Argentina. Investigaciones Marinas. Valparaíso, 25: 19-40
- Brankevich, G., A. Roux & R. Bastida, 1990. Relevamiento de un banco de pesca del besugo (*Sparus pagrus*) en la plataforma bonaerense. Características fisiográficas y aspectos ecológicos preliminares. Frente Marítimo 7, Sec. a: 75-86.
- Cortelezzi, C., Colado, U, Mouzo, F. & Robbiano, J. 1971. Resultado de las campañas oceanográficas, Mar del Plata I-V, Carta Batilitológica de la región de Mar del Plata. Revista del Museo de La Plata, NS, 7 (59): 207-252.
- Crisp, D. & Williams, G. 1960. Effect of extracts from fucoids in promoting settlement of epiphytic Polyzoa. Nature, 188: 1206-1207.
- Cuevas, J. M., J. P Martin & R. Bastida, 2006. Benthic Community changes in a Patagonian Intertidal: a forty years later comparison. Thalassas, 22 (1):31-39. ISSN: 0212-5919.
- Demers, S., Therriault, J. C., Bourguet, E. & Bah, A., 1987. Resuspension in the shallow sublittoral zone of a macrotidal estuarine environment: wind influence. Limnology and Oceanography 32 (2):327-329.
- Elías, R., 1995. The subtidal macroinfauna from soft-bottom substrate of the Blanca Bay (Argentine). Thalassas 11, 73-86.
- Fainburg, L. A., 2010. Relación entre los organismos bentónicos y sus sustratos: un caso de muestreo intensivo en un área restringida de la plataforma costera frente a Caleta Olivia (Santa Cruz-Argentina). Unpublished Thesis, Facultad de Ciencias Exactas y Naturales, Mar del Plata, 55 pp.
- Fernández, M., Roux, A., Fernández, E., Calo, J., Marcos, A.& Aldacur, H., 2003. Grain-size analysis of surficial sediments from Golfo San Jorge, Argentina. Journal of the Marine Biology Association of the United Kingdom, 83: 1193-1197.

- Fernández, M., D. A. Cucchi Colleoni, A. Roux, A. Marcos & E. Fernández, 2007a Caracterización físico-química del sistema bentónico en el sector sur del Golfo San Jorge, Argentina. Revista de Biología Marina y Oceanografía, 42 (2): 177-192.
- Fernández, M., D. Hernández & A. Roux, 2007b Distribución espacial del langostino patagónico (*Pleoticus muelleri*, (Bate, 1888) y su relación con las variables ambientales, Golfo San Jorge, Argentina. Revista de Biología Marina y Oceanografía, 42(3): 335-344
- Fernández, M., J. Mora, A. Roux, D.A. Cucchi Colleoni & J.C. Gasparoni, 2008., New contribution on spatial and seasonal variability of environmental conditions of the Golfo San Jorge benthic system, Argentina. Journal of the Marine Biology Association of the United Kingdom, 88 (2): 227-236.
- Fray, Ch. & M. Ewing, 1963. Pleistocene sedimentation and fauna of the Argentine shelf.I. Wisconsin sea level as indicated in Argentine continental shelf series. Proc. Academy of Natural Sciences of Philadelphia, 115 (6): 113-126.
- Isla, F. I., N. Iantanos & E. Estrada, 2002. Playas reflectivas y disipativas macromareales del Golfo San Jorge. AAS Revista, 9 (2): 155-164.
- Jones, C.G., J.H. Lawton & M, Shachak., 1994. Organisms as ecosystem engineers. Oikos, 69: 373-386.
- Jumars, P. A. & A.R Nowell,, 1984. Fluid and sediment dynamic effects on marine benthic community structure. Am. Zoologist 24: 45-55.
- Levington, J., 2009. Marine Biology Function, Biodiversity, Ecology. Oxford University Press. USA. 3rd Edition. ISBN 978-0-19-532694-9. 640 pp.
- López Gappa, J. & M.C. Sueiro, 2007. The subtidal macrobenthic assemblages of Bahía San Sebastián (Tierra del Fuego, Argentina). Polar Biology 30: 679-687.
- Margalef, R. 1962. Comunidades naturales. Instituto de Biología Marina. Universidad de Puerto Rico (publ. esp.), I-VII:1-468.
- Margalef, R. 1974. Ecología. Ediciones Omega S.A., Barcelona.
- Miller, D.C., P.A. Jumars, & A.R. Nowell, 1984. Effects of sediment transport on deposit feeding: scaling arguments. Limnology and Oceanography 29(6):1202-1217.
- Moreira, J., A. Lourido & J. S Troncoso, 2010. Temporal dynamics of the benthic assemblage in the muddy sediments of the harbour of Baiona (Galicia, NW Iberian Peninsula). Thalassas 26 (2): 9-22.
- Nicholls, R.J., P.P. Wong, V.R. Burkett, J.O. Codignotto, J.E. Hay, R.F. McLean, S. Ragoonaden & C.D. Woodroffe, 2007. Coastal systems and low-lying areas. *Climate Change 2007: Impacts, Adaptation and Vulnerability. Contribution of Working Group II to the Fourth Assessment Report of the Intergovernmental Panel on Climate Change*, M.L. Parry, O.F. Canziani, J.P. Palutikof, P.J. van der Linden & C.E. Hanson, Eds., Cambridge University Press, Cambridge, UK, 315-356.
- Nybakken, J.W. & M.D. Bertness, 2004. Marine Biology:

An Ecological Approach. Sixth Edition. Published by Benjamin/ Cummings Pub. Co. 579 pp.

- Olivier, S., R. Bastida & M. R. Torti, 1968. Resultados de las campañas oceanográficas Mar del Plata I - V. Contribución al trazado de una carta bionómica del área de Mar del Plata. Las asociaciones del Sistema Litoral entre 20 y 70m de profundidad. Boletín del Instituto de Biología Marina, 16: 1-85.
- Olivier, S., R. Bastida & M. R. Torti, 1968. Sobre el Ecosistema de las Aguas Litorales de Mar del Plata. Niveles Tróficos y Cadenas Alimentarias Pelágico - Demersales y Bentónico -Demersales. Servicio de Hidrografía Naval H - 1025: 1-45.
- Olivier, S., I.K. de Paternoster & R. Bastida, 1966. Estudios biocenóticos en las costas de Chubut (Argentina). I. Zonación biocenológica de Puerto Pardelas (Golfo Nuevo). Boletín del Instituto de Biología Marina, (Mar del Plata), 10: 1-74.
- Pérez-Barros, P. 2004. Benthic decapod crustaceans associated with captures of Munida spp. (Decapoda: Anomura) in the Beagle Channel, Argentina. Scientia Marina, 68 (2): 2237-246
- Piriz, M. 1972. Los organismos incrustantes de las costas argentinas. II. Estudio preliminar de la ficoflora y fauna asociada a *Ulva lactuca* L. (Clorophyta) en el puerto de Mar del Plata. LEMIT-Anales 4-1972: 73-98.
- Pousa, J. L., W. C. Dragani, C. A. Mazio & N. W. Lanfredi, 1995. La energía oceánica en el Atlántico Sudoccidental. Posibilidades e impacto ambiental. Thalassas, 11: 59-72.
- Rascio, V., J. Caprari & R. Bastida. 1969. Etudes sur les peintures sous-marines: Contribution a l'etude du comportament des peintures anti-salissures. II Influence de la concentration de toxiques. Pigments et Vernis, 45 (11): 724-735.
- Roux, A.M, Fernández, M. & C. Bremec, 1995. Estudio preliminar de las comunidades bentónicas de los fondos

de pesca de langostino patagónico del Golfo San Jorge (Argentina). Ciencias Marinas 21 (3): 295-310.

- Rützler, K. 1970. Spatial competition among Porifera: solution by epizoism. Oecologia, 5: 85-95.
- Sosa, B., 2006. Efectos comunitarios y poblacionales de la ingeniería ecosistémica. El rol de la hormiga Atta vollenweideri en Sabanas arboladas del Litoral Oeste Uruguayo. Unpublished Thesis, 79 pp.
- Stebbing, A. 1971, The epizoic fauna of *Flustra foliacea* (Bryozoa). J. Mar. Biol. Ass. U. K., 51: 283-300.
- Stebbing, A. 1972. Preferential settlement of a bryozoan and serpulid larvae on the younger parts of *Laminaria* fronds. J. Mar. Biol. Ass. U. K., 52: 765-772.
- Vinuesa, J. & M. Varisco, 2007. Trophic ecology of the lobster krill *Munida gregaria* in San Jorge Gulf, Argentina. Invest. Mar., Valparaiso, 35 (2):25-34.
- Vozza, O., D.A. Sabio, , N.F. Randich, H.C. Martínez, A.S. Strada, S.M.C. Allevato, M. M. Etchegoin & R. Giussi, 1974. Sedimentología de la plataforma continental argentina. Texturas. Publicación del Servicio de Hidrografía Naval, H 669/1, Buenos Aires, 25 pp.
- Ward, L. G., 1985. The influence of wind waves and tidal currents on sediment resuspensión in Middle Chesapeake bay. Geo-Marine Letters 5:71-75.
- Williams, G. 1964. The effect of extracts of *Fucus serratus* in promoting settlement of larvae of Spirorbis borealis (Polychaeta). J. Mar. Biol. Ass. U. K., 44: 379-415.
- Wilson, D. 1952. The influence of the nature of the substratum on the metamorphosis of the larvae of marine animals, specially the larvae of *Ophelia bicornia*. Annals Institute Oceangraphique Monaco, 27: 49-156.

(Received: January, 22, 2012; Accepted: April, 30, 2012)