THE CHARACTERISTICS OF POLYGONUM PLANTS PRESENT IN THE ALEXANDRU BELDIE HERBARIUM

Emilia VECHIU.^{1*}, L.DINCĂ¹, I.BRATU²

 Marin Drăcea" National Institute for Research and Development in Forestry, Braşov
"Marin Drăcea" National Institute for Research and Development in Forestry, Braşov
"Lucian Blaga" University from Sibiu, Agricultural Sciences, Food Industry and Environment Protection Faculty

* vechiu.emilia@yahoo.com

Abstract. Polygonum Genus contains over 300 species spread out in Europe, North and South America, Asia and North Africa. Most species of this Genus are used for treating different medical conditions, such as: heart failure, kidney failure, hemorrhoids, leucoreea, scrofula, acute respiratory infection and epistasis. A number of 186 plates that contain 41 Polygonum species are found in Al. Beldie Herbarium from INCDS "Marin Drăcea" Bucharest. The majority of plants belong to the following species: Polygonum lapathifolium L., Polygonum aviculare L., Polygonum bistorta L., and Polygonum convolvulus L. The species were gathered between 1842 and 1996, with a maximum period between the 1930-1939 period. The plants were collected by renowned Romanian specialists such as Al. Beldie, S. Paşcovschi, A. Coman, At. Haralamb or C.C. Georgescu from Bucegi Mountains, Retezat Mountains, Bucharest, Buzău, Cluj, Constanța and Valea Prahovei. The purpose of this present paper is to describe certain Polygonum species present in the above-mentioned Herbarium.

Key words: Polygonum, species, properties

INTRODUCTION

Polygonaceae Family contains approximately 1200 species that belong to the 49 Genus that it contains. This family contains both herbaceous as well as shrub species, characterized by simple leaves with sheathing ochreate stipules. The fruit is a lenticular or trigonous achene, with a unilocular ovary and endospermic seeds [23].

Polygonum Genus contains over 300 species that are spread out in Europe, North and South America, Asia and North Africa [1]. Based on morphological studies on fruits and flowers, the Genus was divided in four sections, as follows: *Polygonum, Pseudomollia* Boiss., *Duravia* S. Watson and *Tephis* (Adans.) Meisn [27]. Certain species from this are renowned for their medicinal properties: *Polygonum equisetiforme* is used for disinfecting wounds, while *Polygonum aviculare* is used as antidiarrheal, astringent, hemostatic, vulnerary [6].

Polygonum species are characterized by varied heights (from 5 cm up to 3-4 m), leaves that vary from 1 to 30 cm, while the flowers are small, white, green or pink. The fruits are lenticular or triunghiular achenes. Certain species vegetate in swamp areas. The species from this Genus have the following chemical components: coumarins, sesquiterpenoids, tannins, anthraquinones, flavonoid, triterpenoids, stilbenoids, phenylpropanoids and lignans [21].

The purpose of this paper is to inventory and describe certain *Polygonum* species present in the Al. Beldie Herbarium from INCDS "Marin Drăcea" Bucharest.

MATERIAL AND METHODS

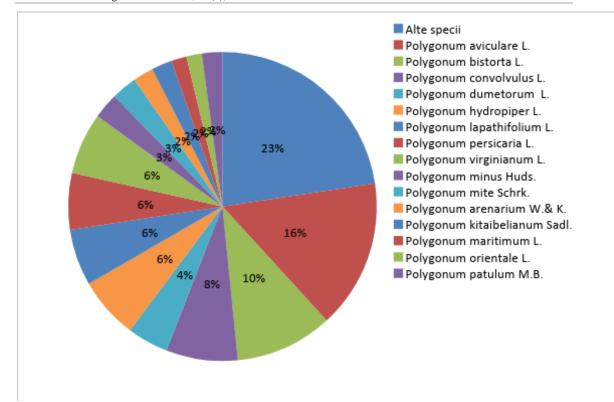
Marin Drăcea National Institute for Research-Development in Forestry (INCDS) from Bucharest hosts the "Alexandru Beldie" Herbarium" that contains over 40.000 plates of forest herbaceous species. The plants from this Herbarium are organized in a number of 600 drawers and kept in their original maps [26].

As in the case of *Ornithogalum* [12], *Gentiana* [14], *Arabis* [8], *Hieracium* [10], and *Androsace* [7], a database was also created for the Polygonum Genus. This database contains the collection to which each species belongs, the gathering date and place, who has collected the plant, as well as its conservation degree.

RESULTS AND DISCUSSIONS

"Alexandru Beldie" Herbarium contains 186 plates belonging to the Polygonum Genus, with 41 species as follows: Polygonum acutifolium Schur., Polygonum alpinum All., Polygonum amphibium L., Polygonum arenarium Waldst. & Kit., Polygonum aviculare L., Polygonum baldschuanicum Regel., Polygonum bistorta L., Polygonum calcatum Lind., Polygonum convolvulus L., Polygonum cuspidatum Siebold & Zucc., Polygonum dubium Stein., Polygonum dumetorum L., Polygonum elegans Ten., Polygonum equisetiforme Sibth., Polygonum flaccidum Borb., Polygonum foliosum Lindb, Polygonum graminifolium Berker, Polygonum Gussonei Tod., Polygonum lapathifolium L., Polygonum laydropiper L., Polygonum kitaibelianum Sadl., Polygonum lapathifolium L., Polygonum maritimum L. Polygonum microspermum Jord., Polygonum minus Huds., Polygonum mite Schrk., Polygonum orientale L, Polygonum patulum M.B., Polygonum persicaria L., Polygonum polygaloides Wall., Polygonum pulchellum Lois., Polygonum punctatum Ell., Polygonum Roberti Lois., Polygonum romanum Jacq., Polygonum rurivagum Jord., Polygonum strictum Led., Polygonum viviparum L.

As can be seen in Figure number 1, 16% of the plates are represented by *Polygonum aviculare* L., 10% by *Polygonum bistorta* L., 8% by *Polygonum convolvulus* L., 6% by *Polygonum hydropiper* L., 12% by *Polygonum lapathifolium* L., 6% by *Polygonum persicaria* L., 6% by *Polygonum virginianum* L., while the rest are represented by other species represented in a smaller quantity.



Research Journal of Agricultural Science, 50 (4), 2018

Fig. 1 Polygonum genus species present in the herbarium

Polygonum aviculare L. (Fig. 2), commonly known as swine grass, is an annual herbaceous plant, with small, alternate and lanceolate leaves. The root is pivotant, while the flowers are whitegreen, bisexual and grouped 2-4 at the leaves' base. The plant blooms from June until September and is outspread in North America and Eurasia. Polygonum ramosissimum and Polygonum achoreum S.F. Blake can be confused with Polygonum aviculare [5]. Polygonum aviculare L. also contains the following variaties: Polygonum aviculare L. var. aphyllum Hayne and Polygonum aviculare L. var. ascendens Mont.

Polygonum aviculare L. is a medicinal plant used in treating heart and renal failures as well as gingival inflammations [1].

Polygonum bistorta L. (Fig. 3), commonly known as Bistort or Snakeroot, is a perennial herbaceous plant that grows in Europe, Russia, India, China, Japan and Mongolia. The plant blooms between June and September [24]. The species can reach 20-18 cm in height, while the leaves are basal, lanceolate, light green and can reach 6 - 9 cm. The inflorescence is a spike and the plant vegetates very well on humid, fertile soils [4]. Due to its ethanolic extract, the plant has anti inflammatory properties. Also, because of its bioactive compounds, such as flavonoid, tannin and

Research Journal of Agricultural Science, 50 (4), 2018

phenolic acid, this species is used for treating hemorrhoids, leucorrhoea, scrofula, acute respiratory infection and epistasis [16].




Fig. 2 Polygonum aviculare L.

Fig. 3 Polygonum bistorta L

Polygonum convolvulus L. (Fig. 4) is an annual perennial plant that has deep roots, a slender green stern ramified at the basis. The stem can twist around other plants and can reach 2 m in length. The flowers are small and white-green, with the perigon composed of five sepals. The plant blooms from June until September. The leaves are petiolate, alternate, 2-6 cm in length, with an acuminate tip and a cordat-sagitated basis. The plant reproduces through seeds [15] and by self-fertilisation under greenhouse conditions [17].

Polygonum convolvulus L. is a cosmopolite species, native from Europe but that has spread throughout the planet, with the exception of Antarctica [15].

Polygonum hydropiper L. (Fig. 5) is a plant that is highly used in medicine as a flavouring; diuretic, stimulant, emmenagogue, styptic and lithontriptic. These elements are extracted from the roots, while root-juice is also used for skin affections [19]. In Japan, China and Europe the plant is also

used as a medicine for treating cancer and hemostatic disorders. The plant is spread out in the temperate area, in Europe, Japan, China and North America [20].

Polygonum lapathifolium L., also known as reed grass, porcine troscot, arnica or bitter grass. The plant has a red and erect stern, while the leaves are lanceolate or linear-lanceolate. The flowers are red, hermaphrodite and disposed in fake spikes [25]. The species grows in Europe, Norway, Russia, North and Central America and Asia [25], preferring swampy areas, floodplains and roadsides [3]. The aerial plants of the plant were used for a long time in medicine for treating dysentery and other diseases, due to their anti-inflammatory, antiviral, antifungal, antibiotic and antibacterial properties [18].




Fig. 4 Polygonum convolvulus L.

Fig. 5 Polygonum hydropiper L.

Polygonum alpinum All. is a perennial plant that grows in Europe, Japan, China and Mongolia. The plant is recognisable through is ovate-lanceolate up to elongate-lanceolate leaves that can reach 5-12 cm in length and are narrow at the basis. The species prefers steppe areas. In certain regions, the leaves and stem are used both in the food industry as well as with medicinal purposes [2].

Polygonum amphibium L. has both an aquatic and terrestrial growth and can reach 1 m in height. As such, the plant grows on meadows, roadsides and banks, as well as in still or slow waters [22]. The leaves are elongated and laceolate, can reach 4-14 cm in length, have accumbent hairs in their



land form, while in their aquatic form the leaves can reach 4-10 cm, have a rounded basis and a petiole of 2-8 cm.

The plants' gathering year. The plants were gathered between 1842 and 1966. The first plant, *Polygonum aviculare* was harvested in 1842 by I. Morariu. The majority of *Polygonum* plants were gathered between 1930-1939, with 52 plants, followed by 1940-1949 with 39 plants (Fig. 6). The 1930-1939 period is also characterised as a maximum of plants in the case of *Gentiana* – over 50 plants [14], *Sorbus* – 71 plants [13], *Veronica* – 26 plants [11] and Centaurea – 28 plants [9].

The *Polygonum* plants were mainly gathered from Romania (Bucegi Mountains, Retezat Mountains, Bucharest, Buzău, Cluj, Constanța, Valea Prahovei, Caraș-Severin, Timișoara etc) as well as from Eurioe (France, Italy, Germany).

The people who have gathered them are represented by Romanian and foreign specialists. Among the Romanian botanists who have gathered these plants we mention Al. Beldie, S. Paşcovschi, A. Coman, At. Haralamb, C.C. Georgescu, I. Morariu, G. Bujorean, I. Prodan, M. Haret, N. Iacobescu, P. Cretzoiu, E.I. Nyárády, while the foreign ones include A. Richter, A. Berker, C. Baenitz, H. Bourdot, J. Neuwirth, S. Forstner, Wolff.

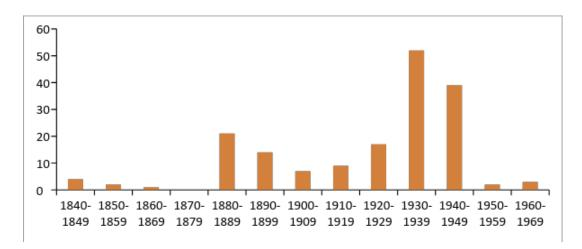


Fig. 6 Harvesting periods for Polygonum plants from INCDS Herbarium

CONCLUSIONS

The Polygonum plants are characterised by the presence of numerous bioactive compounds such as flavonoid, tannin and phenolic acid. Most of the plants are used in treating different medical conditions, such as heart failure, renal failure, hemorrhoids, leucorrhoea, scrofula, acute respiratory infection and epistasis.

"Al. Beldie" Herbarium from INCDS Bucharest contains plates belonging to certain *Polygonum* species, as follows: 16% are represented by *Polygonum aviculare* L., 12% by *Polygonum*

lapathifolium L. 10% by *Polygonum bistorta* L. and 8% by *Polygonum convolvulus* L.. The plants were kept in a good conservation state.

The plants were gathered between 1842 and 1966, reaching a maximum in the period 1930-1939, with a number of 52 plates. The oldest plant dates back to 1842 and was harvested by I. Morariu. Amongst the renowned Romanian botanists who have gathered the plants were Al. Beldie, S. Paşcovschi, C.C. Georgescu, G. Bujorean, I. Prodan, M. Haret, N. Iacobescu, P. Cretzoiu and E.I. Nyárády. The plants were gathered from Bucegi Mountains, Retezat Mountains, Cluj, Constanța, Valea Prahovei, Caraş-Severin, Timisoara etc.

BIBLIOGRAPHY

- 1. BAIBA JANSONE, 2015. Assessment report on Polygonum aviculare L., herba. Committee on Herbal Medicinal Products (HMPC), 33 pp.
- BATSATSASHVILI K., KHUTSISHVILI M., MAISAIA I., SIKHARULIDZE S., TCHELIDZE D. 2017. Polygonum alpinum All. Polygonum aviculare L. Polygonum carneum C. Koch. Polygonum hydropiper L. Polygonaceae. Ethnobotany of the Caucasus, pp.509-518
- BULBUL L., SUSHANTA S. M., UDDIN M. J., TANNI S. 2013. Phytochemical and pharmacological evaluations of Polygonum lapathifolium stem extract for anthelmintic and antiemetic activity. International Current Pharmaceutical Journal, 2(3), pp. 57-62.
- 4. CECOTTI R., CARPANA E., FALCHERO L., PAOLETTI R., TAVA, A. 2012. Determination of the volatile fraction of Polygonum bistorta L. at different growing stages and evaluation of its antimicrobial activity against two major honeybee (Apis mellifera) pathogens. Chemistry & biodiversity, 9(2), pp. 359-369.
- COSTEA M., TARDIF F. J. 2005. The biology of Canadian weeds. 131. Polygonum aviculare L. Canadian journal of plant science, 85(2), pp. 481-506.
- DHIEF A., ZOUARI S., ABDELLAOUI R., ASCHI-SMITI S., NEFFATI M. 2011. Comparative study of chemical composition of the essential oils from three Calligonum species growing-wild in Tunisian desert. Journal of Essential Oil Bearing Plants, 14(1), pp. 11-22.
- DINCĂ MARIA, DINCĂ L., VASILE DIANA, 2017. A short description of Androsace genre plants present in Alexandru Beldie Herbarium from I.N.C.D.S. Bucharest. Current Trends in Natural Sciences, 6(12), pp. 16-24.
- DINCĂ L., CÂNTAR I.C., DINCĂ MARIA. 2017. The characteristics of plant species from Arabis type present in Al. Beldie Herbariun from I.N.C.D.S. Bucharest. Annals of West University of Timişoara, ser. Biology, 20 (2), pp. 115-122.
- DINCĂ L., VASILE DIANA, DINCĂ MARIA. 2017. Short characterisation of plant species from Centaurea genus present in Al.Beldie Herbarium from Marin Dracea National Institute for Reseach and Development in Forestry Bucharest, Annals of University of Craiova - Agriculture, Montanology, Cadastre Series, 47, pp. 127-135.
- 10. DINCĂ L, VASILE DIANA, VOICULESCU I. 2017. The characteristics of plants from Hieracium genre present in Alexandru Beldie Herbarium from I.N.C.D.S. Bucharest, Lucrări științifice USAMV Iași, seria Horticultură, 60 (1), pp. 39-48.
- DINCĂ L., ENESCU RALUCA, ONEȚ AURELIA, LASLO V., ONEȚ C. 2017. Plant species from "Al. Beldie" herbarium - Veronica genre - short description. Natural Resources and Sustainable Development, pp. 43-50.

Research Journal of Agricultural Science, 50 (4), 2018

- Enescu Raluca, Dincă L. 2017. Description of plant species of Ornithoghalum genus present in Al. Beldie Herbarium from "Marin Drăcea" Bucharest N.I.R.D.F. JOURNAL of Horticulture, Forestry and Biotechnology, 21 (3), pp. 89-95.
- Enescu Raluca, Crisan, V.E, 2017 Plants preserved in" Alexandru Beldie" herbarium: genus Sorbus. *Revista de Silvicultură și Cinegetică*, 22(41), pp. 72-76.
- 14. Enescu Raluca, Vechiu Emilia, Cântar I. 2018. HERBARIUM SURVEY OF GENUS GENTIANA L. Research Journal of Agricultural Science, 50 (2), pp. 51-59.
- Hume L., Martinez J., Best K. 1983. THE BIOLOGY OF CANADIAN WEEDS.: 60. Polygonum convolvulus L. Canadian journal of plant science, 63(4), pp. 959-971.
- Intisar A., Zhang L., Luo H., Kiazolu J. B., Zhang R., Zhang, W. 2013. Anticancer constituents and cytotoxic activity of methanol-water extract of Polygonum bistorta L. African Journal of Traditional, Complementary and Alternative Medicines, 10(1), pp. 53-59.
- 17. Kjær C., Elmegaard N. 1996. Effect of herbicide treatment on host plant quality for a leaf-eating beetle. Pesticide Science, 47(4), pp. 319-325.
- Kubínová Renata., POŘÍZKOVÁ R., BARTL T., Navratilova A., CÍŽEK A., Valentová, M. 2014. Biological activities of polyphenols from Polygonum lapathifolium. Boletín Latinoamericano y del Caribe de Plantas Medicinales y Aromáticas, 13(6), pp 506-516.
- Maheswaran R., Ignacimuthu S. 2015. Effect of confertifolin from Polygonum hydropiper L. against dengue vector mosquitoes Aedes aegypti L. Environmental Science and Pollution Research, 22(11), pp. 8280-8287.
- Miyazawa M., Tamura N. 2007. Inhibitory compound of tyrosinase activity from the sprout of Polygonum hydropiper L.(Benitade). Biological and Pharmaceutical Bulletin, 30(3), pp. 595-597.
- Narasimhulu G., Reddy K.K., Mohamed J. 2014. The genus Polygonum (Polygonaceae): An ethnopharmacological and phytochemical perspectives: review. *International Journal of Pharmacy and Pharmaceutical Sciences*, 6(2), pp. 21-45.
- 22. PARTRIDGE W.J. 2001. Persicaria amphibia (L.) Gray (Polygonum amphibium L.). Journal of Ecology 2001, 89 (3), pp. 487–501
- 23. Sanchez Adriana, Schuster T. M., Burke J. M., Kron K. A. 2011. Taxonomy of Polygonoideae (Polygonaceae): a new tribal classification. Taxon, 60(1), pp. 151-160.
- 24. Srivastava R. C. 2014. Family polygonaceae in India. Indian Journal of Plant Sciences, 3(2), pp. 112-150.
- 25. Timson J. 1963. The taxonomy of Polygonum lapathifolium L., P. nodosum Pers., and P. tomentosum Schrank. Watsonia, 5, pp. 386-395.
- Vasile Diana, Dincă L., Indreica A., Voiculescu I. 2017. Herbarul Alexandru Beldie o colecție de plante și o importantă bază de date pentru specialiști. Revista de Silvicultură și Cinegetică, 39, pp. 114-119.
- YURTSEVA, Olga V., et al. Morphology and taxonomy of Polygonum cognatum Meisn., P. alpestre CA Mey. and allied taxa from Central Asia and the Caucasus (Polygonaceae). *Wulfenia*, 2012, 19, pp. 141-180.

Research Journal of Agricultural Science, 50 (4), 2018