Research Journal of Pharmacognosy (RJP) 3(1), 2016: 7-17

Received: Oct 2015 Accepted: Dec 2015



Original article

Ethnobotanical study in the highland of Alvand and Tuyserkan, Iran

M. Mosaddegh^{1,2}, S. Esmaeili^{1,3*}, A. Hassanpour¹, M. Malekmohammadi¹, F. Naghibi^{1,2}

Abstract

Background and objectives: Medicinal plants are widely used by people in the treatment of various diseases. These resources are usually regarded as part of cultural traditional knowledge. The aim of this study was to identify the information about the medicinal plants used by indigenous people of some regions of Hamedan province, Iran. **Methods**: The present ethnobotanical study was conducted in the Alvand mountainous area of Hamedan and Tuyserkan. Interviews were done in 27 villages and totally 53 informants were interviewed. Ethnobotanical indices like relative frequency of citation (RFC) and cultural importance index (CI) were calculated. **Results**: Our study reports 80 traditionally used plant species, belonging to 31 plant families. Asteraceae with 12 species was the most used family in this area. The most used parts were aerial parts (18.57%), leaves (21.42%), and flowers (17.14%), respectively. The most treated ailments were digestive problems. The highest number of ethnobotanical indices RFC and CI were observed in *Stachys lavandulifolia* Vahl. and *Thymus lancifolius* Celak., respectively. **Conclusions**: Hamedan province possesses considerable knowledge about medicinal plants for treating common health problems.

Keywords: Alvand, ethnobotany, Hamedan, Tuyserkan, traditional medicine

Introduction

Ethnobotanical studies are significant in revealing locally important plant species especially for the discovery of new drugs [1]. From ancient times, the documentation of traditional knowledge especially about the medicinal uses of plants has led to the introduction of new medicines. Traditional medicine still remains the main source for majority of people in developing countries for

treating health problems, because medicinal plants are accessible and inexpensive [2].

Iran is located in middle-east, Asia which contains rich ecosystems and biodiversity due to the various climatic conditions and geographical characteristics [3]. Some researchers have investigated the traditional pharmacopoeia and medicinal plants in different areas of the country [4-9].

Available at: http://rjpharmacognosy.ir

Copy right[©] 2014 by the Iranian Society of Pharmacognosy

*Corresponding author: sesmaeili@sbmu.ac.ir, Tel/Fax: +9821-88776027

¹Traditional Medicine and Materia Medica Research Center, Shahid Beheshti University of Medical Sciences, Tehran, Iran.

²Department of Pharmacognosy, School of Pharmacy, Shahid Beheshti University of Medical Sciences, Tehran, Iran.

³Department of Traditional Pharmacy, School of Traditional Medicine, Shahid Beheshti University of Medical Sciences, Tehran, Iran.

Hamedan province with a long history in traditional medicine of Iran has shown to be one of the main centers of production and supply of herbal plants in Iran. The province covers 19,493 square kilometers and is located in the west of Iran [10]. Hamedan province lies in a temperate region in the east of Zagros mountains. It is in vicinity of the Alvand Mountains and has a cold, mountainous climate with snowy winters. In fact, it is one of the coldest cities in Iran.

Kalvandi *et al.* have collected 6000 herbaceous species from different regions of Hamedan province among them 315 medicinal plants were identified which were related to 71 families and 209 genus but the ethnobotanical information of the plants had not been investigated [11].

We have previously collected the ethnobotanical information in two villages of Hamedan in first step [12] and in the present survey we specifically focused on ethnobotanical knowledge and medicinal plants used by indigenous people and performed quantitative survey of the information in region of Alvand Mountain of Hamedan and Tuyserkan.

Experimental

Study setting

The present ethnobotanical study was conducted in the highlands of Alvand in Hamedan and Tuyserkan. These are parts of Zagros mountains of Iran and are located between northern latitude 34° 40' and eastern longitude 48° 39'. The altitude of most of the studied places were between 1568-2617 m above the sea level. The study was done during March 2012 to September 2013. Interviews were conducted in 27 villages. All data has been collected from conversations with local people who worked and lived close to plants, to ensure the reliability of the information. This model is what anthropologists known as semi-structured [13].

Collected data during the fieldwork were analyzed with Microsoft Access software. Data about the medicinal plant uses were collected from people of tribes who were expert in medicinal plants. Informants were asked to come to the field and the plants were shown to them. In cases that were not possible to do so, plants were collected from around the villages and were shown to confirm the plant names. Interviews have been recorded for documentation. Each time a plant use was mentioned, it was considered as a single "use record". Mentions were then divided into use categories following Cook [14]. Voucher samples were also collected for each plant, identified by using floristic and taxonomic references, especially Flora Iranica and were deposited at the Herbarium of the Traditional Medicine and Materia Medica Research Center (TMRC), Shahid Beheshti University of Medical Sciences, Tehran, Iran. Information on medicinal plants including their local names, parts used, methods of preparation administration routes, disorders treated/medicinal effects, were documented.

Data analysis

Some classical quantitative ethnobotanical indices were calculated:

Relative frequency of citation (RFC) is obtained by dividing the number of informants who mention the use of the species (FC) by total number of informants in the survey. This index does not consider the use category and varies from zero, when nobody refers to the plants as useful, to one in case that every informant would mention it as useful [15].

Cultural importance index (CI) was also calculated. This index is the sum of the proportion of informants that have mentioned each species use. It shows the number of participants who mentioned each use of the species divided by total number of informants. In this case, each taxon referred by an informant within a medical use category was counted as a use-report (UR) [16].

Informant consensus factor or informant agreement ratio (IAR) [17] is the ratio between the number of UR in each use category minus the number of used taxa and the number of UR minus one, that concerns what plants to use for specific use categories. It is a comparison of the

number of mentions in a use category and the total number of taxa used in the category concerned. The highest value can be one, which indicates the largest agreement of informants on the use of one species in one use category [18].

Results and Discussion

In the present study, 80 traditionally used plants in Hamedan and Tuyserkan were recorded. The plant families, scientific names, local names, parts used. methods of preparation, administration routes, disorders treated/medicinal effects, frequency of citation (FC), number of use reports (UR), number of uses (NU) and voucher numbers are listed in table 1. Totally, 200 interviews with 53 informants were done. Six informants were woman and 47 were men aged from 28 to 84 years. The documented species corresponded to 61 genera, arranged in 31 plant families. As shown in figure 1 Asteraceae with 12 species was the most used family in the area.

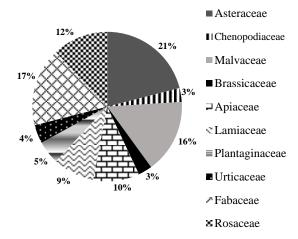
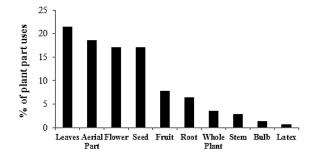


Figure 1. Usage of plant families (%)

In other studies conducted in Iran like in Kohgiluyeh va Boyer Ahmad [15] and Hormozgan provinces [19], Asteraceae and Lamiaceae were the most used families. In Hezar mountain in south-east of Iran, Saravan region from Baluchistan of Iran [20] and Kerman provinces [21] the largest number of medicinal species family has been Lamiaceae. Totally, 30

medicinal plants from the west Azerbaijan villages were reported by Miraldi *et al*. [8]. Naghibi *et al*. represented 46 genera and 410 species and subspecies from Lamiaceae family in Iran that several members of this family were used in traditional and folk medicine [9].

Local people use different parts of the plants for variety of purposes. The most used parts in this study were leaves (21.42%), aerial parts(18.57%), and flowers (17.14%), respectively (figure 2).



Plant parts
Figure 2. Percentage of used plant parts

The reason why leaves and aerial parts were mostly used could be that they are easily accessible and are active in photosynthesis and production of metabolites. The most method of preparation was infusion and decoction. In the region of Turkmen Sahra, north of Iran, decoction [22] and in Hezar mountains decoction and infusion were repeated to be the most used method of preparation [20]. Most dosage forms were syrup and tea which means the most administration rout was oral.

Fifty eight use records were classified in 21 medicinal use categories. The most treated use categories by plants presented in this study include digestive problems (23.19% citation, 17.68% species), Infections/Infestations (11.79% citation, 12.15% species) and respiratory problems (9.51% citation, 11.05% species) (figure 3) while in another province, Kohgiluyeh va Boyer Ahmad, digestive system disordes, musculoskeletal disorders and infections had the highest number of records [15].

Table 1. Plants used in Hamedan province

Voucher Number	Family	Scientific Name	Local Name's Pronunciation	Plant part	Method of Preparation	Administration Route	Use
3419	Asteraceae	Achillea biebersteinii Afan	/bu:ma:dærʌn/	Flower, Leaf, Root, Whole Plant	Extraction, Infusion, Decoction	Oral	Fever, hypoglycemia, hypothermia, carminative, infection, stomachache
3670	Asteraceae	Achillea vermicularis Trin.	/bu:ma:dærʌn/	Floweri ng Aerial part	Crude		Fever
3680	Asteraceae	Achillea vermicularis Trin.	/bu:ma:dærʌn/	Aerial Part	Crude, Decoction	Topical, Oral	Infection
3645	Asteraceae	Achillea vermicularis Trin.	/bu:ma:dærʌn/	Shoot	Infusion	Oral	Stomachache
3389	Asteraceae	Achillea wilhelmsii C. Koch	/bu:ma:dærʌn/	Aerial Part	Extraction	Oral	Stomachache, backache
3402	Asteraceae	Achillea wilhelmsii C. Koch	/bu:ma:dærʌn/	Flower	Decoction	Oral	Anemia, fever, dizziness, stomachache
3696	Malvaceae	Alcea arbelensis	/gɔ:l-e xætmr/	Flower	Infusion, Decoction, Crude	Oral, Topical	Constipation, coughs, sores
3435	Malvaceae	Alcea calvertii Boiss.	/gɔ:l-e xætmr/	Flower	Maceration	Oral	Respiratory system, coughs, infection, asthma
3438	Malvaceae	Alcea tarica Pakravan. & Ghahremani	/gɔ:l-e xætmr/	Flower	Infusion, Decoction, Extraction	Oral, Inhalation	Throat, joint pains, fever, respiratory system
3415	Malvaceae	Alcea flavovirens (Boiss. & Buhse) Iljin	/xætmr/	Flower	Decoction	Oral	Stomachache
3387	Malvaceae	Alcea koelzii I. Riedl.	/go:l-e xætmr/	Flower	Decoction	Oral	Infection, respiratory system
3392	Malvaceae	Alcea kurdica Alef.	/gɔ:l-e xætmr/	Flower	Infusion	Oral	Carminative- veterinary, coughs
3399	Malvaceae	Alcea rechingeri (Zohary) I. Riedl	/xætmr/	Flower	Decoction	Oral	Respiratory system
3440	Alliaceae	Allium iranicum (Wendelbo) Wendelbo	/si:r-e væhʃr/	Bulb, Leaf	Decoction	Oral	Hypothermia, kidney stone, carminative
3457	Rosaceae	Amygdalus communis L.	/ba:da:m/	Seed	Crude	Topical, Oral	Joint pains, osteoporosis, hypoglycemia, cramp
3444	Rosaceae	Amygdalus lycioides Spach	/ba:da:m-e væhʃr/	Fruit, Seed	Crude	Oral	Hyperlipidemia, hypoglycemia
3432	Boraginaceae	Anchusa azurea Mill.	/gɔ:lku:/	Flower, Root	Decoction	Oral	nervous system, asthma
3412	Apiaceae	Anethum graveolens L.	/ʃevrd/	Flower, Leaf, Aerial Part	Infusion	Oral	Cold, hyperlipidemia, hypertension
3660	Asteraceae	Arctium minus (Hill) Bernh.	/tɔ:gʌ bærg/	Leaf & Root	Extraction	Oral	Skin, diabetes, infection

Voucher Number	Family	Scientific Name	Local Name's Pronunciation	Plant part	Method of Preparation	Administration Route	Use
3456	Rosaceae	Armeniaca vulgaris Lam.	/zærda:lu:/	Fruit	Crude	Oral	Anthelmintic
3639	Fabaceae	Astragalus verus Olivier	/gævæn/	Aerial part & Leaf	Maceration	Topical, Oral	Hair, coughs
3672	Asteraceae	Centaurea depressa M. B.	/gɔ:l ku:/	Aerial Part	Crude, Decoction	Topical	Injuries, hair, skin
3423	Asteraceae	Centaurea solstitialis L.	/ʧævertekʌnr/	Whole Plant	Decoction	Oral	Kidney Stone
3661	Rosaceae	Cerasus vulgaris Miller	/AlbAlu/	vegetati ve part	Decoction	Oral	Kidney Stone
3448	Ranunculaceae	Ceratocephal us falcata (L.) Pers	/peyko:L/	Spine, Aerial Part	Decoction	Oral	Kidney Stone
3439	Chenopodiaceae	Chenopodium album L.	/sælmʌntære/	Leaf	Crude, Decoction	Oral	Hyperthermia, carminative, respiratory system
3443	Fabaceae	Cicer anatolicum Alef.	/nɔ:xɔ:d srya: væhʃr/	Whole Plant, Fruit	Decoction	Oral	Diarrhea, kidney stone, constipation
3648	Asteraceae	Cichorium intybus L.	/Kasnr/	Aerial Part, Root	Infusion, Decoction, Extraction	Oral	Respiratory system, hypertension, fever and chills, kidney stone
3426	Cucurbitaceae	Citrullus lanatus (Thumb.) Matsum & Nakai	/hendeva:ne deym/	Fruit	Cooked	Oral	Kidney stone
3646	Convolvulaceae	Convolvulus arvensis L.	/Lu: Lu:/	Aerial Part	Infusion	Oral	Liver, hypercholia
3653	Apiaceae	Coriandrum sativum L.	/geʃni:z/	Aerial Part, Seed	Extraction	Oral	Hyperlipidemia, diabetes, carminative- veterinary
3669	Apiaceae	Echinophora platyloba DC.	/dara du:rax/	Leaf	Extraction	Oral	Cold
3668	Boraginaceae	Echium amoenum Fisch. & C. A. Mey.	/gɔ:lga:vzæbʌn/	Flower	Infusion	Oral	Nervous system, sedative, cold
3452	Elaeagnaceae	Elaeagnus angustifolia L.	/serendgek/	Seed, Fruit	Crude	Oral	Osteoporosis, diarrhea

Aerial Part

Leaf

Seed

Aerial

Part,

Leaf

Aerial

Part

/xæzejnæxt/

/www.rjnami/

/ra:zrya:ne/

/ʃʌhtære/

/ælæfdʒu:ʃ/

Crude

Crude

Decoction,

Infusion

Crude, Extraction,

Infusion

Crude

Topical, Oral

Topical

Oral

Topical, Oral

Topical

Falcaria

vulgaris

Bernh.
Falcaria
vulgaris
Bernh.

Foeniculum

vulgare Mill.

Fumaria

asepala

Boiss.

Galium verum

3652

3446

3667

3678

3430

Apiaceae

Apiaceae

Apiaceae

Fumariaceae

Rubiaceae

Wound, stomachache

wound
Gallstones,

lactation stimulant,

carminative Infection, sores,

blood system

disorders,

infection, skin

Wound

Table 1. Continued

Voucher Number	Family	Scientific Name	Local Name's Pronunciation	Plant part	Method of Preparation	Administration Route	Use
3442	Fabaceae	Glycyrrhiza glabra L.	/ʃi:rrn bæyлп/	Root, Latex	Decoction	Oral, Topical	Gastric ulcer, stomachache, joint pains, wound, inflammation, gastric ulcer, fracture
3644	Asteraceae	Gundelia tournefortii L.	/kæŋær/	Aerial Part	Extraction	Oral	Hyperlipidemia
3647	Hypericaceae	Hypericum perforatum L.	/gɔ:lə tʃa:yr/	Flower	Infusion	Oral	Nervous system, pains
3665	Juglandaceae	Juglans regia L.	/gerdu:/	Leaf	Crude	Topical	Pains, diabetes
3451	Oleaceae	Ligustrum ovalifolium Hassk.	/bærg-e nɔ:/	Seed, Flower	Crude, Infusion	Oral	Hypercholia, vomiting, diarrhea
3663	Linaceae	Linum album Ky. Ex Boiss.	/kæm/	Aerial Part, Leaf, Stem	Crude	Topical	Fracture, wart
3699	Malvaceae	Malva sylvestris L.	/tu:le/	Flower, Leaf	Infusion, Decoction	Oral	Constipation, stomachache, hair, coughs
3408	Fabaceae	Medicago sativa L.	/jo:ndze/	Leaf	Extraction, Decoction	Oral	Heart disease, coagulation, stomachache
3433	Fabaceae	Melilotus officinalis (L.) Desr.	/dæle jɔ:nʤe/	Aerial Part, Leaf	Decoction, Juice	Oral	Hypoglycemia, hypotension, coagulation, wound, hypercholia
3417	Lamiaceae	<i>Mentha</i> longifolia (L.) Hudson	/pu:ne/	Aerial Part, Leaf, Flower	Extraction, Decoction, Crude	Oral	Carminative, vomiting, stomachache, hypertension, diarrhea, poisoning, asthma, fever
3414	Lamiaceae	Mentha spicata L.	/næna:/	Leaf, Arrial part, Flower, Stem	Extraction	Oral	Diarrhea, stomachache, nausea
3675	Lamiaceae	Nepeta crispa Willd	/mefrʌh/	Aerial Part	Infusion	Oral	Hypothermia
3640	Lamiaceae	Nepeta crispa Willd	/mefrʌh/	Aerial Part	Infusion, Decoction	Oral	Nervous system, diarrhea
3418	Fabaceae	Ononis spinosa L.	/gælem bʌrmʌʤr/	Leaf, Root	Decoction	Oral, Topical	Stomachache, skin, pains
3450	Orchidaceae	Orchis palustris Jacq.	/sæəlæb/	Leaf	Crude	Oral	Respiratory system
3437	Liliaceae	Ornithogalum brachystachys C. Koch	/gi:la:ve/	Leaf	Cooked	Oral	Infection, anthelmintic
3421	Papaveraceae	Papaver argemone L.	/su:r tfæŋr/	Flower, Seed	Decoction, Infusion, Crude	Oral	Headache, coughs, drug dependence
3447	Rosaceae	Persica vulgaris Mill.	/hɔ:lu:/	Leaf	Crude	Anal	Hemorrhoids
3650	Fabaceae	Phaseolus vulgaris L.	/lu:bi:/	Seed	Crude		Respiratory system
3698	Plantaginaceae	Plantago lanceolata L.	/rægki:ʃe/	Leaf, Seed	Crude, Maceration	Topical, Orally	Scabies, throat, wound, hemorrhage, infection

Voucher	Family	Scientific	Local Name's	Plant	Method of	Administration	Use
Number	гашпу	Name	Pronunciation	part	Preparation	Route	Use
3385	Plantaginaceae	Plantago major L.	/ba:rhæŋ/	Seed	Infusion	Oral	Respiratory system
3643	Platanaceae	Platanus orientalis L.	/tʃena:r/	Leaf	Infusion	Oral	Fever
3664	Portulacaceae	Portulaca oleracea L.	/xɔ:rfe/	Aerial Part, Leaf, Seed	Crude	Oral, Topical	Skin
3671	Anacardiaceae	Rhus coriaria L.	/sɔ:ma:ɐ/	Fruit, Seed	Crude, Maceration	Oral	Wound, diabetes, hyperlipidemia
3658	Rosaceae	Rosa damascena Mill.	/rɔ:z/	Flower	Extraction, infusion,	Oral	Stomachache, constipation
3453	Rosaceae	Sanguisorba minor Scop.	/reveleks/	Bulb, Root	Decoction	Oral	Hypothermia, infection, hemorrhoids
3454	Asteraceae	Senecio vulgaris L.	/ka:hu ku:hr/	Whole Plant	Decoction	Oral	Drug dependence
3409	Brassicaceae	Sisymbrium brassiciforme C. A. Mey	/xa:kʃi:r/	Seed	Maceration	Oral	Hyperthermia, fever, cold
3403	Brassicaceae	Sisymbrium gaubae Rech. f. & Bornm.	/xa:kʃi:r/	Seed	Extraction	Oral	Constipation, hyperthermia
3697	Solanaceae	Solanum tuberosum L.	/si:b zæmi:nr/	Root Tuber	Juice	Oral	Gastric ulcer
3384	Fabaceae	Sophora alopecuroides L.	/ʃi:rrn bæyʌn/	Root	Crude	Topical	Fracture
3642	Lamiaceae	Stachys lavandulifolia Vahl.	/tulkrdʒe/	Flower, Aerial part	Infusion, Decoction, Extraction	Oral, Topical	Pains, nervous system, cold, burn hypertension, infection, hyperlipidemia, stomachache, carminative
3659	Asteraceae	Tanacetum parthenium (L.) Schultz- Bip.	/sara kelkana/	Flower	Extraction, Infusion	Oral, Topical	Headache, hair, nervous system, kidney, sedative, headache
3641	Lamiaceae	Thymus lancifolius Celak.	/Azɔ:rbe/	Aerial Part	Infusion, Extraction	Oral	Fever, cold, stomachache, sedative, gastric ulcer, hypothermia, carminative
3428	Asteraceae	Tragopogon rechingeri M. Ownbey	/ʃeng/	Leaf, Aerial Part	Cooked, Crude	Oral	Anemia, stomachache
3429	Asteraceae	Tripleurosper mum disciforme (C. A. Mey.) Schultz	/ri:ʃe gæzr/	Flower	Decoction	Oral	Kidney stone
3390	Urticaceae	Urtica dioica L.	/gæzæne/	Leaf	Crude, infusion, Decoction	Topical, Oral	Pains, kidney stone, diabetes, hypoglycemia
3655	Scrophulariaceae	Verbascum macrocarpus Boiss.	/xærgu:ʃæk/	Aerial Part	Juice	Topical	Hair

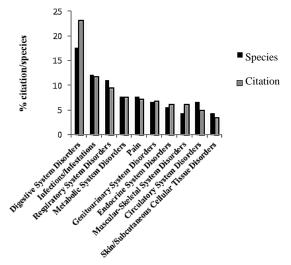


Figure 3. Percentage of species and citation in each use category

IAR was calculated in order to assess reliability and consistency of medicinal plant uses. Culturally important plants were those that were used by a large number of healers for the same category of indigenous use, while plants that were cited as useful by only one or two informants were considered to be of low cultural importance [23]. The highest value of IAR was related to the use category of pregnancy/ birth/ puerperium disorders. In five use categories (inflammation. mental disorders. defined symptoms, nutritional disorders and sensory system disorders) the number of plants and the number of citations for each species, in each use category were the same, which resulted to the value zero for IAR. That means there was no agreement between informants on the use of species. A similar observation was reported in an ethnobotanical study of Hani ethnicity located in Yunnan, China [13]. Interestingly, the number of species and the number of citations was the highest in digestive system category, but it did not show the highest value in the IAR ranking (table 2).

Quantitative data collection from ethnobotanical studies is turning to be essential for further information evaluation and for carrying out more comparisons between ethnobotany works that use the same methodology.

The highest number of informants was ten which belonged to *Thymus lancifolius Celak*. (figure 4). It means the plant was the most known plant in this province. *Stachys lavandulifolia* Vahl. showed the maximum number of use-reports (figure 5).

Ethnobotanical indices of RFC and CI also showed the highest number in *Thymus lancifolius* Celak. and *Stachys lavandulifolia* Vahl., respectively (table 3).

 Table 2. Informant agreement factor for different use categories

categories			
Use Category	nur	nt	IAR
Digestive System Disorders	61	32	0.4833
Infections/Infestations	31	22	0.3
Respiratory System Disorders	25	20	0.2083
Metabolic System Disorders	20	14	0.3158
Pain	19	14	0.2778
Genitourinary System Disorders	18	12	0.3529
Muscular-Skeletal System Disorders	16	8	0.5333
Endocrine System Disorders	16	10	0.4
Circulatory System Disorders	13	12	0.0833
Skin/Subcutaneous Cellular Tissue Disorders	9	8	0.125
Injuries	6	5	0.2
Inflammation	6	6	0
Blood System Disorders	6	4	0.4
Poisoning	4	3	0.3333
Mental Disorders	4	4	0
Nervous System Disorders	3	2	0.5
Pregnancy/Birth/Puerperium Disorders	2	1	1
Sensory System Disorders	1	1	0
Nutritional Disorders	1	1	0
Defined Symptoms	1	1	0

 n_t = number of taxa, n_{ur} = number of citation in each use category; IAR= informant agreement ratio

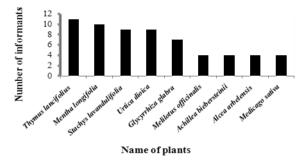


Figure 4. Species with the highest number of informants

RFC directly depends on the number of informants mentioning the use of the plant. The CI index measure is independent to the number

of informants and considers diversity of use. Culturally important plants are those that are used

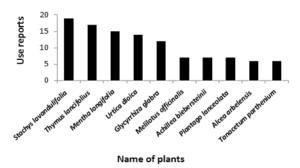


Figure 5. Species with the highest number of use reports

Table 3. The highest value of RFC and CI in plants

NO.	Scientific Name	CI	RFC
1	Stachys lavandulifolia Vahl.	0.358	0.17
2	Thymus lancifolius Celak.	0.321	0.208
3	Mentha longifolia (L.) Hudson	0.283	0.189
4	Urtica dioica L.	0.264	0.17
5	Glycyrrhiza glabra L.	0.226	0.132
6	Achillea biebersteinii Afan	0.132	0.075
7	Melilotus officinalis (L.) Desr.	0.132	0.075
8	Alcea arbelensis Boiss. & Hausskn	0.113	0.075
9	Ceratocephalus falcata (L.) Pers	0.094	0.075
10	Medicago sativa L.	0.094	0.075

by a large number of people for the same category of use [24]. In this paper we focused mainly on species by medicinal uses, but some species had other interests; mostly as food. From the 50 species reported in this paper, thirty- eight plants had both medicinal and non-medicinal uses. Most of the edible plants were used as food additives. Five species including *Medicago sativa* L., *Chenopodium album* L., *Mentha spicata* L., *Mentha longifolia* L., *Tragopogon rechingeri* M. Ownbey, were used as raw vegetables.

Two species including Rumex acetosa L. and Heracleum persicum Desf. ex Fischer were recorded only as edible plants. Sophora alopecuroides L. was used as insecticide and fungicide. Elaeagnus angustifolia L. and Ononis spinosa L. were used for producing colors and Alcea tarica Pakravan. & Ghahremani was used as detergent.

30 plants from 50 species such as *Achillea biebersteinii* Afan, *Senecio vulgaris* L. *Thymus lancifolius* Celak. were used for feeding animals in this region. This might be a big threat for these plants. Special attention should be given to protect these species of the region.

Recognition of plants in each province helps in better identification of restorable natural resources and characteristics of the medicinal plants and their applications. Hamedan province has good ethnobotanical potential for medicinal plants. It is a suitable place for further ethnobotanical and ethnopharmacological studies. We are aware that this study was not exhaustive. More similar studies are necessary to gather ethnobotanical knowledge, including all kinds of usefull plants, in the various regions of Hamedan province.

Acknowledgements

This research was supported by grants 140 and 148 from Traditional Medicine and Materia Medica Research Center, Shahid Beheshti University of Medical Sciences, Tehran, Iran. We are grateful to all of the kind people of Hamedan and Tuyserkan who assisted us during the process of the study. The authors also wish to thank Mr. Hasan Moumivand and Mr. Hojat Ghahremaninejad for their assistance in collecting the plants.

Declaration of interest

The authors declare that there is no conflict of interest. The authors alone are responsible for the content of the paper.

References

- [1] Teklehaymanot T, Giday M. Ethnobotanical study of medicinal plants used by people in Zegie peninsula, northwestern Ethiopia. *J Ethnobiol Ethnomed*. 2007; 3: 12.
- [2] Motlhanka DM. Ethnobotanical survey of medicinal plants of Tswapong north, in eastern Botswana: a case of plants from Mosweu and Seolwane villages. *European J*

- Med Plant. 2013; 3(1): 10-24.
- [3] Nadembega P, Boussimb JI, Nikiemac JB, Polia F, Antognonia F. Medicinal plants in Baskoure, Kourittenga province, Burkina Faso: An ethnobotanical study. *J Ethnopharmacol*. 2011; 133(2): 378-395.
- [4] Mirdeilami SZ, Barani H, Mazandarani M, Heshmati GA. Ethnopharmacological survey of medicinal plants in Maraveh Tappe region, north of Iran. *Iran J Plant Physiol.* 2011; 2(1): 325-336.
- [5] Ahvazi M, Khalighi-Sigaroodi F, Charkhchiyan MM, Mojab F, Mozaffarian V, Zakerif H. Introduction of medicinal plants species with the most traditional usage in Alamut region. *Iran J Pharm Res.* 2012; 11(1): 185-194.
- [6] Behzad S, Pirani A, Mosaddegh M. Cytotoxic activity of some medicinal plants from Hamedan district of Iran. *Iran J Pharm Res.* 2014; 13(supplement): 199-205.
- [7] Shokri M, Safaian N. The study of medicinal plants in Mazandaran (northern Iran). *Acta Hortic*. 1993; 33: 165-174.
- [8] Miraldi E, Ferri S, Mostaghimi V. Botanical drugs and preparations in the traditional medicine of west Azarbaijan (Iran). *J Ethnopharmacol*. 2001; 75(2-3): 77-87.
- [9] Naghibi F, Mosaddegh M, Mohammadi Motamed S. Labiatae family in folk medicine in Iran: from ethnobotany to pharmacology. *Iran J Pharm Res.* 2005; 4(2): 63-79.
- [10] Reyahi-Khoram M, Karami-Nour M. A case study on environmental evaluation and planning for range and forest management by means of geographic information system (GIS). *J Agric Sci Technol*. 2010; 4 (6): 57-62.
- [11] Kalvandi R, Safikhani K, Najafi Gh, Babakhanlo P. Identification of medicinal plants of Hamedan province. *Iran J Med Aroma Plant*. 2007; 23(3): 350-373.
- [12] Naghibi F, Esmaeili S, Malekmohammadi M, Hassanpour A, Mosaddegh M. Ethnobotanical survey of medicinal plants used traditionally in two villages of Hamedan

- city. Res J Pharmacogn. 2014; 1(3): 7-14.
- [13] Ghorbani A, Langenberger G, Feng L, Sauerborn J. Ethnobotanical study of medicinal plants utilized by Hani ethnicity in Naban River Watershed National Nature Reserve, Yunnan, China. *J Ethnopharmacol*. 2011; 134(3): 651-667.
- [14] Cook FEM. *Economic botany data collection standard*. Richmond: Royal Botanic Gardens, Kew, 1995.
- [15] Mosaddegh M, Naghibi F, Moazzeni H, Pirani A, Esmaeili S. Ethnobotanical survey of herbal remedies traditionally used in Kohghiluyeh va Boyer Ahmad province of Iran. *J Ethnopharmacol*. 2012; 141(1): 80-95.
- [16] Tardio J, Pardo-de Santayana M. Cultural importance indices: a comparative analysis based on the useful wild plants of southern Cantabria (northern Spain). *Economic Botany*. 2008; 62(1): 24-39.
- [17] Trotter RT, Logan MH. Informant consensus: a new approach for identifying potentially effective medicinal plants. In: Etkin, N.L. (Ed.), Plants in indigenous medicine and diet. New York: Redgrave Publishing Company, 1986.
- [18] Collins S, Martins X, Mitchell A, Teshome A, Arnason JT. Quantitative ethnobotany of two East Timorese culture. *Economic Botany*. 2006; 60(4): 347-361.
- [19] Safa O, Soltanipoor MA, Rastegar S, Kazemi M, Nourbakhsh Dehkordi Kh, Ghannadi A. An ethnobotanical survey on Hormozgan province, Iran. Avicenna J Phytomed. 2013; 3(1): 64-81.
- [20] Rajaei P, Mohamadi N. Hezar Mountain allocated in south east of Iran. *Iran J Pharm Res*. 2012; 11(4): 1153-1167.
- [21] Sharififar F, Moharam-Khani MR, Moattar F, Babakhanloo P, Khodami M. Ethnobotanical study of medicinal plants of Joopar Mountains of Kerman province, Iran. *J Kerman Univ Med Sci.* 2014; 21(1): 37-51.
- [22] Ghorbani A. Studies on pharmaceutical

- ethnobotany in the region of Turkmen Sahra, north of Iran (Part 1): general results. *J Ethnopharmacol.* 2005; 102(1): 58–68.
- [23] Heinrich M, Ankli A, Frei B, Weimann C, Sticher O. Medicinal plants in Mexico:
- healers's consensus and cultural importance. *Soc Sci Med.* 1998; 47(11): 1859-1871.
- [24] Hoffman B, Gallaher T. Importance indices in ethnobotany. *Ethnobotany Res Appl.* 2007; 5: 201-218.