

# DENVER GOLD GROUP presents

The 28th GOLD FORUM

BROADMOOR HOTEL, COLORADO SPRINGS, CO







# DENVER GOLD GROUP presents The 28th GOLD FORUM



Α	Acacia Mining	
	Agnico Eagle	
	African Gold Group	
	Alacer Gold Corp	
	Alamos Gold	
	Alexco Resource Corp	
	Alio Gold Inc.	
	Almaden Minerals Ltd	
	Amarillo Gold.	
	Americas Silver Corp	
	AngloGold Ashanti Ltd.	
	Argonaut Gold Inc	
	Arizona Mining	
	ATAC Resources Ltd.	
	Atlantic Gold Corporation	
	Aurcana Corp	
	AuRico Metals	
	Auryn Resources	
	Avino Silver & Gold Mines Ltd	
В	B2Gold Corp	
_	Balmoral Resource	
	Barrick Gold	
	Beadell Resources	
	Bear Creek Mining	
	Blackham Resources	
	Bluestone Resources	
	Brio Gold	
	Buenaventura	
С	Caledonia Mining	
	Calibre Mining	
	Cardinal Resources	
	Centamin plc	
	Centerra Gold Inc	23
	Coeur Mining, Inc	24
	Condor Gold	132
	Contact Gold	133
	Continental Gold Inc.	
	Corvus Gold Inc.	
D	Dalradian Resources Inc	
	Detour Gold Corp.	
	<u>Dominion Diamond Corporation</u>	27
	Doray Minerals Ltd	
	<u>Dundee Precious Metals</u>	29
E	Eastmain Resources	
	Ely Gold	
	Erdene Resource Development	
	Euro Sun Mining Inc.	
	Evolution Mining	
F	First Majestic Silver Corp.	
	First Mining Finance	
	Fortuna Silver Mines Inc.	
	Franco-Nevada Corporation	
	Fresnillo plc.	
	GFG Resources Inc.	
G	GoGold Resources	
	Gold Fields Ltd	
	Gold Resource Corporation	
	Gold Road Resources	
	Gold Standard Ventures Corp	
	Goldcorp Inc.	43

	Golden Queen Mining Co. Ltd	
	Gold Ougst Mining Corp.	
	GoldQuest Mining Corp	
	Gran Colombia Gold	
	Granada Gold Mine	
	Great Panther Silver Limited	
	Guyana Goldfields Inc.	
Н	Harmony Gold Mining Company Ltd	
	Harte Gold	
	Hecla Mining Company	
	Hochschild Mining plc	50
ı	IAMGOLD Corp	<u>51</u>
	Independence Group	52
	Integra Resources	148
	International Tower Hill Mines Ltd	149
	INV Metals	150
K	Kingsgate	
	Kinross Gold Corp	
	Kirkland Lake Gold	
	Klondex Mines	
L	Leagold	
	Lundin Gold	
	Lydian International	
М	MAG Silver Corp	
	Mandalay Resources Corp.	
	Marlin Gold Mining	
	Midas Gold Corp	
	Mountain Province Diamonds	
	Mundoro Capital Inc	
N	Nevsun Resources Ltd	
	New Gold Inc.	
	NewCastle Gold.	
	Newcrest Mining Ltd.	
	Newmont Mining Corp	66
	NGEx Resources	156
	Nordgold	67
	North American Palladium Ltd	
	Northern Dynasty Minerals	69
	Northern Star Resources Limited	70
	Northern Vertex Mining Corp	
	NOVAGOLD	77 A
	Novo Resources Corp.	
0	OceanaGold Corp.	
	Orla Mining	
	Orosur Mining	
P	Osisko Gold Royalties Ltd.	
Р	Paramount Gold Nevada	
	Perseus Mining Limited	
	Pershing Gold	
	Platinum Group Metals Ltd	
	Polymetal	
	Polyus	
	Precipitate Gold	
	Premier Gold Mines Ltd.	
	Pretium Resources Inc.	
	Primero Mining Corp	
	Probe Metals Inc	
	Pure Cold Mining	145

	Randgold Resources85	
	Red 5 Limited86	2
	Regis Resources Ltd. 87	
	Resolute Mining Limited	
	Richmont Mines Inc. 89	
	Rio2166	
	RNC Minerals 90	
	Roxgold Inc. 91	
	Royal Gold Inc. 92	
	Rubicon Minerals Corporation167	
	Rupert Resources	
	Rye Patch Gold Corp169	
S	Sabina Gold & Silver Corp	
	Sandstorm Gold	
	Saracen Mineral Holdings Ltd95	
	Seabridge Gold96	
	<u>SEMAFO97</u>	
	Sibanye-Stillwater98	
	Sierra Metals Inc99	
	Silvercorp Metals Inc100	1
	SSR Mining Inc101	
	St Barbara Ltd	
	Stornoway Diamond104	
	Superior Gold105	
T	Tahoe Resources Inc106	
	<u>Teranga Gold</u>	
	TMAC Resources Inc108	
	Torex Gold Resources Inc	
	Treasury Metals	
	<u>Trek Mining172</u>	
٧	Victoria Gold Corp173	
	Vista Gold Corp110	
W	Wellgreen Platinum	
	Wesdome111	
	West African Resources Ltd175	
	Western Copper and Gold176	
	Westgold Resources112	
	Wheaton Precious Metals113	
	White Gold Corp177	
Υ	Yamana Gold114	
Z	Zijin Mining115	



Acacia Mining plc is Tanzania's largest gold miner and one of the largest producers of gold in Africa. We have three producing mines, all located in Northwest Tanzania: Bulyanhulu, Buzwagi, and North Mara, and a portfolio of exploration projects in Kenya, Burkina Faso and Mali.

### **IR Contact**

Giles Blackham +44 (20) 7129-7150 gblackham@acaciamining.com www.acaciamining.com

### Address

No. 1 Cavendish Place, 5th Floor London W1G 0QF United Kingdom

### **Cautionary Information**

© Copyright 2017, Denver Gold Group & Acacia Mining Although every care has been taken to ensure that this data is accurate, Denver Gold Group cannot accept responsibility for sourcing variances,

accept responsibility for sourcing variances, mistakes, errors or omissions or for any action taken in reliance thereon. Use of this data is governed by Denver Gold Group's Terms of Use.

Cautionary Statement Regarding
Forward Looking Statements, Including
Outlook
View online

# **Acacia Mining**London Stock Exchange : ACA

Last Updated: September 7, 2017 - View this profile in more detail online

 Status:
 Producer

 Primary Mineral:
 Gold

 Primary Country of Operation:
 Tanzania

 Other Countries of Operation:
 Burkina Faso, Kenya, Mali

### **Value Drivers**

800000

700000

600000

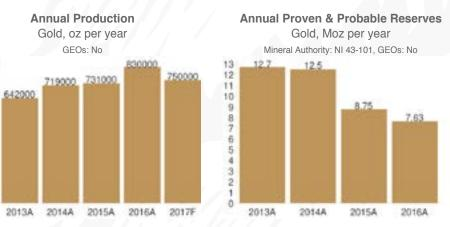
500000 400000

300000

200000

100000

- · High-quality portfolio of assets
- Exciting exploration portfolio across Africa
- · Disciplined allocator of capital



All data is attributable unless otherwise stated in footnotes. Mineral resources are exclusive of reserves unless otherwise stated in footnotes.

### **Top Shareholders**

- Barrick Gold Corporation
- · Blackrock Investment Management
- · Majedie Investment Management

### Management

COO:

Chairman: Kelvin Dushnisky
CEO: Bradley Gordon
CFO: Andrew Wray

Mark Morcombe

### **Capital Structure**

Common Shares Outstanding:	410,085,499
Float (%):	36.10
Fully Diluted Shares:	410,085,499

### Stock as of Sep 11, 2017 9:29 AM MST | Exchange: London Stock Exchange

Last Trade: Sep 11, 2017 9:14 AM MST	Local: GBP	Ch. Since Last	CAD
Last Price	1.84	-0.083, -4.3229%	2.94
52-Wk High	5.11	5.19	8.17
52-Wk Low	1.53	1.61	2.44
Market Cap	753.33 M	753.33 M	1.21 B

www.denvergold.org www.denvergold.org









## **AGNICO EAGLE**

Agnico Eagle is a senior Canadian gold mining company that has produced precious metals since 1957. Its eight mines are located in Canada, Finland and Mexico, with exploration and development activities in each of these regions as well as in the United States and Sweden. The Company and its shareholders have full exposure to gold prices due to its long-standing policy of no forward gold sales. Agnico Eagle has declared a cash dividend every year since 1983.

### IR Contact

Brian Christie +1 (416) 947-1212 brian.christie@agnicoeagle.com www.agnicoeagle.com

### **Address**

145 King Street East, Suite 400 Toronto, ON M5C 2Y7 Canada

### **Cautionary Information**

© Copyright 2017, Denver Gold Group & Agnico Eagle Mines Limited Although every care has been taken to ensure that this data is accurate, Denver Gold Group cannot accept responsibility for sourcing variances, mistakes, errors or omissions or for any action taken in reliance thereon. Use of this data is governed by Denver Gold Group's Terms of Use.

Cautionary Statement Regarding Forward Looking Statements, Including Outlook

View online

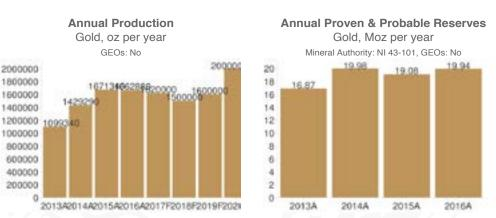
# **Agnico Eagle Mines Limited**Toronto Stock Exchange : AEM

Last Updated: September 8, 2017 - View this profile in more detail online

Status:	Producer
Primary Mineral:	Gold
Secondary Mineral:	Silver
Primary Country of Operation:	Canada
Other Countries of Operation:	Finland, Mexico, United States

### **Value Drivers**

- Guidance was exceeded for the fifth consecutive year 2016 payable gold production was 1,662,888 ounces at total cash costs per ounce of \$573
- Amaruq and Meliadine approved for development; expected to start up in third quarter of 2019
- New four year guidance; gold production expected to increase from current levels to 2.0M ozs in 2020



All data is attributable unless otherwise stated in footnotes. Mineral resources are exclusive of reserves unless otherwise stated in footnotes.

### **Top Shareholders**

- BlackRock
- · Van Eck Associates Corporation
- First Eagle Investment Management, LLC

### Management

Chairman: CEO: CFO: James D. Nasso Sean Boyd David Smith

### **Capital Structure**

Common Shares Outstanding:	230,798,441
Float (%):	99.00
Fully Diluted Shares:	230,798,441

### Stock as of Sep 11, 2017 9:29 AM MST | Exchange: Toronto Stock Exchange

Last Trade: Sep 11, 2017 9:13 AM MST	Local: CAD	Ch. Since Last	USD
Last Price	60.63	-1.49, -2.3986%	49.93
52-Wk High	74.57	76.06	61.41
52-Wk Low	46.91	48.40	38.63
Market Cap	14.07 B	14.07 B	11.58 B



Alacer is a leading intermediate gold mining company, with an 80% interest in the world-class Çöpler Gold Mine in Turkey operated by Anagold Madencilik Sanayi ve Ticaret A.S., and the remaining 20% owned by Lidya Madencilik Sanayi ve Ticaret A.S. The Corporation's primary focus is to leverage its cornerstone Çöpler Mine and strong balance sheet to maximize portfolio value, maximize free cash flow, minimize project risk, and therefore, create maximum value for shareholders.

The Çöpler Mine is located in eastcentral Turkey in the Erzincan Province, approximately 1,100 kilometers southeast from Istanbul and 550 kilometers east from Ankara, Turkey's capital city.

Alacer is actively pursuing initiatives to enhance value beyond the current mine plan:

- Çöpler Oxide Production
  Optimization Expansion of the
  existing heap leach pad to 58 million
  tonnes continues to advance. The
  Corporation continues to evaluate
  opportunities to extend oxide
  production beyond the current
  reserves, including a new heap leach
  pad site to the west of the Çöpler
  Mine.
- Çöpler Sulfide Expansion Project –
  The Sulfide Project is under
  construction with first gold production
  projected in the third quarter 2018. The
  Sulfide Project is expected to deliver
  long-term growth with robust financial
  returns and adds 20 years of
  production at Çöpler. The Sulfide
  Project will bring Çöpler's remaining
  life-of-mine gold production to 4 million
  ounces at All-in Sustaining Costs
  averaging \$645 per ounce.
- The Corporation continues to pursue opportunities to further expand its current operating base and to become a sustainable multi-mine producer with a focus on Turkey. The systematic and focused exploration efforts in the Çöpler District, as well as in other regions of Turkey, are progressing. A maiden Mineral Resource estimate was released for Çakmaktepe and Bayramdere, and the Çöpler District remains the focus with the potential to

# **Alacer Gold Corp.**Toronto Stock Exchange: ASR

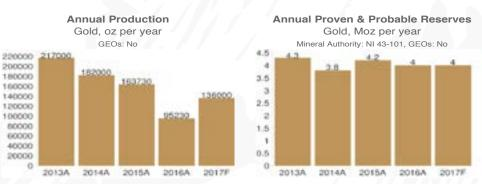
Last Updated: August 23, 2017 - View this profile in more detail online

Information is qualified - read footnotes

Status:	Producer
Primary Mineral:	Gold
Primary Country of Operation:	Turkey

### **Value Drivers**

- Alacer is a mid-tier gold producer and in 2017 the Çöpler Gold Mine is forecast to produce 160,000 to 180,000 ounces with Total Cash Costs of \$500 to \$550 per ounce.
- The Çöpler Sulfide Project is under construction, tracking below budget, and on schedule for first gold pour in Q3 2018. The Project extends Çöpler's mine life to year 2037.
- Upon completion of the Sulfide Project, Cöpler's forecasted life-of-mine production is 4.0 million ounces of gold at All-in Sustaining Costs averaging \$645 per ounce.



All data is attributable unless otherwise stated in footnotes. Mineral resources are exclusive of reserves unless otherwise stated in footnotes.

### **Top Shareholders**

- JCP Investment Partners
- Van Eck Associates Corporation
- M&G Investment Management Company

### Management

Chairman: President & CEO: CFO: COO: Edward C. Dowling Rodney P. Antal Mark E. Murchison Stewart Beckman

### Capital Structure

Common Shares Outstanding:	293,091,028
Float (%):	90.00
Restricted Stock Units:	2,655,853
Fully Diluted Shares:	295,746,881

### Stock as of Sep 11, 2017 9:29 AM MST | Exchange: Toronto Stock Exchange

Stock of or sep 11/ 2017 7:27	Auth man   Exchange in	or onto brock Exchange	
Last Trade: Sep 11, 2017 9:09 AM MST	Local: CAD	Ch. Since Last	USD
Last Price	2.19	-0.065, -2.8889%	1.80
52-Wk High	3.79	3.86	3.12
52-Wk Low	1.75	1.82	1.44
Market Cap	640.40 M	640.40 M	527.39 M

### **Notes**

All-in Sustaining Costs per ounce is a non-IFRS performance measure with no standardized definition under IFRS. For further information and a detailed reconciliation to IFRS, please see the "Non-IFRS Measures" section of the most current MD&A.

Detailed information regarding the Sulfide Project, including the material assumptions on which the forward-looking financial information is based, can be found in the Technical Report dated June 9, 2016 entitled "Çöpler Mine Technical Report," available or www.sedar.com and on www.asx.com.au.

Detailed information regarding the Çöpler District Mineral Resource can be found in the press release entitled "Alacer Gold Announces Additional Exploration Results for Çakmaktepe and an Initial Mineral Resource in the Çöpler District," dated December 19, 2016, available on www.sedar.com and on www.asx.com.au.







add oxide production in 2018 utilizing the existing Cöpler infrastructure. In the region, work has commenced on a Definitive Feasibility Study for the Gediktepe Project and is expected to be complete in June 2018.

IR Contact

Lisa Maestas +1 (303) 292-1299 Lisa.Maestas@AlacerGold.com www.AlacerGold.com

7001 E Belleview Ave, Suite 800 Denver, CO 80237 United States

### **Cautionary Information**

© Copyright 2017, Denver Gold Group & Alacer Gold Corp. Although every care has been taken to ensure that this data is accurate, Denver Gold Group cannot accept responsibility for sourcing variances, mistakes, errors or omissions or for any action taken in reliance thereon. Use of this data is governed by Denver Gold Group's Terms of Use.

**Cautionary Statement Regarding** Forward Looking Statements, Including Outlook

View online

Additional information on the Gediktepe Project can be found in the press release entitled "Alacer Gold Announg for its Gediktepe Project Providing Future Growth," dated September 13, 2016, available on www.sedar.com an www.asx.com.au



TSX:AGI NYSE:AGI

Alamos is a Canadian-based intermediate gold producer with diversified production from three operating mines in North America. This includes the Young-Davidson mine in northern Ontario, Canada and the Mulatos and El Chanate mines in Sonora State, Mexico. Additionally, the Company has a significant portfolio of development stage projects in Canada, Mexico, Turkey, and the United States. Alamos employs more than 1,300 people and is committed to the highest standards of sustainable development.

### IR Contact

Scott Parsons +1 (416) 368-9932

sparsons@alamosgold.com www.alamosgold.com

### Address

181 Bay Street, Suite 3910 Toronto, ON M5J 2T3 Canada

### **Cautionary Information**

© Copyright 2017, Denver Gold Group & Alamos Gold

Although every care has been taken to ensure that this data is accurate, Denver Gold Group cannot accept responsibility for sourcing variances, mistakes, errors or omissions or for any action taken in reliance thereon. Use of this data is governed by Denver Gold Group's Terms of Use.

**Cautionary Statement Regarding** Forward Looking Statements, Including **Outlook** 

View online

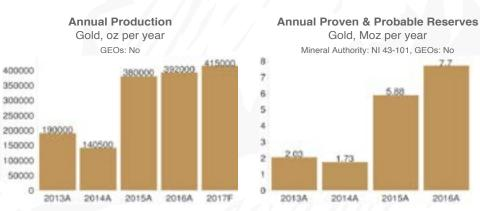
### **Alamos Gold** Toronto Stock Exchange : AGI

Last Updated: August 24, 2017 - View this profile in more detail online

Status:	Producer
Primary Mineral:	Gold
Primary Country of Operation:	Canada
Other Countries of Operation:	Mexico, Turkey, United States

### **Value Drivers**

- · Intermediate gold producer with diversified production and expanding margins from three operating mines in North America.
- · Peer leading growth profile with a strong portfolio of low-cost development projects.
- · Strong balance sheet to support growth.



All data is attributable unless otherwise stated in footnotes. Mineral resources are exclusive of reserves unless otherwise stated in

### Top Shareholders

- BlackRock
- · Franklin Resources

### · Van Eck Associates

### Management

Chairman: Paul J. Murphy President & CEO: John A. McCluskey Jamie Porter CFO: COO: Peter MacPhail

### **Capital Structure**

topitor structure	
Common Shares Outstanding:	300,616,248
Float (%):	100.00
Warrants Outstanding:	12,131,387
Restricted Stock Units:	2,923,422
Options Outstanding:	8,325,447
Fully Diluted Shares:	323,996,504

### Stock as of Sep 11, 2017 9:29 AM MST | Exchange: Toronto Stock Exchange

Last Trade: Sep 11, 2017 9:13 AM MST	Local: CAD	Ch. Since Last	USD
Last Price	8.79	-1.46, -14.2439%	7.24
52-Wk High	11.86	13.32	9.77
52-Wk Low	7.86	9.32	6.47
Market Cap	2.64 B	2.64 B	2.18 B

www.denvergold.org www.denvergold.org









Alexco owns 100% of the high-grade Keno Hill Silver District ("KHSD") in Canada's Yukon. From 2011-2013, Alexco operated Canada's only primary silver mine with annual silver production of approximately 2M ounces from its Bellekeno deposit.

Following suspension of operations in 2013 and subsequent discovery of two new high grade silver deposits, Alexco published an updated Preliminary Economic Assessment ("PEA") in March 2017 which anticipates the sequential development of four high grade silver deposits over an eight year mine life to produce more than a million tonnes with an average grade of 843 grams per tonne ("g/t"), 3.3% lead and 4.2% zinc. Silver production is anticipated to be approximately 3.5 million ounces per year. Recently Alexco restructured several operating and third party agreements including the innovative revision of its silver streaming agreement to a variable production payment arrangement driven off a combination of monthly silver prices and head grades.

In 2017 Alexco initiated underground development at its high grade Bermingham deposit with the intention of launching an underground exploration and in-fill drilling program later in the year while also advancing underground activity at the larger Flame & Moth discovery. Surface exploration programs in the vicinity of existing resources continue apace in anticipation of adding to the approximate 58 million ounce indicated resource. Further refinement of potential mining and silver output streams will be re-examined following completion of current field and underground programs.

Alexco also owns and operates Alexco Environmental Group (AEG), an independent group of environmental engineers and scientists with offices in Whitehorse, Vancouver, Toronto and Denver –Fort Collins. This cash flowing business focusses on environmental remediation of brownfield industrial and mining sites including the Keno Hill site, as well as wide ranging permitting and regulatory activity for a variety of clients in both Canada and the US.

8

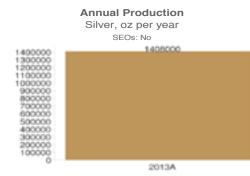
### **Alexco Resource Corp.** NYSE MKT : AXU

Last Updated: August 25, 2017 - View this profile in more detail online

Status:	Developer
Primary Mineral:	Silver
Secondary Mineral:	Galena (Lead)
Primary Country of Operation:	Canada
Other Countries of Operation:	United States

### **Value Drivers**

- · One of the highest-grade silver mining districts in the world, in a safe jurisdiction.
- Near term development decision with short runway to production, infrastructure in place
- Surface exploration programs in vicinity of existing resources continue anticipate adding to 58 million ounce indicated resource



All data is attributable unless otherwise stated in footnotes. Mineral resources are exclusive of reserves unless otherwise stated in footnotes.

### **Top Shareholders**

- · Alexco Officers and Directors
- Old Mutal Global Investors
- ETF Managers Group

### Management

Chairman:	Clynton R. Nauman
CEO:	Clynton R. Nauman
CFO:	Mike Clark
COO:	Brad Thrall

### **Capital Structure**

Common Shares Outstanding:	101,165,755
Float (%):	95.00
Warrants Outstanding:	5,096,704
Restricted Stock Units:	466,277
Options Outstanding:	6,555,999
Fully Diluted Shares:	113,284,735

### Stock as of Sen 11, 2017 9:29 AM MST | Exchange: NYSE MKT

Stock as of Sep 11, Zu17 7.Z7 F	un mai   Excilatige, Niae	MIXI	
Last Trade: Sep 11, 2017 9:12 AM MST	Local: USD	Ch. Since Last	CAD
Last Price	1.68	-0.06, -3.4483%	2.04
52-Wk High	2.12	2.18	2.57
52-Wk Low	1.10	1.16	1.34
Market Cap	169.96 M	169.96 M	206.38 M

### IR Contact

Lisa May +1 (604) 633-4888 |may@alexcoresource.com | www.alexcoresource.com

### Address

Suite 1225, Two Bentall Centre, 555 Burrard Street, Box 216 Vancouver, BC V7X 1M9 Canada

### **Cautionary Information**

© Copyright 2017, Denver Gold Group & Alexco Resource Corp.

Although every care has been taken to ensure that this data is accurate, Denver Gold Group cannot accept responsibility for sourcing variances, mistakes, errors or omissions or for any action taken in reliance thereon. Use of this data is governed by Denver Gold Group's Terms of Use.

Cautionary Statement Regarding
Forward Looking Statements, Including
Outlook
View online









Alio Gold is a Canadian gold mining company engaged in exploration, development and production in Mexico. Its principal assets include the producing San Francisco mine in Sonora, Mexico and the development stage Ana Paula project in Guerrero, Mexico. The Company also has a portfolio of other exploration properties, all of which are located in Mexico.

### **IR Contact**

Lynette Gould +1 (604) 638-8976

lynette.gould@alioggold.com www.aliogold.com

### Address

700 West Pender Street, Suite 615 Vancouver, BC V6C 1G8 Canada

### **Cautionary Information**

© Copyright 2017, Denver Gold Group & Alio Gold Inc.

Although every care has been taken to ensure that this data is accurate, Denver Gold Group cannot accept responsibility for sourcing variances, mistakes, errors or omissions or for any action taken in reliance thereon. Use of this data is governed by Denver Gold Group's Terms of Use.

### Cautionary Statement Regarding Forward Looking Statements, Including Outlook

View online

10

### Alio Gold Inc.

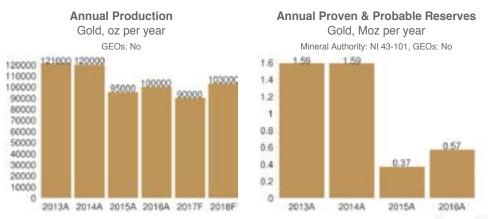
Toronto Stock Exchange: ALO

Last Updated: August 2, 2017 - View this profile in more detail online

Status:ProducerPrimary Mineral:GoldPrimary Country of Operation:Mexico

### **Value Drivers**

- · Generating cashflow from San Francisco Mine.
- Advancing high-grade, high margin Ana Paula development project.
- Platform for growth with approximately US\$75 million cash in treasury and no debt.



All data is attributable unless otherwise stated in footnotes. Mineral resources are exclusive of reserves unless otherwise stated in footnotes.

### Top Shareholders

- Lundin Group
- Goldcorp Inc.
- Konwave

### Management

Chairman: CEO: CFO: Bryan Coates
Greg McCunn
Colette Rustand

### **Capital Structure**

Common Shares Outstanding:	43,624,847
Float (%):	100.00
Warrants Outstanding:	6,851,000
Options Outstanding:	2,080,450
Fully Diluted Shares:	52,556,297

### Stock as of Sep 11, 2017 9:29 AM MST | Exchange: Toronto Stock Exchange

310CK 03 01 3CP 11/ 2017 7:27 71	in mist   Extending at 1010		
Last Trade: Sep 11, 2017 9:06 AM MST	Local: CAD	Ch. Since Last	USD
Last Price	5.32	-0.01, -0.1876%	4.38
52-Wk High	7.99	8.00	6.58
52-Wk Low	4.82	4.83	3.97
Market Cap	232.08 M	232.08 M	191.13 M



Americas Silver Corporation (TSX:USA) (NYSE"MKT":USAS) is a leading Canadian-based junior silver producer with assets in the Americas and a strong operating platform. Guidance for 2017 annual production is expected to be 2.0-2.5 million silver ounces and 5.0-5.5 million silver equivalent ounces at silver all-in sustaining costs of \$9.00- \$10.00 per ounce from its 100%-owned mines located in Mexico and the United States. Construction has commenced on the brownfield San Rafael Project located in Mexico, with commercial production expected late Q3, 2017.

### **IR Contact**

Andrea Totino +1 (416) 848-9503 atotino@americassilvercorp.com www.americassilvercorp.com

### Address

145 King St W, Suite 2870 Toronto, ON M5H1J8 Canada

### **Cautionary Information**

© Copyright 2017, Denver Gold Group & Americas Silver Corp.

Although every care has been taken to ensure that this data is accurate, Denver Gold Group cannot accept responsibility for sourcing variances, mistakes, errors or omissions or for any action taken in reliance thereon. Use of this data is governed by Denver Gold Group's Terms of Use.

### Cautionary Statement Regarding Forward Looking Statements, Including Outlook View online

# Americas Silver Corp. Toronto Stock Exchange: USA

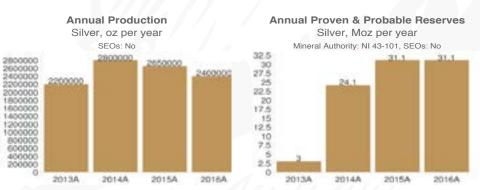
Last Updated: September 7, 2017 - View this profile in more detail online

Information is qualified - read footnotes

Status:	Producer
Primary Mineral:	Silver
Secondary Mineral:	Zinc
Primary Country of Operation:	United States
Other Countries of Operation:	Mexico

### alue Drivers

- Expected production of 2.0-2.5 million silver oz, and 5.0-5.5 million silver equivalent ounces in 2017 at \$9.00-\$10.00 all in sustaining costs.
- Executing on aggressive cost reductions and productivity improvements.
- Fully permitted San Rafael project remains on time for the start of production by the end of Q3, 2017.



All data is attributable unless otherwise stated in footnotes. Mineral resources are exclusive of reserves unless otherwise stated in footnotes.

### **Top Shareholders**

- M&G
- · Ingalls & Snyder
- · Mr. Eric Sprott

# Management Chairman:

President & CEO: CFO: COO: Alex Davidson Darren Blasutti Warren Varga Daren Dell

11

### **Capital Structure**

Common Shares Outstanding:	40,553,851
Float (%):	100.00
Warrants Outstanding:	6,091,324
Restricted Stock Units:	210,388
Options Outstanding:	2,361,263
Fully Diluted Shares:	49,216,826

### Stock as of Sep 11, 2017 9:29 AM MST | Exchange: Toronto Stock Exchange

Last Trade: Sep 11, 2017 9:12 AM MST	Local: CAD	Ch. Since Last	USD
Last Price	5.33	-0.42, -7.3043%	4.39
52-Wk High	6.11	6.53	5.03
52-Wk Low	3.01	3.43	2.48
Market Cap	212.71 M	212.71 M	175.17 M

### Notes

Please refer to Forward Looking Statements and Corporate Presentaion by visiting our website www.americassilvercorp.com









AngloGold Ashanti is a global gold mining and exploration company with a diverse portfolio of mining operations and projects on four continents. Headquartered in Johannesburg. South Africa, AngloGold Ashanti has operations in 9 countries. AngloGold Ashanti's core strategic focus is the improvement of free cash generation and returns, supported by five key business objectives, namely: a focus on people, safety and sustainability; ensuring financial flexibility through prudent balance sheet management; continuous optimisation of overhead and operating costs and capital expenditure: improvement of portfolio quality through development of new projects, pursuing brownfield opportunities that enhance returns, and executing asset sales where appropriate; and maintaining long-term optionality by pursuing a targeted exploration programme and developing new technologies to

### **IR Contact**

improve productivity.

Stewart Bailey +27 (11) 637-6000 sbailey@anglogoldashanti.com www.anglogoldashanti.com

### Address

76 Rahima Moosa Street, Newtown Johannesburg, GP 2001 South Africa

### **Cautionary Information**

© Copyright 2017, Denver Gold Group & AngloGold Ashanti Ltd.

Although every care has been taken to ensure that this data is accurate, Denver Gold Group cannot accept responsibility for sourcing variances, mistakes, errors or omissions or for any action taken in reliance thereon. Use of this data is governed by Denver Gold Group's Terms of Use.

### **Cautionary Statement Regarding** Forward Looking Statements, Including **Outlook**

View online

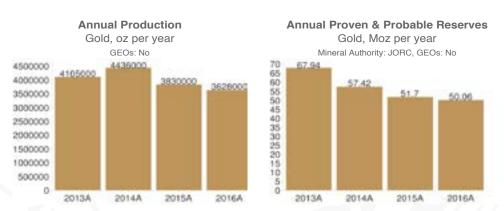
### AngloGold Ashanti Ltd. New York Stock Exchange: AU

Last Updated: August 29, 2017 - View this profile in more detail online

Status:	Producer
Primary Mineral:	Gold
Secondary Mineral:	Silver
Primary Country of Operation:	South Africa
Other Countries of Operation:	Argentina, Australia, Brazil, Guinea, Mali

### **Value Drivers**

- 3.6Moz of gold in 2016, with improvements in free cash flow in each of the past 3 years. Diverse portfolio: ~22% production from the Americas; ~25% South Africa; 15% Australia; ~38% Continental Africa
- · New safety records achieved across the portfolio, including ultra-deep South Africa mines
- · Active cost management along with strict capital discipline allowed AngloGold Ashanti to generate free cash flow, despite the lower gold price environment



All data is attributable unless otherwise stated in footnotes. Mineral resources are exclusive of reserves unless otherwise stated in

### Top Shareholders

- BlackRock Investment Mgt (London)
- Public Investment Corporation (Pretoria)
- Investec Asset Mgt (Cape Town)

### Management

Chairman: CEO:

Venkatakrishnan CFO: Christine Ramon COO: Ludwig Eybers and Chris Sheppard

Sipho Pityana

Srinivasan

### **Capital Structure**

Common Shares Outstanding:	409,361,419
Float (%):	100.00
Fully Diluted Shares:	409,361,419

### Stock as of Cop 11 2017 0.20 AM MCT | Eychango, New York Stock Eychango

STOCK as of Sep 11, 2017 9:29 Al	M MSI   Exchange: New	YORK STOCK EXCHANGE	
Last Trade: Sep 11, 2017 9:14 AM MST	Local: USD	Ch. Since Last	CAD
Last Price	9.98	-0.63, -5.9378%	12.12
52-Wk High	17.23	17.86	20.92
52-Wk Low	8.89	9.52	10.79
Market Cap	4.08 B	4.08 B	4.95 B



Argonaut Gold is a Canadian gold company engaged in exploration, mine development and production activities. Its primary assets are the production stage El Castillo mine and the construction stage San Agustin project in Durango, Mexico and the production stage La Colorada mine in Sonora, Mexico. Advanced exploration stage projects include the San Antonio project in Baja California Sur, Mexico and the Magino project in Ontario, Canada. The Company also has several exploration stage projects, all of which are located in North America

### IR Contact

Dan Symons +1 (416) 915-3107 dan.symons@argonautgold.com www.argonautgold.com

### Address

9600 Prototype Court Reno, NV 89521 United States

### **Cautionary Information**

© Copyright 2017, Denver Gold Group & Argonaut Gold Inc.

Although every care has been taken to ensure that this data is accurate, Denver Gold Group cannot accept responsibility for sourcing variances, mistakes, errors or omissions or for any action taken in reliance thereon. Use of this data is governed by Denver Gold Group's Terms of Use

**Cautionary Statement Regarding** Forward Looking Statements, Including Outlook View online



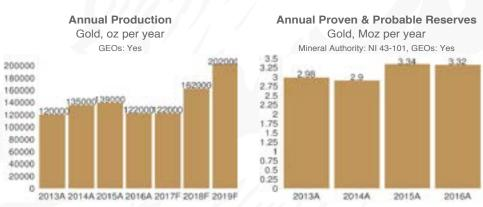
### **Argonaut Gold Inc.** Toronto Stock Exchange: AR

Last Updated: September 6, 2017 - View this profile in more detail online

Status:	Producer
Primary Mineral:	Gold
Secondary Mineral:	Silver
<b>Primary Country of Operation:</b>	Mexico
Other Countries of Operation:	Canada, United States

### **Value Drivers**

- · Experienced management team with a successful history of M&A execution and improving
- Projected 60% production growth through 2019 with lower operating costs
- · Low risk investment due to strong balance sheet



All data is attributable unless otherwise stated in footnotes. Mineral resources are exclusive of reserves unless otherwise stated in

### Top Shareholders

- · Van Eck Associates Corporation
- · Tocqueville Asset Management, L.P.
- · Fidelity Management & Research Company

### Management

Chairman: President & CEO: CFO: COO:

James E. Kofman Peter C. Dougherty David A. Ponczoch William Zisch

### **Capital Structure**

Common Shares Outstanding:	76,939,389
Float (%):	95.00
Restricted Stock Units:	1,486,491
Options Outstanding:	4,840,835
Fully Diluted Shares:	33,266,715

### Stock as of Sep 11, 2017 9:29 AM MST | Exchange: Toronto Stock Exchange

Last Trade: Sep 11, 2017 9:12 AM MST	Local: CAD	Ch. Since Last	USD
Last Price	2.76	-0.05, -1.7794%	2.27
52-Wk High	4.00	4.05	3.29
52-Wk Low	1.48	1.53	1.22
Market Cap	488.39 M	488.39 M	402.19 M

www.denvergold.org 13 12 www.denvergold.org









Asanko Gold is an African focused gold producer with an operating mine, the Asanko Gold Mine and highly prospective land packages on both the Asankrangwa and Sefwi belts in Ghana, West Africa. Asanko is listed on the TSX and NYSE stock exchanges under the ticker "AKG". Asanko is managed by highly skilled and successful technical, operational and financial professionals. The Company is strongly committed to the highest standards for environmental management, social responsibility, and health and safety for its employees and neighbouring communities.

### **IR Contact**

Alex Buck +1 (604) 683-8193 alex.buck@asanko.com www.asanko.com

### Address

Suite 680, 1066 West Hastings Street Vancouver, BC V6E 3X2 Canada

### **Cautionary Information**

© Copyright 2017, Denver Gold Group & Asanko Gold

Although every care has been taken to ensure that this data is accurate, Denver Gold Group cannot accept responsibility for sourcing variances, mistakes, errors or omissions or for any action taken in reliance thereon. Use of this data is governed by Denver Gold Group's Terms of Use.

Cautionary Statement Regarding
Forward Looking Statements, Including
Outlook
View online

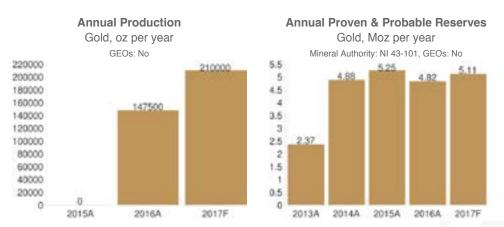
# Asanko Gold Toronto Stock Exchange : AKG

Last Updated: September 7, 2017 - View this profile in more detail online

Status:	Producer
Primary Mineral:	Gold
Primary Country of Operation:	Ghana

### **Value Drivers**

- · 2017 Production Guidance: 205,000 225,000oz @ ASIC US\$920-960/oz
- · Organic near-term growth projects
- Exciting near-mine exploration



All data is attributable unless otherwise stated in footnotes. Mineral resources are exclusive of reserves unless otherwise stated in footnotes.

### **Top Shareholders**

- · Donald Smith
- Van Eck Junior Miners ETF
- Sun Valley Gold

### Management

Chairman: CEO: CFO: Colin Steyn
Peter Breese
Fausto Di Trapani

### **Capital Structure**

Common Shares Outstanding:	222
Float (%):	100.00
Warrants Outstanding:	4
Options Outstanding:	15
Fully Diluted Shares:	241

### Stock as of Sep 11, 2017 9:29 AM MST | Exchange: Toronto Stock Exchange

Stuck as of sep 11, 2017 3:23 AM	n Mot   Excitative: Total	iito stock excilaliye	
Last Trade: Sep 11, 2017 9:13 AM MST	Local: CAD	Ch. Since Last	USD
Last Price	1.36	-0.01, -0.7299%	1.12
52-Wk High	6.09	6.10	5.02
52-Wk Low	0.99	1.00	0.82
Market Cap	276.69 M	276.69 M	227.86 M

# AVINO SILVER & GOLD MINES LTD.

Avino is a silver and gold producer with a diversified pipeline of gold, silver and base metals properties in Mexico and Canada employing approximately 500 people. Avino produces from its wholly owned Avino and San Gonzalo Mines near Durango, Mexico, and is currently planning for future production at the Bralorne Gold Mine in British Columbia, Canada. The Company's gold and silver production remains unhedged. The Company's mission and strategy is to create shareholder value through its focus on organic growth at the historic Avino Property near Durango, Mexico, and the strategic acquisition of mineral exploration and mining properties. We are committed to managing all business activities in an environmentally responsible and costeffective manner, while contributing to the well-being of the communities in which we operate.

### **IR Contact**

Jennifer North +1 (604) 682-3701 jnorth@avino.com www.avino.com

### Address

570 Granville St., Suite 900 Vancouver, BC V6C 3P1 Canada

### **Cautionary Information**

© Copyright 2017, Denver Gold Group & Avino Silver & Gold Mines Ltd.

Although every care has been taken to ensure that this data is accurate, Denver Gold Group cannot accept responsibility for sourcing variances, mistakes, errors or omissions or for any action taken in reliance thereon. Use of this data is governed by Denver Gold Group's Terms of Use.

Cautionary Statement Regarding
Forward Looking Statements, Including
Outlook
View online

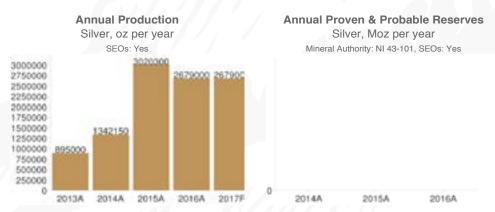
# **Avino Silver & Gold Mines Ltd.**NYSE MKT: ASM

Last Updated: August 22, 2017 - View this profile in more detail online

Status:	Producer
Primary Mineral:	Silver
Secondary Mineral:	Gold
Primary Country of Operation:	Mexico
Other Countries of Operation:	Canada

### Value Drivers

- Completed first year of commercial production in 2013.
- · Growth expansion announced in Mexico and Canada.
- One of the lowest-cost producers in Mexico. AISC in 2016 was US\$10.34 per oz AgEq.



All data is attributable unless otherwise stated in footnotes. Mineral resources are exclusive of reserves unless otherwise stated in footnotes.

### Top Shareholders

- Management
- · Oppenheimer Funds Inc.
- · Bank Julius Bär & Co. AG

### Management

Chairman: CEO: CFO: COO: Gary Robertson
David Wolfin
Malcolm Davidson
Carlos Rodriguez

### Capital Structure

topitor structure	
Common Shares Outstanding:	52,451,001
Float (%):	94.00
Warrants Outstanding:	3,562,215
Options Outstanding:	1,953,500
Fully Diluted Shares:	57,966,716

### Stock as of Sep 11, 2017 9:29 AM MST | Exchange: NYSE MKT

NUCK as of sep 11, 2017 7:27 AM	MOT   EXCHAINGE: NTOE	MKI	
Last Trade: Sep 11, 2017 9:13 AM MST	Local: USD	Ch. Since Last	CAD
Last Price	1.68	-0.02, -1.1765%	2.04
52-Wk High	2.59	2.61	3.15
52-Wk Low	1.12	1.14	1.36
Market Cap	76.02 M	76.02 M	92.31 M









B2Gold Corp. is a Vancouver-based gold producer with four operating mines (two in Nicaragua, one in the Philippines and one in Namibia) and one mine in Mali that is scheduled to commence production on October 1, 2017. The Company also has a strong portfolio of exploration and development assets in Mali, Burkina Faso, Nicaragua, Namibia, the Philippines and Colombia. B2Gold's corporate objective is to optimize production at existing mines and build further shareholder value through the exploration and development of existing projects and additional accretive acquisitions. B2Gold trades on the Toronto Stock Exchange under the symbol "BTO", on the NYSE MKT under the symbol "BTG" and on the Namibian Stock Exchange under the symbol "B2G".

### **IR Contact**

Ian MacLean

+1 (604) 681-8371

investor@b2gold.com www.b2gold.com

### Address

3100, 595 Burrard Street Vancouver, BC V7X1J1 Canada

### **Cautionary Information**

© Copyright 2017, Denver Gold Group & B2Gold Corp.

Although every care has been taken to ensure that this data is accurate, Denver Gold Group cannot accept responsibility for sourcing variances, mistakes, errors or omissions or for any action taken in reliance thereon. Use of this data is governed by Denver Gold Group's Terms of Use.

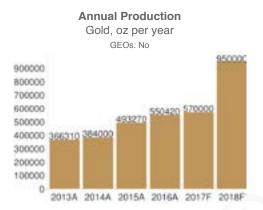
# **B2Gold Corp.**Toronto Stock Exchange: BTO

Last Updated: September 8, 2017 - View this profile in more detail online

Status:	Producer
Primary Mineral:	Gold
Primary Country of Operation:	Mali
Other Countries of Operation:	Namibia, Nicaragua, Philippines

### **Value Drivers**

- B2Gold is on schedule and on budget to commence production at its flagship Fekola Mine in Mali on October 1, 2017
- · Strong financial and cash position
- B2Gold's management and technical teams have a proven history of discovering, financing, building and operating profitable gold mines around the world



All data is attributable unless otherwise stated in footnotes. Mineral resources are exclusive of reserves unless otherwise stated in footnotes.

### Top Shareholders

- FMR LLC (FIDELITY MANAGEMENT & RESEARCH LLC)
- BLACKROCK INC.
- VAN ECK ASSOCIATES CORPORATION

### Management

Chairman:
President & CEO:
CFO:

Robert Cross Clive Johnson Mike Cinnamond

### **Capital Structure**

Common Shares Outstanding:	978,827,453
Restricted Stock Units:	1,219,109
Options Outstanding:	58,846,889
Fully Diluted Shares:	1,038,893,451

### Stock as of Sep 11, 2017 9:29 AM MST | Exchange: Toronto Stock Exchange

7 to the 05 of 5 cp 11/ 2017 7127 1			
Last Trade: Sep 11, 2017 9:14 AM MST	Local: CAD	Ch. Since Last	USD
Last Price	3.29	-0.06, -1.791%	2.71
52-Wk High	4.64	4.70	3.82
52-Wk Low	2.69	2.75	2.22
Market Cap	3.21 B	3.21 B	2.65 B



Barrick's vision is the generation of wealth through responsible mining—wealth for our owners, our people, and the countries and communities with which we partner.

We aim to be the leading mining company focused on gold, growing our cash flow per share by developing and operating high-quality assets, through disciplined allocation of human and financial capital, and operational excellence.

Barrick has mining operations in Argentina, Australia, Canada, Chile, Dominican Republic, Papua New Guinea, Peru, Saudi Arabia, the United States, and Zambia.

### IR Contact

Daniel Oh

+1 (416) 861-9911 investor@barrick.com

www.barrick.com

### Address

Brookfield Place, TD Canada Trust Tower, Suite 3700, 161 Bay Street Toronto, ON M5J 2S1 Canada

### **Cautionary Information**

© Copyright 2017, Denver Gold Group & Barrick Gold

Although every care has been taken to ensure that this data is accurate, Denver Gold Group cannot accept responsibility for sourcing variances, mistakes, errors or omissions or for any action taken in reliance thereon. Use of this data is governed by Denver Gold Group's Terms of Use.

### Barrick Gold

New York Stock Exchange : ABX

Last Updated: September 6, 2017 - View this profile in more detail online

Information is qualified - read footnotes

Status:	Producer
Primary Mineral:	Gold
Secondary Mineral:	Copper
Primary Country of Operation:	United States
Other Countries of Operation:	Argentina, Australia, Canada, Chile, Dominican Republic

### Value Drivers

- Our focus is gold.
- Our portfolio is anchored by high quality, long-life assets in our core regions of Nevada and the Andean region of South America.
- World's largest reserves with superior grade.



All data is attributable unless otherwise stated in footnotes. Mineral resources are exclusive of reserves unless otherwise stated in footnotes.

### Top Shareholders

- Widely Held
- -
- / <del>-</del>

### Management

Chairman: John Thornton
President: Kelvin Dushnisky
CFO: Catherine Raw
COO: Richard Williams

### Capital Structure

Common Shares Outstanding:	1,165,331,319
Float (%):	100.00
Fully Diluted Shares:	1,165,331,319

### Stock as of Sep 11, 2017 9:29 AM MST | Exchange: New York Stock Exchange

Last Trade: Sep 11, 2017 9:14 AM MST	Local: USD	Ch. Since Last	CAD
Last Price	17.65	-0.165, -0.9264%	21.43
52-Wk High	20.74	20.91	25.18
52-Wk Low	13.81	13.97	16.76
Market Cap	20.57 B	20.57 B	24.98 B

### Notes

2017 guidance is based on gold, copper, and oil price assumptions of \$1,200/oz, \$2.50/lb, and \$55/bbl, respectively, a USD:AUD exchange rate of 0.75:1, a CAD:USD exchange rate of 1.32:1, and a CLP:USD exchange rate of 675:1

Reserves estimates are as of December 31 of the relevant year, in accordance with National Instrument 43-101 as required by Canadian securities regulatory authorities. Complete mineral reserve and mineral resource data for all mines and projects referenced in this Profile, including tonnes, grades and ounces, can be found in Barrick's 2016 Form 40-F/Annual Information Form.

The following qualified persons, as that term is defined in National Instrument 43-101 – Standards of Disclosure for Mineral Projects, have reviewed and approved the relevant scientific and technical information contained in this Profile: Rick Sims, Registered Member SME. Senior Director. Resources and Reserves of Barrick: and Patrick Garretson.



# DENVER GOLD GROUP presents The 28th GOLD FORUM





Beadell Resources Limited is an ASXlisted gold producer with significant exploration potential. The Company owns and operates the Tucano gold mine in the north of Brazil. Tucano has resources of approximately 3.9 million ounces and reserves of approximately 1.6 million ounces, with over 2,500km<sup>2</sup> of highly prospective gold exploration tenements. Tucano has a robust Life of Mine open pit plan of seven years with an additional underground potential.

### **IR Contact**

Paula Vianna Raffo +61 (8) 9429-0800 info@beadellresources.com.au www.beadellresources.com.au

### **Address**

16 Ord Street, Level 2 West Perth, WA 6005 Australia

### **Cautionary Information**

© Copyright 2017, Denver Gold Group & Beadell Resources

Although every care has been taken to ensure that this data is accurate, Denver Gold Group cannot accept responsibility for sourcing variances, mistakes, errors or omissions or for any action taken in reliance thereon. Use of this data is governed by Denver Gold Group's Terms of Use.

### **Cautionary Statement Regarding** Forward Looking Statements, Including Outlook

View online

### **Beadell Resources**

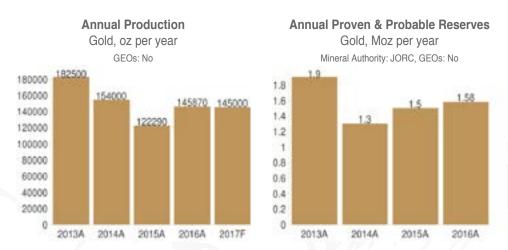
**Australian Stock Exchange: BDR** 

Last Updated: August 2, 2017 - View this profile in more detail online

Status:	Producer
Primary Mineral:	Gold
Primary Country of Operation:	Brazil
Other Countries of Operation:	Australia

### **Value Drivers**

- 100% owner of Tucano, Brazil's second largest gold mine.
- Multi-million ounce gold resource with district scale exploration potential.
- · LOM open pit plan of seven years and growing with future underground potential.



All data is attributable unless otherwise stated in footnotes. Mineral resources are exclusive of reserves unless otherwise stated in

### Top Shareholders

- BlackRock Group
- · Paradice Investment Management
- · Colonial First State

### Management

Chairman: CEO: CFO: COO:

Craig Readhead Simon Jackson **Greg Barrett** Peter Holmes

### **Capital Structure**

Common Shares Outstanding:	1,233,430,847
Float (%):	90.00
Options Outstanding:	41,925,000
Fully Diluted Shares:	1,275,355,847

Stock as of Sep 11, 2017 9:29 AM MST

Local: AUD



Brio Gold is a new Canadian mining company with significant gold producing, development and exploration stage properties in Brazil. Brio Gold's portfolio includes three operating gold mines and a fullypermitted, fully-constructed mine that was on care and maintenance and currently is in development to be restarted in 2018. Brio Gold produced approximately 190,000 ounces of gold in 2016 and at full run-rate expects annual production to be approximately 400,000 ounces of gold.

### IR Contact

Letitia Wong 416-860-6310 letitia.wong@briogoldinc.com www.briogoldinc.com

### Address

Suite 2020, 22 Adelaide Street West, Bay Adelaide Centre East Toronto, ON M5H 4E3 Canada

### **Cautionary Information**

© Copyright 2017, Denver Gold Group & Brio Gold Although every care has been taken to ensure that this data is accurate. Denver Gold Group cannot accept responsibility for sourcing variances, mistakes, errors or omissions or for any action taken in reliance thereon. Use of this data is governed by Denver Gold Group's Terms of Use.

**Cautionary Statement Regarding** Forward Looking Statements, Including Outlook

View online

### **Brio Gold**

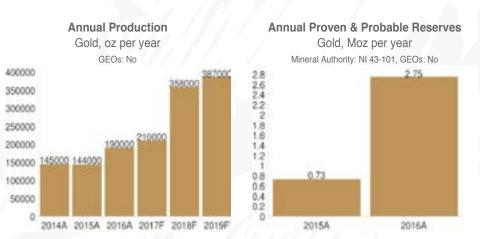
### Toronto Stock Exchange: BRIO

Last Updated: September 1, 2017 - View this profile in more detail online

Status:	Producer
Primary Mineral:	Gold
Primary Country of Operation:	Brazil

### Value Drivers

- Portfolio of 4 high quality mines in Brazil, a mining friendly jurisdiction
- · Near term, industry leading growth with modest capital investment
- · Sizeable reserve and resource base, supports long mine lives



All data is attributable unless otherwise stated in footnotes. Mineral resources are exclusive of reserves unless otherwise stated in footnotes

### Top Shareholders

Yamana

· Barrow, Hanley, Mewhinney & Strauss

Van Eck

### Management

Chairwoman: CEO: CFO:

Sarah A. Strunk Gil Clausen Joe Longpre

### **Capital Structure**

Common Shares Outstanding:	112,527,429
Float (%):	44.00
Fully Diluted Shares:	112,527,429

### Charles of Con 11, 2017 0.20 AM MCT | Evaluation Toronto Charle Evaluation

STOCK as of Sep 11, 2017 9:29 I	AM MST   EXCNANGE: TO	oronto Stock Exchange	
Last Trade: Sep 11, 2017 8:56 AM MST	Local: CAD	Ch. Since Last	USD
Last Price	1.80	0.00, 0.00%	1.48
52-Wk High	3.59	3.59	2.96
52-Wk Low	1.65	1.65	1.36
Market Cap	202.55 M	202.55 M	166.80 M

19 18 www.denvergold.org www.denvergold.org







# BUENAVENTURA

Compañía de Minas Buenaventura is the largest Peruvian, publicly traded precious metals company and a major holder of mining rights in Peru. The Company is engaged in the mining, processing, development and exploration of gold and silver and other metals via wholly owned mines as well as through its participation in joint exploration projects.

Buenaventura currently operates the following units in Peru: Tambomayo, Orcopampa, Uchucchacua, Julcani, Tajo Norte, Marcapunta, La Zanja and Coimolache.

The Company owns 43.65% in Minera Yanacocha and 19.58% in Sociedad Minera Cerro Verde.

### IR Contact

Rodrigo Echecopar +51 (1) 419-2500 rodrigo.echecopar@buenaventura.pe www.buenaventura.com

### Address

Las Begonias 415, Piso 19, San Isidro Lima 27 Peru

### **Cautionary Information**

© Copyright 2017, Denver Gold Group & Buenaventura

Although every care has been taken to ensure that this data is accurate, Denver Gold Group cannot accept responsibility for sourcing variances, mistakes, errors or omissions or for any action taken in reliance thereon. Use of this data is governed by Denver Gold Group's Terms of Use.

### Cautionary Statement Regarding Forward Looking Statements, Including Outlook

View online

### Buenaventura

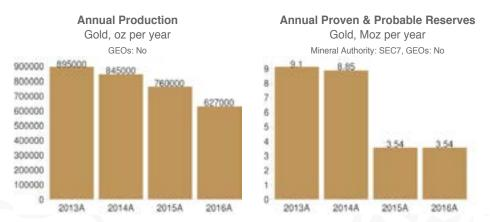
New York Stock Exchange : BVN

Last Updated: September 7, 2017 - View this profile in more detail online

Status:	Producer
Primary Mineral:	Gold
Secondary Mineral:	Silver
Primary Country of Operation:	Peru

### **Value Drivers**

- Total gold equity production for 2017 is expected to be 610k-680k ounces.
- · Important projects in pipeline: Yumpaq, San Gabriel and Trapiche.
- Major expertise in underground mining. Buenaventura operates several underground, high-grade mines.



All data is attributable unless otherwise stated in footnotes. Mineral resources are exclusive of reserves unless otherwise stated in footnotes.

### **Top Shareholders**

- Benavides Family
- Van Eck Associates Corp
- · AzValor Asset Management

### Management

Chairman: CEO: CFO: COO: Roque Benavides Victor Gobitz Carlos Galvez Gonzalo Eyzaguirre

### **Capital Structure**

Common Shares Outstanding:	253,986,867
Float (%):	65.00
Fully Diluted Shares:	253,986,867

### Stock as of Sen 11 2017 9-40 AM MST | Exchange New York Stock Exchange

Stock as of sep 11, Zo17 7.407	am moi   Lathunge. New	V TOTA Stock Excitating	
Last Trade: Sep 11, 2017 9:25 AM MST	Local: USD	Ch. Since Last	CAD
Last Price	13.50	-0.435, -3.1228%	16.39
52-Wk High	15.10	15.54	18.34
52-Wk Low	9.87	10.31	11.99
Market Cap	3.43 B	3.43 B	4.17 B

# Caledonia Mining Corporation plc

Caledonia's primary asset is a 49% interest in the low-cost Blanket Gold Mine in Zimbabwe, which produced 50,351 ounces of gold in 2016 at an allin sustaining cost of \$912/oz. Guidance for 2017 is 53koz - 57koz at an AISC of between \$810/oz and \$850/oz. Blanket is the first gold mine to have complied fully with Zimbabwean indigenisation requirements. Caledonia pays a quarterly dividend of 6.875 US cents. Blanket is approximately two thirds of the way through a fully funded growth plan, which will increase to 80koz by 2021 and is anticipated to reduce costs to approximately \$750/oz.

### IR Contact

Maurice Mason +44 1534 702 998

mauricemason@caledoniamining.com www.caledoniamining.com

### Address

43-45 La Motte Street St Helier JE4 8SU Jersey

### **Cautionary Information**

© Copyright 2017, Denver Gold Group & Caledonia Mining

A Caledonia Milling

Although every care has been taken to ensure that this data is accurate, Denver Gold Group cannot accept responsibility for sourcing variances, mistakes, errors or omissions or for any action taken in reliance thereon. Use of this data is governed by Denver Gold Group's Terms of Use.

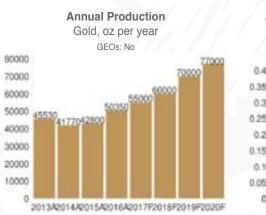
# **Caledonia Mining**Toronto Stock Exchange : CAL

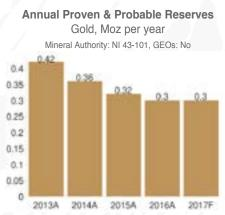
Last Updated: September 7, 2017 - View this profile in more detail online

Status:	Producer
Primary Mineral:	Gold
Primary Country of Operation:	Zimbabwe

### Value Drivers

- Low-cost gold producer: 2016 AISC \$912/oz.
- Fully funded growth to over 80,000 ounces by 2021
- Cash generative, dividend paying with a yield of 4.2%





All data is attributable unless otherwise stated in footnotes. Mineral resources are exclusive of reserves unless otherwise stated in footnotes.

### Top Shareholders

- Allan Gray (South African Institutional Fund Manager) 19.8%
- · Management 2.04%
- N/A

### Management

Chairman: Leigh Wilson
CEO: Steve Curtis
CFO: Mark Learmonth
COO: Dana Roets

### Capital Structure

Common Shares Outstanding:	10,552,473
Float (%):	98.00
Options Outstanding:	97,000
Fully Diluted Shares:	10,649,473

### Stock as of Sep 11, 2017 9:29 AM MST | Exchange: Toronto Stock Exchange

Last Trade: Jun 26, 2017 1:59 PM MST	Local: CAD	Ch. Since Last	USD
Last Price	1.65	0.00, 0.00%	1.36
52-Wk High	2.42	2.42	1.99
52-Wk Low	1.26	1.26	1.04
Market Cap	17.41 M	17.41 M	14.34 M









# CENTAMIN

Centamin plc is a mineral exploration, development and mining company dual listed on the London and Toronto Stock Exchange. Centamin's principal asset, the Sukari Gold Mine, began production in 2009 and is the first large-scale modern gold mine in Egypt. Base case production is c. 500,000 ounces per annum, with the potential to exceed this level as optimisation of the mining and processing operations continues.

Our most advanced exploration projects are located in highly prospective regions within the investor-friendly jurisdictions of Burkina Faso and Cote d'Ivoire. Our solid financial position, strong cash flows and development and operating experience provides us with a significant advantage in acquiring and developing gold projects.

### **IR Contact**

Jonathan Stephens +44 1534 828700

<u>ionathan.stephens@centamin.com</u> <u>www.centamin.com</u>

### Address

2 Mulcaster Street St Helier JE2 3NJ Jersey

### **Cautionary Information**

© Copyright 2017, Denver Gold Group & Centamin plc

Although every care has been taken to ensure that this data is accurate, Denver Gold Group cannot accept responsibility for sourcing variances, mistakes, errors or omissions or for any action taken in reliance thereon. Use of this data is governed by Denver Gold Group's Terms of Use.

Cautionary Statement Regarding
Forward Looking Statements, Including
Outlook
View online

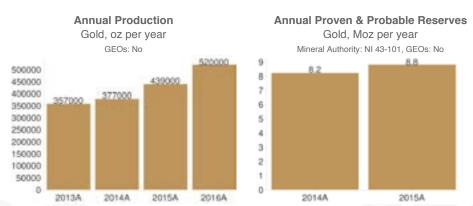
# **Centamin plc**London Stock Exchange : CEY

Last Updated: September 6, 2017 - View this profile in more detail online

Status:	Producer
Primary Mineral:	Gold
Primary Country of Operation:	Egypt
Other Countries of Operation:	Burkina Faso, Côte d'Ivoire

### **Value Drivers**

- Growth through cash flow a profile of rising production and falling costs.
- Large resource base (approx. 14Moz) providing a c.20-yr mine life with significant exploration
  upside.
- Strong balance sheet, debt free and hedge free with a strategic focus on providing shareholder returns.



All data is attributable unless otherwise stated in footnotes. Mineral resources are exclusive of reserves unless otherwise stated in footnotes

### Top Shareholders

- BlackRock
- VanEck
- Directors & Management

### Management

Chairman: Josef El-Raghy
CEO: Andrew Pardey
CFO: Ross Jerrard

### Capital Structure

Common Shares Outstanding:	1,152,107,984
Float (%):	100.00
Fully Diluted Shares:	1,152,107,984

### Stock as of Sep 11, 2017 9:29 AM MST | Exchange: London Stock Exchange

300CK 03 01 3CP 11, 2017 7.27 A	in mor   Exchange: Eom	Jon Stock Exchange	
Last Trade: Sep 11, 2017 9:14 AM MST	Local: GBP	Ch. Since Last	CAD
Last Price	1.55	-0.016, -1.0237%	2.48
52-Wk High	1.91	1.92	3.05
52-Wk Low	1.32	1.34	2.11
Market Cap	1.78 B	1.78 B	2.85 B

### centerragolo



Centerra Gold is a Canadian-based gold mining company engaged in operating, developing, exploring and acquiring gold properties in North America, Asia and other markets worldwide. The Company operates two flagship assets; the Kumtor mine in the Kyrgyz Republic; and the Mount Milligan mine in British Columbia, Canada and is the largest Westernbased gold producer in Central Asia. Centerra has promising exploration and development properties in Armenia, Canada, Mexico, Nicaragua, Sweden and Turkey.

### IR Contact

John Pearson +1 (416) 204-1953 john.pearson@centerragold.com www.centerragold.com

### Address

1 University Avenue, Suite 1500 Toronto, ON M5J 2P1 Canada

### **Cautionary Information**

© Copyright 2017, Denver Gold Group & Centerra Gold Inc.

Although every care has been taken to ensure that this data is accurate, Denver Gold Group cannot accept responsibility for sourcing variances, mistakes, errors or omissions or for any action taken in reliance thereon. Use of this data is governed by Denver Gold Group's Terms of Use.

Cautionary Statement Regarding
Forward Looking Statements, Including
Outlook
View online

### Centerra Gold Inc.

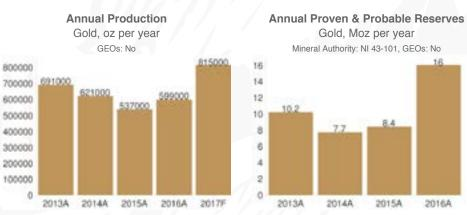
Toronto Stock Exchange : CG

Last Updated: September 7, 2017 - View this profile in more detail online

Status:	Producer
Primary Mineral:	Gold
Secondary Mineral:	Copper
Primary Country of Operation:	Kyrgyzstan
Other Countries of Operation:	Canada, Mexico, Mongolia, Nicaragua, Turkey

### **Value Drivers**

- Two flagship gold operations, the Kumtor and Mount Milligan mines.
- Largest Western-based gold producer in Central Asia.
- · Significant cash flow generation.



All data is attributable unless otherwise stated in footnotes. Mineral resources are exclusive of reserves unless otherwise stated in footnotes.

### **Top Shareholders**

- Kyrgyzaltyn JSC
- · Van Eck Associates Corp.
- BlackRock Investment Management

### Management

Chairman: CEO:

CFO:

COO:

Stephen Lang Scott Perry Darren Millman

23

Darren Millm Gordon Reid

### **Capital Structure**

Common Shares Outstanding:	291,283,176
Float (%):	73.43
Options Outstanding:	5,228,696
Fully Diluted Shares:	296,511,872

### Stock as of Sep 11, 2017 9:29 AM MST | Exchange: Toronto Stock Exchange

Last Trade: Sep 11, 2017 9:13 AM MST	Local: CAD	Ch. Since Last	USD
Last Price	9.04	0.26, 2.9613%	7.44
52-Wk High	8.79	8.53	7.24
52-Wk Low	5.56	5.30	4.58
Market Cap	2.63 B	2.63 B	2.17 B







25



Coeur Mining, Inc. is a well-diversified, growing precious metals producer with five precious metals mines in the Americas employing approximately 2,000 people. Coeur produces from its wholly-owned operations: the Palmarejo silver-gold complex in Mexico, the Rochester silver-gold mine in Nevada, the Kensington gold mine in Alaska, the Wharf gold mine in South Dakota, and the San Bartolomé silver mine in Bolivia. In addition, the Company owns the La Preciosa project in Mexico, a silver-gold exploration stage project. Coeur conducts exploration activities in North and South America.

### IR Contact

Address

Courtney Lynn +1 (312) 489-5837

investors@coeur.com

www.coeur.com

104 S. Michigan Ave., Suite 900 Chicago, IL 60603 United States

### **Cautionary Information**

© Copyright 2017, Denver Gold Group & Coeur Mining, Inc.

Although every care has been taken to ensure that this data is accurate, Denver Gold Group cannot accept responsibility for sourcing variances, mistakes, errors or omissions or for any action taken in reliance thereon. Use of this data is governed by Denver Gold Group's Terms of Use.

### Cautionary Statement Regarding Forward Looking Statements, Including Outlook

View online

# **Coeur Mining, Inc.**New York Stock Exchange : CDE

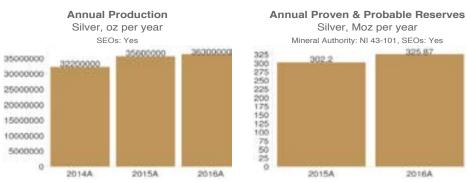
Last Updated: August 22, 2017 - View this profile in more detail online

Information is qualified - read footnotes

Status:	Producer
Primary Mineral:	Silver
Secondary Mineral:	Gold
Primary Country of Operation:	United States
Other Countries of Operation:	Bolivia, Mexico

### **Value Drivers**

- · Enhanced and repositioned portfolio
- · Returns-driven growth strategy now resulting in strong cash flow
- · Recently revamped balance sheet



All data is attributable unless otherwise stated in footnotes. Mineral resources are exclusive of reserves unless otherwise stated in footnotes.

### Top Shareholders

- · Van Eck Associates Corporation
- · The Vanguard Group, Inc.
- · GMT Capital Corp.

### Management

Chairman: President & CEO:

CFO:

COO:

Robert E. Mellor Mitchell J. Krebs, President & CEO Peter C. Mitchell, Senior VP & CFO Frank L. Hanagarne, Jr.,

Senior VP & COO

### **Capital Structure**

Common Shares Outstanding:	181,451,398
Float (%):	98.80
Fully Diluted Shares:	181,451,398

### Stock as of Sep 11, 2017 9:29 AM MST | Exchange: New York Stock Exchange

710ck d3 01 3cp 11, 2017 7:27 7411 1113	i   Excilorige: it	en ronk stock Exchange	
Last Trade: Sep 11, 2017 9:14 AM MST	Local: USD	Ch. Since Last	CAD
Last Price	9.06	-0.1979, -2.1371%	11.00
52-Wk High	13.65	13.85	16.58
52-Wk Low	7.30	7.50	8.86
Market Cap	1.64 B	1.64 B	2.00 B

### **Notes**

(1) Gold and silver equivalence assumes silver-to-gold ratio of 60:1.

(2) Joaquin, Endeavor, and Lejano removed from the Company's 2016 mineral reserves and resources following their respective sales on February 10, 2017, July 31, 2017, and August 4, 2017.

(3) Common shares outstanding as of July 24, 2017 was 181,451,398. Float is based on a restricted share count of 2,177,378 as of July 24, 2017. The fully-diluted share count included on this website has not been calculated or reviewed by Coeur. Please see Coeur's most recent report on Form 10-K for information regarding both restricted stock and share dilution.



Continental Gold is a developmentstage gold mining company. With a first mover advantage in Colombia, the Company has a portfolio of high-grade and high impact exploration and development properties. The Company's flagship Buriticá project is a high-grade and multi-million-ounce precious metal project boasting mineral reserves of 3.7 million ounces at 8.4 g/t gold (13.7 million tonnes), with production scheduled for early 2020. Newmont Mining recently invested US\$109 million at a 46% premium to market to purchase a 19.9% interest and as a result, the Company is well funded to initiate construction of the Buriticá mine and initiate aggressive drill programs throughout its portfolio of properties.

### IR Contact

Paul Begin +1 (416) 583-5610 info@continentalgold.com www.continentalgold.com

### Address

155 Wellington Street West, Suite 2920 Toronto, ON M5V3H1 Canada

### **Cautionary Information**

© Copyright 2017, Denver Gold Group & Continental Gold Inc.

Although every care has been taken to ensure that this data is accurate, Denver Gold Group cannot accept responsibility for sourcing variances, mistakes, errors or omissions or for any action taken in reliance thereon. Use of this data is governed by Denver Gold Group's Terms of Use.

Cautionary Statement Regarding
Forward Looking Statements, Including
Outlook
View online

### Continental Gold Inc.

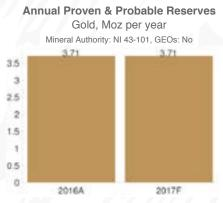
Toronto Stock Exchange : CNL

Last Updated: September 6, 2017 - View this profile in more detail online

Status:	Developer
Primary Mineral:	Gold
Secondary Mineral:	Silver
Primary Country of Operation:	Colombia
Other Countries of Operation:	Canada

### Value Drivers

- Rare combination of scale and high grade
- Fully permitted, well funded and construction underway; production in 2020
- Newmont Mining purchased a 19.9% cornerstone stake for US\$109 million



All data is attributable unless otherwise stated in footnotes. Mineral resources are exclusive of reserves unless otherwise stated in footnotes.

### Top Shareholders

Newmont Mining Corporation

Van Eck Global

Fidelity

# Management Chairman:

Chairman: Leon Teicher
CEO: Ari Sussman
CFO: Paul Begin
COO: Don Gray

### **Capital Structure**

Common Shares Outstanding:	187,900,000
Float (%):	80.10
Warrants Outstanding:	8,800,000
Options Outstanding:	8,400,000
Fully Diluted Shares:	205,100,000

### Stock as of Sep 11, 2017 9:29 AM MST | Exchange: Toronto Stock Exchange

	an mor parametrization of the management of the			
Last Trade: Sep 11, 2017 9:11 AM MST	Local: CAD	Ch. Since Last	USD	
Last Price	3.31	-0.07, -2.071%	2.73	
52-Wk High	5.70	5.77	4.69	
52-Wk Low	2.62	2.69	2.15	
Market Cap	622.47 M	622.47 M	512.62 M	









Detour Gold Corporation is a Canadian intermediate gold producer. The Company owns and operates the Detour Lake mine, a long life largescale open pit operation in the miningfriendly jurisdiction of northern Ontario. Currently, Detour Lake is one of the largest gold producing mines in Canada with reserves of over 16 million ounces of gold. Gold production for 2017 is expected to be between 550,000 and 600,000 ounces at all-in sustaining costs of between \$1,025 and \$1,125 per ounce sold. With its growing cash flow profile, organic growth initiatives, and significant potential for further exploration discoveries on its large land package, Detour Gold is in a strong position to deliver superior returns.

### IR Contact

Laurie Gaborit +1 (416) 304-0080 lgaborit@detourgold.com

www.detourgold.com

### Address

Commerce Court West, 199 Bay Street, Suite 4100, PO Box 121 Commerce Court Postal Stn Toronto, ON M5L 1E2 Canada

### **Cautionary Information**

© Copyright 2017, Denver Gold Group & Detour Gold Corp.

Although every care has been taken to ensure that this data is accurate, Denver Gold Group cannot accept responsibility for sourcing variances, mistakes, errors or omissions or for any action taken in reliance thereon. Use of this data is governed by Denver Gold Group's Terms of Use.

Cautionary Statement Regarding
Forward Looking Statements, Including
Outlook

View online

26

### **Detour Gold Corp.**

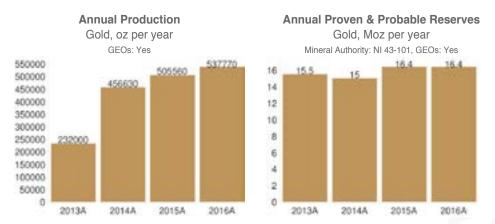
Toronto Stock Exchange : DGC

Last Updated: August 23, 2017 - View this profile in more detail online

Status:	Producer
Primary Mineral:	Gold
Primary Country of Operation:	Canada

### **Value Drivers**

- Long-life asset / large production profile
- Production growth
- · Growing free cash flow



All data is attributable unless otherwise stated in footnotes. Mineral resources are exclusive of reserves unless otherwise stated in footnotes.

### Top Shareholders

- Van Eck
- BlackRock
- Fidelity

### Management

Chairman: M President & CEO: F CFO: F

Michael Kenyon Paul Martin James Mavor

### **Capital Structure**

Common Shares Outstanding:	174,699,504
Float (%):	99.00
Convertible Debentures:	8,324,675
Options Outstanding:	4,952,220
Fully Diluted Shares:	187,976,399

### Stock as of Sep 11, 2017 9:29 AM MST | Exchange: Toronto Stock Exchange

Stock as of Sep 11, 2017 7:27	Am moi   Lacilalige: Turul	ito Stock Excilative	
Last Trade: Sep 11, 2017 9:13 AM MST	Local: CAD	Ch. Since Last	USD
Last Price	16.42	-0.39, -2.32%	13.52
52-Wk High	30.09	30.48	24.78
52-Wk Low	13.24	13.63	10.90
Market Cap	2.87 B	2.87 B	2.36 B



Dominion Diamond Corporation is a Canadian mining company and one of the world's largest producers and suppliers of premium rough diamond assortments to the global market. The Company operates the Ekati Diamond Mine, in which it owns a controlling interest, and owns 40% of the Diavik Diamond Mine, both of which are located in the low political risk environment of the Northwest Territories in Canada. It also has world-class sorting and selling operations in Canada, Belgium and India.

### **IR Contact**

Jacqueline Allison 416-205-4371 jacqueline.allison@ddcorp.ca www.ddcorp.ca

### **Address**

900, 606 4 Street SW Calgary, AB T2P 1T1 Canada

### **Cautionary Information**

© Copyright 2017, Denver Gold Group & Dominion Diamond Corporation
Although every care has been taken to ensure that this data is accurate, Denver Gold Group cannot accept responsibility for sourcing variances, mistakes, errors or omissions or for any action taken in reliance thereon. Use of this data is governed by Denver Gold Group's Terms of Use.

# **Dominion Diamond Corporation**Toronto Stock Exchange: DDC

Last Updated: September 7, 2017 - View this profile in more detail online

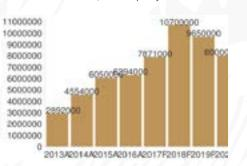
Information is qualified - read footnotes

Status:	Producer	
Primary Mineral:	Diamond	
Primary Country of Operation:	Canada	

### **Value Drivers**

- Established Canadian assets delivering diversified diamond supply
- Attractive long-term organic growth
- · Word-class sorting and selling operations with strong marketing initiatives

# **Annual Production**Diamond, carats per year



All data is attributable unless otherwise stated in footnotes. Mineral resources are exclusive of reserves unless otherwise stated in footnotes.

### Top Shareholders

- Fidelity Institutional Asset Management
- · M & G Investment Management
- Dimensional Fund Advisors

### Management

Chairman: CEO: CFO: COO: James K. Gowans Brendan Bell Matthew Quinlan Chantal Lavoie

### Capital Structure

Common Shares Outstanding:	81,913,956
Float (%):	100.00
Fully Diluted Shares:	81,913,956

### Stock as of Sep 11, 2017 9:29 AM MST | Exchange: Toronto Stock Exchange

		mile bile the Enterior Je	
Last Trade: Sep 11, 2017 9:13 AM MST	Local: CAD	Ch. Since Last	USD
Last Price	17.20	-0.02, -0.1161%	14.16
52-Wk High	18.27	18.29	15.05
52-Wk Low	10.47	10.49	8.62
Market Cap	1.41 B	1.41 B	1.16 B

### Notes

2017 is Actual production, as our fiscal year ended January 31, 2017. Similarly, all years have a fiscal year end of January 31. Fiscal 2018 to Fiscal 2020 figures represent the midpoint of the guidance range for production.









### MINERALS LIMITED

Doray Minerals Limited is a high-grade Australian gold producer with production of 102Toz in FY'17. Doray has two operating gold assets in Western Australia The Andy Well Gold Project, which has produced more than 300Toz in total over the last four years, and the Deflector Gold Copper Project which produced 4 600t Cu and 50Toz Au at AISC of under \$US800 in its first year. New management in January 2017,

lead by Mr Leigh Junk, has initiated a disciplined turnaround strategy and cultural revolution at all levels of the company. The core values of the strategy are "Value Over Volume", reduction of debt, major cost cutting programs and a culture of accountability

The Deflector Gold Copper Mine has a further mine life of 4 years which is expected to grow substantially with resource conversion and recent extensional drilling success (inc. 18.1m @ 65.3g/t).

The new Da Vinci Lode, discovered in June 2017, is less than 150 yards north of the current mine has returned massive widths with bonanza grades (inc 10.4m @ 45.2g/t and 7.5m @ 29.7g/t along strike). This Da Vinci ore could be included in the FY'18 mine

The Andy Well Underground Mine will transition to C & M in late 2017 to make way for the new Gnaweeda Open Pit Mine. Production from Gnaweeda will likely include the use of the current Andy Well Gold Plant for the higher grade ores and Doray will also take part in a joint venture with a nearby production facility to treat the lower grade ores from the 5.5Mt at 1.8g/t Gnaweeda resource.

### IR Contact

Mark Hepburn +61 (8) 9226-0600

mark.hepburn@dorayminerals.com.au www.dorayminerals.com.au

### Address

Level 1, 1292 Hay Street, West Perth West Perth, WA 6005 Australia

### **Doray Minerals Ltd**

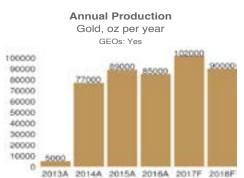
Australian Stock Exchange: DRM

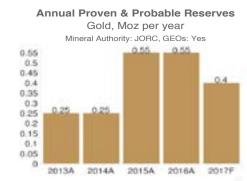
Last Updated: September 6, 2017 - View this profile in more detail online

Status:	Producer
Primary Mineral:	Gold
Secondary Mineral:	Copper
Primary Country of Operation:	Australia

### **Value Drivers**

- · Deflector Gold Copper Mine currently producing 63Toz Au and 4600t Cu. New Da Vinci load discovered adiacent to current mine.
- · Newly discovered Da Vinci Lode at Deflector with massive widths and bonanza grades that can be added to mining plans the FY'18
- · Andy Well Gold Mine planning to transition from underground to new Gnaweeda Open Pit Deposit with JV partner





All data is attributable unless otherwise stated in footnotes. Mineral resources are exclusive of reserves unless otherwise stated in

### Top Shareholders

- Buffer Gold
- · Sun Valley Gold
- · Perennial Value Fund

### **Capital Structure**

Common Snares Outstanding:	357,089,610
Float (%):	100.00
Fully Diluted Shares:	357,089,610

Stock as of Sep 11, 2017 9:29 AM MST

Local: AUD

### **Cautionary Information**

© Copyright 2017, Denver Gold Group & Doray Minerals Ltd

Although every care has been taken to ensure that this data is accurate, Denver Gold Group cannot accept responsibility for sourcing variances, mistakes, errors or omissions or for any action taken in reliance thereon. Use of this data is governed by Denver Gold Group's Terms of Use

### Management

Mr Julius Matthys Chairman: Managing Director: Mr Leigh Junk CFO: Mr Jon Latto

### **IR Contact**

057 000 010

Janet Reid

+1 (416) 365-2549

ireid@dundeeprecious.com www.dundeeprecious.com

### **Address**

Dundee Place, 1 Adelaide Street East, Suite 500, P.O. Box 195 Toronto, ON M5C 2V9 Canada

### Cautionary Information

© Copyright 2017, Denver Gold Group

& Dundee Precious Metals Although every care has been taken to ensure that this data is accurate, Denver Gold Group cannot accept responsibility for sourcing variances, mistakes, errors or omissions or for any action taken in reliance thereon. Use of this data is governed by Denver Gold Group's Terms of Use.

Dundee Precious Metals Inc. is a Canadian based, international gold mining company engaged in the acquisition of mineral properties, exploration, development, mining and processing of precious metals. The Company's operating assets include the Chelopech operation, which produces a copper concentrate containing gold and silver and a pyrite concentrate containing gold, located east of Sofia, Bulgaria; and the Tsumeb smelter, a concentrate processing facility located in Namibia. DPM also holds interests in a number of developing gold and exploration properties located in Bulgaria, Serbia, Armenia and Canada, including the Krumovgrad Gold Project, which started construction in the fourth guarter of 2016 and is expected to commence production in the fourth quarter of 2018, and its 10.5% interest in Sabina Gold & Silver Corp.

· Dundee Corporation

### **Dundee Precious Metals** Toronto Stock Exchange: DPM

Last Updated: September 7, 2017 - View this profile in more detail online

Status:	Producer
Primary Mineral:	Gold
Secondary Mineral:	Copper
Primary Country of Operation:	Bulgaria
Other Countries of Operation:	Namibia, Serbia

### Value Drivers

180000

140000

120000

100000

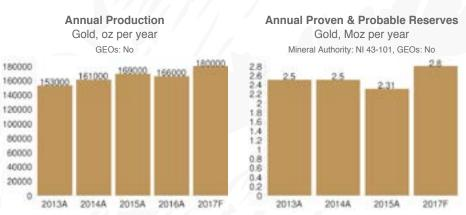
80000

60000

40000

20000

- Grow production and margins through operational excellence and high-return, modest capital investments.
- Maintain/extend the life of mines through near-mine exploration programs.
- · Build a pipeline of future growth opportunities.



All data is attributable unless otherwise stated in footnotes. Mineral resources are exclusive of reserves unless otherwise stated in footnotes

### Top Shareholders

· GMT Capital Corp.

EBRD

Management

COO:

Chairman: Jonathan Goodman CEO: Rick Howes CFO: Hume Kyle

David Rae

### **Capital Structure**

Common Shares Outstanding:	178,460,565
Float (%):	95.00
Fully Diluted Shares:	178,460,565

### Stock as of Son 11, 2017 9-29 AM MST | Exchange: Toronto Stock Exchange

Stock as of Sep 11, 2017 3:23 A	w wor pexchange: for	unto stock exchange	
Last Trade: Sep 11, 2017 9:09 AM MST	Local: CAD	Ch. Since Last	USD
Last Price	2.65	-0.23, -7.9861%	2.18
52-Wk High	3.94	4.17	3.24
52-Wk Low	1.87	2.10	1.54
Market Cap	472.89 M	472.89 M	389.44 M

29 www.denvergold.org www.denvergold.org









Endeavour is ideally positioned as the major pure West-African multioperation gold mining company, operating 5 mines in Côte d'Ivoire (Agbaou, Ity), Burkina Faso (Karma), Mali (Tabakoto), and Ghana (Nzema). In 2017, it expects to produce between 600koz and 640koz at an AISC of US\$860 to US\$905/oz. Endeavour has significant near-term growth opportunities with its Houndé project, which began construction in April 2016, and the Ity CIL project, which is expected to add 14 years of low-cost production mine life at Ity. And with one of the largest and most promising exploration portfolios in West Africa, the Company is targeting 10-15 million ounces of new discoveries over the next five years.

### IR Contact

Martino De Ciccio +44 203 640 8665 mdeciccio@endeavourmining.com www.endeavourmining.com

### Address

5 Young Street London W85EH United Kingdom

### **Cautionary Information**

© Copyright 2017, Denver Gold Group & Endeavour Mining Corp.
Although every care has been taken to ensure that this data is accurate, Denver Gold Group cannot accept responsibility for sourcing variances, mistakes, errors or omissions or for any action taken in reliance thereon. Use of this data is governed by Denver Gold Group's Terms of Use.

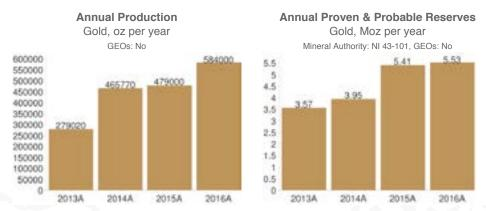
# **Endeavour Mining Corp.**Toronto Stock Exchange: EDV

Last Updated: September 5, 2017 - View this profile in more detail online

Status:	Producer
Primary Mineral:	Gold
Primary Country of Operation:	Côte d'Ivoire
Other Countries of Operation:	Burkina Faso, Ghana, Mali

### Value Drivers

- Immediate Cashflow from Production 2017 expected prodcution between 600koz and 640koz at an AISC of US\$860 to US\$905/oz
- · Near-Term Growth from Projects Q4-2017: Houndé first gold pour
- Long-Term Upside from Exploration Target of Finding 10-15Moz of Indicated Resources in the next 5 years



All data is attributable unless otherwise stated in footnotes. Mineral resources are exclusive of reserves unless otherwise stated in footnotes.

### **Top Shareholders**

- La Mancha
- Van Eck Associates
- · M & G Investment Management Ltd.

### Management

Chairman: President & CEO:

CFO: COO: Michael Beckett Sebastien De Montessus Vincent Benoit Jeremy Langford

### **Capital Structure**

Common Shares Outstanding:	97,032,662
Float (%):	70.00
Fully Diluted Shares:	97,032,662

### Stock as of Sep 11, 2017 9:30 AM MST | Exchange: Toronto Stock Exchange

Last Trade: Sep 11, 2017 9:15 AM MST	Local: CAD	Ch. Since Last	USD
Last Price	24.39	-0.69, -2.7512%	20.09
52-Wk High	28.81	29.50	23.73
52-Wk Low	17.37	18.06	14.30
Market Cap	2.28 B	2.28 B	1.87 B



Endeavour Silver is a mid-tier precious metals mining company that owns three high grade, underground, silvergold mines in Mexico. Since 2004 the company has grown from no production to 9.7 million ounces of silver equivalent production in 2016. We find, build and operate quality silver mines in a socially, economically and environmentally responsible manner to create real value for all stakeholders. Endeavour Silver's shares trade on the TSX under the symbol EDR and on the NYSE under the symbol EXK.

### **IR Contact**

Erika Fula +1 604 685 9775 info@edrsilver.com www.edrsilver.com

### Address

301-700 West Pender St. Vancouver, BC V6C 1G8 Canada

### **Cautionary Information**

© Copyright 2017, Denver Gold Group & Endeavour Silver Corp.

Although every care has been taken to ensure that this data is accurate, Denver Gold Group cannot accept responsibility for sourcing variances, mistakes, errors or omissions or for any action taken in reliance thereon. Use of this data is governed by Denver Gold Group's Terms of Use.

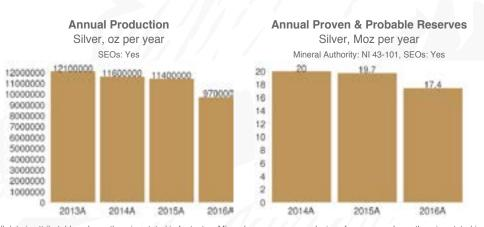
# **Endeavour Silver Corp.**Toronto Stock Exchange: EDR

Last Updated: September 7, 2017 - View this profile in more detail online

Status:	Producer
Primary Mineral:	Silver
Secondary Mineral:	Gold
Primary Country of Operation:	Mexico

### **Value Drivers**

- Organic growth in silver production in Mexico.
- · Gold by-product advantage; no base metals.
- · Strategic acquisition and exploration programs.



All data is attributable unless otherwise stated in footnotes. Mineral resources are exclusive of reserves unless otherwise stated in footnotes.

### Top Shareholders

- Van Eck Associates Corporation
- Fresnillo
- Renaissance Technologies

### Management

Chairman: CEO: CFO: COO: Geoff Handley Bradford Cooke Dan Dickson Godfrey Walton

### **Capital Structure**

Common Shares Outstanding:	127,080,264
Float (%):	100.00
Options Outstanding:	4,458,050
Fully Diluted Shares:	131,538,314

### Stock as of Sep 11, 2017 9:33 AM MST | Exchange: Toronto Stock Exchange

310 CR 03 01 3 CP 11/ 2017 7:33 TH	n mar   Exchange, roro	into Stock Exchange	
Last Trade: Sep 11, 2017 9:14 AM MST	Local: CAD	Ch. Since Last	USD
Last Price	3.02	-0.11, -3.5144%	2.49
52-Wk High	7.59	7.70	6.25
52-Wk Low	2.64	2.75	2.17
Market Cap	384.92 M	384.92 M	316.99 M









Evolution Mining is a leading, growth-focussed Australian gold miner.
Evolution operates six wholly owned mines – Cowal in New South Wales, Cracow, Mt Carlton, and Mt Rawdon in Queensland, and Edna May and Mungari in Western Australia. On 24 August 2016 Evolution announced that it was acquiring an economic interest in the Ernest Henry copper-gold mine in Queensland

### **IR Contact**

Bryan OHara

+61 (2) 9696-2900

bryan.ohara@evolutionmining.com.au www.evolutionmining.com.au

### Address

Level 30, 175 Liverpool Street Sydney, NSW 2000 Australia

### **Cautionary Information**

© Copyright 2017, Denver Gold Group & Evolution Mining

Although every care has been taken to ensure that this data is accurate, Denver Gold Group cannot accept responsibility for sourcing variances, mistakes, errors or omissions or for any action taken in reliance thereon. Use of this data is governed by Denver Gold Group's Terms of Use.

### Cautionary Statement Regarding Forward Looking Statements, Including Outlook

View online

### **Evolution Mining**

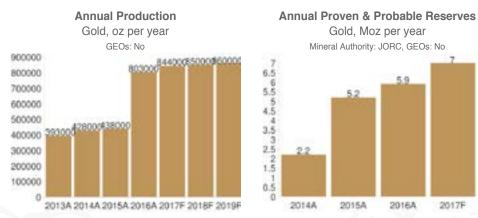
Australian Stock Exchange: EVN

Last Updated: September 4, 2017 - View this profile in more detail online

Status:	Producer
Primary Mineral:	Gold
Secondary Mineral:	Copper
Primary Country of Operation:	Australia

### **Value Drivers**

- FY17 production 844koz at AISC A\$907/oz or US\$684/oz
- FY18 production guidance 820 880koz at AISC A\$850 A\$900/oz (US\$660 US\$700/oz)
- FY17 operating cash flow A\$707 million (US\$535 million)



All data is attributable unless otherwise stated in footnotes. Mineral resources are exclusive of reserves unless otherwise stated in footnotes.

### **Top Shareholders**

- · La Mancha
- Van Eck
- Dimensional

### Management

Chairman: Jake Klein
CEO: Jake Klein
CFO: Lawrie Conway
COO: Mark Le Messurier

### **Capital Structure**

Common Shares Outstanding:	1,683,000,000
Float (%):	79.00
Fully Diluted Shares:	1,683,000,000

### Stock as of Sen 11, 2017 9-37 AM MST | Exchange Australian Stock Exchange

Stuck as of sep 11, 2017 7:57 A	im mot   Excilatiye: Aus	cialian Stock Exchange	
Last Trade: Sep 8, 2017 3:20 PM MST	Local: USD	Ch. Since Last	CAD
Last Price	2.11	0.00, 0.00%	2.56
52-Wk High	2.14	2.14	2.60
52-Wk Low	1.15	1.15	1.40
Market Cap	3.57 B	3.57 B	4.34 B



First Majestic is a mining company focused on silver production in Mexico and is aggressively pursuing the development of its existing mineral property assets. The Company presently owns and operates six producing silver mines; the La Parrilla Silver Mine, the San Martin Silver Mine, the La Encantada Silver Mine. the La Guitarra Silver Mine. Del Toro Silver Mine and the Santa Elena Silver Mine. Production from these six mines is anticipated to be between 10.0 to 10.6 million ounces of pure silver or 15.7 to 16.6 million ounces of silver equivalents in 2017.

### **IR Contact**

Todd Anthony +1 (604) 688-3033 info@firstmajestic.com www.firstmajestic.com

### Address

925 West Georgia Street, Suite 1805 Vancouver, BC V6C3L2 Canada

### Cautionary Information

© Copyright 2017, Denver Gold Group & First Majestic Silver Corp.

Although every care has been taken to ensure that this data is accurate, Denver Gold Group cannot accept responsibility for sourcing variances, mistakes, errors or omissions or for any action taken in reliance thereon. Use of this data is governed by Denver Gold Group's Terms of Use.

Cautionary Statement Regarding
Forward Looking Statements, Including
Outlook
View online

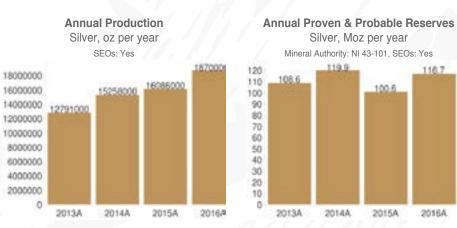
### First Majestic Silver Corp. New York Stock Exchange: AG

Last Updated: August 8, 2017 - View this profile in more detail online

Status:	Producer
Primary Mineral:	Silver
Primary Country of Operation:	Mexico

### **Value Drivers**

- 100% focused in mining-friendly Mexico.
- · Purest silver producer with approximately 70% of revenues derived from the sale of silver
- Industry-leading production growth anticipated to reach ~20M ounces of silver with current assets.



All data is attributable unless otherwise stated in footnotes. Mineral resources are exclusive of reserves unless otherwise stated in footnotes.

### **Top Shareholders**

- Van Eck & Associates
- · Connor Clark & Lunn
- M&G Investment Mgmt

### Management

Chairman: President & CEO: CFO: COO: Douglas Penrose Keith Neumeyer Raymond L. Polman Dustin VanDoorselaere

### Capital Structure

top not builting	
Common Shares Outstanding:	165,544,398
Float (%):	100.00
Options Outstanding:	10,524,951
Fully Diluted Shares:	176,069,349

### Stock as of Sen 11, 2017 9-37 AM MST | Exchange: New York Stock Exchange

Stock as of sep 11, 2017 7:37 Am mai   Exchange: New York Stock Exchange				
Last Trade: Sep 11, 2017 9:22 AM MST	Local: USD	Ch. Since Last	CAD	
Last Price	7.10	-0.09, -1.2517%	8.62	
52-Wk High	13.11	13.20	15.92	
52-Wk Low	5.92	6.01	7.19	
Market Cap	1.18 B	1.18 B	1.43 B	









### First Mining Finance Corp.

First Mining Finance Corp. is a mineral bank focused on acquiring, enhancing and monetizing high-quality mineral assets in the Americas. First Mining has assembled a large and diversified portfolio including 25 projects with a combined gold resource base of 7 million ounces in the Measured and Indicated categories and 5 million ounces in the Inferred category. First Mining is currently moving forward to de-risk and unlock the value of its mineral assets through drilling. metallurgical studies, permitting, infrastructure development and economic studies. When market conditions are optimal, the Company will monetize its portfolio through agreements with third parties to further advance the projects through development and into production while First Mining retains residual interests in the projects (eg. joint ventures, minority interests, royalties and/or streaming structures). First Mining was created by Mr. Keith Neumeyer, founding President and CEO of First Majestic Silver Corp. and a co-founder of First Quantum Minerals Ltd.

### **IR Contact**

Derek Iwanaka 1-844-306-8827

info@firstminingfinance.com www.firstminingfinance.com

### Address

925 West Georgia Street, Suite 1805 Vancouver, BC V6C 3L2 Canada

### **Cautionary Information**

© Copyright 2017, Denver Gold Group & First Mining Finance
Although every care has been taken to ensure that this data is accurate, Denver Gold Group cannot accept responsibility for sourcing variances, mistakes, errors or omissions or for any action taken in reliance thereon. Use of this data is governed by Denver Gold Group's Terms of Use.

Cautionary Statement Regarding Forward Looking Statements, Including Outlook

View online

# **First Mining Finance**Toronto Stock Exchange : FF

Last Updated: September 6, 2017 - View this profile in more detail online

Status:	Developer
Primary Mineral:	Gold
Secondary Mineral:	Silver
Primary Country of Operation:	Canada
Other Countries of Operation:	Mexico, United States

### **Value Drivers**

- Founded by Mr. Keith Neumeyer who co-founded First Quantum Minerals and created First Majestic Silver Corp., where is he is the CEO and President.
- First Mining acquires quality mineral projects at deeply discounted prices, with the intent of monetizing those assets when market conditions are optimal.
- First Mining has acquired 12 assets with combined NI 43-101 resources totaling 7 Moz Au in the Measured and Indicated categories and 5.4 Moz in the Inferred category.

Top			

• GDXJ

Management/DirectorsFirst Majestic Silver Corp.

### Management Chairman:

Chairman: Keith Neumeyer
CEO: Chris Osterman
CFO: Andy Marshall

### **Capital Structure**

Common Shares Outstanding:	551,400,000
Float (%):	87.00
Warrants Outstanding:	50,100,000
Options Outstanding:	30,800,000
Fully Diluted Shares:	632,300,000

### Stock as of Sep 11, 2017 9:29 AM MST | Exchange: Toronto Stock Exchange

Last Trade: Sep 11, 2017 9:13 AM MST	Local: CAD	Ch. Since Last	USD
Last Price	0.68	0.00, 0.00%	0.56
52-Wk High	0.75	0.75	0.62
52-Wk Low	0.57	0.57	0.47
Market Cap	375.17 M	375.17 M	308.96 M



Fortuna Silver Mines (NYSE: FSM I TSX: FVI) is a rapidly growing precious metals producer, operating two low-cost mines in Peru and Mexico and holding commanding land positions in Peru, Mexico and Argentina.

Established in 2005, the company is focused on acquiring precious metals exploration projects and producing mines in Latin America. Management has established a reputation as efficient mine builders and operators by driving operational excellence and organic growth since the company's formation.

In 2017, Fortuna expects to increase annual production to 8.1 million ounces of silver, 52.4 thousand ounces of gold, 30.0 million pounds of lead and 41.0 million pounds of zinc. Estimated consolidated all-in sustaining cash cost is estimated at \$9.8 per ounce of silver, net of byproduct credits. Production and cost estimates are based on Mineral Reserves and Resources as of December 31, 2016.

Fortuna acquired the open pit, heap leach Lindero gold Project in Salta, Argentina, in mid-2016. Based on a current feasibility study, Lindero has potential to annually produce approximately 108 thousand ounces of gold, or 6.5 million ounces of silver equivalent\*. A construction decision is expected in the third quarter of 2017. Following a 15 to 18 month construction period, commissioning of the Lindero Mine is anticipated in the second half of 2018.

Management is committed to operating safely and profitability and to maintaining industry best practices in employee relations, community outreach and environmental safeguards.

Fortuna is financially stable and does not hedge its silver or gold production. Shares of the company trade mainly on the New York Stock Exchange (NYSE: FSM) and Toronto Stock Exchange (TSX: FVI).

(\*) Ag Eq calculated using 60:1 silver to gold ratio

### **IR Contact**

Carlos Baca +51 (1) 616-6060, ext. 0 info@fortunasilver.com www.fortunasilver.com

# **Fortuna Silver Mines Inc.**Toronto Stock Exchange: FVI

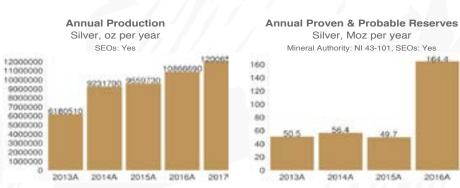
Last Updated: June 12, 2017 - View this profile in more detail online

Information is qualified - read footnotes

Status:	Producer
Primary Mineral:	Silver
Secondary Mineral:	Gold
Primary Country of Operation:	Mexico
Other Countries of Operation:	Argentina, Peru, Serbia

### **Value Drivers**

- 8.1 Moz Ag + 52.4 koz Au in 2017E
- Proven mine builders and strong operators in Latin America
- Exploration potential for new discoveries in commanding land positions in Peru, Mexico and Argentina.



All data is attributable unless otherwise stated in footnotes. Mineral resources are exclusive of reserves unless otherwise stated in footnotes.

### Top Shareholders

- Van Eck Associates Corp.
- Montrusco Bolton Investments, Inc.
- M&G Investment Management Ltd.

### Management

Chairman: President & CEO: CFO: Simon Ridgway Jorge A. Ganoza Luis D. Ganoza

### Capital Structure

Common Shares Outstanding:	159,159,610
Float (%):	100.00
Warrants Outstanding:	408,350
Options Outstanding:	711,933
Fully Diluted Shares:	160,279,893

### Stock as of Sep 11, 2017 9:44 AM MST | Exchange: Toronto Stock Exchange

otock as of sep 11, 2017 7.4	14 AM MOT   LACIIOTIYE. IT	Divilio Stock Excilalise	
Last Trade: Sep 11, 2017 9:29 AM MST	Local: CAD	Ch. Since Last	USD
Last Price	5.91	-0.25, -4.0584%	4.87
52-Wk High	10.90	11.15	8.98
52-Wk Low	5.44	5.69	4.48
Market Cap	942.43 M	942.43 M	776.11 M

### Notes

- 1. Mineral Reserves are as defined by CIM Definition Standards on Mineral Resources and Mineral Reserves
- 2. There are no known legal, political, environmental, or other risks that could materially affect the potential development of the Mineral Reserves
- Mineral Reserves for Caylloma and San Jose are estimated as of June 30, 2016 and reported as of Dec. 31, 2016 taking into
  account production-related depletion for the period through Dec. 31, 2016. Mineral Reserves for Lindero are reported as of Oct. 23,
  2015
- 4. Mineral Reserves for San Jose are estimated using a break-even cut-off grade of 127 g/t Ag Eq based on assumed metal prices of US\$19/oz Ag and US\$1,140/oz Au; estimated met recovery rates of 90.5% for Ag and 90.5% for Au and projected operating costs.







### Address

200 Burrard Street, Suite 650 Vancouver, BC V6C 3L6 Canada

### **Cautionary Information**

© Copyright 2017, Denver Gold Group

& Fortuna Silver Mines Inc. Although every care has been taken to ensure that this data is accurate, Denver Gold Group cannot accept responsibility for sourcing variances, mistakes, errors or omissions or for any action taken in reliance thereon. Use of this data is

governed by Denver Gold Group's Terms of Use.

**Cautionary Statement Regarding** Forward Looking Statements, Including

View online

Reserves include 2.31 Mt containing 22.3 Moz Ag and 141.0 koz Au reported at a 130 g/t Ag Eq cut-off grade Ic Oeste concession and subject to a 2.5% royalty.

5. Mineral Reserves for Caylloma are estimated using break-even cut-off grades based on estimated NSR value metal prices of US\$19/oz Ag, US\$1,140/oz Au, US\$2,150/t Pb and US\$2,300/t Zn; met recovery rates of 85% for 94% for Pb and 90% for Zn; and projected operating costs.
6. Mineral Reserves for Lindero are reported based on open pit mining within designed pit shells based on varia grades and Au recoveries by met type using gold prices of US\$1,200/oz. Refer to corporate presentation for del



Franco-Nevada Corporation is the leading gold royalty and streaming company with the largest and most diversified portfolio of assets. Its business model provides investors with gold price and exploration optionality with less exposure to operating risks. Franco-Nevada has no debt and uses its free cash flow to expand its portfolio and pay dividends. Franco-Nevada is the gold investment that works.

### IR Contact

Candida Hayden +1 (416) 306-6328 hayden@franco-nevada.com www.franco-nevada.com

### Address

199 Bay Street, Suite 2000, P.O. Box 285, Commerce Court Postal Station Toronto, ON M5L 1G9 Canada

### **Cautionary Information**

© Copyright 2017, Denver Gold Group & Franco-Nevada Corporation Although every care has been taken to ensure that this data is accurate, Denver Gold Group cannot accept responsibility for sourcing variances, mistakes, errors or omissions or for any action taken in reliance thereon. Use of this data is governed by Denver Gold Group's Terms of Use.

**Cautionary Statement Regarding** Forward Looking Statements, Including Outlook View online

# Franco-Nevada Corporation

Toronto Stock Exchange: FNV

Last Updated: September 6, 2017 - View this profile in more detail online

Status:	Royalty / Streaming
Primary Mineral:	Gold
Secondary Mineral:	Silver
Primary Country of Operation:	Canada

### **Value Drivers**

- Franco-Nevada provides more yield and upside than a gold ETF with less risk than an operating
- Its proven business model provides exposure to exploration discoveries while providing protection from cash calls and cost inflation.
- · Franco-Nevada has a strong, debt-free balance sheet and is generating free cash flows that are being used to add to the portfolio and to pay dividends.

### Top Shareholders Management Fidelity Chairman: Pierre Lassonde Blackrock CEO: David Harquail

### **Capital Structure**

T. Rowe Price

Common Shares Outstanding:	185,458,026
Float (%):	95.50
Fully Diluted Shares:	185,458,026

CFO:

Sandip Rana

## Stock as of Sep 11, 2017 9:42 AM MST | Exchange: Toronto Stock Exchange

- 10 CK CO CT C CP 11/ 2017 7112	The state of the s		
Last Trade: Sep 11, 2017 9:26 AM MST	Local: CAD	Ch. Since Last	USD
Last Price	101.54	-1.14, -1.1102%	83.62
52-Wk High	104.00	105.14	85.65
52-Wk Low	71.44	72.58	58.83
Market Cap	18.83 B	18.83 B	15.51 B

36 www.denvergold.org www.denvergold.org









Fresnillo plc is the world's largest primary silver producer and Mexico's largest gold producer, listed on the London and Mexican Stock Exchanges under the symbol FRES.

Fresnillo plc has seven operating mines, all of them in Mexico: Fresnillo, Saucito, Ciénega (including the San Ramón satellite mine), Herradura, Soledad-Dipolos\*. Noche Buena and San Julián (phase I and II); two development projects: the pyrites plant, and second line of DLP at Herradura; and four advanced exploration projects: Orisvvo. Juanicipio, Las Casas Rosario & Cluster Cebollitas and Centauro Deep, as well as a number of other long term exploration prospects. In total, Fresnillo plc has mining concessions covering approximately 1.8 million hectares in Mexico.

Fresnillo plc has a strong and long tradition of mining, a proven track record of mine development, reserve replacement, and production costs in the lowest quartile of the cost curve for silver.

Fresnillo plc's goal is to maintain the Group's position as the world's largest primary silver company, producing 65 million ounces of silver per year by 2018, having already surpassed the gold target of 750,000 ounces.

\*Operations at Soledad-Dipolos are currently suspended.

### **IR Contact**

Gabriela Mayor +442073992470 IR@fresnilloplc.com www.fresnilloplc.com

### **Address**

Calzada Legaria, No. 549, Colonia 10 de abril Mexico, DF 11250 Mexico

### **Cautionary Information**

© Copyright 2017, Denver Gold Group & Fresnillo plc

Although every care has been taken to ensure that this data is accurate, Denver Gold Group cannot accept responsibility for sourcing variances, mistakes, errors or omissions or for any action taken in reliance thereon. Use of this data is governed by Denver Gold Group's Terms of Use.

Cautionary Statement Regarding Forward Looking Statements, Including

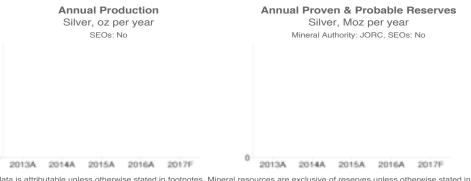
### Fresnillo plc London Stock Exchange : FRES

Last Updated: September 7, 2017 - View this profile in more detail online

Status:	Producer
Primary Mineral:	Silver
Secondary Mineral:	Gold
Primary Country of Operation:	Mexico

### **Value Drivers**

- World's largest primary silver producer and Mexico's largest gold producer
- On track to achieve 2017 production target of 58-61 moz silver (incl Silverstream) and 870-900 koz gold
- Goal to produce 65 moz silver by 2018, having already surpassed target of 750,000 koz gold



All data is attributable unless otherwise stated in footnotes. Mineral resources are exclusive of reserves unless otherwise stated in footnotes.

### **Top Shareholders**

- Industrias Peñoles S.A.B de C.V.
- First Eagle Investment Management LLC
- Blackrock, Inc.

### Management

Chairman:Alberto BaillèresCEO:Octavio AlvídrezCFO:Mario ArreguínCOO:Roberto Díaz

### Capital Structure

Common Shares Outstanding:	736,893,589
Float (%):	25.00
Fully Diluted Shares:	736,893,589

### Stock as of Sep 11, 2017 9:29 AM MST | Exchange: London Stock Exchange

Last Trade: Sep 11, 2017 9:13 AM MST	Local: GBP	Ch. Since Last	CAD
Last Price	16.07	-0.14, -0.8637%	25.71
52-Wk High	18.08	18.22	28.93
52-Wk Low	13.59	13.73	21.75
Market Cap	11.84 B	11.84 B	18.95 B

Outlook

View online



GoGold Resources Inc. is a Canadianbased silver and gold producer with projects in Mexico. The Parral Mine is in commercial production and the Company is processing the high grade material from the Santa Gertrudis project while construction on the vat leach plant for the feasibility study continues to progress.

### **IR Contact**

Steven Low (902) 482-1998 steve@gogoldresources.com gogoldresources.com

### Address

2000 Barrington Street, Suite 1301 Halifax, NS B3J 3K1 Canada

### **Cautionary Information**

© Copyright 2017, Denver Gold Group & GoGold Resources

Although every care has been taken to ensure that this data is accurate, Denver Gold Group cannot accept responsibility for sourcing variances, mistakes, errors or omissions or for any action taken in reliance thereon. Use of this data is governed by Denver Gold Group's Terms of Use.

### **GoGold Resources**

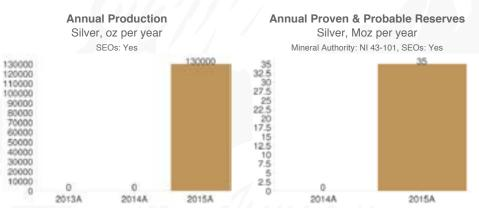
Toronto Stock Exchange : GGD

Last Updated: September 7, 2017 - View this profile in more detail online

Primary Mineral:	Silver
Secondary Mineral: G	Gold
Primary Country of Operation:	Mexico
Other Countries of Operation:	Canada

### **Value Drivers**

- · Experienced management team
- First project in production, feasibility study underway at second.
- Low cash cost projects



All data is attributable unless otherwise stated in footnotes. Mineral resources are exclusive of reserves unless otherwise stated in footnotes.

### **Top Shareholders**

Toqueville

American Century

Oakrun Capital

### Management

Chairman: CEO: CFO: COO: Terry Coughlan Brad Langille Dana Hatfield Anis Nehme

### **Capital Structure**

Common Shares Outstanding:	171,376,481
Float (%):	40.00
Warrants Outstanding:	4,280,539
Fully Diluted Shares:	175,657,020

### Stock as of Sep 11, 2017 9:29 AM MST | Exchange: Toronto Stock Exchange

Last Trade: Sep 11, 2017 9:10 AM MST	Local: CAD	Ch. Since Last	USD
Last Price	0.59	0.01, 1.7241%	0.49
52-Wk High	1.06	1.05	0.87
52-Wk Low	0.42	0.41	0.35
Market Cap	101.11 M	101.11 M	83.27 M









### GOLD FIELDS

Gold Fields Limited is a globally diversified producer of gold with eight operating mines in Australia, Ghana, Peru and South Africa with attributable annual gold-equivalent production of approximately 2.2 million ounces. It has attributable gold Mineral Reserves of around 48 million ounces and gold Mineral Resources of around 101 million ounces. Attributable copper Mineral Reserves total 454 million pounds and Mineral Resources 5,813 million pounds. Gold Fields has a primary listing on the Johannesburg Stock Exchange (JSE) Limited, with secondary listings on the New York Stock Exchange (NYSE) and the Swiss Exchange (SWX).

### **IR Contact**

Avishkar Nagaser +27 (11) 562-9700 Avishkar.nagaser@goldfields.co.za www.goldfields.com

### Address

150 Helen Road, Sandown Sandton, GP 2196 South Africa

### **Cautionary Information**

© Copyright 2017, Denver Gold Group & Gold Fields Ltd.

Although every care has been taken to ensure that this data is accurate. Denver Gold Group cannot accept responsibility for sourcing variances mistakes, errors or omissions or for any action taken in reliance thereon. Use of this data is governed by Denver Gold Group's Terms of Use

### Gold Fields Ltd.

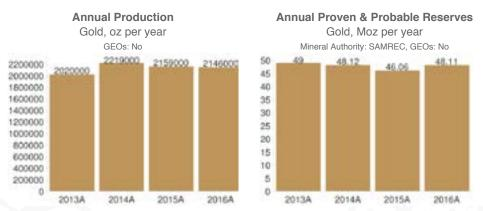
New York Stock Exchange: GFI

Last Updated: September 6, 2017 - View this profile in more detail online

Status:	Producer
Primary Mineral:	Gold
Secondary Mineral:	Copper
Primary Country of Operation:	South Africa
Other Countries of Operation:	Australia, Ghana, Peru

### Value Drivers

- Market capitalisation of US\$3.6 billion.
- Geographically diverse with eight operating mines spread across three continents.
- Advanced near-mine exploration portfolio.



All data is attributable unless otherwise stated in footnotes. Mineral resources are exclusive of reserves unless otherwise stated in

Management

Cheryl Carolus

Nick Holland

Paul Schmidt

Chairman:

CEO:

CFO:

### Top Shareholders

- BlackRock Investment Management (UK)
- Public Investment Corporation Limited
- Allan Gray Proprietary Limited

## **Capital Structure**

Common Shares Outstanding:	820,606,945
Float (%):	100.00
Fully Diluted Shares:	820.606.945

### Stock as of Sen 11 2017 9-29 AM MST | Exchange: New York Stock Exchange

Stock as of Jep 11, 2017 7.27 F	an moi   Lacilonge, new	TOTA Stock Exchange	
Last Trade: Sep 11, 2017 9:14 AM MST	Local: USD	Ch. Since Last	CAD
Last Price	4.41	-0.115, -2.5442%	5.35
52-Wk High	5.33	5.44	6.47
52-Wk Low	2.60	2.72	3.16
Market Cap	3.62 B	3.62 B	4.39 B



Gold Resource Corporation is a mining company focused on production and pursuing development of gold and silver projects that feature low operating costs and produce high returns on capital. 2016 marked the Company's sixth consecutive year of profitability. The Company has exploration, development and production from multiple potential highgrade gold and silver properties at its Oaxaca, Mexico Mining Unit (Oaxaca, Mexico) and its Nevada Mining Unit (Nevada, U.S.A). The Company has 56,839,823 shares outstanding, zero warrants, zero debt and has returned over \$110 million back to shareholders since commercial production commenced July 1, 2010. Gold Resource Corporation offers shareholders the option to convert their cash dividends into physical gold and silver and take delivery. For more information, please visit GRC's website, located at www.Goldresourcecorp.com and read the Company's 10-K for an understanding of the risk factors involved.

### **IR Contact**

Greg Patterson +1 (303) 320-7708 gregpatterson@goldresourcecorp.com www.goldresourcecorp.com

### Address

2886 Carraige Manor Point Colorado Springs, CO 80906 **United States** 

### **Cautionary Information**

© Copyright 2017, Denver Gold Group & Gold Resource Corporation Although every care has been taken to ensure that this data is accurate, Denver Gold Group cannot accept responsibility for sourcing variances, mistakes, errors or omissions or for any action taken in reliance thereon. Use of this data is governed by Denver Gold Group's Terms of Use.

**Cautionary Statement Regarding** Forward Looking Statements, Including Outlook View online

### **Gold Resource Corporation** New York Stock Exchange: GORO

Last Updated: September 7, 2017 - View this profile in more detail online

Status:	Producer
Primary Mineral:	Gold
Secondary Mineral:	Silver
Primary Country of Operation:	Mexico
Other Countries of Operation:	United States

### **Value Drivers**

80000

70000

60000

50000

40000

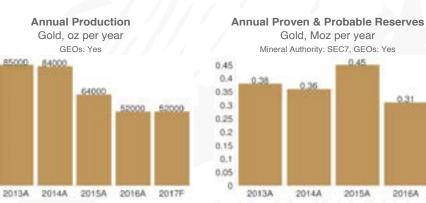
30000

20000

· 6 consecutive years of profitability

GEOs: Yes

- · High-grade, low-cost operations
- Extensive exploration potential



All data is attributable unless otherwise stated in footnotes. Mineral resources are exclusive of reserves unless otherwise stated in

### Top Shareholders

- Management
- · Van Eck Associates Corp.
- · BlackRock Fund Advisors

### Management

CFO:

Chairman: CEO:

President John Labate COO: Rick Irvine

Bill Conrad

Jason Reid / CEO /

### Capital Structure

Capital Structure	
Common Shares Outstanding:	56,396,875
Float (%):	96.00
Restricted Stock Units:	162,064
Options Outstanding:	6,097,001
Fully Diluted Shares:	62,655,940

### -4 C-- 11 2017 0 20 AM MCT | Fush

Stock as of Sep 11, 2017 9:29 /	AM MST   Exchange: New	York Stock Exchange	
Last Trade: Sep 11, 2017 9:13 AM MST	Local: USD	Ch. Since Last	CAD
Last Price	3.72	-0.10, -2.6178%	4.52
52-Wk High	8.22	8.32	9.98
52-Wk Low	3.08	3.18	3.73
Market Cap	211.44 M	211.44 M	256.76 M

www.denvergold.org www.denvergold.org









Gold Road is pioneering development of Australia's newest goldfield, the Yamarna Belt, 200 kilometres east of Laverton in Western Australia. The Company holds interests in tenements covering ~6,000 square kilometres in the region, which is historically underexplored and highly prospective for gold mineralisation. The Yamarna leases contain a gold resource of 6.6 Moz, including 6.2 Moz at the Gruyere deposit, of which the Company owns 50%.

The Feasibility Study for Gruyere, which was completed in October 2016, indicated the Project's 3.5 Moz Reserve could support average annualised production of 270,000 ounces for 13 years. In November 2016, Gold Road entered into a 50:50 joint venture with Gold Fields Ltd for the Gruyere Gold Project, with commencement of Project construction in January 2017.

Gold Road continues to explore for similar?scale deposits on its 100%?owned North Yamarna tenements, its 50% owned Gruyere Project Joint Venture tenements (with Gold Fields Ltd) and its 50% owned South Yamarna Joint Venture tenements in conjunction with Sumitomo Metal Mining Oceania (a subsidiary of Sumitomo Metal Mining Co. Limited).

### **IR Contact**

Michelle Roth +61 8 9200 1600 michelleroth@rothir.com www.goldroad.com.au

### Address

Level 2, 26 Colin Street West Perth, WA 6005 Australia

### **Cautionary Information**

© Copyright 2017, Denver Gold Group & Gold Road Resources
Although every care has been taken to ensure that this data is accurate, Denver Gold Group cannot accept responsibility for sourcing variances, mistakes, errors or omissions or for any action taken in reliance thereon. Use of this data is governed by Denver Gold Group's Terms of Use.

Cautionary Statement Regarding Forward Looking Statements, Including Outlook View online

### **Gold Road Resources**

Australian Stock Exchange: GOR

Last Updated: September 10, 2017 - View this profile in more detail online

Status:	Explorer
Primary Mineral:	Gold
Primary Country of Operation:	Australia

### **Value Drivers**

- · Gruyere resource grows to 6.2 Moz gold.
- Gruyere FS completed 3.5 Moz Reserve could support average annualised production of 270,000 oz for 13 years.
- Gold Road enters into a 50:50 JV with Gold Fields Ltd for Gruyere Gold Project

### Top Shareholders

Gold Fields Ltd
 Sun Valley Gold
 Mason Hill / Equinox
 Chairman: Tim Netscher
 Ian Murray
 Tony Muir

### Capital Structure

Common Shares Outstanding:	872,258,970
Float (%):	100.00
Options Outstanding:	3,500,000
Fully Diluted Shares:	875,758,970

Management

### Stock as of Sep 11, 2017 9:29 AM MST | Exchange: Australian Stock Exchange

Market Cap	511.37 M	511.37 M	620.95 M
52-Wk Low	0.40	0.41	0.49
52-Wk High	0.59	0.60	0.72
Last Price	0.59	-0.005, -0.8475%	0.71
Last Trade: Sep 11, 2017 7:30 AM MST	Local: USD	Ch. Since Last	CAD

# **■**GOLDCORP

Goldcorp is a senior gold producer focused on responsible mining practices with safe, low-cost production from a high-quality portfolio of mines.

### IR Contact

Etienne Morin +1 (604) 696-3000 etienne.morin@goldcorp.com www.goldcorp.com

### Address

666 Burrard Street, Suite 3400 Vancouver, BC V6C 2X8 Canada

### **Cautionary Information**

© Copyright 2017, Denver Gold Group & Goldcorp Inc.

Although every care has been taken to ensure that this data is accurate, Denver Gold Group cannot accept responsibility for sourcing variances, mistakes, errors or omissions or for any action taken in reliance thereon. Use of this data is governed by Denver Gold Group's Terms of Use.

### Goldcorp Inc.

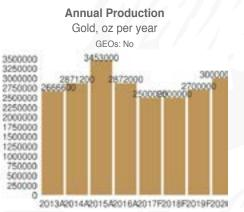
New York Stock Exchange : GG

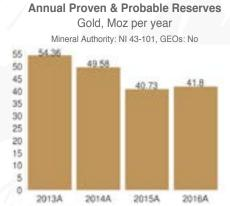
Last Updated: September 1, 2017 - View this profile in more detail online

Status:	Producer
Primary Mineral:	Gold
Primary Country of Operation:	Canada
Other Countries of Operation:	Argentina, Chile, Dominican Republic, Mexico

### **Value Drivers**

- · High-quality production.
- · Financial discipline.
- · Strong pipeline of projects.





All data is attributable unless otherwise stated in footnotes. Mineral resources are exclusive of reserves unless otherwise stated in footnotes

### Top Shareholders

- · Van Eck Associates Corporation
- · First Eagle Investment Management, LLC
- · Carmignac Gestion

### Management

Chairman: Ian Telfer
CEO: David Garofalo
CFO: Jason Attew
COO: Todd White

### **Capital Structure**

Common Shares Outstanding:	876,000,000
Float (%):	99.40
Fully Diluted Shares:	876,000,000

### Stock as of Sep 11, 2017 9:29 AM MST | Exchange: New York Stock Exchange

Stock do of sep 11/ Zo17 71Z7	This instructioning content	I TOTA STOCK Exchange	
Last Trade: Sep 11, 2017 9:14 AM MST	Local: USD	Ch. Since Last	CAD
Last Price	14.04	-0.15, -1.0571%	17.05
52-Wk High	17.87	18.02	21.70
52-Wk Low	11.91	12.06	14.46
Market Cap	12.17 B	12.17 B	14.78 B









Golden Star is an established gold mining company that owns and operates the Wassa and Prestea mines situated on the prolific Ashanti Gold Belt in Ghana, West Africa. Listed on the NYSE MKT, the TSX. and the GSE, Golden Star is focused on increasing operating margins and cash flow through the development of its two high grade, low cost underground mines both in conjunction with existing open pit operations. The Wassa Underground Gold Mine commenced commercial production in January 2017 and the high grade Prestea Underground Gold Mine (Mineral Reserves at 14 g/t) is expected to achieve commercial production in Q3 2017, Gold production in 2017 is expected to be 255,000-280,000 ounces with cash operating costs of \$780-860 per

### **IR Contact**

ounce.

Katharine Sutton +1 (416) 583-3815 ksutton@gsr.com www.gsr.com

### Address

150 King Street West, Suite 1200 Toronto, ON M5H 1J9 Canada

### **Cautionary Information**

© Copyright 2017, Denver Gold Group & Golden Star Resources Ltd.

Although every care has been taken to ensure that this data is accurate, Denver Gold Group cannot accept responsibility for sourcing variances, mistakes, errors or omissions or for any action taken in reliance thereon. Use of this data is governed by Denver Gold Group's Terms of Use.

Cautionary Statement Regarding
Forward Looking Statements, Including
Outlook
View online

### **Golden Star Resources Ltd.**

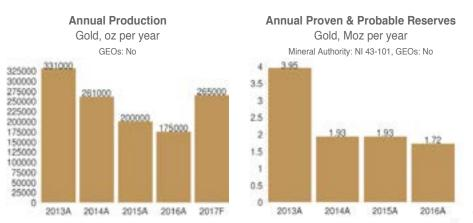
**NYSE MKT: GSS** 

Last Updated: June 7, 2017 - View this profile in more detail online

Status:	Producer
Primary Mineral:	Gold
Primary Country of Operation:	Ghana

### **Value Drivers**

- West African-focused gold producer with two mines in Ghana, a stable jurisdiction
- · Production expected to increase and costs expected to continue to reduce
- Two transformational high grade underground mines, including 14 g/t Prestea Underground



All data is attributable unless otherwise stated in footnotes. Mineral resources are exclusive of reserves unless otherwise stated in footnotes

### Top Shareholders

- · Van Eck Associates Corporation
- · Franklin Templeton
- Sentry Investments

### Management

Chairman: CEO: CFO: COO: Timothy Baker Samuel Coetzer André van Niekerk Daniel Owiredu

### Capital Structure

Common Shares Outstanding:	376,165,952
Float (%):	99.70
Options Outstanding:	16,769,212
Fully Diluted Shares:	392,935,164

### Stock as of Sen 11 2017 9-29 AM MST | Exchange: NYSE MKT

Stock as of Sep 11, 2017 7:27 F	am moi   Laciidiige, 1410L	IVIXI	
Last Trade: Sep 11, 2017 9:14 AM MST	Local: USD	Ch. Since Last	CAD
Last Price	0.77	-0.0284, -3.55%	0.94
52-Wk High	1.01	1.04	1.23
52-Wk Low	0.59	0.62	0.72
Market Cap	290.27 M	290.27 M	352.47 M



Gran Colombia Gold is a Canadianlisted gold and silver exploration, development and production company with its primary focus in Colombia. Gran Colombia is the largest underground gold and silver producer in Colombia with several underground mines in operation at its Segovia and Marmato Operations. Total gold production in 2016 reached 150,000 ounces with an AISC of US\$850/oz. Gran Colombia is steadily increasing production in 2017 and aggressively reducing its senior debt. Gran Colombia is continuing its exploration, expansion and modernization activities at its high grade Segovia Operations.

### IR Contact

Mike Davies 416-360-4653 mdavies@grancolombiagold.com grancolombiagold.com

### Address

333 Bay Street, Suite 1100 Toronto, ON M5H 2R2 Canada

### **Cautionary Information**

© Copyright 2017, Denver Gold Group & Gran Colombia Gold

Although every care has been taken to ensure that this data is accurate, Denver Gold Group cannot accept responsibility for sourcing variances, mistakes, errors or omissions or for any action taken in reliance thereon. Use of this data is governed by Denver Gold Group's Terms of Use.

Cautionary Statement Regarding
Forward Looking Statements, Including
Outlook
View online

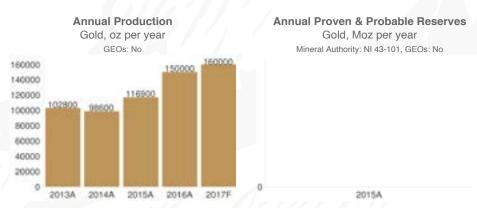
### **Gran Colombia Gold** Toronto Stock Exchange : GCM

Last Updated: July 13, 2017 - View this profile in more detail online

Status:	Producer
Primary Mineral:	Gold
Secondary Mineral:	Silver
Primary Country of Operation:	Colombia
Other Countries of Operation:	Colombia

### Value Drivers

- · Generating Excess Cash Flow and de-leveraging balance sheet through senior debt reduction.
- 2016 Adjusted EBITDA of US\$66M. 2016 gold production of 150,000 ounces and 2017 expected to be 150,000 to 160,000 ounces.
- AISC of US\$850 in 2016 and expected to be below US\$900 for FY2017.



All data is attributable unless otherwise stated in footnotes. Mineral resources are exclusive of reserves unless otherwise stated in footnotes.

### Top Shareholders

- Insiders
- Frank Giustra
- urcing variances, U.S. Global Investors

### Management

Chairman:

Miguel de La Campa
CEO: Lombardo Paredes
CFO: Mike Davies

Serafino Iacono &

### **Capital Structure**

20,450,401
100.00
347,462
73,019,728
1,978,325
95,795,916

### Stock as of Sep 11, 2017 9:29 AM MST | Exchange: Toronto Stock Exchange

Stock as of Sep 11, 2017 9:29 AM MST   Exchange: Toronto Stock Exchange					
Last Trade: Apr 26, 2017 1:59 PM MST	Local: CAD	Ch. Since Last	USD		
Last Price	0.10	0.00, 0.00%	0.08		
52-Wk High	0.13	0.13	0.11		
52-Wk Low	0.08	0.08	0.07		
Market Cap	29.14 M	29.14 M	24.00 M		



# DENVER GOLD GROUP presents The 28th GOLD FORUM





Great Panther Silver Limited is a primary silver mining and exploration company listed on the Toronto Stock Exchange trading under the symbol GPR, and on the NYSE MKT under the symbol GPL. Great Panther's current activities are focused on the mining of precious metals from its two wholly-owned operating mines in Mexico: the Guanajuato Mine Complex, which includes the San Ignacio Mine; and the Topia Mine in Durango. With the recent completion of the acquisition of the Coricancha Mine Complex in Peru, the Company's activities will include efforts to return the Coricancha Mine to production, and the pursuit of additional mining opportunities in the Americas.

### IR Contact

Spiros Cacos +1 (604) 608-1766 scacos@greatpanther.com www.greatpanther.com

### Address

1330-200 Granville Street Vancouver, BC V6C 1S4 Canada

### **Cautionary Information**

© Copyright 2017, Denver Gold Group & Great Panther Silver Limited
Although every care has been taken to ensure that this data is accurate, Denver Gold Group cannot accept responsibility for sourcing variances, mistakes, errors or omissions or for any action taken in reliance thereon. Use of this data is governed by Denver Gold Group's Terms of Use.

Cautionary Statement Regarding Forward Looking Statements, Including Outlook

View online

## **Great Panther Silver Limited**

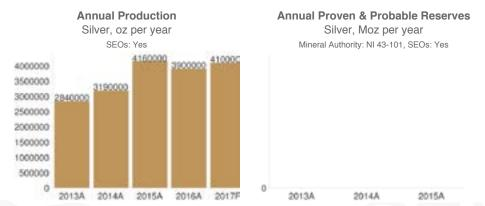
**NYSE MKT: GPL** 

Last Updated: September 6, 2017 - View this profile in more detail online

Status:	Producer
Primary Mineral:	Silver
Secondary Mineral:	Gold
Primary Country of Operation:	Mexico
Other Countries of Operation:	Peru

### **Value Drivers**

- Low-cost silver producer.
- Expanding into Peru with potential to increase production by 75%
- · Strong working capital No debt.



All data is attributable unless otherwise stated in footnotes. Mineral resources are exclusive of reserves unless otherwise stated in footnotes.

### **Top Shareholders**

- Van Eck Associates Corp.
- AMG Fondsverwaltung AG
- · Global X Management Co. LLC

### Management

Chairman:
President & CEO:
CFO:
COO:

R. W. (Bob) Garnett James Bannantine Jim Zadra Ali Soltani

### **Capital Structure**

Common Shares Outstanding:	167,885,535
Float (%):	98.75
Warrants Outstanding:	9,343,750
Options Outstanding:	8,069,314
Fully Diluted Shares:	185,298,599

### Stock as of Sep 11, 2017 9:29 AM MST | Exchange: NYSE MKT

Last Trade: Sep 11, 2017 9:14 AM MST	Local: USD	Ch. Since Last	CAD
Last Price	1.35	-0.025, -1.8248%	1.63
52-Wk High	2.28	2.31	2.77
52-Wk Low	1.11	1.14	1.35
Market Cap	225.89 M	225.89 M	274.30 M



Guyana Goldfields Inc. is a Canadian based mid-tier gold producer primarily focused on the exploration, development and operation of gold deposits in Guyana, South America. The Aurora Gold Mine is its flagship high grade asset which achieved commercial gold production in January 2016 and is slated to produce 160-180koz Au in 2017 with AISC of \$775-825/oz. In addition, the Company holds advanced exploration projects and has been operating in Guyana continuously since 1996.

### **IR Contact**

Jacqueline Wagenaar +1 (416) 628-5936 jwagenaar@guygold.com www.guygold.com

### Address

1608 - 141 Adelaide St. W. Toronto, ON M5H 3L5 Canada

### **Cautionary Information**

© Copyright 2017, Denver Gold Group & Guyana Goldfields Inc.

Although every care has been taken to ensure that this data is accurate, Denver Gold Group cannot accept responsibility for sourcing variances, mistakes, errors or omissions or for any action taken in reliance thereon. Use of this data is governed by Denver Gold Group's Terms of Use.

Cautionary Statement Regarding
Forward Looking Statements, Including
Outlook
View online

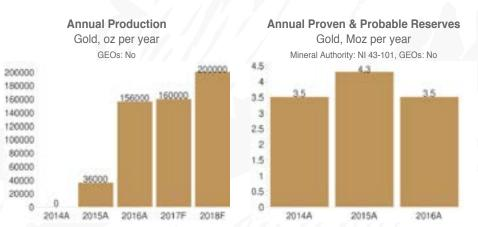
# **Guyana Goldfields Inc.**Toronto Stock Exchange: GUY

Last Updated: July 19, 2017 - View this profile in more detail online

Status:	Producer
Primary Mineral:	Gold
Primary Country of Operation:	Guyana

### **Value Drivers**

- 2017 Gold Production Guidance: 160-180koz at AISC of US\$775-US\$825 (@\$1,250 gold price)
- High grade, ~200 koz/yr Au producer with +16 years reserve life with upside
- Further growth anticipated through 2017/2018 mill expansion from 5,600-8,000 tpd



All data is attributable unless otherwise stated in footnotes. Mineral resources are exclusive of reserves unless otherwise stated in footnotes.

### Top Shareholders

- Baupost Group
- Van Eck
- M&G

### Management

CEO: Patrick Sheridan, Jr. Scott A. Caldwell Paul Murphy

### **Capital Structure**

Common Shares Outstanding:	173,036,629
Float (%):	70.00
Restricted Stock Units:	176,922
Options Outstanding:	6,371,684
Fully Diluted Shares:	179,585,235

### Stock as of Sep 11, 2017 9:29 AM MST | Exchange: Toronto Stock Exchange

Stock as of Sep 11, 2017 9:29 AM MST   Exchange: Toronto Stock Exchange				
Last Trade: Sep 11, 2017 9:14 AM MST	Local: CAD	Ch. Since Last	USD	
Last Price	4.64	-0.18, -3.7344%	3.82	
52-Wk High	9.40	9.58	7.74	
52-Wk Low	4.10	4.28	3.38	
Market Cap	802.89 M	802.89 M	661.20 M	

www.denvergold.org www.denvergold.org









Harmony, a gold-mining and exploration company, has operations in South Africa and Papua New Guinea (PNG), one of the world's bestknown gold mining regions and one of the world's premier new gold regions, respectively. Harmony, which has more than six decades of experience, was South Africa's third-largest gold producer in FY17. Harmony owns 50% of the significant Golpu copper-gold project in a joint venture in PNG. At Harmony, we understand the significant impact our company has on the lives of people, on the communities that surround our mines, on the environment, and on the economic well-being of the countries in which we operate.

### IR Contact

Marian van der Walt/Lauren Fourie +27 (11) 411-2314/+27 (71) 607 1498 HarmonyIR@harmony.co.za www.harmony.co.za

### Address

Cnr Main Reef Road and Ward Avenue, Randfontein Office Park, Randfontein Randfontein, GP 1760 South Africa

### **Cautionary Information**

© Copyright 2017, Denver Gold Group & Harmony Gold Mining Company Ltd. Although every care has been taken to ensure that this data is accurate, Denver Gold Group cannot accept responsibility for sourcing variances, mistakes, errors or omissions or for any action taken in reliance thereon. Use of this data is governed by Denver Gold Group's Terms of Use.

### Cautionary Statement Regarding Forward Looking Statements, Including Outlook View online

### Harmony Gold Mining Company Ltd. New York Stock Exchange: HMY

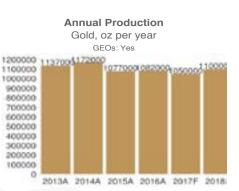
Last Updated: September 5, 2017 - View this profile in more detail online

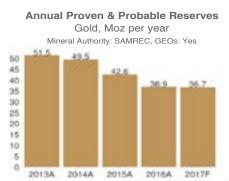
Information is qualified - read footnotes

Status:	Producer
Primary Mineral:	Gold
Secondary Mineral:	Silver
Primary Country of Operation:	South Africa
Other Countries of Operation:	Papua New Guinea

### **Value Drivers**

- Focus is on producing safe, profitable ounces and increasing margins Harmony met production guidance for a second cosecutive year and increased underground grade for a fifth consecutive year.
- We are positioned for future growth and profitability operational excellence, cash certainty and effective capital allocation are key strategic pillars.
- · We are experienced explorers, mine developers and operators in emerging economies.





All data is attributable unless otherwise stated in footnotes. Mineral resources are exclusive of reserves unless otherwise stated in footnotes.

### Top Shareholders

- · African Rainbow Minerals Ltd
- VanEck
- Public Investment Coporation

### Management

Chairman: CEO: CFO: COO: Patrice Motsepe Peter Steenkamp Frank Abbott Beyers Nel (South African operations) and Phillip Tobias (New buisness)

### **Capital Structure**

Common Shares Outstanding:	439,957,199
Float (%):	100.00
Fully Diluted Shares:	439,957,199

### Stock as of Sep 11, 2017 9:29 AM MST | Exchange: New York Stock Exchange

Stock as of Sep 11, 2017 9:29 Am mai   Exchange: New York Stock Exchange				
Last Trade: Sep 11, 2017 9:14 AM MST	Local: USD	Ch. Since Last	CAD	
Last Price	2.03	-0.04, -1.9324%	2.47	
52-Wk High	3.90	3.94	4.74	
52-Wk Low	1.57	1.61	1.90	
Market Cap	888.08 M	888.08 M	1.08 B	

### Notes

FY17 (June 2017 financial year) data is actual (not forecast).



Hecla Mining Company is a leading, primary low-cost US silver producer with operating silver mines in Alaska (Greens Creek), Idaho (Lucky Friday), and Mexico (San Sebastian) and is a gold producer with an operating mine (Casa Berardi) in Quebec, Canada.

In addition to its diversified silver and gold operating and cash-flow generating base, Hecla has a number of exploration properties and predevelopment projects in seven world-class silver and gold mining districts in North America. With an active exploration and development program, the Company has a reserve base for future production, with 2017 reserves totaling 172.3 million ounces of silver and 2.0 million ounces of gold reserves.

Established in 1891, Hecla is headquartered in Coeur d'Alene, Idaho and has a sister office in Vancouver, B.C. The Company's common stock has been traded on the New York Stock Exchange since 1964.

### **IR Contact**

Mike Westerlund +1 (208) 769-4100 mwesterlund@hecla-mining.com www.hecla-mining.com

### Address

6500 N. Mineral Drive, Suite 200 Coeur d'Alene, ID 83815 United States

### **Cautionary Information**

© Copyright 2017, Denver Gold Group & Hecla Mining Company
Although every care has been taken to ensure that this data is accurate, Denver Gold Group cannot accept responsibility for sourcing variances, mistakes, errors or omissions or for any action taken in reliance thereon. Use of this data is governed by Denver Gold Group's Terms of Use.

### **Hecla Mining Company** New York Stock Exchange : HL

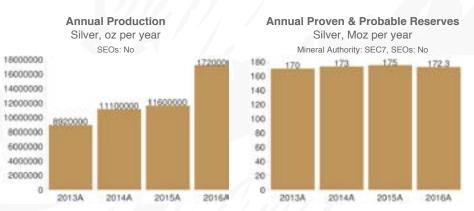
Last Updated: August 23, 2017 - View this profile in more detail online

Information is qualified - read footnotes

Status:	Producer
Primary Mineral:	Silver
Secondary Mineral:	Gold
Primary Country of Operation:	United States
Other Countries of Operation:	Canada, Mexico

### **Value Drivers**

- Rich history 126 years of building and operating mines.
- 2016 record silver production of 17.2 million ounces.
- Two silver mines in the US and one silver mine in Mexico; one gold mine in Quebec, Canada.



All data is attributable unless otherwise stated in footnotes. Mineral resources are exclusive of reserves unless otherwise stated in footnotes.

### Top Shareholders

- Van Eck Associates Corporation
- Dimensional Fund Advisors, L.P.
- · The Vanguard Group, Inc.

### Management

Chairman: President & CEO: CFO: Ted Crumley Phillips S. Baker, Jr. Lindsay A. Hall

### **Capital Structure**

Common Shares Outstanding:	398,527,000
Float (%):	99.90
Fully Diluted Shares:	398,527,000

### Stock as of Sep 11, 2017 9:29 AM MST | Exchange: New York Stock Exchange

Last Trade: Sep 11, 2017 9:13 AM MST	Local: USD	Ch. Since Last	CAD
Last Price	5.18	-0.055, -1.0516%	6.28
52-Wk High	7.64	7.70	9.28
52-Wk Low	4.61	4.67	5.60
Market Cap	2.06 B	2.06 B	2.51 B

### otes

\*\*Common Shares Outstanding and Float are all as of June 30, 2017.

www.denvergold.org www.denvergold.org









Hochschild Mining plc is a leading underground precious metals producer, focusing on high-grade silver and gold deposits, with over 50 years' operating experience in the Americas. The company has a solid asset base, an extensive project pipeline and a clear strategy.

The company currently operates four underground epithermal vein mines, three located in southern Peru and one in southern Argentina. In 2016, Hochschild Mining plc produced 35.5 million attributable silver equivalent ounces. The company's 2017 production target is 37.0moz Ag Eq.

Hochschild Mining plc is listed on the Main Market of the London Stock Exchange and is headquartered in Lima. Peru.

Our long-term strategy is to create value for all our shareholders by optimising our current operations, focusing on exploration and pursuing opportunistic early-stage acquisitions. This strategy is underpinned by our commitment to all of our employees' safety, to manage and minimise the environmental impact of our operations and to encourage sustainability by respecting the communities surrounding our operations.

### **IR Contact**

Charles Gordon +44 (20) 371093260 charles.gordon@hocplc.com hochschildmining.com

### Address

17 Cavendish Square London W1G 0PH United Kingdom

### **Cautionary Information**

© Copyright 2017, Denver Gold Group & Hochschild Mining plc

Although every care has been taken to ensure that this data is accurate, Denver Gold Group cannot accept responsibility for sourcing variances, mistakes, errors or omissions or for any action taken in reliance thereon. Use of this data is governed by Denver Gold Group's Terms of Use.

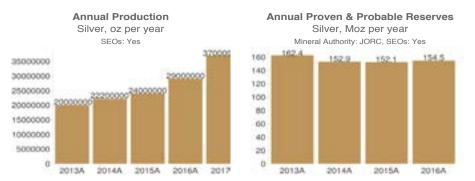
### Hochschild Mining plc London Stock Exchange : HOC

Last Updated: July 12, 2017 - View this profile in more detail online

Producer
Silver
Gold
Peru
Argentina

### Value Drivers

- Operational experience
- · Strong portfolio
- · Growth potential



All data is attributable unless otherwise stated in footnotes. Mineral resources are exclusive of reserves unless otherwise stated in footnotes.

### Top Shareholders

- Directors
- · M&G Investment Management Ltd.
- Van Eck

### Management

Citalitiiai	1.	
CEO:		
CFO:		
COO:		

Eduardo Hochschild Ignacio Bustamante Ramon Barua Eduardo Landin

### **Capital Structure**

Common Shares Outstanding:	505,511,463
Float (%):	49.00
Fully Diluted Shares:	505,511,463

### Stock as of Sen 11 2017 9-29 AM MST | Exchange-London Stock Exchange

Stock as of sep 11, 2017 3:23	am moi   Excilaliye: Lu	Hoon Stock Exchange	
Last Trade: Sep 11, 2017 9:14 AM MST	Local: GBP	Ch. Since Last	CAD
Last Price	2.75	-0.055, -1.9615%	4.40
52-Wk High	3.38	3.43	5.40
52-Wk Low	2.32	2.38	3.72
Market Cap	1.39 B	1.39 B	2.23 B



IAMGOLD is a mid-tier mining company with four operating gold mines on three continents. A solid base of strategic assets in North and South America and West Africa is complemented by development and exploration projects and continued assessment of accretive acquisition opportunities. IAMGOLD is in a strong financial position with extensive management and operational expertise.

### IR Contact

Bob Tait +1 (416) 360-4710 bob tait@iamgold.com www.iamgold.com

### Address

401 Bay Street, Suite 3200 Toronto, ON M5H 2Y4 Canada

### **Cautionary Information**

© Copyright 2017, Denver Gold Group & IAMGOLD Corp.

Although every care has been taken to ensure that this data is accurate, Denver Gold Group cannot accept responsibility for sourcing variances, mistakes, errors or omissions or for any action taken in reliance thereon. Use of this data is governed by Denver Gold Group's Terms of Use.

# IAMGOLD Corp. Toronto Stock Exchange : IMG

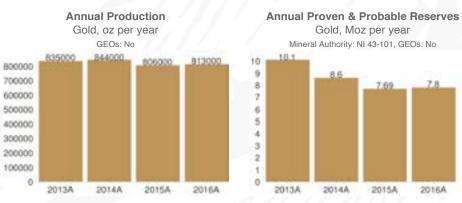
Last Updated: September 7, 2017 - View this profile in more detail online

### Information is qualified - read footnotes

Status:	Producer
Primary Mineral:	Gold
Primary Country of Operation:	Burkina Faso
Other Countries of Operation:	Canada, Mali, Suriname

### Value Drivers

- · Operations diversified across three continents.
- · Strong balance sheet, allowing for financial flexibility.
- · Focused on cost reduction, capital discipline and cash preservation.



All data is attributable unless otherwise stated in footnotes. Mineral resources are exclusive of reserves unless otherwise stated in footnotes.

### Top Shareholders

- Van Eck
- · Donald Smith & Co
- · widely held

### Management

Chairman: Donald Charter
CEO: Steve Letwin
CFO: Carol Banducci
COO: Gordon Stothart

### Capital Structure

Common Shares Outstanding:	454,300,000
Float (%):	99.50
Fully Diluted Shares:	454,300,000

### Stock as of Sep 11, 2017 9:29 AM MST | Exchange: Toronto Stock Exchange

tock do of och iti, Edit 7.E7 Ailit	not perchange. Total	itto Stock Excilorige	
Last Trade: Sep 11, 2017 9:14 AM MST	Local: CAD	Ch. Since Last	USD
Last Price	8.36	-0.16, -1.8779%	6.88
52-Wk High	8.87	9.03	7.30
52-Wk Low	4.23	4.39	3.48
Market Cap	3.88 B	3.88 B	3.20 B

### otes

Shares Outstanding is at Dec 31, 2017

Attributable mineral resources include reserves.







Independence was incorporated in 2000 for the purpose of discovering world-class ore bodies in Australia.

Today it is a multi-commodity, ASX 200 company with quality, diversified assets, a strong growth profile, a solid balance sheet and a highly prospective exploration portfolio.

The Company offers opportunities across the entire mine cycle:

### Operating Assets:

- -- Tropicana Gold Mine Joint Venture (IGO 30%): Western Australia a world-class project in a new gold province, with expansion potential.
- -- Nova Nickel-Copper-Cobalt Mine (IGO 100%): Western Australia a world-class project commencing commercial production with significant exploration potential throughout a commanding land position in a emerging province.
- -- Long Nickel Operation (IGO 100%): Western Australia Jaguar/Bentley Copper-Zinc-Silver Operation (IGO 100%): Western Australia

Range of Projects at the Exploration / Concept Stage: Australia

### IR Contact

Andrew Eddowes +61 (8) 9238-8300 andrew.eddowes@igo.com.au www.igo.com.au

### Address

Suite 4, Level 5 South Shore Centre, 85 South Perth Esplanade, South Perth Perth, WA 6151 Australia

### **Cautionary Information**

© Copyright 2017, Denver Gold Group & Independence Group Although every care has been taken to ensure that this data is accurate, Denver Gold Group cannot accept responsibility for sourcing variances.

### **Independence Group**

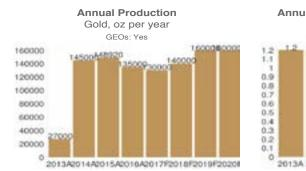
Australian Stock Exchange: IGO

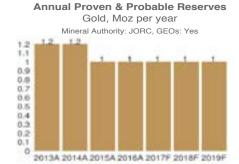
Last Updated: September 6, 2017 - View this profile in more detail online

Status:	Producer
Primary Mineral:	Gold
Secondary Mineral:	Nickel
Primary Country of Operation:	Australia

### Value Drivers

- Tropicana Gold Project (30% Independence Group, 70% AngloGold Ashanti).
- Nova Nickel Copper Cobalt Mine (100% Independence Group).
- Jaquar Copper Zinc Mine (100% Independence Group).





All data is attributable unless otherwise stated in footnotes. Mineral resources are exclusive of reserves unless otherwise stated in footnotes.

### Top Shareholders

- Mark Creasy
- Fidelity
- T Rowe Price

### Management

Chairman: CEO: CFO: COO: Peter Bilbe Peter Bradford Scott Steinkrug Rob Dennis

### **Capital Structure**

Common Shares Outstanding:	586,747,023
Float (%):	91.56
Fully Diluted Shares:	586,747,023

### Stock as of Sep 11, 2017 9:29 AM MST | Exchange: Australian Stock Exchange

210 th 02 01 20 P 1 1/ 20 11 1 121			
Last Trade: Aug 29, 2017 3:20 PM MST	Local: USD	Ch. Since Last	CAD
Last Price	2.70	0.00, 0.00%	3.28
52-Wk High	3.66	3.66	4.44
52-Wk Low	2.18	2.18	2.65
Market Cap	1.58 B	1.58 B	1.92 B

mistakes, errors or omissions or for any action taken in reliance thereon. Use of this data is governed by Denyer Gold Group's Terms of Use.

# KINROSS

Kinross is a Canadian-based senior gold mining company with mines and projects in the United States, Brazil, Russia, Mauritania, Chile and Ghana. Kinross offers an attractive opportunity to invest in a senior gold producer with an excellent track record for consistently delivering results. Our operational performance, significant gold production and solid balance sheet drives compelling relative value for investors and positions Kinross well for future growth and value creation.

### IR Contact

Tom Elliott +1 (416) 365-3390 tom.elliott@kinross.com www.kinross.com

### Address

25 York Street, 17th Floor Toronto, ON M5J 2V5 Canada

### **Cautionary Information**

© Copyright 2017, Denver Gold Group & Kinross Gold Corp.

Although every care has been taken to ensure that this data is accurate, Denver Gold Group cannot accept responsibility for sourcing variances, mistakes, errors or omissions or for any action taken in reliance thereon. Use of this data is governed by Denver Gold Group's Terms of Use.

### Kinross Gold Corp.

Toronto Stock Exchange : K

Last Updated: September 7, 2017 - View this profile in more detail online

Status: Producer

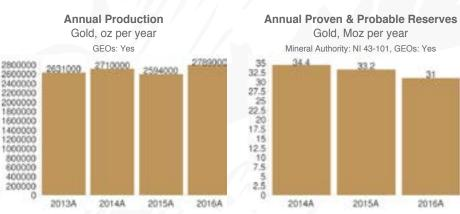
Primary Mineral: Gold

Primary Country of Operation: United States

Other Countries of Operation: Brazil, Chile, Ghana, Mauritania, Russian Federation

### Value Drivers

- Excellent operational track record: met or exceeded annual guidance targets for 5 consecutive years
- Financial strength & flexibility: liquidity position of approximately US\$2.5 billion
- Attractive development projects: organic projects spanning all 3 of our operating regions offer opportunities to expand production or extend mine life at our operations



All data is attributable unless otherwise stated in footnotes. Mineral resources are exclusive of reserves unless otherwise stated in footnotes.

### Top Shareholders

BlackRock Investment Management Ltd.

· Van Eck Associates Corporation

· Donald Smith & Co.

### Management

Chairman: CEO: CFO: COO: John E. Oliver J. Paul Rollinson Tony S. Giardini Lauren Roberts

53

### **Capital Structure**

Common Shares Outstanding:	1,246,993,987
Float (%):	100.00
Fully Diluted Shares:	1,246,993,987

### Stock as of Sep 11, 2017 9:29 AM MST | Exchange: Toronto Stock Exchange

Last Trade: Sep 11, 2017 9:13 AM MST	Local: CAD	Ch. Since Last	USD
Last Price	5.69	-0.16, -2.735%	4.69
52-Wk High	6.29	6.45	5.18
52-Wk Low	3.87	4.03	3.19
Market Cap	7.10 B	7.10 B	5.84 B









Kirkland Lake Gold is a mid-tier gold producer with target 2017 production of 570,000 - 590,000 ounces from mines in Canada and Australia. The production profile of the Company is anchored by two high-grade, low-cost operations, the Macassa Mine located in Northeastern Ontario, and the Fosterville Mine located in the state of Victoria, Australia. Kirkland Lake Gold's solid base of quality assets is complemented by district scale exploration potential, supported by a strong financial position with extensive management and operational expertise.

### **IR Contact**

Mark Utting

+1 (416) 840-7884 mutting@klgold.com www.klgold.com

### **Address**

Royal Bank Plaza, South Tower 200 Bay Street, Suite 3120 Toronto, ON, Canada Toronto, ON M5J2N7 Canada

### **Cautionary Information**

© Copyright 2017, Denver Gold Group & Kirkland Lake Gold Although every care has been taken to ensure that

this data is accurate, Denver Gold Group cannot accept responsibility for sourcing variances, mistakes, errors or omissions or for any action taken in reliance thereon. Use of this data is governed by Denver Gold Group's Terms of Use.

# Kirkland Lake Gold Toronto Stock Exchange : KL

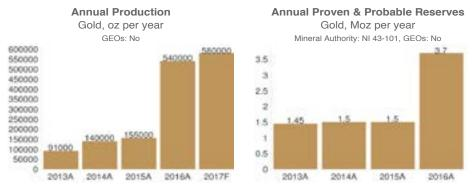
Last Updated: September 7, 2017 - View this profile in more detail online

### Information is qualified - read footnotes

Status:	Producer
Primary Mineral:	Gold
Primary Country of Operation:	Canada
Other Countries of Operation:	Australia, Canada

### Value Drivers

- · High-grade, low-cost gold production with strong growth potential
- Solid balance sheet and strong cash flow generation
- Diversified portfolio of assets targeting production of 570,000 590,000 ounces in 2017



All data is attributable unless otherwise stated in footnotes. Mineral resources are exclusive of reserves unless otherwise stated in footnotes.

### **Top Shareholders**

- · Eric Sprott
- Van Eck Associates Corporation
- Resolute Funds, LTD

### Management

Chairman: Eric Sprott
CEO: Tony Makuch
CFO: Phil Yee

### **Capital Structure**

Common Shares Outstanding:	209,276,467
Float (%):	80.00
Convertible Debentures:	46,400,000
Options Outstanding:	2,635,000
Fully Diluted Shares:	258,311,467

### Stock as of Sep 11, 2017 9:30 AM MST | Exchange: Toronto Stock Exchange

Last Trade: Sep 11, 2017 9:14 AM MST	Local: CAD	Ch. Since Last	USD
Last Price	15.40	-0.245, -1.5665%	12.68
52-Wk High	16.96	17.21	13.97
52-Wk Low	6.33	6.58	5.21
Market Cap	3.22 B	3.22 B	2.65 B

### Notes

Fiscal Year was previously May 1 – April 30, hence 2015 is an eight-month Stub Year period. The 2016 year is the beginning of the new fiscal year for the Company.

2017F production of 580,000 ounces represents mid-point of target production range of 570,000 - 590,000 ounces. Reserve update at Fosterville as of June 30, 2017, increased 2016A reserves by approximately 400k ounces. Kirkland Lake Gold listed on the NYSE on August 16, 2017, stock symbol: KL.



Klondex Mines Ltd. (Klondex)(TSX: KDX; NYSE MKT: KLDX) is on the path to becoming North America's premier narrow vein underground gold and silver producer focused on exploration, development, and production in a safe, environmentally responsible, and cost-effective manner.

The Company has 100% interests in three producing mineral properties: Fire Creek and Midas Mine and ore milling facility, both of which are located in the state of Nevada, USA, and True North Gold Mine and mill in Manitoba, Canada. The Company also has 100% interests in two recently acquired projects, the Hollister Mine and the Aurora Mine and ore milling facility, also located in Nevada, USA.

### **IR Contact**

John Seaberg +1 (303) 668-7991 jseaberg@klondexmines.com www.klondexmines.com

### Address

6110 Plumas St. Reno, NV 89519 United States

### **Cautionary Information**

© Copyright 2017, Denver Gold Group & Klondex Mines
Although every care has been taken to ensure that this data is accurate, Denver Gold Group cannot accept responsibility for sourcing variances, mistakes, errors or omissions or for any action taken in reliance thereon. Use of this data is governed by Denver Gold Group's Terms of Use.

Cautionary Statement Regarding
Forward Looking Statements, Including
Outlook
View online

### Klondex Mines

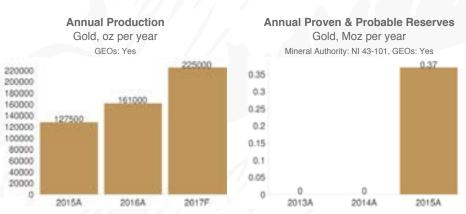
Toronto Stock Exchange : KDX

Last Updated: September 7, 2017 - View this profile in more detail online



### **Value Drivers**

- Three flagship assets in Nevada: Fire Creek, Midas, and Hollister, servicing one central mill.
   Gaining Scale in Manitoba, Canada
- Significant experience in narrow vein underground mining. Deliver on our commitments
- Growing our Mineral Resources; Extending mine life. Significant exploration potential at all of our operations



All data is attributable unless otherwise stated in footnotes. Mineral resources are exclusive of reserves unless otherwise stated in footnotes.

### Top Shareholders

VAN ECK ASSOCIATES

SENTRY INVESTMENTS

· U.S. GLOBAL INVESTORS

### Management

Chairman: Ritch Hall
President & CEO: Paul Andre Huet
Barry Dahl
COO: Mike Doolin

### **Capital Structure**

Common Shares Outstanding:	175,251,538
Float (%):	98.10
Fully Diluted Shares:	175,251,538

### Stock as of Sep 11, 2017 9:29 AM MST | Exchange: Toronto Stock Exchange

Stock do of sep 11, 2017 7.27	Am mor   Exchange. I	ording Stock Exchange	
Last Trade: Sep 11, 2017 9:13 AM MST	Local: CAD	Ch. Since Last	USD
Last Price	4.03	-0.09, -2.1845%	3.32
52-Wk High	7.95	8.04	6.55
52-Wk Low	3.57	3.66	2.94
Market Cap	715.65 M	715.65 M	589.35 M









Leagold is building a new mid-tier gold producer with a focus on opportunities in Latin America. Leagold is based in Vancouver, Canada and is listed on the TSX under the trading symbol "LMC". The recent acquisition of the Los Filos Mine, a low-cost gold producer in Mexico, provides an excellent platform for growth.

### IR Contact

Doug Reddy +1 604 398 4505 dreddy@leagold.com www.leagold.com

### Address

3043 - 595 Burrard Sreet Vancouver, BC V7X1J1 Canada

### **Cautionary Information**

© Copyright 2017, Denver Gold Group & Leagold

Although every care has been taken to ensure that this data is accurate, Denver Gold Group cannot accept responsibility for sourcing variances, mistakes, errors or omissions or for any action taken in reliance thereon. Use of this data is governed by Denver Gold Group's Terms of Use.

### Cautionary Statement Regarding Forward Looking Statements, Including Outlook

View online

### Leagold

Toronto Stock Exchange : LMC

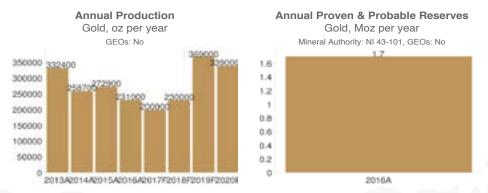
Last Updated: September 1, 2017 - View this profile in more detail online

Information is qualified - read footnotes

Status:	Producer
Primary Mineral:	Gold
Secondary Mineral:	Gold
Primary Country of Operation:	Mexico

### **Value Drivers**

- Los Filos mine producing 200,000 ounces per year and AISC under \$900 per ounce
- Bermejal Underground project with 1 Moz Indicated plus 0.7 Moz Inferred resource being prepared for development and feasibility studies for inclusion in mine plan and declaration of mineral reserves
- 2017 drilling program of 56,000 metres to expand and upgrade resources in advance of conversion to reserves



All data is attributable unless otherwise stated in footnotes. Mineral resources are exclusive of reserves unless otherwise stated in footnotes.

### Top Shareholders

- Goldcorp
- Orion
- Pala

### Management

Chairman: Frank Giustra
CEO: Neil Woodyer
CFO: Harpreet Dhaliwal

### **Capital Structure**

Common Shares Outstanding:	151,316,959
Float (%):	57.00
Warrants Outstanding:	2,000,000
Options Outstanding:	11,480,000
Fully Diluted Shares:	164.796.959

### Stock as of Sep 11, 2017 9:29 AM MST | Exchange: Toronto Stock Exchange

Last Trade: Sep 1 2017 9:09 AM MS	-	Ch. Since Last	USD
Last Price	3.12	-0.02, -0.6369%	2.57
52-Wk High	3.48	3.50	2.87
52-Wk Low	2.57	2.59	2.12
Market Cap	472.11 M	472.11 M	388.79 M

### Notes

Closed acquisition of Los Filos Mine in April 2017.

# LUNDINGOLD

Lundin Gold Inc., headquartered in Vancouver, Canada, owns the Fruta del Norte (FDN) gold project in southeast Ecuador, which is one of the largest and highest grade undeveloped gold projects in the world. The Company has an experienced board and management team with extensive expertise in construction and operations dedicated to the advancement of this exceptional project. Construction of the mine started in May, 2017 with first gold expected in the fourth quarter of 2019. The Company operates with transparency and in accordance with international best practices in the areas of sustainability, health and safety, environment and community relations. The Company is committed to addressing the challenge of sustainability - delivering value to its shareholders, while simultaneously providing economic and social benefits to impacted communities and minimizing its environmental footprint. The Company believes that the value created through the development of FDN will not only greatly benefit its shareholders, but also the Government and people of Ecuador.

### **IR Contact**

Sophia Shane +1 (604) 689-7842 sophias@namdo.com www.lundingold.com

### Address

885 West Georgia Street, Suite 2000 Vancouver, BC V6C3E8 Canada

### **Cautionary Information**

© Copyright 2017, Denver Gold Group & Lundin Gold
Although every care has been taken to ensure that this data is accurate, Denver Gold Group cannot accept responsibility for sourcing variances, mistakes, errors or omissions or for any action taken in reliance thereon. Use of this data is governed by Denver Gold Group's Terms of Use.

### **Lundin Gold**

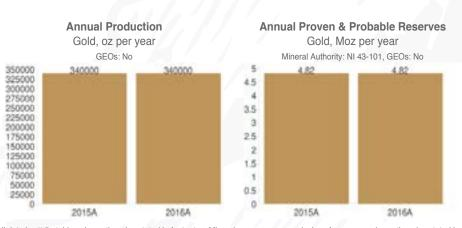
Toronto Stock Exchange : LUG

Last Updated: September 7, 2017 - View this profile in more detail online



### **Value Drivers**

- · Fruta del Norte gold project.
- Mineral Reserves totaling 4.82 million ounces of gold and 6.34 million ounces of silver (15.5 million tonnes at 9.67 g/t Au and 12.7 g/t Ag).
- $\bullet\,$  Average annual gold production of 340,000 ounces at an average life of mine



All data is attributable unless otherwise stated in footnotes. Mineral resources are exclusive of reserves unless otherwise stated in footnotes.

### **Top Shareholders**

Zebra Holdings

Kinross Gold

Kopernik Global Investors

### Management

Chairman: Lukas Lundin
CEO: Ron Hochstein
CFO: Alessandro Bitelli

### Capital Structure

copital structure	
Common Shares Outstanding:	111,289,561
Float (%):	0.00
Options Outstanding:	3,939,000
Fully Diluted Shares:	115,228,561

### Stock as of Sep 11, 2017 9:29 AM MST | Exchange: Toronto Stock Exchange

Last Trade: Sep 11, 2017 9:06 AM MST	Local: CAD	Ch. Since Last	USD
Last Price	5.18	0.00, 0.00%	4.27
52-Wk High	6.50	6.50	5.35
52-Wk Low	4.59	4.59	3.78
Market Cap	619.35 M	619.35 M	510.05 M



# DENVER GOLD GROUP presents The 28th GOLD FORUM





MAG Silver Corp. (MAG: TSX I NYSE A) is a Canadian exploration and development company focused on becoming a top-tier primary silver mining company, by exploring and advancing high-grade, district scale, silver-dominant projects in the Americas. Our principal focus and asset is the Juanicipio Property (44%), being developed in partnership with Fresnillo Plc (56%) and is located in the Fresnillo Silver Trend in Mexico, the world's premier silver mining camp. We are presently developing the underground infrastructure on the property, with the operational expertise of our joint venture partner, Fresnillo plc, to support a 4,000 tonnes per day mining operation. As well, we have an expanded exploration program in place investigating other highly prospective targets across the property. In addition, we continue to work on regaining surface access to our 100% owned Cinco de Mayo property in Mexico while we seek other high grade, district scale opportunities.venture, while the Company concurrently works on regaining surface access to our 100%-owned Cinco de Mayo property

### IR Contact

in Chihuahua state.

Michael J. Curlook +1 (604) 630-1399 info@magsilver.com www.magsilver.com/s/Home.asp

### Address

800 West Pender Street, Suite 770 Vancouver, BC V6C 2V6 Canada

### **Cautionary Information**

© Copyright 2017, Denver Gold Group

# MAG Silver Corp. Toronto Stock Exchange: MAG

Last Updated: September 7, 2017 - View this profile in more detail online

Status:	Developer
Primary Mineral:	Silver
Secondary Mineral:	Gold
Primary Country of Operation:	Mexico

### Value Drivers

- · Highest Grade Developing Silver Asset in the World / Proven Operator Expertise Fresnillo Plc
- US\$125 Million NO DEBT / Experienced Management Team
- Excellent Exploration Potential & Proven Discovery Success

-	-			10.0	
10	ת /	hai	ren	ስዘብ	ers
	~		· · · ·	VIV	013

Blackrock Investment Management

Fresnillo PLC

Tocqueville Asset Management

### Management

Chairman: Jonathan Rubenstein &

Director

CEO: George Paspalas & Director

Director Larry Taddei

COO: Dr. Peter Megaw (CXO)

### Capital Structure

Common Shares Outstanding:	80,769,843
Float (%):	25.00
Restricted Stock Units:	632,293
Options Outstanding:	2,152,772
Fully Diluted Shares:	83,554,908

CFO:

### Stock as of Sep 11, 2017 9:30 AM MST | Exchange: Toronto Stock Exchange

Last Trade: Sep 11, 2017 9:11 AM MST	Local: CAD	Ch. Since Last	USD
Last Price	15.13	-0.26, -1.6894%	12.46
52-Wk High	22.53	22.79	18.55
52-Wk Low	12.75	13.01	10.50
Market Cap	1.22 B	1.22 B	1.01 B

& MAG Silver Corp.

Although every care has been taken to ensure that this data is accurate, Denver Gold Group cannot accept responsibility for sourcing variances, mistakes, errors or omissions or for any action taken in reliance thereon. Use of this data is governed by Denver Gold Group's Terms of Use.

Cautionary Statement Regarding Forward Looking Statements, Including Outlook View online MANDALAY RESOURCES

Mandalay Resources is a gold, silver and antimony producer. Mandalay creates exceptional shareholder value through the acquisition of undervalued assets that can rapidly become cashgenerative, self-funding exploration, establishing and maintaining high operating margins and returning cash to shareholders within a planned period of time. Mandalay is committed to operating safely and in an environmentally responsible manner, while developing a high level of community and employee engagement.

### IR Contact

Greg DiTomaso +1 (647) 260-1566 g.ditomaso@mandalayresources.com www.mandalayresources.com

### Address

76 Richmond Street East, Suite 330 Toronto, ON M5C 1P1 Canada

### **Cautionary Information**

© Copyright 2017, Denver Gold Group & Mandalay Resources Corp.

Although every care has been taken to ensure that this data is accurate, Denver Gold Group cannot accept responsibility for sourcing variances, mistakes, errors or omissions or for any action taken in reliance thereon. Use of this data is governed by Denver Gold Group's Terms of Use.

Cautionary Statement Regarding Forward Looking Statements, Including Outlook

View online

# Mandalay Resources Corp. Toronto Stock Exchange: MND

Last Updated: September 7, 2017 - View this profile in more detail online

Information is qualified - read footnotes

Status: Producer

Primary Mineral: Gold

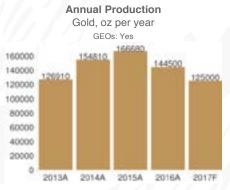
Secondary Mineral: Antimony / Stibnite

Primary Country of Operation: Australia

Other Countries of Operation: Australia, Chile, Sweden

### **Value Drivers**

- Estimated 2017 gold equivalent production (oz): 114,000 128,000\*
- Estimated 2017 gold production (oz): 85,000 95,000\*
- Estimated 2017 antimony production (t)\*: 3,200-3,700\*



All data is attributable unless otherwise stated in footnotes. Mineral resources are exclusive of reserves unless otherwise stated in footnotes.

### Top Shareholders

- GMT Capital
- Ruffer
- CI Investments

### Management

Chairman: Bradford Mills
President & CEO: Mark Sander
CFO: Sanjay Swarup
COO: Dominic Duffy

### **Capital Structure**

topitoi strottore	
Common Shares Outstanding:	451,279,730
Float (%):	50.00
Restricted Stock Units:	700,000
Options Outstanding:	21,300,000
Fully Diluted Shares:	473,279,730

### Stock as of Sep 11, 2017 9:30 AM MST | Exchange: Toronto Stock Exchange

Last Trade: Sep 11, 2017 9:13 AM MST	Local: CAD	Ch. Since Last	USD
Last Price	0.34	0.00, 0.00%	0.28
52-Wk High	1.13	1.13	0.93
52-Wk Low	0.33	0.33	0.27
Market Cap	153.44 M	153.44 M	126.36 M

### Note

\*For production estimates, please refer to the Forward-looking statements found on the Company's Web site









Maverix Metals Inc. is a precious metals royalty and streaming company established July 11, 2016. Maverix provides shareholders with exposure to metal price appreciation, the discovery of new reserves and mine expansion potential, while also providing reduced exposure to capital, operating and environmental costs. Maverix currently holds a portfolio of twenty-five assets, including streams and royalties on producing mines and both development and expansion projects, predominantly located across the Americas and Australia. With its experienced and knowledgeable Board of Directors and innovative management team, Maverix is well positioned to grow its portfolio and create value for its shareholders.

### IR Contact

Dan O'Flaherty +1 (604) 343-6225 info@maverixmetals.com www.maverixmetals.com

### Address

575 – 510 Burrard Street Vancouver, BC V6C 3A8 Canada

### **Cautionary Information**

© Copyright 2017, Denver Gold Group & Maverix Metals

Although every care has been taken to ensure that this data is accurate, Denver Gold Group cannot accept responsibility for sourcing variances, mistakes, errors or omissions or for any action taken in reliance thereon. Use of this data is governed by Denver Gold Group's Terms of Use.

Cautionary Statement Regarding
Forward Looking Statements, Including
Outlook
View online

### **Maverix Metals**

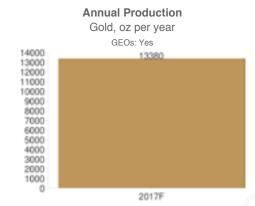
**Toronto Venture Exchange: MMX** 

Last Updated: September 5, 2017 - View this profile in more detail online



### Value Drivers

- Attractive Royalty Model Provides Strong Gold Price Leverage with Reduced Risk
- Impressive Production and Cash Flow Growth Profile
- · Diversified Portfolio in Mining Preferred Geographies



All data is attributable unless otherwise stated in footnotes. Mineral resources are exclusive of reserves unless otherwise stated in footnotes.

Management

### Top Shareholders

Pan American Silver Corp.
 Gold Fields Limited
 CEO:
 Dan O'Flaherty
 CEF Capital Markets (Mr. Li Ka-shing)
 CFO:
 Matt Fargey

### **Capital Structure**

Common Shares Outstanding:	153,595,797
Warrants Outstanding:	26,500,000
Options Outstanding:	5,433,803
Fully Diluted Shares:	185,529,600

### Stock as of Sen 11 2017 9-40 AM MST | Exchange Toronto Venture Exchange

Stock as of Sep 11, 2017 9:40 I	AM MSI   Exchange: Toron	ito Venture Exchange	
Last Trade: Sep 11, 2017 7:46 AM MST	Local: CAD	Ch. Since Last	USD
Last Price	1.65	-0.08, -4.6243%	1.36
52-Wk High	1.84	1.92	1.52
52-Wk Low	0.90	0.98	0.74
Market Cap	239.87 M	239.87 M	197.54 M



Midas Gold owns the world class Stibnite Gold Project, located in a historic mining district in central Idaho. In 2014, an independent PFS demonstrated potential for a largescale, long-life, low-cost open pit gold mine that stands out from its peers. The Company filed its Plan of Restoration and Operations in September 2016 which launched the formal permitting process for mine development. Well funded and with a multi-million ounce high-grade open-pit gold reserve, important antimony credits and significant room for further growth, the Stibnite Gold Project is one of North America's premier development stories.

### IR Contact

Liz Monger +1 (778) 724-4700 lmonger@midasgoldcorp.com www.midasgoldcorp.com

### Address

999 West Hastings Street, Suite 890 Vancouver, BC V6C 2W2 Canada

### **Cautionary Information**

© Copyright 2017, Denver Gold Group & Midas Gold Corp.

Although every care has been taken to ensure that this data is accurate, Denver Gold Group cannot accept responsibility for sourcing variances, mistakes, errors or omissions or for any action taken in reliance thereon. Use of this data is governed by Denver Gold Group's Terms of Use.

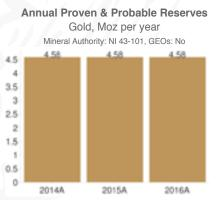
# Midas Gold Corp. Toronto Stock Exchange: MAX

Last Updated: August 16, 2017 - View this profile in more detail online

Status:	Developer
Primary Mineral:	Gold
Secondary Mineral:	Antimony / Stibnite
Primary Country of Operation:	United States

### Value Drivers

- World-class deposit potential for large-scale, long-life, low-cost gold-antimony mine.
- Multi-million-ounce gold reserve large, good grade, open-pit deposits.
- · Low geopolitical risk located in pro-business and mining-friendly Idaho, USA.



All data is attributable unless otherwise stated in footnotes. Mineral resources are exclusive of reserves unless otherwise stated in footnotes.

### Top Shareholders

- Paulson (on a fully diluted basis)
- Teck Resources
- M&G

### Management

Chairman: Peter Nixon
CEO: Stephen Quin
CFO: Darren Morgans
COO: Bob Barnes

### **Capital Structure**

Common Shares Outstanding:	186,306,515
Float (%):	100.00
Warrants Outstanding:	2,000,000
Convertible Debentures:	141,255,581
Options Outstanding:	14,430,250
Fully Diluted Shares:	343,992,346

### Stock as of Sep 11, 2017 9:29 AM MST | Exchange: Toronto Stock Exchange

Stock as of Sep 11, 2017 7.27 Am mst   Exchange. Totalita Stock Exchange				
Last Trade: Sep 11, 2017 8:49 AM MST	Local: CAD	Ch. Since Last	USD	
Last Price	0.74	-0.01, -1.3333%	0.61	
52-Wk High	1.07	1.08	0.88	
52-Wk Low	0.62	0.63	0.51	
Market Cap	137.87 M	137.87 M	113.54 M	









Mountain Province Diamonds is a joint venture partner with De Beers Canada operating the Gahcho Kue diamond mine in Canada's Northwest Territories. Construction of the mine was completed ahead of schedule in July 2016 and the ramp-up is underway to commercial production in January 2017. Gahcho Kue will be amongst the world's highest margin mines.

### IR Contact

Matthew Evans (416) 361-3562 m.evans@mountainprovince.com www.mountainprovince.com

### Address

62

161 Bay Street, Suite 2315 Toronto, ON M5J 2S1 Canada

### **Cautionary Information**

© Copyright 2017, Denver Gold Group & Mountain Province Diamonds Although every care has been taken to ensure that this data is accurate, Denver Gold Group cannot accept responsibility for sourcing variances, mistakes, errors or omissions or for any action taken in reliance thereon. Use of this data is governed by Denver Gold Group's Terms of Use.

**Cautionary Statement Regarding** Forward Looking Statements, Including Outlook View online

## **Mountain Province Diamonds**

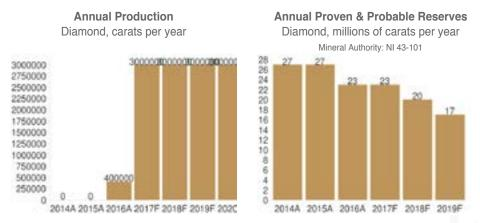
Toronto Stock Exchange: MPVD

Last Updated: August 2, 2017 - View this profile in more detail online

Status:	Producer
Primary Mineral:	Diamond
Primary Country of Operation:	Canada

### **Value Drivers**

- · Best in class amongst new diamond mines.
- Fully funded to commercial production.
- Ramping up to commercial production in January 2017.



All data is attributable unless otherwise stated in footnotes. Mineral resources are exclusive of reserves unless otherwise stated in

### Top Shareholders

Dermot Desmond

· RBC Asset Management

Citibank

### Management

Chairman: Jonathan Comerford CEO: Patrick Evans CFO: Bruce Ramsden

### **Capital Structure**

Common Shares Outstanding:	1,589,678,833
Float (%):	25.00
Options Outstanding:	2,285,000
Fully Diluted Shares:	1,591,963,833

### Ctock as of Cop 11, 2017 0.20 AM MCT | Evchange, Toronto Ctock Evchange

Stock as of Sep 11, 2017 9:29	AM MOT   EXCHAIGE: 1010	iito Stock Excilalige	
Last Trade: Sep 11, 2017 9:13 AM MST	Local: CAD	Ch. Since Last	USD
Last Price	4.11	-0.11, -2.6066%	3.38
52-Wk High	7.18	7.29	5.91
52-Wk Low	3.56	3.67	2.93
Market Cap	658.56 M	658.56 M	542.34 M



Nevsun Resources Ltd. is the 100% owner of the high-grade copper-gold Timok Upper Zone in Serbia and 60% owner of the high-grade copper-zinc Bisha Mine in Eritrea. Nevsun is well positioned with a strong debt-free balance sheet to grow shareholder value through advancing the Timok project to production.

### **IR Contact**

Heather Taylor +1 (604) 623-4700 htaylor@nevsun.com www.nevsun.com

### Address

1066 West Hastings Street, Suite 1750 Vancouver, BC V6E 3X2 Canada

### **Cautionary Information**

© Copyright 2017, Denver Gold Group & Nevsun Resources Ltd.

Although every care has been taken to ensure that this data is accurate, Denver Gold Group cannot accept responsibility for sourcing variances, mistakes, errors or omissions or for any action taken in reliance thereon. Use of this data is governed by Denver Gold Group's Terms of Use.

### **Cautionary Statement Regarding** Forward Looking Statements, Including Outlook View online

### Nevsun Resources Ltd. Toronto Stock Exchange : NSU

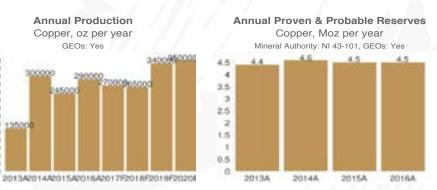
Last Updated: August 17, 2017 - View this profile in more detail online

Information is qualified - read footnotes

Status:	Producer
Primary Mineral:	Copper
Secondary Mineral:	Zinc
Primary Country of Operation:	Eritrea
Other Countries of Operation:	Macedonia, Serbia

### **Value Drivers**

- · Bisha a high-grade open pit copper-zinc mine.
- · Timok a world-class, large, high-grade copper-gold project.
- · Strong balance sheet to fund growth.



All data is attributable unless otherwise stated in footnotes. Mineral resources are exclusive of reserves unless otherwise stated in

### **Top Shareholders**

Blackrock

150000

75000

- Vanguard
- · Sprott Global

### Management

COO

Chairman: CEO: CFO:

Ian Pearce Peter Kukielski Tom Whelan Frazer Bourchier

### **Capital Structure**

Common Shares Outstanding:	302,087,176
Float (%):	98.16
Restricted Stock Units:	700
Options Outstanding:	5,382,666
Fully Diluted Shares:	307,470,542

### Stock as of Sep 11, 2017 9-29 AM MST | Exchange: Toronto Stock Exchange

Stock do of Sep 11, 2017 7.27 Al	it mot perchange, total	into Stock Exchange	
Last Trade: Sep 11, 2017 9:13 AM MST	Local: CAD	Ch. Since Last	USD
Last Price	2.69	-0.03, -1.1029%	2.22
52-Wk High	4.63	4.66	3.81
52-Wk Low	2.50	2.53	2.06
Market Cap	812.61 M	812.61 M	669.20 M

\*Qualified Persons Statement

The information in this report that relates to mineral reserves was prepared by Anoush Ebrahimi P. Eng. of SRK Consulting (Canada)

Peter Manoilovic, P.Geo., and Frazer Bourchier, P.Eng., are Nevsun's designated Qualified Persons and have reviewed and

www.denvergold.org www.denvergold.org









New Gold is an intermediate gold mining company. The company has a portfolio of four producing assets and two significant development projects. The New Afton Mine in Canada, the Mesquite Mine in the United States, the Peak Mines in Australia and the Cerro San Pedro Mine in Mexico (which transitioned to residual leaching in 2016), provide the company with its current production base. In addition, New Gold owns 100% of the Rainy River and Blackwater projects located in Canada. New Gold's objective is to be the leading intermediate gold producer, focused on the environment and social responsibility.

### IR Contact

Julie Taylor +1 (416) 324-6015 julie.taylor@newgold.com newgold.com

### Address

Brookfield Place, 181 Bay Street, Suite 3510, PO Box 799 Toronto, ON M5J 2T3 Canada

### **Cautionary Information**

© Copyright 2017, Denver Gold Group & New Gold Inc.

Although every care has been taken to ensure that this data is accurate, Denver Gold Group cannot accept responsibility for sourcing variances, mistakes, errors or omissions or for any action taken in reliance thereon. Use of this data is governed by Denver Gold Group's Terms of Use.

### Cautionary Statement Regarding Forward Looking Statements, Including Outlook

View online

### New Gold Inc.

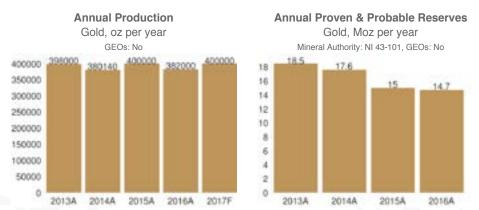
**Toronto Stock Exchange: NGD** 

Last Updated: September 8, 2017 - View this profile in more detail online

Status:	Producer
Primary Mineral:	Gold
Secondary Mineral:	Copper
Primary Country of Operation:	Canada
Other Countries of Operation:	Australia, Mexico, United States

### **Value Drivers**

- · Portfolio of assets in top-rated jurisdictions.
- · Peer leading growth pipeline.
- Among lowest-cost producers with established operational track record.



All data is attributable unless otherwise stated in footnotes. Mineral resources are exclusive of reserves unless otherwise stated in footnotes.

### Top Shareholders

- · Van Eck Associates
- Blackrock Investment Management
- Guardian Capital

### Management

Chairman: CEO: CFO: Ian Pearce Hannes Portmann Paula Myson

### **Capital Structure**

Common Shares Outstanding:	576,178,298
Float (%):	100.00
Options Outstanding:	11,924,335
Fully Diluted Shares:	588,102,633

### Stock as of Sep 11, 2017 9:29 AM MST | Exchange: Toronto Stock Exchange

Stock as of sep 11, 2017 7.27 Al	n moi   Exchange, Toro	into Stock Exchange	
Last Trade: Sep 11, 2017 9:13 AM MST	Local: CAD	Ch. Since Last	USD
Last Price	4.85	-0.15, -3.00%	3.99
52-Wk High	6.47	6.62	5.33
52-Wk Low	3.11	3.26	2.56
Market Cap	2.79 B	2.79 B	2.30 B



Newcrest is the largest gold company based in the Asia-Pacific region and one of the world's largest gold mining companies by production, gold reserves and market capitalisation.

Newcrest's asset portfolio comprises five operating mines and advanced exploration projects located in Australia, Papua New Guinea (PNG), Indonesia, Fiji and Cote d'Ivoire. Current gold reserves represent over 25 years of future production at current rates.

Newcrest's focus is on realising the potential of each asset in the portfolio with a view to maximising sustainable free cash flow. The Company's priorities are safety, operating discipline, a cash focus and profitable growth.

### **IR Contact**

Chris Maitland +61 (3) 9522-5717 chris.maitland@newcrest.com.au www.newcrest.com.au

### Address

View online

Level 8, 600 St Kilda Road Melbourne, VIC 3004 Australia

### **Cautionary Information**

© Copyright 2017, Denver Gold Group & Newcrest Mining Ltd.
Although every care has been taken to ensure that this data is accurate, Denver Gold Group cannot accept responsibility for sourcing variances, mistakes, errors or omissions or for any action taken in reliance thereon. Use of this data is governed by Denver Gold Group's Terms of Use.

Cautionary Statement Regarding Forward Looking Statements, Including Outlook

# Newcrest Mining Ltd. Australian Stock Exchange : NCM

Last Updated: September 3, 2017 - View this profile in more detail online

Status:	Producer
Primary Mineral:	Gold
Secondary Mineral:	Copper
Primary Country of Operation:	Australia
Other Countries of Operation:	Côte d'Ivoire, Fiii, Indonesia, Papua New Guinea

### **Value Drivers**

- · Low cost producer with 27 years reserve life
- · Organic growth opportunities, with strong technical and exploration capabilities
- Financially robust with a net debt/EBITDA leverage ratio of 1.1x

Top Shareholders	Management	
BlackRock Group	Chairman:	Peter Hay
First Eagle Investment Management	CEO:	Sandeep Biswas
Allan Gray Australia	CFO:	Gerard Bond

### **Capital Structure**

Common Shares Outstanding:	767,109,538
Float (%):	100.00
Fully Diluted Shares:	767,109,538

### Stock as of Sep 11, 2017 9:29 AM MST | Exchange: Australian Stock Exchange

Last Trade: Sep 6, 2017 3:20 PM MST	Local: USD	Ch. Since Last	CAD
Last Price	18.78	0.00, 0.00%	22.80
52-Wk High	19.42	19.42	23.58
52-Wk Low	12.07	12.07	14.66
Market Cap	14.41 B	14.41 B	17.49 B









Newmont is a leading gold and copper producer. The Company's operations are primarily in the United States, Australia, Ghana, Peru and Suriname. Newmont is the only gold producer listed in the S&P 500 Index and was named the mining industry leader by the Dow Jones Sustainability World Index in 2015 and 2016. The Company is an industry leader in value creation, supported by its leading technical, environmental, social and safety performance. Newmont was founded in 1921 and has been publicly traded since 1925.

### **IR Contact**

Meredith Bandy (303) 863-7414 meredith.bandy@newmont.com www.newmont.com

### Address

6363 S. Fiddlers Green Circle, Suite 800 Greenwood Village, CO 80111 United States

### **Cautionary Information**

© Copyright 2017, Denver Gold Group & Newmont Mining Corp

Although every care has been taken to ensure that this data is accurate, Denver Gold Group cannot accept responsibility for sourcing variances, mistakes, errors or omissions or for any action taken in reliance thereon. Use of this data is governed by Denver Gold Group's Terms of Use.

Cautionary Statement Regarding Forward Looking Statements, Including Outlook

View online

### Newmont Mining Corp New York Stock Exchange : NEM

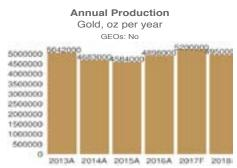
Last Updated: September 6, 2017 - View this profile in more detail online

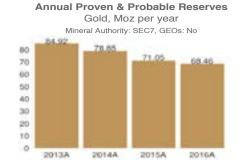
Information is qualified - read footnotes

Status:	Producer
Primary Mineral:	Gold
Secondary Mineral:	Copper
Primary Country of Operation:	United States
Other Countries of Operation:	Australia, Ghana, Peru, Suriname, United States

### Value Drivers

- · Steady long-term gold production with ongoing cost and capital discipline
- · Ongoing investment in profitable growth; next generation projects represent upside
- Top quartile returns with leverage to gold price and investment grade balance sheet





All data is attributable unless otherwise stated in footnotes. Mineral resources are exclusive of reserves unless otherwise stated in footnotes

### Top Shareholders

- BlackRock
- Vanguard Group
- · Van Eck Associates

### Management

Chair: President & CEO: CFO:

coo:

Noreen Doyle Gary Goldberg Nancy Buese, EVP & CFO Tom Palmer, EVP & COO

### **Capital Structure**

Common Shares Outstanding:	533,271,501
Float (%):	99.66
Fully Diluted Shares:	533,271,501

### Stock as of Sep 11, 2017 9:29 AM MST | Exchange: New York Stock Exchange

Last Trade: Sep 11, 2017 9:14 AM MST	Local: USD	Ch. Since Last	CAD
Last Price	38.78	-0.53, -1.3483%	47.09
52-Wk High	41.97	42.50	50.96
52-Wk Low	30.19	30.72	36.66
Market Cap	20.68 B	20.68 B	25.11 B

### Notes

This profile contains forward-looking statements within the meaning of Section 27A of the Securities Act of 1933 and Section 21E of the Securities Exchange Act of 1934 intended to be covered by the safe harbor created by such laws. Where we express an expectation as to future results, such as future production, it is based upon assumptions that are subject to risks and uncertainties, which could cause actual results to differ materially, including but not limited to, metals price volatility, currency fluctuations, increased costs and variances in ore grade or recovery rates, political and operational risks, community relations, governmental regulation and judicial outcomes. For a discussion of risks, see our 2016 Annual Report filed with the SEC.

judicial outcomes. For a discussion of risks, see our 2016 Annual Report filed with the SEC.
Reserve and resource estimates used in this presentation are estimates as of December 31, 2016. U.S. investors are reminded that
the terms resource, measured resource and indicated resources are not SEC Industry Guide 7 recognized terms. Estimates of
resources are subject to further exploration and development, are subject to risks, and no assurance can be given that they will

eventually convert to future reserves. For more information regarding reserves, see the Proven and Probable reserve tables in the 2016 Annual Benort filed with the SEC

# nordgold

Nordgold is an internationally diversified low-cost gold producer established in 2007. Nordgold has a proven track record of operational excellence and benefits from a significant international development pipeline. The Company is relentlessly focused on shareholder value, committed to running safe, efficient, profitable operations, which enable it to generate strong cashflows and in turn, continue to invest in its pipeline of new growth opportunities while generating returns for investors. In 2015, Nordgold produced 950 koz of gold with all-in sustaining costs of US\$793 per ounce, maintaining its position at the lower end of the global cost curve.

Nordgold operates 9 mines (5 in Russia, 2 in Burkina Faso and one each in Guinea and Kazakhstan). It has 2 active development projects (Bouly in Burkina Faso and Gross in Russia), 4 advanced exploration projects and a diverse portfolio of early-stage exploration projects and licences in Burkina Faso, Russia, French Guiana and Canada. Nordgold employs over 8,000 people.

### **IR Contact**

Anastasia Shatskaya +7 495 644 4473 anastasia.shatskaya@nordgold.com www.nordgold.com

### Address

5th Floor, 6 St Andrew street London EC 4A 3AE United Kingdom

### **Cautionary Information**

© Copyright 2017, Denver Gold Group & Nordgold

Although every care has been taken to ensure that this data is accurate, Denver Gold Group cannot accept responsibility for sourcing variances, mistakes, errors or omissions or for any action taken in reliance thereon. Use of this data is governed by Denver Gold Group's Terms of Use.

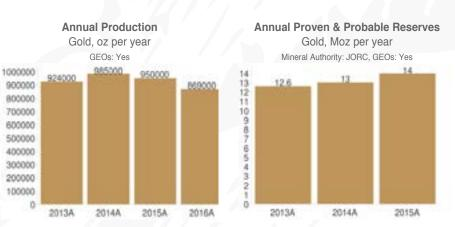
# Nordgold Unlisted Organization

Last Updated: September 8, 2017 - View this profile in more detail online

Status:	Producer
Primary Mineral:	Gold
Secondary Mineral:	Silver
Primary Country of Operation:	Burkina Faso
Other Countries of Operation:	Canada, French Guiana, Guinea, Kazakhstan, Russian Federation

### Value Drivers

- Nordgold: A low cost global producer with a deliverable international development pipeline
- Delivering efficiencies across the portfolio of assets and continuously maintaining status amongst the leading low cost gold producers
- · Proven track record of project development: two new world-class mines built in last 6 years



All data is attributable unless otherwise stated in footnotes. Mineral resources are exclusive of reserves unless otherwise stated in footnotes.

### **Top Shareholders**

- Alexey Mordashov
- · Minority Shareholders
- -

### Management

Chairman: David Morgan
CEO: Nikolai Zelenski
CFO: Dmitry Guzeev
COO: Louw Smith

### Stock as of May 30, 2017 4:45 PM MST | Exchange: Unlisted Organization

Stock do of may so, zo if it	J I III III J   Exciloringe:	omisted organization	
Last Trade: Dec 31, 1969 5:00 PM MST	Local:	Ch. Since Last	CAD
Last Price	0.00	, %	
52-Wk High	0.00	0.00	
52-Wk Low	0.00	0.00	
Market Cap	0.00	0.00	



# DENVER GOLD GROUP presents The 28th GOLD FORUM



# MP ALLADIUM

# Mining for Clean Air

North American Palladium ("NAP") is a Canadian company with over 20 years of production at its Lac des lles mine in Ontario. NAP is currently the only pure play palladium producer in the world and features a unique world class ore body with modern infrastructure, including both an underground mine and an open pit mine. With an experienced senior management team and a supportive majority shareholder, NAP is well positioned to become a low-cost, long-term, sustainable palladium producer. The Company's shares trade on the TSX under the symbol "PDL" and on the OTC Pink under the symbol "PALDF".

### **IR Contact**

Nicole Sale +1 (416) 360-7590 ir@nap.com www.nap.com

### Address

One university Ave, Suite 402 Toronto, ON M5J 2P1 Canada

### **Cautionary Information**

© Copyright 2017, Denver Gold Group & North American Palladium Ltd.

Although every care has been taken to ensure that this data is accurate, Denver Gold Group cannot accept responsibility for sourcing variances, mistakes, errors or omissions or for any action taken in reliance thereon. Use of this data is governed by Denver Gold Group's Terms of Use.

Cautionary Statement Regarding Forward Looking Statements, Including Outlook

View online

## North American Palladium Ltd.

Toronto Stock Exchange : PDL

Last Updated: August 16, 2017 - View this profile in more detail online

Status:	Producer
Primary Mineral:	Palladium
Secondary Mineral:	Platinum
Primary Country of Operation:	Canada

### **Value Drivers**

- NAP is the only pure play palladium producer globally.
- NAP is committed to increasing the value of its Lac des lles mine through exploration success.
- · NAP's, Lac des lles mine is located in Canada; one of the best mining jurisdictions in the world

### Top Shareholders

Brookfield Capital PartnersN/AN/A

### Management

Chairman: J. Peter Gordon
President & CEO: Jim Gallagher
CFO: Timothy Hill

### **Capital Structure**

Common Shares Outstanding:	58,126,526
Float (%):	8.00
Options Outstanding:	1,525,000
Fully Diluted Shares:	59,651,526

### Stock as of Sep 11, 2017 9:29 AM MST | Exchange: Toronto Stock Exchange

510 di			
Last Trade: Sep 11, 2017 8:37 AM MST	Local: CAD	Ch. Since Last	USD
Last Price	6.15	-0.05, -0.8064%	5.06
52-Wk High	6.31	6.36	5.20
52-Wk Low	4.54	4.59	3.74
Market Cap	357.48 M	357.48 M	294.39 M

# R Northern Dynasty Minerals Ltd.

Located on American soil, under US rule-of-law in southwest Alaska, the Pebble deposit is remarkable for its size, composition and optionality. The current resource estimate includes 6.44 billion tonnes in the Measured and Indicated category, containing 57 billion lb copper, 70 million oz gold, 3.4 billion lb molybdenum and 344 million oz silver; and 4.46 billion tonnes in the Inferred category, containing 24 billion lb copper, 37 million oz gold, 2.2 billion lb molybdenum and 170 million oz silver.

Northern Dynasty currently owns 100% of the Pebble deposit through Pebble Limited Partnership (PLP). Having secured a legal settlement with EPA, the remaining strategic priorities this year are to re-partner PLP and to enter the NEPA permitting process by year-end. Significant progress has been made on both remaining priorities.

We believe that there will be news-flow and identifiable catalysts to continue unlocking value and that investor psychology can be significantly re-set in the period ahead.

### IR Contact

Doug Allen +1 (800) 667-2114

dougallen@northerndynasty.com www.northerndynastyminerals.com

### Addres

1040 West Georgia Street, 15th Floor Vancouver, BC V6E 4H1 Canada

### **Cautionary Information**

© Copyright 2017, Denver Gold Group & Northern Dynasty Minerals
Although every care has been taken to ensure that this data is accurate, Denver Gold Group cannot accept responsibility for sourcing variances, mistakes, errors or omissions or for any action taken in reliance thereon. Use of this data is governed by Denver Gold Group's Terms of Use.

Cautionary Statement Regarding
Forward Looking Statements, Including
Outlook
View online

Northern Dynasty Minerals

Toronto Stock Exchange : NDM

Last Updated: August 24, 2017 - View this profile in more detail online

Information is qualified - read footnotes

Status:	Developer
Primary Mineral:	Copper
Secondary Mineral:	Gold
Primary Country of Operation:	United States

### Value Drivers

- PLP achieved legal settlement with EPA in May. A key milestone delivered. Settlement ensures unrestricted access to the Corps-led, EIS-based, permitting process. Goal to be in permitting by year end
- Goal is to re-partner PLP this quarter. Mining cycle has turned. Pebble offers unique multigenerational Cu & Au optionality. Optimal mine design work and permitting documentation well advanced.
- Public affairs re-positioning only just begun.PLP committed to be responsive to, and provide Alaskans with significant benefits.\$150M EBD.Science clearly shows that healthy fishery & Pebble can coexist

### Top Shareholders

Stirling Global Value Fund
 Kopernik Global Investors
 Management & Directors
 CEO:

 CFO:
 Marchand Snyman
 COO:
 Tom Collier (CEO, PLP)

Management

### **Capital Structure**

capital structure	
Common Shares Outstanding:	303,938,623
Float (%):	92.00
Warrants Outstanding:	39,218,178
Restricted Stock Units:	1,097,159
Options Outstanding:	20,254,531
Fully Diluted Shares:	364,508,491

### Stock as of Sep 11, 2017 9:29 AM MST | Exchange: Toronto Stock Exchange

Last Trade: Sep 11, 2017 9:09 AM MST	Local: CAD	Ch. Since Last	USD
Last Price	2.19	-0.015, -0.6818%	1.80
52-Wk High	4.54	4.56	3.74
52-Wk Low	0.72	0.74	0.59
Market Cap	664.11 M	664.11 M	546.90 M

### Notes

GEO from Measured and Indicated Resource only; equivalence is calculated using the following metal prices: \$1.85/lb. Cu; \$902/oz. Au; \$12.50/lb Mo; \$20/oz. Ag.









Northern Star Resources Limited is a global-scale ASX 100 gold producer with world-class projects located in highly prospective and low sovereign risk regions of Western Australia and the Northern Territory.

Since the acquisition of the high-grade, low-cost Paulsens mine in July 2010, Northern Star has continued to assemble a portfolio of high-quality, high-margin mining operations, with the aim of delivering maximum total returns to shareholders.

NST has rapidly transformed from a 100,000oz-per-year, single-mine producer in 2010, to now operating three centres with total annual production of 525,000-575,000oz in FY18 at an AISC of A\$1,000-A\$1,050 (US\$750-US\$790oz). In 2015, NST acquired a 25% interest in the 2.7Moz Central Tanami Project in the Northern Territory of Australia. Work is currently being progressed to bring this fourth centre into production.

### **IR Contact**

Luke Gleeson +61 (8) 6188-2100 lgleeson@nsrltd.com www.nsrltd.com

### Address

Level 1, 388 Hay Street Subiaco, WA 6008 Australia

### **Cautionary Information**

© Copyright 2017, Denver Gold Group & Northern Star Resources Limited Although every care has been taken to ensure that this data is accurate, Denver Gold Group cannot accept responsibility for sourcing variances, mistakes, errors or omissions or for any action taken in reliance thereon. Use of this data is governed by Denver Gold Group's Terms of Use.

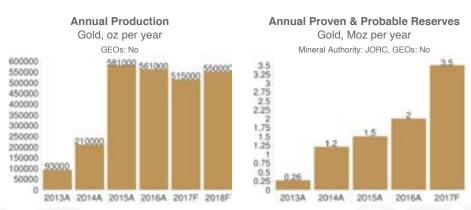
# Northern Star Resources Limited Australian Stock Exchange: NST

Last Updated: September 7, 2017 - View this profile in more detail online

Status:	Producer
Primary Mineral:	Gold
Primary Country of Operation:	Australia
Other Countries of Operation:	Australia

### Value Drivers

- ROE has averaged 35% and an average ROIC of 25% in last 4 years, NST has led the GDX gold mining index in financial returns.
- From 2011 to 2016, NST has generated on average a Total Shareholder Return of 188% per annum.
- Cash and cash equivalents at 30 June 2017 of A\$447M; debt-free.



All data is attributable unless otherwise stated in footnotes. Mineral resources are exclusive of reserves unless otherwise stated in footnotes.

### Top Shareholders

- Blackrock Group
- · Van Eck Associates Corporation
- · Norges Bank Investment Mgt

### Management

Chairman: Bill Beament
CEO: Stuart Tonkin
CFO: Shaun Day

### Capital Structure

Common Shares Outstanding:	603,171,969
Float (%):	100.00
Options Outstanding:	882,397
Fully Diluted Shares:	604,054,366

### Stock as of Sep 11, 2017 9:29 AM MST | Exchange: Australian Stock Exchange

Last Trade: Sep 11, 2017 8:06 AM MST	Local: USD	Ch. Since Last	CAD
Last Price	4.25	-0.18, -4.0632%	5.16
52-Wk High	4.43	4.61	5.38
52-Wk Low	2.14	2.32	2.60
Market Cap	2.56 B	2.56 B	3.11 B

# NOVAGOLD \*\*\*

NOVAGOLD is a development-stage company with two projects of exceptional scale, quality and jurisdictional safety. It's flagship asset is the 50%-owned Donlin Gold project located in Alaska. As per the second updated feasibility study, Donlin Gold has the potential to become one of the largest gold-producing mines in the world; slated to produce approximately 1,500,000 ounces of gold annually during the first five years of operation and 1,100,000 ounces per year over its 27-year life. With approximately 34 million ounces of gold (504.8 million tonnes at an average grade of 2.1 grams per tonne, twice the industry average grade) in the proven and probable reserve categories. Donlin Gold is one of the most important gold projects in development today.

The project is in the final stages of its Environmental Impact Statement process, with current activities focused on permitting, community outreach and workforce development in preparation for the construction and operation of this top tier asset. In addition to supporting permitting activities, NOVAGOLD and Barrick Gold have been conducting internal studies to identify optimized development scenarios that would maximize the project's value and reduce initial capital outlay. To support these efforts, the owners approved an \$8 million drill program for 2017 to gather additional geochemical and structural data in targeted portions of the deposit. This program is intended to collect more information that will assist the owners' technical teams to determine the next steps in advancing Donlin Gold.

NOVAGOLD also owns 50% of the Galore Creek copper-gold-silver project located in northern British Columbia. According to the prefeasibility study, Galore Creek would be the largest and lowest-cost copper mine in Canada.

With \$93 million in cash as of May 31, 2017, the Company has sufficient funds to complete the permitting process, drill program and fulfill all other financial obligations.

### IR Contact

Melanie Hennessey +1 (604) 669-6227 melanie.hennessey@novagold.com www.novagold.com

### Address

789 West Pender Street, Suite 720

### NOVAGOLD NYSE MKT : NG

Last Updated: September 1, 2017 - View this profile in more detail online

Information is qualified - read footnotes

Status:	Developer	
Primary Mineral:	Gold	
Secondary Mineral:	Copper	
Primary Country of Operation:	United States	
Other Countries of Operation:	Canada	

### **Value Drivers**

- · Top-tier, large, high-quality assets.
- · Safe and secure mining jurisdictions.
- · Strong balance sheet \$93 million.

# Annual Proven & Probable Reserves Gold, Moz per year Mineral Authority: NI 43-101, GEOs: No

All data is attributable unless otherwise stated in footnotes. Mineral resources are exclusive of reserves unless otherwise stated in footnotes.

### Top Shareholders

Electrum Strategic Holdings, L.L.C.

Fidelity Management & Research Company

Paulson & Co. Inc.

### Management

Chairman: Thomas S. Kaplan
CEO: Greg A. Lang
CFO: David Ottewell

### Capital Structure

Common Shares Outstanding:	321,665,402
Float (%):	72.30
Fully Diluted Shares:	321,665,402

### Stock as of Sep 11, 2017 9:29 AM MST | Exchange: NYSE MKT

Last Trade: Sep 11, 2017 9:14 AM MST	Local: USD	Ch. Since Last	CAD
Last Price	4.35	-0.19, -4.185%	5.28
52-Wk High	6.21	6.40	7.54
52-Wk Low	3.78	3.97	4.59
Market Cap	1.40 B	1.40 B	1.70 B

### lotes

NYSE MKT is the stock exchange where most trading takes place.

Common shares outstanding as of June 20, 2017.

Proven & Probable Reserves: Please note that all figures are shown on a 100% project basis, of which NOVAGOLD holds a 50% interest. Mineral Resources inclusive of Reserves.

Top Shareholders: Based on latest 13-F filings.





Vancouver, BC V6C 1H2 Canada

#### **Cautionary Information**

© Copyright 2017, Denver Gold Group & NOVAGOLD

Although every care has been taken to ensure that this data is accurate, Denver Gold Group cannot accept responsibility for sourcing variances, mistakes, errors or omissions or for any action taken in reliance thereon. Use of this data is governed by Denver Gold Group's Terms of Use.

Cautionary Statement Regarding
Forward Looking Statements, Including
Outlook
View online



OceanaGold Corporation is a mid-tier, high-margin, multinational gold producer with assets located in the Philippines, New Zealand and the United States. The Company's assets encompass its flagship operation, the Didipio Gold-Copper Mine located on the island of Luzon in the Philippines. On the North Island of New Zealand, the Company operates the high-grade Waihi Gold Mine while on the South Island of New Zealand, the Company operates the largest gold mine in the country at the Macraes Goldfield which is made up of a series of open pit mines and the Frasers underground mine. In the United States, the Company is currently commissioning the Haile Gold Mine, a top-tier asset located in South Carolina. OceanaGold also has a significant pipeline of organic growth and exploration opportunities in the Americas and Asia-Pacific regions. OceanaGold has operated sustainably over the past 27 years with a proven track-record for environmental management and community and social engagement. The Company has a strong social license to operate and works collaboratively with its valued stakeholders to identify and invest in social programs that are designed to build capacity and not dependency. In 2017, the Company expects to produce 550,000 to 600,000 ounces of gold and 18,000 to 19,000 tonnes of copper with sector leading All-In Sustaining Costs that range from \$600 to \$650 per ounce sold.

#### **IR Contact**

Sam Pazuki +1 416 915 3123 sam.pazuki@oceanagold.com www.oceanagold.com

#### Address

357 Collins Street, Level 14 Melbourne, VIC 3000 Australia

#### **Cautionary Information**

© Copyright 2017, Denver Gold Group & OceanaGold Corp.

Although every care has been taken to ensure that this data is accurate, Denver Gold Group cannot accept responsibility for sourcing variances, mistakes, errors or omissions or for any action taken in reliance thereon. Use of this data is governed by Denver Gold Group's Terms of Use.

Cautionary Statement Regarding Forward Looking Statements, Including

# OceanaGold Corp.

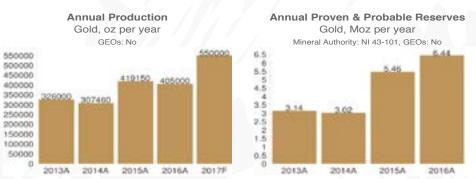
Toronto Stock Exchange: OGC

Last Updated: August 7, 2017 - View this profile in more detail online

Producer
Gold
Copper
United States
El Salvador, New Zealand, Philippines

#### **Value Drivers**

- High-margin, mid-tier gold producer
- Strong production growth with decreasing cost base.
- · Significant free cash flow generation.



All data is attributable unless otherwise stated in footnotes. Mineral resources are exclusive of reserves unless otherwise stated in footnotes.

#### Top Shareholders

- Blackrock
- Van Eck
- Franklin Templeton

#### Management

Chairman: James Askew
CEO: Mick Wilkes
CFO: Scott McQueen
COO: Michael Holmes

#### **Capital Structure**

Common Shares Outstanding:	615,000,000
Float (%):	100.00
Fully Diluted Shares:	615,000,000

#### Stock as of Sep 11, 2017 9:29 AM MST | Exchange: Toronto Stock Exchange

Stock as of Sep 11, 2017 3:23 1	am moi į excilalige: I	oronto Stock Exchange	
Last Trade: Sep 11, 2017 9:11 AM MST	Local: CAD	Ch. Since Last	USD
Last Price	4.00	-0.015, -0.3741%	3.29
52-Wk High	5.00	5.02	4.12
52-Wk Low	3.24	3.26	2.67
Market Cap	2.46 B	2.46 B	2.02 B

Outlook View online









Osisko Gold Royalties Ltd is an intermediate precious metal royalty company focused on the Americas that commenced activities in June 2014. Following the Acquisition of the Orion Portfolio, it now holds a North American focused portfolio over 130 royalties, streams and precious metal offtakes. Osisko's portfolio is anchored by five cornerstone assets, including a 5% NSR royalty on the Canadian Malartic Mine, which is the largest gold mine in Canada. Osisko also owns a portfolio of publicly held resource companies, including a 15.3% interest in Osisko Mining Inc., 14.7% in Osisko Metals Ltd., 13.3% in Falco Resources Ltd. and 33.4% in Barkerville Gold Mines Ltd. Osisko's objective consists in becoming a leading royalty company and to maximize shareholder return by developing the portfolio asset through organic growth and through accretive acquisitions of quality royalties and streams, and by returning capital to shareholders through the payment of dividends.

#### IR Contact

Vincent Metcalfe +1 (514) 940-0670 vmetcalfe@osiskogr.com www.osiskogr.com

#### Address

1100 av. des Canadiens-de-Montreal, Suite 300 Montreal, QC H3B2S2 Canada

# **Cautionary Information**

© Copyright 2017, Denver Gold Group & Osisko Gold Royalties Ltd. Although every care has been taken to ensure that this data is accurate, Denver Gold Group cannot accept responsibility for sourcing variances, mistakes, errors or omissions or for any action taken in reliance thereon. Use of this data is

**Cautionary Statement Regarding** Forward Looking Statements, Including Outlook

governed by Denver Gold Group's Terms of Use.

View online

# Osisko Gold Royalties Ltd. Toronto Stock Exchange: OR

Last Updated: September 5, 2017 - View this profile in more detail online

Status:	Royalty / Streaming
Primary Mineral:	Gold
Secondary Mineral:	Silver
Primary Country of Operation:	Canada
Other Countries of Operation:	Armenia, Chile, Macedonia, Peru, United States

#### **Value Drivers**

- Two of the premier royalty assets in the gold sector Canadian Malartic & Éléonore.
- Over 130 Royalties
- \$100M in cash c

#### **Annual Production** Gold, oz per year GEOs: Yes 120000 100000 90000 70000 80000 50000 40000 30000 20000 2015A 2016A 2017F

All data is attributable unless otherwise stated in footnotes. Mineral resources are exclusive of reserves unless otherwise stated in

Top Shareholders	Management	
Orion Mine Finance	Chairman:	Sean Roosen
Van Eck Associates	President:	Bryan Coates
Caisse de dénôt et placement du Québec	CEO:	Flif Levesque

#### **Capital Structure**

Common Shares Outstanding:	156,964,269
Float (%):	80.00
Warrants Outstanding:	11,000,000
Fully Diluted Shares:	167,964,269

#### Stock as of Son 11 2017 9-29 AM MST | Exchange Toronto Stock Exchange

Last Trade: Sep 11, 2017 9:27 2017 9:11 AM MST	Local: CAD	Ch. Since Last	USD
Last Price	16.98	-0.32, -1.8497%	13.98
52-Wk High	17.58	17.90	14.48
52-Wk Low	11.90	12.22	9.80
Market Cap	2.67 B	2.67 B	2.20 B



Pan American Silver Corp. is one of the world's largest primary silver producers, providing investors with enhanced exposure to silver through low-cost operations. Founded in 1994, Pan American is recognized for its operating expertise, prudent financial management and commitment to responsible development. The Company is headquartered in Vancouver, B.C. and owns and operates six mines in Mexico, Peru, Argentina and Bolivia. Our shares trade on NASDAQ and the Toronto Stock Exchange under the symbol "PAAS"

#### IR Contact

Siren Fisekci +1 (604) 684-1175 <u>ir@panamericansilver.com</u> www.panamericansilver.com

#### Address

625 Howe Street, Suite 1440 Vancouver, BC V6C 2T6 Canada

#### **Cautionary Information**

© Copyright 2017, Denver Gold Group & Pan American Silver Corp. Although every care has been taken to ensure that this data is accurate, Denver Gold Group cannot accept responsibility for sourcing variances. mistakes, errors or omissions or for any action taken in reliance thereon. Use of this data is governed by Denver Gold Group's Terms of Use.

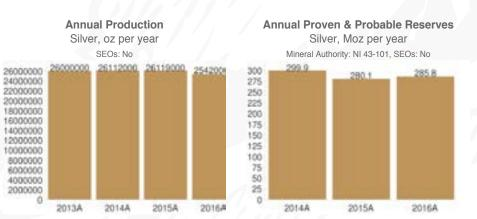
# Pan American Silver Corp. NASDAO: PAAS

Last Updated: August 22, 2017 - View this profile in more detail online

Status:	Producer
Primary Mineral:	Silver
Secondary Mineral:	Gold
Primary Country of Operation:	Mexico
Other Countries of Operation:	Argentina, Bolivia, Peru

#### **Value Drivers**

- · Industry leader in mine development and mining operation.
- · Organic silver production growth.
- · Superior balance sheet and generating strong financial returns.



All data is attributable unless otherwise stated in footnotes. Mineral resources are exclusive of reserves unless otherwise stated in

#### **Top Shareholders**

Van Eck

· Connor Clark & Lunn

JO Hambro

# Management

Chairman: Ross Beaty CEO: Michael Steinmann CFO: Rob Doyle COO: Steve Busby

#### **Capital Structure**

Common Shares Outstanding:	153,200,000
Float (%):	100.00
Fully Diluted Shares:	153,200,000

#### Stock as of Sep 11 2017 9-29 AM MST | Exchange: NASDAO

Stock as at sep 11, 2017 7.27 Am mst   Exchange, Nasbag				
Last Trade: Sep 11, 2017 9:14 AM MST	Local: USD	Ch. Since Last	CAD	
Last Price	18.31	-0.44, -2.3467%	22.23	
52-Wk High	21.29	21.73	25.85	
52-Wk Low	13.80	14.24	16.76	
Market Cap	2.80 B	2.80 B	3.41 B	









Perseus Mining Limited is an Australian headquartered, growth orientated gold producer whose corporate strategy is to create wealth through the successful development and operation of multiple, geopolitically diversified gold mines in West Africa.

To achieve the success that it is pursuing, Perseus not only needs suitable physical, human and financial assets but it must also conduct its business in a way that is acceptable to its host countries, communities and workforce.

Through a mix of successful exploration and well-timed acquisitions, Perseus has accumulated a a relatively large inventory of measured and indicated Mineral Resources containing proved and probable Ore Reserves located in three properties in West Africa. Through the successful development and operation of this "pipeline" of three West African projects, in excess of 500,000 ounces of gold is forecast to be produced per year within 5 years.

The Edikan Gold Mine in Ghana is currently Perseus's flagship gold producing operation. Commencing production in 2012, Edikan is forecast to produce approximately 220koz/annum on average for the remaining 6.5 years of its expected mine-life from 1 July 2017 at an average AISC of US\$865/oz.

The Sissingué Gold Mine in Côte d'Ivoire is currently being developed and first gold is scheduled to be produced in the March 2018 Quarter Sissingué is forecast to produce on average approximately 70koz/annum over a 5 year mine life at an AISC of US\$624/oz.

Perseus's third gold project, and its second project located in Côte d'Ivoire, the Yaouré Gold Project, represents the key to Perseus's medium term growth strategy. Yaouré has the potential to be a large-scale, low-cost gold mining operation. A definitive feasibility study will be completed by October 2017 and subject to proving economic viability, early works on the Yaouré site are forecast to commence in mid 2018 following the completion of construction of the Sissingue Gold Mine Quarter

76

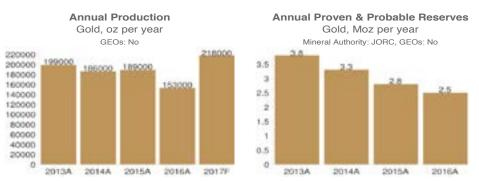
#### **Perseus Mining Limited** Australian Stock Exchange: PRU

Last Updated: September 3, 2017 - View this profile in more detail online

Status:	Producer
Primary Mineral:	Gold
Primary Country of Operation:	Ghana
Other Countries of Operation:	Côte d'Ivoire

#### **Value Drivers**

- · West African-focused diversified gold producer, developer and explorer.
- · One producing gold mine, a second mine under construction and a third mine currently the study of a definitve feasiobility study.
- On track and well funded to produce 500,000 ounces of gold per year within five years from three producing mines.



All data is attributable unless otherwise stated in footnotes. Mineral resources are exclusive of reserves unless otherwise stated in

#### Top Shareholders

- Franklin Templeton
- Van Eck
- Ruffer

#### Management Chairman:

CEO: CFO: Sean Harvey Jeff Quartermaine Elissa Brown

#### **Capital Structure**

Common Shares Outstanding:	1,033,220,135
Float (%):	100.00
Warrants Outstanding:	130,577,012
Fully Diluted Shares:	1,163,797,147

#### Stock as of Sen 11, 2017 9-29 AM MST | Exchange: Australian Stock Exchange

Stock as of sep 11, 2017 3	:27 AM MOT   EXCHANGE: A	lustranian stock exchange	
Last Trade: Sep 11, 2017 7:30 AM MST	Local: USD	Ch. Since Last	CAD
Last Price	0.28	-0.0026, -0.9139%	0.34
52-Wk High	0.49	0.49	0.60
52-Wk Low	0.21	0.21	0.25
Market Cap	291.26 M	291.26 M	353.68 M

In addition to the above, Perseus has a portfolio of exploration properties located in Côte d'Ivoire and Ghana and maintains an active programme of exploration in both countries aiming at generating the next project to be developed by the company.

With a strong balance sheet and strong projected cash flows at current gold prices from its existing and future operations, Perseus has the financial capacity to fully finance the unlocking of material shareholder value in coming years.

#### IR Contact

Jeff Quartermaine +61 (8) 6144-1700 ieff.quartermaine@perseusmining.com www.perseusmining.com

#### Address

Level 2, 437 Roberts Road Subiaco, WA 6008 Australia

#### **Cautionary Information**

© Copyright 2017, Denver Gold Group & Perseus Mining Limited Although every care has been taken to ensure that this data is accurate, Denver Gold Group cannot accept responsibility for sourcing variances, mistakes, errors or omissions or for any action taken in reliance thereon. Use of this data is governed by Denver Gold Group's Terms of Use.

**Cautionary Statement Regarding** Forward Looking Statements, Including Outlook View online









PLG:NYSE MX

Platinum Group Metals Ltd., based in Johannesburg, South Africa and Vancouver, Canada, has a successful track record with more than 20 years of experience in exploration, mine discovery, mine construction and mine operations.

Formed in 2002, Platinum Group holds significant mineral rights in the Bushveld Igneous Complex of South Africa, which is host to over 70% of the world's primary platinum production.

Platinum Group is advancing the Waterberg PGM Project on the North Limb; a shallow, thick bulk PGM discovery amenable to low-cost, mechanized mining methods. Waterberg is currently in definitive feasibility stage engineering.

# **IR Contact**

Kris Begic

+1 (604) 899-5450

kbegic@platinumgroupmetals.net www.platinumgroupmetals.net

#### Address

788 - 550 Burrard Street, Bentall 5 Vancouver, BC V6C 2B5 Canada

### **Cautionary Information**

View online

78

© Copyright 2017, Denver Gold Group & Platinum Group Metals Ltd.

Although every care has been taken to ensure that this data is accurate, Denver Gold Group cannot accept responsibility for sourcing variances, mistakes, errors or omissions or for any action taken in reliance thereon. Use of this data is governed by Denver Gold Group's Terms of Use.

Cautionary Statement Regarding Forward Looking Statements, Including Outlook

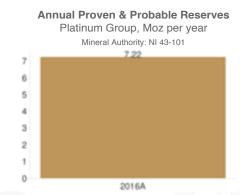
# **Platinum Group Metals Ltd.**Toronto Stock Exchange: PTM

Last Updated: September 6, 2017 - View this profile in more detail online

Status:	Developer
Primary Mineral:	Platinum Group
Secondary Mineral:	Palladium
Primary Country of Operation:	South Africa
Other Countries of Operation:	South Africa

#### Value Drivers

- PTM is a mining company focused on the production of platinum and palladium. Our projects are located in the Bushveld Complex in South Africa, surrounded by 70% of the world's platinum production.
- The Company is advancing the Waterberg PGM discovery currently in the definitive feasibility stage.
- Waterberg is a large, thick, near surface discovery with the potential to be a mechanized low cash cost per ounce PGM mine.



All data is attributable unless otherwise stated in footnotes. Mineral resources are exclusive of reserves unless otherwise stated in footnotes

# Top Shareholders • Franklin • Blackrock • Liberty Metals Management Chairman: lain McLean CEO: R. Michael Jones Frank R. Hallam

# **Capital Structure**

Common Shares Outstanding:	148,456,187
Float (%):	50.00
Convertible Debentures:	20
Options Outstanding:	4,502,275
Fully Diluted Shares:	152,958,482

#### Stock as of Sep 11, 2017 9:29 AM MST | Exchange: Toronto Stock Exchange

Stock as of sep 11, 2017 7.27 Am mst   Exchange. Toronto Stock Exchange			
Last Trade: Sep 11, 2017 7:54 AM MST	Local: CAD	Ch. Since Last	USD
Last Price	0.60	-0.01, -1.6393%	0.49
52-Wk High	3.86	3.87	3.18
52-Wk Low	0.56	0.57	0.46
Market Cap	89.08 M	89.08 M	73.36 M



Listed on the London Stock Exchange, Polymetal International plc has a worldclass portfolio of eight operating gold and silver mines and an impressive pipeline of future growth projects in Russia, Kazakhstan and Armenia. With a commitment to deliver a superior dividend stream to our shareholders, we are driven to grow our business without diluting its quality through the pursuit of high-optionality M&A targets, brownfield exploration and the steady development of one of our key assets - the Kyzyl project. Our key strengths include a strong operational track record with an industry high average reserves grade and dividend yield.

Our business model focuses on centralised processing facilities (hubs) to deliver significant capex and operating synergies, allowing us to reduce the risk profile of our portfolio and extend the life cycle of our projects.

We are dedicated to upholding high standards of corporate governance and sustainable development.

#### **IR Contact**

Evgenia Onuschenko/ Maxim Nazimok/ Maryana Nesis +7 (812) 334-3666 ir@polymetalinternational.com polymetalinternational.com

#### Address

Prospect Narodnogo Opolcheniya 2 St Petersburg 198216 Russian Federation

#### **Cautionary Information**

© Copyright 2017, Denver Gold Group & Polymetal

Although every care has been taken to ensure that this data is accurate, Denver Gold Group cannot accept responsibility for sourcing variances, mistakes, errors or omissions or for any action taken in reliance thereon. Use of this data is governed by Denver Gold Group's Terms of Use.

Cautionary Statement Regarding Forward Looking Statements, Including Outlook

View online

#### Polvmetal

London Stock Exchange : POLY

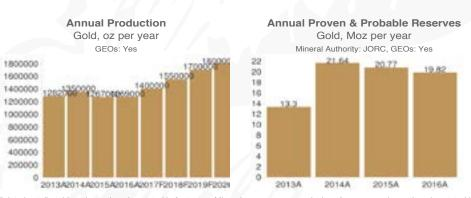
Last Updated: September 1, 2017 - View this profile in more detail online

Information is qualified - read footnotes

Status:	Producer
Primary Mineral:	Gold
Secondary Mineral:	Silver
Primary Country of Operation:	Russian Federation
Other Countries of Operation:	Armenia, Kazakhstan

#### Value Drivers

- Strong operational performance with total GE production of 1,269 Koz, exceeding initial production guidance for 5th consecutive year
- Ensured incremental growth by adding reserves: Mineral Resources (inclusive of Ore Reserves) grew by 5% to 36.4 Moz of GE
- 2016 financial highlights: (a) Revenue: 1,583 US\$M, (b) Adj. EBITDA: 759 US\$M; (c) TCC: 570 US\$/GE oz; (d) AISC: 776 US\$/GE oz; (e) FCF (ex M&A): 257 US\$M; (f) CAPEX: 271 US\$M



All data is attributable unless otherwise stated in footnotes. Mineral resources are exclusive of reserves unless otherwise stated in footnotes.

#### Top Shareholders

- ICT Group (Mr. Alexander Nesis)
- PPF Group (Mr. Peter Kellner)
- · High Net Worth Individuals

#### Management

Chairman: CEO: CFO: COO: Bobby Godsell Vitaly Nesis Maxim Nazimok Vitaly Savchenko

#### Canital Structure

capital structure	
Common Shares Outstanding:	429,971,261
Float (%):	59.70
Fully Diluted Shares:	429 971 261

#### Stock as of Sep 11, 2017 9:29 AM MST | Exchange: London Stock Exchange

Stock of or sep 11/ 2011 Files It	III IIIST   EXCITORISC EOITO	on stock Extendinge	
Last Trade: Sep 11, 2017 9:13 AM MST	Local: GBP	Ch. Since Last	CAD
Last Price	8.68	-0.235, -2.636%	13.89
52-Wk High	11.20	11.44	17.92
52-Wk Low	8.28	8.51	13.24
Market Cap	3.73 B	3.73 B	5.97 B

#### Votes

The ratio of silver to gold used for the purpose of calculating gold equivalent production is 80:1. The ratio of copper to gold used for the purpose of calculating equivalent is 1 tonne: 5 ounces. This does not represent the actual equivalent based on average prices over the periods referred to but is intended to allow a meaningful comparison over the periods.

www.denvergold.org www.denvergold.org

79









Polyus is the largest gold producer in Russia and one of the top 10 gold miners globally by ounces produced (1.97 million ounces of gold production in 2016).

The Company holds one of the world's largest gold reserves with 71 million ounces of proven and probable gold reserves underpinning Polyus's sector-leading production growth profile.

Principal operations are located in Russia's most prolific gold mining provinces in Eastern Siberia and the Far East and include five operating mines, alluvial operations and several development projects, of which the Natalka mine is of special note.

Polyus has GDRs trading on the Main Market of the London Stock Exchange and a Level 1 Listing shares on the Moscow Stock Exchange.

# **IR Contact**

Victor Drozdov +7-495-641-3377 DrozdovVI@polyusgold.com www.polyus.com

#### Address

Russia, Moscow, Tverskoy blvd. 15 b. 1 Moscow 123104

# **Cautionary Information**

Russian Federation

© Copyright 2017, Denver Gold Group & Polyus

Although every care has been taken to ensure that this data is accurate, Denver Gold Group cannot accept responsibility for sourcing variances, mistakes, errors or omissions or for any action taken in reliance thereon. Use of this data is governed by Denver Gold Group's Terms of Use.

Cautionary Statement Regarding Forward Looking Statements, Including Outlook

View online

#### **Polvus**

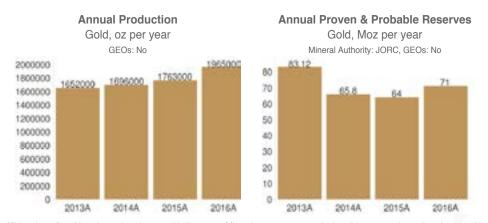
# London Stock Exchange : PLZL

Last Updated: August 3, 2017 - View this profile in more detail online

Status:	Producer
Primary Mineral:	Gold
Primary Country of Operation:	Russian Federation

#### **Value Drivers**

- One of the top 10 gold producers globally.
- One of the lowest-cost producers globally, currently in the 1st decile of the global cost curve.
- Tier 1 reserve base globally with open-pit high-grade operations.



All data is attributable unless otherwise stated in footnotes. Mineral resources are exclusive of reserves unless otherwise stated in footnotes.

#### Top Shareholders

Polyus Gold International Limited

- n/a
- n/a

# Management

Chairman: Edward Dowling
CEO: Pavel Grachev
CFO: Mikhail Stiskin
COO: Vladimir Polin

#### **Capital Structure**

Common Shares Outstanding:	133,561,119
Float (%):	16.34
Fully Diluted Shares:	133,561,119

# Stock as of Sep 11, 2017 9:29 AM MST | Exchange: London Stock Exchange

Last Trade: Sep 11, 2017 9:29 A 2017 8:47 AM MST	Local: GBP	Ch. Since Last	CAD
Last Price	41.49	-0.04, -0.0963%	66.39
52-Wk High	42.40	42.44	67.84
52-Wk Low	32.25	32.29	51.60
Market Cap	0.00	0.04	0.00



PREMIER is an aggressive North American-focused junior producer, exploration and development company with a pipeline gold projects located in the heart of world-class mining districts in Canada, USA and Mexico.

#### IR Contact

Matthew Gollat +1 (807) 346-1390 mgollat@premiergoldmines.com www.premiergoldmines.com

# Address

200, 1100 Russell Street Thunder Bay, ON P7B 5N2 Canada

#### Cautionary Information

© Copyright 2017, Denver Gold Group & Premier Gold Mines Ltd.

Although every care has been taken to ensure that this data is accurate, Denver Gold Group cannot accept responsibility for sourcing variances, mistakes, errors or omissions or for any action taken in reliance thereon. Use of this data is governed by Denver Gold Group's Terms of Use.

# Cautionary Statement Regarding Forward Looking Statements, Including Outlook

View online

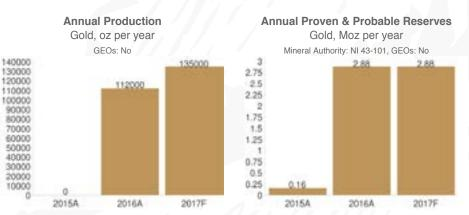
# **Premier Gold Mines Ltd.**Toronto Stock Exchange: PG

Last Updated: September 6, 2017 - View this profile in more detail online



#### **Value Drivers**

- Production from the South Arturo and Mercedes Mines began in 2016
- McCoy-Cove mineral resource estimate and PEA in 2017
- · Largest exploration program in company history



All data is attributable unless otherwise stated in footnotes. Mineral resources are exclusive of reserves unless otherwise stated in footnotes.

#### Top Shareholders

- · Van Eck Associates Corp.
- · Orion Mine Flnance
- Tocqueville Asset Management

#### Management

Chairman: John Begeman
CEO: Ewan Downie
CFO: Steve Filipovic

#### Capital Structure

Common Shares Outstanding:	201,473,187
Float (%):	85.00
Warrants Outstanding:	2,000,000
Options Outstanding:	9,593,900
Fully Diluted Shares:	213,067,087

### Stock as of Sep 11, 2017 9:29 AM MST | Exchange: Toronto Stock Exchange

310CK as 01 Sep 11, 2017 3:23	AM MOT   Exchange: 1010	unto stock exchange	
Last Trade: Sep 11, 2017 9:12 AM MST	Local: CAD	Ch. Since Last	USD
Last Price	3.99	-0.055, -1.3614%	3.28
52-Wk High	4.66	4.72	3.84
52-Wk Low	1.87	1.93	1.54
Market Cap	803.41 M	803.41 M	661.63 M









Pretivm is creating value through gold by ramping up production of the 100%-owned underground Brucejack gold mine. Commercial production was announced July 2017. Located 65 kilometers north of the town of Stewart in northern British Columbia. The high-grade gold opportunity at Brucejack is one of the largest and highest-grading gold mines.

A feasibility study completed in June 2014 and updated in December 2016 has outlined Proven and Probable mineral reserves in Brucejack's Valley of the Kings comprising 8.1 million ounces of gold (15.6 million tonnes grading 16.1 grams per tonne gold). Pretivm is advancing Brucejack to production as a 2,700 tonnes per day underground mine.

Pretivm trades on the TSX and NYSE under the ticker symbol "PVG"

#### IR Contact

Troy Shultz +1 (604) 558-1784 invest@pretivm.com www.pretivm.com

# Address

1055 Dunsmuir St., Suite 2300 Vancouver, BC V7X 1L4 Canada

#### **Cautionary Information**

© Copyright 2017, Denver Gold Group & Pretium Resources Inc. Although every care has been taken to ensure that this data is accurate, Denver Gold Group cannot accept responsibility for sourcing variances, mistakes, errors or omissions or for any action taken in reliance thereon. Use of this data is

governed by Denver Gold Group's Terms of Use.

**Cautionary Statement Regarding** Forward Looking Statements, Including Outlook View online

# Pretium Resources Inc.

Toronto Stock Exchange: PVG

Last Updated: July 26, 2017 - View this profile in more detail online

Status:	Developer
Primary Mineral:	Gold
Secondary Mineral:	Silver
Primary Country of Operation:	Canada

#### **Value Drivers**

- · Valley of the Kings: significant high-grade Proven and Probable gold resource of 6.9 million ounces, grading 15.7 grams per tonne gold.
- · Located in British Columbia, Canada.
- Commercial production announced July 2017

#### Top Shareholders

· Black Rock Asset Management · Silver Standard Resources Inc.

· Van Eck Associates Corporation

#### Management

Chairman: Robert Quartermain (Executive Chairman) Joseph Ovsenek President & CEO:

(President & CEO) Tom Yip

CFO:

#### **Capital Structure**

Common Shares Outstanding:	181,102,427
Float (%):	100.00
Options Outstanding:	6,833,177
Fully Diluted Shares:	187,935,604

# Stock as of Sen 11, 2017 9-29 AM MST | Exchange: Toronto Stock Exchange

310CK 03 01 3CP 11, 2017 7.2	7 Am mor   Exchange. I	ordine stock Exchange	
Last Trade: Sep 11, 2017 9:12 AM MST	Local: CAD	Ch. Since Last	USD
Last Price	10.96	0.22, 2.0484%	9.03
52-Wk High	16.48	16.26	13.57
52-Wk Low	9.17	8.95	7.55
Market Cap	1.99 B	1.99 B	1.64 B



Primero Mining Corp. is a Canadianbased precious metals producer that owns 100% of the San Dimas goldsilver mine and the Cerro del Gallo gold-silver-copper development project in Mexico and 100% of the Black Fox mine and adjoining properties in the Township of Black River-Matheson near Timmins, Ontario, Canada.

#### IR Contact

Evan Young +1 (416) 814 3160 info@primeromining.com www.primeromining.com

#### Address

79 Wellington Street West, Suite 2100 Toronto, ON M5K 1H1 Canada

#### **Cautionary Information**

© Copyright 2017, Denver Gold Group & Primero Mining Corp. Although every care has been taken to ensure that this data is accurate, Denver Gold Group cannot accept responsibility for sourcing variances, mistakes, errors or omissions or for any action taken in reliance thereon. Use of this data is governed by Denver Gold Group's Terms of Use.

**Cautionary Statement Regarding** Forward Looking Statements, Including Outlook View online

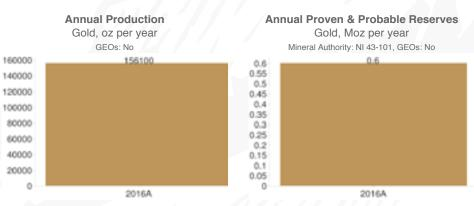
# Primero Mining Corp. Toronto Stock Exchange: P

Last Updated: September 7, 2017 - View this profile in more detail online

Status:	Producer
Primary Mineral:	Gold
Secondary Mineral:	Silver
Primary Country of Operation:	Mexico
Other Countries of Operation:	Canada

#### Value Drivers

- Enhanced Management Team
- Producing Gold in North America
- Primero Value Opportunity



All data is attributable unless otherwise stated in footnotes. Mineral resources are exclusive of reserves unless otherwise stated in footnotes

#### Top Shareholders

- · Donald Smith & Co., Inc.
- · Van Eck Associates Corporation
- · Franklin Advisers, Inc.

#### Management

Chairman: Wade Nesmith President & CEO: Joseph Conway Kevin Jennings CFO: COO: Damien Marantelli

#### **Capital Structure**

Common Shares Outstanding:	192,106,912
Float (%):	80.00
Warrants Outstanding:	11,011,250
Options Outstanding:	7,834,653
Fully Diluted Shares:	210.952.815

# Stock as of Con 11, 2017 0-20 AM MCT | Evchange, Toronto Stock Evchange

Stock as of Sep 11, 2017 7:27 Am mst   Exchange: Toronto Stock Exchange			
Last Trade: Sep 11, 2017 9:13 AM MST	Local: CAD	Ch. Since Last	USD
Last Price	0.11	0.00, 0.00%	0.09
52-Wk High	2.33	2.33	1.92
52-Wk Low	0.10	0.10	0.08
Market Cap	20.17 M	20.17 M	16.61 M



# DENVER GOLD GROUP presents The 28th GOLD FORUM





Ramelius Resources Limited (ASX:RMS) is a Western Australian gold producer with operations at Mt Magnet & Leinster (Vivien). Current exploration projects are in WA and Queensland plus a joint venture with Tychean Resources in the Tanami area of the Northern Territory.

#### IR Contact

Mark Zeptner +61 8 9202 1127

markzeptner@rameliusresources.com.

www.rameliusresources.com.au

# Address

Level 1, 130 Royal Street East Perth, WA 6004 Australia

#### **Cautionary Information**

© Copyright 2017, Denver Gold Group & Ramelius Resources Ltd.

Although every care has been taken to ensure that this data is accurate, Denver Gold Group cannot accept responsibility for sourcing variances, mistakes, errors or omissions or for any action taken in reliance thereon. Use of this data is governed by Denver Gold Group's Terms of Use.

Cautionary Statement Regarding
Forward Looking Statements, Including
Outlook
View online

# Ramelius Resources Ltd.

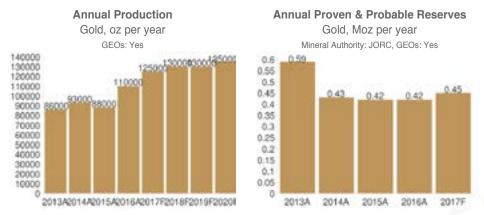
Australian Stock Exchange: RMS

Last Updated: September 7, 2017 - View this profile in more detail online

Status:	Producer
Primary Mineral:	Gold
Primary Country of Operation:	Australia

# **Value Drivers**

- Produced 125,488 ounces of gold in FY2017
- Forecast production of 130,000 ounces of gold in FY2018
- FY2017 3rd year running of postiive NPAT with A\$17.7M



All data is attributable unless otherwise stated in footnotes. Mineral resources are exclusive of reserves unless otherwise stated in footnotes.

#### Top Shareholders

- Ruffer LLP
- · Van Eck Associates Corporation
- USAA Investment Management Company

#### Management

Chairman: Managing Director: CFO: COO: Robert Kennedy Mark Zeptner Tim Manners Duncan Coutts

#### **Capital Structure**

Common Shares Outstanding:	526,000,000
Float (%):	100.00
Options Outstanding:	1,500,000
Fully Diluted Shares:	527,500,000

# Stock as of Sep 11, 2017 9:29 AM MST | Exchange: Australian Stock Exchange

Stock as of Sep 11, 2017 9:29 AM I	not   excitatige: Austr	aliali Stock Exclialiye	
Last Trade: Aug 18, 2017 3:20 PM MST	Local: USD	Ch. Since Last	CAD
Last Price	0.33	0.00, 0.00%	0.39
52-Wk High	0.57	0.57	0.69
52-Wk Low	0.30	0.30	0.36
Market Cap	171.21 M	171.21 M	207.90 M

# RANDGOLD

Randgold Resources is an Africa focused gold mining and exploration company with listings on the London Stock Exchange (RRS) and NASDAQ (GOLD). It is incorporated and headquartered in Jersey, Channel Islands

Randgold Resources Limited (Randgold) has developed and now operates the Loulo-Gounkoto complex in Mali, which comprises the Yalea and Gara underground mines and the Gounkoto open pit mine; Tongon in Côte d'Ivoire; and Kibali in the Democratic Republic of Congo. Its first mine development, Morila in Mali, is now a tailings retreatment operation scheduled for closure in 2019.

The development of Kibali will be complete when its underground mine is commissioned towards the end of 2017. Randgold is also progressing the development of a super pit at Gounkoto and advancing the feasibility study on the Massawa project in Senegal.

The company is committed to the creation of value through discovery and development of world class gold deposits. Its major discoveries to date include the 7.5Moz Morila deposit, the 7.2Moz Yalea deposit, the 5.8Moz Gounkoto deposit, the 4.9Moz Tongon deposit and the 3.3Moz Massawa deposit. It has an extensive portfolio of growth prospects, supported by intensive exploration programmes in the most prospective regions of West and Central Africa.

#### **IR Contact**

Lois Wark +44 (15) 3473-5333 lois.wark@randgold.com www.randgoldresources.com

#### Address

3rd Floor, Unity Chambers, 28 Halkett Street, St. Helier Channel Islands JE2 4WJ Jersey

#### **Cautionary Information**

© Copyright 2017, Denver Gold Group & Randgold Resources
Although every care has been taken to ensure that this data is accurate, Denver Gold Group cannot accept responsibility for sourcing variances, mistakes, errors or omissions or for any action taken in reliance thereon. Use of this data is governed by Denver Gold Group's Terms of Use.

**Cautionary Statement Regarding** 

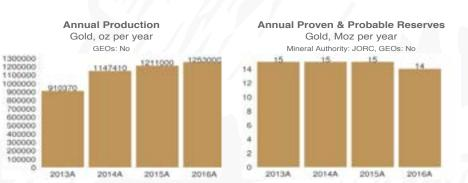
# Randgold Resources London Stock Exchange: RRS

Last Updated: August 31, 2017 - View this profile in more detail online

Status:	Producer
Primary Mineral:	Gold
Primary Country of Operation:	Mali
Other Countries of Operation:	Congo, Democratic Republic of, Côte d'Ivoire, Senegal

#### Value Drivers

- · Proven ability to discover multi-million ounce gold deposits and convert them into profitable mines.
- Sustainably profitable with substantial pipeline of future prospects.
- Solid balance sheet to support funding of new developments.



All data is attributable unless otherwise stated in footnotes. Mineral resources are exclusive of reserves unless otherwise stated in footnotes.

#### **Top Shareholders**

BlackRock Inc.

Van Eck Inc.

Fidelity Mgt & Research

#### Management

Chairman: Christopher Coleman
CEO: Mark Bristow
CFO: Graham Shuttleworth

#### **Capital Structure**

Common Shares Outstanding:	94,000,000
Float (%):	100.00
Fully Diluted Shares:	94,000,000

#### Stock as of Sep 11, 2017 9:29 AM MST | Exchange: London Stock Exchange

Last Trade: Sep 11, 2017 9:14 AM MST	Local: GBP	Ch. Since Last	CAD
Last Price	80.05	-1.20, -1.4769%	128.09
52-Wk High	82.55	83.75	132.09
52-Wk Low	64.95	66.15	103.93
Market Cap	7.53 B	7.53 B	12.05 B

Forward Looking Statements, Including Outlook

View online









Red 5 Limited is listed on the Australian Securities Exchange (ticker RED). The Company boasts a strong institutional shareholder base, with a significant proportion of the Company's issued share capital held by international and domestic institutions.

In August 2017, Red 5 announced plans to embark on a major new growth strategy in the Eastern Goldfields region of Western Australia after entering into binding agreements to acquire the operating Darlot Gold Mine from South African-based gold producer Gold Fields Limited (JSE, NYSE: GFI) and the advanced King of the Hills Gold Project from Western Australian mid-tier gold producer Saracen Mineral Holdings (ASX: SAR). The acquisitions will provide Red 5 with an extensive strategic footprint in the world-class Leonora-Leinster mineral district of WA, with the ability to leverage this position by pursuing a regional consolidation strategy aimed at establishing the Darlot mill as a central processing hub. The Red 5 group also owns the Siana

Gold Project located on the island of Mindanao in the Philippines. The Siana Project is held under a Mineral Production Sharing Agreement (MPSA) by Greenstone Resources Corporation (a Red 5 Philippine affiliate company).

Mining operations at the Siana Gold Project are currently suspended pending environmental permit approvals and an improvement in operating conditions in the Philippines. The deposit was mined by open pit methods, transitioning to underground mining following completion of the open pit

The Group's second principal asset in the Philippines is the Mapawa MPSA, located 20km north of Siana, which has the potential to be developed as a satellite source of ore feed for the Siana processing plant. Mapawa hosts a known gold porphyry system with numerous high grade gold occurrences throughout the project

#### IR Contact

Mark Williams +61 8 93224455 mwilliams@red5limited.com www.red5limited.com

#### Address

level 2, 35 Ventnor Avenue West Perth, WA 6005 Australia

#### **Red 5 Limited**

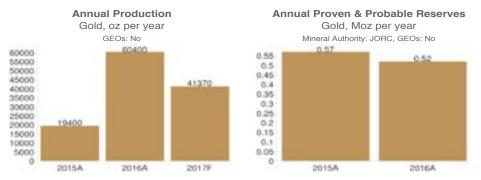
Australian Stock Exchange: RED

Last Updated: September 8, 2017 - View this profile in more detail online

Status:	Producer
Primary Mineral:	Gold
Secondary Mineral:	Silver
Primary Country of Operation:	Australia
Other Countries of Operation:	Philippines

#### **Value Drivers**

- · Purchasing the Darlot mine and plant from Gold Fields and the King of the Hills Mine from Saracen.
- · Consolidating the small deposits in the region around Darlot
- · Siana operations in the Philippines on care & maintenance awaiting favourable Government regulation



All data is attributable unless otherwise stated in footnotes. Mineral resources are exclusive of reserves unless otherwise stated in

#### **Top Shareholders**

- · Franklin Resources Inc
- Ruffer LLP
- · Matchpoint Hong Kong

#### Management

Chairman: Kevin Dundo **Managing Director:** Mark Williams CFO: John Tasovac

# **Capital Structure**

Common Shares Outstanding:	761,851,008
Float (%):	100.00
Fully Diluted Shares:	761,851,008

Stock as of Sep 11, 2017 9:29 AM MST

Local: AUD

#### **Cautionary Information**

© Copyright 2017, Denver Gold Group & Red 5 Limited Although every care has been taken to ensure that this data is accurate, Denver Gold Group cannot accept responsibility for sourcing variances, mistakes, errors or omissions or for any action taken in reliance thereon. Use of this data is governed by Denver Gold Group's Terms of Use.

Cautionary Statement Regarding Forward Looking Statements, Including Outlook

View online

Regis Resources Limited (ASX: RRL) is a publicly listed Perth based gold production and exploration company with a proven management team that has a successful track record of developing mid-sized gold operations within Australia and Africa.

The Company is a purely Australian gold miner with operations at the Duketon Gold Project in the North Eastern Goldfields of Western Australia and the McPhillamys Gold Project in the Central Western region of New South Wales.

The Duketon Gold Project comprises three operating processing centers with forecast production for the 2018 financial year of between 335,000 and 365,000 ounces of gold.

In 2017 the Company produced 324 353 ounces of gold at an all in sustaining cost of A\$944 per ounce.

An aggressive exploration programme at Duketon in FY2017 culminated in the release of a maiden Reserve at the Toohevs Well gold deposit of 7.1Mt at 1.61g/t for 366,000 ounces which more than replaced mining depletion for the vear.

In Nov. 2012 the Company acquired the Mcphillamys project from Newmont Exploration and Alkane Resources Ltd. The project has a resource of 2.2 million oz and is a medium- to longterm development opportunity beyond the current projects at Duketon in Western Australia.

The Company is progressing a definitive feasibility study in to the development of a 7Mtpa operation at McPhillamys.

#### IR Contact

Kim Massey +61 (8) 9442-2200 kmassev@regisresources.com www.regisresources.com.au

#### Address

Level 1, 1 Alvan Street Perth, WA 6008 Australia

#### **Cautionary Information**

© Copyright 2017, Denver Gold Group & Regis Resources Ltd. Although every care has been taken to ensure that this data is accurate, Denver Gold Group cannot accept responsibility for sourcing variances. stakes, errors or omissions or for any action

taken in reliance thereon. Use of this data is governed by Denver Gold Group's Terms of Use.

# **Regis Resources Ltd.**

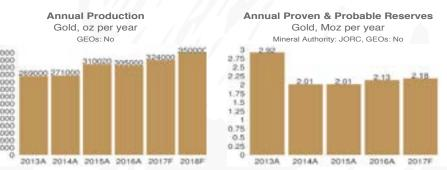
Australian Stock Exchange: RRL

Last Updated: September 3, 2017 - View this profile in more detail online



#### **Value Drivers**

- · Achieved upper end of production guidance in the 2017 financial year with 324,353 ounces of gold produced
- Successful exploration programmes in FY17 delivered a maiden reserve at the Tooheys Well project which more than replaces mining depletion for the year.
- · Advanced the development of the McPhillamys Gold Project by progressing two long-term water supply options for the project.



All data is attributable unless otherwise stated in footnotes. Mineral resources are exclusive of reserves unless otherwise stated in

#### Top Shareholders

· Van Eck Associates Corporation

Vinva Investment Management Limited

Norges Bank Investment Management

#### Management

Mark Clark Chairman: CEO: Mark Clark Kim Massev CFO: COO: Paul Thomas

#### Capital Structure



#### Stock as of Sep 11, 2017 9:29 AM MST | Exchange: Australian Stock Exchange Last Trade: Sep 5, Local: USD Ch. Since Last CAD 2017 3:20 PM MST **Last Price** 3.40 0.00. 0.00% 4.13 52-Wk High 3.40 3.40 4.13 52-Wk Low 1.67 1.67 2.03 Market Cap 1.71 B 1.71 B 2.07 B









# Resolute

Global producer, explorer, developer and innovator 28 years' continuous gold production

- 8Moz gold to date from 9 mines across Australia & Africa
- Annual production 330kozpa
- Long life, low cost gold mines
- FY18 guidance: 300,000oz gold production; AISC of US\$960/oz
   Operates Syama Gold Mine in Mali and Bayonswood Gold Mine in
- and Ravenswood Gold Mine in Australia
- Growth initiatives underpinned by solid free cash flow from current operations plus strong balance sheet

Syama: Resolute's flagship gold mine in Mali is a robust long life asset comprising parallel sulphide and oxide processing plants. The move to underground mining will extend the mine life beyond 2028.

Ravenswood: open pit mining recommenced at Nolans East; key first step in long-life, large scale open pit operation extending operations for a further 13 years to at least 2029. Ravenswood underground expertise transferred to Syama.

Bibiani Gold Project in Ghana: Feasibility Study contemplates production of ~1.2Mtpa from long-hole open stope underground mining.

Resolute is exploring over 6,600km2 of world class tenure in West Africa and Australia with active programs in Mali, Ghana, Cote d'Ivoire and Queensland, Australia. The Company is focused on growth through exploration and development and is active in reviewing new opportunities to build shareholder value.

Resolute's purpose: Mine gold. Create value.

#### **IR Contact**

Scott Williamson, Manager - Investor Relations +618 9261 6100 swilliamson@rml.com.au www.rml.com.au

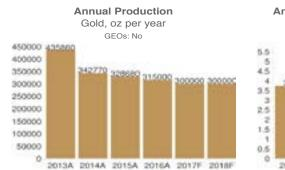
# Resolute Mining Limited Australian Stock Exchange: RSG

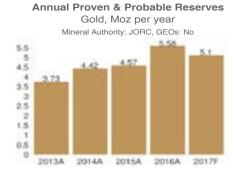
Last Updated: August 28, 2017 - View this profile in more detail online

Status:	Producer
Primary Mineral:	Gold
Primary Country of Operation:	Mali
Other Countries of Operation:	Australia, Côte d'Ivoire, Ghana

#### **Value Drivers**

- Successful explorer, developer and operator of gold mines in Australia and Africa.
- FY18 guidance of 300,000oz of gold production at AISC of US\$960/oz.
- 12.1Moz of Mineral Resources including 5.1Moz of Mineral Reserves.





All data is attributable unless otherwise stated in footnotes. Mineral resources are exclusive of reserves unless otherwise stated in footnotes.

#### Top Shareholders

- ICM Limited
- Van Eck
- Dimensional Fund Advisors

#### Management

Chairman: Marthinus (Martin) Botha
Managing Director: John Welborn
CFO: Lee-Anne de Bruin
Peter Beilby

#### **Capital Structure**

Common Shares Outstanding:	736,982,768
Float (%):	100.00
Fully Diluted Shares:	736,982,768

### Stock as of Sep 11, 2017 9:29 AM MST | Exchange: Australian Stock Exchange

Last Trade: Sep 11, 2017 7:35 AM MST	Local: USD	Ch. Since Last	CAD
Last Price	1.02	-0.07, -6.422%	1.24
52-Wk High	1.63	1.70	1.98
52-Wk Low	0.68	0.75	0.83
Market Cap	756.31 M	756.31 M	918.38 M

#### Address

Level 2, Australia Place, 15 - 17 William Street Perth, WA 6000 Australia

#### **Cautionary Information**

© Copyright 2017, Denver Gold Group & Resolute Mining Limited Although every care has been taken to ensure that this data is accurate, Denver Gold Group cannot accept responsibility for sourcing variances,



Richmont Mines currently produces gold from the Island Gold Mine in Ontario, and the Beaufor Mine in Quebec. In the first half of 2017, the cornerstone Island Gold Mine achieved strong operational and cost performance driving robust cash flow streams even during a period of accelerated investment in strategic expansion and exploration programs. The results of the Island Gold Mine Expansion Case Preliminary Economic Assessment ("PEA") were released during the second quarter, supporting strong production growth at low industry cash costs and a robust cash flow stream over an initial eight-year period. In the second half of 2017, Richmont will continue to focus on further unlocking the potential of the Island Gold Mine as the operation establishes itself as one of the lowest cost producers in the Americas.

With more than 35 years of experience in gold production, exploration and development, and prudent financial management, the Corporation is well-positioned to cost-effectively build its Canadian reserve base and to successfully enter its next phase of growth.

Richmont is listed on the TSX and NYSE exchanges and has a solid balance sheet with minimal long-term debt.

#### IR Contact

Anne Day +1 (416) 368-0291 aday@richmont-mines.com www.richmont-mines.com

#### Address

181 Bay Street, Brookfield Place, Suite 810 Toronto, ON M5J 2T3 Canada

#### Cautionary Information

© Copyright 2017, Denver Gold Group & Richmont Mines Inc.

Although every care has been taken to ensure that this data is accurate, Denver Gold Group cannot accept responsibility for sourcing variances, mistakes, errors or omissions or for any action taken in reliance thereon. Use of this data is governed by Denver Gold Group's Terms of Use.

Cautionary Statement Regarding
Forward Looking Statements, Including
Outlook
View online

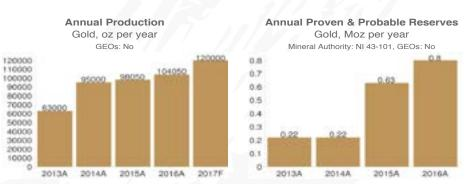
# Richmont Mines Inc. Toronto Stock Exchange: RIC

Last Updated: August 18, 2017 - View this profile in more detail online

Status:	Producer
Primary Mineral:	Gold
Primary Country of Operation:	Canada

#### **Value Drivers**

- · Quality asset base in Canada with growing production profile and declining cost structure
- Solid cash position of C\$96M (as of June 30/17) and low share count of 64 million shares
- Cornerstone Island Gold Mine on-track to beat annual production and cost guidance



All data is attributable unless otherwise stated in footnotes. Mineral resources are exclusive of reserves unless otherwise stated in footnotes.

#### **Top Shareholders**

- · Van Eck Associates Corporation
- Renaissance Technologies LLC
- Renaissance Technologies LLC
   RBC Global Asset Management

#### Management

Chairman: CEO: CFO:

n: Rene Marion Renaud Adams Robert J. Chausse

#### **Capital Structure**

Common Shares Outstanding:	63,760,524
Float (%):	95.00
Restricted Stock Units:	394,923
Options Outstanding:	2,143,193
Fully Diluted Shares:	66,298,640

#### Stock as of Sep 11, 2017 9:29 AM MST | Exchange: Toronto Stock Exchange

Last Trade: Sep 11, 2017 9:14 AM MST	Local: CAD	Ch. Since Last	USD
Last Price	12.08	0.46, 3.9587%	9.95
52-Wk High	15.01	14.55	12.36
52-Wk Low	7.36	6.90	6.06
Market Cap	770.23 M	770.23 M	634.30 M









RNC is a multi-asset mineral resource company with a portfolio of gold and base metal production and exploration properties. RNC's principal assets are the producing Beta Hunt gold and nickel mine in Western Australia, a 50% interest in a nickel joint venture with Waterton that holds the Dumont Nickel Project in the Abitibi region of Quebec, and a 30% stake in the producing Reed Mine in the Flin Flon-Snow Lake region of Manitoba, Canada. RNC also owns a majority interest in the West Raglan and Qigavik projects in Northern Quebec. RNC has a strong management team and Board with over 100 years of mining experience at Inco and Falconbridge. RNC's common shares trade on the TSX under the symbol RNX. RNC shares also trade on the OTCQX market under the symbol RNKLF.

#### **IR Contact**

Rob Buchanan + 1 (416) 309-0600

rbuchanan@rncminerals.com www.rncminerals.com

#### **Address**

90

357 Bay Street, Suite 800 Toronto, ON M5H 2T7 Canada

#### **Cautionary Information**

© Copyright 2017, Denver Gold Group & RNC Minerals

Although every care has been taken to ensure that this data is accurate. Denver Gold Group cannot accept responsibility for sourcing variances, mistakes, errors or omissions or for any action taken in reliance thereon. Use of this data is governed by Denver Gold Group's Terms of Use

#### **RNC Minerals**

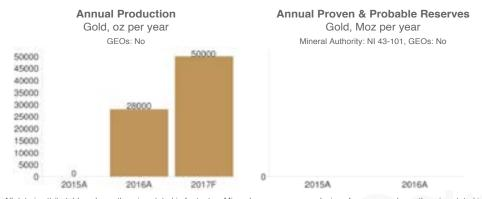
Toronto Stock Exchange: RNX

Last Updated: September 6, 2017 - View this profile in more detail online

Status:	Producer
Primary Mineral:	Gold
Secondary Mineral:	Nickel
Primary Country of Operation:	Australia
Other Countries of Operation:	Canada

#### **Value Drivers**

- · Transition from an explorer and developer to a self-sustaining, cash flow generating multi-asset and multi-metal (Au-Ni-Cu) producer is well under way
- Beta Hunt Mine ramping up gold production to an expected 50,000 60,000 ounces in 2017
- · Massive exploration potential



All data is attributable unless otherwise stated in footnotes. Mineral resources are exclusive of reserves unless otherwise stated in

#### **Top Shareholders**

- · Eric Sprott
- · Westgold Resources
- RBC Global Asset Management

#### Management

Chairman: Scott Hand CEO: Mark Selby CFO: Tim Hollaar COO: Johnna Muinonen

#### **Capital Structure**

Common Shares Outstanding:	307,325,982
Float (%):	100.00
Warrants Outstanding:	22,400,000
Restricted Stock Units:	5,000,000
Convertible Debentures:	39,200,000
Options Outstanding:	27,800,000
Fully Diluted Shares:	401,725,982

#### Stock as of Son 11 2017 9-29 AM MST | Evchange: Toronto Stock Evchange

Stock as of Jep 11, 2017 7.27 A	m moi   Lacilolige. Toto	IIIO JIUCK EXCIIOIIYE	
Last Trade: Sep 11, 2017 9:12 AM MST	Local: CAD	Ch. Since Last	USD
Last Price	0.21	0.005, 2.439%	0.17
52-Wk High	0.45	0.44	0.37
52-Wk Low	0.17	0.17	0.14
Market Cap	64.53 M	64.53 M	53.14 M



Roxgold is a gold mining company with its key asset, the high grade Yaramoko Gold Mine, located in the Houndé greenstone region of Burkina Faso, West Africa. Roxgold trades on the TSX under the symbol ROXG and as part of the Nasdag International Designation program with the symbol OTC: ROGFF.

#### **IR Contact**

Kelley Stamm +1 (416) 203-6401 kstamm@roxgold.com www.roxgold.com

# Address

360 Bay Street, Suite 500 Toronto, ON M5H 2V6 Canada

# **Cautionary Information**

© Copyright 2017, Denver Gold Group & Roxgold Inc.

Although every care has been taken to ensure that this data is accurate, Denver Gold Group cannot accept responsibility for sourcing variances, mistakes, errors or omissions or for any action taken in reliance thereon. Use of this data is governed by Denver Gold Group's Terms of Use.

# **Cautionary Statement Regarding** Forward Looking Statements, Including Outlook

View online

# Roxgold Inc.

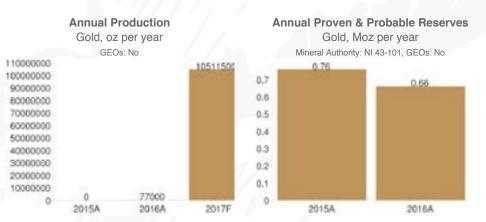
Toronto Stock Exchange: ROXG

Last Updated: September 7, 2017 - View this profile in more detail online

Status:	Producer
Primary Mineral:	Gold
Primary Country of Operation:	Burkina Faso
Other Countries of Operation:	Burkina Faso

#### Value Drivers

- High-grade asset: measured and indicated resource grading 17.13 g/t Au. 2017 full year cash operating guidance range of US\$445 to \$490 per oz.
- Feasibility Study for expansion project expected to be released in Q4-2017 targeting +30% production growth.
- · Active regional exploration program on-going



All data is attributable unless otherwise stated in footnotes. Mineral resources are exclusive of reserves unless otherwise stated in footnotes

### Top Shareholders

- · Appian Natural Resources Fund
- 1832 Asset Management
- M&G

#### Management

Chairman: President & CEO: CFO:

John Dorward Natacha Garoute COO: Paul Criddle

Oliver Lennox-King

#### **Capital Structure**

Common Shares Outstanding:	371,437,429
Float (%):	77.10
Fully Diluted Shares:	371,437,429

# Stock as of Sep 11, 2017 9:29 AM MST | Exchange: Toronto Stock Exchange

		, , , , , , , , , , , , , , , , , , , ,	
Last Trade: Sep 11, 2017 9:06 AM MST	Local: CAD	Ch. Since Last	USD
Last Price	1.24	-0.05, -3.876%	1.02
52-Wk High	1.47	1.52	1.21
52-Wk Low	1.04	1.09	0.86
Market Cap	460.58 M	460.58 M	379.30 M









Royal Gold Corporate Profile

Royal Gold, Inc. acquires and manages precious metals stream and royalty interests, with a primary focus on gold. The Company's portfolio provides investors with a unique opportunity to capture value in the precious metals sector without incurring many of the costs and risks associated with mine operations.

To acquire a royalty, Royal Gold buys a percentage of the metal produced from a mineral property in exchange for an initial payment. Existing royalties are acquired outright from either a mineral resource company or a private party; new royalties are generally created by providing capital to an operator or explorer in exchange for a royalty. Precious metal streams are purchase agreements with mine operators that provide, in exchange for an upfront deposit payment, the right to purchase all or a portion of one or more metals produced from a mine, at a price determined for the life of the transaction by the purchase agreement. Except for one joint venture property where we conduct exploration, we do not conduct work on the properties in which we hold stream and royalty interests, and we are not responsible for contributing to exploration, operating, environmental or capital costs on those properties. Royal Gold owns a large portfolio of producing, development, evaluation and exploration stage streams and royalties located in some of the world's most prolific gold regions. Approximately 89% of our revenue in fiscal 2017 and 95% of our reserves (as of December 31, 2016) were derived from North America, the Dominican Republic and Chile. With this high quality portfolio, Royal Gold maintains upside potential through exploration successes by the operators and generally benefits when new reserves are discovered and produced. This successful business model generates strong cash flow and high margins with a lower cost structure, providing shareholders with a premium precious metals

Royal Gold is based in Denver, Colorado, and is traded on the NASDAQ Global Select Market, under the symbol "RGLD."

#### IR Contact

92

Karli Anderson +1 (303) 573-1660

#### Royal Gold Inc. NASDAQ: RGLD

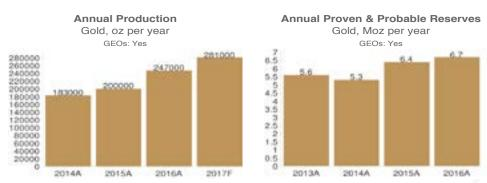
Last Updated: September 6, 2017 - View this profile in more detail online

Information is qualified - read footnotes

Royalty / Streaming
Gold
Silver
Canada
Chile, Dominican Republic, Mexico, United States

#### Value Drivers

- · World class portfolio.
- · Longevity of core assets.
- · Built-in growth.



All data is attributable unless otherwise stated in footnotes. Mineral resources are exclusive of reserves unless otherwise stated in

#### Top Shareholders

- The Vanguard Group, Inc.
- BlackRock Fund Advisors
- · Capital World Investors (US)

#### Management

Chairman: William Hayes President & CEO: Tony Jensen

CFO:

Stefan Wenger, CFO and Treasurer

### **Capital Structure**

Common Shares Outstanding:	65,179,527
Float (%):	99.24
Restricted Stock Units:	2,165
Options Outstanding:	107,825
Fully Diluted Shares:	65,289,517

#### Stock as of Sep 11, 2017 9:29 AM MST | Exchange: NASDAQ

Last Trade: Sep 11, 2017 9:14 AM MST	Local: USD	Ch. Since Last	CAD
Last Price	92.42	-0.43, -0.4631%	112.23
52-Wk High	94.39	94.82	114.62
52-Wk Low	60.21	60.64	73.11
Market Cap	6.04 B	6.04 B	7.33 B

Common Shares Outstanding as of June 30, 2017.

Float as of June 30, 2017.

Convertible Debentures as of June 30, 2017 (shown in dollars: \$370,000,000). Fully Diluted Shares 65,277,953 as of June 30, 2017.

kanderson@royalgold.com www.royalgold.com

#### Address

1660 Wynkoop, #1000 Denver, CO 80202 United States

#### **Cautionary Information**

© Copyright 2017, Denver Gold Group & Royal Gold Inc.

Although every care has been taken to ensure that this data is accurate, Denver Gold Group cannot accept responsibility for sourcing variances, mistakes, errors or omissions or for any action taken in reliance thereon. Use of this data is governed by Denver Gold Group's Terms of Use







# SANDSTORM

6 0 L D

Sandstorm Gold Ltd. provides financing to gold mining companies through gold stream and royalty agreements. Stream and royalty finance involves Sandstorm making an upfront payment to a mining partner that is in need of capital to build their mine, refinance their obligations, complete an acquisition or for various other reasons. In exchange for that upfront payment, Sandstorm receives the right to purchase a percentage of the gold produced from the mine (in the case of a stream) or a portion of the revenue generated from the mine (in the case of a royalty). Since 2009, Sandstorm has compiled a portfolio of 160 streams and royalties, of which 20 of the underlying assets are currently producing. Sandstorm plans to continue growing the company through accretive acquisitions of gold streams and royalties.

#### **IR Contact**

Denver Harris +1 (604) 628-1178 info@sandstormltd.com www.sandstormgold.com

#### Address

1400 - 400 Burrard Street Vancouver, BC V6C3A6 Canada

### **Cautionary Information**

© Copyright 2017, Denver Gold Group & Sandstorm Gold

Although every care has been taken to ensure that this data is accurate, Denver Gold Group cannot accept responsibility for sourcing variances, mistakes, errors or omissions or for any action taken in reliance thereon. Use of this data is governed by Denver Gold Group's Terms of Use.

Cautionary Statement Regarding Forward Looking Statements, Including Outlook

View online

# Sandstorm Gold

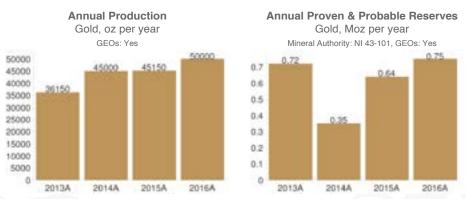
Toronto Stock Exchange : SSL

Last Updated: September 1, 2017 - View this profile in more detail online

Status:	Producer
Primary Mineral:	Gold
Secondary Mineral:	Silver
Primary Country of Operation:	Canada
Other Countries of Operation:	Brazil, Burkina Faso, Mexico, Mongolia, United States

#### Value Drivers

- Exploration upside with no exploration costs.
- · Gold price upside with fixed cash costs.
- · Diversification without ongoing management of mines.



All data is attributable unless otherwise stated in footnotes. Mineral resources are exclusive of reserves unless otherwise stated in footnotes.

#### Top Shareholders

- Van Eck Associates
- · GWL Investment Management
- Sentry Investments

#### Management

Chairman: David De Witt
CEO: Nolan Watson
CFO: Erfan Kazemi

#### **Capital Structure**

Common Shares Outstanding:	184,514,422
Float (%):	98.50
Warrants Outstanding:	28,046,400
Restricted Stock Units:	1,905,164
Options Outstanding:	6,211,847
Fully Diluted Shares:	220,677,833

#### Stock as of Sep 11, 2017 9:29 AM MST | Exchange: Toronto Stock Exchange

Stock as of Jep 11, Zu11 7.Z/F	im moi į tatilalige. Turuli	to Stock Exchange	
Last Trade: Sep 11, 2017 9:10 AM MST	Local: CAD	Ch. Since Last	USD
Last Price	5.83	-0.05, -0.8503%	4.80
52-Wk High	8.55	8.60	7.04
52-Wk Low	4.29	4.34	3.53
Market Cap	1.08 B	1.08 B	885.88 M



# Saracen

Saracen is Australia's newest 300,000oz per annum gold producer, with a declining cost profile to just U\$\$700/oz in FY20. The Company has two production centres north of Kalgoorlie in Western Australia, Carosue Dam and Thunderbox. Reserves increased by 40% over the last 12 months to 2.1 million ounces, implying a +7 year mine life. The FY17 Reserve 'discovery' cost was just over ~U\$\$25/oz. Resources total 9.0 million ounces. Saracen is well-positioned to deliver growth in cash flow, Reserves and value per share.

# **IR Contact**

Troy Irvin +61 (8) 6229-9100 tirvin@saracen.com.au www.saracen.com.au

### **Address**

Level 11, 40 The Esplanade Perth, WA 6000 Australia

#### **Cautionary Information**

© Copyright 2017, Denver Gold Group & Saracen Mineral Holdings Ltd.

Although every care has been taken to ensure that this data is accurate, Denver Gold Group cannot accept responsibility for sourcing variances, mistakes, errors or omissions or for any action taken in reliance thereon. Use of this data is governed by Denver Gold Group's Terms of Use.

Cautionary Statement Regarding
Forward Looking Statements, Including
Outlook
View online

# Saracen Mineral Holdings Ltd.

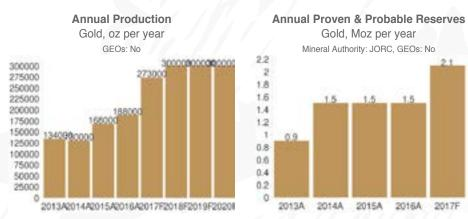
Australian Stock Exchange : SAR

Last Updated: September 7, 2017 - View this profile in more detail online

Status:	Producer
Primary Mineral:	Gold
Primary Country of Operation:	Australia

#### **Value Drivers**

- 300koz pa from two Western Australian production centres.
- Declining all-in sustaining cash costs.
- 2.1 million ounces in Reserves (+7 year mine life).



All data is attributable unless otherwise stated in footnotes. Mineral resources are exclusive of reserves unless otherwise stated in footnotes.

#### Top Shareholders

Van EckWroxbyNA

# Management

Chairman: Geoff Clifford
CEO: Raleigh Finlayson
CFO: Morgan Ball

#### **Capital Structure**

Common Shares Outstanding:	812,900,000
Float (%):	100.00
Fully Diluted Shares:	812,900,000

# Stock as of Sep 11, 2017 9:29 AM MST | Exchange: Australian Stock Exchange

Stock as of Jep 11, 2017 7.27	AM MOT   LACITOTIYE: A	ustraliali stock Excilaliye	
Last Trade: Sep 7, 2017 3:20 PM MST	Local: USD	Ch. Since Last	CAD
Last Price	1.11	0.00, 0.00%	1.35
52-Wk High	1.14	1.14	1.38
52-Wk Low	0.58	0.58	0.70
Market Cap	902.26 M	902.26 M	1.10 B







#### SEABRIDGE GOLD

Seabridge Gold's reserve and resource base of gold, copper and silver is one of the world's largest. Our principal projects are located in Canada. Our objective is to grow resource and reserve ownership per share. Our risk-reducing strategy: acquire North American deposits; expand them through exploration; move them to reserves through engineering; secure environmental approvals and sell or joint venture them to established producers for mine construction and operation. Current proven and probable reserves at our 100%-owned KSM project in northwestern British Columbia exceed 39 million ounces of gold and 10.2 billion pounds of copper (2.2 billion tonnes at 0.55 gpt gold and 0.21% copper). At our 100%-owned Courageous Lake project in Canada's Northwest Territories, proven and probable reserves total 6.5 million ounces (91 million tonnes at 2.2 gpt gold).

# **IR Contact**

Rudi P. Fronk +1 (416) 367-9292 rudi@seabridgegold.net www.seabridgegold.net

### Address

106 Front Street East, Suite 400 Toronto, ON M5A 1E1 Canada

# **Cautionary Information**

© Copyright 2017, Denver Gold Group & Seabridge Gold
Although every care has been taken to ensure that this data is accurate, Denver Gold Group cannot accept responsibility for sourcing variances, mistakes, errors or omissions or for any action taken in reliance thereon. Use of this data is governed by Denver Gold Group's Terms of Use.

Cautionary Statement Regarding Forward Looking Statements, Including Outlook

View online

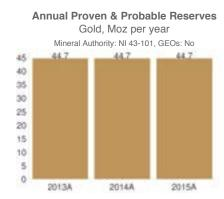
# **Seabridge Gold**New York Stock Exchange : SA

Last Updated: September 1, 2017 - View this profile in more detail online

Status:	Explorer
Primary Mineral:	Gold
Secondary Mineral:	Copper
Primary Country of Operation:	Canada
Other Countries of Operation:	United States

#### **Value Drivers**

- · Very high ratio of gold reserves vs shares outstanding.
- · Continuing rapid growth in reserves and resources.
- KSM reserve life in excess of 50 years, with tremendous capital efficiency.



All data is attributable unless otherwise stated in footnotes. Mineral resources are exclusive of reserves unless otherwise stated in footnotes.

# Top Shareholders

- FMCI Financial Corporation
- Officers and Directors
- Van Eck Associates

#### Management

Chairman:
Rudi P. Fronk, Chairman & CEO
President:
Jay S. Layman,
President & COO
Christopher J. Reynolds,
VP, Finance & CFO

Jay S. Layman

COO:

# **Capital Structure**

Common Shares Outstanding:	57,367,118
Float (%):	65.00
Options Outstanding:	3,621,259
Fully Diluted Shares:	60,988,377

#### Stock as of Sep 11, 2017 9:29 AM MST | Exchange: New York Stock Exchange

Stock as of Sep 11, 2017 9:29	AM MSI   EXCHANGE: NEW	YORK STOCK EXCHANGE	
Last Trade: Sep 11, 2017 9:13 AM MST	Local: USD	Ch. Since Last	CAD
Last Price	12.00	-0.45, -3.6145%	14.57
52-Wk High	12.85	13.30	15.60
52-Wk Low	7.40	7.85	8.99
Market Cap	688.41 M	688.41 M	835.93 M



Canadian-based SEMAFO owns and operates the Mana Mine in Burkina Faso, an open-pit mining operation that includes the high-grade Siou deposit. Construction of the high-grade Boungou Mine in eastern Burkina Faso is proceeding well with first gold pour scheduled in the third quarter of 2018.

In the first half of 2017, SEMAFO generated \$47 million from operating activities, ending the second quarter with \$283 million in cash and long-term debt of \$114 million. Following nine consecutive years of achieving production guidance, the Corporation is focused on achieving its revised 2017 production guidance of between 190.000-205.000 oz at a total cash cost of \$685-\$715/oz and at all-in sustaining cost of between \$920-\$960/oz. A \$23 million exploration program is ongoing in proximity of the Mana and Boungou Projects. Through the SEMAFO Foundation's unique community activities, the Corporation enjoys a strong social licence in Burkina Faso.

#### IR Contact

Robert LaVallière +1 (514) 744-4408 robert.lavalliere@semafo.com www.semafo.com

# Address

100 boulevard Alexis-Nihon, 7th floor Saint-Laurent, QC H4M 2P3 Canada

#### **Cautionary Information**

© Copyright 2017, Denver Gold Group & SEMAFO

Although every care has been taken to ensure that this data is accurate, Denver Gold Group cannot accept responsibility for sourcing variances, mistakes, errors or omissions or for any action taken in reliance thereon. Use of this data is governed by Denver Gold Group's Terms of Use.

#### **SEMAFO**

Toronto Stock Exchange : SMF

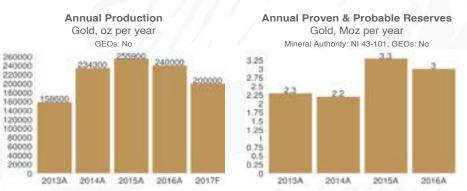
Last Updated: September 6, 2017 - View this profile in more detail online

Information is qualified - read footnotes

Status:	Producer
Primary Mineral:	Gold
Primary Country of Operation:	Burkina Faso
Other Countries of Operation:	Côte d'Ivoire

#### **Value Drivers**

- Produced 103,600 oz at AISC of \$976/oz in H1 2017.
- 2017 production guidance of 190,000-205,000 ounces at a total cash cost of between \$685-\$715/oz and AISC of between \$920-\$960/oz.
- · Construction of Boungou Mine on track for first gold pour in third quarter of 2018.



All data is attributable unless otherwise stated in footnotes. Mineral resources are exclusive of reserves unless otherwise stated in footnotes.

#### Top Shareholders

- · Van Eck Associates Corporation
- Prudential
- · Tocqueville Asset Management

#### Management

Chairman: Jean Lamarre
CEO: Benoit Desormeaux
CFO: Martin Milette
COO: N/A

#### Capital Structure

Common Shares Outstanding:	324,923,700
Float (%):	100.00
Options Outstanding:	2,398,000
Fully Diluted Shares:	327 321 700

#### Stock as of Sep 11, 2017 9:29 AM MST | Exchange: Toronto Stock Exchange

310 CR 03 01 3 CP 1 1/ 20 17 7 127 7 1111	mor   Extending er ro	Tonico Stock Exchange	
Last Trade: Sep 11, 2017 9:13 AM MST	Local: CAD	Ch. Since Last	USD
Last Price	3.42	0.035, 1.0355%	2.81
52-Wk High	6.21	6.18	5.11
52-Wk Low	2.68	2.65	2.21
Market Cap	1.11 B	1.11 B	913.79 M

#### Notes

Additional key personnel: Alain Mélanson, VP Human Resources









Sibanve-Stillwater is an independent. global precious metal mining group, producing a unique mix of metals that includes gold and the platinum group metals (PGMs).

Domiciled in South Africa, Sibanye-Stillwater owns and operates a portfolio of high-quality operations and projects, which are grouped by region the Southern Africa region and the United States region.

Globally, Sibanye-Stillwater is the third largest producer of palladium and platinum and features among the world's top ten gold companies.

#### IR Contact

James Wellsted +27 (11) 278-9600 ir@sibanyestillwater.com www.sibanyestillwater.com

#### Address

1 Hospital Street (Off Cedar Avenue), Libanon, Westonaria Westonaria, GP 1780 South Africa

#### **Cautionary Information**

© Copyright 2017, Denver Gold Group & Sibanye-Stillwater

Although every care has been taken to ensure that this data is accurate, Denver Gold Group cannot accept responsibility for sourcing variances. mistakes, errors or omissions or for any action taken in reliance thereon. Use of this data is rned by Denver Gold Group's Terms of Use.

**Cautionary Statement Regarding** Forward Looking Statements, Including Outlook

View online

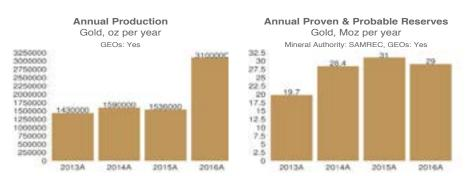
#### Sibanye-Stillwater Johannesburg Stock Exchange : SGL

Last Updated: September 4, 2017 - View this profile in more detail online

Status:	Producer
Primary Mineral:	Gold
Secondary Mineral:	Palladium
Primary Country of Operation:	South Africa
Other Countries of Operation:	United States

#### Value Drivers

- · A unique, global precious metal company
- · Lowest underground gold cost producer in South Africa
- · Superior value creation for all stakeholders through mining our multi-commodity resources in a safe and healthy environment



All data is attributable unless otherwise stated in footnotes. Mineral resources are exclusive of reserves unless otherwise stated in

#### Top Shareholders

- · Gold One (CN)
- · Public Investment Corporation (PIC)
- · Van Eck Associates Corporation

#### Management Chairman:

Sello Moloko

CEO: Neal Froneman CFO: Charl Keyter

#### **Capital Structure**

Common Shares Outstanding:	2,125,844,078
Float (%):	80.00
Fully Diluted Shares:	2,125,844,078

#### Stock as of Apr 6, 2016 8:41 PM MST | Exchange: Johannesburg Stock Exchange

Local: USD	Ch. Since Last	CAD
14.53	-0.07, -0.4795%	17.64
16.00	16.07	19.43
4.07	4.14	4.94
3.33 B	3.33 B	4.04 B
	14.53 16.00 4.07	14.53 -0.07, -0.4795% 16.00 16.07 4.07 4.14



Sierra Metals Inc. is a Canadian-based polymetallic mining company with production from its Yauricocha Mine in Peru, and its Bolivar and Cusi Mines in Mexico. The Company recently completed a very successful operational improvement program at its Yauricocha Mine and is now focused on completing a similar program at each of its Mexican operations in order to increase production volume, recoveries and modernize operations. Sierra continues to grow its mineral resources with several exciting brownfield opportunities such as the Esperanza Zone at the Yauricocha Mine, which went from first discovery to mining in less than one year. The Company has several other brownfield exploration opportunities at all three mines in Peru and Mexico that are within, or very close to, the existing mines. Sierra is aggressively exploring these opportunities and hopes to daylight them in the short-term with updated Resource and Technical Reports in Q4-2017. The Company has large land packages at all three mines with several regional, highly prospective targets providing longerterm exploration upside and mineral resource growth potential.

# IR Contact

Mike McAllister +1 (416) 366-7777 mmcallister@sierrametals.com www.sierrametals.com

# Address

79 Wellington Street West, Suite 2100 Toronto, ON M5K 1H1 Canada

### **Cautionary Information**

© Copyright 2017, Denver Gold Group & Sierra Metals Inc. Although every care has been taken to ensure that

this data is accurate, Denver Gold Group cannot accept responsibility for sourcing variances, mistakes, errors or omissions or for any action taken in reliance thereon. Use of this data is governed by Denver Gold Group's Terms of Use.

**Cautionary Statement Regarding** Forward Looking Statements, Including Outlook

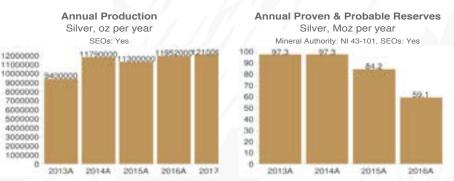
# Sierra Metals Inc. Toronto Stock Exchange: SMT

Last Updated: September 1, 2017 - View this profile in more detail online

Status:	Producer
Primary Mineral:	Silver
Secondary Mineral:	Zinc
Primary Country of Operation:	Peru
Other Countries of Operation:	Mexico

#### **Value Drivers**

- · Strong Resources Growth Potential.
- · Solid Financial Position.
- · Polymetallic Production of 5 Metals.



All data is attributable unless otherwise stated in footnotes. Mineral resources are exclusive of reserves unless otherwise stated in

#### **Top Shareholders**

- · Arias Resources Capital Fund
- Blackrock Group
- · Ingalls & Snyder

#### Management

Chairman: President & CEO: CFO: COO.

J. Alberto Arias Igor Gonzales Ed Guimaraes Gordon Babcock

#### **Capital Structure**

Common Shares Outstanding:	162,679,430
Float (%):	20.00
Restricted Stock Units:	1,536,116
Fully Diluted Shares:	164,215,546

# Stock as of Sep 11, 2017 9:29 AM MST | Exchange: Toronto Stock Exchange

Last Trade: Sep 8, 2017 1:38 PM MST	Local: CAD	Ch. Since Last	USD
Last Price	3.53	0.00, 0.00%	2.91
52-Wk High	3.75	3.75	3.09
52-Wk Low	1.70	1.70	1.40
Market Cap	574.26 M	574.26 M	473.15 M

View online









Silvercorp is a low-cost, high margin silver-producing Canadian mining company with multiple mines in China. The Company has a strong balance sheet and pay a semi annual dividend. The Company's vision is to deliver shareholder value by focusing on the acquisition of under-developed projects with resource potential and the ability to grow organically.

# **IR Contact**

Gordon Neal

+1 (604) 669-9397 investor@silvercorp.ca www.silvercorp.ca

#### Address

Suite 1378-200 Granville Street Vancouver, BC V6C 1S4 Canada

#### **Cautionary Information**

© Copyright 2017, Denver Gold Group & Silvercorp Metals Inc.
Although every care has been taken to ensure that this data is accurate, Denver Gold Group cannot accept responsibility for sourcing variances, mistakes, errors or omissions or for any action taken in reliance thereon. Use of this data is governed by Denver Gold Group's Terms of Use.

#### Cautionary Statement Regarding Forward Looking Statements, Including Outlook

View online

#### **Silvercorp Metals Inc.** Toronto Stock Exchange : SVM

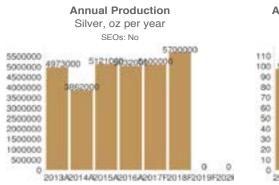
Last Updated: September 6, 2017 - View this profile in more detail online

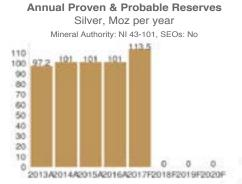
#### Information is qualified - read footnotes

Status:	Producer
Primary Mineral:	Silver
Secondary Mineral:	Galena (Lead)
Primary Country of Operation:	China

#### **Value Drivers**

- Strong balance sheet with no long-term debt
- · Operations based in China, a low-cost, mining-friendly jurisdiction
- Current dividend of CAD\$0.02 per annum (\$0.005/guarter)





All data is attributable unless otherwise stated in footnotes. Mineral resources are exclusive of reserves unless otherwise stated in footnotes.

#### Top Shareholders

- · Van Eck Associates Corporation
- Renaissance Technologies LLC
- Rui Feng

#### Management

Chairman:	Rui Feng
CEO:	Rui Feng
CFO:	Derek Liu
COO:	Luke Liu

#### **Capital Structure**

Common Shares Outstanding:	170,883,808
Float (%):	87.00
Warrants Outstanding:	50,000
Options Outstanding:	5,067,907
Fully Diluted Shares:	176,001,715

#### Stock as of Sep 11, 2017 9:29 AM MST | Exchange: Toronto Stock Exchange

Last Trade: Sep 11, 2017 9:13 AM MST	Local: CAD	Ch. Since Last	USD
Last Price	3.87	-0.10, -2.5189%	3.19
52-Wk High	5.90	6.00	4.86
52-Wk Low	2.82	2.92	2.32
Market Cap	650.10 M	650.10 M	535.63 M

#### **Notes**

- (1) Production, Resources and Reserves are consolidated, not attributable.
- (2) Silvercorp's Fiscal Year-End is March 31.
- (3) Silvercorp's Mineral Resources are prepared inclusive of Mineral Reserves. The figure presented here for Mineral Resources, exclusive of Mineral Reserves, is approximate within +/- 5%.

SSR

SSR Mining is a Vancouver-based mining company focused on the operation, development, exploration and acquisition of precious metal projects.

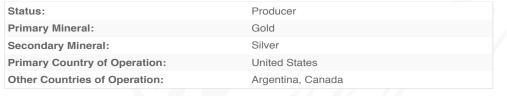
SSR Mining is a Vancouver-based precious metals producer with three operations, including the Marigold gold mine in Nevada, U.S., the Seabee Gold Operation in Saskatchewan, Canada and the 75% owned and operated Puna Operations joint venture in Jujuy Province, Argentina. The Marigold mine has been in continuous operation since 1988. It achieved production of 205,116 ounces of gold in 2016 and is expected to produce between 205.000 and 215,000 ounces of gold in 2017. The Seabee Gold Operation, in continuous production since 1991, produced a record 77,640 ounces of gold in 2016. The mine is expected to produce between 75,000 and 85,000 ounces of gold in 2017. Puna Operations consists of the Pirquitas operation and the Chinchillas development project. The Pirquitas mine produced a record 10.4 million ounces of silver in 2016. During 2017, Pirquitas is scheduled to process stockpiles and is expected to produce between 5.0 and 6.0 million ounces of silver for the year. SSR Mining is equipped with an

experienced management team of mine-builders and operators with proven capabilities. The Company has an enviable balance sheet with \$354 million in cash and cash equivalents and \$175 million in marketable securities as at June 30, 2017. Additionally, SSR Mining has two feasibility stage projects and a portfolio of exploration properties throughout North and South America. The SSR Mining team is committed to delivering safe production through relentless emphasis on Operational Excellence. The Company is also focused on growing production and Mineral Reserves through the exploration and acquisition of assets for accretive growth, while maintaining financial

# **SSR Mining Inc.** NASDAO : SSRM

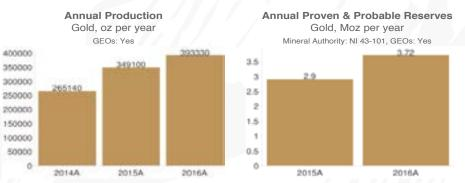
Last Updated: September 7, 2017 - View this profile in more detail online

Information is qualified - read footnotes



#### Value Drivers

- Three precious metals mines located in the Americas.
- Producing 365,000 oz Au Eq at \$705/oz cash costs.
- Strong balance sheet with \$354M in cash and \$175M in marketable securities.



All data is attributable unless otherwise stated in footnotes. Mineral resources are exclusive of reserves unless otherwise stated in footnotes.

#### Top Shareholders

- Van Eck Associates Corporation
- Renaissance Technologies
- Investec Asset Management

#### Management

Chairman:Michael A. E. AnglinCEO:Paul BensonCFO:Gregory MartinCOO:Alan Pangbourne

#### Capital Structure

Common Shares Outstanding:	119,400,000
Float (%):	100.00
Fully Diluted Shares:	119,400,000

#### Stock as of Sep 11, 2017 9:29 AM MST | Exchange: NASDAQ

Stock ds of sep 11/2017 Fizz 781	i mist   Exchange into	2114	
Last Trade: Sep 11, 2017 9:14 AM MST	Local: USD	Ch. Since Last	CAD
Last Price	10.59	-0.18, -1.6713%	12.85
52-Wk High	10.89	11.07	13.22
52-Wk Low	8.89	9.07	10.79
Market Cap	1.27 B	1.27 B	1.54 B

#### otes

Mineral Resources include the Measured and Indicated categories and are inclusive of Mineral Reserves, as reported in SSR Mining's news release dated February 23, 2017. Gold equivalent production, Mineral Reserves and Mineral Resources are based on gold-to-silver ratio calculated with our 2016 realized gold and silver prices, as reflected in our Management's Discussion and Analysis for the year ended December 31, 2016. Gold equivalent production and cash costs for 2017 are calculated based on the mid-point of announced 2017 guidance for our three operations, with silver converted to gold equivalent at a 71:1 ratio. Cash costs is a non-GAAP financial measure reported per payable ounce of metal sold. See "Cautionary Notes" and "Cautionary Note Regarding Non-GAAP Measures' in SSR Mining's corporate presentation.

For detailed information and footnotes related to SSR Mining's Mineral Reserve and Resources refer to the Company's Web site www.ssrmining.com.





strength.

#### IR Contact

Stacey Pavlova +1 (604) 689-3846 invest@ssrmining.com www.ssrmining.com

#### **Address**

Suite 800. Four Bentall Centre, 1055 Dunsmuir Street, PO Box 49088 Vancouver, BC V7X 1G4 Canada

#### Cautionary Information

© Copyright 2017, Denver Gold Group & SSR Mining Inc. Although every care has been taken to ensure that this data is accurate, Denver Gold Group cannot accept responsibility for sourcing variances, mistakes, errors or omissions or for any action taken in reliance thereon. Use of this data is governed by Denver Gold Group's Terms of Use.



St Barbara Limited (ASX: SBM) was established in 1969, and is an ASX 200 Asia-Pacific gold producer and explorer with a production profile in excess of 350,000 ounces of gold per annum.

St Barbara's assets include the high performing Gwalia mine at Leonora in Western Australia, with an Ore Reserve grade of 7.8 g/t Au and a mine plan to FY 2024. For the year ended June 2017, the Gwalia mine produced 265,057 ounces of gold at an All-In Sustaining cost of A\$785 per ounce (US\$620 per ounce).

At June 2017 St Barbara had Ore Reserves of 4.3 million ounces of contained gold and an extensive landholding comprising over 2,200 km2 of granted tenements plus tenement applications in Australia and Papua New Guinea

#### **IR Contact**

Belinda O'Brien +61 3 8660-1900 belinda.obrien@stbarbara.com.au www.stbarbara.com.au

#### Address

432 St Kilda Road, Level 10 Melbourne, VIC 3004 Australia

#### **Cautionary Information**

© Copyright 2017, Denver Gold Group & St Barbara Ltd.

Although every care has been taken to ensure that this data is accurate, Denver Gold Group cannot accept responsibility for sourcing variances. mistakes, errors or omissions or for any action taken in reliance thereon. Use of this data is governed by Denver Gold Group's Terms of Use.

**Cautionary Statement Regarding** Forward Looking Statements, Including **Outlook** 

View online

# St Barbara Ltd.

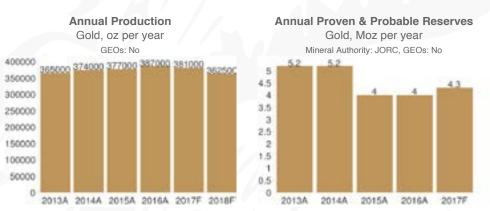
Australian Stock Exchange: SBM

Last Updated: September 5, 2017 - View this profile in more detail online

Status:	Producer
Primary Mineral:	Gold
Primary Country of Operation:	Australia
Other Countries of Operation:	Papua New Guinea

#### **Value Drivers**

- · St Barbara's FY17 gold production of 381,000 ounces exceeded guidance at an All-In Sustaining Cost (AISC) of A\$907 per ounce (US\$717 per ounce).
- The AISC for the main Gwalia mine was A\$785/oz (US\$620/oz) in FY17. FY18 forecast gold production for the Gwalia mine is 245 to 260 koz at an AISC of A\$840 to A\$890/oz (US\$665-700/oz).
- St Barbara had Ore Reserves of 4.3 million ounces of contained gold at 30 June 2017, with the main Gwalia mine open at depth.



All data is attributable unless otherwise stated in footnotes. Mineral resources are exclusive of reserves unless otherwise stated in

#### **Top Shareholders**

- Van Eck Associates Corporation
- · M&G Investment Management Ltd
- · Vinva Investment Management

# Management

Tim Netscher Chairman: Bob Vassie

CEO: Garth Campbell-Cowan CFO:

#### **Capital Structure**

Common Shares Outstanding:	497,331,095
Float (%):	100.00
Options Outstanding:	5,051,333
Fully Diluted Shares:	502,382,428

# Stock as of Son 11, 2017, 9-29 AM MST | Eychange: Australian Stock Eychange

Stock as of Sep 11, 2017 3:23 Am mst   Exchange: Australian Stock Exchange			
Last Trade: Sep 5, 2017 3:20 PM MST	Local: USD	Ch. Since Last	CAD
Last Price	2.20	0.00, 0.00%	2.67
52-Wk High	2.39	2.39	2.90
52-Wk Low	1.33	1.33	1.61
Market Cap	1.13 B	1.13 B	1.37 B



# DENVER GOLD GROUP presents The 28th GOLD FORUM





Stornoway is a leading Canadian diamond exploration and development company listed on the Toronto Stock Exchange under the symbol SWY. Our flagship asset is the 100%-owned Renard Diamond Mine, Québec's first producing diamond mine. Stornoway is a growth-oriented company with a world-class asset, situated in one of the world's best mining jurisdictions.

#### **IR Contact**

Orin Baranowsky 1-416-304-1026

obaranowsky@stornowaydiamonds.co

www.stornowaydiamonds.com

#### Address 1111 Rue

1111 Rue St. Charles Ouest, Suite 400 Longueuil, QC J4K 4G4 Canada

#### **Cautionary Information**

© Copyright 2017, Denver Gold Group & Stornoway Diamond

Although every care has been taken to ensure that this data is accurate, Denver Gold Group cannot accept responsibility for sourcing variances, mistakes, errors or omissions or for any action taken in reliance thereon. Use of this data is governed by Denver Gold Group's Terms of Use.

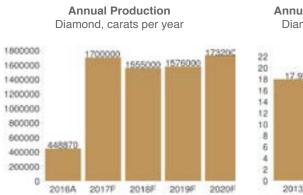
# Stornoway Diamond Toronto Stock Exchange : SWY

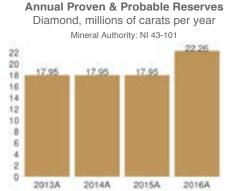
Last Updated: September 7, 2017 - View this profile in more detail online

Status:	Producer
Primary Mineral:	Diamond
Primary Country of Operation:	Canada

#### **Value Drivers**

- 100% Ownership of the Renard Diamond Mine. Road accessible, strong social license and a large mineral resource.
- Construction completed ahead of schedule and under budget. Commercial production achieved January 1, 2017.
- · Strong balance sheet.





All data is attributable unless otherwise stated in footnotes. Mineral resources are exclusive of reserves unless otherwise stated in footnotes.

#### Top Shareholders

- · Investissement Quebec
- Orion Mine Finance
- · La Caisse de Depot et Placement du Quebec

#### Management

	Chairman:	Ebe Sherkus
	CEO:	Matt Manson
рес	CFO:	Orin Baranowsky
	COO:	Patrick Godin

#### **Capital Structure**

Common Shares Outstanding:	829,324,83
Float (%):	53.6
Warrants Outstanding:	14,000,00
Convertible Debentures:	94,000,00
Options Outstanding:	2,800,00
Fully Diluted Shares:	940,124,83

#### Stock as of Sep 11, 2017 9:29 AM MST | Exchange: Toronto Stock Exchange

Last Trade: Sep 11, 2017 9:00 AM MST	Local: CAD	Ch. Since Last	USI
Last Price	0.75	0.00, 0.00%	0.6
52-Wk High	1.33	1.33	1.1
52-Wk Low	0.69	0.69	0.5
Market Cap	621.99 M	621.99 M	512.48 N



Superior Gold Inc. is a new Canadian gold producer created as result of its acquisition of the Plutonic Gold Mine in the world class goldfields of Western Australia, in October 2016. The Company was listed on the TSX.V following the completion of its Initial Public Offering on February 23, 2017. The Plutonic Mine has been in continuous production since 1990 and having produced more than 5 million ounces of gold, is one of Western Australia's largest historic gold producers. The Company is targeting production of 75-80,000 ounces for 2017, with the objective of increasing this to 100,000+ ounces in 2018 as its Hermes open pit development project enters production.

# IR Contact

Chris Bradbrook
1 416 716 8235
investor@superior-gold.com/
www.superior-gold.com/

#### Address

70 University Ave, Suite 1410 Toronto, ON M5J 2M4 Canada

#### **Cautionary Information**

& Superior Gold

Although every care has been taken to ensure that this data is accurate, Denver Gold Group cannot accept responsibility for sourcing variances, mistakes, errors or omissions or for any action taken in reliance thereon. Use of this data is governed by Denver Gold Group's Terms of Use.

© Copyright 2017, Denver Gold Group

Cautionary Statement Regarding
Forward Looking Statements, Including
Outlook
View online

# **Superior Gold**

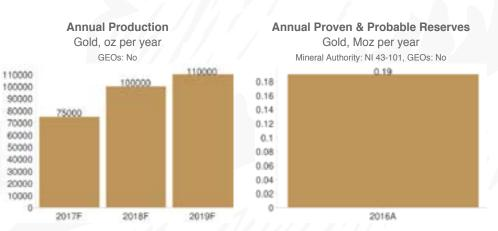
Toronto Venture Exchange : SGI

Last Updated: September 7, 2017 - View this profile in more detail online

Status:	Producer
Primary Mineral:	Gold
Primary Country of Operation:	Australia

#### **Value Drivers**

- Generated free cash flow every quarter since October 2016. At June 30, 2017 had US\$30.3
  million in cash with NO DEBT.
- Significant near term production growth with modest capital requirements, internally funded.
- · Large land position with excellent exploration potential with several drill-ready outstanding targets



All data is attributable unless otherwise stated in footnotes. Mineral resources are exclusive of reserves unless otherwise stated in footnotes.

#### Top Shareholders

- Northern Star Resources Ltd.
- O rature O la at
- Sentry Select
- Sprott

# Management

Chairman: Mark Wellings
CEO: Chris Bradbrook
CFO: Paul Olmstead

### **Capital Structure**

Common Shares Outstanding:	96
Float (%):	71.60
Warrants Outstanding:	16
Options Outstanding:	7
Fully Diluted Shares:	119

# Stock as of Sep 11, 2017 9:29 AM MST | Exchange: Toronto Venture Exchange

Stock do of sep 11/ 2017 7:27 ft	in mor   Exchange, rore	into relitore Exchange	
Last Trade: Feb 23, 2017 9:14 AM MST	Local: CAD	Ch. Since Last	USD
Last Price	1.15	0.00, 0.00%	0.95
52-Wk High	1.15	1.15	0.95
52-Wk Low	1.15	1.15	0.95
Market Cap	0.00	0.00	0.00









Tahoe Resources Inc. is a publicly traded company (TSX:THO; NYSE:TAHO) led by experienced mining professionals who are dedicated to the responsible production of precious metals in the Americas.

In our quest to develop and operate world-class mines, we are dedicated to maximizing shareholder value while working to the highest standards of environmental stewardship, community engagement and employee health and safety. As a new leader in precious metals, we operate the Escobal silver mine in Guatemala, the La Arena and Shahuindo gold mines in Peru and the Timmins West and Bell Creek mines in Timmins, Ontario, Canada.

With attractive growth opportunities in both Canada and Peru, the Company's goal is to increase gold production to over 550,000 ounces per year by 2020. Tahoe is targeting growth in reserves and resources at each of its operations over the next four years.

# IR Contact

Alexandra Barrows

+1 (775) 448-5800

investors@tahoeresources.com www.tahoeresources.com

#### **Address**

5310 Kietzke Lane, Suite 200 Reno, NV 89511 United States

#### **Cautionary Information**

© Copyright 2017, Denver Gold Group & Tahoe Resources Inc.

Although every care has been taken to ensure that this data is accurate, Denver Gold Group cannot accept responsibility for sourcing variances, mistakes, errors or omissions or for any action

taken in reliance thereon. Use of this data is governed by Denver Gold Group's Terms of Use.

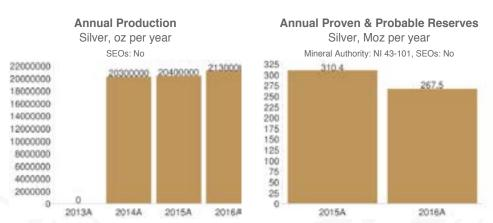
# **Tahoe Resources Inc.**Toronto Stock Exchange: THO

Last Updated: August 23, 2017 - View this profile in more detail online

Status:	Producer
Primary Mineral:	Silver
Secondary Mineral:	Gold
Primary Country of Operation:	Guatemala
Other Countries of Operation:	Canada, Peru

#### **Value Drivers**

- · Silver and Gold Producer.
- · World-class silver mine in Escobal.
- · Attractive growth in gold production through projects in Canada and Peru.



All data is attributable unless otherwise stated in footnotes. Mineral resources are exclusive of reserves unless otherwise stated in footnotes

#### **Top Shareholders**

- · Van Eck Associates Corporation
- Templeton Investment Counsel, LLC
- · Fidelity (Canada) Asset Management ULC

#### Management

ation Chairman:

President & CEO: CFO:

Kevin McArthur Ron Clayton Elizabeth McGregor

# **Capital Structure**

Common Shares Outstanding:	312,775,761
Float (%):	99.00
Fully Diluted Shares:	312,775,761

# Stock as of Sep 11, 2017 9:53 AM MST | Exchange: Toronto Stock Exchange

Stock as of Sep 11, 2017 7.33 Am mai   Exchange, Toronto Stock Exchange			
Last Trade: Sep 11, 2017 9:37 AM MST	Local: CAD	Ch. Since Last	USD
Last Price	8.04	2.35, 41.3005%	6.62
52-Wk High	18.99	16.64	15.65
52-Wk Low	5.31	2.96	4.38
Market Cap	2.51 B	2.51 B	2.07 B



Teranga is a multi-jurisdictional West African gold company focused on production and development as well as the exploration of more than 5,000 square km of land located on prospective gold belts. Since its initial public offering in 2010, Teranga has produced more than 1.2 million ounces of gold from its operations in Senegal, which as of June 30, 2017 had a reserve base of 2.7 million ounces of gold. Focused on diversification and growth, the Company is advancing its Banfora development project and conducting extensive exploration programs in three countries: Burkina Faso, Senegal and Côte d'Ivoire. Teranga has a strong balance sheet and the financial flexibility to grow its business.

#### IR Contact

Trish Moran +1 (416) 594-0000 investor@terangagold.com www.terangagold.com

#### Address

121 King Street West, Suite 2600 Toronto, ON M5H 3T9 Canada

#### **Cautionary Information**

© Copyright 2017, Denver Gold Group & Teranga Gold

Although every care has been taken to ensure that this data is accurate, Denver Gold Group cannot accept responsibility for sourcing variances, mistakes, errors or omissions or for any action taken in reliance thereon. Use of this data is governed by Denver Gold Group's Terms of Use.

# **Teranga Gold**Toronto Stock Exchange : TGZ

Last Updated: September 7, 2017 - View this profile in more detail online

Information is qualified - read footnotes

 Status:
 Producer

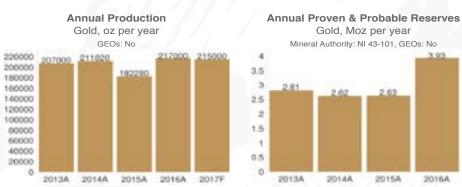
 Primary Mineral:
 Gold

 Primary Country of Operation:
 Senegal

 Other Countries of Operation:
 Burkina Faso, Côte d'Ivoire

#### Value Drivers

- Strong balance sheet and producing asset in Senegal provides cash flow to fund growth.
- Fully permitted development project in Burkina Faso, positive fesibility study results and construction decision announced Sep 7/17.
- Exploration opportunities on world-class gold belts in three West African countries, specifically focusing on Golden Hill in Burkina Faso.



All data is attributable unless otherwise stated in footnotes. Mineral resources are exclusive of reserves unless otherwise stated in footnotes.

#### **Top Shareholders**

- Tablo Corporation
- Van Eck Associates Corporation
- Heartland Advisors

#### Management

Chairman: Alan R. Hill, Chairman
President & CEO: Richard Young
CFO: Navin Dyal
COO: Paul Chawrun

# **Capital Structure**

Common Shares Outstanding:	107,343,902
Float (%):	96.00
Restricted Stock Units:	1,689,197
Options Outstanding:	4,475,023
Fully Diluted Shares:	113,508,122

#### Stock as of Sep 11, 2017 9:29 AM MST | Exchange: Toronto Stock Exchange

Last Trade: May 5, 2017 2:57 PM MST	Local: CAD	Ch. Since Last	USD
Last Price	0.65	0.00, 0.00%	0.54
52-Wk High	1.40	1.40	1.15
52-Wk Low	0.63	0.63	0.52
Market Cap	69.77 M	69.77 M	57.49 M

#### Notes

Mineral Resources and Mineral Reserves are as at June 30, 2017.
Please visit www.terangagold.com for notes for Mineral Reserves Estimates and Mineral Resources Estimates.
Shares, restricted share units, and options outstanding are as at June 30, 2017.









TMAC holds a 100% interest in the Hope Bay Project located in Nunavut, Canada. TMAC is a fully financed, emerging gold producer with the Doris Mine and Mill Complex pouring first gold in the first quarter of 2017 and achieving commercial production in the second quarter of 2017. The Madrid and Boston properties are expected to commence production in 2020 and 2022, respectively. The Company has an experienced, expert board of directors combined with exploration, development and operating teams with extensive track records of discovering, developing and operating high grade, profitable underground mines. TMAC's shares trade on the Toronto Stock Exchange under the trading symbol TMR.

#### IR Contact

Ann Wilkinson 416-628-0216

ann.wilkinson@tmacresources.com www.tmacresources.com

#### Address

108

95 Wellington Street West, P.O. Box 44, Suite 1010 Toronto, ON M5J 2N7 Canada

#### **Cautionary Information**

© Copyright 2017, Denver Gold Group & TMAC Resources Inc.

Although every care has been taken to ensure that this data is accurate, Denver Gold Group cannot accept responsibility for sourcing variances, mistakes, errors or omissions or for any action taken in reliance thereon. Use of this data is governed by Denver Gold Group's Terms of Use.

### **Cautionary Statement Regarding** Forward Looking Statements, Including Outlook

View online

## TMAC Resources Inc. Toronto Stock Exchange: TMR

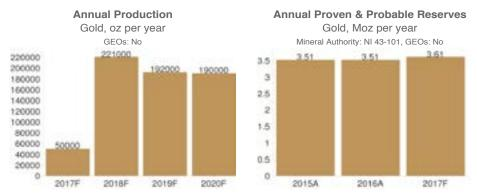
Last Updated: September 8, 2017 - View this profile in more detail online

Information is qualified - read footnotes

Status:	Producer
Primary Mineral:	Gold
Primary Country of Operation:	Canada

#### **Value Drivers**

- · High-margin gold mining.
- 100,000 120,000 ounces of gold in 2017
- · Excellent belt-wide exploration potential.



All data is attributable unless otherwise stated in footnotes. Mineral resources are exclusive of reserves unless otherwise stated in

#### Top Shareholders

- · Resource Capital Fund VI L.P.
- Newmont Mining Corp.
- · Blackrock, Inc.

#### Management

Chairman: CEO: CFO:

COO:

Terry MacGibbon, **Executive Chairman** Catharine Farrow, CEO Ron Gagel, CFO Gil Lawson

#### Capital Structure

Common Shares Outstanding:	84,035,814
Float (%):	27.00
Warrants Outstanding:	2,333,834
Restricted Stock Units:	255,874
Options Outstanding:	3,962,419
Fully Diluted Shares:	90,587,941

#### Stock as of Sep 11, 2017 9:34 AM MST | Exchange: Toronto Stock Exchange

Last Trade: Sep 11, 2017 9:18 AM MST	Local: CAD	Ch. Since Last	USD
Last Price	9.42	-0.10, -1.0504%	7.76
52-Wk High	20.18	20.28	16.63
52-Wk Low	8.12	8.22	6.69
Market Cap	791.42 M	791.42 M	652.07 M

#### Notes

Proven and Probable Mineral Reserves are included in the Measured and Indicated Mineral Resources.



### RESOURCES INC.

Torex is an emerging intermediate gold producer based in Canada, engaged in the exploration, development and exploitation of its 100%-owned Morelos Gold Property, an area of 29,000 hectares in the highly prospective Guerrero Gold Belt located 180 kilometers southwest of Mexico City. Within this property, Torex has the El Limon-Guajes (ELG) Mine, which produced 280,000 oz of gold in 2016, its first year of production: and the Media Luna Development Project, with a positive preliminary economic assessment (PEA) completed in July of 2015. The property remains 75% unexplored.

#### **IR Contact**

Gabriela Sanchez +1 (647) 260-1500

gabriela.sanchez@torexgold.com www.torexgold.com

#### Address

130 King St. West, Suite 740 Toronto, ON M5X 2A2 Canada

### **Cautionary Information**

© Copyright 2017, Denver Gold Group & Torex Gold Resources Inc. Although every care has been taken to ensure that this data is accurate, Denver Gold Group cannot accept responsibility for sourcing variances, mistakes, errors or omissions or for any action taken in reliance thereon. Use of this data is governed by Denver Gold Group's Terms of Use.

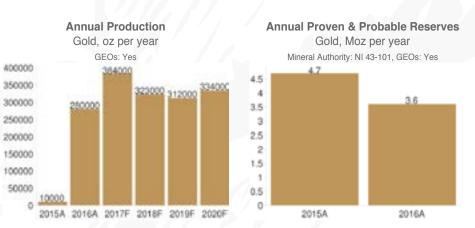
# **Torex Gold Resources Inc.** Toronto Stock Exchange: TXG

Last Updated: September 7, 2017 - View this profile in more detail online

Status:	Producer
Primary Mineral:	Gold
Primary Country of Operation:	Mexico

#### **Value Drivers**

- Torex produced 280,000 oz Au in 2016, its first year of production, at \$530 cash costs and \$740 AISC, generating \$167 million of cash flow from operations.
- · Torex announced the discovery of the Sub-Sill, located under the current El Limon Pit, with potential to add early high grade ore to the mill in 2017.
- · Torex Media Luna Development Project has the potential to double production from the existing mill.



All data is attributable unless otherwise stated in footnotes. Mineral resources are exclusive of reserves unless otherwise stated in

#### Top Shareholders

- Van Eck
- Tyrus Capital
- · Tocqueville Asset Management

#### Management

Chairman: CEO: CFO: COO:

Terry MacGibbon Fred Stanford Jeff Swinoga Jason Simpson

# **Capital Structure**

Fully Diluted Shares:	80,000,000
Float (%):	100.00
Common Shares Outstanding:	80,000,000

### Stock as of Sen 11, 2017, 9-29 AM MST | Exchange: Toronto Stock Exchange

Stock do of sep 11, E011 7.E7	ani moi perchange. Tore	onto stock Exchange	
Last Trade: Sep 11, 2017 9:14 AM MST	Local: CAD	Ch. Since Last	USD
Last Price	21.33	-0.32, -1.4781%	17.57
52-Wk High	33.85	34.17	27.89
52-Wk Low	17.05	17.37	14.05
Market Cap	1.70 B	1.70 B	1.40 B



# The 28th GOLD FORUM





# VISTA GOLD

Vista Gold is a well-funded gold project developer. Our flagship asset is the Mt Todd gold project in Northern Territory, Australia. World-class size in a tier 1 location, advanced permitting and technical innovation at Mt Todd, together with the strength of our balance sheet, sets Vista apart among our peers. Located in the best jurisdiction in the world for mining investment, Mt Todd enjoys significant existing infrastructure, strong community support, well-advanced feasibility-level engineering, and exceptional exploration upside in the historic Pine Creek district. The EIS is approved and other permitting is in progress. Underpinned by the results of recently completed bulk crushing/screening/automated sorting tests and ongoing grinding/leaching optimization tests, we have commenced an update of the Mt Todd preliminary feasibility study that we believe will demonstrate that Mt Todd has the potential to be a top 5 annual gold producer in Australia with lowest quartile costs

#### **IR Contact**

Connie Martinez

+1 (720) 981-1185 ir@vistagold.com www.vistagold.com

# Address

7961 Shaffer Parkway, Suite 5 Littleton, CO 80127 United States

#### **Cautionary Information**

© Copyright 2017, Denver Gold Group & Vista Gold Corp.

Although every care has been taken to ensure that this data is accurate, Denver Gold Group cannot accept responsibility for sourcing variances, mistakes, errors or omissions or for any action taken in reliance thereon. Use of this data is governed by Denver Gold Group's Terms of Use.

#### Cautionary Statement Regarding Forward Looking Statements, Including Outlook

View online

#### **Vista Gold Corp.** NYSE MKT : VGZ

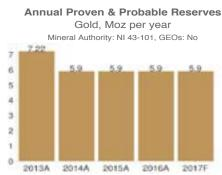
Last Updated: September 5, 2017 - View this profile in more detail online

Information is qualified - read footnotes

Status:	Developer
Primary Mineral:	Gold
Secondary Mineral:	Silver
Primary Country of Operation:	Australia
Other Countries of Operation:	Mexico

#### **Value Drivers**

- Well-funded Vista Gold, with its Mt Todd gold project has all the elements of a truly leveraged gold investment
- Mt Todd has world class scale and production profile with robust economics (projecting lowest quartile AISC) in Australia
- Mt Todd features an approved EIS, technically de-risked and advanced engineering, and strong community support/social license



All data is attributable unless otherwise stated in footnotes. Mineral resources are exclusive of reserves unless otherwise stated in footnotes.

#### Top Shareholders

- Sun Valley Gold, LLC (U.S.)
- Global Strategic Management, Inc.
- · Loews Corp.

#### Management Chairman:

Chairman: Mike Richings
CEO: Fred Earnest
CFO: Jack Engele

#### **Capital Structure**

Common Shares Outstanding:	99,412,006
Float (%):	0.00
Warrants Outstanding:	6,514,625
Restricted Stock Units:	1,567,903
Options Outstanding:	1,344,500
Fully Diluted Shares:	108,839,034

# Stock as of Sep 11, 2017 9:29 AM MST | Exchange: NYSE MKT

Last Trade: Sep 11, 2017 9:14 AM MST	Local: USD	Ch. Since Last	CAD
Last Price	0.83	0.0071, 0.8659%	1.00
52-Wk High	1.24	1.23	1.50
52-Wk Low	0.63	0.62	0.76
Market Cap	81.22 M	81.22 M	98.57 M

#### Notes

2013 reserves include 1.3M ozs at the Los Cardones project which was subsequently sold. Shares outstanding, warrants, restricted units and options are as of August 25, 2017.



Wesdome Gold Mines is in its 30th year of continuous gold mining operations in Canada. The Company is 100% Canadian focused with a pipeline of projects in various stages of development. The Eagle River Complex in Wawa, Ontario is currently producing gold from two mines, the Eagle River Underground Mine and the Mishi Open pit, from a central mill. Wesdome is actively exploring its brownfields asset, the Kiena Complex in Val d'Or, Quebec. The Kiena Complex is a fully permitted former mine with a 930 metre shaft and 2,000 tonne per day mill. The Company has further upside at its Moss Lake gold deposit, located 100 kilometres west of Thunder Bay, Ontario, which is being explored and evaluated to be developed in the appropriate gold price environment. The Company has approximately 133 million shares issued and outstanding and trades on the Toronto Stock Exchange under the symbol "WDO."

#### **IR Contact**

Lindsay Carpenter Dunlop +1 (416) 360-3743 Idunlop@wesdome.com www.wesdome.com

#### Address

8 King Street East, Suite 811 Toronto, ON M5C 1B5 Canada

#### **Cautionary Information**

© Copyright 2017, Denver Gold Group & Wesdome

Although every care has been taken to ensure that this data is accurate, Denver Gold Group cannot accept responsibility for sourcing variances, mistakes, errors or omissions or for any action taken in reliance thereon. Use of this data is governed by Denver Gold Group's Terms of Use.

# Wesdome

Toronto Stock Exchange: WDO

Last Updated: August 22, 2017 - View this profile in more detail online

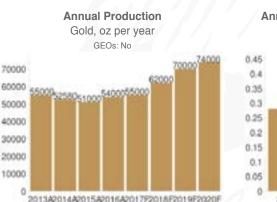
Status: Producer

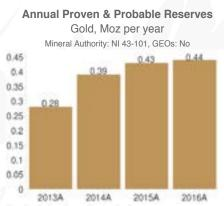
Primary Mineral: Gold

Primary Country of Operation: Canada

#### **Value Drivers**

- All Canadian Asset Base, Pipeline of Projects in Various Stages Production, Brownfields Exploration and Grassroots
- Eagle River Operations Optimization Program in 2017 to Lower Costs
- Kiena Deep Discovery in Quebec Discovery in a Permitted Former Mine with Infrastructure in Place





All data is attributable unless otherwise stated in footnotes. Mineral resources are exclusive of reserves unless otherwise stated in footnotes.

#### Top Shareholders

- Resolute Funds
- · 1832 Investment Management
- Van Eck

#### Management

Chairman: President & CEO: CFO:

COO:

Charles Page
Duncan Middlemiss
Hemdat Sawh
Philip Ng

#### **Capital Structure**

Common Shares Outstanding:	133,000,000
Float (%):	65.00
Options Outstanding:	5,900,000
Fully Diluted Shares:	138,900,000

# Stock as of Sep 11, 2017 9:29 AM MST | Exchange: Toronto Stock Exchange

Nock as of sep 11, 2017 7.27 Am mst   Exchange, foronto stock Exchange				
Last Trade: Sep 11, 2017 9:12 AM MST	Local: CAD	Ch. Since Last	USD	
Last Price	2.18	-0.06, -2.6786%	1.80	
52-Wk High	4.40	4.46	3.63	
52-Wk Low	1.93	1.99	1.59	
Market Cap	291.88 M	291.88 M	240.49 M	









Westgold Resources Ltd is a Top 10 Australian Gold Producer
The company has five Processing centres with representing total throughput capacity of 6.5mtpa.
Westgold has current resources of 16 million ounces of gold, giving it the second largest inventory in Australia.

RESOURCES LIMITED

with no corporate debt, with Circa 50m cash in the bank and is a dividend paying company.

Westgolds gold growth is forecast to

The company has strong cash flow

reach 400k oz per annum in the coming years .

#### **IR Contact**

Rod Corps +61 92205700 rod.corps@westgold.com.au www.westgold.com.au/

# Address

level 3, 18-32 Parliament Place West Perth, WA 6005 Australia

#### **Cautionary Information**

© Copyright 2017, Denver Gold Group & Westgold Resources
Although every care has been taken to ensure that this data is accurate, Denver Gold Group cannot accept responsibility for sourcing variances, mistakes, errors or omissions or for any action taken in reliance thereon. Use of this data is governed by Denver Gold Group's Terms of Use.

# **Westgold Resources**

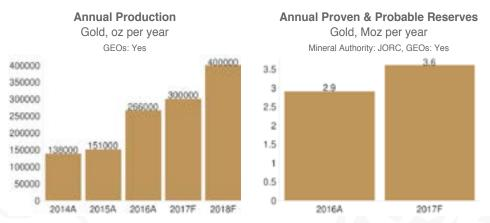
Australian Stock Exchange: WGX

Last Updated: September 7, 2017 - View this profile in more detail online

Status:	Producer
Primary Mineral:	Gold
Secondary Mineral:	Gold
Primary Country of Operation:	Australia

#### **Value Drivers**

- 16 million ounces of gold resources
- Strong cash position
- All project development funded internally



All data is attributable unless otherwise stated in footnotes. Mineral resources are exclusive of reserves unless otherwise stated in footnotes.

#### Top Shareholders

- · Blackrock investments
- Ruffer IIp
- Jp Morgan

#### Management

Chairman: Peter Newton
Managing Director: Peter Cook
CFO: Scott Balloch
COO: Grant Brock

#### Capital Structure

Common Shares Outstanding:	320,000,000
Float (%):	50.00
Fully Diluted Shares:	320,000,000

#### Stock as of Ian 2 2017 5-11 AM MST | Exchange Australian Stock Exchange

Stock as of Jan 2, 2017 5:11 AM M51   exchange: Australian Stock exchange				
Last Trade: Dec 30, 2016 3:20 PM MST	Local: USD	Ch. Since Last	CAD	
Last Price	0.43	0.02, 4.8781%	0.52	
52-Wk High	1.43	1.41	1.74	
52-Wk Low	0.41	0.39	0.50	
Market Cap	262.02 M	262.02 M	318.01 M	

# WHEATON PRECIOUS METALS

Wheaton Precious Metals, formerly Silver Wheaton, is the largest silver and gold streaming company in the world by revenue, operating cash flow, and precious metals production. The company has entered into agreements to purchase all or a portion of the silver and/or gold production from highquality mines located around the globe for an upfront payment and an additional payment upon delivery of the precious metals. Wheaton currently has streaming agreements covering 20 operating mines and 9 development stage projects. The company's production profile is driven by a portfolio of long-life, low cost assets, including a gold stream on Vale's Salobo mine, and silver streams on Goldcorp's Peñasquito mine and Glencore's Antamina mine.

# **IR Contact**

Patrick Drouin +1 (604) 684-9648 info@wheatonpm.com www.wheatonpm.com

#### Address

1021 West Hastings Street, Suite 3500 Vancouver, BC V6E 0C3 Canada

#### **Cautionary Information**

© Copyright 2017, Denver Gold Group & Wheaton Precious Metals
Although every care has been taken to ensure that this data is accurate, Denver Gold Group cannot accept responsibility for sourcing variances, mistakes, errors or omissions or for any action taken in reliance thereon. Use of this data is governed by Denver Gold Group's Terms of Use.

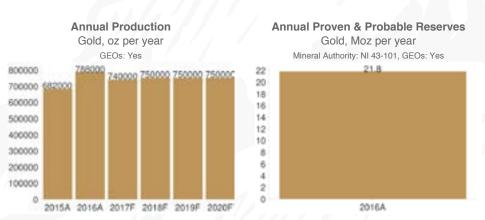
# Wheaton Precious Metals New York Stock Exchange: WPM

Last Updated: September 6, 2017 - View this profile in more detail online

Status:Royalty / StreamingPrimary Mineral:GoldSecondary Mineral:SilverPrimary Country of Operation:Cayman IslandsOther Countries of Operation:Argentina, Canada, Mexico, Peru, United States

#### **Value Drivers**

- Leverage to increases in the price of silver and gold.
- · Additional growth through the acquisition of new streams.
- A dividend yield, which has the potential to grow over time.



All data is attributable unless otherwise stated in footnotes. Mineral resources are exclusive of reserves unless otherwise stated in footnotes.

#### Top Shareholders

- Templeton Global Advisors
- Blackrock Investment Management (UK)
- Van Eck Associates Corporation

#### Management

Chairman: Doug Holtby
CEO: Randy Smallwood
CFO: Gary Brown

#### **Capital Structure**

Common Shares Outstanding:	442,000,000
Float (%):	99.50
Warrants Outstanding:	10,000,000
Options Outstanding:	1,900,000
Fully Diluted Shares:	453,900,000

#### Stock as of Sep 11, 2017 9:29 AM MST | Exchange: New York Stock Exchange

Last Trade: Sep 11, 2017 9:14 AM MST	Local: USD	Ch. Since Last	CAD
Last Price	20.61	-0.155, -0.7466%	25.01
52-Wk High	22.00	22.16	26.70
52-Wk Low	18.32	18.48	22.23
Market Cap	9.11 B	9.11 B	11.05 B







# YAMANAGOLD

Yamana is a Canadian-based gold producer with significant gold production, gold development stage properties, exploration properties, and land positions throughout the Americas including Canada, Brazil, Chile and Argentina. Yamana plans to continue to build on this base through existing operating mine expansions, throughput increases, development of new mines, the advancement of its exploration properties and, at times, by targeting other gold consolidation opportunities with a primary focus in the Americas.

### IR Contact

Steve Parsons +1 (416) 815-0220 steve.parsons@yamana.com www.yamana.com

#### Address

200 Bay Street, Royal Bank Plaza, North Tower, Suite 2200 Toronto, ON M5J 2J3 Canada

#### **Cautionary Information**

© Copyright 2017, Denver Gold Group & Yamana Gold

Although every care has been taken to ensure that this data is accurate, Denver Gold Group cannot accept responsibility for sourcing variances, mistakes, errors or omissions or for any action taken in reliance thereon. Use of this data is governed by Denver Gold Group's Terms of Use.

# Cautionary Statement Regarding Forward Looking Statements, Including Outlook

View online

114

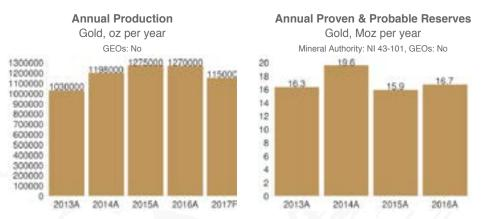
# Yamana Gold Toronto Stock Exchange : YRI

Last Updated: September 7, 2017 - View this profile in more detail online

Status:	Producer
Primary Mineral:	Gold
Secondary Mineral:	Copper
Primary Country of Operation:	Brazil
Other Countries of Operation:	Argentina, Canada, Chile

#### Value Drivers

- · A streamlined portfolio of six, soon to be seven, mines in four quality jurisdictions
- An attractive and increasing production platform generating strong cash flow with an imminent step change in cash flow
- Significant exploration potential at all operating mines and a substantial portfolio of other assets at various stages



All data is attributable unless otherwise stated in footnotes. Mineral resources are exclusive of reserves unless otherwise stated in footnotes.

#### Top Shareholders

- · Van Eck Associates
- · Donald Smith & Co
- Dimensional Fund Advisors

#### Management

Chairman: CEO: CFO: COO: Peter Marrone Peter Marrone Jason LeBlanc Daniel Racine

#### **Capital Structure**

Common Shares Outstanding:	948,202,960
Float (%):	99.60
Fully Diluted Shares:	948,202,960

# Stock as of Sep 11, 2017 9:29 AM MST | Exchange: Toronto Stock Exchange

stock as of sep 11, 2011 7.27 Am	mor perchange. Tore	THE STOCK Exchange	
Last Trade: Sep 11, 2017 9:14 AM MST	Local: CAD	Ch. Since Last	USD
Last Price	3.57	-0.165, -4.4236%	2.94
52-Wk High	6.43	6.60	5.30
52-Wk Low	2.84	3.01	2.34
Market Cap	3.38 B	3.38 B	2.79 B



Zijin Mining Group Co., Ltd. ("Zijin" or "the Group") is primarily engaged in the exploration and mining of gold, copper, zinc and other mineral resources. Zijin has operations and projects in 24 provinces across China and 9 countries overseas. As the largest public gold producer, 3rd largest mined copper and 2nd largest mined zinc producer and a major producer of tungsten and iron ore in China, Zijin is one of the most profitable and competitive mining companies with the largest metal mineral resources in China. In 2016, Zijin generated US\$11.6 billion in revenue and US\$271 million in net profit attributable to the parent company, ranking 3rd among global major gold producers. Zijin ranked 1200th on the Forbes Global 2000 in 2017 and 18th and 3rd among the Forbes-listed global non-ferrous metal companies and gold companies respectively.

#### **IR Contact**

0086-592-2933586 13696820927 international@zijinmining.com www.zijinmining.com

# Address

Avic Zijin Plaza Tower B 41F, Huandao East Road 1811#, Siming District Xiamen 361008 China

#### **Cautionary Information**

© Copyright 2017, Denver Gold Group & Zijin Mining
Although every care has been taken to ensure that

Although every care has been taken to ensure that this data is accurate, Denver Gold Group cannot accept responsibility for sourcing variances, mistakes, errors or omissions or for any action taken in reliance thereon. Use of this data is governed by Denver Gold Group's Terms of Use.

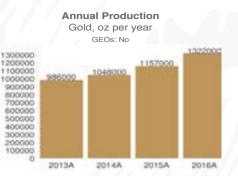
#### **Zijin Mining** Shanghai Stock Exchange : 601899

Last Updated: September 8, 2017 - View this profile in more detail online

Status:	Producer
Primary Mineral:	Gold
Secondary Mineral:	Copper
Primary Country of Operation:	China
Other Countries of Operation:	Australia, Congo, Democratic Republic of, Kyrgyzstan, Papua New Guinea, Russian Federation

#### **Value Drivers**

- The largest gold producer in China with 43 tonnes production in 2016 and 1347 tonnes R&R by the endd of 2016 under complete equity method.
- The third largest copper producer in China with 155 thousand tonnes production in 2016 and 3 million tonnes R&R by the end of 2016 under complete equity method.
- The third largest zinc producer in China with 250 thousand tonnes production in 2016 and 8 million tonnes R&R by the end of 2016 under complete equity method.



All data is attributable unless otherwise stated in footnotes. Mineral resources are exclusive of reserves unless otherwise stated in footnotes.

# **Top Shareholders**

 Minxi Xinghang State-owned Assets Investment Company Limited

 Xinhuadu-Guosen Securities-17 Xinhuadu EB Guarantee and Trust Assets Special Account

China Securities Finance Corporation Limited

#### Management

Chairman: CHEN Jinghe President: LAN Fusheng

#### **Capital Structure**

Common Shares Outstanding:	23,031,218,891
Float (%):	93.53
Fully Diluted Shares:	23,031,218,891

Stock as of Sep 11, 2017 9:29 AM MST   Exchange: Shanghai Stock Exchange				
Last Trade: Sep 7, 2017 3:20 PM MST	Local: USD	Ch. Since Last	CAD	
Last Price	0.38	0.00, 0.00%	0.46	
52-Wk High	0.41	0.41	0.50	
52-Wk Low	0.29	0.29	0.35	
Market Cap	2.18 B	2.18 B	2.65 B	









African Gold Group is a Canadian exploration and development company with its focus on West Africa. African Gold Group is focused on the development of the Kobada Gold Project in Mali, a low capital and operating cost gold project with potential to produce more than 50,000 ounces of gold per annum. Furthermore, African Gold Group owns the highly prospective Madougou gold exploration project in Burkina Faso. For more information regarding African Gold Group visit our website at www.africangoldgroup.com.

#### IR Contact

Drew Clark

+14168615904 drew.clark@FMRESOURCES.CA www.africangoldgroup.com

#### Address

65 Queen Street West, Suite 805 Toronto, ON M5H 2M5 Canada

# **Cautionary Information**

© Copyright 2017, Denver Gold Group & African Gold Group

Although every care has been taken to ensure that this data is accurate. Denver Gold Group cannot accept responsibility for sourcing variances, mistakes, errors or omissions or for any action taken in reliance thereon. Use of this data is governed by Denver Gold Group's Terms of Use.

**Cautionary Statement Regarding** Forward Looking Statements, Including Outlook

View online

# African Gold Group

Toronto Venture Exchange : AGG

Last Updated: September 15, 2017 - View this profile in more detail online

Status:	Developer
Primary Mineral:	Gold
Primary Country of Operation:	Mali
Other Countries of Operation:	Burkina Faso

#### Value Drivers

- · Kobada Gold project in Mali has near term production potential of 50,000 oz/ annum. The project is shovel ready with a feasibility study completed and permitting in place.
- · 2.2Moz resource part of a largely untested shear zone that hosts significant growth potential.
- · The company is led by the team responsible for the development of Avion gold, which was acquired by Endevour Mining for \$400M.

#### Top Shareholders

- Forbes & Manhattan group and associates
- Georges Cohen
- Sentry Select

#### Management

Stan Bharti Chairman: CEO: Stephan Theron Ryan Ptolemy

#### **Capital Structure**

Common Shares Outstanding:	359,400,000
Float (%):	75.00
Warrants Outstanding:	123,000,000
Options Outstanding:	28,430,000
Fully Diluted Shares:	510,830,000

#### Stock as of Sep 17, 2017 5:17 PM MST | Exchange: Toronto Venture Exchange

Last Trade: Sep 14, 2017 10:08 AM MST	Local: CAD	Ch. Since Last	USD
Last Price	0.05	0.00, 0.00%	0.04
52-Wk High	0.10	0.10	0.08
52-Wk Low	0.04	0.04	0.03
Market Cap	16.18 M	16.18 M	13.28 M







# Almaden Minerals NYSE MKT: AAU

Almaden Minerals owns 100% of the Tuligtic Project in Puebla State, Mexico, subject to a 2.0% NSR held by Almadex Minerals Limited. Tuligtic covers the Ixtaca Gold-Silver Deposit, one of Mexico's premium precious metals deposits, discovered by Almaden in 2010.

With two generations of experience, Almaden's dedicated management and exploration team has over 50 years of entrepreneurship, a proven record of discovery, and a long history of community engagement. At Almaden, we believe successful exploration makes a positive social difference. By educating and employing local people and financing projects that are important to them. Almaden is committed to improving the quality of life in the communities we work with and within.

#### **IR Contact**

Duane Poliquin +1 (604) 689-7644 info@almadenminerals.com www.almadenminerals.com

#### Address

210 - 1333 Johnston St. Vancouver, BC V6H 3R9 Canada

#### **Cautionary Information**

View online

© Copyright 2017, Denver Gold Group & Almaden Minerals Ltd. Although every care has been taken to ensure that this data is accurate, Denver Gold Group cannot accept responsibility for sourcing variances, mistakes, errors or omissions or for any action taken in reliance thereon. Use of this data is governed by Denver Gold Group's Terms of Use.

**Cautionary Statement Regarding** Forward Looking Statements, Including **Outlook** 

Almaden Minerals Ltd.

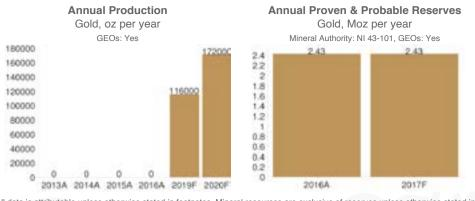
Toronto Stock Exchange: AMM

Last Updated: August 22, 2017 - View this profile in more detail online

Status:	Developer
Primary Mineral:	Gold
Secondary Mineral:	Silver
Primary Country of Operation:	Mexico
Other Countries of Operation:	Canada, United States

#### **Value Drivers**

- May 2017 PFS shows 41% after-tax IRR at \$1250 Au and \$18 Ag.
- Large scale Au/Ag project in safe jurisdiction with significant exploration upside.
- · First production anticipated for 2019.



All data is attributable unless otherwise stated in footnotes. Mineral resources are exclusive of reserves unless otherwise stated in

#### Top Shareholders

• E. Echavarria

Tocqueville Gold Fund

· Sprott Asset Management

# Management

Chairman: Duane Poliquin President: Morgan Poliquin CFO: Korm Trieu

#### **Capital Structure**

Common Shares Outstanding:	99,886,253
Float (%):	90.00
Warrants Outstanding:	9,933,518
Options Outstanding:	8,130,000
Fully Diluted Shares:	117,949,771

#### Stock as of Sen 11 2017 9-79 AM MST | Exchange: Toronto Stock Exchange

Stock as of Sep 11, 2017 7.27 Am mor partialise. Toronto Stock Exchange				
Last Trade: Sep 11, 2017 8:31 AM MST	Local: CAD	Ch. Since Last	USD	
Last Price	1.45	-0.08, -5.2288%	1.19	
52-Wk High	2.33	2.41	1.92	
52-Wk Low	1.01	1.09	0.83	
Market Cap	145.20 M	145.20 M	119.64 M	

# **AMARILLO**

Amarillo is developing a highly economic, open pit gold resource at its Mara Rosa Project in Goias State, Brazil. In addition, Amarillo has an advanced exploration project at Lavras do Sul in the South of Brazil. Both projects have excellent infrastructure in mining friendly jurisdictions. The Mara Rosa Project is fortunate to have received its "Preliminary License", the main permit that gives social and environmental permission to mine. The Company is currently focused on advancing the Mara Rosa Project to begin construction in 2018.

#### **IR Contact**

Scott Eldridge 6047600325 scott@amarillogold.com www.amarillogold.com/

#### Address

Suite 1400 - 1111 West Georgia Street Vancouver, BC V6E 4M3 Canada

#### **Cautionary Information**

© Copyright 2017, Denver Gold Group & Amarillo Gold

Although every care has been taken to ensure that this data is accurate. Denver Gold Group cannot accept responsibility for sourcing variances, mistakes, errors or omissions or for any action taken in reliance thereon. Use of this data is governed by Denver Gold Group's Terms of Use.

#### **Cautionary Statement Regarding** Forward Looking Statements, Including Outlook

View online

# **Amarillo Gold**

**Toronto Venture Exchange : AGC** 

Last Updated: September 7, 2017 - View this profile in more detail online


Status:	Developer
Primary Mineral:	Gold
Primary Country of Operation:	Brazil

#### Value Drivers

- Mara Rosa project in Goias State: March 2017 Pre-feasibility Study highlights include post tax IRR of 35% with a 2.2 year payback @ \$1200/oz Au
- · Currently advancing Mara Rosa project Goias State into Feasibility Study and applying for construction permit
- · Second project: Lavras do Sul in Rio Grande do Sul State: Blue sky exploration project with highlights drill results including 120m @ 3.23 g/t Au

#### **Annual Proven & Probable Reserves** Gold, Moz per year

Mineral Authority: NI 43-101, GEOs: No



All data is attributable unless otherwise stated in footnotes. Mineral resources are exclusive of reserves unless otherwise stated in

# Top Shareholders

Mackenzie

Alchemy

AIM

Management

Chairman: Rolly Uloth CEO: **Buddy Doyle** CFO: Scott Eldridge COO: Frank Baker

#### Canital Structure

capital structure	
Common Shares Outstanding:	84,871,925
Float (%):	20.00
Warrants Outstanding:	1,900,000
Options Outstanding:	2,900,000
Fully Diluted Shares:	89,671,925

# Stock as of Sep 11, 2017 9:29 AM MST | Exchange: Toronto Venture Exchange

Last Trade: Sep 11, 2017 9:11 AM MST	Local: CAD	Ch. Since Last	USD
Last Price	0.34	0.005, 1.4925%	0.28
52-Wk High	0.45	0.45	0.37
52-Wk Low	0.28	0.27	0.23
Market Cap	27.81 M	27.81 M	22.91 M









Arizona Mining Inc. (an augustagroup Company) is a mineral exploration and development company focused on the exploration and development of its 100%-owned Hermosa Project located in Santa Cruz County, Arizona. The Taylor Deposit, a zinc-lead-silver carbonate replacement deposit, has a resource of 8.6 million tons in the Measured category grading 9.7% zinc equivalent ("ZnEq"), plus 63.8 million tons in the Indicated category grading 10.6% ZnEq and 38.6 million tons in the Inferred category grading 11.6% ZnEq, all utilizing a 4% ZnEq cutoff grade calculated in accordance with NI 43-101 guidelines (refer to the Company's news release announcing a resource update and the results of its preliminary economic assessment dated April 3, 2017). The Taylor Deposit remains open to the north, west and south over land controlled by the Company and will be aggressively drilled to test the limits of the resource. The Company's other project on the Hermosa property is the Central Deposit, a silver-manganese manto oxide project. Arizona Mining trades on the Toronto Stock Exchange under the symbol AZ.

# IR Contact

Susan Muir +1 (604) 687-1717 smuir@arizonamining.com www.arizonamining.com

#### Address #555-999 Canada Place

Vancouver, BC V6C 3E1 Canada

#### **Cautionary Information**

© Copyright 2017, Denver Gold Group & Arizona Mining
Although every care has been taken to ensure that this data is accurate, Denver Gold Group cannot accept responsibility for sourcing variances, mistakes, errors or omissions or for any action taken in reliance thereon. Use of this data is governed by Denver Gold Group's Terms of Use.

Cautionary Statement Regarding Forward Looking Statements, Including Outlook

View online

# Arizona Mining

**Toronto Stock Exchange : AZ** 

Last Updated: September 6, 2017 - View this profile in more detail online

Status:	Developer
Primary Mineral:	Zinc
Secondary Mineral:	Galena (Lead)
Primary Country of Operation:	United States

#### **Value Drivers**

- · World-class zinc-lead-silver resource located in a mining friendly jurisdiction in Arizona
- · Experienced management team with mine-building and operating expertise
- · Excellent leverage to improving zinc fundamentals

	5L2	d	ho	are	Sh	0p	
--	-----	---	----	-----	----	----	--

Management and insiders
 South32 Limited
 JP Morgan Asset Management U.K.
 CFO: Paul J. Ireland
 COO: Donald R. Taylor

Management

#### **Capital Structure**

Common Shares Outstanding:	301,687,029
Float (%):	50.00
Warrants Outstanding:	21,393,002
Options Outstanding:	15,635,666
Fully Diluted Shares:	338,715,697

# Stock as of Sep 11, 2017 9:29 AM MST | Exchange: Toronto Stock Exchange

Last Trade: Sep 11, 2017 9:13 AM MST	Local: CAD	Ch. Since Last	USD
Last Price	2.65	-0.01, -0.3759%	2.18
52-Wk High	3.49	3.50	2.88
52-Wk Low	1.70	1.71	1.40
Market Cap	799.74 M	799.74 M	658.93 M



ATAC is a Yukon-based exploration company focused on developing Canada's only Carlin-type gold district at the Rackla Gold Property. Recent work on the ~1,700 km2 property has resulted in a positive Preliminary Economic Assessment for the Tiger Gold Deposit, drilling of multiple highgrade Carlin-type gold zones and the identification of numerous early-stage gold exploration targets. ATAC and Barrick recently partnered to explore the Rackla Gold Property's Orion Project, with Barrick having the option to earn up to 70% of Orion by spending \$55 million in exploration. ATAC is well-financed with approximately \$18 million in its treasury and is currently completing a \$10 million exploration program at the Osiris and Rau Projects (which are not subject to Barrick's earn-in right), while concurrently working with Barrick to advance the Orion Project.

# IR Contact

Vanessa Pickering +1 (604) 687-2522 vpickering@atacresources.com www.atacresources.com

### Address

510 West Hastings Street, Suite 1016 Vancouver, BC V6B 1L8 Canada

# **Cautionary Information**

© Copyright 2017, Denver Gold Group & ATAC Resources Ltd.

Although every care has been taken to ensure that this data is accurate, Denver Gold Group cannot accept responsibility for sourcing variances, mistakes, errors or omissions or for any action taken in reliance thereon. Use of this data is governed by Denver Gold Group's Terms of Use.

# **ATAC Resources Ltd.**Toronto Venture Exchange : ATC

Last Updated: September 1, 2017 - View this profile in more detail online

Status:	Explorer
Primary Mineral:	Gold
Primary Country of Operation:	Canada

#### **Value Drivers**

- The Rackla Gold Property is over 1,700 sq/km and is divided into three separate projects: Rau (100% ATAC), Orion (Barrick earn-in) and Osiris (100% ATAC and hosts Canada's first Carlintype gold)
- April 2017: Barrick enters earn-in agreement with ATAC whereby Barrick can earn up to 70% of the Orion Project by spending \$55 million in exploration.
- ATAC is completing a \$10 million exploration program on the Osiris and Rau Projects in 2017.
   Initial drilling from the Conrad Carlin-type gold zone returns 12.50 m of 20.78 g/t gold in hole OS-17-238.

# **Top Shareholders**

- Barrick Gold Corporation
- Tocqueville
- Strategic Metals Ltd.

# Management

Chairman: Doug Goss
President & CEO: Graham Downs
CFO: Larry Donaldson
COO: lan Talbot

#### anital Structure

Common Shares Outstanding:	139,581,877
Float (%):	99.00
Options Outstanding:	11,450,000
Fully Diluted Shares:	151,031,877

# Stock as of Sep 11, 2017 9:29 AM MST | Exchange: Toronto Venture Exchange

Stock do of sep 11, Ed 17 7.E7 F	in mai   Exchange. To	Tollto Telltore Exchalige	
Last Trade: Sep 11, 2017 8:11 AM MST	Local: CAD	Ch. Since Last	USD
Last Price	0.78	0.01, 1.2987%	0.64
52-Wk High	0.89	0.88	0.73
52-Wk Low	0.32	0.31	0.26
Market Cap	108.87 M	108.87 M	89.70 M



# The 28th GOLD GROUP presents Output Output





# ATLANTICGOLD

Atlantic Gold Corporation (AGB:TSXV) is developing Canada's next open pit gold mine. The Moose River Consolidated (MRC) gold project is a near term cash flow gold project with strong economics at today's gold price. A 2015 feasibility study with phase one economics (US\$1250/oz Au, FX US\$0.75): After-tax NPV5% C\$214M and 34.8% IRR. Minimum 8.5 year mine life producing ~ 87,000 oz/yr. AISC C\$690/oz Au (~US\$520/oz Au). 1.9 year after-tax payback (C\$137M). Commissioning targeted for September 2017. A focus on risk management with key differentiators: Shareholder alignment: Board and management own +35%. Track record of company builders. Upside comes from the potential to substantially increase MRC production and extend project life from: Current resources at Cochrane Hill and Fifteen Mile Stream are 850,000 ounces Au measured and indicated. Incorporate Cochrane Hill and Fifteen Mile Stream into life of mine of MRC expected Q4 2017 just after commissioning of phase one in September 2017. Expect at least one more deposit discovered from current program. String of Pearls targeted deposit strategy on key structure over 80km strike length - Oceana's Macraes analogy.

#### **IR Contact**

Sean Thompson +1 (604) 689-5564

sthompson@atlanticgoldcorporation.com

www.atlanticgoldcorporation.com

#### Address

3083-595 Burrard Street Vancouver, BC V7X 1L3 Canada

#### **Cautionary Information**

© Copyright 2017, Denver Gold Group & Atlantic Gold Corporation
Although every care has been taken to ensure that this data is accurate, Denver Gold Group cannot accept responsibility for sourcing variances, mistakes, errors or omissions or for any action taken in reliance thereon. Use of this data is governed by Denver Gold Group's Terms of Use.

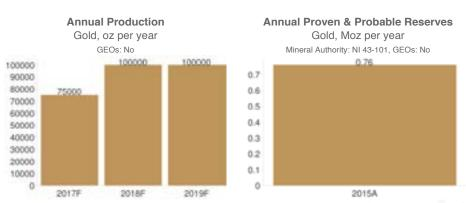
# Atlantic Gold Corporation Toronto Venture Exchange: AGB

Last Updated: September 1, 2017 - View this profile in more detail online

Developer
Gold
Canada

#### **Natue Driver**

- Key differentiators: Management own +35%. High density production drilling in open pits provide greater confidence in mine plan and resource. EPC fixed price turn key contract.
- 2015 feasibility study with phase one economics (US\$1250/oz Au, FX US\$0.75): After-tax NPV5% C\$214M and 34.8% IRR. Minimum 8.5 year mine life producing ~ 87,000 oz/yr. AISC C\$690/oz Au (~US\$520/oz Au)
- Upside comes from the potential to substantially increase MRC production and extend project life from: Current resources at Cochrane Hill and Fifteen Mile Stream



All data is attributable unless otherwise stated in footnotes. Mineral resources are exclusive of reserves unless otherwise stated in footnotes.

#### **Top Shareholders**

- · Management, Insiders & associates
- · Sprott Group of Companies
- •

# Management

Chairman: Steven Dean
CEO: Steven Dean
CFO: Chris Batalha
COO: Maryse Belanger

#### **Capital Structure**

Fully Diluted Shares:	234,925,463
Options Outstanding:	15,808,700
Convertible Debentures:	21,666,666
Warrants Outstanding:	23,102,147
Float (%):	70.00
Common Shares Outstanding:	174,347,950

#### Stock as of Sep 11, 2017 9:29 AM MST | Exchange: Toronto Venture Exchange

Market Cap	203.04 IVI	203.04 101	Z10./ZIV
Mauliat Can	263.04 M	263.04 M	216.72 N
52-Wk Low	0.76	0.77	0.63
52-Wk High	1.64	1.65	1.35
Last Price	1.49	-0.01, -0.6667%	1.23
Last Trade: Sep 11, 2017 8:44 AM MST	Local: CAD	Ch. Since Last	USE



Aurcana Corporation is a growthoriented, silver and base metal developer. The company's primary asset is the Shafter Silver Mine located in Texas. The current primary focus is preparing re-open the Shafter Mine; it was placed on care and maintenance in December 2013 due to depressed silver prices.

#### **IR Contact**

Gary Lindsey +1 (720) 273-6224 gary@strata-star.com aurcana.com

#### Address

850-789 West Pender St Vancouver, BC V6C 1H2 Canada

#### **Cautionary Information**

© Copyright 2017, Denver Gold Group & Aurcana Corp.

Although every care has been taken to ensure that this data is accurate, Denver Gold Group cannot accept responsibility for sourcing variances, mistakes, errors or omissions or for any action taken in reliance thereon. Use of this data is governed by Denver Gold Group's Terms of Use.

# Aurcana Corp.

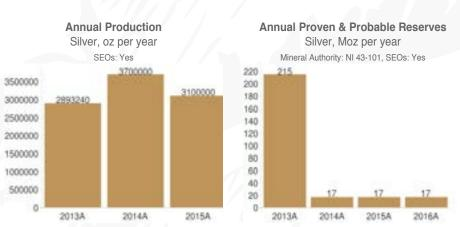
**Toronto Venture Exchange: AUN** 

Last Updated: August 9, 2017 - View this profile in more detail online



# **Value Drivers**

- · High-grade silver averaging 9.5 ounces per ton.
- Strong management team with deep mining experience.
- · Strong organic growth potential.



All data is attributable unless otherwise stated in footnotes. Mineral resources are exclusive of reserves unless otherwise stated in footnotes

# **Top Shareholders**

- OrionManagement
- Concept Capital

# C

#### Management

Chairman: Kevin Drover
CEO: Kevin Drover
CFO: Salvador Huerta

# **Capital Structure**

Common Shares Outstanding:	85,000,000
Float (%):	60.00
Fully Diluted Shares:	85,000,000

# Stock as of Sep 11, 2017 9:29 AM MST | Exchange: Toronto Venture Exchange

stock do of sep 11/ 2017 7.27	Tuni mor   Exchange. I	or onto rentare Exemange	
Last Trade: Sep 11, 2017 9:11 AM MST	Local: CAD	Ch. Since Last	USD
Last Price	0.30	0.00, 0.00%	0.25
52-Wk High	0.62	0.62	0.51
52-Wk Low	0.23	0.23	0.19
Market Cap	28.88 M	28.88 M	23.80 M









AuRico Metals is a mining development and royalty company with a 100% interest in the Kemess property in British Columbia, Canada. The Kemess property hosts the feasibility-stage Kemess Underground Gold-Copper project, the Kemess East exploration project, and the infrastructure pertaining to the past producing Kemess South mine. AuRico's royalty portfolio includes a 1.5% NSR royalty on the Young-Davidson Gold Mine and a 2% NSR royalty on the Fosterville Mine, as well as a portfolio of additional producing and pre-production royalty assets located in North America and Australia. AuRico Metals' goal is to deliver sustained value creation for the company's many stakeholders. AuRico Metals' head office is located in Toronto, Ontario, Canada.

#### **IR Contact**

John Miniotis +1 (647) 260-8867

info@auricometals.ca www.auricometals.ca

#### Address

110 Yonge Street, Suite 601 Toronto, ON M5C 1T4 Canada

#### **Cautionary Information**

© Copyright 2017, Denver Gold Group & AuRico Metals

Although every care has been taken to ensure that this data is accurate, Denver Gold Group cannot accept responsibility for sourcing variances, mistakes, errors or omissions or for any action taken in reliance thereon. Use of this data is governed by Denver Gold Group's Terms of Use.

# **AuRico Metals**

Toronto Stock Exchange: AMI

Last Updated: September 6, 2017 - View this profile in more detail online


Status:	Developer
Primary Mineral:	Gold
Secondary Mineral:	Copper
Primary Country of Operation:	Canada
Other Countries of Operation:	Australia

#### **Value Drivers**

- 100% owned, advanced-stage Kemess Underground Au/Cu project in BC 12Moz AuE (all categories) with \$1B of infrastructure in place - EA Approval Received
- Portfolio of ~20 high quality royalties ('17 royalty revenue guidance of US\$10.5 \$11.0M)
- · Numerous upcoming catalysts including: Ongoing drilling and resource update at Kemess East, progress permitting and detailed engineering at Kemess Underground, and integrated Feasibility Study

#### **Annual Proven & Probable Reserves**

Gold. Moz per vear Mineral Authority: NI 43-101, GEOs: Yes



All data is attributable unless otherwise stated in footnotes. Mineral resources are exclusive of reserves unless otherwise stated in

# **Top Shareholders**

Alamos Gold

· Donald Smith & Company, Inc. · Van Eck Associates Corporation

# Management

Chairman: CEO: COO:

Richard Colterjohn Chris Richter John Fitzgerald

#### **Capital Structure**

Common Shares Outstanding:	162,004,859
Float (%):	100.00
Fully Diluted Shares:	162,004,859

#### Stock as of Sen 11, 2017, 9-29 AM MST | Eychange: Toronto Stock Eychange

Stock as of Sep 11, 2017 3:27 Am mst   Exchange: foronto stock Exchange				
Last Trade: Sep 11, 2017 9:02 AM MST	Local: CAD	Ch. Since Last	USD	
Last Price	1.37	-0.03, -2.1429%	1.13	
52-Wk High	1.43	1.46	1.18	
52-Wk Low	0.82	0.85	0.68	
Market Cap	222.08 M	222.08 M	182.97 M	



Auryn Resources is a technically driven, capital efficient exploration company focused on delivering shareholder value through accretive project acquisition and discovery. The Company's management team is highly experienced with a record of success in the discovery, advancement and monetization of exploration assets.

Auryn has an extensive multidisciplinary technical team, a premier gold exploration portfolio and is focused on scalable high-grade gold deposits in established favourable mining jurisdictions.

# **IR Contact**

Jay Adelaar 778,729,0600 jay@aurynresources.com www.aurynresources.com

#### Address

600 -1199 West Hastings Street Vancouver, BC V6E 3T5 Canada

# **Cautionary Information**

© Copyright 2017, Denver Gold Group & Auryn Resources Although every care has been taken to ensure that this data is accurate, Denver Gold Group cannot accept responsibility for sourcing variances, mistakes, errors or omissions or for any action taken in reliance thereon. Use of this data is governed by Denver Gold Group's Terms of Use.

**Cautionary Statement Regarding** Forward Looking Statements, Including Outlook View online

# **Aurvn Resources** Toronto Stock Exchange: AUG

Last Updated: September 7, 2017 - View this profile in more detail online

Status:	Explorer
Primary Mineral:	Gold
Secondary Mineral:	Copper
Primary Country of Operation:	Canada
Other Countries of Operation:	Peru

#### **Value Drivers**

- · High-grade gold.
- Geopolitically safe jurisdictions
- · Proven technical and management team.

#### Top Shareholders

Goldcorp

· Ivan Bebek

· Shawn Wallace

# Management

Chairman: Ivan Bebek Shawn Wallace CEO: CFO: Peter Rees

COO: Michael Henrichsen

# **Capital Structure**

Common Shares Outstanding:	78,000,000
Float (%):	100.00
Options Outstanding:	4,600,000
Fully Diluted Shares:	82,600,000

# Stock as of Sep 11, 2017 9:29 AM MST | Exchange: Toronto Stock Exchange

310 th 65 01 3 cp 11/ 2 0 11 7 127 1111		3	
Last Trade: Sep 11, 2017 9:11 AM MST	Local: CAD	Ch. Since Last	USD
Last Price	2.99	-0.01, -0.3333%	2.46
52-Wk High	3.85	3.86	3.17
52-Wk Low	2.14	2.15	1.76
Market Cap	230.04 M	230.04 M	189.54 M









Balmoral Resources is a well-funded, gold-focused Canadian exploration and development company whose flagship 1,000 km2 Detour Gold Trend Project is located in the Abitibi greenstone belt of west-central Quebec, immediately east of the 20M+ounce Detour Lake Gold mine.

The Detour Trend Project hosts a number of recent gold discoveries, including the advanced-stage Bug Lake Gold Trend, comprised of the Bug North, Bug South, Bug Lower Steep, and Martiniere West gold deposits, as well as the Grasset Ni-Cu-PGE deposit.

Employing an aggressive, drill-focused exploration style in one of the world's preeminent geological and mining jurisdictions, Balmoral is following an established formula with a goal of maximizing shareholder value through the discovery and definition of highgrade, Canadian gold and base metal assets.

#### **IR Contact**

John Foulkes

+1 (604) 638-3664

jfoulkes@balmoralresources.com balmoralresources.com

#### Address

700 West Pender Street, Suite 1750 Vancouver, BC V6C 1G8 Canada

#### **Cautionary Information**

© Copyright 2017, Denver Gold Group & Balmoral Resources

Although every care has been taken to ensure that this data is accurate, Denver Gold Group cannot accept responsibility for sourcing variances, mistakes, errors or omissions or for any action taken in reliance thereon. Use of this data is governed by Denver Gold Group's Terms of Use.

Cautionary Statement Regarding Forward Looking Statements, Including Outlook View online **Balmoral Resources**Toronto Stock Exchange: BAR

Last Updated: July 19, 2017 - View this profile in more detail online

Status:	Explorer
Primary Mineral:	Gold
Secondary Mineral:	Nickel
Primary Country of Operation:	Canada

#### **Value Drivers**

- · High-grade gold deposits
- · High-grade Ni-Cu-PGE deposit
- Experienced management team

#### Top Shareholders

Darin Wagner - President and CEOM&G Investment Management

AGF Investments

#### Management

Chairman: CEO: CFO: COO:

Darin Wagner Peggy Wu

Daniel MacInnis

#### **Capital Structure**

Common Shares Outstanding:	125,499,167
Float (%):	100.00
Options Outstanding:	10,331,950
Fully Diluted Shares:	135,831,117

# Stock as of Sep 11, 2017 9:29 AM MST | Exchange: Toronto Stock Exchange

Last Trade: Sep 11, 2017 8:41 AM MST	Local: CAD	Ch. Since Last	USD
Last Price	0.65	-0.01, -1.5152%	0.54
52-Wk High	1.21	1.22	1.00
52-Wk Low	0.55	0.56	0.45
Market Cap	81.57 M	81.57 M	67.21 M



Bear Creek Mining Corporation is a leading Peru-focused silver exploration and development company with significant leverage to silver prices.
Our Corani Project is one of the largest

significant leverage to silver prices.
Our Corani Project is one of the largest and longest-life undeveloped silver deposits in the world and stands alone by virtue of its substantial base metal credits, location in a mining-friendly jurisdiction and overwhelming community support. Our Santa Ana Project arbitration case will soon conclude and we stand a considerable

chance at unlocking value from this

#### IR Contact

asset.

Barbara Henderson +1 (604) 628-1111 barb@bearcreekmining.com www.bearcreekmining.com

# Address

400 Burrard Street, Suite 1400 Vancouver, BC V6C 3A6 Canada

#### **Cautionary Information**

© Copyright 2017, Denver Gold Group & Bear Creek Mining
Although every care has been taken to ensure that this data is accurate, Denver Gold Group cannot accept responsibility for sourcing variances, mistakes, errors or omissions or for any action taken in reliance thereon. Use of this data is governed by Denver Gold Group's Terms of Use.

Cautionary Statement Regarding
Forward Looking Statements, Including
Outlook

View online

# **Bear Creek Mining**

**Toronto Venture Exchange: BCM** 

Last Updated: September 5, 2017 - View this profile in more detail online

Status:	Developer
Primary Mineral:	Silver
Secondary Mineral:	Zinc
Primary Country of Operation:	Peru

#### **Value Drivers**

- · Corani is one of the only undeveloped silver mines of its size and calibre in the world
- · Highly leveraged to silver price; significant zinc reserves
- · Corani environmental permit and LOM community agreement in place

# Top Shareholders

Wheaton Precious Metals

Mason Hill Advisors (Equinox)

Tocqueville Asset Management

# Management

Chairman: Catherine McLeod-

Seltzer

CEO: Andrew Swarthout
CFO: Steve Krause

COO: Elsiario Antunez de

Mayolo

### **Capital Structure**

Common Shares Outstanding:	103,085,064
Float (%):	40.00
Options Outstanding:	6,450,750
Fully Diluted Shares:	109,535,814

# Stock as of Sep 11, 2017 9:29 AM MST | Exchange: Toronto Venture Exchange

Last Trade: Sep 11, 2017 7:57 AM MST         Local: CAD 2.50         Ch. Since Last 2.50         USD 2.50           Last Price 2.50 3.68 3.73 3.03         3.68 3.73 3.03         3.03           52-Wk Low 1.72 1.77 1.42         1.77 1.42	010111 00 01 00p 1 1/ 2011 1121	This inter   Extending of I	oronico remitore antinonge	
<b>52-Wk High</b> 3.68 3.73 3.03	• •	Local: CAD	Ch. Since Last	USD
<u> </u>	Last Price	2.50	-0.05, -1.9608%	2.06
<b>52-Wk Low</b> 1.72 1.77 1.42	52-Wk High	3.68	3.73	3.03
	52-Wk Low	1.72	1.77	1.42
<b>Market Cap</b> 257.71 M 257.71 M 212.34 M	Market Cap	257.71 M	257.71 M	212.34 M









Blackham Resources Limited ("Blackham") is one of Australia's newest gold producers with exceptional growth opportunity. The company, which owns 100% of the famous Matilda/Wiluna operations in the prolific northern goldfield of Western Australia, commenced production in October 2016.

Production for the 8 month period from first gold pour until 30 June 2017 was 39,400 oz.

The company has a large resource of 61 Mt @ 3.1 g/t for 6.2 Moz. Reserves have now increased to > than 1.2 Moz The company now has over 3 years worth of oxide reserves.

The company recently announced the results of its Pre-Feasibility Study on the expansion of the project to process both sulphide and oxide ore. Highlights of the study included;

- \* Initial gold production 1.47 Moz over initial 9 years
- \* Open pit inventory 15 Mt @ 2.3 g/t for 1.1 Moz
- \* Underground Mining Inventory 4 Mt @ 4.7 g/t for 608 koz
- \*Expanded processing capacity up to 3.3 Mtpa (from current 1.8 Mtpa) \*Average annual gold production
- 207,000 ozpa (for first 6 years)
  \* LOM all in sustaining costs
- A\$1,058/oz or US\$836/oz
- \* Project cash flows \$571M \* Initial capex \$114M
- \* IRR 123%

# IR Contact

Jim Malone- Investor Relations Manager

+61 893226418

jim@blackhamresource.com.au www.blackhamresources.com.au

#### Address 2/28 Dia

128

2/38 Richardson Street, West Perth, Western Australia Perth, WA 6004 Australia

#### **Cautionary Information**

© Copyright 2017, Denver Gold Group & Blackham Resources
Although every care has been taken to ensure that this data is accurate, Denver Gold Group cannot

Although every care has been taken to ensure this data is accurate, Denver Gold Group cannot accept responsibility for sourcing variances, mistakes, errors or omissions or for any action

taken in reliance thereon. Use of this data is

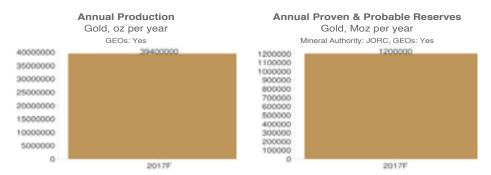
# Blackham Resources Australian Stock Exchange : BLK

Last Updated: September 6, 2017 - View this profile in more detail online

Status:	Producer
Primary Mineral:	Gold
Primary Country of Operation:	Australia

#### **Value Drivers**

- · Commenced mining July 2016. Went from PFS to mining in 16 months
- First gold pour October 2016. Produced 39,400 oz in first 8 months
- Completed PFS in August 2017 . PFS confirms robust economics for +200kozpa long mine life operation



All data is attributable unless otherwise stated in footnotes. Mineral resources are exclusive of reserves unless otherwise stated in footnotes.

#### **Top Shareholders**

- Retail Investors -56%
- Institutional Europe & UK- 16%
- Institutional Australia & NZ- 14%

#### Management

Chairman: Milan Jerkovic
CEO: Bryan Dixon
CFO: Anthony Reccechi
COO: Mr Richard Boffey

# **Capital Structure**

Common Shares Outstanding:	339,000,000
Float (%):	100.00
Options Outstanding:	290,000,000
Fully Diluted Shares:	629,000,000

Stock as of Sep 11, 2017 9:29 AM MST

Local: AUD



Bluestone owns a 100% interest in the Cerro Blanco Gold and Mita Geothermal Projects located 160 km southeast of Guatemala City in Guatemala. Cerro Blanco is one of the world's highest grade undeveloped gold projects that is fully permitted for production.

The Cerro Blanco Project economics as disclosed in the Company's press release dated February 7, 2017 announcing the results of its Preliminary Economic Assessment ("PEA") and updated mineral resource estimate for Cerro Blanco indicate a rapid pay-back, high margin. underground mining project with robust economics in the current gold price environment. At a gold price of US\$1,250/oz, the Cerro Blanco base case estimate generates an after-tax net present value at a 5% discount rate of US\$317 million and an internal rate of return of 43.9%. The proposed mine is expected to operate over a nine year mine-life with total gold and silver production of approximately 952,000 ounces and 3,141,000 ounces, respectively. Initial capital expenditures to fund construction and commissioning is estimated at US\$170.8 million. The all-in sustaining cash costs (as defined per World Gold Council guidelines, less corporate general and administration costs) is estimated to be US\$490 per ounce of gold produced.

#### IR Contact

Darren Klinck 604-646-4534 info@bluestoneresources.ca www.bluestoneresources.ca

#### **Address**

1020 - 800 West Pender Street Vancouver, BC V6C 2V6 Canada

#### **Cautionary Information**

© Copyright 2017, Denver Gold Group & Bluestone Resources
Although every care has been taken to ensure that this data is accurate, Denver Gold Group cannot accept responsibility for sourcing variances, mistakes, errors or omissions or for any action taken in reliance thereon. Use of this data is governed by Denver Gold Group's Terms of Use.

Cautionary Statement Regarding Forward Looking Statements, Including Outlook

View online

# **Bluestone Resources**

Toronto Venture Exchange : BSR

Last Updated: August 25, 2017 - View this profile in more detail online

Status:	Developer
Primary Mineral:	Gold
Secondary Mineral:	Silver
Primary Country of Operation:	Guatemala

#### **Value Drivers**

- One of the world's highest grade undeveloped gold projects that is fully permitted for production
- The Preliminary Economic Assessment for Cerro Blanco indicates a rapid pay-back, high margin, underground operation
- Proven leadership team to advance the project and a strong shareholder base to support development

#### Top Shareholders

Franklin

Lundin Family Trust

• M&G

# Management

Chairman: John Robins
President & CEO: Darren Klinck
CFO: Peter Hemstead

#### Capital Structure

63,815,560
60.00
10,216,723
5,000,000
79,032,283

# Stock as of Sep 11, 2017 9:29 AM MST | Exchange: Toronto Venture Exchange

Last Trade: Dec 28, 2016 1:17 PM MST	Local: CAD	Ch. Since Last	USD
Last Price	0.10	0.00, 0.00%	0.08
52-Wk High	0.14	0.14	0.12
52-Wk Low	0.08	0.08	0.07
Market Cap	0.00	0.00	0.00









Canadian-based exploration and mine development company with gold, silver and copper mineral exploration projects in the highly prolific 'Mining Triangle' of northeastern Nicaragua. Calibre is advancing the exciting 100% owned Santa Maria low sulphidation epithermal vein system and Primavera gold-copper porphyry with additional ongoing exploration on the Eastern Borosi Concessions and Siuna Gold Project funded by IAMGOLD and Centerra Gold.

#### **IR Contact**

Ryan King +1 (604) 628-1012 rking@calibremining.com www.calibremining.com

#### **Address**

Suite 413 - 595 Burrard Street Vancouver, BC V7X 1J1 Canada

#### **Cautionary Information**

© Copyright 2017, Denver Gold Group & Calibre Mining

Although every care has been taken to ensure that this data is accurate, Denver Gold Group cannot accept responsibility for sourcing variances, mistakes, errors or omissions or for any action taken in reliance thereon. Use of this data is governed by Denver Gold Group's Terms of Use.

Cautionary Statement Regarding
Forward Looking Statements, Including
Outlook
View online

**Calibre Mining**Toronto Venture Exchange : CXB

Last Updated: September 7, 2017 - View this profile in more detail online

Status:	Explorer
Primary Mineral:	Gold
Secondary Mineral:	Copper
Primary Country of Operation:	Nicaragua

#### **Value Drivers**

- Continued exploration and drilling in 2017 on 100%-owned Santa Maria and Primavera Gold projects
- Previous Primavera Gold-Copper results included Discovery drill hole PR-11-02: 261.7 m grading 0.78 g/t Au, 0.30% Cu - follow up drilling underway
- Solid shareholder base; Management 9%, Pierre Lassonde 12%, B2Gold 17%

# Top Shareholders

B2Gold Corp.
 Pierre Lassonde
 Management
 CEO:
 CFO:
 Kristian Dagsaan

Management

### **Capital Structure**

312,671,418
50.00
50,700,000
19,400,000
382,771,418

# Stock as of Sep 11, 2017 9:29 AM MST | Exchange: Toronto Venture Exchange

Last Trade: Sep 8, 2017 11:49 AM MST	Local: CAD	Ch. Since Last	USD
Last Price	0.16	0.00, 0.00%	0.13
52-Wk High	0.30	0.30	0.25
52-Wk Low	0.10	0.10	0.08
Market Cap	50.03 M	50.03 M	41.22 M



Cardinal Resources Limited (ASX: CDV, TSX: CDV) is an African gold-focused exploration and development company which holds interests in tenements within Ghana, West Africa. The Company is focused on the development of the Namdini project through a resource expansion drilling programme, pre?feasibility studies, detailed metallurgical test work and process flowsheet studies. Exploration activity is also underway on the Company's Bolgatanga and Subranum Projects.

# **IR Contact**

Alec Rowlands +16472561922 alec@cardinalresources.com.au www.cardinalresources.com.au

#### Address

Suite 1, 28 Ord Street, West Perth, WA, 6005, Australia, AND, The Exchange Tower, Suite 1822, 130 King Street West Toronto, ON M5X 1E3 Canada

#### **Cautionary Information**

© Copyright 2017, Denver Gold Group & Cardinal Resources
Although every care has been taken to ensure that this data is accurate, Denver Gold Group cannot accept responsibility for sourcing variances, mistakes, errors or omissions or for any action taken in reliance thereon. Use of this data is governed by Denver Gold Group's Terms of Use.

Cautionary Statement Regarding
Forward Looking Statements, Including
Outlook
View online

# **Cardinal Resources**

Australian Stock Exchange : CDV

Last Updated: August 25, 2017 - View this profile in more detail online

Status:	Developer
Primary Mineral:	Gold
Primary Country of Operation:	Ghana

#### **Value Drivers**

- · Maiden 4M ounce Mineral Resource
- Dual listed ASX TSX (code: CDV)
- Namdini gold deposit significant mineralised system of up to 300m in width and extending over 1km.

# Top Shareholders Management

Bank of Nova Scotia - Dynamic Fund (Canada) Chairman: Kevin Tomlinson
 Van Eck Associates Corp (USA) CEO: Archie Koimtsidis
 Gold Fields (Australia) CFO: Derrick Weyrauch

#### **Capital Structure**

Common Shares Outstanding:	350,529,559
Float (%):	350,353,951.00
Warrants Outstanding:	116,682,937
Fully Diluted Shares:	467,212,496









Condor Gold plc was admitted to AIM on 31st May 2006 and is cross-traded in the U.S. on the OTCQX Best Market under the symbol CNDGF. The Company is a gold exploration and development company with a focus on Nicaragua in Central America.

Condor completed a Pre-Feasibility Study (PFS) and two Preliminary Economic Assessments (PEA) on La India Project in Nicaragua in December 2014. The PFS details an open pit gold mineral reserve of 6.9 Mt at 3.0 g/t gold for 675,000 oz gold producing 80,000 oz gold p.a. for 7 years. The PEA for the open pit only scenario details 100,000 oz gold production p.a. for 8 years whereas the PEA for a combination of open pit and underground details 140,000 oz gold production p.a. for 8 years. La India Project contains a total attributable mineral resource of 18.08 Mt at 4.0 g/t for 2.31 M oz gold and 2.68 M oz silver at 6.2 g/t to the CIM Code.

#### **IR Contact**

Verity Orsborn +44 (20) 7493-2784 vorsborn@condorgold.com www.condorgold.com

#### Address

132

7th floor, 39 St. James's Street London SW1A 1JD United Kingdom

# **Cautionary Information**

© Copyright 2017, Denver Gold Group & Condor Gold

Although every care has been taken to ensure that this data is accurate, Denver Gold Group cannot accept responsibility for sourcing variances, mistakes, errors or omissions or for any action taken in reliance thereon. Use of this data is governed by Denver Gold Group's Terms of Use.

# **Condor Gold**London Stock Exchange : CNR

Last Updated: August 24, 2017 - View this profile in more detail online

Status:	Explorer
Primary Mineral:	Gold
Secondary Mineral:	Gold
Primary Country of Operation:	Nicaragua

#### **Value Drivers**

- High grade 2.4M oz gold at 4.0g/t gold
- Final phase of permitting a base case 2,800tpd processing plant, 100,000 oz gold p.a.
- · Adding another 1m to 2m oz gold and proving a major gold district

# Top Shareholders Management

Ross Beaty
 International Finance Corporation
 Oracle Management Ltd
 CFO:

 Andrew Pearce
 Dave Crawford

#### **Capital Structure**

Common Shares Outstanding:	61,365,382
Float (%):	88.55
Fully Diluted Shares:	61,365,382

# Stock as of Sep 11, 2017 9:29 AM MST | Exchange: London Stock Exchange

Last Trade: Jun 16, 2017 10:09 AM MST	Local: GBP	Ch. Since Last	CAD
Last Price	0.59	0.00, 0.00%	0.94
52-Wk High	0.82	0.82	1.31
52-Wk Low	0.44	0.44	0.71
Market Cap	36.21 M	36.21 M	57.88 M



Contact Gold is a gold exploration company focused on leveraging its properties, people, technology and capital to make district scale gold discoveries in Nevada. Contact Gold's extensive land holdings are on the prolific Carlin and Independence gold trends which host numerous gold deposits and mines. Contact Gold's land position is comprised of 24,772 hectares (247 square kilometres) of target rich mineral tenure which hosts numerous known gold occurrences, ranging from early- to advancedexploration and resource definition stage.

Contact Gold is focused on the Pony Creek, Dixie Flats and North Star properties which are located on the southern Carlin trend to the south of Newmont Mining's Rain and Emigrant mines and flank Gold Standard Ventures' Railroad-Pinion Project. This portion of the Carlin trend is widely considered to be the most underexplored area on the trend. The properties host Carlin type gold systems and numerous targets that have been the subject of intermittent exploration campaigns including approximately 200 drill holes and historic resource estimates

Contact is well capitalized with a strong treasury to fund its exploration programs. Its shareholders include Waterton Global Resource Management, Goldcorp and several leading mining focused institutional investors.

#### **IR Contact**

IR at Contact 4163715115 info@ContactGold.com www.contactgold.com

#### Address

Suite 1400, 400 Burrard Street Vancouver, BC V6C 3A6 Canada

#### **Cautionary Information**

© Copyright 2017, Denver Gold Group & Contact Gold
Although every care has been taken to ensure that this data is accurate, Denver Gold Group cannot accept responsibility for sourcing variances,

this data is accurate, Denver Gold Group cannot accept responsibility for sourcing variances, mistakes, errors or omissions or for any action taken in reliance thereon. Use of this data is governed by Denver Gold Group's Terms of Use.

**Cautionary Statement Regarding** 

### **Contact Gold**

Toronto Venture Exchange : C

Last Updated: August 22, 2017 - View this profile in more detail online

Status:	Explorer
Primary Mineral:	Gold
Primary Country of Operation:	United States

#### **Value Drivers**

- · Advanced exploration on strategic land position on South Carlin Trend
- Highly Experienced Team
- Strong shareholder (Goldcorp, Waterton)

#### Top Shareholders

Waterton Global Resource Managment

· Goldcorp Inc.

Sentry Investments

#### Management

Chairman: John Dorward
President & CEO: Matthew Lennox-King
CFO: John Wenger

#### **Capital Structure**

Common Shares Outstanding:	50,134,497
Float (%):	35.00
Restricted Stock Units:	100,000
Convertible Debentures:	10,300,000
Options Outstanding:	3,200,000
Fully Diluted Shares:	63,734,497

### Stock as of Sep 11, 2017 9:29 AM MST | Exchange: Toronto Venture Exchange

JUCK 03 01 Jep 11, 2017 7.2	7 Am moi   Lacilolige. I	ordino venture Exchange	
Last Trade: Sep 11, 2017 7:52 AM MST	Local: CAD	Ch. Since Last	USD
Last Price	0.78	0.00, 0.00%	0.64
52-Wk High	1.10	1.10	0.91
52-Wk Low	0.68	0.68	0.56
Market Cap	0.00	0.00	0.00

Forward Looking Statements, Including Outlook
View online









Corvus Gold is a well-financed junior exploration gold company driven by an experienced management team. The Company's main focus and efforts is in the advancement of the 100% owned Nevada, North Bullfrog and Mother Lode projects approximately 120 miles northwest of Las Vegas. Both projects have advantages which include an adjacent major highway. power corridor, established water right, nearby skilled workforce and a large land package

A resource estimate and Preliminary Economic Assessment (PEA) for the North Bullfrog project incorporating the new YellowJacket high-grade discovery was released in mid-2015. Highlights of the PEA include a project that produces 1.2M Au oz's over 10 years with an average cash cost of \$635/ Au oz with an initial capex of \$175M and an NPV (5% post-tax) of \$246M, an IRR of 38% @ \$1,200/Au oz (all figures in USD). A completed follow-up 20,000 metres drill program will be used to calculate an updated resource estimate and preliminary economic assessment in the fall of 2017.

In September 2017, the Company will commence an exploration drill program at the newly acquired Mother Lode project. It will be the first extensive drill program at the project in almost 30 years which will consist of 13,000 metres and 3 drill rigs. The goal of the first phase of drilling will be to confirm the historic (non NI-43-101) resource of 8.5Mt @ 1.6 g/t gold totaling 430,000 oz's and determine the expansion potential for the underexplored areas within the project.

#### IR Contact

Rvan Ko +1 (604) 638-3246 rko@corvusgold.com www.corvusgold.com

### Address

700 West Pender Street, Suite 1750 Vancouver, BC V6C1G8

#### Corvus Gold Inc.

Toronto Stock Exchange: KOR

Last Updated: August 22, 2017 - View this profile in more detail online

Status:	Explorer
Primary Mineral:	Gold
Secondary Mineral:	Silver
Primary Country of Operation:	United States
Other Countries of Operation:	Canada

#### Value Drivers

- New gold-silver discovery
- Politically stable jurisdiction of Nevada
- · Low cap-ex for initial production

#### Top Shareholders

· Tocqueville Asset Management · Anglogold Ashanti Limited · Coeur Mining Inc

Management Chairman: Catherine Gignac Jeffrey Pontius Peggy Wu Carl Brechtel

#### **Capital Structure**

Common Shares Outstanding:	99,779,582
Float (%):	15.00
Options Outstanding:	6,696,000
Fully Diluted Shares:	106,475,582

CEO:

CFO:

COO:

#### Stock as of Sep 11, 2017 9:29 AM MST | Exchange: Toronto Stock Exchange

Last Trade: Sep 11, 2017 9:06 AM MST	Local: CAD	Ch. Since Last	USD
Last Price	0.79	-0.01, -1.25%	0.65
52-Wk High	0.97	0.98	0.80
52-Wk Low	0.50	0.51	0.41
Market Cap	78.66 M	78.66 M	64.81 M

© Copyright 2017, Denver Gold Group & Corvus Gold Inc.

Although every care has been taken to ensure that this data is accurate, Denver Gold Group cannot accept responsibility for sourcing variances, mistakes, errors or omissions or for any action taken in reliance thereon. Use of this data is governed by Denver Gold Group's Terms of Use.

**Cautionary Statement Regarding** Forward Looking Statements, Including **Outlook** View online

# DALRADIAN RESOURCES

Dalradian Resources is a TSX and AIM listed mineral development and exploration Company focused on advancing the high-grade Curraghinalt gold deposit in Northern Ireland.

Dalradian has over 120,000 hectares of property in Northern Ireland and has invested a significant amount of capital to complete 130,000 metres of drilling and geotechnical work to date. As well, 1,700 meters of exploratory underground development, including 3 test stopes, has been completed.

The main priority is to build a mine at Curraghinalt and Dalradian continues to work on this goal. An Economic and Social Impact Assessment Report and Planning (Permitting) Application are expected to be submitted in late 2017. Additional permitting studies and stakeholder relations activities are also underway in support of building a mine.

### IR Contact

Marla Gale +1 (416) 583-5600 investor@dalradian.com www.dalradian.com

### Address

207 Queen's Quay West, Suite 416 Toronto, ON M5J1A7 Canada

### **Cautionary Information**

© Copyright 2017, Denver Gold Group & Dalradian Resources Inc. Although every care has been taken to ensure that this data is accurate, Denver Gold Group cannot accept responsibility for sourcing variances. mistakes, errors or omissions or for any action taken in reliance thereon. Use of this data is governed by Denver Gold Group's Terms of Use.

**Cautionary Statement Regarding** Forward Looking Statements, Including Outlook View online

# Dalradian Resources Inc. Toronto Stock Exchange : DNA

Last Updated: September 7, 2017 - View this profile in more detail online

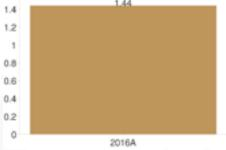
Status:	Developer
Primary Mineral:	Gold
Primary Country of Operation:	United Kingdom

#### **Value Drivers**

- · Experienced management and board track record of discovery, development and production
- · High-grade, high-margin, low-cost project
- · Located in mining friendly jurisdiction

# **Annual Proven & Probable Reserves**

Gold, Moz per year Mineral Authority: NI 43-101, GEOs: No



All data is attributable unless otherwise stated in footnotes. Mineral resources are exclusive of reserves unless otherwise stated in footnotes.

#### Top Shareholders

M&G Investment Management

· Blackrock, Inc.

Ross Beatty

#### Management

Chairman: Jim Rutherford President & CEO: Patrick F.N. Anderson CFO: Keith McKay COO: Eric Tremblay

#### **Capital Structure**

Common Shares Outstanding:	280,255,821
Float (%):	43.80
Warrants Outstanding:	21,260,975
Restricted Stock Units:	1,885,000
Options Outstanding:	10,116,666
Fully Diluted Shares:	313,518,462

#### Stock as of Sep 11, 2017 9:29 AM MST | Exchange: Toronto Stock Exchange

	TIEV THIS INDI	oronico otoek Exemonge	
Last Trade: Sep 11, 2017 8:53 AM MST	Local: CAD	Ch. Since Last	USD
Last Price	1.63	-0.04, -2.3952%	1.34
52-Wk High	1.78	1.82	1.47
52-Wk Low	1.06	1.10	0.87
Market Cap	430.60 M	430.60 M	354.78 N
Last Price 52-Wk High 52-Wk Low	1.78 1.06	1.82 1.10	354

**Cautionary Information** 



# DENVER GOLD GROUP presents The 28th GOLD FORUM





Eastmain is a Canadian exploration company with 100% interest in the Eau Claire and Eastmain Mine gold deposits, both of which are located within the emerging James Bay gold district in Quebec. Eau Claire, the Company's core asset, has access to superior infrastructure within a favourable mining jurisdiction.

Eastmain also holds a pipeline of exploration projects in this new Canadian mining district, including being a partner in the Éléonore South Joint Venture.

# **IR Contact**

Alison Dwoskin 6473473735

dwoskin@eastmain.com www.eastmain.com

# Address

120 Adelaide St. West, Suite 2400 Toronto, ON M5H 1T1 Canada

# **Cautionary Information**

© Copyright 2017, Denver Gold Group & Eastmain Resources

Although every care has been taken to ensure that this data is accurate, Denver Gold Group cannot accept responsibility for sourcing variances, mistakes, errors or omissions or for any action taken in reliance thereon. Use of this data is governed by Denver Gold Group's Terms of Use.

Cautionary Statement Regarding Forward Looking Statements, Including Outlook

View online

# **Eastmain Resources**Toronto Stock Exchange : ER

Last Updated: September 1, 2017 - View this profile in more detail online

Status:	Explorer
Primary Mineral:	Gold
Primary Country of Operation:	Canada
Other Countries of Operation:	Canada

# **Value Drivers**

- THE TRIANGLE OF SUCCESS; 3 Key Gold Projects: Eau Claire Deposit, Eastmain Mine Project, Eleonore South JV
- · Leading exploration company in James Bay, Quebec
- · District potential, in infrastructure-rich emerging gold camp

op Shareholders	Management
-----------------	------------

Polygon
 Eldorado Gold (Integra Gold)
 RBC Global Asset Management
 Chairman: Laurence (Laurie) Curtis
 CEO: Claude F. Lemasson
 Joe Fazzini

# **Capital Structure**

Common Shares Outstanding:	193,011,814
Float (%):	96.00
Warrants Outstanding:	6,899,999
Options Outstanding:	10,153,605
Fully Diluted Shares:	210,065,418

# Stock as of Sep 11, 2017 9:29 AM MST | Exchange: Toronto Stock Exchange

Last Trade: Sep 11, 2017 9:00 AM MST	Local: CAD	Ch. Since Last	USD
Last Price	0.37	-0.01, -2.6667%	0.30
52-Wk High	0.97	0.98	0.80
52-Wk Low	0.30	0.31	0.25
Market Cap	70.45 M	70.45 M	58.05 M



Ely Gold is focused on developing recurring cash flow streams through the accumulation and creation of royalty interests and option contracts on precious metals properties. Currently focused in Nevada and the Western United States, our development efforts draw on an extensive proprietary geological database to acquire and enhance an extensive portfolio of unencumbered properties. We maximize each property's potential for acquisition through claim consolidation and data enhancement to provide our partners with large drill ready projects. Our business model offers partners an option to control 100% of a property while reserving significant royalty interests. Ely Gold's current portfolio contains 18 deeded royalties, 16 optioned properties, and 24 properties available for sale. The counter-parties to our royalty and option portfolio includes major gold companies, producing juniors and some of the best exploration teams in the mining industry.

#### IR Contact

Joanne Jobin, Investor Relations Officer

+1 (972) 803-3087 ir@elygoldinc.com www.elygoldinc.com

#### Address

2833 - 595 Burrard Street, PO Box 49195 Vancouver, BC V7X 1K8 Canada

#### **Cautionary Information**

© Copyright 2017, Denver Gold Group & Ely Gold

Although every care has been taken to ensure that this data is accurate, Denver Gold Group cannot accept responsibility for sourcing variances, mistakes, errors or omissions or for any action taken in reliance thereon. Use of this data is governed by Denver Gold Group's Terms of Use.

Cautionary Statement Regarding Forward Looking Statements, Including Outlook

View online

# **Ely Gold**Toronto Venture Exchange : ELY

Last Updated: September 7, 2017 - View this profile in more detail online

Status:	Royalty / Streaming
Primary Mineral:	Gold
Secondary Mineral:	Silver
Primary Country of Operation:	United States

#### **Value Drivers**

- -
- -

# Top Shareholders Management

The majority of Ely Gold shares are currently held by high net worth investors
 CEO: Trey Wasser
 Scott Kelly

#### Capital Structure

Common Shares Outstanding:	76,055,475
Float (%):	100.00
Warrants Outstanding:	9,000,000
Options Outstanding:	5,325,000
Fully Diluted Shares:	90,380,475

# Stock as of Sep 11, 2017 9:29 AM MST | Exchange: Toronto Venture Exchange

2017 1:58 PM MST       Last Price     0.13     0.00, 0.00%     0.10       52-Wk High     0.27     0.27     0.22       52-Wk Low     0.11     0.11     0.11     0.09	Stock as of sep 11, 2017 3:23 AM	MST   EXCIIALIGE: TOTOL	ito venture excitatige	
52-Wk High       0.27       0.27       0.22         52-Wk Low       0.11       0.11       0.09		Local: CAD	Ch. Since Last	USD
<b>52-Wk Low</b> 0.11 0.11 0.09	Last Price	0.13	0.00, 0.00%	0.10
	52-Wk High	0.27	0.27	0.22
<b>Market Cap</b> 9.51 M 9.51 M 7.83 M	52-Wk Low	0.11	0.11	0.09
	Market Cap	9.51 M	9.51 M	7.83 M









Erdene Resource Development (TSX:ERD) is a Canada-based resource company focused on the acquisition, exploration, and development of base and precious metals in underexplored and highly prospective Mongolia. Exploration success has led to the discovery and definition of several 100%-owned prospects and deposits including the Company's flagship and newly discovered, high-grade, near-surface Bayan Khundii gold project where two drill rigs are currently operational as the Company moves the project toward its maiden resource estimate; the 5.6 km long Altan Nar goldpolymetallic mineralized trend that is host to 18 targets; the Altan Arrow goldsilver prospect; and the Zuun Mod molybdenum-copper deposit. In addition to the above properties, the Company has an Alliance with Teck Resources Limited on regional coppergold exploration in the prospective Trans Altai region of southwest Mongolia.

#### **IR Contact**

Dawson Brisco 902-423-6419 dbrisco@erdene.com www.erdene.com

#### Address

99 Wyse Road, Suite 1480 Dartmouth, NS B3A-4S5 Canada

#### **Cautionary Information**

© Copyright 2017, Denver Gold Group & Erdene Resource Development
Although every care has been taken to ensure that this data is accurate, Denver Gold Group cannot accept responsibility for sourcing variances, mistakes, errors or omissions or for any action taken in reliance thereon. Use of this data is governed by Denver Gold Group's Terms of Use.

Cautionary Statement Regarding Forward Looking Statements, Including Outlook View online

# **Erdene Resource Development**

Toronto Stock Exchange : ERD

Last Updated: September 1, 2017 - View this profile in more detail online

Status:	Explorer
Primary Mineral:	Gold
Primary Country of Operation:	Mongolia

#### **Value Drivers**

- Bayan Khundii is one of the industry's top new gold discoveries, and is moving toward a maiden resource estimate
- Bayan Khundii is one of several gold projects in Erdene's emerging new gold district in Southwest Mongolia
- \$13.8 million bought deal financing in February 2017

#### Top Shareholders

Erdene Management and Directors - 11%Institutional Holders - 25% (top holder - 8.7%)

• Teck Resources - 9%

# Management

Chairman: J. C. (Chris) Cowan
CEO: Peter C. Akerley
CFO: Ken MacDonald

#### Capital Structure

Common Shares Outstanding:	145,963,086
Float (%):	100.00
Warrants Outstanding:	1,075,324
Options Outstanding:	9,500,000
Fully Diluted Shares:	156,538,410

# Stock as of Sep 11, 2017 9:34 AM MST | Exchange: Toronto Stock Exchange

Last Trade: Sep 11, 2017 9:16 AM MST	Local: CAD	Ch. Since Last	USD
Last Price	0.86	0.01, 1.1765%	0.71
52-Wk High	1.40	1.39	1.15
52-Wk Low	0.33	0.32	0.27
Market Cap	125.53 M	125.53 M	103.43 M



Euro Sun is a mining company focused on the development of its 100%-owned Rovina Valley gold and copper project located in west-central Romania. Rovina Valley is the second largest gold deposit in Europe.

# **IR Contact**

Caroline Arsenault 416-309-4299 info@eurosunmining.com www.eurosunmining.com

# Address

65 Queen Street West, Suite 800 Toronto, ON M5H-2M5 Canada

# **Cautionary Information**

© Copyright 2017, Denver Gold Group & Euro Sun Mining Inc.

Although every care has been taken to ensure that this data is accurate, Denver Gold Group cannot accept responsibility for sourcing variances, mistakes, errors or omissions or for any action taken in reliance thereon. Use of this data is governed by Denver Gold Group's Terms of Use.

Cautionary Statement Regarding Forward Looking Statements, Including Outlook

View online

# **Euro Sun Mining Inc.**Toronto Stock Exchange : ESM

Last Updated: September 7, 2017 - View this profile in more detail online

Status:	Developer
Primary Mineral:	Gold
Secondary Mineral:	Copper
Primary Country of Operation:	Romania

# **Value Drivers**

- · Rovina Valley project in Romania is the second-largest gold deposit in Europe.
- New Management & Board as of May 2016 Strong technical team with extensive mine development and operations experience.
- New Focus Brazilian project divested in April 2016. Now 100% dedicated to advancing the Rovina Valley project.

# Top Shareholders Management

•	Chairman:	Peter Tagliamonte
• ./////	CEO:	G. Scott Moore
·	CFO:	Paul Bozoki
	C00:	Les Kwasik

# **Capital Structure**

Common Shares Outstanding:	50,001,183
Float (%):	50.00
Fully Diluted Shares:	50,001,183

# Stock as of Sep 11, 2017 9:36 AM MST | Exchange: Toronto Stock Exchange

Stock as of Sep 11, 2017 7:30 Am mst   Exchange: Toronto Stock Exchange			
Last Trade: Sep 11, 2017 9:10 AM MST	Local: CAD	Ch. Since Last	USD
Last Price	1.77	0.01, 0.5682%	1.46
52-Wk High	2.02	2.01	1.66
52-Wk Low	0.65	0.64	0.54
Market Cap	88.50 M	88.50 M	72.92 M









GFG Resources Inc. is a publicly traded precious metals exploration company headquartered in Saskatoon, Saskatchewan, Canada, whose shares trade on the TSX Venture Exchange (GFG) and on the OTCQB (GFGSF). The Company controls 100% of the Rattlesnake Hills Gold Project, a district scale gold exploration project located approximately 100 kilometres southwest of Casper, Wyoming, U.S. The geologic setting, alteration and mineralization seen in the Rattlesnake Hills are similar to other gold deposits of the Rocky Mountain alkaline province which, collectively, have produced over 50 million ounces of gold.

#### **IR Contact**

Marc Lepage 3069310930 marc@gfgresources.com www.gfgresources.com

# Address

202 - 640 Broadway Ave Saskatoon, SK S7N 1A9 Canada

# **Cautionary Information**

© Copyright 2017, Denver Gold Group & GFG Resources Inc.

Although every care has been taken to ensure that this data is accurate, Denver Gold Group cannot accept responsibility for sourcing variances, mistakes, errors or omissions or for any action taken in reliance thereon. Use of this data is governed by Denver Gold Group's Terms of Use.

Cautionary Statement Regarding
Forward Looking Statements, Including
Outlook
View online

**GFG Resources Inc.**Toronto Venture Exchange : GFG

Last Updated: September 1, 2017 - View this profile in more detail online

Status:	Explorer
Primary Mineral:	Gold
Primary Country of Operation:	United States

#### Value Driver

- Aggressive 15km drilling program at the recently consolidated Rattlesnake Hills Gold District (33,500 acres) in Wyoming
- Geology analogous to Cripple Creek (Newmont) and Wharf (Coeur) gold mines
- Impressive grades at surface and depth from 80km of historic drilling: 405m of 1.31 g/t Au (from surface); 56m of 9.73 g/t Au.

Top Shareholders	Management

Medalist Capital
 US Global Investors
 Sentry Investments
 Chairman: Patrick Downey
 Brian Skanderbeg
 Rick Johnson

#### **Capital Structure**

Common Shares Outstanding:	50,337,676
Float (%):	85.00
Options Outstanding:	2,100,000
Fully Diluted Shares:	52,437,676

# Stock as of Sep 11, 2017 9:29 AM MST | Exchange: Toronto Venture Exchange

Last Trade: Sep 11, 2017 9:14 AM MST	Local: CAD	Ch. Since Last	USD
Last Price	0.69	0.00, 0.00%	0.57
52-Wk High	1.80	1.80	1.48
52-Wk Low	0.49	0.49	0.40
Market Cap	34.73 M	34.73 M	28.62 M



Gold Standard Ventures Corp. (NYSE AMERICAN: GSV, TSX-V: GSV) is an advanced stage, gold exploration company focused on district scale, gold discoveries in Nevada. The company owns district scale projects, the Railroad-Pinion and Lewis projects, on Nevada's Carlin and Battle Mountain Trends respectively. The company's flagship project is the Railroad-Pinion gold project, at which the company has consolidated the second largest contiguous land package (208 sq.km) on the Carlin Trend, as well as making discoveries at: North Bullion, Bald Mountain and North Dark Star. Railroad-Pinion now hosts NI 43-101 compliant, nearsurface, oxide gold resources at the Pinion Deposit and the Dark Star Deposit. The resources offer potential near-term development options, while the numerous discoveries illustrate the project's district scale. The company has commenced a 48,800m drill program for 2017.

#### **IR Contact**

Mark McCartney +1 (604) 669-5702 mark@goldstandardv.com www.goldstandardv.com

# **Address**

Suite 610, 815 W.Hastings Street Vancouver, BC V6C 1B4 Canada

#### **Cautionary Information**

© Copyright 2017, Denver Gold Group & Gold Standard Ventures Corp.

Although every care has been taken to ensure that this data is accurate, Denver Gold Group cannot accept responsibility for sourcing variances, mistakes, errors or omissions or for any action taken in reliance thereon. Use of this data is governed by Denver Gold Group's Terms of Use.

Cautionary Statement Regarding
Forward Looking Statements, Including
Outlook
View online

# **Gold Standard Ventures Corp.**

New York Stock Exchange : GSV

Last Updated: September 5, 2017 - View this profile in more detail online

Status:	Explorer
Primary Mineral:	Gold
Primary Country of Operation:	United States

#### **Value Drivers**

- GSV controls the second largest land package within the most prolific gold mining belt in the Western Hemisphere – the Carlin Gold Trend, Nevada.
- The project hosts two near-surface oxide gold deposits, Dark Star and Pinion, as well as the high grade North Bullion deposit.
- The company's largest ever exploration is currently underway, 48,800m targeting resource expansion and new discoveries.

# Top Shareholders Management

OceanaGold Corp.
 FCMI
 Goldcorp
 Goldcorp
 CFO:
 Mike Waldkirch

#### **Capital Structure**

Common Shares Outstanding:	233,380,671
Float (%):	100.00
Options Outstanding:	7,000,000
Fully Diluted Shares:	240,380,671

#### Stock as of Sep 11, 2017 9:29 AM MST | Exchange: New York Stock Exchange

Last Trade: Sep 11, 2017 9:13 AM MST	Local: USD	Ch. Since Last	CAD
Last Price	1.87	-0.06, -3.1088%	2.27
52-Wk High	2.95	3.01	3.58
52-Wk Low	1.49	1.55	1.81
Market Cap	436.42 M	436.42 M	529.69 M









Golden Predator Mining Corp. is a wellfunded gold exploration company focused on its 3 Aces Project in Canada's Yukon. The 357 km2 land package includes at least 6 mineralized areas, all located within and along favorable stratigraphic and structural zones that extend over 35km along trend. The 2017 drill program is focused on the year-round road and bridge accessible Central Core Area, host to numerous high-grade gold in quartz veins. We have made great progress and with our bridge and roads in place are advancing our highgrade gold discoveries with over 150 holes drilled in the last 12 months. Results such as 8m of 50 g/t, 7.5m of 33 g/t and 39m of 13 g/t gold are not unusual from the multiple veins traversing the central 11 sq km mineralized area. The Company's projects are in a favorable, low-risk jurisdiction, and with proven management and an experienced technical team.

#### **IR Contact**

Angela Aydon 604-260-0289 aaydon@goldenpredator.com www.goldenpredator.com

# Address

250-200 Burrard Street Vancouver, BC V6C3L6 Canada

#### **Cautionary Information**

© Copyright 2017, Denver Gold Group & Golden Predator

Although every care has been taken to ensure that this data is accurate, Denver Gold Group cannot accept responsibility for sourcing variances, mistakes, errors or omissions or for any action taken in reliance thereon. Use of this data is governed by Denver Gold Group's Terms of Use.

Cautionary Statement Regarding Forward Looking Statements, Including Outlook

View online

# **Golden Predator**

**Toronto Venture Exchange : GPY** 

Last Updated: September 7, 2017 - View this profile in more detail online

Information is qualified - read footnotes

Status:	Explorer
Primary Mineral:	Gold
Primary Country of Operation:	Canada
Other Countries of Operation:	Canada

#### Value Drivers

- · 3 Aces Project, Yukon high-grade gold project with district scale potential in Yukon, Canada
- 3 Aces Project, Yukon favorable stratigraphy and structure 35 km long with six distinctly separate areas of mineralization identified along this trend.
- · Well-funded company with strong technical team and management

#### Top Shareholders

William M. Sheriff
 Eric Sprott
 McEwen Mining Ltd.
 Chairman: William M. Sheriff
 CEO: Janet Lee-Sheriff
 Greg Hayes

#### **Capital Structure**

Common Shares Outstanding:	93,458,210
Float (%):	60.00
Warrants Outstanding:	35,621,544
Options Outstanding:	5,709,500
Fully Diluted Shares:	134,789,254

Management

# Stock as of Sep 11, 2017 9:29 AM MST | Exchange: Toronto Venture Exchange

Last Trade: Sep 11, 2017 9:07 AM MST	Local: CAD	Ch. Since Last	USD
Last Price	0.95	-0.02, -2.0619%	0.78
52-Wk High	2.05	2.07	1.69
52-Wk Low	0.50	0.52	0.41
Market Cap	87.80 M	87.80 M	72.34 M

#### Notes

Attributable Indicated and Inferred Mineral Resources for the Brewery Creek Project include fourteen deposits and the historical former heap leach pad. Resources are reported for both oxide and sulfide material. Indicated oxide resources (including historical heap leach pad) total 577,000 troy ounces of contained gold in 14,152,000 tonnes of material at 1.27 g/t Au. Inferred oxide resources (including historical heap leach pad) total 279,000 troy ounces of contained gold in 9,309,000 tonnes of material at 0.93 g/t Au. Indicated sulfide resources total 142,000 troy ounces of contained gold in 3,459,000 tonnes of material at 1.28 g/t Au. Inferred sulfide resources total 546,000 troy ounces of contained gold in 12,408,000 tonnes of material at 1.37 g/t Au.

The Company's 3 Aces Project is at an exploration stage and has no established Mineral Resources.



Golden Queen is an emerging gold and silver producer holding a 50% interest in an open pit, heap leach mining operation on the Soledad Mountain property, located just outside the town of Mojave in Kern County in southern California. The Soledad Mountain project uses conventional open pit mining methods and the cyanide heap leach and Merrill-Crowe processes to recover gold and silver from crushed, agglomerated ore.

#### IR Contact

Brenda Dayton 778.373.1557 bdayton@goldenqueen.com www.goldenqueen.com

#### Address

2300-1066 West Hastings Street Vancouver, BC V6E3X2 Canada

### **Cautionary Information**

© Copyright 2017, Denver Gold Group & Golden Queen Mining Co. Ltd.

Although every care has been taken to ensure that this data is accurate, Denver Gold Group cannot accept responsibility for sourcing variances, mistakes, errors or omissions or for any action taken in reliance thereon. Use of this data is governed by Denver Gold Group's Terms of Use.

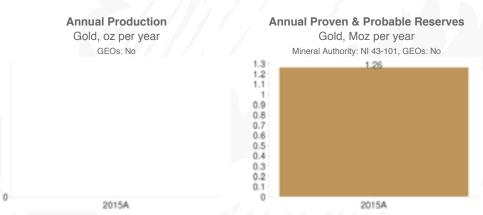
# **Golden Queen Mining Co. Ltd.**Toronto Stock Exchange : GQM

Last Updated: September 5, 2017 - View this profile in more detail online

Status:	Producer
Primary Mineral:	Gold
Secondary Mineral:	Silver
Primary Country of Operation:	United States

#### **Value Drivers**

- · Producing gold and silver in California.
- Low-cost structure creates robust project economics.
- · Experienced Board of Directors and Senior Management Team.



All data is attributable unless otherwise stated in footnotes. Mineral resources are exclusive of reserves unless otherwise stated in footnotes.

# Top Shareholders Management

Clay family
 Sprott
 Ceo:

 Thomas Clay

 Thomas Clay
 Choit inental Casualty Co.
 Ceo:

 Guy Le Bel
 Robert C. Walish, Jr.

#### Capital Structure

copitor structure	
Common Shares Outstanding:	111,148,683
Float (%):	50.00
Warrants Outstanding:	24,317,700
Options Outstanding:	1,395,002
Fully Diluted Shares:	136,861,385

#### Stock as of Sep 11, 2017 9:29 AM MST | Exchange: Toronto Stock Exchange

tock do of ocp 11, 2017 7.27 Am mor   Exchange. Toronto Stock Exchange						
Last Trade: Sep 11, 2017 9:13 AM MST	Local: CAD	Ch. Since Last	USD			
Last Price	0.58	0.00, 0.00%	0.48			
52-Wk High	1.26	1.26	1.04			
52-Wk Low	0.54	0.54	0.44			
Market Cap	64.47 M	64.47 M	53.12 M			







## GOLDQUEST

GoldQuest Mining Corp. (GQC) is a Canadian-based company focused on gold/copper development and exploration in the Dominican Republic. In 2012, GQC discovered the Romero and Romero South deposits. The Company completed a Preliminary Feasibility Study for the Romero Project in November of 2016, reporting Maiden Reserves with 7.03 million tonnes containing 1,117,000 oz. gold equivalent, which is the high grade core of total Mineral Resource (Measured and Indicated) of 20.23 million tonnes containing 2,265,000 oz. gold equivalent. Led by a strong management team with proven mining experience in the Dominican Republic, GQC is currently developing its 100%-owned Romero project, as well as advancing the Tireo Project through further exploration.

### IR Contact

Bill Fisher +1 (416) 583-5606 bfisher@goldquestcorp.com www.goldquestcorp.com

### Address

144

133 Richmond St. West, Suite 501 Toronto, ON M5H 2L3 Canada

#### Cautionary Information

© Copyright 2017, Denver Gold Group & GoldQuest Mining Corp. Although every care has been taken to ensure that this data is accurate, Denver Gold Group cannot accept responsibility for sourcing variances, mistakes, errors or omissions or for any action taken in reliance thereon. Use of this data is governed by Denver Gold Group's Terms of Use.

Cautionary Statement Regarding Forward Looking Statements, Including Outlook View online

## GoldOuest Mining Corp. Toronto Venture Exchange: GQC

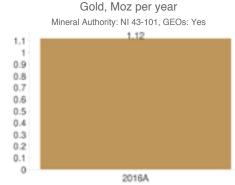
Last Updated: September 5, 2017 - View this profile in more detail online

Status:	Developer
Primary Mineral:	Gold
Secondary Mineral:	Copper
Primary Country of Operation:	Dominican Republic

#### **Value Drivers**

- LTP 90 231m grading 2.4 g/t gold and 0.44% copper
- LTP 92 159m grading 4.5 g/t gold and 1.0% copper
- LTP 93 258m grading 4.5 g/t gold and 1.3% copper

## **Annual Proven & Probable Reserves**



All data is attributable unless otherwise stated in footnotes. Mineral resources are exclusive of reserves unless otherwise stated in footnotes.

## **Top Shareholders**

· Agnico Eagle

## Insiders

## · Institutional/Retail

## Management

Chairman: Julio Espaillat CEO: Bill Fisher CFO: Paul Robertson

#### **Capital Structure**

Common Shares Outstanding:	254,007,384
Float (%):	70.00
Warrants Outstanding:	14,628,174
Options Outstanding:	22,422,166
Fully Diluted Shares:	291,057,724

### Stock as of Son 11, 2017 9-29 AM MST | Evchange: Toronto Venturo Evchange

oluck as of sep 11, 2017 3:	27 AM MOT   EXCHAINGE: TOP	unto venture Exchange	
Last Trade: Sep 11, 2017 8:32 AM MST	Local: CAD	Ch. Since Last	USD
Last Price	0.34	-0.01, -2.8571%	0.28
52-Wk High	0.59	0.60	0.49
52-Wk Low	0.20	0.21	0.16
Market Cap	86.36 M	86.36 M	71.16 M
	Last Trade: Sep 11, 2017 8:32 AM MST Last Price 52-Wk High 52-Wk Low	Last Trade: Sep 11,       Local: CAD         2017 8:32 AM MST         Last Price       0.34         52-Wk High       0.59         52-Wk Low       0.20	2017 8:32 AM MST         Last Price       0.34       -0.01, -2.8571%         52-Wk High       0.59       0.60         52-Wk Low       0.20       0.21

# Gowest 🛭

Gowest is a Canadian gold exploration and development company focused on the delineation and development of its 100% owned Bradshaw Gold Deposit (Bradshaw), on the Frankfield Property, part of the Corporation's North Timmins Gold Project (NTGP). The Company is currently conducting an Advanced Exploration - Bulk Sample program at Bradshaw in preparation of its goal to become the next new gold mine in the Timmins area. Gowest is also exploring additional gold targets on its +100-square-kilometre NTGP land package and continues to evaluate the area, which is part of the prolific Timmins, Ontario gold camp. Currently, Bradshaw contains a National Instrument 43-101 Indicated Resource estimated at 2.1 million tonnes ("t") grading 6.19 grams per tonne gold (g/t Au) containing 422 thousand ounces (oz) Au and an Inferred Resource of 3.6 million t grading 6.47 g/t Au containing 755 thousand oz Au. Further, based on the \*Pre-Feasibility Study produced by Stantec Mining and announced on June 9, 2015, Bradshaw contains Mineral Reserves (Mineral Resources are inclusive of Mineral Reserves) in the probable category, using a 3 g/t Au cut-off and utilizing a gold price of US\$1,200 / oz, totalling 1.8 million t grading 4.82 g/t Au for 277 thousand oz Au.

#### IR Contact

Greg Taylor 4166055120 gregt@gowestgold.com www.gowestgold.com

## **Address**

80 Richmond Street West, Suite 1400 Toronto, ON M5H 2A4 Canada

#### **Cautionary Information** © Copyright 2017, Denver Gold Group

& Gowest Gold Although every care has been taken to ensure that this data is accurate, Denver Gold Group cannot accept responsibility for sourcing variances mistakes, errors or omissions or for any action taken in reliance thereon. Use of this data is governed by Denver Gold Group's Terms of Use

**Cautionary Statement Regarding** Forward Looking Statements, Including Outlook

View online

## **Gowest Gold**

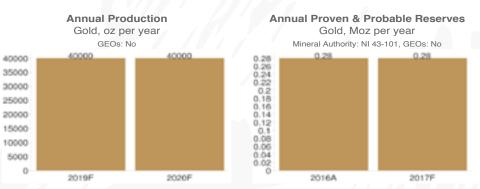
#### **Toronto Venture Exchange: GWA**

Last Updated: August 25, 2017 - View this profile in more detail online

Status:	Developer
Primary Mineral:	Gold
Primary Country of Operation:	Canada

#### Value Drivers

- · Gowest's Advanced Exploration Bulk Sample program at its wholly-owned Bradshaw gold deposit is well advanced.
- · Working with Northern Sun Mining Corp. to close transaction to operate and co-own Redstone Mill
- Expecting to ship the first ore to the mill early in the first half of Q4.



All data is attributable unless otherwise stated in footnotes. Mineral resources are exclusive of reserves unless otherwise stated in

#### **Top Shareholders**

Fortune Future

· NA

· NA

#### Management

Fraser Elliott Chairman: Greg Romain CEO: CFO: Janet O'Donnell

#### **Capital Structure**

Common Shares Outstanding:	314,793,748
Float (%):	96.00
Warrants Outstanding:	139,267
Restricted Stock Units:	14,771,510
Options Outstanding:	1,372,072
Fully Diluted Shares:	331,076,597

## Stock as of Sen 11, 2017 9-29 AM MST | Exchange: Toronto Venture Exchange

Last Trade: Sep 11, 2017 9:29	Local: CAD	Ch. Since Last	USD
Last Price	0.20	-0.0025, -1.2195%	0.17
52-Wk High	0.25	0.25	0.20
52-Wk Low	0.10	0.10	0.08
Market Cap	60.23 M	60.23 M	49.63 M









Granada Gold Mine Inc. is exploring and developing the Granada Gold Deposit near Rouyn-Noranda, Quebec. Work on the property since 2006 has included 122,000 metres diamond drilling, 2012 PEA, 2014 PFS, and a 2017 NI 43-101 Resource Estimate. Based on the 2014 PFS, permits have been obtained to allow limited mining (550 t/d) of ore from high-grade open pits to ship to a local mill. The 2017 Block Model revision estimated Measured and Indicated of 1,534,000 oz Au (42,605,000 tonnes @1.12 g/t) and Inferred of 3,436,400 oz Au (81,691,000 @1.31). Included are Inferred Underground of 1,523,800 oz Au (10,386,000 tonnes @4.56 g/t). Plans include preparation of a Feasibility Study and additional deephole drilling targeting 10-15 million tonnes at 4 to 6 g/t in a \$21 million drill program.

## **IR Contact**

Wayne Cheveldayoff 4167102410 waynecheveldayoff@gmail.com www.granadagoldmine.com

### Address

146

2875 Avenue Granada Rouyn-Noranda, QC J9Y 1J1 Canada

## **Cautionary Information**

© Copyright 2017, Denver Gold Group & Granada Gold Mine

Although every care has been taken to ensure that this data is accurate, Denver Gold Group cannot accept responsibility for sourcing variances, mistakes, errors or omissions or for any action taken in reliance thereon. Use of this data is governed by Denver Gold Group's Terms of Use.

## Granada Gold Mine

**Toronto Venture Exchange: GGM** 

Last Updated: September 8, 2017 - View this profile in more detail online

Status:	Developer
Primary Mineral:	Gold
Primary Country of Operation:	Canada

## **Value Drivers**

- Granada Gold Deposit contains almost 5 million oz Au (based on Block Model estimates)
- Additional exploration planned to target expansion of the size of the deposit
- Permits already obtained for limited open-pit mining to ship to a local mill

## Top Shareholders

Frank Basanot known

## not known

## Management

**CEO:** Frank Basa Frank Basa

## Capital Structure

Common Shares Outstanding:	388,025,765
Float (%):	100.00
Warrants Outstanding:	69,739,057
Options Outstanding:	19,669,000
Fully Diluted Shares:	477,433,822

## Stock as of Sep 11, 2017 9:29 AM MST | Exchange: Toronto Venture Exchange

Last Trade: Sep 11, 2017 8:49 AM MST	Local: CAD	Ch. Since Last	USD
Last Price	0.05	0.00, 0.00%	0.04
52-Wk High	0.09	0.09	0.07
52-Wk Low	0.05	0.05	0.04
Market Cap	20.06 M	20.06 M	16.52 M



## IR Contact

Shawn Howarth +1-416-368-0999

shawn.howarth@hartegold.com www.hartegold.com/

#### **Address**

8 King Street East, Suite 1700 Toronto, ON M5C 1B5 Canada

#### **Cautionary Information**

© Copyright 2017, Denver Gold Group & Harte Gold

Although every care has been taken to ensure that this data is accurate, Denver Gold Group cannot accept responsibility for sourcing variances, mistakes, errors or omissions or for any action taken in reliance thereon. Use of this data is governed by Denver Gold Group's Terms of Use.

### **Harte Gold**

Toronto Stock Exchange : HRT

Last Updated: September 8, 2017 - View this profile in more detail online

Status:	Developer
Primary Mineral:	Gold
Primary Country of Operation:	Canada

#### Value Drivers

- Located on a significant greenstone belt in Northern Ontario, historically a prolific gold mining region
- High grade mine development underway, targeting commercial production Q2 2018
- Significant resource expansion potential, \$15 million exploration program underway with eight drill rigs currently active

Management

#### Top Shareholders

Appian Capital Advisory (17%)
TBD

#### ISOTY (17%)

Chairman: Stephen G. Roman CEO: Stephen G. Roman

#### Capital Structure

TBD

Common Shares Outstanding:	453,000,000
Float (%):	100.00
Warrants Outstanding:	50,000,000
Fully Diluted Shares:	503,000,000

#### Stock as of Sep 11, 2017 9:29 AM MST | Exchange: Toronto Stock Exchange

Last Trade: Sep 11, 2017 8:18 AM MST	Local: CAD	Ch. Since Last	USD
Last Price	0.64	0.00, 0.00%	0.53
52-Wk High	0.87	0.87	0.72
52-Wk Low	0.20	0.20	0.16
Market Cap	318.30 M	318.30 M	262.25 M









Integra Resources Corp., formerly,
Mag Copper, is a development-stage
company engaged in the acquisition,
exploration and development of
mineral properties in the Americas.
The proven management team
comprises the former executive team
from Integra Gold Corp.

## **IR Contact**

Chris Gordon +1 (604) 8094186 Chris@integraresources.com www.integraresources.com

## Address

365 Bay Street, Suite 400 Toronto, ON M5H2V1 Canada

## **Cautionary Information**

© Copyright 2017, Denver Gold Group & Integra Resources

Although every care has been taken to ensure that this data is accurate, Denver Gold Group cannot accept responsibility for sourcing variances, mistakes, errors or omissions or for any action taken in reliance thereon. Use of this data is governed by Denver Gold Group's Terms of Use.

# Integra Resources Unlisted Organization : ITR

Last Updated: September 7, 2017 - View this profile in more detail online

Status:	Developer
Primary Mineral:	Gold
Primary Country of Operation:	Canada
Other Countries of Operation:	United States

## **Value Drivers**

- Proven track record of shareholder value creation
- Experienced team in permitting and advancing development projects
- · Extensive capital markets expertise, with a strong retail and institutional following

## Management

Chairman:Stephen de JongCEO:George SalamisCFO:Andree St-Germain

## **Capital Structure**

Common Shares Outstanding:	18,400,000
Float (%):	65.00
Options Outstanding:	350,003
Fully Diluted Shares:	18,750,003

## Stock as of Aug 18, 2017 1:44 PM MST | Exchange: Unlisted Organization

Last Trade: Jul 17, 2017 1:59 PM MST	Local: CAD	Ch. Since Last	USD
Last Price	0.85	0.00, 0.00%	0.70
52-Wk High	1.16	1.16	0.96
52-Wk Low	0.52	0.52	0.43
Market Cap	413.33 M	413.33 M	340.56 M



International Tower Hill Mines is an advanced-exploration-stage company focused on the development of its 100% interest in the Livengood Gold Project located 70 miles northwest of Fairbanks, Alaska. The Company on September 8, 2016 announced the results of a Pre-Feasibility Study (the "PFS") on an optimized configuration for its Livengood Gold Project located near Fairbanks, Alaska. The engineering optimization studies incorporated in the PFS evaluated several scenarios, ultimately selecting a project that will process 52,600 tons per day and produce 6.8 million ounces of gold over 23 years. This improved configuration has reduced the capital costs ("CAPEX") by 34% or \$950 million to \$1.84 billion and the process operating cost ("process OPEX") by 28% or \$2.97 per ton to \$7.48 per ton. All-in sustaining costs (AISC) are \$976 per ounce and All-in Costs (AIC) are \$1,247 per ounce. All as compared to the 100,000 tons per day project evaluated in the September 2013 Feasibility Study. All dollar figures are stated in US Dollars. The Livengood Gold Project is located in an active mining district that has been mined for gold since 1914. It is also located in one of the world's most desirable mining jurisdictions, Interior Alaska, which has strong ties to the mining community, and the state has designated mining as the primary surface for the area.

## IR Contact

Richard Solie, Jr. +1 (907) 328-2815 rsolie@ithmines.com www.ithmines.com

#### Address

506 Gaffney Road, Suite 200 Fairbanks, AK 99701

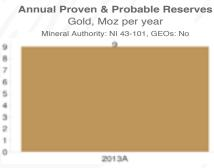
## **International Tower Hill Mines Ltd.**New York Stock Exchange: THM

Last Updated: August 18, 2017 - View this profile in more detail online

Status:	Explorer
Primary Mineral:	Gold
Primary Country of Operation:	United States

#### **Value Drivers**

- Measured & Indicated 525,380,000 (tonnes) 11,461,170 oz; Inferred 52,800,000 (tonnes) 1,127,210 oz gold deposit in the interior of Alaska
- Exceptional access to infrastructure and power in an ideal mining jurisdiction near Fairbanks, Alaska.
- Readily permittable project located in an area designated for mining activities.



All data is attributable unless otherwise stated in footnotes. Mineral resources are exclusive of reserves unless otherwise stated in footnotes.

#### **Top Shareholders**

- · Paulson & Co.
- Tocqueville Asset Management LP
- AngloGold Ashanti

## Management

Chairman: Marcelo Kim
CEO: Karl Hanneman
CFO: David Cross

#### **Capital Structure**

Common Shares Outstanding:	162,186,972
Float (%):	59.00
Options Outstanding:	6,026,200
Fully Diluted Shares:	168,213,172

## Stock as of Sep 11, 2017 10:05 AM MST | Exchange: New York Stock Exchange

0.05 Am moi   Exchange.	TOTAL STOCK EXCHANGE	
Local: USD	Ch. Since Last	CAD
0.60	-0.0215, -3.4661%	0.73
0.99	1.01	1.20
0.43	0.45	0.52
97.24 M	97.24 M	118.02 M
	0.60 0.99 0.43	0.60 -0.0215, -3.4661% 0.99 1.01 0.43 0.45

**United States** 

#### **Cautionary Information**

© Copyright 2017, Denver Gold Group & International Tower Hill Mines Ltd. Although every care has been taken to ensure that this data is accurate, Denver Gold Group cannot accept responsibility for sourcing variances, mistakes, errors or omissions or for any action taken in reliance thereon. Use of this data is governed by Denver Gold Group's Terms of Use.

Cautionary Statement Departing









INV Metals is a Canadian-based mineral resource company focused on the acquisition, exploration and development of precious metal projects in Ecuador. The Company is currently advancing development of its 100% owned Loma Larga (formerly Quimsacocha) gold project, located in Ecuador.

INV Metals completed a positive Preliminary Feasibility Study ("PFS") on Loma Larga in August 2016, which indicated a Probable reserve of 1.86 million ounces of gold grading 4.98 gpt Au. The PFS supports the development of an underground mine at Loma Larga with production of approximately 3,000 tonnes per day and average annual gold production of 150,000 ounces over an initial 12 year mine life. The PFS estimates that the project will generate a robust post-tax internal rate of return 26.3% and an after-tax payback of 2.7 years.

INV Metals also holds a 100% interest in exploration concessions recently granted in Ecuador, including the Las Peñas, Tierras Coloradas and La Rebuscada exploration projects, which have potential to host numerous epithermal, as well as low and intermediate sulphidation gold and silver targets. The Company intends to carry out a significant exploration program in 2017 aimed at both further exploring the high potential Loma Larga property and to commence exploration on the recently acquired concessions.

#### **IR Contact**

Doug Flegg 416-703-8416 dflegg@invmetals.com www.invmetals.com

## **Address**

55 University Avenue, Suite 700 Toronto, ON M5J 2H7 Canada

#### **Cautionary Information**

© Copyright 2017, Denver Gold Group & INV Metals

Although every care has been taken to ensure that this data is accurate, Denver Gold Group cannot accept responsibility for sourcing variances, mistakes, errors or omissions or for any action. taken in reliance thereon. Use of this data is governed by Denver Gold Group's Terms of Use.

**Cautionary Statement Regarding** Forward Looking Statements, Including

## **INV** Metals Toronto Stock Exchange: INV

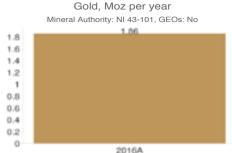
Last Updated: August 9, 2017 - View this profile in more detail online

Status:	Developer
Primary Mineral:	Gold
Secondary Mineral:	Silver
Primary Country of Operation:	Ecuador

#### Value Drivers

- · High return, low cost, straight forward gold project in Ecuador.
- Strong management team and greatly improved environment for mining in Ecuador.
- Very attractive valuation with stock trading @ 0.21 x project NAV(5%) of US\$300 M.

#### **Annual Proven & Probable Reserves**



All data is attributable unless otherwise stated in footnotes. Mineral resources are exclusive of reserves unless otherwise stated in

## **Top Shareholders**

- IAMGOLD Corporation
- · INV Metals' Management
- · Franklin Templeton

## Management

Chairman: Terry MacGibbon CEO: Candace MacGibbon CFO: Kevin Canario COO: Bill Shaver

#### **Capital Structure**

Common Shares Outstanding:	92,586,747
Float (%):	0.00
Restricted Stock Units:	691,902
Options Outstanding:	4,384,500
Fully Diluted Shares:	97,663,149

#### Stock as of Sep 11, 2017 9:29 AM MST | Exchange: Toronto Stock Exchange

Last Trade: Sep 11, 2017 7:30 AM MST	Local: CAD	Ch. Since Last	USD
Last Price	0.90	-0.03, -3.2258%	0.74
52-Wk High	1.13	1.16	0.93
52-Wk Low	0.62	0.65	0.51
Market Cap	83.33 M	83.33 M	68.66 M

#### Outlook View online



# Kingsgate

Consolidated Limited

Experienced Pacific Rim gold producer, Kingsgate Consolidated Limited (ASX:KCN) is the owner of 1 mine in Thailand and another advanced project in the highly prospective Maricunga belt of northern Chile. Nueva Esperanza in Chile has a current mineral endowment of 1.8m oz Au equivalent with Ausenco mandated to complete a feasability study by Feb 2018. Chatree has produced over 1.8 million ounces of gold since 2002, but by order of the Thai Government, was prematurely closed and placed on to Care and Maintenance, effective from 1 January 2017. As a result, Kingsgate is currently seeking a range of remedies, including compensation from the Government of Thailand for the measures taken against Chatree nin violation of the Thai? Australia Free Trade Agreement ("TAFTA"). Kingsgate's team is highly experienced in the discovery, delineation, construction and operation of precious metals opportunities. Coupled with zero debt, cash of A\$22M and a market cap of A\$53M Kingsgate is well-placed to capitalise on exploration success as well as opportunistic M&A transactions.

#### **IR Contact**

Peter Hayman and Jamie Gibson +61 (2) 8256-4800 peter@anzusinvestor.com www.kingsgate.com.au

#### Address

14 Martin Place, Suite 801 Sydney, NSW 2000 Australia

#### **Cautionary Information**

© Copyright 2017, Denver Gold Group & Kingsgate

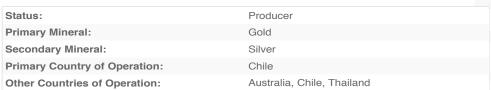
Although every care has been taken to ensure that this data is accurate, Denver Gold Group cannot accept responsibility for sourcing variances, mistakes, errors or omissions or for any action taken in reliance thereon. Use of this data is governed by Denver Gold Group's Terms of Use

**Cautionary Statement Regarding** Forward Looking Statements, Including Outlook

## Kingsgate

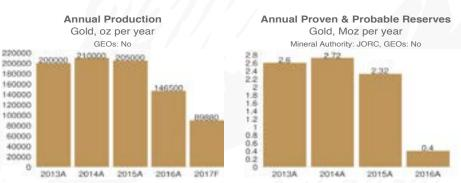
Australian Stock Exchange: KCN

Last Updated: September 5, 2017 - View this profile in more detail online



#### **Value Drivers**

- 2017 group gold production approximately 89,875 ounces.
- · Ausenco appointed to complete the Feasibility Study for the Nueva Esperanza Project by February 2018.
- Calendar 2017, encouraging drill intercepts from the Huantajaya, Carachitas and Cerro Blanco West exploration targets. (Nueva Esperanza)



All data is attributable unless otherwise stated in footnotes. Mineral resources are exclusive of reserves unless otherwise stated in

#### Top Shareholders

- · Resource Capital Funds
- Konwaye AG
- USAA Investment Management Company

## Management

Chairman: Ross Smyth-Kirk CFO: Vacant CFO: Ross Coyle COO: Vacant

#### **Capital Structure**

copital structure	
Common Shares Outstanding:	223,584,937
Float (%):	100.00
Fully Diluted Shares:	223,584,937

## Stack as of Con 11, 2017 0.20 AM MCT | Fushance Australian Stack Fushance

STOCK as of Sep 11, 2017 9:2	9 AM MSI   Exchange: A	lustralian Stock Exchange	
Last Trade: Sep 8, 2017 3:19 PM MST	Local: USD	Ch. Since Last	CAD
Last Price	0.23	0.00, 0.00%	0.28
52-Wk High	0.27	0.27	0.32
52-Wk Low	0.05	0.05	0.06
Market Cap	51.42 M	51.42 M	62.41 M

View online









Lydian is a gold developer, focusing on construction at its 100%-owned Amulsar Gold Project, located in southcentral Armenia. Amulsar presents an opportunity for a large-scale, low-cost operation with production expected to begin in mid-2018. Open pit mining and conventional heap leach processing contribute to excellent scale and economic potential. Amulsar will be Armenia's largest gold mine, with estimated mineral resources containing 3.5 million measured and indicated gold ounces and 1.3 million inferred gold ounces. Gold production is targeted to average approximately 225,000 ounces annually over an initial 10-year mine life. Existing mineral resources and open extensions provide opportunities to improve average annual production and extend the life of mine. The Company is committed to good international industry practices in all aspects of its operations including production, sustainability, and corporate social responsibility. For more information and to directly contact us, please visit www.lydianinternational.co.uk.

#### IR Contact Pamela Solly

+1 720 464 5649

pamela.solly@lydianinternational.co.u

www.lydianinternational.co.uk

## Address

In Care of Lydian U.S. Corporation, 7000 S. Yosemite Street, Suite 201 Centennial, CO 80112 United States

## **Cautionary Information**

© Copyright 2017, Denver Gold Group & Lydian International Although every care has been taken to ensure that this data is accurate, Denver Gold Group cannot accept responsibility for sourcing variances, mistakes, errors or omissions or for any action taken in reliance thereon. Use of this data is governed by Denver Gold Group's Terms of Use.

#### **Cautionary Statement Regarding**

#### **Lvdian International** Toronto Stock Exchange: LYD

Last Updated: September 7, 2017 - View this profile in more detail online

Status:	Developer
Primary Mineral:	Gold
Primary Country of Operation:	Armenia
Other Countries of Operation:	Georgia

#### **Value Drivers**

- Large Scale Deposit Measured + Indicated Resources 3.5 M gold ozs (142 Mt @ 0.76gpt) and Inferred Resources 1.3 M gold ozs (72 Mt @ 0.55gpt).
- · Conventional Open Pit Mining and Heap Leach Processing High Gold Recovery, and Low Strip
- · Low AISC of \$579 / gold oz.

## **Annual Proven & Probable Reserves** Gold, Moz per year Mineral Authority: NI 43-101, GEOs: No 1.6 1.6 1.4 1.2 0.6 0.6 0.4 2014A 2015A

All data is attributable unless otherwise stated in footnotes. Mineral resources are exclusive of reserves unless otherwise stated in

## **Top Shareholders**

- · Resource Capital Funds
- · Orion Mine Finance
- · Franklin Resources

#### Management

Chairman: Gordon Wylie CEO: Howard Stevenson CFO: Douglas Tobler COO: Andrew Kaczmarek

#### **Capital Structure**

Common Shares Outstanding:	699,449,253
Float (%):	22.00
Warrants Outstanding:	104,187,560
Options Outstanding:	5,700,000
Fully Diluted Shares:	809,336,813

#### Stock as of Son 11, 2017 0-20 AM MST | Evchange, Toronto Stock Evchange

Stock as of Sep 11, 2017 3:23	AM M31   EXCHANGE: 1010	illo Stock Excilaliye	
Last Trade: Sep 11, 2017 8:05 AM MST	Local: CAD	Ch. Since Last	USD
Last Price	0.38	-0.005, -1.2987%	0.31
52-Wk High	0.51	0.52	0.42
52-Wk Low	0.28	0.29	0.23
Market Cap	47.53 M	47.53 M	39.16 M

Forward Looking Statements, Including View online

GOLD MINING LTD.

Marlin is a growth-oriented gold and silver mining company focused on the Americas. The company owns two properties located in Sinaloa, Mexico and Arizona, USA and a portfolio of royalties. Marlin's priority is to advance its properties toward commercial production and enhance shareholder value through the growth of its wholly owned subsidiary, Sailfish Royalty Corp. Marlin is backed by a well-funded investor with a successful track record in the resources sector. The La Trinidad Mine in Sinaloa, Mexico declared commercial production on November 1, 2014 and is one of the highest-grade open pit heap leach gold mines in Mexico. A NI 43-101 mineral resource estimate and preliminary economic assessment for the La Trinidad Mine can be found at www.sedar.com.or.at www.marlingold.com.

## **IR Contact**

Cesar Gonzalez 203-862-7007 cgonzalez@marlingold.com www.marlingold.com

#### **Address**

2833-595 Burrard Street, P.O. Box 49195 Vancouver, BC V7X 1J1 Canada

#### **Cautionary Information**

© Copyright 2017, Denver Gold Group & Marlin Gold Mining Although every care has been taken to ensure that this data is accurate, Denver Gold Group cannot accept responsibility for sourcing variances, mistakes, errors or omissions or for any action taken in reliance thereon. Use of this data is governed by Denver Gold Group's Terms of Use.

**Cautionary Statement Regarding** Forward Looking Statements, Including Outlook

View online

## **Marlin Gold Mining**

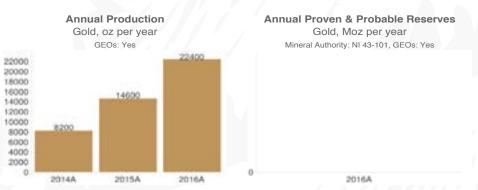
**Toronto Venture Exchange: MLN** 

Last Updated: August 22, 2017 - View this profile in more detail online

Status:	Producer
Primary Mineral:	Gold
Secondary Mineral:	Silver
Primary Country of Operation:	Mexico
Other Countries of Operation:	Nicaragua, United States

#### **Value Drivers**

- · Emerging Producer
- Focused on the Americas
- Royalty and Stream Exposure



All data is attributable unless otherwise stated in footnotes. Mineral resources are exclusive of reserves unless otherwise stated in

#### Top Shareholders

- · Wexford Capital LP
- Management & Directors
- · US Global Investors Inc.

#### Management Chairman: CEO:

Akiba Leisman Akiba Leisman CFO: Scott Kelly COO: Jesse Muñoz

#### Capital Structure

Capital Structure	
Common Shares Outstanding:	172,927,719
Float (%):	14.35
Options Outstanding:	6,030,000
Fully Diluted Shares:	178,957,719

## Stock as of Sen 11 2017 9-36 AM MST | Exchange: Toronto Venture Exchange

Stock as of Sep 11, 2017 7:30	AM MOT   EXCHAINGE: TOTA	nito venture Extriange	
Last Trade: Sep 11, 2017 9:02 AM MST	Local: CAD	Ch. Since Last	USE
Last Price	1.04	0.01, 0.9709%	0.86
52-Wk High	1.15	1.14	0.95
52-Wk Low	0.45	0.44	0.37
Market Cap	178.69 M	178.69 M	147.22 N







Marc Leduc



Mundoro is a Canadian mineral exploration and development public company focused on building value for its shareholders through directly investing in mineral projects that have the ability to generate future returns for shareholders. The Company currently holds a diverse portfolio of projects in two European countries as well as an investment in a producing gold mine in Bulgaria and a feasibility stage gold project in China. The Company holds eight 100% owned projects in Serbia, the four Timok North Projects are in option to JOGMEC, and the four Timok South Projects are being advanced by Mundoro. Mundoro's common shares trade on the TSX Venture Exchange under the symbol "MUN".

## **IR Contact**

Michael Starogiannis +1 (604) 669-8055 info@mundoro.com www.mundoro.com

## **Address**

1040 West Georgia Street, 15th floor Vancouver, BC V6E 4H1 Canada

## **Cautionary Information**

© Copyright 2017, Denver Gold Group & Mundoro Capital Inc.

Although every care has been taken to ensure that this data is accurate, Denver Gold Group cannot accept responsibility for sourcing variances, mistakes, errors or omissions or for any action taken in reliance thereon. Use of this data is governed by Denver Gold Group's Terms of Use.

Cautionary Statement Regarding Forward Looking Statements, Including Outlook

View online

# Mundoro Capital Inc. Toronto Venture Exchange : MUN

Last Updated: September 7, 2017 - View this profile in more detail online

Status:	Explorer
Primary Mineral:	Gold
Secondary Mineral:	Copper
Primary Country of Operation:	Serbia
Other Countries of Operation:	Bulgaria, China, Mexico

#### **Value Drivers**

- Large strategic exploration projects in world class Timok copper-gold mining district
- Executing multiple drill programs in the next 12 months sole funded by JV partner
- · Balancing risk and discovery opportunity through advancing JV and Mundoro projects

#### Top Shareholders

	3	
Sheridan Platinum Group	Chairman:	John J. Hoey
Sprott Asset Mangement	CEO:	Teo Dechev
n/a	CFO:	Anil Jiwani
	COO:	N/A

## Capital Structure

Common Shares Outstanding:	52,120,109
Float (%):	70.00
Options Outstanding:	3,753,000
Fully Diluted Shares:	55,873,109

Management

## Stock as of Sep 11, 2017 9:29 AM MST | Exchange: Toronto Venture Exchange

Last Trade: Sep 11, 2017 8:41 AM MST	Local: CAD	Ch. Since Last	USD
Last Price	0.18	-0.005, -2.7778%	0.14
52-Wk High	0.30	0.31	0.25
52-Wk Low	0.13	0.14	0.11
Market Cap	9.12 M	9.12 M	7.52 M



NewCastle Gold Ltd. is an advanced exploration stage gold company with an experienced management team. The company is focused on developing its 100%-owned and permitted Castle Mountain oxide gold project in San Bernardino County, California. The Castle Mountain heap leach gold mine produced 1.24 million ounces of gold from 1992 to 2004. The Mine and Reclamation Plan under which the mine operated is valid until 2025 and further extendable. An updated NI 43-101 resource for the Project was announced December 2, 2015 which includes Measured Mineral Resources of 17.4 million tonnes grading 0.86 g/t gold containing 0.48 million gold ounces, Indicated Mineral Resources of 202.5 million tonnes grading 0.57 g/t gold containing 3.71 million gold ounces, for a total of 219 million tonnes at 0.59 g/t of M& I inside a pit shell with a strip ratio of 2.8:1, and Inferred Mineral Resources of 40.8 million tonnes grading 0.58 g/t gold containing 0.76 million gold ounces.

## IR Contact

Gillian Roy
416-366-5678
groy@newcastlegold.ca
www.newcastlegold.ca

#### **Address**

2915 Suite – 181 Bay Street, P.O. Box 809 Toronto, ON M5J 2T3 Canada

#### **Cautionary Information**

© Copyright 2017, Denver Gold Group & NewCastle Gold
Although every care has been taken to ensure that this data is accurate, Denver Gold Group cannot accept responsibility for sourcing variances, mistakes, errors or omissions or for any action taken in reliance thereon. Use of this data is governed by Denver Gold Group's Terms of Use.

## NewCastle Gold

Toronto Stock Exchange : NCA

Last Updated: September 5, 2017 - View this profile in more detail online

Status:	Explorer
Primary Mineral:	Gold
Secondary Mineral:	Gold
Primary Country of Operation:	United States

#### **Value Drivers**

- Advanced exploration stage gold company with an experienced management team
- Focused on developing its 100%-owned, permitted Castle Mountain oxide gold project in San Bernardino County, California
- The Castle Mountain Gold Project Hosts an NI 43-101 Gold Resource (Dec. 2, 2015) including Measured Mineral Resources of 0.48 million ounces and Indicated Mineral Resources of 3.71 million ounces

## Top Shareholders

<ul> <li>Management and Insiders</li> </ul>	Chairman:	Richard Warke
• LOGiQ	CEO:	Gerald Panneton
Sprott	CFO:	Paul Ireland

COO:

### **Capital Structure**

Common Shares Outstanding:	183,764,832
Float (%):	70.00
Warrants Outstanding:	4,664,710
Options Outstanding:	12,340,000
Fully Diluted Shares:	200,769,542

## Stock as of Sep 11, 2017 9:29 AM MST | Exchange: Toronto Stock Exchange

Stock as of Sep 11, 2017 7:27	AM MOT   LACITUTIVE: TOTO	illo Stock Excilative	
Last Trade: Sep 11, 2017 8:55 AM MST	Local: CAD	Ch. Since Last	USD
Last Price	0.88	0.01, 1.1494%	0.73
52-Wk High	1.12	1.11	0.92
52-Wk Low	0.63	0.62	0.52
Market Cap	178.51 M	178.51 M	147.08 M









NGEx is a Canadian mineral exploration company with exploration projects in Chile and Argentina. The Company's shares are listed on the TSX and on Nasdag Stockholm under the symbol "NGQ". The Company's focus is on advancing its Project Constellation which contemplates the integrated development of two large copper-gold deposits, Los Helados and Josemaria. located in Chile's Region III and adjacent San Juan Province, Argentina. The Company is the majority partner and operator for both projects.

## IR Contact

Sophia Shane +1 (604) 689-7842 ngexresources@namdo.com www.ngexresources.com

## **Address**

885 West Georgia Street, Suite 2000 Vancouver, BC V6C 3E8 Canada

## **Cautionary Information**

© Copyright 2017, Denver Gold Group & NGEx Resources Although every care has been taken to ensure that this data is accurate, Denver Gold Group cannot accept responsibility for sourcing variances, mistakes, errors or omissions or for any action

taken in reliance thereon. Use of this data is

governed by Denver Gold Group's Terms of Use.

## **NGEx Resources** Toronto Stock Exchange: NGO

Last Updated: September 7, 2017 - View this profile in more detail online

Status:	Developer
Primary Mineral:	Copper
Secondary Mineral:	Gold
Primary Country of Operation:	Chile
Other Countries of Operation:	Argentina

## **Value Drivers**

- · Los Helados Proiect
- · Josemaria Project.
- · Combined development of Los Helados and Josemaria

Top Shareholders	Management
------------------	------------

 Zebra Holdings Lukas Lundin Chairman: Lorito Holdings CEO: Wojtek Wodzicki CFO: US Global Investors Chester See

## **Capital Structure**

Common Shares Outstanding:	213,493,963
Float (%):	78.00
Fully Diluted Shares:	213,493,963

## Stock as of Sep 11, 2017 9:29 AM MST | Exchange: Toronto Stock Exchange

Last Trade: Sep 11, 2017 8:42 AM MST	Local: CAD	Ch. Since Last	USD
Last Price	1.15	0.01, 0.8772%	0.95
52-Wk High	1.41	1.40	1.16
52-Wk Low	0.75	0.74	0.62
Market Cap	245.52 M	245.52 M	202.29 M



MINING CORP

Northern Vertex Mining Corp. (TSX-V: NEE / OTC: NHVCF) is actively engaged in the development of its flagship Moss Mine Gold-Silver project located in the historic Oatman Mining district in NW Arizona.

The Moss Mine is scheduled to commence gold and silver production in Q4 2017 and expected to generate an average annual production of 42,000 oz gold Eqv. with an all-in sustaining costs of US\$662/oz gold and an after-tax IRR of 48% (based on US\$1,250/oz gold and US\$20/oz silver).

The Company is also conducting an optimization plan at the mine site highlighted by the construction of a powerline, which should significantly enhance the overall economics of the Project.

#### **IR Contact**

Ken Berry +1 (855) 633-8798 ken@northernvertex.com www.northernvertex.com

#### **Address**

1055 West Hastings St., Suite 1820 Vancouver, BC V6E 2E9 Canada

#### **Cautionary Information**

© Copyright 2017, Denver Gold Group & Northern Vertex Mining Corp. Although every care has been taken to ensure that this data is accurate, Denver Gold Group cannot accept responsibility for sourcing variances, mistakes, errors or omissions or for any action taken in reliance thereon. Use of this data is governed by Denver Gold Group's Terms of Use.

**Cautionary Statement Regarding** Forward Looking Statements, Including Outlook View online

## Northern Vertex Mining Corp. **Toronto Venture Exchange : NEE**

Last Updated: September 5, 2017 - View this profile in more detail online

Status:	Developer
Primary Mineral:	Gold
Secondary Mineral:	Silver
Primary Country of Operation:	United States

#### **Value Drivers**

- · Moss Mine scheduled to commence gold/silver production in Q4 2017; Powerline & Infrastructure Optimization Program with Mine Life Extension Study Underway
- · Moss Economics: Open Pit; Heap Leach Gold Project in Arizona; Strip Ratio 1.6:1; IRR of 48% at \$1,250 gold; AISC/oz Au \$662; Low Capital Costs of US\$33M
- · Ability to Execute Plan: Acquired Moss Mar 2011; Drilled 400+ holes; Raised \$98M; Completed Bankable Feas; Construction Underway

#### **Top Shareholders**

Management · Greenstone Resources LP Chairman: Ken Berry · European High Net Worth CEO: Ken Berry Management Christopher Park CFO:

### **Capital Structure**

Common Shares Outstanding:	111,433,481
Float (%):	50.00
Warrants Outstanding:	44,000,000
Convertible Debentures:	7,352
Options Outstanding:	9
Fully Diluted Shares:	155,440,842

## Stock as of Sep 11, 2017 9:29 AM MST | Exchange: Toronto Venture Exchange

Last Trade: Sep 11, 2017 8:00 AM MST	Local: CAD	Ch. Since Last	USD
Last Price	0.55	0.02, 3.7736%	0.45
52-Wk High	0.70	0.68	0.58
52-Wk Low	0.35	0.33	0.29
Market Cap	61.29 M	61.29 M	50.50 M







# NOVO RESOURCES

Novo's focus is to explore and develop gold projects in the Pilbara region of Western Australia, and the company has built up a significant land package covering approximately 12,000 square kilometres. Novo also controls a 100-per-cent interest in approximately two square kilometres covering much of the Tuscarora gold-silver vein district in Nevada.

## **IR Contact**

Leo Karabelas 1-604-688-9588 leo@novoresources.com www.novoresources.com/

## Address

1075 West Georgia Street, Suite 1980 Vancouver, BC BC V6E 3C9 Canada

## **Cautionary Information**

© Copyright 2017, Denver Gold Group & Novo Resources Corp.

Although every care has been taken to ensure that this data is accurate, Denver Gold Group cannot accept responsibility for sourcing variances, mistakes, errors or omissions or for any action taken in reliance thereon. Use of this data is governed by Denver Gold Group's Terms of Use.

Cautionary Statement Regarding Forward Looking Statements, Including Outlook

Outlook
View online

## Novo Resources Corp.

Toronto Venture Exchange: NVO

Last Updated: September 6, 2017 - View this profile in more detail online

Status:	Explorer
Primary Mineral:	Gold
Primary Country of Operation:	Australia
Other Countries of Operation:	Australia, United States

## **Value Drivers**

- \$70 Million In Cash
- Shareholders and Strategic Partners Include, Kirkland Lake Gold, Newmont Mining, Sumitomo Corporation, Eric Sprott
- Key Projects include-Beatons Creek, Blue Spec, Purdys Reward Comet Wells

## Top Shareholders Management

	3	
<ul> <li>Kirkland Lake Gold</li> </ul>	Chairman:	Quinton Hennigh
Eric Sprott	CEO:	Rob Humphryson
Newmont Mining	CFO:	Ronan Sabo-Walsh
	COO:	Simon Pooley

## **Capital Structure**

Common Shares Outstanding:	142,071,675
Float (%):	43.00
Warrants Outstanding:	44,906,532
Restricted Stock Units:	9,050,000
Fully Diluted Shares:	196,028,207

## Stock as of Sep 11, 2017 9:29 AM MST | Exchange: Toronto Venture Exchange

Stock of or sep 11/ E01/ 71E/	I IIII III JI   EACHONGE I	oronto rentore Exchange	
Last Trade: Sep 11, 2017 9:11 AM MST	Local: CAD	Ch. Since Last	USD
Last Price	4.10	0.22, 5.6701%	3.38
52-Wk High	5.91	5.69	4.87
52-Wk Low	0.66	0.44	0.54
Market Cap	385.11 M	385.11 M	317.30 M



Orla Mining is a mineral exploration company led by a group of seasoned mining executives with strong financial backing. The company's focus is to acquire mineral exploration opportunities where the Company's exploration and development expertise and corporate share structure could substantially enhance shareholder value. The 100% owned Cerro Quema project in Panama includes a nearterm gold production scenario and significant exploration upside, and boasts paved road access, a supportive local population and private land ownership.

Orla has entered into an asset purchase agreement to acquire the Camino Rojo Project from Goldcorp, a gold and silver oxide heap leach project containing 1.7 million ozs of historical gold reserves\* located in Zacatecas State, Central Mexico.

#### IR Contact

Marc Prefontaine 604 564 1852 info@orlamining.com www.orlamining.com

#### **Address**

1240 - 1140 - West Pender Street Vancouver, BC V6E 4G1 Canada

#### **Cautionary Information**

© Copyright 2017, Denver Gold Group & Orla Mining

Although every care has been taken to ensure that this data is accurate, Denver Gold Group cannot accept responsibility for sourcing variances, mistakes, errors or omissions or for any action taken in reliance thereon. Use of this data is governed by Denver Gold Group's Terms of Use.

Cautionary Statement Regarding Forward Looking Statements, Including Outlook

View online

## **Orla Mining**Toronto Venture Exchange : OLA

Last Updated: September 7, 2017 - View this profile in more detail online

Status:	Explorer
Primary Mineral:	Gold
Secondary Mineral:	Silver
Primary Country of Operation:	Panama
Other Countries of Operation:	Mexico

#### **Jalue Drivers**

- Cerro Quema: Current oxide resource of approx. 560,000 oz; after-tax IIR of US\$110 milion; IRR of 33.7%
- Camino Rojo: Current open pit heap leach reserves of 1.7 mil oz
- Excellent exploration potential at both projects: Camino Rojo is 200,000 hectares and Cerro Quema is 14,800 hectares.

## Top Shareholders Managemer

P. Lassonde	Chairman:	Chuck Jeannes
Agnico Eagle	CEO:	Marc Prefontaine
Sentient	COO:	Hans Smit

## Capital Structure

Common Shares Outstanding:	128,266,072
Float (%):	28.00
Fully Diluted Shares:	128,266,072

#### Stock as of Sep 11, 2017 9:29 AM MST | Exchange: Toronto Venture Exchange

Stock as of Jep 11, 2017 7.27	AM MOT   LACHONYE. TOTOL	ito venture Exchange	
Last Trade: Sep 11, 2017 7:33 AM MST	Local: CAD	Ch. Since Last	USD
Last Price	1.25	-0.05, -3.8462%	1.03
52-Wk High	1.50	1.55	1.24
52-Wk Low	1.04	1.09	0.86
Market Cap	160.33 M	160.33 M	132.10 M









Orosur Mining Inc. ('Orosur') is a South American gold mining operation and exploration Company, with a proven delivery performance. Orosur has recently commenced commercial production at its second underground mine in San Gregorio (Uruguay), is currently producing 40,000 ounces per year of gold profitably from Uruguay, and is generating cash flow from operations. At the same time, the Company fully controls an underexplored greenstone belt around its CIL plant.

Elsewhere, Orosur acquired the highly prospective Anzá project in Colombia in 2014, with spectacular drilling results and an active mining licence in place. Orosur is currently embarking on resource definition drilling during 2017 in Anzá, a project with significant upside. Complementing its portfolio of assets, Orosur is progressing exploration at Anillo in Chile, an externally-financed high/reward project, located next to Yamana's El Peñón mine.

Orosur has been under the radar for many years; we feel this is the moment to engage again with the markets. The Company is well positioned to take advantage of the gold price improvement: with minimal debt, as a profitable operator, and proven developer and with high quality exploration assets

## **IR Contact**

Ignacio Salazar +1 778-373-0100 info@orosur.ca www.orosur.ca/

## **Address**

Apoquindo N° 5583 of. 31 Las Condes, Santiago Santiago Apoquindo Nº 5583 of. 31 Las Condes, Santiago Chile

## **Cautionary Information**

© Copyright 2017, Denver Gold Group & Orosur Mining

Although every care has been taken to ensure that this data is accurate. Denver Gold Group cannot accept responsibility for sourcing variances, mistakes, errors or omissions or for any action governed by Denver Gold Group's Terms of Use.

### **Cautionary Statement Regarding**

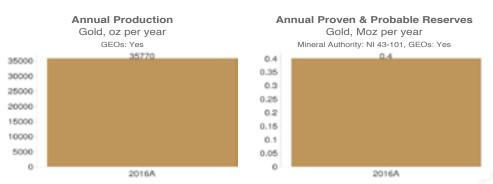
### **Orosur Mining** Toronto Venture Exchange : OMI

Last Updated: May 24, 2017 - View this profile in more detail online

Status:	Producer
Primary Mineral:	Gold
Primary Country of Operation:	Uruguay
Other Countries of Operation:	Chile, Colombia

#### **Value Drivers**

- · Robust operational performance FY 2014 production guidance upgraded to 55-60Koz and beat Profitable production and internally funded exploration
- · Proven ability to deliver cost reductions Accomplished via structural and sustainable changes to operations - Substantial cash cost reductions from US\$1,093/oz FY 2013 to US\$792/oz FY 2014
- · Significant exploration upside High grade gold exploration in Colombia Proven discovery in a well-known gold mining jurisdiction



All data is attributable unless otherwise stated in footnotes. Mineral resources are exclusive of reserves unless otherwise stated in

## Top Shareholders

- · TD Bank Financial Group
- Paul Stephens
- KBC Group

#### Management

Chairman: John Walsmley Ignacio Salazar CEO: CFO: Alejandra Lopez COO: Jorge Aceituna

## **Capital Structure**

Common Shares Outstanding:	100,846,403
Float (%):	1.09
Options Outstanding:	7,298,093
Fully Diluted Shares:	108,144,496

#### Stock as of Sen 11, 2017 9-29 AM MST | Exchange: Toronto Venture Exchange

Stock as of sep 11, 2017 3:23 An	n moi   excilaliye: 101	onto venture exchange	
Last Trade: Sep 11, 2017 8:55 AM MST	Local: CAD	Ch. Since Last	USD
Last Price	0.29	-0.005, -1.7241%	0.23
52-Wk High	0.35	0.35	0.28
52-Wk Low	0.19	0.20	0.16
Market Cap	33.51 M	33.51 M	27.61 M

Forward Looking Statements, Including

View online

Paramount is an emerging growth company in the business of acquiring, exploring and developing gold projects in the USA.

Mining Exploration is an inherently risky business and that's where we differentiate ourselves. We reduce risk on the following fronts:

- 1. Location: US only
- 2. Projects: Mid to advanced stage
- 3. Financial: Strategic, industry focused major stockholders
- 4. Gold Price: Strategy does not depend on rising gold prices Currently, Paramount controls two advanced stage assets host to over 8 million ounces of gold equivalent. The company is focused on advancing its high grade Grassy Mountain project to production and plans to use the cash flows from these operations to organically advance its resource rich, Sleeper Gold Project in Nevada.

#### IR Contact

Christos Theodossiou + 1 (866) 481-2233

ctheo@paramountnevada.com www.paramountnevada.com

#### Address

665 Anderson Street Winnemucca, NV 89445 **United States** 

## **Cautionary Information**

© Copyright 2017, Denver Gold Group & Paramount Gold Nevada Although every care has been taken to ensure that this data is accurate, Denver Gold Group cannot accept responsibility for sourcing variances, mistakes, errors or omissions or for any action taken in reliance thereon. Use of this data is governed by Denver Gold Group's Terms of Use.

**Cautionary Statement Regarding** Forward Looking Statements, Including Outlook

View online

## **Paramount Gold Nevada**

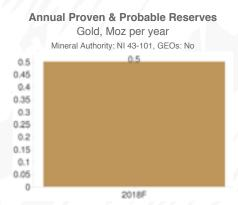
**NYSE MKT: PZG** 

Last Updated: August 24, 2017 - View this profile in more detail online



#### **Value Drivers**

- · High Grade Assays at its Grassy Mountain Gold Project (43m of 47.51 g/T Au Jan 2017) (75m of 8.15 g/T Au - Jun 2017)
- · Pre-Feasibility Study and Permitting is underway at its Grassy Mountain Gold Project.
- · 6+ million ounces at its Sleeper Gold Project in Nevada



All data is attributable unless otherwise stated in footnotes. Mineral resources are exclusive of reserves unless otherwise stated in

#### Top Shareholders

· FCMI Financial Corp · Seabridge Gold Inc.

Management Chairman: President & CEO:

CFO:

Rudi Fronk Glen Van Treek Carlo Buffone

## **Capital Structure**

Insiders

Common Shares Outstanding:	17,779,954
Float (%):	74.00
Warrants Outstanding:	1,045,000
Options Outstanding:	1,045,000
Fully Diluted Shares:	19,869,954

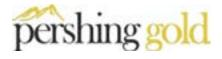
## Charles of Con 11, 2017 0 20 AM MCT | Fushance MVCF MVT

STOCK as of Sep 11, 2017 9:29	AM MST   EXCHANGE: NYSE	MKI	
Last Trade: Sep 11, 2017 9:08 AM MST	Local: USD	Ch. Since Last	CAD
Last Price	1.74	0.00, 0.00%	2.11
52-Wk High	2.30	2.30	2.79
52-Wk Low	1.36	1.36	1.65
Market Cap	30.94 M	30.94 M	37.55 M









Pershing Gold is an emerging gold producer whose primary asset is the Relief Canyon Mine in Pershing County, Nevada. Relief Canyon includes three historic open-pit mines and a state-of-the-art, fully permitted and constructed heap-leach processing facility. Pershing Gold is currently permitted to resume mining at Relief Canyon under the existing Plan of Operations.

Pershing Gold's landholdings cover approximately 25,000 acres that include the Relief Canyon Mine asset and lands surrounding the mine in all directions. This land package provides Pershing Gold with the opportunity to expand the Relief Canyon Mine deposit and to explore and make new discoveries on nearby lands.

Pershing Gold is listed on the NASDAQ Global Market and the Toronto Stock Exchange under the symbol PGLC and on the Frankfurt Stock Exchange under the symbol 7PG1.

#### **IR Contact**

Jack Perkins +1 (720) 974-7254 jperkins@pershinggold.com www.pershinggold.com

#### Address

1658 Cole Blvd., Building 6, Suite 210 Lakewood, CO 80401 United States

## **Cautionary Information**

© Copyright 2017, Denver Gold Group & Pershing Gold

Although every care has been taken to ensure that this data is accurate, Denver Gold Group cannot accept responsibility for sourcing variances, mistakes, errors or omissions or for any action taken in reliance thereon. Use of this data is governed by Denver Gold Group's Terms of Use.

Cautionary Statement Regarding
Forward Looking Statements, Including
Outlook
View online

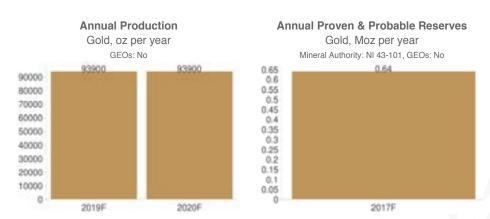
## **Pershing Gold**NASDAO: PGLC

Last Updated: September 7, 2017 - View this profile in more detail online

Status:	Developer
Primary Mineral:	Gold
Secondary Mineral:	Silver
Primary Country of Operation:	United States

#### **Value Drivers**

- · Advance the Relief Canyon Mine to commercial production.
- · Continue expanding the Relief Canyon deposit through development drilling.
- Explore ~25,000 acre land position to discover and develop additional gold deposits.



All data is attributable unless otherwise stated in footnotes. Mineral resources are exclusive of reserves unless otherwise stated in footnotes.

## Top Shareholders

- Barry Honig
- Donald Smith & Co.
- · Levon Resources Ltd.

#### Management

Chairman:	Stephen Alfers
CEO:	Stephen Alfers
COO:	Timothy Janke

## Capital Structure

Common Shares Outstanding:	28,402,389
Float (%):	43.00
Warrants Outstanding:	2,497,763
Restricted Stock Units:	1,041,969
Options Outstanding:	1,794,453
Fully Diluted Shares:	33,736,574

## Stock as of Sep 11, 2017 9:29 AM MST | Exchange: NASDAQ

Last Trade: Sep 11, 2017 8:29 AM MST	Local: USD	Ch. Since Last	CAD
Last Price	2.99	-0.014, -0.4667%	3.62
52-Wk High	4.80	4.82	5.83
52-Wk Low	2.60	2.61	3.16
Market Cap	84.81 M	84.81 M	102.93 M



Precipitate Gold Corp. (PRG.V). is focused on advancing its Ginger Ridge gold discovery, and other emerging targets within its flagship project, the "Juan de Herrera Project" in the Dominican Republic, Located immediately adjacent to GoldQuest Mining's 2.5m oz Au Eq Romero Project within the Dominican Republic's highly prospective "Tireo Gold Trend", where over 5.0 million gold equivalent ounces have been identified in recent years while vast areas of prospective ground have remained untested, Precipitate is actively advancing its priority targets through systematic exploration and drilling.

## **IR Contact**

Jeffrey Wilson 604-558-0335 jwilson@precipitategold.com www.precipitategold.com

### Address

625 Howe Street, Suite 1020 Vancouver, BC V6C 2T6 Canada

## **Cautionary Information**

© Copyright 2017, Denver Gold Group & Precipitate Gold
Although every care has been taken to ensure that this data is accurate, Denver Gold Group cannot accept responsibility for sourcing variances, mistakes, errors or omissions or for any action taken in reliance thereon. Use of this data is governed by Denver Gold Group's Terms of Use.

Cautionary Statement Regarding Forward Looking Statements, Including Outlook **Precipitate Gold**Toronto Venture Exchange : PRG

Last Updated: August 2, 2017 - View this profile in more detail online

Status:	Explorer
Primary Mineral:	Gold
Secondary Mineral:	Zinc
Primary Country of Operation:	Dominican Republic
Other Countries of Operation:	Canada

## **Value Drivers**

- 2014 Discovery yeild 18.0 metre wide interval of 4.54 g/t gold (including 5.0 metres at 13.37 g/t gold within 98.1 metres of strongly disseminated, semi to massive sulphides
- Newly identified "East anomaly" boasts a pronounced multi-element soil anomaly measuring 1,000m by 100m with gold values up to 842 ppb, zinc up to 2,461 ppm, and lead up to 305 ppm
- New "Island Zinc Project" reported select rock grab samples assaying up to 12.3% zinc, 9.4% lead and 932 g/t silver (Precipitate 2017)

Management

Adrian Fleming

Jeffrey Wilson

Chairman:

CEO:

## Top Shareholders

### Plethora Precious Metals Fund

## Polygon Investments

Pacific Resource Fund

## Capital Structure

Common Shares Outstanding:	75,692,575
Float (%):	30.00
Warrants Outstanding:	12,000,000
Options Outstanding:	3,400,000
Fully Diluted Shares:	91,092,575

## Stock as of Sep 11, 2017 9:29 AM MST | Exchange: Toronto Venture Exchange

Last Trade: Sep 11, 2017 8:59 AM MST	Local: CAD	Ch. Since Last	USD
Last Price	0.18	0.015, 9.375%	0.14
52-Wk High	0.28	0.26	0.23
52-Wk Low	0.11	0.09	0.09
Market Cap	13.25 M	13.25 M	10.91 M

www.denvergold.org 163

View online









## METALS INC

Probe Metals Inc. is a leading Canadian gold exploration company focused on the acquisition, exploration and development of highly prospective gold properties. The Company is wellfunded and controls a strategic land package of over 1,000 square kilometres of exploration ground within some of the most prolific gold belts in Ontario and Quebec: Val d'Or, West Timmins, Casa-Berardi and Detour Quebec. The Company is committed to discovering and developing highquality gold projects, including its key asset the Val d'Or East Gold Project. The Company was formed as a result of the sale of Probe Mines Limited to Goldcorp on March 13, 2015. Goldcorp currently owns a 14% stake in the Company.

### **IR Contact**

Karen Willoughby +1 (416) 777-6703 kwilloughby@probemetals.com www.probemetals.com

### Address

56 Temperance Street, Suite 1000 Toronto, ON M5H 3V5 Canada

## **Cautionary Information**

© Copyright 2017, Denver Gold Group & Probe Metals Inc.

Although every care has been taken to ensure that this data is accurate, Denver Gold Group cannot accept responsibility for sourcing variances, mistakes, errors or omissions or for any action taken in reliance thereon. Use of this data is governed by Denver Gold Group's Terms of Use.

Cautionary Statement Regarding Forward Looking Statements, Including Outlook

View online

# **Probe Metals Inc.**Toronto Venture Exchange : PRB

Last Updated: May 31, 2017 - View this profile in more detail online

Status:	Explorer
Primary Mineral:	Gold
Primary Country of Operation:	Canada

### **Value Drivers**

- Existing Gold Resource with Exploration Upside Val d'Or East Project, Initial NI 43-101 resource estimate: 770koz Au @ 2.63 g/t Inferred.
- Exploration Programs Underway Active drill programs at Val d'Or East & Detour Quebec projects.
- Excellent Financial Position Cash position over \$30 million.

## Top Shareholders

- Goldcorp Inc.
- Libra Advisors
- 1832 Asset Management

## Management

Chairman: Jamie Sokalsky
President & CEO: David Palmer
COO: Yves Dessureault

## Capital Structure

Common Shares Outstanding:	95,465,438
Float (%):	100.00
Warrants Outstanding:	6,324,999
Options Outstanding:	6,169,492
Fully Diluted Shares:	107,959,929

## Stock as of Sep 11, 2017 9:29 AM MST | Exchange: Toronto Venture Exchange

3134K 65 61 56P 11/ 2617 7127 1	min mor   antinonger ron	onto rentore antenionge	
Last Trade: Sep 11, 2017 8:52 AM MST	Local: CAD	Ch. Since Last	USD
Last Price	1.66	0.00, 0.00%	1.37
52-Wk High	2.08	2.08	1.71
52-Wk Low	0.99	0.99	0.82
Market Cap	155.23 M	155.23 M	127.90 M



Our mandate is pure and simple. To dream big. To colour outside the lines. To use smart science and creativity to unlock the next multi-million-ounce gold discovery at the Madsen Gold Project, located in the prolific Red Lake gold district, and become Canada's next iconic gold company.

## IR Contact

Adam Buchanan 604-646-8000 abuchanan@puregoldmining.ca www.puregoldmining.ca

## Address

1900-1055 West Hastings Street Vancouver, BC V6E 2E9 Canada

## **Cautionary Information**

© Copyright 2017, Denver Gold Group & Pure Gold Mining

Although every care has been taken to ensure that this data is accurate, Denver Gold Group cannot accept responsibility for sourcing variances, mistakes, errors or omissions or for any action taken in reliance thereon. Use of this data is governed by Denver Gold Group's Terms of Use.

Cautionary Statement Regarding
Forward Looking Statements, Including
Outlook
View online

## **Pure Gold Mining**

**Toronto Venture Exchange: PGM** 

Last Updated: September 5, 2017 - View this profile in more detail online

Status:	Developer
Primary Mineral:	Gold
Primary Country of Operation:	Canada

## **Value Drivers**

- Resources: 1,648,000 ozs at 8.9 g/t Au in 5.79 million tonnes (Indicated), 178,000 ozs at 9.4 g/t Au in 0.59 million tonnes (Inferred)
- Grade: One of the highest grade undeveloped deposits in the world
- · Location: Third largest land position in the Red Lake gold district of Ontario, Canada

## **Top Shareholders**

AngloGold Ashanti: 10.8%

• Evanachan (Robert McEwen): 9.4%

Goldcorp Inc: 7.2%

## Management

Chairman: Graeme Currie
CEO: Darin Labrenz
CFO: Sean Tetzlaff

COO: Ken Donner

## **Capital Structure**

Common Shares Outstanding:	191,531,092
Float (%):	100.00
Options Outstanding:	13,000,000
Fully Diluted Shares:	204,531,092

## Stock as of Sep 11, 2017 9:29 AM MST | Exchange: Toronto Venture Exchange

Stock as of Jep 11, 2017 7.27	Am mor   Lacilolige, Tore	THE VEHICULE EXCHAINSE	
Last Trade: Sep 11, 2017 9:12 AM MST	Local: CAD	Ch. Since Last	USD
Last Price	0.59	0.00, 0.00%	0.49
52-Wk High	0.76	0.76	0.63
52-Wk Low	0.40	0.40	0.33
Market Cap	113.00 M	113.00 M	93.11 M







## RIO2

## RIO2 LIMITED | TSX-V: RIO

Rio2 is building a multi-asset, multijurisdiction, precious metals company focused in the Americas. With projects in Peru and Nicaragua, Rio2 will continue pursuing additional strategic acquisitions to compile an attractive portfolio of precious metals assets where it can deploy its operational excellence and responsible mining practices to create value for its shareholders.

Rio2 has assembled a highly experienced executive team to generate significant shareholder value, with proven technical skills in the development and operations of mines and capital markets experience.

Through its strategy of acquiring precious metals assets at exploration, development, and operating stages, the executive team will grow Rio2 and create long-term shareholder value through the development of high-margin, strong free-cash-flowing mining operations.

#### **IR Contact**

Address

Alejandra Gomez +1 (416) 570 3155 alejandra.gomez@rio2limited.com

## www.rio2limited.com

161 Bay Street, Suite 2700 Toronto, ON M5J 2S1 Canada

## **Cautionary Information**

© Copyright 2017, Denver Gold Group & Rio2

Although every care has been taken to ensure that this data is accurate, Denver Gold Group cannot accept responsibility for sourcing variances, mistakes, errors or omissions or for any action taken in reliance thereon. Use of this data is governed by Denver Gold Group's Terms of Use.

Cautionary Statement Regarding Forward Looking Statements, Including Outlook

View online

## Rio2

## Toronto Venture Exchange : RIO

Last Updated: September 7, 2017 - View this profile in more detail online

Status:	Explorer
Primary Mineral:	Gold
Secondary Mineral:	Silver
Primary Country of Operation:	Peru
Other Countries of Operation:	Nicaragua

#### **Value Drivers**

- Leadership Team has a proven track record taking projects from exploration to development and operational management.
- Leadership Team has a solid track record of creating value on the back of a highly experienced technical and social team.
- Leadership Team has strong market credibility to successfully communicate its value creation proposition.

## Top Shareholders

## Management

Chairman:

. President & CEO: Alexander Black

### **Capital Structure**

Common Shares Outstanding:	59,694,362
Float (%):	30.00
Fully Diluted Shares:	59,694,362

## Stock as of Sep 11, 2017 9:29 AM MST | Exchange: Toronto Venture Exchange

Last Trade: Sep 8, 2017 12:58 PM MST	Local: CAD	Ch. Since Last	USD
Last Price	1.10	0.00, 0.00%	0.91
52-Wk High	1.84	1.84	1.52
52-Wk Low	1.00	1.00	0.82
Market Cap	65.66 M	65.66 M	54.10 M

## RUBICON MINERALS

Rubicon Minerals Corporation is an advanced exploration company that owns the Phoenix Gold Project, located in the prolific Red Lake gold district in northwestern Ontario, Canada. Additionally, Rubicon controls over 280 square kilometres of prime exploration ground in Red Lake and more than 900 square kilometres of mineral property interests in the emerging Long Canyon gold district that straddles the Nevada-Utah border in the United States. Rubicon's shares are listed on the Toronto Stock Exchange (RMX) and the OTC markets (RBYCF). For more information, please visit our new website at www.rubiconminerals.com.

## IR Contact

Allan Candelario +1-416-766-2804 acandelario@rubiconminerals.com www.rubiconminerals.com

## Address

121 King St. W. Suite 830 Toronto, ON M5H 3T9 Canada

## **Cautionary Information**

© Copyright 2017, Denver Gold Group & Rubicon Minerals Corporation
Although every care has been taken to ensure that this data is accurate, Denver Gold Group cannot accept responsibility for sourcing variances, mistakes, errors or omissions or for any action taken in reliance thereon. Use of this data is governed by Denver Gold Group's Terms of Use.

Cautionary Statement Regarding Forward Looking Statements, Including Outlook

## **Rubicon Minerals Corporation**

Toronto Stock Exchange: RMX

Last Updated: July 20, 2017 - View this profile in more detail online

Status:	Explorer
Primary Mineral:	Gold
Primary Country of Operation:	Canada
Other Countries of Operation:	United States

### **Value Drivers**

- · New leadership with turnaround experience
- High-grade gold exploration potential in Red Lake, Ontario, Canada
- More than C\$770 million in significant infrastructure in place

## Top Shareholders

- CPPIB Credit Investments
- Mackenzie Financial
- Donald Smith

## Management

Chairman: Julian Kemp, CPA, CA
President & CEO: George Ogilvie, P.Eng.
CFO: Nicholas Nikolakakis

## **Capital Structure**

Common Shares Outstanding:	57,877,133
Float (%):	100.00
Options Outstanding:	2,910,703
Fully Diluted Shares:	60,787,836

## Stock as of Sep 11, 2017 9:29 AM MST | Exchange: Toronto Stock Exchange

Last Trade: Sep 11, 2017 9:09 AM MST	Local: CAD	Ch. Since Last	USD
Last Price	1.70	0.05, 3.0303%	1.40
52-Wk High	2.39	2.34	1.97
52-Wk Low	1.45	1.40	1.19
Market Cap	98.42 M	98.42 M	81.09 M

www.denvergold.org 167

View online









Rupert is a gold exploration and development company that is listed on the TSX Venture Exchange under the symbol "RUP". The Company owns 100% of the Pahtavaara gold mine, mill and 124km2 land position in the Central Lapland Greenstone Belt in Northern Finland. The Company also holds a 100% interest in the Gold Centre property, which consists of mineral claims located in the Balmer Township, Red Lake Mining Division of Ontario.

## **IR Contact**

Thomas Credland +44 (0) 1932 268 276 tcredland@rupertmining.com rupertresources.com

## Address

82 Richmond Street, East Suite 203 Toronto, ON M5C 1P1 Canada

## **Cautionary Information**

© Copyright 2017, Denver Gold Group & Rupert Resources
Although every care has been taken to ensure that this data is accurate, Denver Gold Group cannot accept responsibility for sourcing variances, mistakes, errors or omissions or for any action taken in reliance thereon. Use of this data is governed by Denver Gold Group's Terms of Use.

Cautionary Statement Regarding
Forward Looking Statements, Including
Outlook

View online

## **Rupert Resources**

Toronto Venture Exchange: RUP

Last Updated: August 22, 2017 - View this profile in more detail online

Status:	Developer
Primary Mineral:	Gold
Secondary Mineral:	Copper
Primary Country of Operation:	Finland
Other Countries of Operation:	Canada

## Value Drivers

- · Exceptionally low cost entry into high profile new mining district
- Mine and mill with track record of low operating costs
- New resource potential on 124km2 land position in strategic location on the Central Lapland Greenstone Belt

## Top Shareholders Management

Alan Brimacombe
 Ten Mountain Capital
 Old Mutual
 Chairman: Brian Hinchcliffe
 GEO: James Withall
 Rob Suttie

## **Capital Structure**

Common Shares Outstanding:	101,114,992
Float (%):	2,030.00
Options Outstanding:	8,615,000
Fully Diluted Shares:	109,729,992

## Stock as of Sep 11, 2017 9:29 AM MST | Exchange: Toronto Venture Exchange

Stock as of Sep 11, Zo11 7.Z7	AM MOT   LACHBUYE. TOTAL	illo veliture Excilative	
Last Trade: Sep 11, 2017 7:35 AM MST	Local: CAD	Ch. Since Last	USD
Last Price	1.17	0.01, 0.8621%	0.96
52-Wk High	1.47	1.46	1.21
52-Wk Low	0.60	0.59	0.49
Market Cap	117.86 M	117.86 M	97.11 M



Rye Patch is a Nevada based, Tier 1 mining company engaged in the mining and development of quality resource-based gold and silver mines and projects along the established Oreana trend in west central Nevada.

Leveraging a strong financial position and cash to acquire the operating Florida Canyon Gold Mine in late 2016, Rye Patch Gold Corp. now controls a trend-scale platform with operations, replacement assets and exploration upside. The combination of operations and exploration concentrated along a major Nevada gold trend positions Rye Patch as an emerging mid-tier gold producer with tremendous value-added potential for shareholders.

Rye Patch Gold features management with an high level of technical, financial and executive talent for a junior firm. Our team has developed and operated major mines and managed large exploration budgets on five continents.

The Company's Nevada focus arose from management's extensive knowledge of the state's geology and mining industry, along with a wellestablished professional network amongst Nevada's leading mining companies.

#### IR Contact

Ira M. Gostin, MBA (604) 638-1588 info@ryepatchgold.com www.ryepatchgold.com

## Address

1500-701 West Georgia Vancouver, BC BC V7Y 1C6 Canada

## **Cautionary Information**

© Copyright 2017, Denver Gold Group & Rye Patch Gold Corp
Although every care has been taken to ensure that this data is accurate, Denver Gold Group cannot accept responsibility for sourcing variances, mistakes, errors or omissions or for any action taken in reliance thereon. Use of this data is governed by Denver Gold Group's Terms of Use.

## **Rye Patch Gold Corp**

Toronto Venture Exchange : RPM

Last Updated: September 7, 2017 - View this profile in more detail online

Status:	Producer
Primary Mineral:	Gold
Secondary Mineral:	Silver
Primary Country of Operation:	United States

## **Value Drivers**

- · Nevada's newest gold producer
- Trend-size land position
- · Florida canyon mine is the flagship

#### **Top Shareholders**

Donald Smith & Co
 Sun Valley Gold
 Van Eck
 Chairman:

 Jonathan Challis
 William C. Howald

 Tony Wood

#### **Capital Structure**

Common Shares Outstanding:	387,300,000
Float (%):	96.00
Fully Diluted Shares:	387,300,000

Management

## Stock as of Sep 11, 2017 9:29 AM MST | Exchange: Toronto Venture Exchange

Last Trade: Sep 11, 2017 9:14 AM MST	Local: CAD	Ch. Since Last	USD
Last Price	0.23	-0.005, -2.1277%	0.19
52-Wk High	0.37	0.37	0.30
52-Wk Low	0.19	0.20	0.16
Market Cap	98.25 M	98.25 M	80.95 M









Sabina Gold & Silver Corp. is a Canadian emerging gold producer trading on the TSX (SBB.T)

Sabina's properties are located in Canada, one of the world's safest mining jurisdictions.

Sabina's primary assets, located in Nunavut, consist of: the Back River Gold Project, currently in the feasibility and permitting phase and the Hackett River Silver Royalty, a silver production royalty comprised of 22.5% of the first 190 million ounces produced and 12.5% of all the silver produced thereafter.

The Company's focus is on the gold assets at Back River. It is a large advanced multi-million ounce undeveloped high grade gold deposit with compelling economics and optionality to start small. Basic engineering on the project is almost completed.

The Back River Project is 100% owned by Sabina It has 80km of prospective banded iron formation stratigraphy. Its resources are hosted 70% at Goose and 30% at George. It has excellent exploration potential. In fact, Back River is a district

The project is well advanced through permitting and is anticipating a project certificate from the Nunavut Impact Review Board in Q4 of 2017.

The Company is well funded with \$36.6 million in cash and equivalents at Q2, 2017.

#### IR Contact

Nicole Hoeller +1 (604) 998-4175 nhoeller@sabinagoldsilver.com www.sabinagoldsilver.com

## Address

# 375 - 555 Burrard Street Vancouver, BC V7X 1M7 Canada

## **Cautionary Information**

© Copyright 2017, Denver Gold Group & Sabina Gold & Silver Corp. Although every care has been taken to ensure that this data is accurate, Denver Gold Group cannot accept responsibility for sourcing variances, mistakes, errors or omissions or for any action

### Sabina Gold & Silver Corp. Toronto Stock Exchange: SBB

Last Updated: August 22, 2017 - View this profile in more detail online

Information is qualified - read footnotes

Status:	Developer
Primary Mineral:	Gold
Secondary Mineral:	Silver
<b>Primary Country of Operation:</b>	Canada
Other Countries of Operation:	Canada

#### **Value Drivers**

- · World class assets in Canada.
- · Strong, innovative people.
- Solid treasury C\$43 M Q1, 2017

## Annual Proven & Probable Reserves Gold, Moz per year Mineral Authority: NI 43-101, GEOs: No 8.0 0.6 0.2 2015A

All data is attributable unless otherwise stated in footnotes. Mineral resources are exclusive of reserves unless otherwise stated in

#### **Top Shareholders**

•	Dundee	Precious	Metals

· Sun Valley gold

Silver Wheaton

## Management

Chairman: CEO: CFO:

Walter Segsworth Bruce McLeod Elaine Bennett

## **Capital Structure**

Common Shares Outstanding:	224,000,000
Float (%):	75.00
Warrants Outstanding:	5,000,000
Options Outstanding:	14,000,000
Fully Diluted Shares:	243,000,000

#### Stock as of Sen 11 2017 9-29 AM MST | Exchange: Toronto Stock Exchange

310CK 03 01 3CP 11, 2017 7.27	Am mor perchange, rord	into Stock Exchange	
Last Trade: Sep 11, 2017 9:13 AM MST	Local: CAD	Ch. Since Last	USD
Last Price	2.54	0.00, 0.00%	2.09
52-Wk High	2.70	2.70	2.22
52-Wk Low	0.84	0.84	0.69
Market Cap	568.16 M	568.16 M	468.12 M

#### Notes

For Mineral Reserves the numbers are: 1.346moz Proven and 1.157moz Probable For Mineral Resources the numbers are: 5.333moz Measured & Indicated and 1.851moz Inferred

## **Cautionary Statement Regarding** Forward Looking Statements, Including Outlook

taken in reliance thereon. Use of this data is

governed by Denver Gold Group's Terms of Use.

## TREASURY METALS INCORPORATED Treasury Metals Inc. is a gold focused

exploration and development company with assets in Canada and is listed on the Toronto Stock Exchange ("TSX") under the symbol "TML". Treasury Metals Inc.'s 100% owned Goliath Gold Project in northwestern Ontario is slated to become one of Canada's next producing gold mines. With firstrate infrastructure currently in place and gold mineralization extending to surface, Treasury Metals plans on the initial development of an open pit gold mine to feed a 2,500 per day processing plant with subsequent underground operations in the latter years of the mine life.

#### **IR Contact**

Greg Ferron +1 (416) 214-4654

greg@treasurymetals.com www.treasurymetals.com

#### Address

The Exchange Tower, 130 King Street West, Suite 3680, P.O. Box 99 Toronto, ON M5X 1B1 Canada

## **Cautionary Information**

© Copyright 2017, Denver Gold Group & Treasury Metals Although every care has been taken to ensure that this data is accurate, Denver Gold Group cannot accept responsibility for sourcing variances, mistakes errors or omissions or for any action taken in reliance thereon. Use of this data is governed by Denver Gold Group's Terms of Use.

**Cautionary Statement Regarding** Forward Looking Statements, Including Outlook View online

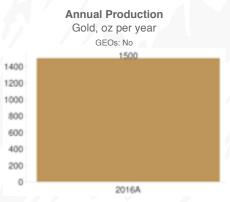
## **Treasury Metals**

Toronto Stock Exchange: TML

Last Updated: August 14, 2017 - View this profile in more detail online

Status:	Developer
Primary Mineral:	Gold
Secondary Mineral:	Silver
Primary Country of Operation:	Canada

- Treasury Metals is presently developing (permits/feasibility stage) the Goliath Gold Project in Northwestern Ontario. We are listed Toronto Stock Exchange under TML with a \$70 MM market
- · Recently completed milestones include: Completion of an \$8MM equity financing and Appointment of Chris Stewart as Treasury's President and CEO
- · Commenced 30,000 m exploration program and completion of an updated PEA which has significantly improved economics, mine life, and conservative capital and costs



All data is attributable unless otherwise stated in footnotes. Mineral resources are exclusive of reserves unless otherwise stated in footnotes.

#### Top Shareholders

· Olivier Crottaz Finance Family Office

Extract Capital

· Blaise Yerly Family Office

### Management

Chairman: Marc Henderson President & CEO: Chris Stewart CFO: Dennis Gibson COO: Bob MacDonald

#### **Capital Structure**

Common Shares Outstanding:	115,108,383
Float (%):	80.00
Warrants Outstanding:	10,605,205
Fully Diluted Shares:	125,713,588

## Stock as of Con 11, 2017 0-20 AM MCT | Evchange, Toronto Stock Evchange

Stock as of Sep 11, 2017 9:29 A	M MST   Exchange: Toror	ito Stock Exchange	
Last Trade: Sep 11, 2017 8:40 AM MST	Local: CAD	Ch. Since Last	USD
Last Price	0.72	-0.04, -5.2632%	0.59
52-Wk High	0.90	0.94	0.74
52-Wk Low	0.48	0.52	0.40
Market Cap	83.94 M	83.94 M	69.16 M









Trek Mining has a portfolio of production, near-production and exploration-stage projects in North and South America. The Company expects to commence construction shortly at its past-producing Aurizona Gold Mine in Brazil with the objective of pouring gold at Aurizona by the end of 2018. Production is estimated at 136,000 oz of gold per year. Trek Mining's exploration properties include both near-mine and district exploration opportunities at Aurizona; the Warintza porphyry copper-molybdenum project in Southeastern Ecuador; the Ricardo porphyry copper-molybdenum project in Chile; and Elk Gold, a pastproducing high-grade gold mine in British Columbia, Canada. The Company is also ramping up production at its Koricancha gold processing facility in Peru.

#### **IR Contact**

Rhylin Bailie

+1 (604) 558-0560

ir@trekmining.com

www.trekmining.com

## Address

Suite 730 - 800 West Pender St Vancouver, BC V6C 2V6 Canada

## **Cautionary Information**

© Copyright 2017, Denver Gold Group & Trek Mining

Although every care has been taken to ensure that this data is accurate, Denver Gold Group cannot accept responsibility for sourcing variances, mistakes, errors or omissions or for any action taken in reliance thereon. Use of this data is governed by Denver Gold Group's Terms of Use.

Cautionary Statement Regarding Forward Looking Statements, Including Outlook

View online

## Trek Mining

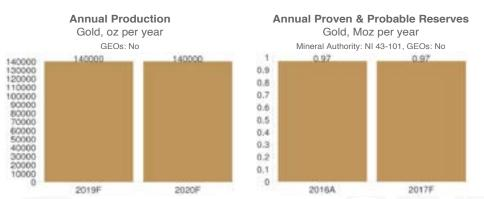
**Toronto Venture Exchange : TREK** 

Last Updated: September 6, 2017 - View this profile in more detail online

Status:	Developer
Primary Mineral:	Gold
Primary Country of Operation:	Brazil
Other Countries of Operation:	Canada, Chile, Ecuador, Peru

#### **Value Drivers**

- The Aurizona Mine has a large gold resource and excellent exploration potential, with both nearmine and district exploration underway.
- Management has the experience and knowledge base to drive the company back to production, and has collectively invested C\$5 million in the Company.
- The Aurizona Mine has substantial existing infrastructure, resulting in low capex to achieve its
  objective of pouring gold by the end of 2018.



All data is attributable unless otherwise stated in footnotes. Mineral resources are exclusive of reserves unless otherwise stated in footnotes

## **Top Shareholders**

- · Pacific Road Capital Management
- Sandstorm Gold
- · Sentry Investments

## Management

Chairman: Rob Pease
CEO: Christian Milau
CFO: Peter Hardie
COO: David Laing

## **Capital Structure**

Common Shares Outstanding:	177,948,248
Float (%):	52.00
Warrants Outstanding:	113,999,895
Restricted Stock Units:	2,950,349
Options Outstanding:	3,338,180
Fully Diluted Shares:	298,236,672

## Stock as of Sep 11, 2017 9:44 AM MST | Exchange: Toronto Venture Exchange

Stock as of Sep 11, 2017 9:44 A	M M31   EXCIIALIYE: TOLO	nito venture exchange	
Last Trade: Sep 11, 2017 8:15 AM MST	Local: CAD	Ch. Since Last	USD
Last Price	1.14	0.03, 2.7027%	0.94
52-Wk High	1.65	1.62	1.36
52-Wk Low	0.96	0.93	0.79
Market Cap	202.62 M	202.62 M	166.94 M



Victoria Gold Corp. is a leading gold exploration and development company. The Company's Eagle Gold Project in Yukon Canada hosts a National Instrument 43-101 compliant Reserve of 2.7 million ounces of gold. Construction of the Eagle Gold Project is underway and when in production will produce ~200,000 ounces of gold annually at an operation cost of approximately \$550 per ounce. The Project is fully permitted for construction and operations. Victoria's shareholders are well positioned to participate in a highly leveraged gold play and construction of the largest gold mine in Yukon History.

Victoria Gold holds a strong cash position which enables the Company to advance Eagle development on a value add basis as we near construction and operations.

Victoria Gold Corp. trades on the TSX-V under the symbol VIT.

## **IR Contact**

John McConnell +1 (604) 682-5122 president@vitgoldcorp.com www.vitgoldcorp.com

## Address

Suite 1000 - 1050 W. Pender Street Vancouver, BC V6E 3S7 Canada

## **Cautionary Information**

© Copyright 2017, Denver Gold Group & Victoria Gold Corp. Although every care has been taken to ensure that

this data is accurate, Denver Gold Group cannot accept responsibility for sourcing variances, mistakes, errors or omissions or for any action taken in reliance thereon. Use of this data is governed by Denver Gold Group's Terms of Use.

## **Victoria Gold Corp.**

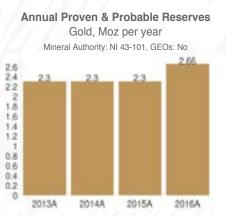
Toronto Venture Exchange : VIT

Last Updated: September 6, 2017 - View this profile in more detail online

Status:	Developer
Primary Mineral:	Gold
Primary Country of Operation:	Canada
Other Countries of Operation:	Canada, United States

### **Value Drivers**

- Construction Underway Eagle Gold open-pit, valley leach, gold mine
- Large contained gold reserve offers leverage to rising gold price.
- Over 200,000 ounces of gold contemplated annual production.



All data is attributable unless otherwise stated in footnotes. Mineral resources are exclusive of reserves unless otherwise stated in footnotes.

#### Top Shareholders

- Sun Valley Gold LLC
- · Electrum Strategic Fund LLC
- Kinross Gold Corp.

## Management

Chairman: T.
CEO: Jo
CFO: Ma

T. Sean Harvey John McConnell Marty Rendall

## **Capital Structure**

Common Shares Outstanding:	516,582,416
Float (%):	60.00
Warrants Outstanding:	40,000,000
Options Outstanding:	29,885,417
Fully Diluted Shares:	586.467.833

## Stock as of Sep 11, 2017 9:29 AM MST | Exchange: Toronto Venture Exchange

Stock do of sep 11/ 2017 7.2.	/ full file   Exchange. I	oronto rentare Extinange	
Last Trade: Sep 11, 2017 9:07 AM MST	Local: CAD	Ch. Since Last	USD
Last Price	0.50	0.00, 0.00%	0.41
52-Wk High	0.74	0.74	0.61
52-Wk Low	0.42	0.42	0.34
Market Cap	258.29 M	258.29 M	212.81 M









Wellgreen Platinum controls one the largest, undeveloped PGM-Nickel sulphide deposits in the world, located in the Yukon. The extraordinary size of the asset, the diversity of base and precious metals and excellent infrastructure nearby makes this truly a world-class asset. The Company is currently advancing the project toward Feasibility and Permitting. Electrum Strategic Opportunities Fund owns 26% of the Company with Resource Capital Funds owning 11%, coupled with other strong institutional support. Our management team has an established track record for advancing and developing projects, and we believe that with our world class asset we are strategically positioned to add significant shareholder value.

#### IR Contact

Graeme Jennings
1.416.304.9315
gjennings@wellgreenplatinum.com
www.wellgreenplatinum.com

## Address

130 Adelaide St. W, Suite 3001 Toronto, ON M5H 3P5 Canada

#### **Cautionary Information**

View online

174

© Copyright 2017, Denver Gold Group & Wellgreen Platinum

Although every care has been taken to ensure that this data is accurate, Denver Gold Group cannot accept responsibility for sourcing variances, mistakes, errors or omissions or for any action taken in reliance thereon. Use of this data is governed by Denver Gold Group's Terms of Use.

Cautionary Statement Regarding Forward Looking Statements, Including Outlook

## Wellgreen Platinum

**Toronto Stock Exchange: WG** 

Last Updated: August 24, 2017 - View this profile in more detail online

Status:	Developer
Primary Mineral:	Nickel
Secondary Mineral:	Platinum Group
Primary Country of Operation:	Canada

#### Value Drivers

- M&I: 6.0 MMoz PGM + Gold; 2.1 BBlbs nickel, 1.1 BBlbs copper
- Avg. annual production of 150,000oz PGM+Au, 65 MMlbs. Ni, and 35 MMlbs Cu over a 20+ year LOM
- Excellent infrastructure as project is located just off the Alaska Highway which runs to year-round deep sea shipping ports

	<b>Annual Production</b> Nickel, oz per year	Annual Proven & Probable Reserves Nickel, Moz per year Mineral Authority: NI 43-101	
0	2016A	0 2016A	

All data is attributable unless otherwise stated in footnotes. Mineral resources are exclusive of reserves unless otherwise stated in footnotes.

#### Top Shareholders

- Electrum Strategic Opportunities Fund L.P. 26%
- Resource Capital Funds 11%
- · Private Investors 30%

## Management

Chairman:
President & CEO:
CFO:

Myron Manternach Diane R. Garrett Joseph Romagnolo

## **Capital Structure**

Common Shares Outstanding:	236,569,139
Float (%):	40.00
Warrants Outstanding:	100,457,796
Options Outstanding:	6,634,000
Fully Diluted Shares:	343,660,935

### Stock as of Sen 11 2017 9-79 AM MST | Exchange- Toronto Stock Exchange

Last Trade: Sep 11, 2017 9:29 A 2017 8:47 AM MST	Local: CAD	Ch. Since Last	USD
Last Price	0.31	0.01, 3.3333%	0.26
52-Wk High	0.54	0.53	0.44
52-Wk Low	0.22	0.21	0.18
Market Cap	73.34 M	73.34 M	60.42 M



West African Resources Limited is a Perth-based gold company, dedicated to creating shareholder value through the acquisition and development of gold projects in Burkina Faso, West Africa.

#### **IR Contact**

Nathan Ryan, +61 (0) 420 582 887 T: +61 8 9481 7344

nathan.ryan@nwrcommunications.co m.au

www.westafricanresources.com

#### **Address**

14 Southbourne St Scarborough, WA 6019 Australia

## **Cautionary Information**

© Copyright 2017, Denver Gold Group & West African Resources Ltd
Although every care has been taken to ensure that this data is accurate, Denver Gold Group cannot accept responsibility for sourcing variances, mistakes, errors or omissions or for any action taken in reliance thereon. Use of this data is governed by Denver Gold Group's Terms of Use.

Cautionary Statement Regarding
Forward Looking Statements, Including
Outlook
View online

## West African Resources Ltd Australian Stock Exchange: WAF

Last Updated: September 4, 2017 - View this profile in more detail online

Status:	Developer
Primary Mineral:	Gold
Primary Country of Operation:	Burkina Faso

## **Value Drivers**

- Interim open pit feasibility study completed Q1 2017, upgraded feasibility study H1 2018
- 90% owned Sanbrado Gold Project: Ultra high grade M1 discovery extreme grades, growing at depth Large gold system at M5 - 3km strike, more than 300m wide – open at depth
- Aggressive drilling 2017 and into 2018 further project growth

Annual Proven & Probable Reserves
Gold, Moz per year
Mineral Authority: JORC, GEOs: No

2013A2014A2015A2016A2017F2018F2019F2020F

**Annual Production** 

Gold, oz per year

GEOs: No

2013A2014A2015A2016A2017F2018F2019F2020F

All data is attributable unless otherwise stated in footnotes. Mineral resources are exclusive of reserves unless otherwise stated in footnotes.

### Top Shareholders

1832 Asset Mgt (Dynamic Funds)
Macquarie Bank (Metals and Mining)
Sprott Asset Mgt

### Management

Chairman:Mark ConnellyManaging Director:Richard HydeCFO:Simon Storm

#### **Capital Structure**

Common Shares Outstanding:	578,699,727
Float (%):	100.00
Fully Diluted Shares:	578,699,727

## Stock as of Sep 11, 2017 9:29 AM MST | Exchange: Australian Stock Exchange

Stock as of Sep 11, 2017 9:29 AM MST   Exchange: Australian Stock Exchange				
Last Trade: Aug 23, 2017 3:20 PM MST	Local: USD	Ch. Since Last	CAD	
Last Price	0.30	0.00, 0.00%	0.36	
52-Wk High	0.30	0.30	0.37	
52-Wk Low	0.15	0.15	0.18	
Market Cap	170.72 M	170.72 M	207.20 M	



## DENVER GOLD GROUP presents $\begin{array}{ccc} \frac{T\,h\,e\,\,2\,8\,t\,h}{\text{A}\,\text{N}\,\text{N}\,\text{U}\,\text{A}\,\text{L}} & \text{GOLD} & \text{FORUM} \end{array}$





Western Copper and Gold Corporation is developing Canada's premier copper-gold mine in the politically stable Yukon territory. Western holds significant gold, copper and molybdenum resources and reserves in its Casino Project. Casino contains 8.9 million ounces of gold, 4.5 billion pounds of copper, 483 million pounds of molybdenum and 65 million ounces of silver in proven & probable reserves.

## **IR Contact**

Chris Donaldson

+1 (604) 684-9497

cdonaldson@westerncopperandgold.c

www.westerncopperandgold.com

#### Address

15th Floor, 1040 West Georgia Street Vancouver, BC V63 4H1 Canada

## **Cautionary Information**

© Copyright 2017, Denver Gold Group & Western Copper and Gold Although every care has been taken to ensure that this data is accurate, Denver Gold Group cannot accept responsibility for sourcing variances, mistakes, errors or omissions or for any action taken in reliance thereon. Use of this data is governed by Denver Gold Group's Terms of Use.

## **Cautionary Statement Regarding** Forward Looking Statements, Including **Outlook**

View online

176

## **Western Copper and Gold**

**Toronto Stock Exchange: WRN** 

Last Updated: July 24, 2017 - View this profile in more detail online

Information is qualified - read footnotes

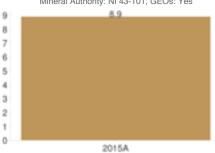
Status:	Developer
Primary Mineral:	Gold
Secondary Mineral:	Copper
Primary Country of Operation:	Canada

#### **Value Drivers**

- MI&I = 18 Moz of gold.
- MI&I = 10B lbs of copper.
- BFS shows: \$1.83 billion NPV and 20.1% IRR (after-tax).

#### **Annual Proven & Probable Reserves**





All data is attributable unless otherwise stated in footnotes. Mineral resources are exclusive of reserves unless otherwise stated in

## **Top Shareholders**

Dale Corman

· AGF Investments, Inc.

· Fuchs & Associes Finance

## Management

Chairman: Dale Corman CEO: Dr. Paul West-Sells CFO: Julien Francois

#### Capital Structure

Common Shares Outstanding:	94,448,936
Float (%):	100.00
Options Outstanding:	4,638,334
Fully Diluted Shares:	99,087,270

### Stock as of Sep 11, 2017 9:29 AM MST | Exchange: Toronto Stock Exchange

Last Trade: Sep 11, 2017 9:13 AM MST	Local: CAD	Ch. Since Last	USD
Last Price	1.65	0.05, 3.125%	1.36
52-Wk High	2.24	2.19	1.85
52-Wk Low	0.92	0.87	0.76
Market Cap	159.15 M	159.15 M	131.13 M

Please refer to Technical Report dated January 25, 2013 for stated Reserves, Resource and Economics.

## WHITE GOLD CORP

White Gold Corp. owns a portfolio of 19,438 quartz claims comprised of 30 properties across 13 projects, totaling 390,000 hectares. This makes the company the largest land holder in the White Gold District, with approximately 40% of the area. The properties range from grass roots to more advanced exploration projects, including a historic gold resource of approximately 1 million oz, with over \$70 million spent on exploration to date. The Company has a highly experienced technical team with a track record of multiple discoveries in the White Gold District

## **IR Contact**

Adam Parsons 647-931-7118

aparsons@poweronecapital.com whitegoldcorp.ca

#### Address

82 Richmond Street East Toronto, ON M5C 1P1 Canada

#### **Cautionary Information**

© Copyright 2017, Denver Gold Group & White Gold Corp. Although every care has been taken to ensure that this data is accurate, Denver Gold Group cannot

accept responsibility for sourcing variances. mistakes, errors or omissions or for any action taken in reliance thereon. Use of this data is governed by Denver Gold Group's Terms of Use

#### **Cautionary Statement Regarding** Forward Looking Statements, Including Outlook

View online

## White Gold Corp.

Toronto Venture Exchange: WGO

Last Updated: August 3, 2017 - View this profile in more detail online Status: Explorer

**Primary Mineral:** Gold **Primary Country of Operation:** Canada

#### **Value Drivers**

- · Largest consolidation of land in the White Gold district, with a historic gold resource of approximately 1 million oz
- · Experienced management team collectively involved in all major discoveries in the White Gold
- · Strategic partnership with Agnico Eagle Mines (19.9% owner of WGO), Kinross Gold Corp. (19.9% owner of WGO), and GroundTruth Exploration (technical exploration partner)

#### Top Shareholders Management

- · Management/Insiders · Agnico Eagle Mines Limited
- · Kinross Gold Corp.

Chairman:	David D'Onofrio
CEO:	David D'Onofrio
CFO:	David Schmidt

## **Capital Structure**

Common Shares Outstanding:	88,137,486
Float (%):	31.48
Warrants Outstanding:	15,910,552
Options Outstanding:	2,370,000
Fully Diluted Shares:	106,418,038

## Stock as of Sep 11, 2017 9:29 AM MST | Exchange: Toronto Venture Exchange

Last Trade: Sep 11, 2017 7:30 AM MST	Local: CAD	Ch. Since Last	USD
Last Price	1.55	0.04, 2.649%	1.28
52-Wk High	2.34	2.30	1.93
52-Wk Low	1.10	1.06	0.91
Market Cap	136.61 M	136.61 M	112.56 M













**RBC Capital Markets** 















## SAVE THE DATES

## **EUROPEAN GOLD FORUM 2018**

17-19 April, 2018 Park Hyatt Zürich Zürich, Switzerland

## **GOLD FORUM & XPL-DEV 2018**

23-26 September, 2018 The Broadmoor Resort Colorado Springs, Colorado

For more details visit: **DENVERGOLD.ORG** 

