

# Game 12

November 25, 2023 | 2 p.m. EST Newark, Del. Delaware Stadium (18,077)

Goleopards.com | @Goleopards @LafColFootball

|     | 2023 Schedule                                |            |
|-----|--|------------|
| SEP | ΓEMBER                                       |            |
| 2   | at Sacred Heart (NEC Front Row)              | 19-14 W    |
| 9   | at No. 21 Duke (ESPN+, ACCNX)                | 42-7 L     |
| 16  | COLUMBIA (ESPN+, LSN)                        | 24-3 W     |
| 23  | MONMOUTH (ESPN+, LSN)                        | 28-20 W    |
| 30  | BUCKNELL* (ESPN+, LSN)                       | 56-22 W    |
| ОСТ | OBER   |            |
| 7   | at Princeton (ESPN+)                         | 12-9 W     |
| 21  | at 11/15 Holy Cross* (ESPN+)                 | 38-35 W    |
| 28  | at Georgetown* (ESPN+)                       | 35-25 W    |
| NOV | EMBER  |            |
| 4   | COLGATE* (ESPN+, LSN)                        | 37-34 OT L |
| 11  | FORDHAM* (ESPN+, LSN)                        | 24-16 W    |
| 18  | at Lehigh* (ESPN+, LSN)                      | 49-21 W    |
|     | NCAA FCS Playoffs                            | ;          |
| 25  | at Delaware* (ESPN+)                         | 2 p.m.     |
|     | ALL TIMES EASTERN<br>HOME GAMES IN BOLD CAPS |            |

# Coverage

LSN = Lafayette Sports Network (Astound-HD, WBPH-HD)

\* = Patriot League Game

| TV/Streaming. | ESPN+                          |
|---------------|--------------------------------|
| Streaming     | https://tinyurl.com/yshrbkh9   |
| Talent        | Robert Lee, Jordan Reid        |
| Live Stats    | TBD                            |
| Web           | GoLeopards.com                 |
| Twitter       | . @GoLeopards, @LafColFootball |

### **Quick Facts**

| Location                   | Easton, Pa.          |
|----------------------------|----------------------|
| Founded                    | 1826                 |
| Enrollment                 | 2,729                |
| Nickname                   | Leopards             |
| ColorsMaroon (             |                      |
| AffiliationNCAA Division   | on I (FCS Football)  |
| Conference                 | Patriot League       |
| StadiumFisher Field        | d at Fisher Stadium  |
| Stadium Surface / Capacity | . FieldTurf / 13,132 |
| President                  | Nicole Hurd          |
| Director of Athletics      | .Sherryta Freeman    |
| First Year of Football     | 1882                 |
| All-Time Record            | 700-639-39           |
| Offensive Starters R/L     |                      |
| Defensive Starters R/L     | 7/4                  |
| Special Teams R/L          | 3/0                  |
| Letterwinners R/L          | 37/11                |
|                            |                      |

| No. 18/20 LAFAYETTE LEOPARDS  | SERIES INFORMATION  | No. 12/11 DELAWARE BLUE HENS  |
|---|---|---|
| 2023 Record       9-2, 5-1         Last game       11/18/23 in Bethlehem, Pa.         Beat Lehigh, 49-21         Head coach       John Troxell (Lafayette '94)         Lafayette record       13-9 (2nd season)         Career record       105-76 (18th Season)         Troxell vs. Delaware       0-0 | Series Record         Delaware leads, 21-7           Streak         Delaware +14           in Easton         Delaware leads 11-3           in Newark         Delaware leads 10-4           Neutral         none           Last Meeting         9/8/18 in Newark, Del.           Delaware won, 37-0           First Meeting         9/26/1914 in Easton, Pa.           Lafayette won, 41-0 | 2023 Record       8-3, 6-2         Last game       11/18/23 in Newark, Del.         lost to Villanova, 35-7         Head coach       Ryan Carty (Delaware '06)         Delaware Record       16-8 (2nd season)         Career record       Same         Carty vs. Lafayette       0-0 |

The Match-Up: No. 18/20 Lafayette (9-2, 5-1 PL) opens up NCAA FCS Playoff action on Saturday at No. 12/11 Delaware (8-3, 6-2 CAA) at 2 p.m. on ESPN+. The Leopards and Blue Hens have squared off 28 times previously, last playing in 2018. The winner of Saturday's game will travel to face Montana on Dec. 1

Back In the Mix: The Leopards are making their fifth FCS Playoff appearance and their first since 2013. Lafayette is searching for its first NCAA Playoff victory in the Patriot League era. Lafayette played at Delaware in 2004 (28-14), at Appalachian State in 2005 (34-23), at Massachusetts in 2006 (35-14) and at New Hampshire in 2013 (45-7).

Still Celebrating: Lafayette needed a win in the regular-season finale vs. archrival Lehigh on Nov. 18, and it was up to the task. The Leopards trailed by seven at halftime, but then outscored Lehigh 35-0 in the second half to claim a 49-21 win while securing the Patriot League title and the conference's automatic berth into the NCAA FCS Playoffs. It is the eighth Patriot League championship for Lafayette.

A Championship Season: 2023 has been a breakthrough/standout season for the Leopards in year two of the **John Troxell '94** era. Lafayette...

- eclipsed its win total (4) from 2022 and equalled or surpassed the win total from the previous 40 seasons (last winning nine games in 1981).
- finished its league season with a 5-1 mark for the first time since 2006.
- recorded a win over No. 11/15 Holy Cross (the Leopards' first top-25 win since 2013) and snapped Holy Cross' 18-game conference win streak.
- captured its first Patriot League championship in a decade.
- secured the program's first winning season since 2013.
- appeared in the Top 25 for the first time since 2009.
- finished off the month of October undefeated for the first time since 2009.
- beat Princeton for the first time in 13 meetings (first time on the road since '82).

700 Club: The Lafayette football program reached the 700-win plateau with the dominating victory over Lehigh in the regular-season finale. The Leopards, whose inaugural season was 1882, ranked 52nd among all levels of college football at the beginning of the 2023 campaign when only 49 programs (at all levels) in the nation had won 700 or more games.

Turnover Tales: The Leopards went four straight games (Monmouth, Bucknell, Princeton and Holy Cross) without a turnover before handing the ball over twice at Georgetown and three times against Colgate. Lafayette did not have a turnover vs. Fordham (0) or Lehigh (+3). For the season, Lafayette is +5 in the turnover category.

### **Coaching Staff**

| Head Coach/OCJohn Troxell '94              |
|--|
| Record at Lafayette (seasons) 13-9 (2nd)   |
| Patriot League Record8-4 (2nd)             |
| Career Record105-76 (18th Season)          |
| Asst. Head Coach/OLKevin Baumann           |
| Offensive Coordinator/QBT.J. DiMuzio       |
| Running BacksAnthony Johnson               |
| Wide Receivers Ryan Roeder                 |
| Tight EndsTyler Noll                       |
| Def. Coordinator/LB Mike Saint Germain '07 |
| Defensive LineDonte Wilkins                |
| Corner BacksJeff Sejour '06                |
| Outside Linebackers Andrew Seumalo         |
| SafetiesMeade Clendanie                    |
| Defensive Q.CJack Farr                     |
| Dir. of Football Operations Maddie Rodgers |
|  |

### **Athletic Communications**

Dir. of Athletic Communications - Football SID

- Phil LaBella (labellap@lafayette.edu)
- Phone: 610-330-5123 (w), 610-217-3291 (c)

Video Production Manager

- · John Sabino (sabinoj@lafayette.edu)
- Phone: 610-330-5897 (w), 484-274-4611 (c)

Assoc. Director of Communications

- Courtney DuPont (dupontc@lafayette.edu)
- Phone: 610-330-5518 (w), 908-235-8218 (c)

Assistant Director of Athletic Communications

- Grace Royer (royergr@lafayette.edu)
- Phone: 610-330-5518 (w), 610-442-7394 (c)

Athletic Communications Assistant

- Zack Fereno (ferenoz@lafayette.edu)
- Phone: 610-330-5052 (w), 610-731-7748 (c)

**Publicity Assistants** 

- Noah Sparandeo (sparandn@lafayette.edu)
- Kayley Cobb (cobbk@lafayette.edu)

Secretary

Gina Stocker (stockerg@lafayette.edu)

• 610-330-5122 (p)

Fisher Stadium Press Box: (610) 330-5454

# **Interviews**

Media Availability: Head coach John Troxell and members of the team will be available each Tuesday at noon for weekly media luncheons in Pfenning Alumni Center.

Media members wishing to attend practice should contact Phil LaBella for availability and to pre-arrange interviews.

Cyber Lunch: Clips of the weekly media luncheon will be available on GoLeopards. com and also on social media shortly after its conclusion. Audio files are also available upon request.

Post-game Interviews: Post-game interviews will typically be held on Fisher Field. In event of inclement weather, interviews will be moved into Bourger Varsity Field House.

Running the Ball: Lafayette is averaging 195.7 rushing yards per game, a mark that ranks the Leopards 19th in the nation among 128 schools. Behind a strong offensive line, soph. Jamar Curtis accounts for most of the yards, racking up a Patriot League best 133.3 yards per outing (second in the nation) and 1,333 total rushing yards (fourth in the nation). Curtis also ranks third in the conference and 18th in the nation in yards per carry (6.5 ypc).

**Trox Selected as Finalist for Robinson Award: John Troxell '94** is one of 20 national finalists for the Eddie Robinson Award, given annually to the national coach of the year in Division I FCS college football. In just his second year, Troxell guided Lafayette to a Patriot League title, pushed the Leopards to a national ranking and a 9-2 overall record, secured the 700th win in program history while earning **Patriot League Coach** of the Year honors.

Joseph Tabbed as Rice Award Finalist: Freshman DT Jaylon Joseph has been named a finalist for the Jerry Rice Award. The award, named after the Hall of Fame wide receiver, has been presented to the top FCS freshman since 2011. Joseph has started 10 games as a rookie, piling up 26 tackles (13 solo) with 5.5 tackles for a loss of 31 yards, including four sacks. The Houston native has eight quarterback hurries and a blocked kick.

**Shaeffer Tagged as Buck Buchanan Award Finalist:** Senior **Billy Shaeffer** has earned a spot as a finalist for the Buck Buchanan Award, given annually to the national defensive player of the year in Division I FCS college football and presented by FedEx Ground. The outside linebacker has a team-leading 10 sacks (**fourth in the nation**), the most for a Leopard since 2000 and the second-most ever in a season at Lafayette. Shaeffer also has 20 tackles for loss (**third in the nation**). Shaeffer, who has twice been named the Patriot League Defensive Player of the Week in 2023 (10/2, 10/9), leads the team with 75 tackles.

He has turned up the pressure in the last seven games with 10 sacks and 18.5 tackles for loss in a 6-1 stretch for the Leopards. Versus Colgate, he had three TFL with two sacks and a forced fumble. At Georgetown, Shaeffer had 12 tackles, a sack, two tackles for loss, a forced fumble and two pass breakups. That followed a Holy Cross game when he had seven tackles with 2.5 TFL and 1.5 sacks in the win. At Princeton, he had 10 tackles with three TFL, including two sacks, in a 12-9 victory. In the Patriot League opener vs. Bucknell, Shaeffer rang up 3.5 sacks, 5.5 tackles for loss and forced a fumble to go along with nine tackles.

**Curtis a Finalist For Walter Payton Award:** Soph. RB. **Jamar Curtis**' season has not gone unnoticed by the national media. He is a finalist for the Walter Payton award handed out annually to the national offensive player of the year in Division I FCS college football and presented by FedEx Ground. Curtis has 206 carries for 1,333 yards (6.5 ypc) with 13 TDs while adding 16 receptions for 140 yards and a TD in 10 games.

**A Grand Run:** Soph. TB **Jamar Curtis** ran for 204 yards against Fordham, surpassing 1,000 yards in a season for the first time in his career. Curtis is the first player to hit 1,000 rushing yards in a season since Ross Scheuerman (2014). He currently has 1,333 yards (206 carries), the fourth most in a season at Lafayette. His 12 rushing touchdowns in a season have tied him for 10th place.

**A Stack of Sacks:** The Leopards are **fifth the nation** in sacks per game (3.2) and rank 13th in tackles for loss (7.3). Lafayette piled up seven sacks each against Princeton, Bucknell and Monmouth. For the season, 12 different players have been able to get home, with **Billy Shaeffer** (10) and **Tim O'Hearn** (4.5) leading the way.

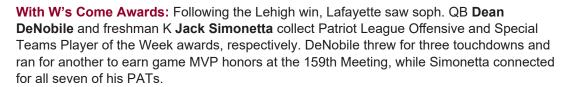
In the Top 25: Lafayette's 38-35 Patriot League road win over No. 11/15 Holy Cross pushed the Leopards into the Top-25 polls on Oct. 23, ranked 19th in the AFCA FCS Coaches Poll and 21st in the Stats Perform Poll, which selected Lafayette its FedEx Ground FCS National Team of the Week.

The No. 16 ranking on Oct. 30 was the highest any Lafayette team has reached in the Patriot League era (since 1986), surpassing the 2004 squad which finished at No. 19 in both polls. Prior to this season, the last time Lafayette was ranked in either poll was Dec. 21, 2009, (No. 24 in the Stats Perform Poll and No. 25 in the FCS Coaches Poll).

| Date  | AFCA Coaches | Stats Perform |
|-------|--------------|---------------|
| 10/23 | 19           | 21            |
| 10/30 | 16 (+3)      | 20 (+1)       |
| 11/6  | 23 (-7)      | 25 (-5)       |
| 11/13 | 22 (+1)      | 24 (+1)       |
| 11/20 | 18 (+4)      | 20 (+4)       |


# With a Win on Saturday, Lafayette Would:

- record 10 wins in a season for the time since 1899
- register program win No. 701
- secure the program's first-ever NCAA FCS Playoff win
- snap a 14-game Delaware series winning streak



Delaware Connections: Lafayette offensive coordinator T.J. DiMuzio is a 2006 Delaware grad who coached the running backs (2007) and wide receivers (2008) at his alma mater and was a teammate of Delaware coach Ryan Carty. DiMuzio played quarterback for the Blue Hens and was a member of the 2003 national championship team. Head coach John Troxell was on the Lafayette staff as an assistant the last time the two teams met in the playoffs (2004). Current defensive coordinator Mike Saint Germain and cornerbacks coach Jeff Sejour were both members of that Patriot League title team.

On the other sideline, Delaware defensive coordinator Manny Rojas spent the 2019 season as Lafayette's defensive coordinator, as did current Delaware special teams coordinator Art Link from 2014-16.



Opponent: No. 12/11 Delaware enters the first round of the NCAA FCS Playoffs at 8-3 (6-2 in CAA play). The Blue Hens have won three of their last five games, claiming victories vs. Hampton (47-3), Towson (51-13) and Campbell (45-7) while losing to Elon (33-27) and Villanova (35-7).

Averaging 261 passing yards, the Blue Hens are led by junior QB Ryan O'Connor who has completed 57 percent of his passes for 1,907 yards with 17 touchdowns and seven interceptions. Grad students Jourdan Townsend, Joshua Youngblood and Braden Brose have 39, 28 and 23 receptions, respectively, combining for 1,200 receiving yards. On the ground, senior RB Marcus Yarns averages 77 yards per game, contributed 846 rushing yards with 14 TDs in 2023. He also has 24 receptions with three touchdowns.

Defensively, LB Jackson Taylor leads the team with 97 tackles, including 11.5 TFL and 3.5 sacks. LB Dillon Trainer (57) and DBs Ty Davis (43) and Nic Ware (43) are also among the tackling leaders. DE Chase McGowan has rung up 14 tackles for loss and five sacks

Delaware is coached Ryan Carty (Delaware '06) who spent four seasons as the offensive coordinator at Sam Houston State prior to taking over at Delaware.

# Career Passing Yards

| 1.  | 9819   | Marko Glavic (2000-03)   |
|-----|--------|--------------------------|
| 2.  | 8399   | Frank Baur (1985-89)     |
| 3.  | 7007   | Drew Reed (2013-16)      |
| 4.  | 6721   | Tom Kirchhoff (1989-92)  |
| 5.  | 6378   | Frank Novak (1981-83)    |
| 6.  | 5397   | Rob Curley (2007-09)     |
| 7.  | 5114   | Brad Maurer (2004-06)    |
| 8.  | 4970   | Shawn McHale (1994-96)   |
| 9.  | 3773   | Sean O'Malley (2017-21S) |
| 10  | . 3705 | Andrew Shoop (2010-12)   |
| 11. | . 2921 | Ed Baker (1967-69)       |

|     | Career Comple       | etion Percentage           |
|-----|---------------------|----------------------------|
| 1.  | 66.5% (274-of-412)  | Ryan O'Neil (2009-11)      |
| 2.  | 65.2% (631-of-968)  | Drew Reed (2013-16)        |
| 3.  | 63.8% (429-of-672)  | Rob Curley (2007-09)       |
| 4.  | 62.0% (251-of-405)  | Blake Searfoss (2013-16)   |
| 5.  | 60.7% (434-of-715)  | Brad Maurer (2004-06)      |
| 6.  | 60.3% (90-of-178)   | Gary Uzelac (1977-79       |
| 7.  | 60.0% (216-of-260)  | Keegan Shoemaker (2019)    |
| 8.  | 58.6% (293-of-500)  | Andrew Shoop (2010-12)     |
| 9.  | 58.1% (510-of-878)  | Tom Kirchhoff (1989-92)    |
| 10. | 57.8% (432-of-748)  | Sean O'Malley (2017-21S)   |
|     | 57.7% (636-of-1103) | Frank Baur (1985, 1987-89) |

### Single Season Completion Percentage

| 1.  | 72.5% (132-of-182) | Drew Reed (2013)      |
|-----|--------------------|-----------------------|
| 2.  | 68.8% (231-of-336) | Rob Curley (2009)     |
| 3.  | 67.0% (124-of-185) | Brad Maurer (2004)    |
|     | 67.0% (61-of-91)   | Ryan O'Neil (2011)    |
| 5.  | 66.8% (209-of-313) | Ryan O'Neil (2010)    |
| 6.  | 65.6% (199-of-308) | Drew Reed (2015)      |
| 7.  | 64.2% (88-0f-137)  | Blake Searfoss (2016) |
| 8.  | 64.1% (164-of-256) | Frank Baur (1988)     |
| 9.  | 64.0% (187-of-292) | Drew Reed (2016)      |
|     | 64.0% (71-of-111)  | Zach Zweizig (2012)   |
| 11. | 62.8% (81-of-129)  | Gary Uzelac (1978)    |
| 12. | 61.2% (142-of-232) | Andrew Shoop (2012)   |

### 15. 60.7% (241-of-397) Sean O'Malley (2017) Single Season Touchdown Passes

Rob Curley (2009)

Tom Kirchhoff (1992)

28

1. 26

13. 60.8% (180-of-296) Tom Kirchhoff (1992)

60.8% (113-of-186) Drew Reed (2014)

| J.  | 23 | Frank Baur (1988)   |
|-----|----|---|
| 4.  | 21 | Marko Glavic (2003)   |
| 5.  | 20 | Marko Glavic (2003) M. Glavic (2002), Frank Novak (1982) Frank Novak (1983) Drow Board (2013) |
| 7.  | 19 | Frank Novak (1983)  |
| l o | 17 | Drow Pood (2012)  |

Drew Reed (2013)

9. 15 Frank Baur (1989), Ryan O'Neil (2010) Shawn McHale (1996), Tom Kirchhoff (1991), 11. 14 Andrew Shoop (2012), K. Shoemaker (2019)

## Career Pass Completions

| 1. | 820 | Marko Glavic (2000-03)     |
|----|-----|----------------------------|
| 2. | 636 | Frank Baur (1985, 1987-89) |
| 3. | 631 | Drew Reed (2013-16)        |
| 4. | 510 | Tom Kirchhoff (1989-92)    |
| 5. | 478 | Frank Novak (1981-83)      |
| 6. | 434 | Brad Maurer (2004-06)      |
| 7. | 432 | Sean O'Malley (2017-21S)   |
| 8. | 429 | Rob Curley (2007-09)       |
| 9. | 386 | Shawn McHale (1994-96)     |
| 10 | 293 | Andrew Shoop (2010-12)     |

### Single Season Passing Yards

| 1. | 3044    | Rob Curley (2008)       |
|----|---------|-------------------------|
| 2. | 2725    | Marko Glavic (2003)     |
| 3. | 2670    | Marko Glavic (2002)     |
| 4. | 2621    | Frank Baur (1988)       |
| 5. | 2540    | Keegan Shoemaker (2019) |
| 6. | 2526    | Frank Baur (1987)       |
| 7. | 2460    | Marko Glavic (2001)     |
| 8. | 2356    | Frank Novak (1983)      |
| 9. | 2350    | Tom Kirchhoff (1992)    |
| 10 | ). 2257 | Frank Novak (1982)      |

### LEOPARDS PLACE 12 ON ALL-PATRIOT LEAGUE TEAMS

EASTON, Pa. -- A championship season has produced a host of Patriot League postseason awards for the No. 18/20 Lafayette Leopards, including Coach of the Year and Rookie of the Year honors announced on Tuesday. The Leopards had a Patriot-League best 12 selections listed on the All-Patriot League Teams, eight on the first team and four on the second team.

The guiding force behind the Leopards' Patriot League championship season was head coach John Troxell '94. who was named the Dick Biddle Coach of the Year on Monday, just a day after being selected as a finalist for the Eddie Robinson Coach of the Year award given annually to the national coach of the year in Division I FCS college football.

Selected fourth in the Patriot League preseason poll, the Leopards were perhaps well ahead of schedule for Troxell and his staff who were in just their second season. Troxell spurred the Leopards to a 9-2 overall record, the program's best mark since 1981 and its first winning season since 2013. Lafayette finished the Patriot League campaign with a 5-1 mark for the first time since 2006, winning the program's eighth Patriot League championship and securing its fifth berth into the NCAA FCS Playoffs.

Lafayette is coming off a 49-21 win over Lehigh in #Rivalry159, beating its archrival for the second straight season and fourth time in the last five tries. That victory marked win No. 700 in the program's history.

Joining Troxell as a major award winner is freshman defensive lineman Jaylon Joseph who was selected as the Patriot League Rookie of the Year. On Monday, Joseph was tagged as a finalist for the Jerry Rice Award given to the top FCS freshman. The All-Patriot League Second-Team selection has started 10 games, piling up 26 tackles (13 solo) with 5.5 tackles for a loss of 31 yards, including four sacks. The Houston native, who has eight quarterback hurries, is the 12th Lafayette player to garner conference Rookie of the Year honors since the league's inception in 1986.

The Leopards had eight players tabbed for the All-Patriot League First Team, four on each side of the ball. Topping the list is sophomore running back Jamar Curtis, who also was named as a finalist for the Walter Payton Award, given annually to the national offensive player of the year. Curtis leads the Patriot League and ranks second in the nation with 133.3 yards per game. He is also fourth in the NCAA with 1,333 total rushing yards and 18th with 6.5 yards per carry. The first Leopard since 2013 to rush for 1,000 yards in a season, Curtis has 13 scores on the

ground and is coming off a three-touchdown performance vs. Lehigh in the regular-season

Seniors Mike Barr, John Olmstead and Mason Gilbert, all of whom play key roles in the run game, garnered All-Patriot League First-Team status. Olmstead and Barr started every game this season, at center and right guard, respectively. Barr has started 25 games over the last three seasons while Olmstead played in 21 games over parts of four campaigns. For Gilbert, it is his third naming to the First Team, having started 30 games during his career. In 2023, he has 19 catches for 217 yards and two touchdowns (all career bests).

The Leopard offense also featured three second-team honorees. Junior Ryder Langsdale joined his offensive line mates in garnering conference laurels. The tone setter for the front five, Langsdale has started in 22 games at left tackle the last two seasons.

At the skill positions, sophomores Dean DeNobile and Elijah Steward were secondteam honorees. DeNobile was a three-time Patriot League Offensive Player of the Week after starting 10 games. He has completed 160-of-240 (67 percent) for 18 touchdowns and five interceptions, leading the conference while ranking 14th in the nation in completion percentage. In his last outing, he threw three touchdowns and ran for another to grab game MVP honors in Rivalry 159.

Steward is one of DeNobile's favorite targets, leading the team in receptions (48) and receiving yards (646 yards) to go along with four touchdowns. He accounts for nine plays of 20 yards or more, second behind only Curtis.

Defensively, the Leopards had at least one selection at every level of the unit, led by senior linebackers Marco Olivas and Billy Shaeffer. For Olivas, it is his third appearance on the All-Patriot League First-Team, adding to second-team honoring in the spring of 2021. The vocal team captain is third on the team with 65 tackles, including 7.5 TFL and 2.5 sacks.

His long-time running mate Shaeffer, played his way onto the first team via a sackladen senior season. Shaeffer was honored as a finalist for the Buck Buchanan Award. given annually to the national defensive player of the year. The outside linebacker is fourth in the nation with 10 sacks and third in the nation with 20 tackles for loss. The team leader with 75 tackles, Shaeffer was a second-team selection in his sophomore

Providing the pressure up front is senior Blamassi Meite who has 27 tackles spurred by 5.5 tackles for loss with four sacks. Meite

has played in 40 games, starting all 11 in 2023. It is the first All-Patriot League selection for the Georgia native. The same is true for Peach state native Saiku White. who was one of the Leopards' most consistent performers on the defensive side of the ball. White was second on the team in tackles (71) and led the Maroon and White with three interceptions, including tide-changing picks in road conference wins over Georgetown and

Joined by second-team honoree Joseph, the Leopards lead the Patriot League in sacks (35 for fifth in the nation), scoring defense (22.2 ppg), rushing defense (115.8 ypg) and red-zone defense (72% for 12th in the nation).

### **All-Patriot League Teams**



Coach of the Year | John Troxell '94



Rookie of the Year | Jaylon Joseph

### First-Team Offense

Jamar Curtis, Soph., RB Mike Barr, Sr., OL Mason Gilbert, Sr., TE John Olmstead, Sr., OL

### **First-Team Defense**

Blamassi Meite, Sr., DL Marco Olivas, Sr., LB Billy Shaeffer, Sr., LB Saiku White, Jr., S

### Second-Team Offense

Dean DeNobile, Soph., QB Ryder Langsdale, Jr., OL Elijah Steward, So., WR

### Second-Team Defense Jaylon Joseph, Fr., DL

Academic All-Patriot League Marco Olivas, Sr., LB



# John Troxell '94 | Fred M. Kirby '42 Head Football Coach | 2nd Season at Lafayette, 18th Overall



John Troxell '94 enters his second season as the Fred M. Kirby II '42 Head Football Coach at Lafayette College. Troxell was re-introduced to the College Hill community at a press conference on Dec. 14, 2021. Troxell is the 29th coach in the program's history, third who is an alum, taking over prior to the 2022 season.

Troxell began re-shaping the program in 2022, guiding the Leopards to a third-place finish in the conference standings, despite an offense that was significantly affected by injuries. Lafayette opened the season with a shutout

of Sacred Heart in Troxell's debut and added conference road victories over Bucknell and Colgate before wrapping the season with a home victory over archrival Lehigh. The Leopards also took NCAA quarterfinalist Holy Cross to the wire in a 24-21 final. In 2022, Troxell saw Malik Hamm earn Patriot League Defensive Player of the Year honors, as the conference's first five-time All-Patriot League selection, before signing with the Baltimore Ravens.

Troxell came to College Hill after a 16-year head coaching stint at Franklin and Marshall College where he molded the program into a consistent winner. Prior to his arrival at the Lancaster, Pennsylvania school in 2006, F&M had managed one winning season in the previous 13 campaigns. Four years later, after a full recruiting cycle, the Diplomats finished with a 9-2 record and have continued to climb, subsequently reaching the postseason on nine occasions.

Troxell was twice named the Centennial Conference Coach of the Year winning most recently in 2017 and 2009 when he was also a finalist for the Liberty Mutual Coach of the Year national award. The program's high-water mark came in 2017 when the team was 10-1 and captured its conference championship. That season kicked off a span from 2017-21 when Troxell and Franklin and Marshall posted a cumulative mark of 31-13. In his 16 seasons, Troxell posted a 92-67 overall record, ranking second in career coaching wins at the school where he coached 111 all-conference selections.

Alumni engagement was integral to Troxell's success at Franklin and Marshall and is key within his plan for his return to College Hill. He developed a mentoring and internship program utilizing the alumni network and played an integral role in mobilizing the group behind the construction of a \$19.6 million football stadium project.

Troxell has been a key ingredient in program rebuilds at each of his stops, and his time on College Hill as an assistant coach on Frank Tavani's staff was no exception. He served various roles as the running backs coach, recruiting coordinator and special teams coach from 2001-05. His selection as the recruiting coordinator in 2003 helped kick off a stretch of three straight titles for the Leopards in 2004, 2005 and 2006 that coincided with the program's first three NCAA FCS Playoff appearances.

As an assistant at Lafayette, he mentored 2004 Patriot League Offensive Player of the Year Joe McCourt '05 to a record-setting career. McCourt, the 2001 Patriot League Rookie of the Year, concluded his career as Lafayette's and the Patriot League's all-time leader with 50 rushing touchdowns and was second on the school's all-time rushing list with 4,474 yards while earning All-America honors in 2002 and 2004. He also mentored Brandon Stanford '06 who set

the current Lafayette single-season record for punt return yardage and ranks 11th in career receiving.

Prior to Lafayette, Troxell was part of a dramatic reversal at Muhlenberg College from 1997-2000 under head coach Mike Donnelly. He served multiple roles, working as the special teams coordinator (1997-99), quarterbacks coach and wide receivers coach (1997-2000) and offensive coordinator (2000). Muhlenberg progressed from a 1-9 season in 1997 to the Eastern College Athletic Conference title with a record of 9-2 in 2000. In 2000, under Troxell's tutelage, the offense ranked 22nd in the nation and led the Centennial Conference in total offense (427.8 ypg) while averaging 31.0 points per game.

Troxell joined the Muhlenberg staff after serving as an assistant coach for three seasons (1994-96) at Columbia University under head coach Ray Tellier, beginning his career path of coaching at elite academic institutions. In 1996, Troxell oversaw a secondary that recorded the third-best passing defense in the country. The turnaround tendency first showed itself at Columbia in 1994 when the Ivy League school recorded its first winning season in 23 seasons. An 8-2 mark and the program's best finish in 15 years followed in 1996.

His first extended stint on College Hill came as a student-athlete from 1990-94, when he earned his bachelor's degree in government and law. Troxell was the starting free safety on the Leopards' 1992 Patriot League Championship team and received the Unsung Hero Award as a senior. He completed his master's degree in sociology and education in 1997 while on staff at Columbia.

The 52-year-old Troxell is native of Phillipsburg, New Jersey. He and his wife, Pamela, have two daughters, Summer and Capri.

### Notable

- Phillipsburg, N.J. native who played in annual Easton-Phillipsburg Thanksgiving Day game at Fisher Stadium
- Starting free safety on Lafayette's 1992 Patriot League title team
- Third Lafayette alum to return as head coach

## **Key Coaching Moments**

| 2001-05  | Spent five seasons as an assistant coach at Lafayette |
|----------|---|
| 2006-21  | Head coach at Franklin & Marshall                     |
| 12/14/21 | Named Lafayette head coach                            |
| 09/03/22 | First victory, 6-0 vs. Sacred Heart                   |
| 11/19/23 | First rivalry win, 14-11 vs. Lehigh                   |
| 09/30/23 | Career win No. 100, 56-22 vs. Bucknell                |
| 10/21/23 | Leopards beat No. 11/15 Holy Cross                    |
| 11/18/23 | Lafayette beats Lehigh 49-21 to clinch a P.L. title   |
|          |   |

# **Program Accomplishments at Lafayette**

2022

- 6 All-Patriot League selections
- 1 Patriot League Defensive Player of the Year
- 1 Second Team All-American (STATS Perform and AP)
- 1 Academic All-P.L. selection; 46 Honor Roll selections
- 4 CSC Academic All-District selections
- 8 P.L. Player of the Week selections
- Finished 4-7, 3-3

2023

- Finalist for the Eddie Robinson Coach of the Year
- Patriot League Coach of the Year
- Patriot League Rookie of the Year
- Surpassed win total from previous 40 seasons
- 13 Patriot League Player of the Week selections
- Broke into the top 25 on Oct. 23 and ascended to No. 16 on Oct. 30, the program's highest ever ranking in
- the Patriot League era
   Won the first Patriot League championship in a decade

Lafayette

13-9 overall, 8-4 in Patriot League, in two seasons

Career 105-76, in 18 seasons

**Streaking:** The Leopards had their six-game win streak snapped in overtime vs. Colgate on Nov. 4. Lafayette had also put together eight consecutive wins over FCS opponents (dating back to the win over Lehigh in the 2022 season finale). The six-game overall winning streak was the longest since the 2009 season.

Maroon and "White": Junior Saiku White has been a defensive standout from his safety position. White, who is second on the team in tackles (71), turned the momentum of the Lehigh game, picking off a pass that led to the game-tying score. He had a two-interception performance at Georgetown (10/28), one of which he returned 42 yards for a touchdown en route to collecting Patriot League Defensive Player of the Week honors. The team captain opened the season with a game- and careerhigh 12 stops at Sacred Heart. The Atlanta, Ga. native followed with a game-high 11 tackles at No. 21 Duke. Against Monmouth, White made a game-high nine stops.

Nice to Have You Back: Soph. RB Jamar Curtis missed the second half of the Georgetown win and all of the overtime loss vs. Colgate. He came back with something to prove against Fordham, carrying a career-high 31 times for 204 yards and a touchdown in the victory. It was the second 200-yard game of his career and 12th in Lafayette history, garnering him Patriot League Offensive Player of the Week for the first time in his career.

**Bruce Producing as a Rookie:** Freshman RB **Troy Bruce** parlayed his 98-yard rushing game (including a 71-yard touchdown) at Georgetown into Patriot League Rookie of the Week laurels. He followed with 26 carries for 138 yards (both career highs) and a touchdown vs. Colgate. Bruce was also the Special Teams Player of the Week on Oct. 2.

**The Road to November:** The Leopards did not play a home game in October, with three road games and a bye week on the ledger. Lafayette finished the month with an undefeated mark for the first time since 2009.

DeNobile Under Center: Soph. Dean DeNobile has started the last 10 games. The Upper Saddle River, N.J. native has completed 67 percent of his throws for 1,833 yards with 18 touchdowns and five interceptions. He leads the conference and is 14th in the nation in completion percentage. DeNobile threw for a career-high 262 yards in an Oct. 21 win over nationally-ranked Holy Cross. DeNobile tossed three TDs and ran for another to garner game MVP honors vs. Lehigh (11/18) and secure his third Patriot League Offensive Player of the Week honor.

He ran for two TDs and threw for two others in a win over Monmouth. DeNobile completed 10-of-14 for 110 yards while carrying the ball 12 times for 50 yards. Against Bucknell, he threw four TDs (the first Leopard to do so since 2015) in the second quarter to four different receivers in a 56-point effort.

|                 | PASSING             |        | RUSHING |    |
|-----------------|---------------------|--------|---------|----|
| OPPONENT        | ATT-COMP-YDS        | TD/INT | ATT-YDS | TD |
| at Sacred Heart | 2-3-29              | 0/0    | 2-28    | 0  |
| at Duke         | 9-17-87             | 1/2    | 6-28    | 0  |
| Columbia        | 15-22-149           | 0/0    | 12-20   | 1  |
| Monmouth        | 10-14-110           | 2/0    | 12*-50* | 2* |
| Bucknell        | 16-23-229           | 4*/0   | 7-10    | 0  |
| at Princeton    | 20-28-177           | 1/0    | 9-7     | 0  |
| at Holy Cross   | 12-17 <b>-262</b> * | 2/0    | 5-(2)   | 1  |
| at Georgetown   | 12-24-171           | 1/2    | 6-(-1)  | 0  |
| Colgate         | <b>29*-34*-</b> 237 | 3/1    | 10-9    | 0  |
| Fordham         | 16-21-137           | 1/0    | 5-11    | 1  |
| Lehigh          | 19-27-245           | 3/0    | 6-13    | 1  |
| TOTAL           | 160-240-1833        | 15/5   | 80-173  | 6  |
|                 | *caree              | r high |         |    |

Curtis Runs For 100+: Soph. Jamar Curtis ran for his seventh 100-yard rushing game of the season (eighth of his career) vs. Lehigh. It was the first time since 2018 that a Lafayette player scored three touchdowns. The Waldorf, Md. native has 1,333 rushing yards this season after 465 yards last season.

| DATE     | OPPONENT             | ATT-YARDS | TD | W/L |
|----------|----------------------|-----------|----|-----|
| 11/19/22 | Lehigh               | 10-108    | 1  | W   |
| 09/02/23 | at Sacred Heart      | 19-181    | 1  | W   |
| 09/16/23 | Columbia             | 20-145    | 2* | W   |
| 09/23/23 | Monmouth             | 28-143    | 0  | W   |
| 09/30/23 | Bucknell             | 10-106    | 1  | W   |
| 10/21/23 | at Holy Cross        | 30-229*   | 2* | W   |
| 11/11/23 | Fordham              | 31*-204   | 1  | W   |
| 11/18/23 | at Lehigh            | 27-166    | 3* | W   |
|          | *denotes career-high |           |    |     |

Weekly Winners X 13: Lafayette has had 13 Patriot League weekly award winners this season. Dean DeNobile's Lehigh game MVP performance earned him Offensive Player of the Week honors for the third time this season while Jack Simonetta collected his second Special Teams nod.

Soph. Jamar Curtis' 204-yard game vs. Fordham led to his first selection as the Offensive Player of the Week. Saiku White and Troy Bruce were the Defensive and Rookie of the Week, respectively, following the Georgetown win. Billy Shaeffer took home Defensive Player of the Week honors on Oct. 9. Lafayette had three honorees on Oct. 2 when Shaeffer (Defensive) DeNobile (Offensive) and Bruce (Special Teams) were recognized. It was the second straight award for DeNobile who also won on Sept. 25. The first three winners came

from the freshman class. Following the Columbia game, freshman DL **Jaylon Joseph** made his second start of the season and recorded three tackles with a half sack to garner rookie honors. Joseph helped the Leopards limit Columbia to 137 yards of total offense. Simonetta secured special teams laurels on Sept. 18, connecting on his first career field goal, a 34-yarder in the fourth quarter. **Michael Vaughn** (9/4) was the rookie of the week after a two-sack performance in the opener vs. Sacred Heart.

Hamm in NFL With Baltimore Ravens: Malik Hamm '23, a five-time All-Patriot League selection and two-time Patriot League Defensive Player of the Year is on the Baltimore Ravens' 53-man roster after signing

an undrafted free agent contract in April.

Hamm, a Baltimore native, left Lafayette as the school's career sacks leader (32), and fittingly the final play of the final game of his collegiate career was a game-ending sack of Lehigh's quarterback in a 14-11 win in Rivalry 158 on Nov. 19, 2022. He also ranks fourth in the Patriot League annals for career sacks. Hamm is currently on injured reserve.

In the Classroom: Lafayette athletic programs continue to excel on a national level. The Dec. 2022 release of the NCAA Division I annual Graduation Success Rate (GSR) report shined a light on those academic achievements.

Lafayette claimed a 98 percent GSR overall for its 19 sports measured while 18 Leopard teams achieved a graduation success rate of 100 percent.

In addition to those programs with perfect GSR scores, the Leopard football program had the sixth best score (94) in the country. Lafayette joined institutions from the Southeastern Conference, Atlantic Coast Conference, Colonial Athletic Association, Big Ten and the Ivy League in the top 10.



Troxell Passes the Century Mark: Lafayette's win over Bucknell marked the 100th career coaching victory for Leopard head coach John Troxell '94. Troxell came to Lafayette with 92 head coaching wins while at Franklin and Marshall and has 12 wins through two seasons at Lafayette.

200+ Plus = Wins: The Leopards churned out 223 rushing yards at Sacred Heart, a mark they had not reached since week three of 2019. They followed with 239 vs. Columbia, 206 vs.

|   |  |   |  |  |  |   |   |  |  | 23  | 9 VS.                            | Columb   | na, 200            |
|---|--|---|--|--|--|---|---|--|--|---|----------------------------------|--|--------------------|
|   |  |   | 20   | )23 Gam  | e-By-G   | ame   | Starters  | — Off  | ense   |   |                                  |  |                    |
| Opponent  | QB   | RB  | TE   | TE/FB/RB   | WR   | WR  | WR  |  | т  | LG  | С                                | RG   | RT                 |
| Sacred Heart  | Schuster   | Curtis  | Gilbert  |  | Smith  | Carasia   | Steward   |  | sdale  | Baucia  | Barr                             | Olmstead   | Collins            |
| Duke  | DeNobile   | Curtis  | Gilbert  |  | Smith  | Carasia   | Steward   |  | sdale  | Baucia  | Barr                             | Olmstead   | Collins            |
| Columbia  | DeNobile   | Curtis  | Gilbert  |  | Smith  | Carasia   | Steward   |  | sdale  | Baucia  | Barr                             | Olmstead   | Collins            |
| Monmouth  | DeNobile   | Curtis  | Gilbert  |  | Persing  | Carasia   | Steward   |  | sdale  | Baucia  | Barr                             | Olmstead   | Collins            |
| Bucknell  | DeNobile   | Curtis  | Gilbert  | 11-1 (TE)  | Persing  | Carasia   | Steward   |  | sdale  | Baucia  | Barr                             | Olmstead   | Collins            |
| Princeton   | DeNobile   | Curtis  | Gilbert  | Holmes (TE)  | Danain -   | Carasia   | Steward   |  | sdale  | Baucia  | Barr                             | Olmstead   | Collins            |
| Holy Cross  | DeNobile<br>DeNobile   | Curtis  | Gilbert<br>Gilbert   |  | Persing  | Carasia   | Steward   |  | sdale  | Baucia  | Barr                             | Olmstead<br>Olmstead   | Collins            |
| Georgetown  | DeNobile   | Curtis<br>Bruce   | Gilbert  |  | Persing  | Carasia<br>Carasia  | Steward<br>Steward  |  | sdale<br>sdale   | Baucia<br>Baucia  | Barr<br>Barr                     | Olmstead   | Collins<br>Collins |
| Colgate<br>Fordham  | DeNobile   | Curtis  | Gilbert  | Convers (RB)   | Persing  | Carasia   | Steward   |  | sdale<br>sdale   | Baucia  | Barr                             | Olmstead   | Collins            |
| Lehigh  | DeNobile   | Curtis  | Gilbert  | Corryers (RB)  | Persing  | Carasia   | Steward   |  | sdale  | Baucia  | Barr                             | Olmstead   | Collins            |
|   |  |   |  |  |  |   |   |  |  |   | Dall                             | Olliisteau   |                    |
|   |  | caras   |  | )23 Gam  |  |   |   |  |  |   |                                  |  |                    |
| Delaware  |  |   |  | )23 Gam  | e-By-G   | ame   | Starters  | — De   |  | •   |                                  |  |                    |
| Delaware  Opponent  | DE   | NOSE  | <b>2</b> (   | DE/LB  | e-By-G   | ame :   | Starters<br>wlb   | — De   | fense  | СВ  |                                  | СВ   |                    |
| Opponent Sacred Heart   | <b>DE</b><br>Meite   | <b>NOSE</b><br>Crawley  | <b>2</b> (<br><b>DT</b><br>Joseph  | <b>DE/LB</b><br>h O'Hearn  | e-By-G   | MLB<br>Olivas   | Starters  WLB Forney  | — De   | fense<br>Fs<br>White   | CB<br>DuBois  | Nt                               | antang   |                    |
| Opponent Sacred Heart Duke  | <b>DE</b><br>Meite<br>Meite                                    | <b>NOSE</b><br>Crawley<br>Cannon  | <b>20</b> DT  Joseph Peiffe  | <b>DE/LB</b> h O'Hearn er O'Hearn  | e-By-G  OLB  Shaeffer Shaeffer   | MLB<br>Olivas<br>Olivas   | Starters  WLB Forney Forney Forney  | ss Brown Brown   | FS<br>White<br>White   | <b>CB</b> DuBois DuBois                                       | Nt<br>Nt                         | antang<br>antang   |                    |
| Opponent Sacred Heart Duke Columbia   | <b>DE</b><br>Meite<br>Meite<br>Meite                           | NOSE<br>Crawley<br>Cannon<br>Cannon   | DT<br>Joseph<br>Peiffe<br>Joseph   | DE/LB h O'Hearn er O'Hearn h O'Hearn   | e-By-G  OLB  Shaeffer Shaeffer Shaeffer                                  | MLB<br>Olivas<br>Olivas<br>Olivas   | Starters  WLB Forney Forney Forney Forney                                 | ss Brown Brown Brown   | FS<br>White<br>White<br>White                                  | CB<br>DuBois<br>DuBois<br>DuBois                              | Nt<br>Nt<br>Nt                   | antang<br>antang<br>antang   |                    |
| Opponent Sacred Heart Duke Columbia Monmouth  | <b>DE</b><br>Meite<br>Meite<br>Meite<br>Meite                  | NOSE<br>Crawley<br>Cannon<br>Cannon   | DT<br>Josepi<br>Peiffe<br>Josepi<br>Josepi   | DE/LB h O'Hearn er O'Hearn h O'Hearn h O'Hearn   | e-By-G  OLB  Shaeffer Shaeffer Shaeffer Shaeffer                         | MLB<br>Olivas<br>Olivas<br>Olivas<br>Olivas                               | Starters  WLB Forney Forney Forney Forney Forney                          | ss Brown Brown Brown Brown                                     | FS<br>White<br>White<br>White<br>White                         | CB<br>DuBois<br>DuBois<br>DuBois<br>Smallwood                 | Nt<br>Nt<br>Nt                   | antang<br>antang<br>antang<br>antang   |                    |
| Opponent Sacred Heart Duke Columbia Monmouth Bucknell                                 | <b>DE</b><br>Meite<br>Meite<br>Meite<br>Meite<br>Meite         | NOSE<br>Crawley<br>Cannon<br>Cannon<br>Cannon                               | DT<br>Josepi<br>Peiffe<br>Josepi<br>Josepi<br>Josepi<br>Josepi                               | DE/LB h O'Hearn er O'Hearn h O'Hearn h O'Hearn h O'Hearn   | OLB<br>Shaeffer<br>Shaeffer<br>Shaeffer<br>Shaeffer<br>Shaeffer          | MLB<br>Olivas<br>Olivas<br>Olivas<br>Olivas<br>Olivas                     | Starters  WLB Forney Forney Forney Forney                                 | SS Brown Brown Brown Brown Brown Brown                         | FS<br>White<br>White<br>White<br>White<br>White                | CB<br>DuBois<br>DuBois<br>DuBois<br>Smallwood<br>DuBois       | Nt<br>Nt<br>Nt<br>Nt             | antang<br>antang<br>antang<br>antang<br>antang                               |                    |
| Opponent Sacred Heart Duke Columbia Monmouth  | <b>DE</b><br>Meite<br>Meite<br>Meite<br>Meite                  | NOSE<br>Crawley<br>Cannon<br>Cannon   | DT<br>Josepi<br>Peiffe<br>Josepi<br>Josepi   | DE/LB h O'Hearn er O'Hearn h O'Hearn h O'Hearn h O'Hearn   | OLB<br>Shaeffer<br>Shaeffer<br>Shaeffer<br>Shaeffer<br>Shaeffer<br>Cross | MLB<br>Olivas<br>Olivas<br>Olivas<br>Olivas                               | Starters  WLB Forney Forney Forney Forney Forney                          | ss Brown Brown Brown Brown                                     | FS<br>White<br>White<br>White<br>White                         | CB<br>DuBois<br>DuBois<br>DuBois<br>Smallwood                 | Nt<br>Nt<br>Nt<br>Nt             | antang<br>antang<br>antang<br>antang   |                    |
| Opponent Sacred Heart Duke Columbia Monmouth Bucknell                                 | <b>DE</b><br>Meite<br>Meite<br>Meite<br>Meite<br>Meite         | NOSE<br>Crawley<br>Cannon<br>Cannon<br>Cannon                               | DT<br>Josepi<br>Peiffe<br>Josepi<br>Josepi<br>Josepi<br>Josepi                               | DE/LB h O'Hearn er O'Hearn h O'Hearn h O'Hearn h O'Hearn h O'Hearn                               | OLB<br>Shaeffer<br>Shaeffer<br>Shaeffer<br>Shaeffer<br>Shaeffer          | MLB<br>Olivas<br>Olivas<br>Olivas<br>Olivas<br>Olivas                     | WLB Forney Forney Forney Forney Forney Forney                             | SS Brown Brown Brown Brown Brown Brown                         | FS<br>White<br>White<br>White<br>White<br>White                | CB<br>DuBois<br>DuBois<br>DuBois<br>Smallwood<br>DuBois       | Nt<br>Nt<br>Nt<br>Nt<br>Nt       | antang<br>antang<br>antang<br>antang<br>antang                               |                    |
| Opponent Sacred Heart Duke Columbia Monmouth Bucknell Princeton                       | DE<br>Meite<br>Meite<br>Meite<br>Meite<br>Meite                | NOSE<br>Crawley<br>Cannon<br>Cannon<br>Cannon<br>Cannon                     | DT<br>Josepi<br>Peiffe<br>Josepi<br>Josepi<br>Josepi<br>Josepi<br>Josepi                     | DE/LB h O'Hearn er O'Hearn h O'Hearn h O'Hearn h O'Hearn h O'Hearn h O'Hearn                     | e-By-G  OLB  Shaeffer Shaeffer Shaeffer Shaeffer Cross Shaeffer Shaeffer | MLB<br>Olivas<br>Olivas<br>Olivas<br>Olivas<br>Olivas<br>Olivas           | WLB Forney Forney Forney Forney Forney Forney Forney Forney               | SS Brown Brown Brown Brown Brown Brown Brown Brown             | FS White | CB DuBois DuBois DuBois Smallwood DuBois DuBois DuBois DuBois | Nt<br>Nt<br>Nt<br>Nt<br>Nt<br>Nt | antang<br>antang<br>antang<br>antang<br>antang<br>antang                     |                    |
| Opponent Sacred Heart Duke Columbia Monmouth Bucknell Princeton Holy Cross            | DE<br>Meite<br>Meite<br>Meite<br>Meite<br>Meite<br>Meite       | NOSE<br>Crawley<br>Cannon<br>Cannon<br>Cannon<br>Cannon<br>Cannon           | DT<br>Josepi<br>Peiffe<br>Josepi<br>Josepi<br>Josepi<br>Josepi<br>Josepi                     | DE/LB h O'Hearn er O'Hearn h O'Hearn h O'Hearn h O'Hearn h O'Hearn h O'Hearn                     | OLB<br>Shaeffer<br>Shaeffer<br>Shaeffer<br>Shaeffer<br>Cross<br>Shaeffer | MLB<br>Olivas<br>Olivas<br>Olivas<br>Olivas<br>Olivas<br>Olivas<br>Olivas | WLB Forney Forney Forney Forney Forney Forney Forney Forney Forney        | ss Brown | FS White White White White White White White White             | CB DuBois DuBois DuBois Smallwood DuBois DuBois DuBois        | Nt<br>Nt<br>Nt<br>Nt<br>Nt<br>Nt | antang<br>antang<br>antang<br>antang<br>antang<br>antang<br>antang<br>antang |                    |
| Opponent Sacred Heart Duke Columbia Monmouth Bucknell Princeton Holy Cross Georgetown | DE Meite | NOSE<br>Crawley<br>Cannon<br>Cannon<br>Cannon<br>Cannon<br>Cannon<br>Cannon | DT<br>Josepi<br>Peiffe<br>Josepi<br>Josepi<br>Josepi<br>Josepi<br>Josepi<br>Josepi<br>Josepi | DE/LB h O'Hearn er O'Hearn h O'Hearn | e-By-G  OLB  Shaeffer Shaeffer Shaeffer Shaeffer Cross Shaeffer Shaeffer | MLB<br>Olivas<br>Olivas<br>Olivas<br>Olivas<br>Olivas<br>Olivas<br>Olivas | WLB Forney | SS Brown | FS White | CB DuBois DuBois DuBois Smallwood DuBois DuBois DuBois DuBois | Nt<br>Nt<br>Nt<br>Nt<br>Nt<br>Nt | antang        |                    |

Monmouth, 316 vs. Bucknell, 236 at Holy Cross, 211 vs. Fordham and 214 at Lehigh, all leading to victories. The 316-yard performance vs. Bucknell is the high-water mark in the Troxell era, as is **Jamar Curtis**' 229-yard day at Holy Cross. Curtis was the first player since Ross Scheuerman in 2014 to run for 200-plus yards.

Year Two in the Troxell Era: Lafayette football is under the leadership of John Troxell '94 who is in his second season at the helm of the College Hill program. Troxell guided the Leopards to a 3-3 conference finish and third place in the Patriot League standings in 2022. Lafayette capped the season with a rivalry victory over Lehigh and won two of its last three games. Troxell captured his 100th career coaching victory in week five of the 2023 season and has the Leopards out to their most wins since 1981 and the first Patriot League title in a decade.

In the Red: The Lafayette defense is currently ranked 12th in the nation in red-zone defense, allowing opponents to score 72 percent of the time inside the 20.

**Getting Down:** The Leopards converted 8-of-13 (62%) third downs at Holy Cross and 8-of-12 (67%) against Bucknell. Against Columbia, Lafayette was 9-of-16 (56%) on third down and 3-of-3 on fourth down. For the season, Lafayette ranks **sixth in the nation** in third-down conversion percentage (48%).

Bucknell Spoils: Following the Patriot League opener vs. Bucknell (9/30), Lafayette raked in three Patriot League Weekly awards. Dean DeNobile, Billy Shaeffer and Troy Bruce were named the Offensive, Defensive and Special Teams Players of the Week, respectively. DeNobile secured the award for a second straight week after throwing four TDs, all in the second quarter. He was also named the STATS Perform FCS National Freshman Player of the Week (based on his freshman eligibility). Shaeffer tallied 3.5 sacks, 5.5 tackles for loss and forced a fumble to go along with nine tackles. Bruce affected all realms of special teams play, blocking a punt that set up a score, while also returning a kick off (25 yards) and a punt (5 yards) and adding six carries for 33 yards out of the backfield.

**Offensive Output:** Lafayette's season-high 56 points against Bucknell were the most for a Leopard offense since 2009 (when Lafayette tallied 56 in a win over Colgate).

Fresh Faces: Two Leopards have forced their way into the starting 11 on defense. Jaylon Joseph has started 10 games at defensive tackle while Ahmir Crawley started the season opener at nosetackle. They have been joined by Michael Vaughn, De'Marion McCoy and Darien Riley, all of whom have had significant reps on the D Line.

Offensively, **Carson Persing** has been the team's holder for the majority of games and has started six games at wide receiver. He is surrounded by a smattering of fellow rookies on special teams, including **Jack Simonetta** at kicker and **Darren Wu** handling kick-off duties.

### The 2023 Leopards are...

| 4-1 at home   |
|---|
| 5-1 on the road   |
| 0-0at a neutral site  |
| 2-1 on grass  |
| 7-1on synthetic turf  |
| 8-0in day games   |
| 1-1 at night  |
|   |
| 2-0when wearing maroon jersey/white pants   |
| 1-0when wearing maroon jersey/maroon pants  |
| 0-1when wearing white jersey/maroon pants   |
| 5-0when wearing white jersey/white pants  |
| 1-1when wearing black jersey/black pants  |
| 0-0when wearing white jersey/black pants  |
|   |
| 6-1 when scoring first  |
| 3-1when opponent scores first   |
| 5-1 when leading after one quarter  |
| 2-0 when trailing after one quarter   |
| 2-1 when tied after one quarter   |
| 8-1 when leading at halftime  |
| 1-1 when trailing at halftime   |
| 0-0when tied at halftime  |
| 9-1 when leading after three quarters   |
| 0-1 when trailing after three quarters  |
| 0-0 when tied after three quarters  |
| 0-1in overtime  |
| 4.0   |
| 1-2when committing more turnovers than opponent                                   |
| 5-0 when committing fewer turnovers than opponent                                 |
| 3-0when committing equal turnovers with opponent                                  |
| 6-1 when having greater time of poss. than opponent                               |
| 3-1when opponent has greater time of possession                                   |
| 7.0   |
| 7-0when rushing for 200+ yards  |
| 1-1when opponent rushes for 200+ yards  |
| 3-1when passing for 200+ yards  |
| 5-2when opponent passes for 200+ yards  |
| 0-0when gaining fewer than 200 total yards  |
| 2-1when gaining 200-299 yards   |
| 4-1when gaining 300-399 yards   |
| 3-0   |
| 1-0 when opponent gains fewer than 200 yards                                      |
| 3-0when opponent gains 200-299 yards  |
| 3-1when opponent gains 300-399 yards  |
| 2-1 when opponent gains 400+ yards  |
| 2-1when scoring fewer than 20 points  |
|   |
| 3-0   |
| 2-1   |
| 2-0when scoring 40+ points 4-0when opponent scores fewer than 20 points           |
| 4-0when opponent scores rewer than 20 points 4-0when opponent scores 20-29 points |
|   |
| 1-1when opponent scores 30-39 points  |
| 0-1 when opponent scores 40+ points   |
| 4-1in September   |
| 3-0in October<br>2-1November  |
| Z-1ivovember  |
| Smallest Margin of Victory 3,   12-9 at Prin., 38-35 at HC                        |
| Largest Margin of Victory34   56-22 vs. Bucknell                                  |
| Average Margin of Victory   |
| Smallest Margin of Defeat   |
| Largest Margin of Defeat  |
| Average Margin of Defeat  |
|   |



Curtis Carried Away in the Opener: Soph. Jamar Curtis enjoyed a breakout game for the Leopards in the season opener, carrying 19 times for a then career-high 181 yards and a touchdown. Curtis had 115 yards in the first half (topping his previous single-game best of 108 vs. Lehigh on Nov. 19, 2022 when he garnered Patriot League Rookie of the Week honors). Curtis' longest run was a 47-yard carry in the final minute that allowed the Leopards to run out the clock.

Defensive Stand at SHU: Soph. Taylor Smallwood picked off Sacred Heart QB Cade Pribula on 4th-and-goal from the five-yard with 1:40 left to help put away the win at Sacred Heart. His first career interception followed three straight stops on running plays: one for no gain when Terell Cannon and Jaylon Joseph teamed up, one for a yard loss thanks to Billy Shaeffer and Blamassi Meite and a final rushing stop by Saiku White for no gain. Lafayette held Sacred Heart to 254 total yards (115 rushing, 139 passing).

It Tolls For Thee: "The Bell" has become a fixture on the Lafayette sideline. In lieu of a turnover chain, title belt, etc., head coach John Troxell supplied a bell which players ring after securing a turnover or scoring a touchdown or a field goal. Troxell said the bell, which travels with the team, symbolizes the "hard-fought battle" that is football.

Preseason All-Patriot League: The Leopards had three players selected to the 2023 Preseason All-Patriot League Team. LB Marco Olivas, an All-Patriot League First-Team selection in 2022, started all 11 games while leading the team with 92 tackles. An Academic All-Patriot League selection the past two seasons, Olivas added 7.5 tackles for loss and 2.5 sacks in 2022 while forcing a pair of fumbles and recovering two more. He helped guide a defense that ranked eighth in the nation and first in the Patriot League for rushing defense (106.7).

Junior S **Saiku White** started 11 games at free safety in 2022, finishing second on the team in tackles. The Economics major tallied 84 stops with 1.5 TFL while adding four pass breakups. He was one of 46 selections to the Patriot League Academic Honor Roll in 2022.

On the offensive side of the ball, senior **Mason Gilbert** secured preseason All-Patriot League recognition at tight end. The DeWitt, Mich. native garnered All-Patriot League First-Team honors the past two seasons. In 2022, Gilbert started 10 of 11 games and finished with 15 catches for 174 yards and a touchdown. In 2021, the Economics major played in 11 games with nine starts and made 17 catches for 134 yards.

### Career Receiving Yards

- 1. 2811 Mark Ross (2011-13)
- 2406 John Weyrauch (2000-03) 2.
- 3. 2385 Phil Yarberough (1997-2000)
- Shaun Adair (2005-08) 4. 2190
- 5. 2111 Phillip Ng (1985-88)
- 6. 1970 Frank Corbo (1981-84)
- 7 Matt Mrazek (2014-17) 1860
- Mark Layton (2007-10) 1780
- 9. 1681 Dave Baird (1988-90)
- 10.1673 Quincy Miller (1993-96)

### Single Season Receiving Yards

- 1. 1139 Phil Yarberough (2000)
- 2. 1078 Mark Ross (2013)
- 3. 1048 Phillip Ng (1988)
- 1030 4. Mark Ross (2012)
- 5. 910 John Weyrauch (2002)
- 890 Jamal Jordan (1992) 6.
- 889 John Weyrauch (2001)
- 8. 850 Jack Gatehouse (1982)
- 9 838 Mark Layton (2009)
- Joe Ort (2006) 10. 814

### Single Season Yards Per Catch

- 1. 21.2 Jamal Jordan (1992)
- 2. 18.7 Dave Baird (1990)
- Jack Gatehouse (1982) 3. 17.0
- 16.3 Joe Ort (2006)
- 5. 16.1 Phillip Ng (1988)
- 15.5 Rick Nowell (1970) 6.
- 15.3 John Weyrauch (2001)
- 15.1 Quincy Miller (1996)
- 9. 14.8 John Weyrauch (2003),
  - Phil Yarberough (2000) Career Receiving Touchdowns
- 27 Mark Ross (2011-13)
- 19 2. Phillip Ng (1985-88) 3. 18 John Weyrauch (2000-0)
- 4. 17 Mark Layton (2007-10)
- 5. 16 Shaun Adair (2005-08)
- 16 Jamal Jordan (1990-92)
- Quincy Miller (1993-96) 16
- 8. Frank Corbo (1981-84)
- 14 Matt Mrazek (2014-17)
- 13 Phil Yarberough (1997-00)
- David Baird (1988-90)

### Single Season Receptions

- Phil Yarberough (2000) 77
- 75 Mark Ross (2012)
- 3. 74 Mark Ross (2013)
- 71 Matt Mrazek (2016 5.
- 65 Mark Layton (2009) 65 Phillip Ng (1988)
- 64 Mark Layton (2010)
- 8. 63 John Weyrauch (2002)
- 60 Mike Miller (1969)
- 10. John Weyrauch (2001)

### Career Receptions

- Mark Ross (2011-13) 1. 198
- Matt Mrazek (2014-17) 169
- 3. 162 John Weyrauch (2000-03)
- 160 Phil Yarberough (1997-2000) 5. 152 Phillip Ng (1985-88)
- 148 Shaun Adair [2005-08]
- 146 Mark Layton (2007-10)
- 8. 139 Joe McCourt (2001-04)
- 9 136 Frank Corbo (1981-84)
- 10. 120 Jeremy Burkes (2000-03)

complete receiving records on pages 113-114 in media guide



The Captains: Seniors Mike Barr, Marco Olivas, Carl Smith and Saiku White have taken over the leadership reins of the Lafayette football team in 2023, selected as recipients of the Chris LaPietra '89 Captain Award for the 142nd season.

For Olivas, it marks his second straight season as a team captain. The 2023 Preseason All-Patriot League linebacker was an All-Patriot League First-Team selection in 2022. He started all 11 games for the Leopards and led the team with 92 tackles. An Academic All-Patriot League selection in 2021 and 2022, Olivas added 7.5 tackles for loss and 2.5 sacks in 2022 while forcing a pair of fumbles and recovering two more. The



Integrative Engineering major helped guide a defense that ranked eighth in the nation and first in the Patriot League for rushing defense (106.7).

White, a defensive teammate who was also a 2023 Preseason All-Patriot League honoree, started 11 games at free safety in 2022 and finished second on the team in tackles. The Economics major rang up 84 stops with 1.5 tackles for loss while adding four pass breakups. He was one of 46 Lafayette selections to the Patriot League Academic Honor Roll in 2022.

Offensively, Barr anchors the line. He started 10 games in 2022, including the final eight at center after playing right tackle early in the season. The Economics major played in eight games with four starts in his junior campaign.

Smith is coming off a 2022 campaign in which he played in eight games with two starts at wide receiver. The Art major finished the season with nine catches for 120 yards and two touchdowns, making at least one grab in five games.

...It's Where You Finish: Lafayette was picked fourth (of six) in the Patriot League Preseason Poll. With 39 points, the Leopards were slotted behind Holy Cross (72), Fordham (62) and Colgate (51) and ahead of Lehigh (32), Georgetown (19) and Bucknell (19).

Also Under Center: Sophomore Ryan Schuster was the starter coming out of camp and played all but the final two series in the opener at Sacred Heart. He was 6-of-12 for 40 yards with an interception.

In his rookie season, Schuster, whose older brother Tommy is the starting QB at North Dakota, earned the starting spot. The Macomb, Mich. native's play early on in 2022 did not disappoint, as he garnered Patriot League Rookie of the Week honors each of the first three weeks of the season. A broken femur knocked the Mechanical Engineering major from the Penn game in the third quarter and ended

his season. Schuster completed 43-of-78 for 406 yards and a pair of touchdowns while also rushing for two more touchdowns in the four games.

Showing no ill effects of his injury after surgery and a thorough rehab, Schuster beat out junior Ah-Shaun Davis and classmate Dean DeNobile for the starting nod in week one. Schuster did not play in week two and played one series against Columbia in week three.

Davis, a Willingboro, N.J. native, has played in 18 games through two seasons, completing 194-of-335 for 2,058 yards and 10 touchdowns.

The Front Five: Lafayette's offensive line was hit hard by injuries in 2022, forcing rookies into early action and one player to switch from defense. The Leopards are in a much better situation this season. Senior captain Mike Barr leads the unit from the center spot, having started 14 of 18 games played in 2021-22. He lines up alongside right guard John Olmstead, who was limited to three starts at the beginning of the 2022 season. Sophomore Brian Baucia returns at the other guard spot after starting every game as a rookie. He is playing next to Ryder Langsdale who also started every game there last season after making the move from defensive tackle. Soph. Reed Collins has started every game in 2023, splitting time with **Matthew Sherer** at right tackle after a preseason injury to Wake Forest transfer 1. 1441 Thomas Grippo.

**Linebacking Corps:** The strength of the Leopards' defense is its linebacking corps led by fifth-year seniors Marco Olivas and Billy Shaeffer. Olivas has started 40 of 48 career games, earning all-league status the last two seasons. Shaeffer is also an all-conference caliber player when healthy and has started 32 of 47 games at OLB since 2018 while also logging reps as a key special teams performer on coverage units and as a long snapper. Senior Preston Forney is the Leopards' WILL linebacker, a spot in which he has excelled, starting 26 games since 2021 while his tackle numbers have climbed steadily. Junior Reggie Thomas, senior Semaj Cross 3. and soph. lan Langan all have played roles in the linebacker rotation.

FBS Foes: Lafayette faced No. 21 Duke in week two, the lone FBS foe in 2023. The Leopards have sprinkled in FBS opponents intermittently over the last seven seasons, playing Army in 2016 and 2018, Air Force in 2021, and Temple in 2022. (The Leopards were slated to play Navy in 2020 when COVID delayed the season). Lafayette will play Buffalo in 2024 and Bowling Green and Army in 2025.

The D Line: The defensive line is the youngest of the three levels on that side of the ball. Malik Hamm (11 starts), Jyaire Stevens (11 starts) Damon Washington (9 starts) and Ian Grayson (5 starts) were lost to graduation and Adam Port's (6 starts) training camp injury has him sidelined for the season.

The Leopards brought back senior **Blamassi Meite** at end along with junior **Tim** O'Hearn at the other end/hybrid linebacker spot. Juniors Terell Cannon (NT) and **Phillip Peiffer** (DT) combined to play in seven games last season and compete with freshmen Jaylon Joseph, Michael Vaughn, De'Marion McCoy and Darien **Riley** for reps in the middle of the line.

### Career Rushing Yards

- 1. 4834 Erik Marsh (1991-94) 2. 4474 Joe McCourt (2001-04)
- 3. 3425 Ross Scheuerman (2011-14)
- 4. 3419 Leonard Moore (1995-98)
- 5. 2936 Tom Costello (1988-90)
- 2597 Ryan Priest (1982-85)
- 2531 Jonathan Hurt (2003-06)
- 8. 2519 Tony Giglio (1971-73) 2169 Bruce McIntyre (1983-86)
- 10. 2158 Nick Kowgios (1981-84)

### Career Rushing Touchdowns

- 50 loe McCourt (2001-04)
- 2. 35 Erik Marsh (1991-94)

1

- 3. 33 Jonathan Hurt (2003-06)
- 4. 31 Ross Scheuerman (2011-14)
- 5. Nick Kowgios (1981-84)
- 6. 28 Tom Costello (1988-90)
- Leonard Moore (1995-98) 23
- 8. 22 Tony Giglio (1971-73)
- 17 Maurice White (2006-09)
- John Orrico (1975-77)

### Single Season Rushing Yards

- Erik Marsh (1993)
- 2. 1397 Tom Costello (1989)
- 3. 1393 Joe McCourt (2002)
- 4. 1365 Erik Marsh (1992)
- 5. 1287 Bruce McIntyre (1986)
- 1280 Rodger Shepko (1981)
- 7 1249 Erik Marsh (1994)
- 8. 1204 Tony Giglio (1972)
- 9. 1193 Joe McCourt (2004)
- 10. 1165 Jonathan Hurt (2006)

### Single Season Rushing Touchdowns

- 1. 16 Joe McCourt (2004)
- 16 Tom Costello (1989)
- Joe McCourt (2003)
  - 1.5 Nick Kowgios (1982)
- 15 Jonathan Hurt (2006)
- Ross Scheuerman (2013) 6.
- 13 Joe McCourt (2002)
  - 13 Tony Giglio (1973)
  - Jonathan Hurt (2005) 13
- 10. 11 E. Marsh ('94), B. McIntyre ('86),
  - C. Williams ('81), R. Scheuerman ('13)

### **Career Sacks Leaders**

- Malik Hamm (2018-22) 32
- Harrison Bailey (1991-94) 2. 25
- 3. 24 Mike King (1982-85)
- Gavin Morrissey (1992-95)
- Tony Green (1980-82)

## **Season Sacks Leaders**

- 11 Gavin Morrissey (1995)
- 11 Keith Grant (1989)
- 11 Mike King (1985)
- Billy Shaeffer (2023) Shawn Reilly (2000)
  - Harrison Bailey (1993) Harrison Bailey (1994)
  - Pete Ohnegian (1991) Mike King (1983)
- 10. 8.5 Malik Hamm (2022)
- Malik Hamm (2018)
- 12. 8.0 Malik Hamm (2019)
- John Green (1998) Dan Benaele (1997)
  - Matt Sala (1988)

### — 2022 Notes —

Rushing D: Lafayette led the Patriot League and finished eighth in the nation in rushing defense (106.7 ypg). The Leopards were second in the conference in total defense (347.9 ypg) and scoring defense (21.7 ppg) and led the circuit in kick return defense (17.9 ypr) and red zone defense (71%).

Run Game: The Leopards were 4-1 when the team rushed for 100+ yards in a game. Lafayette counted Sacred Heart (30-105), Bucknell (43-137), Colgate (51-176) and Lehigh (28-124) in the win column with the lone exception being No. 6/9 Holy Cross (37-163).

Hide the Hankies: The Leopards ranked first in the Patriot League in fewest penalty yards (443), fewest penalty yards per game (40.3), fewest penalties (57) and fewest penalties per game (5.2). Lafayette finished 19th in the nation in fewest penalty yards per game and 20th for fewest penalty yards.

Quality Opponents: Five of the Leopards' losses came against FCS opponents who enjoyed stellar 2022 campaigns. Holy Cross (12-1), William & Mary (11-2), Penn (8-2), Princeton (8-2) and Fordham (9-3) posted a combined record of 48-10 with all five finishing ranked or having received votes in the top 25 polls.

**Turnover Margin:** Lafayette held a slight edge in the turnover battle, going +3 for the 2022 season. In week two at Temple, the defense forced three fumbles (all recovered) and did not turn over the ball.

Inspired Defensive Effort: The play of Lafayette's defense was steady throughout 2022 and the Holy Cross game was no exception. Lafayette held No. 6/9 and eventual FCS quarterfinalist Holy Cross to 15 points below its season scoring average. The defense also limited Holy Cross to 99 rushing yards and 82 passing yards -- both season lows for the Crusaders. Marco Olivas made a game-high 13 tackles, including 10 solo stops, 0.5 TFL and two QB hurries.











### - All-Time Notes -

Lafayette's Football Inventors: Two primary elements of the game of football -- the helmet and the huddle -- were invented by former members of the Lafayette football program.

George "Rose" Barclay from the Class of 1898, one of Lafayette's all-time great running backs, invented the helmet when the "threat of cultivating cauliflower ears" led him to piece three thick leather straps around his head for an 1894 game against Penn.

Former Lafayette coach **Herb McCracken** (1924-35; 59-40-6) is often credited with calling the first huddle system during the 1924 season after learning the University of Pennsylvania football team had stolen Lafayette's signals. Lafayette "huddled" before each play and this system was immediately adopted by other teams. (Several other schools also lay claim to the huddle).

The Football Helmet: At the school credited with inventing the football helmet, a quick look at the 2023 version shows maroon player numbers on the right side of the helmet and a white Leopard on the left. Other versions will feature a metallic "L" on each side and a maroon center stripe and an L with Leopard head logo on both sides.

At It A While: Since fielding its first college football team in the fall of 1882 (the same year that coward Robert Ford shot Jesse James in the back and that Tchaikovsky's 1812 Overture debuted), Lafayette has had a proud, colorful gridiron tradition on the way to a total of 700 victories (700-639-39). Lafayette ranks 52nd among all college football teams in all-time wins entering the 2023 fall season, posting its first win in 1883 (25-0 vs. Rutgers). Lafayette accumulated 100 victories by 1900, 200 by 1915 and 300 by 1934.

Lafayette is in its 142nd season.

Patriot League Titles: Lafayette has won eight Patriot League championships in the history of the league (1988, 1992, 1994, 2004, 2005, 2006, 2013, 2023). The 2004-06 titles led to three straight NCAA Playoff appearances, making Lafayette one of six teams in the country to appear in the 16-team field in three consecutive years.

**Patriot League Football:** The Patriot League is in its 37th season as a football conference and is comprised of Bucknell, Colgate, Fordham, Georgetown, Holy Cross

and Lehigh. Fordham and Georgetown are associate members in the 10-team all-sport conference which includes Army, Navy, American, Boston University and Loyola (Md.). American, Boston and Loyola do not have football and Army and Navy football compete in the FBS.

- The league is known for its academic priority, perennially finishing at or near the top spot in the NCAA's Graduate Rate Report and in APR rankings.
- The Patriot League presidents voted in February 2012 to begin allowing scholarships with a maximum of 15 per season until reaching a maximum of 60 equivalencies in any given year. The Class of 2017 represented the Leopards' first class of scholarship student-athletes during the Patriot League era. Previously, financial aid was awarded based solely on financial need.
- Redshirts are granted only for medical reasons. Typically (pre-pandemic), there were only a handful of fifth-year seniors on any given squad.

Run Like A Champion: The Lafayette Leopards have won five Patriot League Championships over the last two decades and the common thread has been the program's ability to run the ball. In 2023, Lafayette has averaged 195.6 yards per game led by 1,000-yard rusher Jamar Curtis.

Lafayette won three straight titles under head coach Frank Tavani in 2004-06. Kicking off the run in 2004, Lafayette churned out 212.8 rushing yards per game led by Joe McCourt who accumulated 1,193 yards with 16 touchdowns. Quarterback Brad Maurer was a dual threat, scampering for 643 yards with nine rushing touchdowns. In that season, the Leopards had nine passing touchdowns and 3\3 scores on the ground.

In 2005, the Leopards were only 15 yards away from having their second consecutive 1,000 yard rusher. RB Jonathan Hurt ran for 985 yards and 13 TD on the way to Lafayette's second straight Patriot League title. The Leopards averaged 150.9 rushing yards per game and improved on that number for the 2006 title run. Hurt helped guide the Leopards to a third consecutive NCAA Playoff berth, running for 1,165 yards on 229 attempts while scoring 15 touchdowns. The Leopards averaged 165 rushing yards per game and racked up nearly 2,000 for the season.

In 2013, Lafayette wore down opponents and possessed the ball. Ross Scheuerman carried the load with 1,113 rushing yards and 14 touchdowns on 218 carries, guiding Lafayette to a 4-1 conference mark and a Patriot League title.

**No. 53:** Prior to the Harvard game on Oct. 1, 2011, the No. 53 was retired in honor of Fred Morgan Kirby '42, the first retirement of its kind for the football program. Kirby

was a member of the 1940 undefeated football team that ran through the likes of Army, Rutgers and Lehigh, while allowing just 33 points in a nine-game slate. After graduating from Lafayette, Kirby served in Europe in World War II and later earned his master's degree from Harvard. He served as the chairman of the Alleghany Corporation for 39 years and was one of the College's most prominent and dedicated alums. Kirby, who passed away in 2011, left behind a legacy of academic, athletic, military, professional, civic and charitable achievements.



World Series Champion: Lafayette's most famous football alum has made his name on the diamond rather than the gridiron. Joe Maddon '76 was a two-sport athlete at Lafayette. Wearing No. 12, he completed 14-of-17 for four touchdowns in a win over archrival Lehigh in a 1972 freshman game. That was his last football game, as the Hazleton, Pa. native chose to focus on baseball (wearing No. 22). Maddon twice has been named the American League Manager of the Year, also earning the honor in the National League (one of seven managers in history to win it in both leagues). His career-defining moment was guiding the Chicago Cubs to a 2016 World Series title. Maddon recently managed the Angels from 2019-22.

Mowins on the Call: Another Lafayette athletic alum has left her mark on the broadcasting industry. On, Sept. 11, 2017, **Beth Mowins '89** became the second woman ever (and the first in 30 years) to broadcast an NFL regularseason game. Mowins joined ESPN in 1994 and has called college football since 2005. She graduated from Lafayette with a degree in English in 1989 after a playing career as a point guard on the basketball team. Mowins was Lafayette's commencement speaker in 2022.

**No. 80:** Brian Keller's No. 80 was retired before the start of the 2015 season. Keller passed away in a car accident in the month of June just prior to the start of his senior season.

**200+ Rushing Games:** Since 1990, there have been 12 200-yard individual rushing performances for the Leopards, six of which were the work of Maroon Club Hall of Fame honoree Erik Marsh '95.

| DATE     | RUSHER          | OPPONENT      | ATT-YARDS | W/L |
|----------|-----------------|---------------|-----------|-----|
| 11/11/23 | Jamar Curtis    | vs. Fordham   | 31-204    | W   |
| 10/21/23 | Jamar Curtis    | at Holy Cross | 30-229    | W   |
| 11/22/14 | Ross Scheuerman | Lehigh        | 45-304    | W   |
| 09/09/08 | Maurice White   | at Marist     | 29-212    | W   |
| 11/16/02 | Joe McCourt     | Holy Cross    | 38-203    | W   |
| 11/19/94 | Erik Marsh      | Lehigh        | 34-214    | W   |
| 11/20/93 | Erik Marsh      | at Lehigh     | 25-249    | L   |
| 11/06/93 | Erik Marsh      | at Holy Cross | 36-221    | W   |
| 11/21/92 | Erik Marsh      | Lehigh        | 46-251    | W   |
| 10/31/92 | Erik Marsh      | at Colgate    | 41-225    | W   |
| 11/16/91 | Erik Marsh      | Colgate       | 20-200    | W   |
| 10/19/91 | John Kahn       | Columbia      | 41-224    | W   |


Greatest Game Never Played: The 1948 football team is enshrined in the Maroon Club Hall of Fame. The team was 7-2 with wins over Fordham, Bucknell, George Washington, Washington and Jefferson, Muhlenberg, Ohio Wesleyan and Lehigh and losses only to No. 6 Army and Rutgers. The team averaged 260.2 rushing yards per game, among the leaders in the East, led by Maroon Club Hall of Fame quarterback Frank Downing '51.

More notably, Lafayette was invited to the Sun Bowl in El Paso, Texas. The College rejected the invitation, however, after the Sun Bowl committee's decision to exclude David Showell '51 from the game because of his race, and the segregation laws in Texas. Showell, who played on offense and defense, served his country in World War II with the Tuskegee Airmen. *The Greatest Game Never Played* (as it was later referred to in a song) helped raise awareness of exclusion of African American players in college football bowl games based on their race.

National Championships: The Lafayette football program has claimed three national championships -- 1896, 1921 and 1926 -- and recorded five undefeated seasons -- 1896 (11-0-1), 1921 (9-0-0), 1926 (9-0-0), 1937 (8-0-0) and 1940 (9-0-0). Of recent note, the Leopards have won seven Patriot League championships -- 1988, 1992, 1994, 2004, 2005, 2006, 2013 -- and made four appearances in the NCAA FCS Playoffs.

And We Go...To Overtime: Lafayette has played 12 overtime games all-time and is 3-9 in those contests, last playing an overtime game on Nov. 4, 2023.

A Tradition of Kicking: Lafayette has boasts three of the top four kick scoring leaders in Patriot League history. The most recent addition was Davis Rodriguez '10 (251 career points). He is fourth in the Patriot League annals for career kick scoring leaders, trailing Fordham's Michael Marando (283) and fellow Leopards Jason McLaughlin '95 (255) and Jim Hodson '91 (254). The trio ranks fifth (Hodson-5.91), sixth (McLaughlin-5.8) and seventh (Rodriguez-5.7) in career kicking points per game. Martin Brecht '03 rests in 10th place in the same category (5.3).



**Historic Fisher Stadium:** Fisher Stadium has hosted the College's home football games since 1926. The facility underwent a \$35 million transformation in 2006 and the playing surface was replaced prior to the 2021 season. A 28' by 47' video board replaced the original 19' by 36' video board prior to the 2023 season.

The Bourger Varsity Football House includes a locker room, offices and team meeting rooms, as well as sports medicine and strength and conditioning areas. Now in its 97th season, Fisher Stadium has been host to 473 Lafayette football games with the Leopards enjoying an overall record of 269-192-13 for a winning percentage of .581. Of the previous 96 seasons, Lafayette has produced 13 undefeated home seasons with the most recent a 2-0 mark in the COVID-shortened 2021 spring season. Prior to that, the last team undefeated at home was the 1992 Patriot League champion Leopards who went 5-0 (the first since 1970). During the 1991, 1992 and 1993 seasons, Lafayette won 10 straight home games to tie the Fisher Stadium school record for consecutive wins first set in 1926 and 1927 in the first 10 games ever played in the stadium.

The Series: College football's most-played rivalry dates to 1884 (one year after standardized football rules were instituted in the U.S.) when Lafayette beat Lehigh 56-0 in Easton. The two teams met twice a year from 1884-1901 (three times in 1891) and once a year since then, with the exception of 1896 (when a player eligibility dispute canceled the game) and 2020 (COVID



pandemic). The Leopards lead the series 82-72-5. The rivalry had been played every year since 1897 without interruption, reaching 123 consecutive years in 2019.

In 2021, the teams played twice in the same calendar year for the first time since 1944, when Lafayette played a limited schedule during World War II. Lafayette topped Lehigh 20-13 on April 10, 2021 in a game postponed from the 2020 fall season. They met again on Nov. 20, a 17-10 Lehigh win in Bethlehem.

**Series Shift:** College football's most-played rivalry will see a slight adjustment to the schedule over the next four seasons. The teams, who played in Bethlehem, Pa. in 2023, will also play the 2024 installment at Lehigh's Goodman Stadium in a game originally slated for Easton.

The series will move back to Fisher Stadium for two straight contests in 2025 and 2026, when Lafayette undertakes its bicentennial celebration in the 2025-26 academic year in honor of the school's 1826 founding by the citizens of Easton. From 2027 on, the ledger will feature the matchup rotating between the two campuses located less than 20 miles apart.

Series MVP: Media members have voted on the game MVP since 1960. Soph. QB Dean DeNobile claimed the award in 2023 when he threw for three touchdowns and ran for another. OLB Billy Shaeffer won in 2022 after recording a 50-yard pick-six to go along with eight tackles and a fumble recovery. Jeffrey Kordenbrock '21 captured the honor in 2019 -- the first Leopard kicker since 1970 to win. Prior to that, Ross Scheuerman '15 was the last Leopard winner (2014), running for a school-record 304 yards to lead Lafayette to a 27-7 win at Yankee Stadium in Rivalry 150. There have been nine two-time winners: Jon Hurt (2005, 06) Brad Maurer (2004, 06), Tom Costello (1988, 89) and Erik Marsh (1992, 94) from Lafayette and Kim McQuilken (1972, 73), Marty Horn (1983, 85), Ron Jean (1998, 99), J.B. Clark (2008, 09) and Nick Shafnisky (2015, 16) from Lehigh. In the series, there have been co-MVP's twice (1976 and 2006).

**Rivalry Appearances:** Rivalry 159 marked the second appearance in the annual match-up for **John Troxell '94** as Lafayette's head coach with a 2-0 record. As an assistant coach from 2001-05, Troxell had a 3-2 record. As a player (1990-93), the 1994 alum was 1-3.

Leopard defensive coordinator **Mike Saint Germain '07** and cornerbacks coach **Jeff Sejour '07** were each 3-1 against Lehigh during their playing careers. Saint Germain can also claim a win at Yankee Stadium in 2014 as an assistant coach under Frank Tayani.

### Lafayette-Lehigh MVP

| 4050         | Al Bishmand (Labish), BB, Co.                                  |
|--------------|--|
| 1960         | Al Richmond (Lehigh), RB, Sr.                                  |
| 1961         | Boyd Taylor (Lehigh), RB, Sr.<br>Walt King (Lehigh), QB, Sr.   |
| 1962<br>1963 | Les Kish (Lehigh), QB, So.                                     |
| 1963         | George Hossenlopp (Lafayette), QB, Sr.                         |
| 1965         | Hal Yeich (Lehigh), RB, Sr.                                    |
| 1966         | Rick Craw (Lafayette), TB, Jr.                                 |
| 1967         | Art Renfro (Lehigh), LB, Sr.                                   |
| 1968         | Jim Petrillo (Lehigh), RB, So.                                 |
| 1969         | Don Diorio (Lehigh), RB, So.                                   |
| 1970         | Rick Nowell (Lafayette), WR/PK, Sr.                            |
| 1971         | Jack Rizzo (Lehigh), RB, Sr.                                   |
| 1972         | Kim McQuilken (Lehigh), QB, Jr.                                |
| 1973         | Kim McQuilken (Lehigh), QB, Sr.                                |
| 1974         | Joe Alleva (Lehigh), QB, Sr.                                   |
| 1975         | Joe Sterrett (Lehigh), QB, Sr.                                 |
| 1976         | Mark Jones (Lafayette), QB, Sr.                                |
|              | Rod Gardner (Lehigh), RB, Sr.                                  |
| 1977         | Mike Reiker (Lehigh), QB, Sr.                                  |
| 1978         | Steve Kreider (Lehigh), WR, Sr.                                |
| 1979         | Joe Rabuck (Lehigh), RB, So.                                   |
| 1980         | Mike Crowe (Lehigh), DE, Sr.                                   |
| 1981         | Frank Novak (Lafayette), QB, So.                               |
| 1982         | Jack Gatehouse (Lafayette), WR, Sr.                            |
| 1983         | Marty Horn (Lehigh), QB, So.                                   |
| 1984         | Jim Johnson (Lafayette), QB, Fr.                               |
| 1985         | Marty Horn (Lehigh), QB, Sr.                                   |
| 1986         | Bruce McIntyre (Lafayette), TB, Sr.                            |
| 1987         | Mark McGowan (Lehigh), QB, Jr.                                 |
| 1988         | Tom Costello (Lafayette), TB, Fr.                              |
| 1989         | Tom Costello (Lafayette), TB, So.                              |
| 1990         | Erick Torain (Lehigh), RB, Sr.                                 |
| 1991         | Glenn Kempa (Lehigh), QB, Sr.                                  |
| 1992         | Erik Marsh (Lafayette), TB, So.                                |
| 1993         | Scott Semptimphelter (Lehigh), QB, Sr.                         |
| 1994         | Erik Marsh (Lafayette), TB, Sr.                                |
| 1995         | Brian Klingerman (Lehigh), WR, Sr.                             |
| 1996         | Phil Stambaugh (Lehigh), QB, Fr.                               |
| 1997         | Rabih Abdullah (Lehigh), RB, Sr.<br>Ron Jean (Lehigh), RB, Jr. |
| 1998<br>1999 | Ron Jean (Lehigh), RB, Sr.                                     |
| 2000         | Matt Salvaterra (Lehigh), DB, So.                              |
| 2001         | Josh Snyder (Lehigh), WR, Sr.                                  |
| 2002         | Joe McCourt (Lafayette), TB, So.                               |
| 2002         | Jermaine Pugh (Lehigh), RB, Sr.                                |
| 2004         | Brad Maurer (Lafayette), QB, So.                               |
| 2005         | Jonathan Hurt (Lafayette), TB, Jr.                             |
| 2006         | Brad Maurer (Lafayette), QB, Sr.                               |
|              | Jonathan Hurt (Lafayette), TB, Sr.                             |
| 2007         | Rob Curley (Lafayette),QB, So.                                 |
| 2008         | J.B. Clark (Lehigh), QB, So.                                   |
| 2009         | J.B. Clark (Lehigh), QB, Jr.                                   |
| 2010         | Al Pierce (Lehigh), LB, Sr.                                    |
| 2011         | Chris Lum (Lehigh), QB, Sr.                                    |
| 2012         | Michael Colvin (Lehigh), QB, Sr.                               |
| 2013         | Drew Reed (Lafayette), QB, Fr.                                 |
| 2014         | Ross Scheuerman (Lafayette), TB, Sr.                           |
| 2015         | Nick Shafnisky (Lehigh), QB, Jr.                               |
| 2016         | Nick Shafnisky (Lehigh), QB, Sr.                               |
| 2017         | Brad Mayes (Lehigh), QB, Jr.                                   |
| 2018         | Dom Bragalone (Lehigh), TB, Sr.                                |
| 2019         | Jeffrey Kordenbrock (Lafayette), PK, Jr.                       |
| 20215        | Steven Stilianos (Lafayette), TE, Jr.                          |
| 2021F        | Jack DiPietro (Lehigh), RB, So.                                |
| 2022         | Billy Shaeffer (Lafayette), OLB, Sr.                           |
| 2022         | Dean DeNobile (Lafayette), QB, So.                             |
|              |  |

# DEPTH CHART • 11/20

### **OFFENSE**

|  |   | OFFENSE   |
|--|---|---|
| 16   | Dean DeNobile (6-1, 192, So.)   | All-PL 2nd Team; 3X PL POW; 4 TD (2 R, 2 P) vs. Mon.; threw 4 TD vs. BU; 29-44, 3 TD vs. Gate; Lehigh MVP (19-27, 3 TD, 1 Rush TD)  |
| 15   | Ryan Schuster (6-2, 208, So.)   | Started 4 games in '22, earning ROW in 1st 3 weeks; Starter out of camp in '22 & '23; Played in 3 g, including all but 2 series at SH;  |
| 14   | Ah-Shaun Davis (6-3, 214, Jr.)  | Started 8 G in 21, 2-time PL ROW; Played in 8G, starting last 5 of '22; threw for 3 TD vs. HC; Played at Duke, vs. BU   |
| 22   | Jamar Curtis (5-8, 164, So.)  | All-PL 1st Team; 7 100-yard games in '23 (8 career); , 28-143 vs. Mon.; 30-229, 2 TD at HC; DNP vs. Gate; 31-204 vs. For; 27-166, 3 TD at LU  |
| 28   | Jermaine Conyers (5-8, 193, Jr.)  | Started opener vs. SHU in 2022; 13-46 vs. Bucknell; 4-29 at SH; 8-24 at Duke; 8-43 TD vs. BU; DNP vs. Gate; 1 carry vs. For and 3 at LU   |
| 27   | Troy Bruce (5-8, 170, Fr.)  | All-state selection from Ala.; blocked punt vs. BU en route to PL ST POW; 8-98 with 71-yd TD at GT; 26-138 vs. Gate   |
| 7  | Carson Persing (5-7, 160, Fr.)  | 3X all-state; 225 rec. (5th in PIAA), 4,246, 60 TD (3rd in PIAA history); 6 starts; 6-59 TD vs. BU; 43-yd TD at HC; 7-66, TD vs. Gate   |
| 17   | Griffin Rooney (6-2, 203, Sr.)  | Played 11 g at WR, ST; at least 1 catch in 4 g; 29-yd rec. at Penn; had ST tackle at Duke and GT; 1-29 vs. Mon.; FR at Lehigh   |
| 86   | Elijah Steward (5-10, 171, So.)   | All-PL 2nd Team; 6-57 vs. Col.; TD vs. Mon.; 5-99 set up 2 TD at HC; 8-66, TD vs, Gate; 7-77, TD vs. For.; 5-91 at LU   |
| 13   | Devin Paige (5-5, 125, Fr.)   | 3-sport athlete in HS; Played 9 games at WR and ST; 2 rec., 13 yds. vs. BU, adding a 54-yard run; 27-yd TD at GT  |
| 19   | Chris Carasia (6-1, 184, Jr.)   | Started 11 G '22 (25-307, 2 TD); 2-15, TD at Duke; 2-41 vs. Col.; 6-52, TD vs. BU; 5-26 at PU; 2-41 at HC; 4-68, TD at LU   |
| 3  | Shaun Purvy (6-0, 165, Fr.)   | Named a Suburban One League 1st Team at RB; finished with 1,559 all-purpose yards; played in 5 games, mostly on ST  |
| 81   | Mason Gilbert (6-8, 254, Sr.)   | 3-time All-PL 1st Team; 15-174, TD in '22; Preseason All-PL in '23; 4-47 TD at PU; 5-71 vs. Gate; 3-29, TD at LU  |
| 89   | Dallas Holmes (6-2, 235, So.)   | Played in 3 games as a rookie, catching 2-32; significant reps in every game; 2-17 vs. BU; 53-yd TD at HC; 2-7 vs. For  |
| 68   | Ryder Langsdale (6-7, 287, Jr.)   | All-PL 2nd Team; Switched from DL to OL prior to '22; Int'l. Affairs major; started every game; tone setter on OL   |
|  |   | Easton native; All-EPC First-Team and all-area honors; 3-year starter; standout lacrosse player in HS; Econ. major  |
|  | · · · · /   |   |
|  |   | Started 11 games in '22, playing RG exclusively; Economics major from Md.; started every game as a fr. and soph.  Patriot League Academic Honor Roll selection in 2021, 2022; played in Sacred Heart game; Economics major from Ohio  |
|  | ,   |   |
|  |   | All-PL 1st Team; Played in 8 g with 4 starts in 21; started 10 of 11 games, moving from RT to C; started every game in 23 Did not play in any games in 2022; Played in 5 games with 3 starts at RG in first three games in 22; Econ. major from Md.   |
|  | · ,   |   |
|  | (, -, ,   | All-PL 1st Team; Started first 3 games of 22 at C before season-ending injury; started every game in 23   |
|  | . , , , , , , , , , , , , , , , , , , ,   | Saw action in 4 games in 22; 2-time tug-of-war team champ at student-athlete picnic; Integrative Engineering major from Md.  Played in 2 games as a rookie; PL Academic Honor Roll selection; Economics major from Jacksonville; started every game   |
|  |   | Played in 2 games as a rookie; PL Academic Honor Roll selection; Economics major from Jacksonville; started every game Played in 3 games as a sophomore; Economics major from Fla.; has split time with Collins; mainstay on PAT unit   |
| - 01   | Watthew Cheren (6 7, 202, 61.)  | Tayou in a games as a september, Economics major nom ria, mas spin and commo, mainday on the and  |
|  |   |   |
|  |   | DEFENSE   |
| 7  | Blamassi Meite (6-1, 255, Sr.)  | All-PL 1st Team; Played 11 G in '22; 3 T at SH, Duke; 4T, SK vs Mon.; 4T with 1.5 SK, safety at PU; 6T, 2.5 TFL at GT; 4T at LU   |
| 98   | , , ,   | 2-time All-Conf. 1st Team, All-West NJ 1-Team; All-South Jersey; 80 T, 15 TFL, 10 SK in 22; 1 T at SH; SK vs. Mon.  |
| 55   | ,   | Played in 2 games in '21, 6 games in '22; Economics major from NJ; started 9 games; 3 T at Duke, PU, vs. Gate; 6 T vs. Mon.   |
| 52   | Ahmir Crawley (5-11, 285, Fr.)  | 2-time All-MIAA 1st-Team; Baltimore Sun All-Metro; started SH game, added 2 T; missed 3 G with injury; 3T at HC; 2T vs. For   |
| 93   |   | PL Rookie of Year; All-PL 2nd Team; started 10 g; 3T & .5 SK vs. Col. for PL ROW; ; 3T, .5 SK at HC; 3T at GT; block FG vs Gate; 3T, SK vs. For   |
| 97   | Phillip Peiffer (6-5, 263, Jr.)   | Played 3 games in 1st 2 seasons; Int'l Affairs major from KY; 5T at SH, 4T at Duke; 2T, .5 SK at HC; 2T at GT, vs. Gate; 2 T at LU  |
| 54   | . , , ,   | Played 11 G in '22; blocked punt vs. PU; 5T at SH; 7T, 1.5 TFL vs. Col.; 4T, 2 SK vs. Mon.; 1.5 TFL vs. BU, PU; 7T vs. Gate   |
| 90   | Owen Ordonez (6-3, 219, So.)  | Played in 9 games, mostly on ST; finishing '22 with 3T, including 2 vs. W&M (9/17); career-high 5T at Duke;   |
| 21   |   | All-PL 1st Team; All-PL '19; LC-LU MVP; 2X PL DPOW; 9T, 3.5 SK, 5.5 TFL, FF vs. BU; 10T, 2 SK at PU; 7T, SK, 3 TFL vs. Gate; 8T vs. For   |
|  | , ,   | 26 career games; 11 g, 3 starts in 22; 30T, including 22 on runs in 22; 3T at Duke; Started vs. PU with 3T; 5T at GT; 3T vs. For  |
|  |   | Finished 22 with 48 T, 4.5 TFL; had 5+ T in 7 games; 7T vs. SH, Col., PU; 9T, SK, FF vs. Mon.; 5T at HC, 6T vs Gate; 5T at LU   |
|  | , ,   | Played in 4 games in '22; one of 46 Lafayette selections to the PL Academic Honor Roll; Played in 8 games; 2T at Duke   |
|  | , , , ,   | 3X All-PL 1st Team; Team's emotional leader; led the team with 92 T, including 7.5 TFL, 2.5 sacks in '22; 9 T at SH & Duke; 10 T at PU; 9 T, 2 QBH at HC; 5T at LU  |
|  | . , , , , , , , , , , , , , , , , , , ,   | Played 21 g in '21, '22; 3T at Duke, vs. Col.; 2T at HC; 4T at GT; 5T vs. Gate; career-high 6T vs. For; Strip sack at LU led to TD  |
|  |   | Started 10 games & finished '22 with 42 T, INT, 9 PBU; 4T at SH; 5T, FF at Duke; 5T, 2 PBU vs. BU; 5T at PU; 6T vs. For Played in 10 g in '22; ripped off a 98-yard return after a blocked PAT; registered INT vs. Col.   |
|  | *   | · · · · · · · · · · · · · · · · · · ·   |
|  |   | All-PL 1st Team; Captain; Started 11 g, 2nd on team in T (84); 12T at SH, 11 at Duke, 9 vs. Mon.; 6T, 2 INT at GT with 42-yd TD, INT at LU  |
|  | ,   | Saw action in 9 games in '22had tackle in 4 games; Patriot League Academic Honor Roll selection; 4T at Duke and HC  |
|  |   | Played 21 g entering '23; 18T in '22; 4T at SH & Duke; 3T vs. Col. and Mon.; 25-yd. INT vs. BU; 5T at HC; career-high 6T at GT  |
| 44   | , , , ,   | Made move from RB to DB prior to '23 season; 11 G in '22, finishing 3rd on the squad in ST tackles; Played 11 G   |
|  |   | 11 G, 1 start in '22 with 17 T, 15 unassisted; Played 10 G; 3 T, INT at SH; 3T vs. Mon., Gate; 5T vs. For.; Started at LU with 3T   |
| 35   | Jalen Edwards (5-11, 178, So.)  | Played in 3 games at WR and on ST; Made 1st career start at CB vs. For.; saw time at LU   |
|  |   |   |
|  |   | SPECIAL TEAMS   |
| 96   | Jack Simonetta (5-8, 155, Fr.)  | Elite 100 honoree; Two-time PL ST POW; 4 PAT vs. Mon.; 8 PAT vs. BU; 40-yd FG; 32 FG at HC; 37 & 22 FG vs. Gate; 24 FG vs. For; 7-7 PAT vs. LU  |
|  |   | Played in 11 G, handling punting and kickoff duties in '22; went 2-5 on FG in '22, a long of 30; 15-16 on PAT   |
|  | ·   | 11 games in '22, handling P and K; 39.9 ypp with 8 boots of 50-plus; career-long is 57 yds; 3-40.0 vs. Col.; 6-38.0 at PU   |
|  |   | Father played at Bucknell, NFL; punted 11 times for 364 yards (33.1 ypp) in 21; played in 3 games, averaging 45 ypp   |
|  | Dilaii i iciicacy (0-1, 200, 01.)   | Tatlet played at Bucklich, Nr E, pulled 11 tilles for 504 yards (55.1 ypp) in 21, played in 5 gaines, averaging 45 ypp  |
|  |   |   |
| 14   | Darren Wu (5-9, 150, Fr.)   | 2X All-South Jersey; handled kick-off duties in 9 g; averaging 54.2 ypk on 54 KO; 7-56.4 at HC; 6-61.0 at GT; 5-59.4 vs. For.   |
|  | Darren Wu (5-9, 150, Fr.)<br>Jakob Trestik (5-9, 183, Sr.)  | Averaged 51.4 ypk on 30 att. in '22; went 2-5 on FG in '22 with a long of 30; 15-16 on PAT; 4-55.2 at SH  |
| 14<br>37<br>27                               | Darren Wu (5-9, 150, Fr.)<br>Jakob Trestik (5-9, 183, Sr.)<br>Troy Bruce (5-8, 170, Fr.)  | Averaged 51.4 ypk on 30 att. in '22; went 2-5 on FG in '22 with a long of 30; 15-16 on PAT; 4-55.2 at SH  All-state; school record holder for rushing yards in a career; 1-27 at SH; 2-24 vs. Col.; 2-70 with long of 40 at HC  |
| 14<br>37                                     | Darren Wu (5-9, 150, Fr.)<br>Jakob Trestik (5-9, 183, Sr.)  | Averaged 51.4 ypk on 30 att. in '22; went 2-5 on FG in '22 with a long of 30; 15-16 on PAT; 4-55.2 at SH  |
| 14<br>37<br>27<br>34<br>25                   | Darren Wu (5-9, 150, Fr.) Jakob Trestik (5-9, 183, Sr.)  Troy Bruce (5-8, 170, Fr.) Kente Edwards (5-8, 187, Fr.)  Gabe DuBois (5-10, 172, Jr.)   | Averaged 51.4 ypk on 30 att. in '22; went 2-5 on FG in '22 with a long of 30; 15-16 on PAT; 4-55.2 at SH  All-state; school record holder for rushing yards in a career; 1-27 at SH; 2-24 vs. Col.; 2-70 with long of 40 at HC  All-state selection who was also a track star; ran for 2,169 career yards; returned 3 kicks for 47 yds vs. Gate  Started at CB in 10; finished 2022 with 42 T, INT, 9 PBU; returned one punt in 2022; 1-6 at SH; 1-8 vs. Col.; 1-25 vs. BU  |
| 14<br>37<br>27<br>34                         | Darren Wu (5-9, 150, Fr.) Jakob Trestik (5-9, 183, Sr.) Troy Bruce (5-8, 170, Fr.) Kente Edwards (5-8, 187, Fr.)  | Averaged 51.4 ypk on 30 att. in '22; went 2-5 on FG in '22 with a long of 30; 15-16 on PAT; 4-55.2 at SH  All-state; school record holder for rushing yards in a career; 1-27 at SH; 2-24 vs. Col.; 2-70 with long of 40 at HC  All-state selection who was also a track star; ran for 2,169 career yards; returned 3 kicks for 47 yds vs. Gate   |
| 14<br>37<br>27<br>34<br>25                   | Darren Wu (5-9, 150, Fr.) Jakob Trestik (5-9, 183, Sr.)  Troy Bruce (5-8, 170, Fr.) Kente Edwards (5-8, 187, Fr.)  Gabe DuBois (5-10, 172, Jr.)   | Averaged 51.4 ypk on 30 att. in '22; went 2-5 on FG in '22 with a long of 30; 15-16 on PAT; 4-55.2 at SH  All-state; school record holder for rushing yards in a career; 1-27 at SH; 2-24 vs. Col.; 2-70 with long of 40 at HC  All-state selection who was also a track star; ran for 2,169 career yards; returned 3 kicks for 47 yds vs. Gate  Started at CB in 10; finished 2022 with 42 T, INT, 9 PBU; returned one punt in 2022; 1-6 at SH; 1-8 vs. Col.; 1-25 vs. BU  |
| 14<br>37<br>27<br>34<br>25<br>86             | Darren Wu (5-9, 150, Fr.) Jakob Trestik (5-9, 183, Sr.) Troy Bruce (5-8, 170, Fr.) Kente Edwards (5-8, 187, Fr.) Gabe DuBois (5-10, 172, Jr.) Elijah Steward (5-10, 171, So.)   | Averaged 51.4 ypk on 30 att. in '22; went 2-5 on FG in '22 with a long of 30; 15-16 on PAT; 4-55.2 at SH  All-state; school record holder for rushing yards in a career; 1-27 at SH; 2-24 vs. Col.; 2-70 with long of 40 at HC  All-state selection who was also a track star; ran for 2,169 career yards; returned 3 kicks for 47 yds vs. Gate  Started at CB in 10; finished 2022 with 42 T, INT, 9 PBU; returned one punt in 2022; 1-6 at SH; 1-8 vs. Col.; 1-25 vs. BU  Played in 11 games with 6 starts as a rookie, leading the team in receiving; no punt returns in 2022; 1-6 at PU   |
| 14<br>37<br>27<br>34<br>25<br>86<br>21<br>54 | Darren Wu (5-9, 150, Fr.) Jakob Trestik (5-9, 183, Sr.)  Troy Bruce (5-8, 170, Fr.) Kente Edwards (5-8, 187, Fr.)  Gabe DuBois (5-10, 172, Jr.) Elijah Steward (5-10, 171, So.)  Billy Shaeffer (6-3, 232, Sr.) Tim O'Hearn (6-4, 252, Jr.)   | Averaged 51.4 ypk on 30 att. in '22; went 2-5 on FG in '22 with a long of 30; 15-16 on PAT; 4-55.2 at SH  All-state; school record holder for rushing yards in a career; 1-27 at SH; 2-24 vs. Col.; 2-70 with long of 40 at HC All-state selection who was also a track star; ran for 2,169 career yards; returned 3 kicks for 47 yds vs. Gate  Started at CB in 10; finished 2022 with 42 T, INT, 9 PBU; returned one punt in 2022; 1-6 at SH; 1-8 vs. Col.; 1-25 vs. BU Played in 11 games with 6 starts as a rookie, leading the team in receiving; no punt returns in 2022; 1-6 at PU  Speedy snapper and punt coverage player who has been a key ST contributor since his arrival; All-Patriot League in 2019 Played 11 games on ST and LB; 9 T with 3.5 tackles for loss on the season; blocked a punt vs. Princeton  |
| 14<br>37<br>27<br>34<br>25<br>86<br>21       | Darren Wu (5-9, 150, Fr.) Jakob Trestik (5-9, 183, Sr.)  Troy Bruce (5-8, 170, Fr.) Kente Edwards (5-8, 187, Fr.)  Gabe DuBois (5-10, 172, Jr.) Elijah Steward (5-10, 171, So.)  Billy Shaeffer (6-3, 232, Sr.)   | Averaged 51.4 ypk on 30 att. in '22; went 2-5 on FG in '22 with a long of 30; 15-16 on PAT; 4-55.2 at SH  All-state; school record holder for rushing yards in a career; 1-27 at SH; 2-24 vs. Col.; 2-70 with long of 40 at HC  All-state selection who was also a track star; ran for 2,169 career yards; returned 3 kicks for 47 yds vs. Gate  Started at CB in 10; finished 2022 with 42 T, INT, 9 PBU; returned one punt in 2022; 1-6 at SH; 1-8 vs. Col.; 1-25 vs. BU  Played in 11 games with 6 starts as a rookie, leading the team in receiving; no punt returns in 2022; 1-6 at PU  Speedy snapper and punt coverage player who has been a key ST contributor since his arrival; All-Patriot League in 2019  |
|  | 15<br>14<br>22<br>28<br>27<br>7<br>17<br>86<br>13<br>19<br>3<br>81<br>89<br>68<br>64<br>66<br>65<br>75<br>71<br>74<br>70<br>67<br>7<br>98<br>85<br>55<br>52<br>93<br>97<br>75<br>44<br>44<br>44<br>20<br>35<br>46<br>46<br>46<br>46<br>46<br>46<br>46<br>46<br>46<br>46<br>46<br>46<br>46 | 15 Ryan Schuster (6-2, 208, So.) 14 Ah-Shaun Davis (6-3, 214, Jr.) 22 Jamar Curtis (5-8, 164, So.) 28 Jermaine Conyers (5-8, 193, Jr.) 27 Troy Bruce (5-8, 170, Fr.) 7 Carson Persing (5-7, 160, Fr.) 86 Elijah Steward (5-10, 171, So.) 10 Devin Paige (5-5, 125, Fr.) 19 Chris Carasia (6-1, 184, Jr.) 3 Shaun Purvy (6-0, 165, Fr.) 81 Mason Gilbert (6-8, 254, Sr.) 82 Dallas Holmes (6-2, 235, So.) 83 Ryder Langsdale (6-7, 287, Jr.) 84 Sean Wilson (6-3, 255, Fr.) 85 Brian Baucia (6-2, 302, So.) 86 Brian Baucia (6-2, 302, So.) 87 Beau Bedard (6-3, 285, Sr.) 89 Dallas Holmses (6-6, 294, Sr.) 70 Reed Collins (6-5, 299, So.) 71 John Olmstead (6-6, 294, Sr.) 72 Spencer Adams (6-4, 347, So.) 73 Reed Collins (6-5, 299, So.) 74 Matthew Sherer (6-7, 282, Jr.) 75 Terell Cannon (6-5, 272, Jr.) 76 Ahmir Crawley (5-11, 285, Fr.) 77 Phillip Peiffer (6-5, 263, Jr.) 78 Jaylon Joseph (6-2, 240, Fr.) 79 Phillip Peiffer (6-5, 263, Jr.) 81 Tim O'Hearn (6-4, 252, Jr.) 82 Owen Ordonez (6-3, 219, So.) 83 Jaylon Joseph (6-1, 238, Sr.) 84 Preston Forney (6-1, 238, Sr.) 85 Ian Langan (6-3, 210, So.) 84 Preston Forney (6-1, 238, Sr.) 85 Gabe DuBois (5-10, 172, Jr.) 86 Jack Simonetta (5-8, 155, Fr.) 87 Jaylor Smallwood (6-2, 198, So.) 86 Jack Simonetta (5-9, 183, Sr.) 87 Jakob Trestik (5-9, 183, Sr.) 87 Jakob Trestik (5-9, 183, Sr.) |

<sup>\*</sup> denotes team captain | 2023 notes

| Shut out an opponent  | 6-0 vs. Sacred Heart, 9/3/2212-0 at Penn, 9/24/22  The Last Time a Lafayette  |
|---|---|
| Did not allow an effensive touchdown  | 12-0 at Pellit, 9/24/22   |
| Did not score an offensive touchdown  | 124-0 loss at Penn, 9/24/22 <b>team</b>   |
| Collected 500+ yards of offense   | 5/5 vs. Buckell 0/20/23   |
| Collected 500+ yards of offense   | 343 VS. Duckriell, 9/30/23<br>51/1 at No. 11/15 Holy Cross 10/21/23   |
| Scored 10-10 nointe   |   |
| Scored 50-59 points   |   |
| Scored 60+ points   | 64-0 vs. Lehigh 11/18/44  |
| Allowed 40-49 points  | 42-7 loss at Duke 9/9/23  |
| Scored 40-49 points Scored 60+ points Scored 60+ points Allowed 40-49 points Allowed 50-59 points | 56-40 vs. Sacred Heart 9/14/19  |
| Scored a defensive extra point  | vs. Princeton (Byron Johnson returned blocked PAT), 10/8/22William and Mary (return of blocked PAT), 9/20/14at Princeton, 10/7/23vs. Lehigh, 11/19/22 (taken intentionally) |
| Had an opponent score a defensive extra point   | William and Mary (return of blocked PAT) 9/20/14  |
| Recorded a safety   | at Princeton, 10/7/23   |
| Had an opponent record a safety   | vs. Lehigh. 11/19/22 (taken intentionally)  |
| Did not commit a turnover<br>Forced 5+ turnovers  | at Lehigh, 11/18/23   |
| Forced 5+ turnovers   | at Holy Cross (5), 11/9/19  |
| Committed 5+ turnovers Registered 5+ sacks Was sacked 5+ times                                    | vs. Géorgetown (7), 10/27/12  |
| Registered 5+ sacks   | at Princeton (7), 10/7/23   |
| Was sacked 5+ times   | at Fordham (5), 11/12/22  |
| Did not allow a sack  | at Lehigh, 11/18/23   |
| Was penalized 100+ yards  | vs. Harvard (101), 10/1/11  |
| Was not penalized   | Monmouth, 9/15/18   |
| Won in the final minute of regulation   | at Lehigh (17-16 - 28-yd FG run by Kordenbrock with 0:47 left), 11/23/19<br>Fordham (42-41 - TD with :28 remaining), 10/2/21  |
| Lost in the final minute of regulation  | Fordham (42-41 - TD with :28 remaining), 10/2/21  |
| Played an overtime game   | vs. Colgate (37-34 L), 11/4/23  |
| Won a game in overtime  | vs. Colgate (37-24). 11/5/11  |
| Won a game when trailing by 15+ points  | at Georgetown (24-23) after trailing 17-0 in first quarter, 10/30/21<br>Ranked 18th in AFCA FCS Coaches Poll and 20th in Stats Perform Poll on Nov. 20, 2023                |
| Was nationally ranked   | Ranked 18th in AFCA FCS Coaches Poll and 20th in Stats Perform Poll on Nov. 20, 2023  |
| Played a Top 25 team  | FCS at No. 11/15 Holy Cross, 10/21/23; FBS: at No. 21 Duke, 9/9/23  |
| Beat a Top 25 team  | at No. 11/15 Holy Cross (38-35), 10/21/23   |

The Last Time it Happened

| THE FOST HITTE II HOPPEH                          | Eu   |       |
|---|--|-------|
| 30-39 rushing attempts                            | Jamar Curtis (30-204 yds.) vs. Fordhad, 11/11/23                     |       |
| 40+ rushing attempts                              | Ross Scheuerman (45) vs. Lehigh, 11/22/14 in Yankee Stadium          |       |
| 100-199 yards rushing                             | Jamar Curtis (27-166) vs. Bucknell, 9/30/23                          |       |
| 100-199 yards rushing by an opponent              | Duke's Jordan Waters (11-112), 9/9/23                                |       |
| 200+ yards rushing                                | Jamar Curtis (31-204) vs. Fordham, 11/12/23                          |       |
| 200+ yards rushing by an opponent                 | Holy Cross' Matthew Sluka (330), 10/22/23                            |       |
| 2 players rush for 100+ yards                     | CJ Amill (133) and Selwyn Simpson (112) at Fordham, 10/27/18         |       |
| 2 opposing players rush for 100+ yards            | Air Force's Brad Roberts (25-111) and Micah Davis (4-101) 9/4/21     |       |
| 50-69-yard run                                    | Jamar Curtis (53) at Holy Cross, 10/21/23                            |       |
| 50-yard run by an opponent                        | Holy Cross' Matthew Sluka (70), 10/21/23                             |       |
| 70-yard+ run                                      | Jamar Curtis (72) vs. Fordham, 11/11/23                              |       |
| 4 rushing touchdowns                              | Jonathan Hurt vs. Georgetown, 11/11/06                               |       |
| 5 rushing touchdowns                              | Joe McCourt vs. Holy Cross 11/13/04                                  |       |
| 50+ vard pass                                     | Dallas Holmes (53) from Dean DeNobile at Holy Cross, 10/21/23        |       |
| 50+ yard pass by an opponent                      | Princeton's Blake Stenstrom to A.J. Barber (57), 10/7/23             |       |
| 4 passing touchdowns                              | Dean DeMobile vs. Rucknell 9/30/2023                                 |       |
| 5 passing touchdowns                              | Drew Reed (5) at Holy Cross 10/26/13                                 |       |
| 30 completions                                    | Soan O'Malloy (20) vs. Control Conn. State. 0/20/19                  |       |
| 300 yards passing                                 | Ab Chaup Davia (254) vs. Certhal Colli. State, 9/29/10               |       |
| 300 yards passing                                 | Eordham's Tim DoMorat (305), 10/2/21                                 |       |
| 400 yards passing by an opponent                  | Andrew Chain (400) at Stany Prock 0/24/44                            |       |
| 400 yards passing                                 | Andrew Shoop (400) at Story Brook, 9/24/11                           |       |
| 400 yards passing by an opponent.                 | Georgetown's Danny Lauter (428), 10/28/23                            | 10    |
| 100 yards rushing and 100 yards passing           | Keegan Shoemaker (124 rushing, 391 passing) vs. Sacred Heart, 9/14/1 | 19    |
| 100 yards receiving                               | Julius Young (9-102) vs. vvilliam & Mary, 9/17/22                    |       |
| 100 yards receiving by an opponent                | Colgate's Treyvhon Saunders (9-113), 11/4/23                         |       |
| 150 yards receiving                               | Julius Young (9-150) at Georgetown, 10/30/21                         |       |
| 200 yards receiving                               | Joe Ort (274, 10 rec.) vs. Georgetown, 11/11/06 (Lafayette record)   |       |
| 200 yards receiving by an opponent                | Georgetown's Jimmy Kibble (201 yds, 6 rec.), 10/28/23                |       |
| 10+ receptions                                    |  |       |
| Scored Three TDs                                  |  |       |
| 3 TD receptions                                   |  |       |
| 45-yard + field goal                              | Micah Pettit (49) vs. Bucknell, 10/9/21                              |       |
| 4 field goals in a game                           | Jacob Bissell (4-4) vs. Colgate, 11/7/15                             |       |
| Two-point conversion (passing)                    | Keegan Shoemaker from Nick Pearson vs. Penn, 9/28/19 (Philly Special | 1)    |
| Two-point conversion (rushing)                    |  |       |
| 5+ PATs   |  |       |
| 10+ punts   | Michael Turk (10), vs. Bucknell, 10/21/17                            |       |
| 70-yard+ punt                                     | Tom Kondash (79) vs. Holy Cross, 11/15/08                            |       |
| Punt returned for touchdown                       | CJ Amill (57 yds.) vs. Central Connecticut State, 9/29/18            |       |
| Opponent returned a punt for a touchdown          | Colgate's Daramy-Swaray (77 yards), 9/22/18                          |       |
| Kickoff returned for touchdown                    | Michael Hayes (93 yds.) vs. New Hampshire, 9/18/21                   |       |
| Opponent returned a kickoff for a touchdown       | Albany's Donovan McDonald (98 vards). 9/21/19                        |       |
| Fumble returned for touchdown                     | James Coscia (40 vds.) at Lehigh. 11/21/15                           |       |
| Opponent returned a fumble for a touchdown        | Lehigh's Maxie Davis (43 yards), 11/17/18                            |       |
| Interception returned for touchdown               |  |       |
| Opponent returned an interception for a touchdown | Quinn Osborne (18 yards) at William and Mary 9/11/21                 |       |
| Blocked punt returned for a touchdown             | Kyni Scott (0 yds ) at Penn 9/18/10                                  |       |
| Individual recorded three interceptions           | Horace Davis vs. Bucknell, 10/10/87                                  |       |
| Individual safety recorded                        | Blamassi Meite at Princeton 10/9/23                                  |       |
| Recorded 3+ sacks                                 | Rilly Shaeffer (3.5) vs. Rucknell 9/30/23                            |       |
| Forced two or more fumbles                        | Damon Washington (2) vs. Lehigh 1/10/21                              |       |
| Blocked field goal attempt                        | laylon Joseph vs. Colgate 11/11/23                                   |       |
| Had a field goal attempt blocked                  | at Georgetown, 10/30/21  |       |
| Blocked a PAT                                     | Molik Hamm at Princeton 10/9/22                                      |       |
| Hod a DAT blocked                                 | Incorp Piccoll vo. Monmouth, 0/15/19                                 |       |
| Had a PAT blocked                                 |  |       |
| Blocked a punt                                    |  | -t ^  |
| Had a punt blocked                                | at Colgate, 11/5/22 maroon text deno                                 | nes 2 |

### GAME 1 LAFAYETTE 19 SACRED HEART 14

FAIRFIELD, Conn. - Sophomore Jamar Curtis ran for 181 yards and a touchdown, propelling Lafayette to a 19-14 win over Sacred Heart.

For the second straight season, Lafayette needed a defensive stand to hold off the Pioneers, and the defense's repeat performance did not disappoint. Sophomore Taylor Smallwood picked off a fourth-down pass with 1:40 left in the game with Sacred Heart threatening from the five-yard line.

The Leopards took over and Curtis' 47-yard run put the Leopards in the win column. He had 19

carries for 181 yards (both career highs) and a touchdown, including 115 yards in the first half (which

matched Sacred Heart's final game total).

The Leopards scored on their first offensive possession of the 2023 season, putting together an eight-play, 86-yard drive. Curtis, the Leopards' leading rusher from 2022, ran five times for 71 yards on the drive and finished off the scoring march with a breakaway 28-yard touchdown run. Rookie **Jack Simonetta** added the PAT for the 7-0 lead six minutes into the game.

A turnover appeared to shift the momentum toward the hosts' side. Soph. QB Ryan Schuster hit TE Mason Gilbert for nine yards, but the Pioneers dislodged the ball and took over at the Lafayette 40. The Leopards' defense was up to the task. Freshman Michael Vaughn and junior Phillip Peiffer recorded back-to-back sacks and forced a 36-yard field goal that went wide right. Lafayette led 7-0 at the end of the first quarter

Two and half minutes into the second quarter, the Leopards extended the lead to 13-0. Curtis had 19 rushing and 11 receiving yards on the drive and was aided by 17 rushing yards from junior **Jermaine Conyers**. On the scoring play, Schuster faked the handoff to Conyers, and slid off the left tackle and in

Sacred Heart got on the scoreboard just before the end of the first half. Jalen Madison bounced off a couple of would-be tacklers to run it in from 17 yards out. Despite the score on the drive, Lafayette's defense held Sacred Heart's running game in check, limiting the Pioneers to 31 yards in the opening 30

minutes. Curtis' 115 rushing yards eclipsed his single-game high from 2022 (108 vs. Lehigh on Nov. 19). The 13-7 halftime advantage held through the end of the third quarter and as the Pioneers missed a second field goal, a 23-yarder midway through the session.

At 11:41 in the fourth, Sacred Heart took its first lead of the game on Cade Pribula's 11-yard pass to Ethan Hilliman in the corner of the endzone. The PAT was good and Sacred Heart lead 14-13. After the score, the Leopards went to sophomore **Dean DeNobile** at quarterback and junior **Nahjee** 

Adams at running back. A 24-yard screen pass to Adams kept the drive moving, and then a DeNobile 21-yard scramble took the Leopards to the one-yard line. A one-yard run off tackle by Adams gave the Maroon and White a 19-14 advantage on Adams' first career score.

Lafayette went for two, as DeNobile completed a pass to Smith, but Lafayette was whistled for offen-sive pass interference, negating the try. Lafayette's second pass attempt went incomplete and Lafayette led 19-14 with 7:24 left.

On the ensuing kickoff, Sacred Heart's Jon Moccia tore off a 47-yard return and Leopards' kicker Jakob Trestik saved a score by knocking him out of bounds just inside Leopard territory. The Pioneers picked up a 3rd-and-9 at the Lafayette 45-yard line with an 11-yard completion. Then, Malik Grant's 14-yard run took SHU to the four-yard line.

On the next snap, junior Terrell Cannon and freshman Jaylon Joseph stopped Grant for no gain. The Pioneers went to Grant again and seniors **Billy Shaeffer** and **Blamassi Meite** stuffed Grant for a loss. It was junior safety **Saiku White's** turn on third down and he stopped Pribula for no gain. After a Lafayette timeout, Sacred Heart went back to the pass, setting up Smallwood's game-changing inter-

ception with 1:40 left.
Smallwood smartly knelt down for the touchback and the Leopards took over. Two plays later Curtis' 47-yard run ended the suspense.

Defensively, White had a team-best 12 tackles while senior LB **Marco Olivas** added nine. Senior LB Preston Forney contributed 3.5 tackles for loss and seven stops while Vaughn had a pair of sacks.

### Lafayette (1-0) Sacred Heart (0-1) 0 14

| TEAM         | Qtr. | Time  | Scoring Play                           | PAT                        | Drive | TOP  |
|--------------|------|-------|--|----------------------------|-------|------|
| Lafayette    | 1st  | 09:00 | J. Curtis 28 yd rush                   | J. Simonetta kick          | 7-86  | 3:59 |
| Lafayette    | 2nd  | 12:28 | R. Schuster 4 yd rush                  | J. Simonetta kick          | 9-80  | 4:13 |
| Sacred Heart | 2nd  | 01:28 | J. Madison 17 yd rush                  | S. Renzi kick              | 10-51 | 5:29 |
| Sacred Heart | 4th  | 11:41 | E. Hilliman 11 yd pass from C. Pribula | S. Renzi kick              | 10-41 | 3:34 |
| Lafayette    | 4th  | 07:24 | N. Adams 1 yd rush                     | DeNobile to Steward failed | 8-75  | 4:17 |

|                         | Lafayette | Sacred Heart |
|-------------------------|-----------|--------------|
| First Downs             | 20        | 18           |
| Rushing                 | 35-223    | 39-115       |
| Net Yards Passing       | 69        | 139          |
| Passes Comp-Att-Int     | 8-15-1    | 17-28-1      |
| Total Net Yards         | 292       | 254          |
| Offensive Plays         | 50        | 67           |
| Fumbles/Lost            | 1/1       | 2/0          |
| Third-down conversions  | 3/9       | 8/17         |
| Fourth-down conversions | 1/1       | 2/3          |
| Penalties/Yards         | 7/65      | 8/73         |
| Punts/Average           | 4/35.0    | 4/45.5       |

Rushing — LC: Curtis 19-181, Conyers 4-29, DeNobile 2-28, Adams 1-1, Schuster 7-(-12) SH: Grant 21-64, Madison 9-48, Pribula 8-3, Leigh 1-0

Passing - LC: Schuster 6-12-1 for 40 yds, DeNobile 2-3-0 for 29 yards; SH: Pribula 17-28-1 for 139 yds

Receiving — LC: Curtis 2-18, Steward 2-7, Adams 1-24, Gllbert 1-9, Carasia 1-6, Persing 1-5 SH: Rhoades 4-32, HIlliman 4-28, Kwarteng 3-24, Haskett 2-15, Grant 1-19, Leigh 1-11, Pasmeg 1-6, Madison 1-4

### **GAME 2 LAFAYETTE** 7 **DUKE (NO. 21)** 42

**DURHAM, N.C. –** No. 21 Duke pulled away from Lafayette in the second half, finishing with a 42-7 final on a rainy night at Wallace Wade Stadium.

The Leopards and Blue Devils traded scores in the first quarter. Duke, coming off a win over No. 9 Clemson, took the opening possession and put together an eight-play, 68-yard drive over 3:48 to lead 7-0. Riley Leonard's 19-yard pass to Jalon Calhoun accounted for the score.

When the Leopards got the ball for the first time, the offense was ready. With sophomore **Dean DeNobile** under center, Lafayette engineered a 13-play, 75-yard scoring march. Lafayette possessed the ball for 9:15, as DeNobile completed five passes for 42 yards and ran for 11 more.

Sophomore Jamar Curtis, coming off a 181-yard running day in the opener, added 24 yards on the drive that DeNobile capped with a 12-yard pass to **Chris Carasia**. Rookie **Jack Simonetta** tacked on the PAT, and the game was tied at 7-7 at the end of the first quarter.

Duke (2-0) regained the lead when the second quarter started. Jordan Waters ran in a touchdown

from five yards out and gave Duke a 14-7 lead with 12:45 left in the half.

The Leopards (1-1) continued to possess the ball on their next drive, running nearly seven minutes off the clock on a 10-play, 51-yard march. The drive ended abruptly on fourth down at the Duke 24-yard line. The offense was ruled inch short of a first down after the official measurement and a replay review. The Blue Devils punched in another score right before the end of the first half to lead 21-7 following

a 16-yard run by Waters (11-112).

In the second half, the rains came and the teams played in a downpour for the bulk of the third quarter. Jaquez Moore and Henry Belin each added scores as the hosts pulled away

Junior safety Saiku White continued his solid defensive play, finishing with 11 tackles while fellow co-captain Marco Olivas added nine.

| Lafayette (1-1) | 7 | 0  | 0  | 0 | 7  |
|-----------------|---|----|----|---|----|
| Duke (2-0)      | 7 | 14 | 14 | 7 | 42 |

| TEAM      | Qtr. Time | Scoring Play                           | PAT               | Drive | TOP  |
|-----------|-----------|--|-------------------|-------|------|
| Duke      | 1st 11:31 | J. Calhoun 16 yd pass from R. Leonard  | T. Pelino kick    | 8-68  | 3:26 |
| Lafayette | 1st 04:11 | C. Carasia 12 yd pass from D. DeNobile | J. Simonetta kick | 13-75 | 7:20 |
| Duke      | 2nd 12:45 | J. Waters 5 yd rush                    | T. Pelino kick    | 9-70  | 4:27 |
| Duke      | 2nd 01:17 | J. Waters 16 yd rush                   | T. Pelino kick    | 9-76  | 4:36 |
| Duke      | 3rd 07:52 | J. Moore 39 yd rush                    | T. Pelino kick    | 8-84  | 3:48 |
| Duke      | 3rd 01:50 | H. Belin IV 1 yd rush                  | T. Pelino kick    | 4-60  | 2:13 |
| Duke      | 4th 13:45 | J. Moore 5 yd pass from H. Belin IV    | T. Pelino kick    | 5-53  | 2:17 |

|                         | Lafayette | Duke    |
|-------------------------|-----------|---------|
| First Downs             | 14        | 29      |
| Rushing                 | 33-126    | 45-261  |
| Net Yards Passing       | 87        | 254     |
| Passes Comp-Att-Int     | 9-18-2    | 20-21-0 |
| Total Net Yards         | 213       | 515     |
| Offensive Plays         | 51        | 66      |
| Fumbles/Lost            | 0-0       | 1-1     |
| Third-down conversions  | 4-11      | 5-8     |
| Fourth-down conversions | 1-2       | 2-3     |
| Penalties/Yards         | 6-74      | 4-25    |
| Punts/Average           | 4-38 2    | 0-0     |

Rushing — LC: Curtis 10-40, DeNobile 6-28, Conyers 8-24, Bruce 3-19, Adams 6-15 DU: Waters 11-112, Moore 10-72, Jones 9-33, Boyd 6-16, Leonard 4-13, Bates 3-8, Belin IV 2-7

Passing — LC: DeNobile 9-17-2 for 87 yds, Davis 0-1-0 for 0 yds; DU: Leonard 12-12-0 for 136 yrds, Belin IV 8-8-0 for 118 yds

Receiving — LC: Steward 4-37, Gilbert 2-23, Carasia 2-15, Smith 1-12; DU: Moore 4-84, Calhoun 4-38, Hagans 3-39, Dalmolin 2-27 Robertson 2-16 Bowen-Sims 2-16 Moore 1-18 Taylor 1-14 Wall 1-2

### **GAME 3 LAFAYETTE** 24 COLUMBIA 3

**EASTON, Pa. –** Lafayette turned in its best offensive performance to date, racking up 392 yards of total offense on the way to a 24-3 final over Columbia at Fisher Stadium.

Sophomore running back Jamar Curtis registered his second 100-yard rushing game of the season, churning out 145 yards on 20 carries with a pair of touchdowns. Junior RB Nahjee Adams and sophomore Dean DeNobile added 61 and 20 rushing yards, respectively. DeNobile made his second straight start at quarterback and finished 15-of-22 for 149 yards in the air.

Nine minutes into the game, Columbia took an early 3-0 lead when Hugo Merry con-

verted a 42-yard field goal try on the Lions' second possession of the game.

On the ensuing Leopards' drive, the Maroon and White offense got things going. Facing a 3rd-and-15 near midfield, DeNobile completed a pair of passes to Curtis for 12 and seven yards to pick up the first down. Five plays later, Curtis ran the ball up the middle in for a six-yard touchdown. The sophomore accounted for 43 rushing yards on the drive which was capped by Jack Simonetta's PAT. Lafayette led 7-3 at 12:54 in the second quarter and did not relinquish the lead.

Fight minutes later. Lafavette extended its lead to 14-3. At the Columbia 33-yard line Adams looked as if he had been stopped at the line of scrimmage, but kept his feet, spun off the pile and broke away for a 32-yard gain before being upended at the one-yard line. A play later, DeNobile and company rammed the ball in for a one-yard score, taking the Leopards into halftime.

In the second half, the Lafayette offense created some breathing room. DeNobile hit junior WR **Chris Carasia** for a 30-yard pass to midfield. Five plays later Curtis ran in his second TD of the game, carrying it in from 29 yards out for the 21-3 lead.

Just before the end of the third quarter, Lafayette recorded its first turnover of the game when soph. DB **Byron Johnson** intercepted Columbia QB Caden Bell. A 16-yard **Jermaine Conyers** rush set up a 34-yard field goal by Simonetta that extended the Leopards' lead to

24-3 with 14:14 left in the game.

That score held as the final as Lafayette knelt down in the final minute just short of the endzone. The Leopards enjoyed an 11-minute advantage in time of possession. Perhaps most telling was their performance on third down, as the Leopards converted 9-of-17 and were 3-for-3 on fourth down.

Defensively, Lafayette limited Columbia to 157 yards of total offense and 2-of-11 on third down. Senior LB **Marco Olivas** was flying all over the field on Saturday, making seven tackles with 1.5 sacks, joining fellow linebacker **Preston Forney** with seven stops, while Tim O'Hearn contributed six stops.

### Lafayette (2-1) Columbia (0-1)

| TEAM      | Qtr. Time | Scoring Play                  | PAT               | Drive | TOP  |
|-----------|-----------|-------------------------------|-------------------|-------|------|
| Columbia  | 1st 6:00  | H. Merry 42 yd field goal     |                   | 10-37 | 3:30 |
| Lafayette | 2nd 12:54 | J. Curtis 6 yd run            | J. Simonetta kick | 17-85 | 8:06 |
| Lafayette | 2nd 04:31 | D. DeNobile 1 yd run          | J. Simonetta kick | 6-55  | 2:35 |
| Lafayette | 3rd 03:03 | J. Curtis 29 yd run           | J. Simonetta kick | 8-80  | 3:57 |
| Lafayette | 4th 14:14 | J. Simonetta 34 yd field goal |                   | 7-24  | 2:32 |

|                         | Lafayette | Columbia |
|-------------------------|-----------|----------|
| First Downs             | 19        | 11       |
| Rushing                 | 51-239    | 31-70    |
| Net Yards Passing       | 133       | 67       |
| Passes Comp-Att-Int     | 14-21-0   | 10-26-1  |
| Total Net Yards         | 372       | 137      |
| Offensive Plays         | 72        | 57       |
| Fumbles/Lost            | 1-1       | 1-0      |
| Third-down conversions  | 9-16      | 2-12     |
| Fourth-down conversions | 3-3       | 1-5      |
| Penalties/Yards         | 3-20      | 5-20     |
| Punts/Average           | 3-40      | 4-47.8   |

Rushing — LC: Curtis 19-141, Adams 10-61, DeNobile 12-20, Conyers 3-15, Bruce 3-10, Steward 1-8, Schuster 1-1; CU: Giorgi 18-73, Terry II 3-7, Edwards 4-3, Bell 6-(-13)

Passing — LC: DeNobile 14-21-0 for 133 yds; CU: Bell 9-24-1 for 83 yds, Goodwin 0-1-0 for 0 yds, Roussos 1-1-0 for -16

Receiving - LC: Steward 6-57, Carasia 2-41, Curtis 2-19, Persing 2-8, Gilbert 1-8, Rooney 1-0; CU: Jenkins 3-41, Canty 3-33, Edwards 1-8, Miller 1-7, Meyer 1-(-6), Dougherty 1-(-16)

### **GAME 4 LAFAYETTE** 28 20 MONMOUTH

**EASTON, Pa. –** Soph. QB **Dean DeNobile** threw two touchdowns and ran for two more to spur Lafayette to a 28-20 win over Monmouth on a rainy afternoon at Fisher Stadium.

The Leopards improved to 3-1 with the win over the CAA opponent, a mark Lafayette last reached in 2012.

Lafayette's second straight win was sparked by the running game, as the Leopards racked up 206 yards. Soph. Jamar Curtis churned out his third 100-plus yard rushing game of the season, carrying 28 times for 143 yards. The Waldorf, Md. is averaging 128 yards per game. Making his third start of the season, DeNobile ran for 50 yards of his own with two

On the other end of the field, Lafayette's defense limited Monmouth's running game to 59 yards led by junior S **Saiku White** and senior LB **Preston Forney** with nine tackles apiece. Lafayette rang up a season-high seven sacks (the most since 2021).

It was a low-scoring first quarter made up of three possessions, with each team managing a score. Monmouth got on the board first thanks to a 47-yard field goal seven minutes

The Leopards answered with a lengthy drive that covered 13 plays on 75 yards. On 2nd-and-8 at the Monmouth nine-yard line, DeNobile made a perfect back-shoulder throw to soph. WR Elijah Steward. He brushed off a defender and reeled in a one-handed grab for his first touchdown of the season.

Just before the end of the first quarter, the Leopards forced the first turnover of the game. Forney dislodged the ball from the Hawks' Jaden Shiren, and the Leopards took over near midfield. On the resulting drive, Lafayette moved the ball on the ground as Curtis accounted for 47 yards. DeNobile finished off the scoring march with a one-yard push and a little help from his friends. The Leopards led 14-3 with 8:23 left in the half.

Monmouth added a 36-yard field goal as time expired and the Leopards led 14-6 at

As the second half opened, the Leopard defense stopped the Hawks on the opening drive and forced a punt. When the offense took over, DeNobile moved the ball through the air, connecting with seniors Mason Gilbert (24 yards) and Griffin Rooney (29 yards) down to the Monmouth nine-yard line. Two plays later, DeNobile scurried in from three yards out for the 21-6 lead at 9:50 in the third.

With two minutes left in the third quarter, Monmouth trimmed its deficit to one score Marquez McCray hit Dymere Miller for a 20-yard TD and a two-point conversion that made the score 21-14.

Lafayette created some breathing room three minutes into the final quarter. Curtis contributed 49 yards to get the Leopards' final scoring drive going, eventually leading to an eight-yard touchdown from DeNobile to junior WR Chris Carasia. Lafayette led 28-14.

Monmouth put together a 16-play, 80-yard drive that made it 28-21 with two minutes left in the game. The ensuing onside kick went out of bounds, but the Maroon and White offense went three-and-out, leaving Monmouth with the ball with 1:39 left.

Freshman Jaylon Joseph and junior Tim O'Hearn helped the defense put away the

game with sacks as the game went final

### Lafayette (3-1) 28 Monmouth (1-3) 20

| TEAM      | Qtr. | Time  | Scoring Play                          | PAT               | Drive | TOP  |
|-----------|------|-------|---------------------------------------|-------------------|-------|------|
| Monmouth  | 1st  | 8:05  | M. Calton 47 yd field goal            |                   | 10-16 | 5:32 |
| Lafayette | 1st  | 00:53 | E. Steward 9 yd pass from D. DeNobile | J. Simonetta kick | 13-75 | 7:12 |
| Lafayette | 2nd  | 08:23 | D. DeNobile 1 yd run                  | J. Simonetta kick | 12-45 | 6:37 |
| Monmouth  | 2nd  | 00:00 | M.Calton 36 yd field goal             |                   | 11-79 | 1:56 |
| Lafayette | 3rd  | 09:50 | D. DeNobile 3 yd run                  | J. Simonetta kick | 8-85  | 3:04 |
| Monmouth  | 3rd  | 02:03 | D. Miller 20 yd pass from M. McCray   | J. Neri pass      | 5-36  | 2:03 |
| Lafayette | 4th  | 12:41 | C. Carasia 8 yd pass from D. DeNobile | J. Simonetta kick | 10-74 | 4:22 |
| Monmouth  | 4th  | 02:41 | D. Miller 2 yd pass from M. McCray    |                   | 16-80 | 6:18 |

|                         | Lafayette | Monmouth |
|-------------------------|-----------|----------|
| First Downs             | 19        | 19       |
| Rushing                 | 48-206    | 36-59    |
| Net Yards Passing       | 234       | 110      |
| Passes Comp-Att-Int     | 10-14-0   | 21-33-0  |
| Total Net Yards         | 293       | 316      |
| Offensive Plays         | 69        | 62       |
| Fumbles/Lost            | 2-2       | 0-0      |
| Third-down conversions  | 6-16      | 7-13     |
| Fourth-down conversions | 3-5       | 1-2      |
| Penalties/Yards         | 10-60     | 5-39     |
| Punts/Average           | 3-52.3    | 4-39.2   |

Rushing — LC: Curtis 28-143, DeNobile 12-50, Convers 5-7, Adams 2-6, Holmes 1-0; MU: Shirden 16-41, Ntoh 4-19, Nelson 4-12. Barnes 1-4. McCrav 11-(-17)

Passing — LC: DeNobile 10-14-0 for 110 yds; MU: McCray 21-32-0 for 234 yds

Receiving — LC: Rooney 1-29, Gilbert 1-24, Carasia 2-20, Persing 3-19, Steward 1-9, Conyers 1-6, Curtis 1-3; MU: Miller 10-121, Kearney 3-46, Neri 1-17, Shirden 2-16, Green 2-16, Ntoh 1-13, Castorina 1-6, Caviness 0-0, Nelson

# GAME 5 LAFAYETTE 56 BUCKNELL 22

**EASTON, Pa.** – Lafayette erupted for 42 first-half points and ran away to a 56-22 victory over Bucknell in the Patriot League opener at Fisher Stadium.

The offense stood out on Homecoming Weekend, propelling Lafayette to a 4-1 mark for the first time since 2009 while giving Leopard head coach John Troxell his 100th career head-coaching win.

Four different players scored for the Maroon and White in the opening half. Soph. RB **Jamar Curtis** accounted for two of the scores, including the initial touchdown of the game on a 10-yard run at 5:44 in the first. Curtis finished the day with 10 carries for 106 yards, his fourth 100-yard rushing game of the season.

After a quick defensive stop, the offense was back on the field. A 54-yard rush by freshman wide receiver **Devin Paige** set up the next score that came via a one-yard run by junior RB **Jermaine Conyers** for a 14-0 lead at the end of the first quarter.

At the beginning of the second quarter, freshman **Troy Bruce** blocked a punt and the Leopards took over near midfield. Four plays later soph QB **Dean DeNobile's** quick strike to rookie WR **Carson Persing** for 30 yards gave Lafayette a 21-0 lead 1:10 into the second

The Leopards added three more touchdowns in the half, with two coming on five-and eight-yard strikes from DeNobile to soph. WR **Chris Carasia** and Curtis. DeNobile (16-of-23 for 22, 4 TD) added one more scoring connection just before the half, finding sophomore **Elijah Steward** for a 63-yard catch, run and score. **Jack Simonetta's** PAT was true and Lafayette led 42-12 at halftime.

The Leopards tacked on two more touchdowns in the second half and were never really threatened, winning their second straight and sixth out of the last seven meetings vs. the Bison. Freshman **Kente Edwards** managed a two-yard TD run and classmate **Ethan Weber** finished off things with a nine-yard score as the Leopards rang up their most points since 2009

Perhaps overshadowed was the Leopards' performance on the defensive side of the ball. Senior LB **Billy Shaeffer** had a nine-tackle effort that included 3.5 sacks. The Leopards finished with seven sacks on the afternoon for the second straight game with **Jaylon Joseph** and **Blamassi Meite** each adding one and **Tim O'Hearn** and **Michael Vaughn** combining for another. Lafayette's defense stifled the Bucknell running game, holding the Bison to minus-24 yards on 22 carries while limiting them to 6-of-15 on third down.

Lafayette (4-1, 1-0) 14 28 7 7 56 Bucknell (1-3, 0-1) 0 12 0 10 22

| TEAM      | Qtr. Time | Scoring Play                                  | PAT               | Drive | TOP  |
|-----------|-----------|---|-------------------|-------|------|
| Lafayette | 1st 05:44 | J. Curtis 10 yd run                           | J. Simonetta kick | 10-76 | 3:35 |
| Lafayette | 1st 02:08 | J. Conyers 1 yd run                           | J. Simonetta kick | 4-83  | 1:38 |
| Lafayette | 2nd 13:50 | C. Persing 30 yd pass from D. DeNobile        | J. Simonetta kick | 4-42  | 1:02 |
| Lafayette | 2nd 10:01 | C. Carasia 5 yd pass from D. DeNobile         | J. Simonetta kick | 7-20  | 2:30 |
| Bucknell  | 2nd 08:07 | C. Bennett 3 yd run                           |                   | 6-75  | 1:54 |
| Lafayette | 2nd 05:58 | J. Curtis 8 yd pass from D. DeNobile          | J. Simonetta kick | 5-73  | 2:09 |
| Bucknell  | 2nd 02:40 | E. Weatherly 26 yd pass from R. Rucker        |                   | 12-77 | 3:18 |
| Lafayette | 2nd 01:10 | E. Steward 63 yd pass from D. DeNobile        | J. Simonetta kick | 3-75  | 1:30 |
| Lafayette | 3rd 01:42 | K. Edwards 2 yd run                           | J. Simonetta kick | 7-41  | 3:46 |
| Bucknell  | 4th 10:45 | M. Schearer 29 yd field goal                  |                   | 8-69  | 3:11 |
| Lafayette | 4th 02:18 | E. Weber 9 yd run                             | J. Simonetta kick | 11-75 | 8:27 |
| Bucknell  | 4th 01:05 | D. Anderson 36 vd pass from N. Semptimphelter | M. Schearer kick  | 6-61  | 1:13 |

|                         | Lafayette | Bucknell |
|-------------------------|-----------|----------|
| First Downs             | 28        | 22       |
| Rushing                 | 47-316    | 22-(-24) |
| Net Yards Passing       | 229       | 333      |
| Passes Comp-Att-Int     | 16-24-0   | 31-49-1  |
| Total Net Yards         | 545       | 309      |
| Offensive Plays         | 71        | 71       |
| Fumbles/Lost            | 0-0       | 1-0      |
| Third-down conversions  | 8-12      | 6-15     |
| Fourth-down conversions | 1-1       | 0-1      |
| Penalties/Yards         | 7-82      | 9-58     |
| Punts/Average           | 3-35      | 4-35.5   |

Rushing — LC: Curtis 10-106, Paige 2-56, Conyers 8-43, Edwards 8-42, Bruce 6-33, Weber 4-28, DeNobile 7-10; BU: Neel 1-3, Pearson 1-0, Bennett 6-(-5), Weatherly 1-(-8), Rucker (13-(-14)

Passing — LC: DeNobile 16-23-0 for 229 yds, Davis 0-1-0 for 0 yds; BU: Rucker 28-44-1 for 282 yds, Semptimphelter 3-5-0 for 51 yds

Receiving — LC: Steward 1-63, Persing 3-59, Carasia 6-52, Holmes 1-17, Paige 2-13, Rooney 1-11, Curtis 1-8, Gilbert 1-6, Purvy 0-0; BU: Weatherly 7-107, Gary 6-76, Anderson 2-42, Bennett 5-40, Harris 5-34, Cadden 1-11, Tait 1-8, Kreinbucher 2-8, Brown 1-4, Neel 1-3, Ayungo 0-0

# GAME 6 LAFAYETTE 12 PRINCETON 9

**PRINCETON, N.J. – Blamassi Meite's** safety with 1:57 left in regulation sealed the Leopards' 12-9 win over Princeton on a rainy, but joyous, afternoon at Princeton Stadium.

Lafayette improves to 5-1, its best mark since 2009, and eclipses the program win total from each of the last eight seasons. The Leopards finish their non-league slate with a 4-1 mark, snapping a 12-game series win streak for the Tigers.

Playing in his home state, soph. QB **Dean DeNobile** completed 20-of-28 for 177 yards and a touchdown. Soph. RB **Jamar Curtis** carried 22 times for 83 yards against a formidable Princeton run defense. On defense, seniors **Billy Shaeffer** and **Marco Olivas** registered 10 tackles apiece with Shaeffer accumulating three tackles for loss with two sacks and a forced fumble. The Leopards had seven sacks for the third straight game. The defense stifled the Princeton run game, holding the Tigers to three yards while limiting them to 3-of-13 on third down

to 3-of-13 on third down.

The teams traded field goals on the opening possessions of the game. DeNobile's 36-yard toss to Elijah Steward set up a 40-yard field goal for Jack Simonetta (the longest kick of his career)

of his career).

Princeton responded with a drive comprised mostly of passing, including a 43-yarder from Blake Stenstrom to A.J. Barber. When the Lafayette defense settled in, the Leopards forced a 29-yard field goal that tied the game 3-3.

Princeton took its first lead before the end of the first quarter. Stenstrom hit Barber for 57

Princeton took its first lead before the end of the first quarter. Stenstrom hit Barber for 57 yards to set up an 11-yard TD pass to Luke Collella in the corner of the endzone where he was able to get one foot down on a leaping grab. The Tigers missed the PAT and led 9-3.

was able to get one foot down on a leaping grab. The Tigers missed the PAT and led 9-3.

The Leopards grabbed the lead just before intermission, taking over inside the Princeton half following a punt. A DeNobile to **Mason Gilbert** connection converted a 3rd-and-7 and kept the scoring drive alive. The Leopards faced a 4th-and-5 at the Princeton 15-yard line and Leopard head coach John Troxell sent a message to his team, eschewing a field goal attempt for a pass play after a Princeton timeout. The call worked as designed as Gilbert was wide open for a 15-yard touchdown pass from DeNobile up the Lafayette sideline. Simonetta's PAT gave Lafayette the 10-9 lead at halftime.

Three minutes into the second half, Lafayette stopped the Tigers near midfield when Shaeffer broke through for a sack. Princeton returned the favor, stuffing the Leopards on two straight running plays, including fourth down at the Princeton 37-yard line at 9:28.

In the third quarter, Princeton had the ball deep in the Leopards' half, before Shaeffer came up with his second sack of the afternoon and slapped the ball loose from Stenstrom. Meite recovered the fumble and Lafayette maintained its 10-9 lead through the third quarter.

Six minutes into the final quarter, the Leopards came up with another defensive stand. On third down, **Tim O'Hearn** batted away a Stenstrom pass and forced a 37-yard field goal attempt. The snap was a bit low and the attempt went wide right.

Princeton had the ball for a final time with two minutes left in the game, but Meite's safety ended the suspense as Lafayette pulled away for the 12-9 final.

### Lafayette (5-1) 3 7 0 2 12 Princeton (2-2) 9 0 0 0 9

| TEAM      | Qtr. Time | Scoring Play                            | PAT               | Drive | TOP  |
|-----------|-----------|---|-------------------|-------|------|
| Lafayette | 1st 11:23 | J. Simonetta 40 yd field goal           |                   | 9-52  | 3:37 |
| Princeton | 1st 08:28 | J. Sexton 29 yd field goal              |                   | 7-57  | 2:48 |
| Princeton | 1st 00:54 | L. Colella 11 yd pass from B. Stenstrom |                   | 5-74  | 1:58 |
| Lafayette | 2nd 00:26 | M. Gilbert 15 yd pass from D. DeNobile  | J. Simonetta kick | 10-46 | 2:30 |
| Lafavette | 4th 01:57 | B Meite 0 vd safety                     |                   |       |      |

|                         | Lafayette | Princeton |
|-------------------------|-----------|-----------|
| First Downs             | 12        | 14        |
| Rushing                 | 34-88     | 26-3      |
| Net Yards Passing       | 177       | 310       |
| Passes Comp-Att-Int     | 20-28-0   | 26-35-0   |
| Total Net Yards         | 265       | 313       |
| Offensive Plays         | 62        | 61        |
| Fumbles/Lost            | 0-0       | 2-1       |
| Third-down conversions  | 7-17      | 3-13      |
| Fourth-down conversions | 1-2       | 2-5       |
| Penalties/Yards         | 5-45      | 6-50      |
| Punts/Average           | 7-36.7    | 3-34.3    |

Rushing — LC: Curtis 22-83, DeNobile 9-7, Conyers 2-1; PU: Carr 3-16, Volker 10-11, Murphy 1-3, Hipa 1-(-7), Stenstrom 10-(-18)

 $Passing - LC: DeNobile\ 20\text{-}28\text{-}0\ for\ 177\ yds;\ PU:\ Stenstrom\ 26\text{-}35\text{-}0\ for\ 310\ yds,\ Hipa\ 0\text{-}0\text{-}0\ for\ 0\ yds,\ Hipa\ 0\text{-}0\text{-}0\ yds,\ Hipa\ 0\text{-}0\text{-}0\ yds,\ Hipa\ 0\text{-}0\text{-}0\ yds,\ Hipa\ 0\text{-}0\text{-}0\$ 

Receiving — LC: Steward 5-66, Gilbert 4-47, Carasia 5-26, Persing 4-25, Curtis 2-13; PU: Barber 7-156, Colella 3-38, Mahoney 3-29, Hawkins 4-28, Volker 2-17, Carr 2-16, Murphy 2-11, Falatea 1-6, Dumas 1-6, Picinic 1-3

### **GAME 7 LAFAYETTE** 38 **HOLY CROSS (11/15)** 35

WORCESTER, Mass. – Lafayette churned out the signature victory thus far in the John Troxell era, a 38-35 Patriot League win over No. 11/15 Holy Cross. Soph. RB Jamar Curtis carried the ball 30 times for 229 yards and punched in a pair of scores as the Leopards'

offense was up to the task on a rainy and windy afternoon at Fitton Field.

For the 6-1 Leopards, it is the first triumph over a nationally-ranked team since 2013 (a win over Lehigh) and today's victory guarantees a winning season on College Hill for the first time since 2009. In addition, Lafayette snapped Holy Cross' 18-game Patriot League win streak, and improved to 2-0 in Patriot League play.

The Leopards controlled the game from start to finish thanks to a balanced offensive attack and a defense that made timely plays. Leopard offensive coordinator **T.J. DiMuzio** paired Curtis' 229 yards (the most for a Leopard since 2014) with an efficient effort from QB Dean DeNobile, who was 12-of-17 for 262 yards with a pair of passing touchdowns and

one more on the ground.

The teams traded first quarter scores. A 40-yard pass from DeNobile to **Elijah Steward** set up the Leopards' score. Curtis picked up 23 yards on the drive, including a one-yard TD run off the right end to claim the lead at 8:34.

The Crusaders responded with a drive fueled solely by the ground game. Holy Cross QB Matthew Sluka ran for 51 yards on the drive and finished it with a 29-yard score to knot the game at 7-7 with 4:55 left in the first.

The Leopards re-took the lead just before the end of the first quarter. With the ball near midfield, DeNobile connected with Steward for 40 yards down to the seven-yard line. Steward finished the day with five catches for 99 yards. Three plays later, DeNobile punched it in from a yard out to give Lafayette the lead 14-7 at the end of the first quarter.

The momentum stayed with the Leopards, clad in all white for their second game on grass this season. They extended the lead five minutes into second quarter when soph. TE Dallas Holmes got behind the Holy Cross coverage and DeNobile hit him for a 53-yard TD. Jack Simonetta's PAT stretched the lead to 21-7 where it remained through halftime. In the second half, the Leopards' opening drive ended with a kick, a 32-yard field goal by Simonetta that expanded the lead to 24-7. The drive ran nearly six minutes off the clock,

covering 15 plays.

Just over a minute later, Sluka brought the Crusaders back within 10, breaking away for

a 70-yard TD run. He finished the game with 330 rushing yards and three touchdowns.

A minute later, the track meet continued. Lafayette freshman Troy Bruce returned the kick off 40 yards to midfield. Two plays later, rookie **Carson Persing** separated himself from a defender and was on the business end of a 43-yard TD strike from DeNobile, expanding Lafayette's lead to 31-14.

The No. 11 Crusaders rallied, with Sluka running in a four-yard touchdown just before the end of the third quarter. Eight minutes into the final quarter, Jordan Fuller pulled the hosts within three points (31-28), scoring on a 19-yard run up the middle.

The Leopards got the ball back with eight minutes left in the game and proceeded to

pound it on the ground. DeNobile handed the ball off to Curtis eight straight times, picking up three first downs before the sophomore broke away for a 41-yard score that gave Lafayette some breathing room.

Holy Cross added a score with a minute left and went for the onside kick, but the Leopards recovered to finish off the Crusaders, 38-35.

Defensively, senior captain Marco Olivas finished with a team-high nine tackles while Saiku White and Billy Shaeffer added seven apiece and Shaeffer added 1.5 sacks.

### Lafayette (6-1, 2-0) 10 7 Holy Cross (4-3, 2-1) 7 0 14 14 35

| TEAM       | Qtr. Time | Scoring Play                           | PAT                | Drive | TOP  |
|------------|-----------|--|--------------------|-------|------|
| Lafayette  | 1st 08:34 | J. Curtis 1 yd rush                    | J. Simonetta kick  | 7-63  | 3:55 |
| Holy Cross | 1st 04:55 | M. Sluka 29 yd rush                    | L. Palenzuela kick | 8-75  | 3:39 |
| Lafayette  | 1st 01:16 | D. DeNobile 1 yd rush                  | J. Simonetta kick  | 9-75  | 3:39 |
| Lafayette  | 2nd 10:22 | D. Holmes 53 yd pass from D. DeNobile  | J. Simonetta kick  | 5-82  | 2:25 |
| Lafayette  | 2nd 09:12 | J. Simonetta 32 yd field goal          |                    | 12-47 | 5:48 |
| Holy Cross | 3rd 07:42 | M. Sluka 70 yd rush                    | L. Palenzuela kick | 3-79  | 1:30 |
| Lafayette  | 3rd 06:44 | C. Persing 43 yd pass from D. DeNobile | J. Simonetta kick  | 2-51  | 0:58 |
| Holy Cross | 3rd 01:01 | M. Sluka 4 yd rush                     | L. Palenzuela kick | 11-75 | 5:43 |
| Holy Cross | 4th 07:58 | J. Fuller 19 yd rush                   | L. Palenzuela kick | 9-95  | 3:56 |
| Lafayette  | 4th 02:18 | J. Curtis 41 yd rush                   | J. Simonetta kick  | 9-75  | 5:40 |
| Holy Cross | 4th 00:58 | J. Coker 3 yd pass from M. Sluka       | L. Palenzuela kick | 9-75  | 1:20 |

|                         | Lafayette | Holy Cross |
|-------------------------|-----------|------------|
| First Downs             | 38        | 35         |
| Rushing                 | 43-236    | 47-429     |
| Net Yards Passing       | 262       | 85         |
| Passes Comp-Att-Int     | 12-17-0   | 7-21-0     |
| Total Net Yards         | 498       | 514        |
| Offensive Plays         | 60        | 68         |
| Fumbles/Lost            | 0-0       | 0-0        |
| Third-down conversions  | 8-13      | 5-14       |
| Fourth-down conversions | 0-1       | 4-6        |
| Penalties/Yards         | 2-20      | 4-35       |
| Punts/Average           | 1-40.0    | 3-38.7     |

Rushing — LC: Curtis 30-229, Conyers 3-12, Steward 1-2, Paige 1-0, DeNobile 5-(-2); HC: Sluka 28-330, Fuller 16-95, Purdv 3-4

Passing — LC: DeNobile 12-17-0 for 262 yds; HC: Sluka 7-21-0 for 85 yds

Receiving — LC: Steward 5-99, Persing 2-48, Carasia 2-41, Curtis 2-21, Holmes 1-53; HC: Coker 3-49, Shipman 1-19, Fuller 1-10, Shorter 1-9, Purdy 1-(-2)

### GAME 8 LAFAYETTE (19/21) 35 25 GEORGETOWN

WASHINGTON, D.C. – Lafayette captured its sixth straight win with a 35-25 final over Georgetown Cooper Field. The Leopards, who broke into the top 25 polls at the beginning of game week, improved to 3-0 in Patriot League play for the first time since 2017

The Lafayette defense came up with plays when it needed to, led by junior safety Saiku White who picked off a pair of passes. Senior LB Billy Shaeffer had a game-high 12 tackles and finished off the afternoon with an emphatic fourth-quarter sack. The Leopards limited Georgetown to 36 rushing yards and just 5-of-17 on third down.

Freshman running back **Troy Bruce** just missed his first career 100-yard rushing game,

carrying eight times for 98 yards, including a 71-yard touchdown run in the third quarter. Soph. **Jamar Curtis** added 35 yards and a pair of touchdowns.

To start the game, the Hoyas set up the Leopards at midfield, as an onside kick attempt

went out of bounds. After Georgetown stuffed first- and second-down runs, soph. QB **Dean DeNobile** uncorked a 45-yard pass to **Elijah Steward** that set up a three-yard touchdown run by Curtis. Lafayette led 7-0 just two minutes into the game and never trailed for the balance of the game

Later in the first quarter, a healthy diet of Curtis stretched the lead, DeNobile (12-24-2, 171 yards, TD) hit him out in space and he scampered 27 yards behind a lead block from senior TE Mason Gilbert. On the next play, Curtis made a couple of quick cuts before taking the ball to the endzone for his second score of the day and a 14-0 lead.

Georgetown cut the Leopards' lead in half early in the second quarter. After a Lafayette punt, the Hoyas took over near midfield. QB Danny Lauter hit Jimmy Kibble for a short pass near the Hoya sideline eluding a couple of tackles and took it 43 yards for a touchdown. Lafayette led 14-7 with 11:24 left before half.

The Leopards used a big play to create some breathing room. On the first play after the ensuing kick-off, rookie **Troy Bruce** shook off one tackler at the line of scrimmage and then ripped off a 71-yard TD, the Leopards' longest play from scrimmage in 2023. Freshman Jack Simonetta added the PAT for the 21-7 lead.

Georgetown converted a field goal with five minutes left in the half and the Leopards led

21-10 at halftime.

As the second half opened, the teams traded touchdowns in the opening minutes White's first career pick-six, a 42-yard effort, gave the Leopards a 28-10 advantage two minutes into the half.

The Hoyas answered quickly with an 81-yard TD from to Lauter to Kibble that put the score at 28-16. Lauter ended the day 35-58-2 for 464 yards and three touchdowns. The

Hoyas added a field goal with five minutes left in the third quarter.

Early in the fourth quarter when the Leopards needed some breathing room, freshman

Devin Paige reeled in an acrobatic catch with one foot down in the endzone for his first career touchdown. The 27-yard strike from DeNobile extended the advantage to 35-19 at 13:06.

Georgetown added a late touchdown on another Lauter TD pass. The Hoyas followed with their second onside kick, which the Leopards handled to end the game.

### Lafayette (7-1, 3-0) 10 Georgetown (4-5, 2-2) 0 9

| TEAM       | Qtr. | Time  | Scoring Play                         | PAT               | Drive | TOP  |
|------------|------|-------|--------------------------------------|-------------------|-------|------|
| Lafayette  | 1st  | 13:56 | J. Curtis 3 yd rush                  | J. Simonetta kick | 5-43  | 1:04 |
| Lafayette  | 1st  | 04:14 | J. Curtis 20 yd rush                 | J. Simonetta kick | 3-49  | 1:02 |
| Georgetown | 2nd  | 11:24 | J. Kibble 43 yd pass from D. Lauter  | P. Ryan kick      | 2-49  | 1:09 |
| Lafayette  | 2nd  | 11:05 | T. Bruce 71 yd run                   | J. Simonetta      | 1-71  | 0:10 |
| Georgetown | 2nd  | 04:43 | P. Ryan 42 yd field goal             |                   | 13-71 | 6:16 |
| Lafayette  | 3rd  | 13:03 | S. White 42 yd interception return   | J. Simonetta kick |       |      |
| Georgetown | 3rd  | 12:16 | J. Kibble 81 yd pass from D. Lauter  |                   | 2-81  | 0:44 |
| Georgetown | 3rd  | 05:11 | P. Ryan 42 yd field goal             |                   | 11-49 | 5:03 |
| Lafayette  | 4th  | 13:06 | D. Paige 27 yd pass from D. DeNobile | J. Simonetta kick | 8-74  | 3:42 |
| Georgetown | 4th  | 02:10 | N. Dunneman 8 yd pass from D. Lauter |                   | 5-49  | 2:07 |

|                         | Lafayette | Georgetown |
|-------------------------|-----------|------------|
| First Downs             | 17        | 21         |
| Rushing                 | 35-142    | 23-36      |
| Net Yards Passing       | 171       | 428        |
| Passes Comp-Att-Int     | 12-24-2   | 35-58-2    |
| Total Net Yards         | 313       | 464        |
| Offensive Plays         | 59        | 81         |
| Fumbles/Lost            | 0-0       | 1-1        |
| Third-down conversions  | 3-13      | 5-17       |
| Fourth-down conversions | 0-1       | 4-6        |
| Penalties/Yards         | 6-65      | 8-94       |
| Punts/Average           | 5-35.2    | 4-40.2     |

Rushing — LC: Bruce 8-98, Curtis 8-35, Conyers 10-9, Weber 1-1, DeNobile 6-(-1); GT: Kearney 5-24, Pygatt 1-6, Stakely

Passing — LC: DeNobile 12-24-2 for 171 yds; GT: Lauter 35-58-2 for 428 yds

Receiving — LC: Persing 5-39, Steward 3-58, Curtis 1-27, Paige 1-27, Conyers 1-16, Gilbert 1-4; GT: Dunneman 8-68, Kibble 6-201, Biestek 6-65, Stakely 6-17, Reed 1-16, Kearney 1-8, McCormick 1-6

### GAME 9 LAFAYETTE (16/20) 34 COLGATE 37 OT

EASTON, Pa. - Colgate handed Lafayette football its first Patriot League loss of the season, beating the No. 16/20 Leopards 37-34 in overtime at Fisher Stadium.

It was a tale of two halves for Lafayette (6-2, 3-1) which lead 17-0 at halftime but was outscored 37-17 in the second half and overtime. The Leopards, who played without two of their top three tailbacks in Jamar Curtis and Jermaine Conyers, saw the continued emergence of rookie Troy Bruce at the position as he finished the game with 26 carries for 138 yards (both career highs) and a touchdown.

Sophomore quarterback Dean DeNobile threw for 237 yards and three touchdowns while connecting on 29-of-44 attempts with one interception. Colgate's Jake Stearney came off the bench to complete 13-of-21 for 146 yards and three scores. The Leopards lost the turnover battle, handing it over three times in a game in which just 18 seconds separated the teams in terms of time of pos-

Lafayette led for the entire first half, initially scoring at 6:29 in the first on **Jack Simonetta's** 37-yard field goal. Five minutes later, Lafayette extended the lead to 10-0. DeNobile threaded a pass over a Colgate defender's shoulder to rookie Carson Persing for a 39-yard score that held through the end of the first quarter

The Maroon and White padded their lead mid-way through the second quarter. Junior Chris Carasia leaped over a defender and pulled down a 12-yard touchdown pass. The scoring play capped a 94-yard scoring drive, the Leopards' longest scoring march of the season. Lafayette led 17-0 at halftime.

In the second half, Colgate scored 21 straight points to rip the momentum from the Leopards. The first touchdown was a 28-yard pass from Stearney to Winston Moore to cut the lead to 17-7. The second score was set up by a 43-yard flea flicker from Stearney to Treyvhon Saunders (19-113). Two plays later Brendan Cassmajor took a direct snap into the endzone. Lafayette held the lead 17-14 mid-way through the third quarter.

With 6:05 left in the third guarter, Colgate's offense got the ball at the Lafayette 33-yard line after a 16-yard punt. It didn't take long for Raiders to take their first lead of the game, as Stearney hit Saunders for a 20-yard touchdown.

On the ensuing Lafayette possession, the Leopards went back to the ground and Bruce was up to the task. He ran six times for 65 yards, with his final carry for four yards into the end zone as Lafayette re-took the lead 24-21.

As the fourth quarter started, Colgate re-captured the lead with a 13-play scoring march concluded by a Chris Gee three-yard run at 10:48. The Raiders stretched their advantage to 31-24 with six minutes left in the game as Jacob Jaworski converted a 31-yard field goal on a drive that had been kept alive by a 16-yard Stearney run on fourth down.

Trailing 31-24, Lafayette got the ball back with 3:28 left in the game, needing a touchdown. The Leopards went to the air. DeNobile completed six passes for 69 yards (including a pair of fourth-down conversions) with the final strike hitting Elijah Steward for five yards and a touchdown. Simonetta's PAT on the hold of Darren Wu was good, tying the game with 24 seconds left and send-

In OT, Colgate won the toss and chose to go on defense first. The Raiders held Lafayette to a 22-yard field goal that briefly gave the Leopards a 34-31 lead. Like Lafayette, Colgate began its possession at the 25-yard line. Gee ran twice for a total of 12 yards before a Stearney to Hutchison 13-vard TD pass ended the game, 37-34.

Defensively, the crew of Billy Shaeffer, Tim O'Hearn, Preston Forney and Saiku White combined for 26 tackles and five tackles for loss. Shaeffer accounted for seven tackles and three tackles for loss, including his team-leading ninth sack of the season. Junior LB Reggie Thomas, who has seen more time at linebacker as of late, chipped in with five tackles.

### Lafayette (7-2, 3-1) 10 7 3 34 Colgate (4-5, 2-2) 0 0 21 10 6 37

| TEAM      | Qtr. | Time  | Scoring Play                             | PAT               | Drive | TOP  |
|-----------|------|-------|--|-------------------|-------|------|
| Lafayette | 1st  | 06:29 | J. Simonetta 37 yd field goal            |                   | 11-58 | 4:05 |
| Lafayette | 1st  | 01:40 | C. Persing 39 yd pass from D. DeNobile   | J. Simonetta kick | 6-63  | 2:52 |
| Lafayette | 2nd  | 08:40 | C. Carasia 12 yd pass from D. DeNobile   | J. Simonetta kick | 11-94 | 4:42 |
| Colgate   | 3rd  | 13:15 | W. Moore 28 yd pass from J. Stearney     | J. Jaworski kick  | 4-32  | 0:55 |
| Colgate   | 3rd  | 07:18 | B. Caddamajor 1 yd run                   | J. Jaworski kick  | 7-58  | 2:59 |
| Colgate   | 3rd  | 05:21 | T. Saunders 20 yd pass from J. Stearney  | J. Jaworski kick  | 2-33  | 0:44 |
| Lafayette | 3rd  | 01:53 | T. Bruce 4 yd run                        | J. Simonetta kick | 9-75  | 3:28 |
| Colgate   | 4th  | 10:48 | C. Gee 3 yd run                          | J. Jaworski kick  | 13-55 | 6:05 |
| Colgate   | 4th  | 05:50 | J. Jaworski 31 yd field goal             |                   | 8-28  | 3:00 |
| Lafayette | 4th  | 00:24 | E. Steward 5 yd pass from D. DeNobile    | J. Simonetta kick | 13-79 | 3:04 |
| Lafayette | OT   | 00:00 | J. Simonetta 22 yd field goal            |                   | 5-20  | 0:00 |
| Colgate   | OT   | 00:00 | B. Hutchison 13 yd pass from J. Stearney |                   | 3-25  | 0:00 |

|                         | Lafayette | Colgate |
|-------------------------|-----------|---------|
| First Downs             | 27        | 16      |
| Rushing                 | 37-148    | 35-93   |
| Net Yards Passing       | 237       | 210     |
| Passes Comp-Att-Int     | 29-44-1   | 21-36-0 |
| Total Net Yards         | 385       | 303     |
| Offensive Plays         | 81        | 71      |
| Fumbles/Lost            | 3-2       | 0-0     |
| Third-down conversions  | 5-14      | 6-18    |
| Fourth-down conversions | 2-3       | 3-3     |
| Penalties/Yards         | 1-5       | 6-60    |
| Punts/Average           | 4-30.8    | 6-39.7  |

Rushing — LC: Bruce 26-138, DeNobile 10-9, Paige 1-1, Olmstead 0-0; CU: Gee 13-53, Stearney 3-24, Cassamaior 8-22. Hurleman 1-1, Maldonado 2-0, Brescia 6-(-2), Parker 1-(-2)

Passing - LC: DeNobile 29-44-1 for 237 yds; CU: Stearney 13-21-0 for 146 yds, Brescia 8-15-0 for 64 yds

Receiving — LC: Gilbert 5-71, Persing 7-66, Steward 8-66, Carasia 2-16, Bruce 2-14, Paige 2-10, Holmes 1-5, Smith 0-0, Edwards 1-(-1), DeNobile 1-(-10); CU: Saunders 9-113, Hutchison 6-47, Moore 1-28, Hurleman 2-20, Gee 3-2, Ryan 0-0

### GAME 10 LAFAYETTE (23/25) FORDHAM (RV) 16

EASTON, Pa. - Lafayette secured the Patriot League victory it needed to remain atop the Patriot League standings, beating Fordham 24-16 to improve to 8-2 overall and 4-1 in conference play

The No. 23/25 Leopards benefited from Jamar Curtis' return to the lineup on Senior Day. The sophomore ran for 204 yards on 31 carries after missing the last game and a half with injury. It was the 12th 200-yard rushing game in Lafayette history. In the second quarter, Curtis ripped off a 40-yard run that set up the Leopards' first score and pushed him over 1,000 rushing yards for a season (the first Leopard to reach the 1000-yard plateau since

Ross Scheuerman in 2014).

After a scoreless first quarter, the Rams got on the scoreboard. Fordham ballcarrier Julius Loughridge spun off a defender on the ground and maintained his balanced for a 24-yard touchdown. After a video review, it was determined he was down at the 11-yard line, and the

Rams settled for a 29-yard field goal by Brandon Peskin.

On the next possession, the Leopards took the lead for good. Curtis' 40-yard scamper set up the Leopards deep in the Fordham half. Soph. QB **Dean DeNobile** followed with passes to **Carl Smith** (10), **Mason Gilbert** (14) and finally **Elijah Steward** for a seven-yard touchdown. **Jack Simonetta's** PAT went through and Lafayette led 7-3 at 11:32.

Lafayette stretched the lead to 14-3, 10 minutes into the second half. DeNobile's 13-yard pass converted a 3rd-and-11 inside the Fordham half, as Lafayette was 7-of-12 on third down. On the next play, he hit Steward for a 24-yard strike down to the one-yard line Three plays later, after a couple of video reviews on running plays at the goal line, DeNobile punched in a one-yard score for a 14-3 margin.

As the fourth quarter opened, the Leopards created some breathing room with Sim-

onetta's 24-yard field goal. Lafayette led 17-3 with 12:32 left in the game.

Three minutes later, the visitors answered with a 77-yard scoring drive capped by quarter-back C.J. Montes' one-yard run to make it a one-score game 17-10. Montes finished with 46 rushing yards while throwing for 253 yards on the day.

When the Leopards got the ball back, Curtis started the drive with a 72-yard run, Lafay-ette's longest play from scrimmage this season. Four plays later, Curtis found the endzone for the second time on the afternoon, this time from three yards out for a 24-10 lead with 6:55 left.

Fordham's 15-yard touchdown from Montes to Loughridge made it 24-16, but the PAT missed wide with 3:25 left.

Head coach John Troxell and the Leopards looked to run time off the clock, and the running game took care of that. Troxell made a gutsy decision with a 4th-and-1 situation on the Lafayette 34-yard line. After trying to draw Fordham offsides, Lafayette took a timeout. Out of the timeout, the Leopards went for it and picked up six yards to put away the game.

Defensively, senior LB **Billy Shaeffer** finished with eight tackles while **Marco Olivas**,

Gabe DuBois and Reggie Thomas added six stops apiece.

Lafayette (8-2, 4-1) n 10 24 Fordham (6-4, 2-3) 0 0 13 16

| TEAM      | Qtr. Time | Scoring Play                              | PAT               | Drive | TOP  |
|-----------|-----------|---|-------------------|-------|------|
| Fordham   | 2nd 14:3  | B. Peskin 29 yd field goal                |                   | 15-66 | 5:52 |
| Lafayette | 2nd 11:3  | E. Steward 7 yd pass from D. DeNobile     | J. Simonetta kick | 6-70  | 3:01 |
| Lafayette | 3rd 05:0  | 7 D. DeNobile 1 yd run                    | J. Simonetta kick | 14-73 | 7:58 |
| Lafayette | 4th 12:3  | 2 J. Simonetta 24 yd field goal           |                   | 11-70 | 6:04 |
| Fordham   | 4th 09:2  | B C. Montes 1 yd run                      | B. Peskin kick    | 7-77  | 3:04 |
| Lafayette | 4th 06:5  | 5 J. Curtis 3 yd run                      | J. Simonetta kick | 4-84  | 2:33 |
| Lafayette | 3rd 01:5  | 3 T. Bruce 4 yd run                       | J. Simonetta kick | 9-75  | 3:28 |
| Fordham   | 4th 03:2  | 5 J. Loughridge 15 yd pass from C. Montes |                   | 10-73 | 3:30 |

|                         | Lafayette | Fordham |
|-------------------------|-----------|---------|
| First Downs             | 19        | 23      |
| Rushing                 | 38-211    | 32-113  |
| Net Yards Passing       | 137       | 253     |
| Passes Comp-Att-Int     | 16-21-0   | 23-34-0 |
| Total Net Yards         | 348       | 366     |
| Offensive Plays         | 59        | 66      |
| Fumbles/Lost            | 0-0       | 1-0     |
| Third-down conversions  | 7-12      | 6-13    |
| Fourth-down conversions | 1-1       | 1-2     |
| Penalties/Yards         | 3-24      | 9-59    |
| Punts/Average           | 34-102    | 41-123  |

Rushing — LC; Curtis 31-204, DeNobile 5-11, Convers 1-(-2); FOR; Loughridge 18-56, Montes 11-46, Kaiser 2-6, James 1-5

Passing — LC: DeNobile 16-21-0 for 137 vds: FOR: Montes 23-34-0 for 253 vds

Receiving - LC: Steward 7-77, Carasia 2-23, Gilbert 1-14, Smith 1-10, Holmes 2-7, Curtis 3-6; FOR: Cody 8-96, Wright 7-86. Loughridge 3-31. Felton 2-23. Ciccio 2-18. Allen 1-(-1)

# GAME 11 LAFAYETTE (22/24) 49 LEHIGH 21

**BETHLEHEM, Pa.** – Lafayette finished off a nine-win regular season and the program's 700th victory in the best way imaginable, beating Lehigh 49-21 to capture a Patriot League title and a triumph in Rivalry 159.

The Leopards will learn their FCS playoff first-round opponent on Sunday afternoon during the FCS Playoff selection show on ESPNU beginning at 12:30 p.m.

Under the leadership of second-year head coach **John Troxell** '94, the Leopards improved to 9-2 overall for the first time since 1981, winning the program's first championship since 2013 and the eighth Patriot League title overall. Troxell is now 2-0 against the school's archival, pushing Lafayette to its most Patriot League victories (five) since 2006 and the program's first NCAA FCS Playoff appearance since 2013.

No. 22/24 Lafayette erased a seven-point halftime deficit, outscoring the hosts 35-0 in the

No. 22/24 Lafayette erased a seven-point halftime deficit, outscoring the hosts 35-0 in the second half to break open the game and start the celebration. Lafayette out-gained Lehigh 326 to 53 in the second half, as Lehigh did not make it past its own 44-vard line.

326 to 53 in the second half, as Lehigh did not make it past its own 44-yard line. Five different Lafayette players scored touchdowns. Soph. QB **Dean DeNobile** threw for three touchdowns and 245 yards and ran for another TD to earn game MVP honors. That award just as easily could have headed to soph. RB **Jamar Curtis**, who finished the day with 27 carries for 166 yards and three touchdowns. The offense took advantage of timely play by the defense, turning the Mountain Hawks over three times, which led to 21 points.

The teams traded scores in the first quarter. With Lehigh expecting the run and stacking the box, the Leopards went right to play-action passing. DeNobile hit **Chris Carasia** for 37 yards and then **Elijah Steward** for 16 more. The Leopards faced a 4th-and-goal at the two-yard line. Senior TE **Mason Gilbert** slipped off his block and was wide open for the TD and a 7-0 lead four minutes into the game.

On Lehigh's scoring drive, the Mountain Hawks picked up 4th-and-1 at the 41-yard line.

On Lehigh's scoring drive, the Mountain Hawks picked up 4th-and-1 at the 41-yard line. Then a 24-yard pass from Dante Perri to Jack DiPietro set up DiPietro's two-yard TD run to knot the score at 7-7 at the end of the first quarter.

Lehigh took its first lead of the game two minutes into the second quarter. Perri hit Geoffrey Jamiel for a 21-yard score to cap a 12-play, 75-yard drive for the 14-7 margin. The Leopards' defense forced a fumble deep in the Lehigh half of the field. Junior LB

The Leopards' defense forced a fumble deep in the Lehigh half of the field. Junior LB Reggie Thomas drilled Perri and rookie Darien Riley recovered the fumble. Lafayette's offense took advantage. A couple of Curtis runs set a DeNobile run and he stretched the ball into the endzone to tie the game at 14-14.

Lehigh re-took the lead just before the half, capping a 77-yard drive with a two-yard pass from Perri to Connor Kennedy. Lehigh led 21-14 at half, just the second time in 2023 that Lafayette trailed at intermission.

As the second half opened, the defense forced another Mountain Hawk turnover. Junior captain **Saiku White** picked off Perri inside Lehigh territory. White's third interception of the season led to a quick score. On the fifth play of the drive, DeNobile connected for a 19-yard TD to soph. **Dallas Holmes** up the seam into the endzone. Rookie **Jack Simonetta** converted the PAT and tied the game 21-21 at 11:19 in the third quarter.

The Leopards took the lead on their next possession but the drive almost ended before it got started. On 3rd-and-10 at the Leopard 24-yard line, DeNobile eluded a rusher, stepped up and zipped a pass to Curtis who picked up the first down with a 24-yard completion to midfield. On 3rd-and-7 at the 36, DeNobile hit **Elijah Steward** for 32 yards to the four-yard line. The next play to Curtis saw the 1,000-yard rusher carry it in for the TD and the 28-21 lead

The Leopards put away the game in the fourth quarter with three more scores that finished off the Brown and White. DeNobile's pass to Carasia stretched the lead to 35-21 with 12:31 remaining.

On the ensuing kickoff, the Leopards' **Kente Edwards** forced a fumble which **Griffin Rooney** recovered deep inside Lehigh territory. The offense immediately responded, as Curtis gobbled up all of the yards and eventually scored a nine-yard touchdown. The sophomore added a 46-yard touchdown with seven minutes left to finish off the game scoring.

### Lafayette (9-2, 5-1) 7 7 14 21 49 Lehigh (2-9, 1-5) 7 14 0 0 21

| TEAM      | Qtr. | Time  | Scoring Play                           | PAT               | Drive | TOP  |
|-----------|------|-------|--|-------------------|-------|------|
| Lafayette | 1st  | 10:58 | M. Gilbert 2 yd pass from D. DeNobile  | J. Simonetta kick | 8-75  | 4:02 |
| Lehigh    | 1st  | 05:03 | J. DiPietro 2 yd run                   | C. Kimball kick   | 12-75 | 5:50 |
| Lehigh    | 2nd  | 13:19 | G. Jamiel 21 yd pass from D. Perri     | C. Kimball kick   | 11-75 | 4:07 |
| Lafayette | 2nd  | 06:41 | D. DeNobile 1 yd run                   | J. Simonetta kick | 5-17  | 1:53 |
| Lehigh    | 2nd  | 02:15 | C. Kennedy 2 yd pass from D. Perri     | C. Kimball kick   | 12-78 | 4:19 |
| Lafayette | 3rd  | 11:19 | D. Holmes 13 yd pass from D. DeNobile  | J. Simonetta kick | 5-46  | 2:09 |
| Lafayette | 3rd  | 04:46 | J. Curtis 4 yd run                     | J. Simonetta kick | 10-76 | 4:22 |
| Lafayette | 4th  | 12:31 | C. Carasia 18 yd pass from D. DeNobile | J. Simonetta kick | 11-89 | 5:10 |
| Lafayette | 4th  | 10:48 | J. Curtis 9 yd run                     | J. Simonetta kick | 3-22  | 1:36 |
| Lafavette | 4th  | 07:05 | J. Curtis 46 vd run                    | J. Simonetta kick | 4-58  | 2.23 |

|                         | Lafayette | Lehigh  |
|-------------------------|-----------|---------|
| First Downs             | 24        | 16      |
| Rushing                 | 40-214    | 28-123  |
| Net Yards Passing       | 245       | 125     |
| Passes Comp-Att-Int     | 19-27-0   | 18-31-1 |
| Total Net Yards         | 459       | 248     |
| Offensive Plays         | 67        | 59      |
| Fumbles/Lost            | 0-0       | 2-2     |
| Third-down conversions  | 7-11      | 5-12    |
| Fourth-down conversions | 1-1       | 2-3     |
| Penalties/Yards         | 4-39      | 3-27    |
| Punts/Average           | 3-37      | 3-37.3  |

Rushing — LC: Curtis 27-166, Conyers 3-18, DeNobile 6-13, Davis 1-10, Bruce 2-9; LU: DiPietro 11-62, Perri 6-29, Yoder 8-24, Jamiel 2-7, Kennedy 1-1

Passing — LC: DeNobile 19-27-0 for 245 yds; LU: Perri 18-31-1

Receiving — LC: Steward 5-91, Carasia 4-68, Gilbert 3-29, Curtis 2-25, Persing 2-15, Holmes 1-13, Smith 1-3, Purvy 1-1; LU: Jamiel 5-46, Kennedy 5-33, DiPietro 1-24, Humphrey 2-10, Yoder 1-8, Williams 3-5, Johnson 1-(-1)

# Lafayette Combined Team Statistics (Nov. 18, 2023) All games

| Date<br>Sep 02, 2023<br>Sep 09, 2023<br>Sep 16, 2023  | Opponent<br>at Sacred Heart<br>at Duke<br>COLUMBIA   | Score<br>W 19-14<br>L 7-42<br>W 24-3<br>W 28-20   | Att.<br>5634<br>17481<br>4523<br>1497  | Record:<br>All games<br>Conference<br>Non-Conference   | <b>Overall</b><br>9-2<br>5-1<br>4-1         | Home<br>4-1<br>2-1<br>2-0   | <b>Away</b> 5-1 3-0 2-1   | <b>Neutral</b><br>0-0<br>0-0<br>0-0  |
|---|--|---|--|--|---|---|---|--|
| Sep 23, 2023<br>* Sep 30, 2023<br>Oct 07, 2023<br>* Oct 21, 2023<br>* Oct 28, 2023<br>* Nov 04, 2023<br>* Nov 11, 2023<br>* Nov 18, 2023  | MONMOUTH<br>BUCKNELL<br>at Princeton<br>at Holy Cross<br>at Georgetown<br>COLGATE<br>FORDHAM<br>at Lehigh  | W 26-20<br>W 56-22<br>W 12-9<br>W 38-35<br>W 35-25<br>L 34-37<br>W 24-16<br>W 49-21   | 4257<br>4283<br>4059<br>0<br>2739<br>4418<br>4256<br>14453                                   | Team Statistics FIRST DOWNS Rushing Passing Penalty RUSHING YARDAG Rushing Attempts Average Per Rush   |   |   | LAF<br>216<br>110<br>86<br>20<br>2153<br>442<br>4.9   | OPP<br>208<br>79<br>113<br>16<br>1305<br>363<br>3.6  |
| Rushing Curtis, Jamar Bruce, Troy Denobile, Dean Conyers, Jermain Adams, Nahjee Paige, Devin Edwards, Kente Weber, Ethan Davis, Ah-Shaun Steward, Elijah Total Opponents        | 10 206 1366 33 13<br>11 48 311 4 3<br>11 80 290 117 1<br>10 47 165 9 1<br>4 19 89 6<br>10 4 57 0<br>9 8 42 0<br>8 4 28 0<br>3 1 10 0   | 33 6.5 12 7. 07 6.4 2 7. 07 6.4 2 7. 25 66 3.3 1 1. 33 4.4 1 3. 57 14.2 0 5. 42 5.2 1 1. 28 7.0 1 1. 10 10.0 0 1. 10 5.0 0 0. 53 4.9 25 7.  | 1 27.9<br>1 15.7<br>2 15.6<br>2 20.8<br>4 5.7<br>2 4.7<br>0 3.5<br>0 3.3<br>8 0.9<br>2 195.7 | Average Per Gam TDs Rushing PASSING YARDAC Comp-Att-Int Average Per Catcl Average Per Gam TDs Passing TOTAL OFFENSE Average Per Gam KICK RETURNS: # PUNT RETURNS: #- INT RETURNS: #- | e<br>GE<br>n<br>e<br>e<br>-Yards<br>#-Yards |   | 195.7<br>25<br>1881<br>-253-6<br>7.4<br>11.3<br>171.0<br>18<br>4034<br>5.8<br>366.7<br>17-282<br>6-52<br>6-83 | 118.6<br>14<br>2461<br>228-370-6<br>6.7<br>10.8<br>223.7<br>18<br>3766<br>5.1<br>342.4<br>36-801<br>17-128<br>6-27 |
| Passing Denobile,Dean Schuster,Ryan Davis,Ah-Shaun Total Opponents  | gp         effic         comp-att-int           11         152.32         160-239-5           3         61.33         6-12-1           3         0.00         0-2-0           11         146.80         166-253-6           11         130.30         228-370-6  | pct         yds         td           66.9         1841         18           50.0         40         0           0.0         0         0           65.6         1881         18           61.6         2461         18 |  | FUMBLES-LOST<br>PENALTIES-Yards<br>PUNTS-AVG<br>TIME OF POSSES:<br>3RD-DOWN Conve<br>4TH-DOWN Conve  | rsions                                      | 4   | 6-4<br>19-462<br>1-36.2<br>30:16<br>68/140<br>13/19   | 17-7<br>71-566<br>37-41.2<br>29:44<br>57/152<br>22/39  |
| Receiving<br>Steward, Elijah<br>Persing, Carson<br>Carasia, Chris<br>Gilbert, Mason<br>Curtis, Jamar  | gp         no.         yds         avg           11         48         646         13.5           11         29         292         10.1           11         28         308         11.0           11         19         217         11.4           10         16         140         8.8           10         7         113         16.1 | td lg avg/g<br>4 63 58.7<br>3 43 26.5<br>5 37 28.0<br>2 25 19.7<br>1 27 14.0<br>2 53 11.3   |  | Interceptions White,Saiku Brown,Neriyan Smallwood,Taylo Johnson,Byron  | no.<br>3<br>1<br>1                          | yds avg<br>46 15.3<br>25 25.0<br>0 0.0<br>12 12.0                                     | td lg<br>1 42<br>0 25<br>0 0<br>0 12  | :20 501 blk  |
| Holmes,Dallas<br>Paige,Devin<br>Rooney,Griffin<br>Smith,Carl  | 10 5 50 10.0<br>11 3 40 13.3<br>6 3 25 8.3   | 1 27 5.0<br>0 29 3.6<br>0 12 4.2  |  | <b>Punting</b><br>Trestik,Jakob<br>Denobile,Dean   |   | rds avg Ig<br>.55 36.4 57<br>29 29.0 29   | 0 0   | 9 2 0<br>1 0 0   |
| Conyers, Jermain<br>Bruce, Troy<br>Adams, Nahjee<br>Purvy, Shaun<br>Edwards, Kente<br>Denobile, Dean<br>Total   | 11 2 14 7.0<br>4 1 24 24.0<br>5 1 1 1.0<br>9 1 -1 -1.0<br>11 1 -10 -10.0   | 0 16 2.2<br>0 8 1.3<br>0 24 6.0<br>0 1 0.2<br>0 0 -0.1<br>0 0 -0.9<br>18 63 171.0   |  | Punt Returns DuBois,Gabe Steward,Elijah Bruce,Troy Total Opponents   | no.<br>3<br>2<br>1<br>6<br>17               | yds avg<br>39 13.0<br>8 4.0<br>5 5.0<br>52 8.7<br>128 7.5                             | td lg 0 25 0 6 0 5 0 25 0 17  |  |
| Opponents  Field Goals Simonetta, Jack  Scoring   | fg pct. 01-19 20-29<br>6-9 66.7 0-0 2-2<br>td fg kick rusl   | 3-4 1-3<br>AT   | 50-99 <b>lg blk</b><br>0-0 40 0<br>p saf pts   | Kick Returns Bruce, Troy Conyers, Jermain Edwards, Kente Persing, Carson Total Opponents   | no.<br>10<br>3<br>3<br>1<br>17<br>36        | yds avg<br>181 18.1<br>30 10.0<br>47 15.7<br>24 24.0<br>282 16.6<br>801 22.2          | td lg<br>0 40<br>0 24<br>0 22<br>0 24<br>0 40<br>0 61   |  |
| Curtis, Jamar<br>Simonetta, Jack<br>Denobile, Dean<br>Carasia, Chris<br>Steward, Elijah<br>Persing, Carson<br>Holmes, Dallas<br>Bruce, Troy<br>Gilbert, Mason<br>Edwards, Kente | 13   | - 0-1<br><br>   | - 78<br>- 60<br>- 36<br>- 30<br>- 24<br>- 18<br>- 12<br>- 12<br>- 12<br>- 12<br>- 12         | Steward,Elijah<br>Bruce,Troy<br>Persing,Carson<br>Carasia,Chris<br>Total   |   | 292 0<br>308 0<br>1881 52 2   | kr ir<br>0 0 0<br>181 0<br>24 0<br>0 0<br>282 83<br>801 27  | total avg/g<br>1473 147.3<br>664 60.4<br>507 46.1<br>316 28.7<br>308 28.0<br>4451 404.6<br>4722 429.3              |
| Schuster, Ryan<br>Adams, Nahjee<br>White, Saiku<br>Paige, Devin<br>Conyers, Jermain<br>Total<br>Opponents   | 1 1 1  |   | 6<br>6<br>6<br>6<br>6<br>- 1 326<br>244  | Total Offense Denobile, Dean Curtis, Jamar Bruce, Troy Conyers, Jermain Adams, Nahjee Total Opponents  | g p<br>11<br>10<br>11<br>10<br>4<br>11      | lays rush<br>319 173<br>206 1333<br>48 307<br>47 156<br>19 83<br>695 2153<br>733 1305 | 1841 20<br>0 13<br>0 3<br>0 1<br>0 1<br>1881 40   | otal avg/g<br>114 183.1<br>1333 133.3<br>107 27.9<br>156 15.6<br>83 20.8<br>134 366.7<br>166 342.4                 |
| Score by Quarter<br>Lafayette<br>Opponents  | 83 97 66 7   | th OT <b>Total</b> 7 3 326 3 6 244  |  | Sponono  |   | . 33 1000   | _101 01   | 0 12.T   |

### 2023 LAFAYETTE FOOTBALL Lafayette Overall Individual Statistics (Nov. 18, 2023) All games

| Rushing          | gp              | att   | gain   | loss    | net  | avg  | td  | lg  | avg | /a    |
|------------------|-----------------|-------|--------|---------|------|------|-----|-----|-----|-------|
| Curtis, Jamar    | 10              | 206   | 1366   | 33      | 1333 | 6.5  | 12  | 72  | 133 |       |
| Bruce, Troy      | 11              | 48    | 311    | 4       | 307  | 6.4  | 2   | 71  | 27  |       |
| Denobile,Dean    | 11              | 80    | 290    | 117     | 173  | 2.2  | 6   | 21  | 15  |       |
| Conyers, Jermain | 10              | 47    | 165    | 9       | 156  | 3.3  | 1   | 16  | 15  | .6    |
| Adams, Nahjee    | 4               | 19    | 89     | 6       | 83   | 4.4  | 1   | 32  | 20  | .8    |
| Paige, Devin     | 10              | 4     | 57     | 0       | 57   | 14.2 | 0   | 54  | 5   | .7    |
| Edwards Kente    | 9               | 8     | 42     | 0       | 42   | 5.2  | 1   | 12  | 4   | .7    |
| Weber,Ethan      | 8               | 4     | 28     | 0       | 28   | 7.0  | 1   | 10  | 3   | .5    |
| Steward, Elijah  | 11              | 2     | 10     | 0       | 10   | 5.0  | 0   | 8   | 0   | .9    |
| Davis, Ah-Shaun  | 3               | 1     | 10     | 0       | 10   | 10.0 | 0   | 10  | 3   | .3    |
| Holmes, Dallas   | 10              | 1     | 0      | 0       | 0    | 0.0  | 0   | 0   | 0   | .0    |
| Schuster,Ryan    | 3               | 8     | 14     | 25      | -11  | -1.4 | 1   | 7   | -3  | .7    |
| TEAM             | 11              | 14    | 0      | 35      | -35  | -2.5 | 0   | 0   | -3  | .2    |
| Total            | 11              | 442   | 2382   | 229     | 2153 | 4.9  | 25  | 72  | 195 | .7    |
| Opponents        | 11              | 363   | 1609   | 304     | 1305 | 3.6  | 14  | 70  | 118 | .6    |
|                  |                 |       |        |         |      |      |     |     |     |       |
| Passing          | gp              |       | ic com |         |      |      | yds | td  | lg  | avg/g |
| Denobile,Dean    | 11              | 152.3 |        | 0-239-5 |      |      | 841 | 18  | 63  | 167.4 |
| Schuster,Ryan    | 3               | 61.3  |        | -12-1   | 50   |      | 40  | 0   | 11  | 13.3  |
| Davis,Ah-Shaun   | 3               | 0.0   |        | 0-2-0   |      | .0   | 0   | 0   | 0   | 0.0   |
| Total            | 11              | 146.8 |        | 3-253-6 |      |      | 881 | 18  |     | 171.0 |
| Opponents        | 11              | 130.3 | 30 228 | 3-370-6 | 61   | .6 2 | 461 | 18  | 81  | 223.7 |
| Receiving        | an              | no.   | yds    | avg     | td   | lg   | avg | ula |     |       |
| Steward, Elijah  | <u>gp</u><br>11 | 48    | 646    | 13.5    | 4    | 63   | 58  | _   |     |       |
| Persing, Carson  | 11              | 29    | 292    | 10.1    | 3    | 43   | 26  |     |     |       |
| Carasia, Chris   | 11              | 28    | 308    | 11.0    | 5    | 37   | 28  |     |     |       |
| Gilbert,Mason    | 11              | 19    | 217    | 11.4    | 2    | 25   | 19  |     |     |       |
| Curtis, Jamar    | 10              | 16    | 140    | 8.8     | 1    | 27   | 14  |     |     |       |
| Holmes, Dallas   | 10              | 7     | 113    | 16.1    | 2    | 53   | 11  |     |     |       |
| Paige, Devin     | 10              | 5     | 50     | 10.0    | 1    | 27   |     | 5.0 |     |       |
| Rooney, Griffin  | 11              | 3     | 40     | 13.3    | 0    | 29   |     | .6  |     |       |
| Smith,Carl       | 6               | 3     | 25     | 8.3     | 0    | 12   |     | .2  |     |       |
| Conyers, Jermain | 10              | 2     | 22     | 11.0    | 0    | 16   |     | .2  |     |       |
| Bruce, Troy      | 11              | 2     | 14     | 7.0     | 0    | 8    |     | .3  |     |       |
| Adams, Nahjee    | 4               | 1     | 24     | 24.0    | 0    | 24   |     | 5.0 |     |       |
| Purvy,Shaun      | 5               | 1     | 1      | 1.0     | 0    | 1    |     | .2  |     |       |
| Edwards,Kente    | 9               | 1     | -1     | -1.0    | 0    | 0    | -0  |     |     |       |
| Denobile, Dean   | 11              | 1     | -10    | -10.0   | 0    | 0    | -0  |     |     |       |
| Total            | 11              | 166   | 1881   | 11.3    | 18   | 63   | 171 |     |     |       |
| Opponents        | 11              | 228   | 2461   | 10.8    | 18   | 81   | 223 |     |     |       |
| • •              |                 |       |        |         |      |      |     |     |     |       |

| Punt Returns     | no. | yds | avg  | td | lg |
|------------------|-----|-----|------|----|----|
| DuBois,Gabe      | 3   | 39  | 13.0 | 0  | 25 |
| Steward, Elijah  | 2   | 8   | 4.0  | 0  | 6  |
| Bruce, Troy      | 1   | 5   | 5.0  | 0  | 5  |
| Total            | 6   | 52  | 8.7  | 0  | 25 |
| Opponents        | 17  | 128 | 7.5  | 0  | 17 |
|                  |     |     |      |    |    |
| Interceptions    | no. | yds | avg  | td | lg |
| White,Saiku      | 3   | 46  | 15.3 | 1  | 42 |
| Johnson,Byron    | 1   | 12  | 12.0 | 0  | 12 |
| Brown, Neriyan   | 1   | 25  | 25.0 | 0  | 25 |
| Smallwood, Taylo | 1   | 0   | 0.0  | 0  | 0  |
| Total            | 6   | 83  | 13.8 | 1  | 42 |
| Opponents        | 6   | 27  | 4.5  | 0  | 25 |
|                  |     |     |      |    |    |
| Kick Returns     | no. | yds | avg  | td | lg |
| Bruce, Troy      | 10  | 181 | 18.1 | 0  | 40 |
| Edwards,Kente    | 3   | 47  | 15.7 | 0  | 22 |
| Conyers, Jermain | 3   | 30  | 10.0 | 0  | 24 |
| Persing, Carson  | 1   | 24  | 24.0 | 0  | 24 |
| Total            | 17  | 282 | 16.6 | 0  | 40 |
| Opponents        | 36  | 801 | 22.2 | 0  | 61 |
|                  |     |     |      |    |    |
| Fumble Returns   | no. | yds | avg  | td | lg |
| Total            | 0   | 0   | 0.0  | 0  | 0  |
| Opponents        | 1   | 5   | 5.0  | 0  | 5  |

### 2023 LAFAYETTE FOOTBALL Lafayette Overall Defensive Statistics (Nov. 18, 2023) All games

|    |                   |    |     | Ta  | ickles |                  | Sacks   | Pass d       | lefense |     | Fumbles    |     | blkd   |          |
|----|-------------------|----|-----|-----|--------|------------------|---------|--------------|---------|-----|------------|-----|--------|----------|
| ## | Defensive Leaders | gp | ua  | а   | tot    | tfl/yds          | no-yds  | int-yds      | brup    | qbh | rcv-yds    | ff  | kick   | saf      |
| 21 | Shaeffer,Billy    | 11 | 50  | 26  | 76     | 20.5-106         | 10.0-74 |              | 5       | 7   |            | 4   |        |          |
| 11 | White,Saiku       | 11 | 40  | 31  | 71     | 4.5-12           |         | 3-46         | 4       |     | 1-0        | 1   |        |          |
| 26 | Olivas,Marco      | 11 | 39  | 26  | 65     | 7.5-34           | 2.5-21  |              |         | 7   |            |     |        |          |
| 18 | Forney, Preston   | 11 | 40  | 23  | 63     | 7.0-27           | 2.5-18  |              | 4       | 5   | 2-0        | 1   |        |          |
| 25 | DuBois,Gabe       | 11 | 28  | 12  | 40     |                  |         |              | 5       |     | 1-0        | 1   |        |          |
| 6  | Brown, Neriyan    | 11 | 22  | 18  | 40     | 0.5-2            |         | 1-25         | 7       |     |            |     |        |          |
| 54 | O'Hearn,Tim       | 11 | 23  | 16  | 39     | 9.0-33           | 4.5-24  |              | 7       | 2   | •          |     |        |          |
| 13 | Thomas,Reggie     | 11 | 21  | 7   | 28     | 3.0-10           | 1.0-6   |              |         |     |            | 2   |        |          |
| 7  | Meite,Blamassi    | 10 | 9   | 18  | 27     | 5.5-19           | 4.0-18  |              | 2       | 1   | 1-0        |     |        |          |
| 93 | Joseph, Jaylon    | 11 | 13  | 13  | 26     | 5.5-31           | 4.0-28  |              |         | 8   |            |     | 1      |          |
| 55 | Cannon, Terell    | 11 | 10  | 15  | 25     | 1.0-1            |         |              |         |     |            |     |        |          |
| 5  | Ntantang,A.T.     | 9  | 15  | 8   | 23     | 2.0-10           | 1.0-7   |              | 4       |     |            |     |        |          |
| 20 | Smallwood, Taylo  | 11 | 17  | 5   | 22     | 0.5-0            |         | 1-0          | 1       |     |            |     |        |          |
| 8  | Cross,Semaj       | 9  | 9   | 11  | 20     |                  |         |              |         |     |            |     |        |          |
| 99 | Riley,Darien      | 11 | 8   | 12  | 20     | 3.5-12           | 1.0-7   |              |         | 2   | 1-0        |     |        |          |
| 97 | Peiffer,Phillip   | 10 | 3   | 15  | 18     | 3.0-6            | 1.0-4   |              |         | 2   |            |     |        |          |
| 95 | Vaughn, Michael   | 9  | 8   | 8   | 16     | 3.0-12           | 2.5-12  |              |         | 2   |            |     |        |          |
| 1  | Roundtree, Trist  | 11 | 9   | 7   | 16     | 1.0-1            |         |              |         | 1   |            |     |        |          |
| 41 | McDonald,Stone    | 7  | 4   | 7   | 11     |                  |         |              |         |     |            |     |        |          |
| 52 | Crawley,Ahmir     | 9  | 2   | 7   | 9      |                  |         |              |         |     |            |     |        |          |
| 4  | Jones, Avery      | 9  | 5   | 3   | 8      |                  |         |              |         |     |            |     |        |          |
| 90 | Ordonez,Owen      | 9  | 4   | 3   | 7      | 0.5-1            |         |              |         | 1   |            |     |        |          |
| 44 | Ajose-Williamso   | 11 | 4   | 3   | 7      |                  |         |              |         |     |            |     |        |          |
| 35 | Edwards, Jalen    | 7  | 4   | 2   | 6      |                  |         |              | 1       |     |            |     |        |          |
| 17 | Rooney, Griffin   | 11 | 4   | _   | 4      | 1                |         |              |         | i   | 1-0        |     | •      |          |
| 33 | Cummiskey, Tighe  | 10 | 2   | 2   | 4      |                  |         |              |         |     |            |     |        |          |
| 51 | Bright,Bryson     | 6  | 2   | 2   | 4      |                  |         | •            | •       | 1   | •          |     | •      |          |
| 47 | Oliver-Goodwin,   | 5  | 3   | 1   | 4      |                  |         |              | •       |     | •          |     |        |          |
| 56 | Langan,lan        | 10 | 2   | 2   | 4      | 0.5-1            | •       | •            |         | 1   |            |     | •      |          |
| 30 | Watkins, Trey     | 8  | 1   | 2   | 3      | 0.0 1            | •       |              | 1       |     | •          |     |        |          |
| 34 | Edwards, Kente    | 9  | 3   |     | 3      |                  | •       | •            |         | 1   | •          | 1   | •      |          |
| 42 | Johnson, Byron    | 8  | 3   |     | 3      |                  |         | 1-12         | 1       |     |            | - 1 |        | ·        |
| 43 | Jeanty, Darson    | 8  | 2   | •   | 2      |                  |         | 1 12         |         | 1   | •          |     | •      |          |
| 98 | McCoy,De'Marion   | 8  | 1   | 1   | 2      | 1.0-6            | 1.0-6   |              |         |     | •          |     |        |          |
| 29 | Eldred, Austin    | 1  | 1   | 1   | 2      | 1.0 0            | 1.0 0   | •            | •       | 1   | •          |     | •      |          |
| 71 | Olmstead, John    | 5  | 1   |     | 1      |                  |         | •            |         |     | •          |     |        |          |
| 3  | Purvy,Shaun       | 5  | 1   | •   | 1      |                  | •       | •            | •       | 1   | •          |     | •      |          |
| 45 | Mitala, Justin    | 10 |     | 1   | 1      | •                | -       |              | •       |     |            |     |        | ·        |
| 28 | Conyers, Jermain  | 10 | 1   | '   | 1      |                  | -       | •            |         | 1   | •          | - 1 |        |          |
| 37 | Trestik, Jakob    | 11 | 1   |     | 1      |                  | -       | •            |         | - 1 |            | -   |        |          |
| 1K |                   | 9  | 1   |     | 1      |                  |         |              |         |     | •          |     |        |          |
| 86 | Steward,Elijah    | 11 | 1   |     | 1      |                  |         |              | •       | - 1 |            |     |        |          |
|    | TEAM              | 11 | 1   |     | 1      |                  |         |              |         |     |            | •   |        | 1        |
|    |                   |    | ı   |     | 1      |                  |         |              |         | - 1 |            |     |        | ı        |
| 27 | Total             | 11 | 418 | 308 | 726    | 79-324           | 35-225  | 6 02         | 42      | 38  | 7-0        | 10  | 1<br>2 | <u>·</u> |
|    |                   | 11 | 418 |     | 671    | 79-324<br>58-197 |         | 6-83<br>6-27 | 27      | 11  | 7-0<br>4-5 | 4   |        | 1        |
|    | Opponents         | 11 | 423 | 248 | 0/1    | 56-19/           | 21-119  | 0-27         | 21      | 11  | 4-5        | 4   |        |          |

# Lafayette Overall Team Statistics (Nov. 18, 2023) All games

| Team Statistics         |     |     |     |     |    |       | LAF         | OPP         |
|-------------------------|-----|-----|-----|-----|----|-------|-------------|-------------|
| SCORING                 |     |     |     |     |    |       | 326         | 244         |
| Points Per Game         |     |     |     |     |    |       | 29.6        | 22.2        |
| Points Off Turnovers    |     |     |     |     |    |       | 52          | 14          |
| FIRST DOWNS             |     |     |     |     |    |       | 216         | 208         |
| Rushing                 |     |     |     |     |    |       | 110         | 79          |
| Passing                 |     |     |     |     |    |       | 86          | 113         |
| Penalty                 |     |     |     |     |    |       | 20          | 16          |
| RUSHING YARDAGE         |     |     |     |     |    |       | 2153        | 1305        |
| Yards gained rushing    |     |     |     |     |    |       | 2382        | 1609        |
| Yards lost rushing      |     |     |     |     |    |       | 229         | 304         |
| Rushing Attempts        |     |     |     |     |    |       | 442         | 363         |
| Average Per Rush        |     |     |     |     |    |       | 4.9         | 3.6         |
| Average Per Game        |     |     |     |     |    |       | 195.7       | 118.6       |
| TDs Rushing             |     |     |     |     |    |       | 25          | 14          |
| PASSING YARDAGE         |     |     |     |     |    |       | 1881        | 2461        |
| Comp-Att-Int            |     |     |     |     |    |       | 166-253-6   | 228-370-6   |
| Average Per Pass        |     |     |     |     |    |       | 7.4         | 6.7         |
| Average Per Catch       |     |     |     |     |    |       | 11.3        | 10.8        |
| Average Per Game        |     |     |     |     |    |       | 171.0       | 223.7       |
| TDs Passing             |     |     |     |     |    |       | 18          | 18          |
| TOTAL OFFENSE           |     |     |     |     |    |       | 4034        | 3766        |
| Total Plays             |     |     |     |     |    |       | 695         | 733         |
| Average Per Play        |     |     |     |     |    |       | 5.8         | 5.1         |
| Average Per Game        |     |     |     |     |    |       | 366.7       | 342.4       |
| KICK RETURNS: #-Yards   |     |     |     |     |    |       | 17-282      | 36-801      |
| PUNT RETURNS: #-Yards   |     |     |     |     |    |       | 6-52        | 17-128      |
| INT RETURNS: #-Yards    |     |     |     |     |    |       | 6-83        | 6-27        |
| KICK RETURN AVERAGE     |     |     |     |     |    |       | 16.6        | 22.2        |
| PUNT RETURN AVERAGE     |     |     |     |     |    |       | 8.7         | 7.5         |
| INT RETURN AVERAGE      |     |     |     |     |    |       | 13.8        | 4.5         |
| FUMBLES-LOST            |     |     |     |     |    |       | 6-4         | 17-7        |
| PENALTIES-Yards         |     |     |     |     |    |       | 49-462      | 71-566      |
| Average Per Game        |     |     |     |     |    |       | 42.0        | 51.5        |
| PUNTS-Yards             |     |     |     |     |    |       | 41-1484     | 37-1525     |
| Average Per Punt        |     |     |     |     |    |       | 36.2        | 41.2        |
| Net punt average        |     |     |     |     |    |       | 32.6        | 37.6        |
| KICKOFFS-Yards          |     |     |     |     |    |       | 60-3099     | 51-2235     |
| Average Per Kick        |     |     |     |     |    |       | 51.7        | 43.8        |
| Net kick average        |     |     |     |     |    |       | 36.6        | 35.4        |
| TIME OF POSSESSION/Game |     |     |     |     |    |       |             | 29:44       |
|                         | ;   |     |     |     |    |       | 30:16       |             |
| 3RD-DOWN Conversions    |     |     |     |     |    |       | 68/140      | 57/152      |
| 3rd-Down Pct            |     |     |     |     |    |       | 49%         | 38%         |
| 4TH-DOWN Conversions    |     |     |     |     |    |       | 13/19       | 22/39       |
| 4th-Down Pct            |     |     |     |     |    |       | 68%         | 56%         |
| SACKS BY-Yards          |     |     |     |     |    |       | 35-225      | 21-119      |
| MISC YARDS              |     |     |     |     |    |       | 0           | (           |
| TOUCHDOWNS SCORED       |     |     |     |     |    |       | 44          | 32          |
| FIELD GOALS-ATTEMPTS    |     |     |     |     |    |       | 6-9         | 9-17        |
| ON-SIDE KICKS           |     |     |     |     |    |       | 0-0         | 0-0         |
| RED-ZONE SCORES         |     |     |     |     |    |       | (37-46) 80% | (31-43) 72% |
| RED-ZONE TOUCHDOWNS     |     |     |     |     |    |       | (32-46) 70% | (24-43) 56% |
| PAT-ATTEMPTS            |     |     |     |     |    |       | (42-43) 98% | (23-25) 92% |
| ATTENDANCE              |     |     |     |     |    |       | 18977       | 44366       |
| Games/Avg Per Game      |     |     |     |     |    |       | 5/3795      | 6/7394      |
| Neutral Site Games      |     |     |     |     |    |       |             | 0/0         |
| Score by Quarters       | 1st | 2nd | 3rd | 4th | ОТ | Total |             |             |
| Lafayette               | 83  | 97  | 66  | 77  | 3  | 326   |             |             |
| Opponents               | 36  | 63  | 66  | 73  | 6  | 244   |             |             |

36 63 66 73

244

Opponents

# Lafayette Overall Individual Statistics (Nov. 18, 2023) All games

|                  |    |      |       | PAT  |          |     |     |     |
|------------------|----|------|-------|------|----------|-----|-----|-----|
| Scoring          | td | fg   | kick  | rush | rcv pass | dxp | saf | pts |
| Curtis, Jamar    | 13 | -    | -     | -    |          | -   | -   | 78  |
| Simonetta, Jack  | -  | 6-9  | 42-43 | -    |          | -   | -   | 60  |
| Denobile,Dean    | 6  | -    | -     | -    | - 0-1    | -   | -   | 36  |
| Carasia,Chris    | 5  | -    | -     | -    |          | -   | -   | 30  |
| Steward,Elijah   | 4  | -    | -     | -    |          | -   | -   | 24  |
| Persing, Carson  | 3  | -    | -     | -    |          | -   | -   | 18  |
| Gilbert,Mason    | 2  | -    | -     | -    |          | -   | -   | 12  |
| Holmes,Dallas    | 2  | -    | -     | -    |          | -   | -   | 12  |
| Bruce,Troy       | 2  | -    | -     | -    |          | -   | -   | 12  |
| Weber,Ethan      | 1  | -    | -     | -    |          | -   | -   | 6   |
| Schuster,Ryan    | 1  | -    | -     | -    |          | -   | -   | 6   |
| Adams, Nahjee    | 1  | -    | -     | -    |          | -   | -   | 6   |
| Paige,Devin      | 1  | -    | -     | -    |          | -   | -   | 6   |
| Conyers, Jermain | 1  | -    | -     | -    |          | -   | -   | 6   |
| Edwards,Kente    | 1  | -    | -     | -    |          | -   | -   | 6   |
| White,Saiku      | 1  | -    | -     | -    |          | -   | -   | 6   |
| TEAM             | -  | -    | -     | -    |          | -   | 1   | 2   |
| Total            | 44 | 6-9  | 42-43 | -    | - 0-1    | -   | 1   | 326 |
| Opponents        | 32 | 9-17 | 23-25 | 0-1  | 1 1-5    | -   | -   | 244 |

| Total Offense    | g  | plays | rush | pass | total | avg/g |
|------------------|----|-------|------|------|-------|-------|
| Denobile,Dean    | 11 | 319   | 173  | 1841 | 2014  | 183.1 |
| Curtis,Jamar     | 10 | 206   | 1333 | 0    | 1333  | 133.3 |
| Bruce,Troy       | 11 | 48    | 307  | 0    | 307   | 27.9  |
| Conyers, Jermain | 10 | 47    | 156  | 0    | 156   | 15.6  |
| Adams, Nahjee    | 4  | 19    | 83   | 0    | 83    | 20.8  |
| Paige, Devin     | 10 | 4     | 57   | 0    | 57    | 5.7   |
| Edwards,Kente    | 9  | 8     | 42   | 0    | 42    | 4.7   |
| Schuster,Ryan    | 3  | 20    | -11  | 40   | 29    | 9.7   |
| Weber,Ethan      | 8  | 4     | 28   | 0    | 28    | 3.5   |
| Steward,Elijah   | 11 | 2     | 10   | 0    | 10    | 0.9   |
| Davis,Ah-Shaun   | 3  | 3     | 10   | 0    | 10    | 3.3   |
| TEAM             | 11 | 14    | -35  | 0    | -35   | -3.2  |
| Total            | 11 | 695   | 2153 | 1881 | 4034  | 366.7 |
| Opponents        | 11 | 733   | 1305 | 2461 | 3766  | 342.4 |
|                  |    |       |      |      |       |       |

| Field Goals     | fg  | pct. 01-19 | 20-29 | 30-39 | 40-49 | 50-99 | lg | blk |
|-----------------|-----|------------|-------|-------|-------|-------|----|-----|
| Simonetta, Jack | 6-9 | 66.7 0-0   | 2-2   | 3-4   | 1-3   | 0-0   | 40 | 0   |

| FG Sequence  | Lafayette | Opponents  |
|--------------|-----------|------------|
| Sacred Heart | -         | 36,23      |
| Duke         | -         | 29         |
| Columbia     | (34),30   | (42)       |
| Monmouth     | -         | (47),(36)  |
| Bucknell     | -         | 41,(29)    |
| Princeton    | (40)      | (29),37    |
| Holy Cross   | 42,(32)   | -          |
| Georgetown   | 43        | (21),(36)  |
| Colgate      | (37),(22) | 39,47,(31) |
| Fordham      | (24)      | (29),26    |
| Lehigh       | -         | -          |

Numbers in (parentheses) indicate field goal was made.

| Punting       | no.      | yds  | avg  | lg   | tb | fc    | i20 | 50+  | blk  |
|---------------|----------|------|------|------|----|-------|-----|------|------|
| Trestik,Jakob | 40       | 1455 | 36.4 | 57   | 1  | 5     | 9   | 2    | 0    |
| Denobile,Dean | 1        | 29   | 29.0 | 29   | 0  | 0     | 1   | 0    | 0    |
| Total         | 41       | 1484 | 36.2 | 57   | 1  | 5     | 10  | 2    | 0    |
| Opponents     | 37       | 1525 | 41.2 | 69   | 4  | 12    | 16  | 6    | 1    |
| Kickoffs      | no.      | yds  | avg  | tb   | ob | retr  | n n | et y | /dln |
| Wu,Darren     | 54       | 2775 | 51.4 | 4    | 2  |       |     |      |      |
| Trestik,Jakob | 6        | 324  | 54.0 | 0    | 1  |       |     |      |      |
| Total         | 60       | 3099 | 51.7 | 4    | 3  | 22.2  | 36  | .6   | 28   |
| Opponents     | 51       | 2235 | 43.8 | 6    | 4  | 16.6  | 35  | .4   | 29   |
|               |          |      |      |      |    |       |     | -    | -    |
| All Durnoss   | a ruob r |      |      | len. | :  | 4-4-1 |     |      |      |

| All Purpose     | g  | rush | rcv  | pr | kr  | ir | total | avg/g |
|-----------------|----|------|------|----|-----|----|-------|-------|
| Curtis,Jamar    | 10 | 1333 | 140  | 0  | 0   | 0  | 1473  | 147.3 |
| Steward, Elijah | 11 | 10   | 646  | 8  | 0   | 0  | 664   | 60.4  |
| Bruce,Troy      | 11 | 307  | 14   | 5  | 181 | 0  | 507   | 46.1  |
| Persing, Carson | 11 | 0    | 292  | 0  | 24  | 0  | 316   | 28.7  |
| Carasia,Chris   | 11 | 0    | 308  | 0  | 0   | 0  | 308   | 28.0  |
| Gilbert,Mason   | 11 | 0    | 217  | 0  | 0   | 0  | 217   | 19.7  |
| Conyers, Jermai | 10 | 156  | 22   | 0  | 30  | 0  | 208   | 20.8  |
| Denobile,Dean   | 11 | 173  | -10  | 0  | 0   | 0  | 163   | 14.8  |
| Holmes, Dallas  | 10 | 0    | 113  | 0  | 0   | 0  | 113   | 11.3  |
| Adams, Nahjee   | 4  | 83   | 24   | 0  | 0   | 0  | 107   | 26.8  |
| Paige,Devin     | 10 | 57   | 50   | 0  | 0   | 0  | 107   | 10.7  |
| Edwards,Kente   | 9  | 42   | -1   | 0  | 47  | 0  | 88    | 9.8   |
| White,Saiku     | 11 | 0    | 0    | 0  | 0   | 46 | 46    | 4.2   |
| Rooney, Griffin | 11 | 0    | 40   | 0  | 0   | 0  | 40    | 3.6   |
| DuBois,Gabe     | 11 | 0    | 0    | 39 | 0   | 0  | 39    | 3.5   |
| Weber,Ethan     | 8  | 28   | 0    | 0  | 0   | 0  | 28    | 3.5   |
| Brown, Neriyan  | 11 | 0    | 0    | 0  | 0   | 25 | 25    | 2.3   |
| Smith,Carl      | 6  | 0    | 25   | 0  | 0   | 0  | 25    | 4.2   |
| Johnson,Byron   | 8  | 0    | 0    | 0  | 0   | 12 | 12    | 1.5   |
| Davis,Ah-Shaun  | 3  | 10   | 0    | 0  | 0   | 0  | 10    | 3.3   |
| Purvy,Shaun     | 5  | 0    | 1    | 0  | 0   | 0  | 1     | 0.2   |
| Schuster,Ryan   | 3  | -11  | 0    | 0  | 0   | 0  | -11   | -3.7  |
| TEAM            | 11 | -35  | 0    | 0  | 0   | 0  | -35   | -3.2  |
| Total           | 11 | 2153 | 1881 | 52 | 282 | 83 | 4451  | 404.6 |

# 2023 LAFAYETTE FOOTBALL Lafayette Team Game-by-Game (Nov. 18, 2023) All games

### **TEAM STATISTICS**

|          |                 |     | Rushin | g  |    | Receiving |      |    | Pas | sing        |      |    | Kid | ck Retu | ırns |    | Pu | nt Retu | ırns |    | tot |      |
|----------|-----------------|-----|--------|----|----|-----------|------|----|-----|-------------|------|----|-----|---------|------|----|----|---------|------|----|-----|------|
| Date     | Opponent        | no. | yds    | td | lg | no.       | yds  | td | lg  | cmp-att-int | yds  | td | lg  | no.     | yds  | td | lg | no.     | yds  | td | lg  | off  |
| Sep 02   | at Sacred Heart | 35  | 223    | 3  | 47 | 8         | 69   | 0  | 24  | 8-15-1      | 69   | 0  | 24  | 1       | 27   | 0  | 27 | 1       | 6    | 0  | 6   | 292  |
| Sep 09   | at Duke         | 33  | 126    | 0  | 18 | 9         | 87   | 1  | 17  | 9-18-2      | 87   | 1  | 17  | 1       | 0    | 0  | 0  | 0       | 0    | 0  | 0   | 213  |
| Sep 16   | COLUMBIA        | 52  | 243    | 3  | 35 | 15        | 149  | 0  | 30  | 15-22-0     | 149  | 0  | 30  | 2       | 24   | 0  | 14 | 1       | 8    | 0  | 8   | 392  |
| Sep 23   | MONMOUTH        | 48  | 206    | 2  | 27 | 10        | 110  | 2  | 29  | 10-14-0     | 110  | 2  | 29  | 2       | 30   | 0  | 24 | 0       | 0    | 0  | 0   | 316  |
| Sep 30   | BUCKNELL        | 47  | 316    | 4  | 54 | 16        | 229  | 4  | 63  | 16-24-0     | 229  | 4  | 63  | 1       | 20   | 0  | 20 | 2       | 30   | 0  | 25  | 545  |
| Oct 07   | at Princeton    | 34  | 88     | 0  | 14 | 20        | 177  | 1  | 36  | 20-28-0     | 177  | 1  | 36  | 0       | 0    | 0  | 0  | 1       | 6    | 0  | 6   | 265  |
| Oct 21   | at Holy Cross   | 43  | 236    | 3  | 53 | 12        | 262  | 2  | 53  | 12-17-0     | 262  | 2  | 53  | 2       | 70   | 0  | 40 | 0       | 0    | 0  | 0   | 498  |
| Oct 28   | at Georgetown   | 35  | 142    | 3  | 71 | 12        | 171  | 1  | 45  | 12-23-2     | 171  | 1  | 45  | 1       | 20   | 0  | 20 | 0       | 0    | 0  | 0   | 313  |
| Nov 04   | COLGATE         | 37  | 148    | 1  | 25 | 29        | 245  | 3  | 39  | 29-44-1     | 245  | 3  | 39  | 4       | 71   | 0  | 24 | 1       | 2    | 0  | 2   | 393  |
| Nov 11   | FORDHAM         | 38  | 211    | 2  | 72 | 16        | 137  | 1  | 24  | 16-21-0     | 137  | 1  | 24  | 1       | 0    | 0  | 0  | 0       | 0    | 0  | 0   | 348  |
| Nov 18   | at Lehigh       | 40  | 214    | 4  | 46 | 19        | 245  | 3  | 37  | 19-27-0     | 245  | 3  | 37  | 2       | 20   | 0  | 20 | 0       | 0    | 0  | 0   | 459  |
|          | 3               |     |        | 25 | 72 | 166       | 1881 | 18 | 63  | 166-253-6   | 1881 | 18 | 63  | 17      | 282  | 0  | 40 | 6       | 52   | 0  | 25  | 4034 |
| Opponent | S               | 363 | 1305   | 14 | 70 | 228       | 2461 | 18 | 81  | 228-370-6   | 2461 | 18 | 81  | 36      | 801  | 0  | 61 | 17      | 128  | 0  | 17  | 3766 |

Games: 11 • Avg/rush: 4.9 • Avg/catch: 11.3 • Pass effic: 146.80 • KR avg: 16.6 • PR avg: 8.7 • All purpose avg/game: 404.6 • Total offense avg/gm: 366.7

|        |                 |     | Ta  | ckles |          | Sacks    | Fun | ıble   | Pass [  | Defens | е    | blkd | PAT A | Attempt | s   |     | off |     |
|--------|-----------------|-----|-----|-------|----------|----------|-----|--------|---------|--------|------|------|-------|---------|-----|-----|-----|-----|
| Date   | Opponent        | ua  | а   | total | tfl-yds  | no-yds   | ff  | fr-yds | int-yds | qbh    | brup | kick | kick  | rush    | rcv | saf | t/o | pts |
| Sep 02 | at Sacred Heart | 30  | 60  | 90    | 10.0-27  | 3.0-13   | 0   | 0-0    | 1-0     | 0      | 0    | 0    | 1-2   | 0       | 0   | 0   | 0   | 19  |
| Sep 09 | at Duke         | 30  | 54  | 84    | 3.0-3    | 0.0-0    | 1   | 1-0    | 0-0     | 0      | 0    | 0    | 1-1   | 0       | 0   | 0   | 0   | 7   |
| Sep 16 | COLUMBIA        | 38  | 16  | 54    | 5.0-35   | 3.0-31   | 0   | 0-0    | 1-12    | 8      | 6    | 0    | 3-3   | 0       | 0   | 0   | 3   | 24  |
| Sep 23 | MONMOUTH        | 47  | 16  | 63    | 11.0-54  | 7.0-41   | 1   | 2-0    | 0-0     | 6      | 1    | 0    | 4-4   | 0       | 0   | 0   | 7   | 28  |
| Sep 30 | BUCKNELL        | 50  | 8   | 58    | 14.0-69  | 7.0-49   | 1   | 0-0    | 1-25    | 6      | 8    | 1    | 8-8   | 0       | 0   | 0   | 7   | 56  |
| Oct 07 | at Princeton    | 34  | 38  | 72    | 8.0-45   | 7.0-41   | 2   | 1-0    | 0-0     | 2      | 4    | 0    | 1-1   | 0       | 0   | 1   | 0   | 12  |
| Oct 21 | at Holy Cross   | 31  | 34  | 65    | 4.0-9    | 2.0-5    | 0   | 0-0    | 0-0     | 3      | 2    | 0    | 5-5   | 0       | 0   | 0   | 0   | 38  |
| Oct 28 | at Georgetown   | 37  | 38  | 75    | 6.0-23   | 2.0-14   | 1   | 1-0    | 2-46    | 4      | 11   | 0    | 5-5   | 0       | 0   | 0   | 14  | 35  |
| Nov 04 | COLGATE         | 46  | 6   | 52    | 8.0-31   | 2.0-16   | 1   | 0-0    | 0-0     | 7      | 3    | 1    | 4-4   | 0       | 0   | 0   | 0   | 34  |
| Nov 11 | FORDHAM         | 40  | 22  | 62    | 5.0-16   | 1.0-9    | 1   | 0-0    | 0-0     | 2      | 3    | 0    | 3-3   | 0       | 0   | 0   | 0   | 24  |
| Nov 18 | at Lehigh       | 35  | 16  | 51    | 5.0-12   | 1.0-6    | 2   | 2-0    | 1-0     | 0      | 4    | 0    | 7-7   | 0       | 0   | 0   | 21  | 49  |
|        |                 | 418 | 308 | 726   | 79.0-324 | 35.0-225 | 10  | 7-0    | 6-83    | 38     | 42   | 2    | 42-43 | 0       | 0   | 1   | 52  | 326 |
| Oppone | nts             | 423 | 248 | 671   | 58.0-197 | 21.0-119 | 4   | 4-5    | 6-27    | 11     | 27   | 0    | 23-25 | 0       | 1   | 0   | 14  | 244 |

|        |                 |     |      |      | Pun  | ting |    |    |     |     | Field  | Goals |      |     | Ki   | ckoffs |    |    |
|--------|-----------------|-----|------|------|------|------|----|----|-----|-----|--------|-------|------|-----|------|--------|----|----|
| Date   | Opponent        | no. | yds  | avg  | long | blkd | tb | fc | 50+ | i20 | md-att | long  | blkd | no. | yds  | avg    | tb | ob |
| Sep 02 | at Sacred Heart | 4   | 140  | 35.0 | 37   | 0    | 0  | 1  | 0   | 1   | 0-0    | 0     | 0    | 4   | 239  | 59.8   | 0  | 0  |
| Sep 09 | at Duke         | 4   | 153  | 38.2 | 48   | 0    | 0  | 0  | 0   | 2   | 0-0    | 0     | 0    | 2   | 85   | 42.5   | 0  | 1  |
| Sep 16 | COLUMBIA        | 3   | 120  | 40.0 | 46   | 0    | 0  | 1  | 0   | 0   | 1-2    | 34    | 0    | 5   | 296  | 59.2   | 0  | 0  |
| Sep 23 | MONMOUTH        | 4   | 157  | 39.2 | 52   | 0    | 1  | 0  | 1   | 1   | 0-0    | 0     | 0    | 5   | 268  | 53.6   | 1  | 0  |
| Sep 30 | BUCKNELL        | 3   | 105  | 35.0 | 40   | 0    | 0  | 0  | 0   | 2   | 0-0    | 0     | 0    | 9   | 404  | 44.9   | 1  | 1  |
| Oct 07 | at Princeton    | 7   | 257  | 36.7 | 57   | 0    | 0  | 0  | 1   | 3   | 1-1    | 40    | 0    | 3   | 184  | 61.3   | 1  | 0  |
| Oct 21 | at Holy Cross   | 1   | 40   | 40.0 | 40   | 0    | 0  | 0  | 0   | 0   | 1-2    | 32    | 0    | 7   | 358  | 51.1   | 0  | 0  |
| Oct 28 | at Georgetown   | 5   | 176  | 35.2 | 43   | 0    | 0  | 0  | 0   | 1   | 0-1    | 0     | 0    | 6   | 346  | 57.7   | 0  | 0  |
| Nov 04 | COLGATE         | 4   | 123  | 30.8 | 41   | 0    | 0  | 1  | 0   | 0   | 2-2    | 37    | 0    | 6   | 237  | 39.5   | 0  | 1  |
| Nov 11 | FORDHAM         | 3   | 102  | 34.0 | 39   | 0    | 0  | 2  | 0   | 0   | 1-1    | 24    | 0    | 5   | 281  | 56.2   | 1  | 0  |
| Nov 18 | at Lehigh       | 3   | 111  | 37.0 | 47   | 0    | 0  | 0  | 0   | 0   | 0-0    | 0     | 0    | 8   | 401  | 50.1   | 0  | 0  |
|        |                 | 41  | 1484 | 36.2 | 57   | 0    | 1  | 5  | 2   | 10  | 6-9    | 40    | 0    | 60  | 3099 | 51.7   | 4  | 3  |
| Oppone | nts             | 37  | 1525 | 41.2 | 69   | 1    | 4  | 12 | 6   | 16  | 9-17   | 47    | 1    | 51  | 2235 | 43.8   | 6  | 4  |

# 2023 LAFAYETTE FOOTBALL Lafayette Opponent Game-by-Game (Nov. 18, 2023) All games

### **OPPONENT STATISTICS**

|           |                 |     | Rushin | g  |    | Receiving |      |    | Pas | sing        |      |    | Kid | k Retu | urns |    | Pui | nt Retu | ırns |    | tot |      |
|-----------|-----------------|-----|--------|----|----|-----------|------|----|-----|-------------|------|----|-----|--------|------|----|-----|---------|------|----|-----|------|
| Date      | Opponent        | no. | yds    | td | lg | no.       | yds  | td | lg  | cmp-att-int | yds  | td | lg  | no.    | yds  | td | lg  | no.     | yds  | td | lg  | off  |
| Sep 02    | at Sacred Heart | 39  | 116    | 1  | 27 | 17        | 138  | 1  | 19  | 17-28-1     | 138  | 1  | 19  | 4      | 114  | 0  | 47  | 2       | 3    | 0  | 3   | 254  |
| Sep 09    | at Duke         | 45  | 261    | 4  | 39 | 20        | 254  | 2  | 49  | 20-21-0     | 254  | 2  | 49  | 1      | 2    | 0  | 2   | 1       | 2    | 0  | 2   | 515  |
| Sep 16    | COLUMBIA        | 30  | 65     | 0  | 10 | 9         | 92   | 0  | 19  | 9-25-1      | 92   | 0  | 19  | 5      | 84   | 0  | 26  | 2       | 27   | 0  | 14  | 157  |
| Sep 23    | MONMOUTH        | 36  | 58     | 0  | 19 | 21        | 234  | 2  | 27  | 21-33-0     | 234  | 2  | 27  | 3      | 57   | 0  | 25  | 0       | 0    | 0  | 0   | 292  |
| Sep 30    | BUCKNELL        | 22  | -3     | 1  | 14 | 31        | 333  | 2  | 36  | 31-49-1     | 333  | 2  | 36  | 4      | 137  | 0  | 61  | 3       | 16   | 0  | 7   | 330  |
| Oct 07    | at Princeton    | 26  | 3      | 0  | 9  | 26        | 310  | 1  | 57  | 26-35-0     | 310  | 1  | 57  | 2      | 51   | 0  | 27  | 3       | 28   | 0  | 12  | 313  |
| Oct 21    | at Holy Cross   | 47  | 440    | 4  | 70 | 7         | 85   | 1  | 40  | 7-21-0      | 85   | 1  | 40  | 3      | 62   | 0  | 26  | 1       | 12   | 0  | 12  | 525  |
| Oct 28    | at Georgetown   | 23  | 36     | 0  | 11 | 35        | 428  | 3  | 81  | 35-57-2     | 428  | 3  | 81  | 5      | 80   | 0  | 20  | 2       | 23   | 0  | 17  | 464  |
| Nov 04    | COLGATE         | 35  | 93     | 2  | 16 | 21        | 210  | 3  | 43  | 21-36-0     | 210  | 3  | 43  | 2      | 57   | 0  | 41  | 1       | 7    | 0  | 7   | 303  |
| Nov 11    | FORDHAM         | 32  | 113    | 1  | 13 | 23        | 253  | 1  | 24  | 23-34-0     | 253  | 1  | 24  | 2      | 47   | 0  | 18  | 1       | 5    | 0  | 5   | 366  |
| Nov 18    | at Lehigh       | 28  | 123    | 1  | 33 | 18        | 124  | 2  | 24  | 18-31-1     | 124  | 2  | 24  | 5      | 110  | 0  | 34  | 1       | 5    | 0  | 5   | 247  |
|           |                 | 363 | 1305   | 14 | 70 | 228       | 2461 | 18 | 81  | 228-370-6   | 2461 | 18 | 81  | 36     | 801  | 0  | 61  | 17      | 128  | 0  | 17  | 3766 |
| Lafayette |                 | 442 | 2153   | 25 | 72 | 166       | 1881 | 18 | 63  | 166-253-6   | 1881 | 18 | 63  | 17     | 282  | 0  | 40  | 6       | 52   | 0  | 25  | 4034 |

Games: 11 • Avg/rush: 3.6 • Avg/catch: 10.8 • Pass effic: 130.30 • KR avg: 22.2 • PR avg: 7.5 • All purpose avg/game: 429.3 • Total offense avg/gm: 342.4

|          |                 | Tackles |     |       | Sacks    | Fun      | nble | Pass Defense blkd PAT Attempts |         |     |      | s    |       | off  |     |     |     |     |
|----------|-----------------|---------|-----|-------|----------|----------|------|--------------------------------|---------|-----|------|------|-------|------|-----|-----|-----|-----|
| Date     | Opponent        | ua      | а   | total | tfl-yds  | no-yds   | ff   | fr-yds                         | int-yds | qbh | brup | kick | kick  | rush | rcv | saf | t/o | pts |
| Sep 02   | at Sacred Heart | 18      | 38  | 56    | 7.0-31   | 3.0-24   | 1    | 1-5                            | 1-25    | 0   | 2    | 0    | 2-2   | 0    | 0   | 0   | 0   | 14  |
| Sep 09   | at Duke         | 26      | 26  | 52    | 6.0-14   | 2.0-8    | 0    | 0-0                            | 2-0     | 1   | 3    | 0    | 6-6   | 0    | 0   | 0   | 7   | 42  |
| Sep 16   | COLUMBIA        | 54      | 16  | 70    | 5.0-19   | 3.0-15   | 0    | 1-0                            | 0-0     | 1   | 4    | 0    | 0-0   | 0    | 0   | 0   | 0   | 3   |
| Sep 23   | MONMOUTH        | 43      | 20  | 63    | 3.0-7    | 1.0-2    | 0    | 0-0                            | 0-0     | 0   | 1    | 0    | 0-0   | 0    | 1   | 0   | 0   | 20  |
| Sep 30   | BUCKNELL        | 53      | 4   | 57    | 2.0-6    | 1.0-5    | 0    | 0-0                            | 0-0     | 0   | 4    | 0    | 1-1   | 0    | 0   | 0   | 0   | 22  |
| Oct 07   | at Princeton    | 28      | 44  | 72    | 6.0-18   | 3.0-12   | 0    | 0-0                            | 0-0     | 0   | 2    | 0    | 0-1   | 0    | 0   | 0   | 0   | 9   |
| Oct 21   | at Holy Cross   | 30      | 38  | 68    | 5.0-15   | 2.0-10   | 0    | 0-0                            | 0-0     | 2   | 0    | 0    | 5-5   | 0    | 0   | 0   | 0   | 35  |
| Oct 28   | at Georgetown   | 35      | 14  | 49    | 9.0-35   | 3.0-18   | 0    | 0-0                            | 2-2     | 3   | 2    | 0    | 1-1   | 0    | 0   | 0   | 0   | 25  |
| Nov 04   | COLGATE         | 61      | 6   | 67    | 7.0-41   | 3.0-25   | 2    | 2-0                            | 1-0     | 4   | 4    | 0    | 4-4   | 0    | 0   | 0   | 7   | 37  |
| Nov 11   | FORDHAM         | 35      | 24  | 59    | 6.0-8    | 0.0-0    | 1    | 0-0                            | 0-0     | 0   | 1    | 0    | 1-2   | 0    | 0   | 0   | 0   | 16  |
| Nov 18   | at Lehigh       | 40      | 18  | 58    | 2.0-3    | 0.0-0    | 0    | 0-0                            | 0-0     | 0   | 4    | 0    | 3-3   | 0    | 0   | 0   | 0   | 21  |
|          |                 | 423     | 248 | 671   | 58.0-197 | 21.0-119 | 4    | 4-5                            | 6-27    | 11  | 27   | 0    | 23-25 | 0    | 1   | 0   | 14  | 244 |
| Lafavett | e               | 418     | 308 | 726   | 79.0-324 | 35.0-225 | 10   | 7-0                            | 6-83    | 38  | 42   | 2    | 42-43 | 0    | 0   | 1   | 52  | 326 |

|          |                 |     |      |      | Pun  | ting |    |    |     | - 1 | Field  | Goals |      |     | Ki   | ckoffs |    |    |
|----------|-----------------|-----|------|------|------|------|----|----|-----|-----|--------|-------|------|-----|------|--------|----|----|
| Date     | Opponent        | no. | yds  | avg  | long | blkd | tb | fc | 50+ | i20 | md-att | long  | blkd | no. | yds  | avg    | tb | ob |
| Sep 02   | at Sacred Heart | 4   | 182  | 45.5 | 52   | 0    | 1  | 1  | 1   | 2   | 0-2    | 0     | 0    | 3   | 144  | 48.0   | 0  | 0  |
| Sep 09   | at Duke         | 0   | 0    | 0.0  | 0    | 0    | 0  | 0  | 0   | 0   | 0-1    | 0     | 0    | 7   | 316  | 45.1   | 1  | 0  |
| Sep 16   | COLUMBIA        | 4   | 191  | 47.8 | 56   | 0    | 0  | 1  | 3   | 3   | 1-1    | 42    | 0    | 2   | 128  | 64.0   | 0  | 0  |
| Sep 23   | MONMOUTH        | 3   | 157  | 52.3 | 69   | 0    | 0  | 1  | 1   | 2   | 2-2    | 47    | 0    | 4   | 193  | 48.2   | 1  | 1  |
| Sep 30   | BUCKNELL        | 4   | 142  | 35.5 | 56   | 1    | 0  | 0  | 1   | 2   | 1-2    | 29    | 0    | 5   | 268  | 53.6   | 2  | 0  |
| Oct 07   | at Princeton    | 3   | 103  | 34.3 | 37   | 0    | 0  | 1  | 0   | 2   | 1-2    | 29    | 0    | 4   | 164  | 41.0   | 1  | 0  |
| Oct 21   | at Holy Cross   | 3   | 116  | 38.7 | 43   | 0    | 0  | 2  | 0   | 1   | 0-0    | 0     | 0    | 6   | 247  | 41.2   | 0  | 0  |
| Oct 28   | at Georgetown   | 4   | 161  | 40.2 | 44   | 0    | 2  | 1  | 0   | 1   | 2-2    | 36    | 0    | 6   | 71   | 11.8   | 0  | 3  |
| Nov 04   | COLGATE         | 6   | 238  | 39.7 | 46   | 0    | 0  | 2  | 0   | 2   | 1-3    | 31    | 1    | 6   | 346  | 57.7   | 1  | 0  |
| Nov 11   | FORDHAM         | 3   | 123  | 41.0 | 48   | 0    | 1  | 1  | 0   | 0   | 1-2    | 29    | 0    | 4   | 169  | 42.2   | 0  | 0  |
| Nov 18   | at Lehigh       | 3   | 112  | 37.3 | 45   | 0    | 0  | 2  | 0   | 1   | 0-0    | 0     | 0    | 4   | 189  | 47.2   | 0  | 0  |
|          |                 | 37  | 1525 | 41.2 | 69   | 1    | 4  | 12 | 6   | 16  | 9-17   | 47    | 1    | 51  | 2235 | 43.8   | 6  | 4  |
| Lafayett | e               | 41  | 1484 | 36.2 | 57   | 0    | 1  | 5  | 2   | 10  | 6-9    | 40    | 0    | 60  | 3099 | 51.7   | 4  | 3  |

| SEASON | CAREER |
|--------|--------|
|--------|--------|

|                  |     |      |       | PAT   |          | l   |     |     |     |    |     |       | PA   | т               |      |     |     |     |
|------------------|-----|------|-------|-------|----------|-----|-----|-----|-----|----|-----|-------|------|-----------------|------|-----|-----|-----|
| Scoring          | td  | fg   | kick  | rush  | rcv pass | dxp | saf | pts | 1   | td | fg  | kick  | rush | n rcv           | pass | dxp | saf | pts |
| Curtis, Jamar    | 13  | -    | -     | -     |          | -   |     | 78  |     | 14 | -   | -     | -    |                 |      | -   | -   | 84  |
| Simonetta.Jack   | -   | 6-9  | 42-43 | -     |          | -   | -   | 60  |     | -  | 6-9 | 42-43 | -    | -               | -    | -   | -   | 60  |
| Denobile, Dean   | 6   | -    | -     | -     | - 0-1    | -   | -   | 36  |     | 6  | -   | -     | -    | -               | 0-1  | -   | -   | 36  |
| Carasia, Chris   | 5   | -    | -     | -     |          | -   | -   | 30  |     | 7  | -   | -     | -    | -               | -    | -   | -   | 42  |
| Steward, Elijah  | 4   | -    | -     | -     |          | -   | -   | 24  |     | 7  | -   | -     | -    | -               | -    | -   | -   | 42  |
| Persing, Carson  | 3   | -    | -     | -     |          | -   | -   | 18  |     | 3  | -   | -     | -    | -               | -    | -   | -   | 18  |
| Bruce, Troy      | 2   | -    | -     | -     |          | -   | -   | 12  |     | 2  | -   | -     | -    | -               | -    | -   | -   | 12  |
| Holmes, Dallas   | 2   | -    | -     | -     |          | -   | -   | 12  |     | 3  | -   | -     | -    | -               | -    | -   | -   | 18  |
| Gilbert,Mason    | 2   | -    | -     | -     |          | -   | -   | 12  |     | 3  | -   | -     | -    | -               | -    | -   | -   | 18  |
| Weber,Ethan      | 1   | -    | -     | -     |          | -   | -   | 6   |     | 1  | -   | -     | -    | -               | -    | -   | -   | 6   |
| White,Saiku      | 1   | -    | -     | -     |          | -   | -   | 6   |     | 1  | -   | -     | -    | -               | -    | -   | -   | 6   |
| Schuster,Ryan    | 1   | -    | -     | -     |          | -   | -   | 6   |     | 3  | -   | -     | -    | -               | -    | -   | -   | 18  |
| Edwards,Kente    | 1   | -    | -     | -     |          | -   | -   | 6   |     | 1  | -   | -     | -    | -               | -    | -   | -   | 6   |
| Paige,Devin      | 1   | -    | -     | -     |          | -   | -   | 6   |     | 1  | -   | -     | -    | -               | -    | -   | -   | 6   |
| Adams, Nahjee    | 1   | -    | -     | -     |          | -   | -   | 6   |     | 1  | -   | -     | -    | -               | -    | -   | -   | 6   |
| Conyers, Jermain | 1   | -    | -     | -     |          | -   | -   | 6   |     | 1  | -   | -     | -    | -               | -    | -   | -   | 6   |
| TEAM             | -   | -    | -     | -     |          | -   |     | 2   |     |    |     |       |      |                 |      |     |     |     |
| Total            | 44  | 6-9  | 42-43 | -     | - 0-1    | -   | 1   | 326 |     |    |     |       |      |                 |      |     |     |     |
| Opponents        | 32  | 9-17 | 23-25 | 0-1   | 1 1-5    | -   | -   | 244 |     |    |     |       |      |                 |      |     |     |     |
| Punt Returns     | no. |      |       | td lg |          |     |     |     | n   | 0. | yds | avg   | td   | <b>lg</b><br>25 |      |     |     |     |
| DuBois,Gabe      | 3   |      |       | 0 25  |          |     |     |     |     | 4  | 39  | 9.8   | 0    |                 |      |     |     |     |
| Steward,Elijah   | 2   |      |       | 0 6   |          |     |     |     |     | 2  | 8   | 4.0   | 0    | 6               |      |     |     |     |
| Bruce,Troy       | 1   |      |       | 0 5   |          |     |     |     |     | 1  | 5   | 5.0   | 0    | 5               |      |     |     |     |
| Total            | 6   |      |       | 0 25  |          |     |     |     |     |    |     |       |      |                 |      |     |     |     |
| Opponents        | 17  | 128  | 7.5   | 0 17  |          |     |     |     |     |    |     |       |      |                 |      |     |     |     |
| Kick Returns     | no. |      |       | td lg |          |     |     |     |     | 0. | yds | avg   | td   | lg              |      |     |     |     |
| Bruce,Troy       | 10  |      |       | 0 40  |          |     |     |     | 1   | 10 | 181 | 18.1  | 0    | 40              |      |     |     |     |
| Conyers, Jermain | 3   |      |       | 0 24  |          |     |     |     |     | 3  | 30  | 10.0  | 0    | 24              |      |     |     |     |
| Edwards,Kente    | 3   |      |       | 0 22  |          |     |     |     |     | 3  | 47  | 15.7  | 0    | 22              |      |     |     |     |
| Persing, Carson  | 1   |      |       | 0 24  |          |     |     |     |     | 1  | 24  | 24.0  | 0    | 24              |      |     |     |     |
| Total            | 17  |      |       | 0 40  |          |     |     |     |     |    |     |       |      |                 |      |     |     |     |
| Opponents        | 36  | 801  | 22.2  | 0 61  |          |     |     |     |     |    |     |       |      |                 |      |     |     |     |
| Interceptions    | no. |      |       | td lg |          |     |     |     |     | 0. | yds | avg   | td   | lg              |      |     |     |     |
| White,Saiku      | 3   | 46   | 15.3  | 1 42  |          |     |     |     |     | 5  | 78  | 15.6  | 1    | 42              |      |     |     |     |
| Smallwood, Taylo | 1   |      |       | 0 0   |          |     |     |     |     | 1  | 0   | 0.0   | 0    | 0               |      |     |     |     |
| Johnson,Byron    | 1   | 12   | 12.0  | 0 12  |          |     |     |     |     | 1  | 12  | 12.0  | 0    | 12              |      |     |     |     |
| Brown,Neriyan    | 1   |      |       | 0 25  |          |     |     |     |     | 1  | 25  | 25.0  | 0    | 25              |      |     |     |     |
| Total            | 6   |      |       | 1 42  |          |     |     |     |     |    |     |       |      |                 |      |     |     |     |
| Opponents        | 6   | 27   | 4.5   | 0 25  |          |     |     |     |     |    |     |       |      |                 |      |     |     |     |
| Fumble Returns   | no. | yds  |       | td lg |          |     |     |     | n n | 0. | yds | avg   | td   | lg              |      |     |     |     |
| Total            | 0   | 0    | 0.0   | 0 0   |          |     |     |     |     |    |     |       |      |                 |      |     |     |     |
| Opponents        | 1   | 5    | 5.0   | 0 5   |          |     |     |     |     |    |     |       |      |                 |      |     |     |     |

| Rashing  |                  |    | SEA   | ASON   |         |      |       |       |    |          |    |    | CA     | REEF  | R      |      |      |       |    |       |
|--|------------------|----|-------|--------|---------|------|-------|-------|----|----------|----|----|--------|-------|--------|------|------|-------|----|-------|
| Curtis_Jamer   | Rushina          | ap | att   | qain   | loss    | net  | ava   | td    | la | avg/g    |    | αp | att    | gain  | loss   | net  | avq  | td    | la | ava/a |
| Bruce, Troy  |                  |    |       |        |         |      |       |       |    |          |    |    |        |       |        |      |      |       |    |       |
| Carylers, Jermain   10   |                  | 11 | 48    | 311    | 4       | 307  | 6.4   | 2 7   | 71 | 27.9     |    | 11 | 48     | 311   | 4      | 307  | 6.4  | 2     | 71 | 27.9  |
| Adams Nahjee 4 19 89 6 83 4.4 1 32 20.8 13 44 156 13 143 3.2 1 32 11.0 Pagis Dewin 10 4 57 0 57 142 0 54 5.7 1 10 4 57 0 57 142 0 54 5.7 1 10 4 57 0 57 142 0 54 5.7 1 10 4 57 0 57 142 0 54 5.7 1 10 4 57 0 57 1 20 57 142 0 54 5.7 1 10 4 57 0 57 1 20 57 142 0 54 5.7 1 10 4 57 0 57 1 20 57 142 0 54 5.7 1 10 4 57 0 57 1 20 57 142 0 54 5.7 1 10 4 57 0 57 1 20 54 1 10 4 1 10 1 10 1 10 1 10 1 10 1 1  | Denobile,Dean    | 11 | 80    | 290    | 117     | 173  | 2.2   | 6 2   | 21 | 15.7     |    | 11 | 80     | 290   | 117    | 173  | 2.2  | 6     | 21 | 15.7  |
| Paige Devin 10 4 57 0 57 14.2 0 54 57. 10 4 57 0 57 14.2 0 54 57. Weber Ethan 9 8 42 0 42 52 1 12 4.7 9 8 42 0 42 52 1 12 4.7 Weber Ethan 8 4 28 0 28 70 1 10 3.5 8 4 20 28 70 1 10 3.5 8 4 28 0 28 70 1 10 3.0 9 1 10 3.5 8 1 10 0 0 0 0 0 0 0 0 0 0 0 0 0 0 0 0  | Conyers, Jermain | 10 | 47    | 165    | 9       | 156  | 3.3   | 1 1   | 16 | 15.6     |    | 10 | 47     | 165   | 9      | 156  | 3.3  | 1     | 16 | 15.6  |
| Edwards Kente 9 8 4 28 0 42 5 2 1 12 47 9 8 42 0 42 5 2 1 12 47 0 35 8 4 28 0 24 5 2 1 12 47 0 35 8 4 28 0 24 2 5 2 1 12 47 0 35 8 4 28 0 24 2 70 1 10 35 20 20 20 3 30 20 20 3 30 3 19 105 270 226 6 26 -02 1 16 -14 3 0 35 20 2 2 8 31 12 19 2 4 1 13 0 9 10 10 10 10 10 10 10 10 10 10 10 10 10   | Adams, Nahjee    | 4  | 19    | 89     | 6       | 83   | 4.4   |       |    | 20.8     |    | 13 | 44     | 156   | 13     | 143  | 3.2  | 1     | 32 | 11.0  |
| Weber   Chan   B   | Paige,Devin      | 10 | 4     | 57     | 0       | 57 ′ |       |       |    | 5.7      |    |    |        | 57    | 0      | 57   | 14.2 | 0     |    | 5.7   |
| Davis AN-Shaun   | Edwards,Kente    |    |       |        | 0       | 42   | 5.2   | 1 1   | 12 | 4.7      |    |    | 8      |       | -      |      | 5.2  | 1     | 12 |       |
| Steward, Elijah   11   | Weber,Ethan      |    |       | 28     | 0       | 28   | 7.0   | 1 1   | 10 | 3.5      |    | 8  |        | 28    | 0      | 28   | 7.0  | 1     | 10 | 3.5   |
| Holmes, Dalies   | Davis,Ah-Shaun   |    |       |        |         |      |       |       |    |          |    |    |        |       |        |      |      |       |    |       |
| Schuster, Ryan   | Steward,Elijah   |    |       |        |         |      |       |       |    |          |    |    |        |       |        |      |      |       |    |       |
| TEAM   | Holmes,Dallas    |    |       |        |         |      |       |       |    |          |    |    |        |       |        | -    |      | -     |    |       |
| Total   11   442   2382   229   2153   4.9   25   72   195.7   |                  |    |       |        |         |      |       |       | -  |          |    | 7  | 49     | 126   | 145    | -19  | -0.4 | 3     | 22 | -2.7  |
| Passing  |                  |    |       |        |         |      |       |       |    |          |    |    |        |       |        |      |      |       |    |       |
| Passing  |                  |    |       |        |         |      |       |       |    |          |    |    |        |       |        |      |      |       |    |       |
| Denoble Deam   | Opponents        | 11 | 363   | 1609   | 304     | 1305 | 3.6   | 14 7  | 70 | 118.6    |    |    |        |       |        |      |      |       |    |       |
| Denoble Deam   |                  | gp |       |        |         |      |       |       |    |          |    |    |        |       |        |      |      |       |    | avg/g |
| Davis Ah-Shaun   3   | ,                |    |       |        |         |      |       |       |    |          |    |    |        |       |        |      |      |       |    | 167.4 |
| Total  | Schuster,Ryan    |    |       |        |         |      |       |       |    |          |    |    |        |       |        | 54.4 |      |       |    |       |
| Receiving   gp   no.   yds   avg   td   lg   avg/g   gp   no.   yds   avg   td   lg   avg/g  |                  |    |       |        |         |      |       |       |    |          |    | 19 | 113.99 | 9 194 | -335-9 | 57.9 | 2058 | 10    | 74 | 108.3 |
| Receiving   gp   no.   yds   avg   td   lg   avglg   gp   no.   yds   avg   td   lg   avglg  |                  |    |       |        |         |      |       |       |    |          |    |    |        |       |        |      |      |       |    |       |
| Steward_Elijah   | Opponents        | 11 | 130.3 | 30 228 | 3-370-6 | 61.0 | 5 246 | 61 18 | 3  | 81 223.7 |    |    |        |       |        |      |      |       |    |       |
| Steward, Elijah  | Receiving        | gp | no.   | yds    | avg     | td   | lg a  | avg/g |    |          |    | gp | no.    | yds   | avg    | td   | lg   | avg/g |    |       |
| Carasia, Chris         11         28         308         11.0         5         37         28.0         28         53         615         11.6         7         46         22.0           Gilbert, Mason         11         19         217         11.4         2         25         19.7         35         53         15.1         10.0         3         28         15.2           Curtis, Jamar         10         16         140         8.8         1         27         14.0         21         41         249         6.1         1         27         11.9           Holmes, Dallas         10         7         113         16.1         2         53         11.3         13         9         145         16.1         3         53         11.2           Palge, Devin         10         5         50         10.0         1         27         5.0         10         5         50         10.0         1         27         5.0           Rooney, Griffin         11         3         30         12         4.2         21         12         14         7.0         0         8         1.3         11         10         0         1.0   | Steward, Elijah  |    | 48    | 646    | 13.5    | 4    | 63    | 58.7  |    |          |    | 22 | 91     | 1016  | 11.2   | 6    |      |       |    |       |
| Gilbert,Mason 11 19 217 11.4 2 25 19.7 35 53 531 10.0 3 28 15.2 Curtis, Jamar 10 16 140 8.8 1 27 14.0 21 41 249 6.1 1 27 11.9 Holmes, Dallas 10 7 113 16.1 2 53 11.3 13 9 145 16.1 3 53 11.2 Paige, Devin 10 5 50 10.0 1 27 5.0 10 5 50 10.0 1 27 5.0 Rooney, Griffin 11 3 40 13.3 0 29 3.6 22 7 86 12.3 0 29 3.9 Smith, Carl 6 3 25 8.3 0 12 4.2 21 12 145 12.1 2 29 6.9 Conyers, Jermain 10 2 22 11.0 0 16 2.2 10 2 22 11.0 0 16 2.2 Ruce, Troy 11 2 14 7.0 0 8 13.3 11 2 14 7.0 0 8 13.3 Adams, Nahjee 4 1 24 24.0 0 24 6.0 13 3 39 13.0 0 24 3.0 Purvy, Shaun 5 1 1 1.0 0 1 0.2 5 1 1 1.0 0 0 0 0.9 Purvy, Shaun 5 1 1 166 1881 11.3 18 63 171.0 Depoblle, Dean 11 1 166 1881 11.3 18 63 171.0 Depoble, Dean 11 1 228 2461 10.8 18 81 223.7 Policy 11 28 2461 10.8 18 81 223.7 Policy 11 48 307 0 307 27.9 Conyers, Jermain 10 47 156 0 156 15.6 10 47 156 0 156 15.6 Adams, Nahjee 4 1 19 83 0 83 20.8 13 3 21 321 1798 0 1798 85.6 Bruce, Troy 11 4 8 307 0 307 27.9 Conyers, Jermain 10 47 156 0 156 15.6 10 47 156 0 156 15.6 Adams, Nahjee 4 1 19 83 0 83 20.8 13 44 143 0 143 11.0 Paige, Devin 10 4 57 0 57 5.7 Edwards, Kente 9 8 42 0 42 4.7 9 8 42 0 42 4.7 Schuster, Ryan 3 20 -11 40 29 9.7 7 139 -19 446 427 61.0 Paige, Devin 10 4 57 0 57 5.7 Edwards, Kente 9 8 42 0 42 4.7 Schuster, Ryan 3 20 -11 40 29 9.7 7 139 -19 446 427 61.0 Paige, Devin 11 4 35 0 .33 -33 .3 19 440 -26 2058 2032 106.9 Steward, Eliph 11 2 10 0 10 0.9 22 8 19 0 19 0.9 Steward, Eliph 11 2 10 0 10 0.9 22 8 19 0 19 0.9 Steward, Eliph 11 1 4 35 0 .35 .32 2 Total 11 4 35 0 .35 .32 2 Total 11 685 2153 1881 4034 366.7 | Persing, Carson  | 11 | 29    | 292    | 10.1    | 3    | 43    | 26.5  |    |          |    | 11 | 29     | 292   | 10.1   | 3    | 43   | 26.5  |    |       |
| Curtis, Jamar         10         16         140         8.8         1         27         14.0         21         41         249         6.1         1         27         11.9           Holmes, Dallas         10         7         113         16.1         2         53         11.3         13         9         145         16.1         3         53         11.2           Paige, Devin         10         5         50         10.0         1         27         50           Rooney, Griffin         11         3         40         13.3         0         29         3.6         22         7         86         12.3         0         29         3.9           Smith, Carl         6         3         25         8.3         0         12         4.2         21         14.5         12.1         2         29         3.9           Smith, Carl         6         3         25         8.3         0         12         4.2         21         14.0         0         29         3.0         22         11.0         0         6         22         11.0         0         0         20         11         1         0         0  | Carasia, Chris   | 11 | 28    | 308    | 11.0    | 5    | 37    | 28.0  |    |          |    |    | 53     | 615   | 11.6   | 7    | 46   | 22.0  |    |       |
| Holmes, Dallas   | Gilbert,Mason    | 11 | 19    | 217    | 11.4    | 2    | 25    | 19.7  |    |          |    | 35 | 53     | 531   | 10.0   | 3    | 28   | 15.2  |    |       |
| Paige, Devin         10         5         50         10.0         1         27         5.0           Rooney, Griffin         11         3         40         13.3         0         29         3.6         22         7         86         12.3         0         29         3.9           Smith, Carl         6         3         25         8.3         0         12         4.2         21         12         145         12.1         2         29         6.9           Conyers, Jermain         10         2         22         11.0         0         16         2.2           Bruce, Troy         11         2         14         7.0         0         8         1.3         11         2         14         7.0         0         8         1.3           Adams, Nahjee         4         1         24         24.0         0         24         6.0         13         3         9         13.0         0         4         1.0         2         1.0         1         0.2         1         1.0         0         0         0         0         0         0         0         0         0         0         0         0   | Curtis,Jamar     | 10 | 16    | 140    | 8.8     | 1    | 27    | 14.0  |    |          |    | 21 |        | 249   | 6.1    |      | 27   | 11.9  |    |       |
| Rooney,Griffin   |                  |    |       |        |         |      |       |       |    |          |    |    |        |       |        |      |      |       |    |       |
| Smith,Carl         6         3         25         8.3         0         12         4.2         21         12         145         12.1         2         29         6.9           Conyers, Jermain         10         2         22         11.0         0         16         2.2           Bruce, Troy         11         2         14         7.0         0         8         1.3           Adams, Nahjee         4         1         24         24.0         0         24         6.0         13         3         39         13.0         0         24         3.0           Purvy, Shaun         5         1         1         1.0         0         1         0.2         5         1         1         1.0         0         1         0.2         5         1         1         1.0         0         0         -0.1         9         1         -1         -1.0         0         0         -0.1         9         1         -1         -1.0         0         0         -0.9         11         1         -10.0         0         0         -0.9         11         1         -10.0         0         0         0         0  |                  |    |       | 50     |         |      |       |       |    |          |    |    |        |       | 10.0   |      |      |       |    |       |
| Conyers, Jermain         10         2         22         11.0         0         16         2.2           Bruce, Troy         11         2         14         7.0         0         8         1.3         11         2         14         7.0         0         8         1.3           Purvy, Shaun         5         1         1         0         0         1         0.2         5         1         1         0         0         24         3.0           Purvy, Shaun         5         1         1         0         0         0         0.1         0  |                  |    |       |        |         |      |       |       |    |          |    |    |        |       |        |      |      |       |    |       |
| Bruce,Troy         11         2         14         7.0         0         8         1.3           Adams,Nahjee         4         1         24         24.0         0         24         6.0         13         3         39         13.0         0         24         3.0           Purvy,Shaun         5         1         1         1.0         0         1         0.2         5         1         1         1.0         0         0         2.1         2.0         0 <td>Smith,Carl</td> <td></td>   | Smith,Carl       |    |       |        |         |      |       |       |    |          |    |    |        |       |        |      |      |       |    |       |
| Adams, Nahjee         4         1         24         24.0         0         24         6.0         13         3         39         13.0         0         24         3.0           Purvy, Shaun         5         1         1         1.0         0         1         0.2         5         1         1         1.0         0         1         0.2           Edwards, Kente         9         1         -1         -1.0         0         0         -0.9         11         1         -1.0         0         0         -0.9         11         1         -10         -10.0         0         -0.9         0         -0.9         0         -0.9         0         -0.9         0         -0.9         0         -0.9         0         -0.9         0         -0.9         0         -0.9         0         -0.0         0         -0.9         0         -0.0         0         -0.9         0         -0.0         0         -0.9         0         -0.0         0         -0.9         0         -0.0         0         -0.9         0         -0.0         0         -0.9         0         -0.0         -0.0         0         -0.9         0         -0.0   | •                |    |       |        |         |      |       |       |    |          |    |    |        |       |        |      |      |       |    |       |
| Purvy, Shaun         5         1         1         1.0         0         1         0.2         5         1         1         1.0         0         1         0.2           Edwards, Kente         9         1         -1         -1.0         0         0         -0.1         9         1         -1         -1.0         0         0         -0.1           Denobile, Dean         11         1         -10         -10.0         0         0         -0.9           Total Offense         g         plays         rush         pass         total         avg/g           Denobile, Dean         11         319         173         1841         2014         183.1         11         319         173         1841         2014         183.1           Curtis, Jamar         10         206         1333         0         1333         133.3         3         21         321         1798         0         1798         85.6           Bruce, Troy         11         48         307         0         307         27.9         11         48         307         0         307         27.9           Conyers, Jermain         10         47  |                  |    |       |        |         |      |       |       |    |          |    |    |        |       |        |      |      |       |    |       |
| Edwards, Kente         9         1         -1         -1.0         0         0         -0.1         9         1         -1         -1.0         0         0         -0.1           Denobile, Dean         11         1         -10         -10.0         0         0         -0.9           Total         11         166         1881         11.3         18         63         171.0           Opponents         11         228         2461         10.8         18         81         223.7           Total Offense         g         plays         rush         pass         total         avg/g           Denobile, Dean         11         319         173         1841         2014         183.1         11         319         173         1841         2014         183.1           Curtis, Jamar         10         206         1333         0         1333         133.3         3         21         321         1798         0         1798         85.6           Bruce, Troy         11         48         307         0         307         27.9         11         48         307         0         307         27.9           Conyers  |                  |    |       |        |         |      |       |       |    |          |    |    |        |       |        |      |      |       |    |       |
| Denobile, Dean   11  | **               |    |       |        |         |      |       |       |    |          |    |    |        |       |        |      |      |       |    |       |
| Total         11         166         1881         11.3         18         63         171.0           Opponents         11         228         2461         10.8         18         81         223.7           Total Offense         g         plays         rush         pass         total         avg/g           Denobile, Dean         11         319         173         1841         2014         183.1         11         319         173         1841         2014         183.1           Curtis, Jamar         10         206         1333         0         1333         133.3         21         321         1798         0         1798         85.6           Bruce, Troy         11         48         307         0         307         27.9         11         48         307         0         307         27.9           Conyers, Jermain         10         47         156         0         156         15.6         10         47         156         0         156         15.6           Adams, Nahjee         4         19         83         0         83         20.8         13         44         143         0         143   | ·                |    |       |        |         |      |       |       |    |          |    |    |        |       |        |      |      |       |    |       |
| Opponents         11         228         2461         10.8         18         81         223.7           Total Offense         g         plays         rush         pass         total         avg/g           Denobile, Dean         11         319         173         1841         2014         183.1         11         319         173         1841         2014         183.1           Curtis, Jamar         10         206         1333         0         1333         133.3         21         321         1798         0         1798         85.6           Bruce, Troy         11         48         307         0         307         27.9         11         48         307         0         307         27.9           Conyers, Jermain         10         47         156         0         156         15.6         10         47         156         0         156         15.6           Adams, Nahjee         4         19         83         0         83         20.8         13         44         143         0         143         11.0           Paige, Devin         10         4         57         0         57         5.7   |                  |    |       |        |         |      |       |       |    |          |    | 11 | 1      | -10   | -10.0  | 0    | 0    | -0.9  |    |       |
| Total Offense         g         plays         rush         pass         total         avg/g           Denobile, Dean         11         319         173         1841         2014         183.1         11         319         173         1841         2014         183.1           Curtis, Jamar         10         206         1333         1333         1333         21         321         1798         0         1798         85.6           Bruce, Troy         11         48         307         0         307         27.9         11         48         307         0         307         27.9           Conyers, Jermain         10         47         156         0         156         15.6         10         47         156         0         156         15.6           Adams, Nahjee         4         19         83         0         83         20.8         13         44         143         0         143         11.0           Paige, Devin         10         4         57         0         57         5.7         10         4         57         0         57         5.7           Edwards, Kente         9         8         42 <td></td>  |                  |    |       |        |         |      |       |       |    |          |    |    |        |       |        |      |      |       |    |       |
| Denobile, Dean         11         319         173         1841         2014         183.1           Curtis, Jamar         10         206         1333         0         1333         133.3         21         321         1798         0         1798         85.6           Bruce, Troy         11         48         307         0         307         27.9         11         48         307         0         307         27.9           Conyers, Jermain         10         47         156         0         156         15.6         10         47         156         0         156         15.6           Adams, Nahjee         4         19         83         0         83         20.8         13         44         143         0         143         11.0           Paige, Devin         10         4         57         0         57         5.7         10         4         57         0         57         5.7           Edwards, Kente         9         8         42         0         42         4.7         9         8         42         0         42         4.7           Schuster, Ryan         3         20         -11   | Opponents        | 11 | 228   | 2461   | 10.8    | 18   | 81 2  | 223.7 |    |          |    |    |        |       |        |      |      |       |    |       |
| Curtis, Jamar         10         206         1333         0         1333         133.3         21         321         1798         0         1798         85.6           Bruce, Troy         11         48         307         0         307         27.9           Conyers, Jermain         10         47         156         0         156         15.6         10         47         156         0         156         15.6           Adams, Nahjee         4         19         83         0         83         20.8         13         44         143         0         143         11.0           Paige, Devin         10         4         57         0         57         5.7         10         4         57         0         57         5.7           Edwards, Kente         9         8         42         0         42         4.7         9         8         42         0         42         4.7           Schuster, Ryan         3         20         -11         40         29         9.7         7         139         -19         446         427         61.0           Weber, Ethan         8         4         28 <t< td=""><td></td><td></td><td></td><td></td><td></td><td></td><td></td><td></td><td></td><td></td><td></td><td></td><td></td><td></td><td></td><td></td><td></td><td></td><td></td><td></td></t<>   |                  |    |       |        |         |      |       |       |    |          |    |    |        |       |        |      |      |       |    |       |
| Bruce, Troy         11         48         307         0         307         27.9           Conyers, Jermain         10         47         156         0         156         15.6         10         47         156         0         156         15.6           Adams, Nahjee         4         19         83         0         83         20.8         13         44         143         0         143         11.0           Paige, Devin         10         4         57         0         57         5.7         10         4         57         0         57         5.7           Edwards, Kente         9         8         42         0         42         4.7         9         8         42         0         42         4.7           Schuster, Ryan         3         20         -11         40         29         9.7         7         139         -19         446         427         61.0           Weber, Ethan         8         4         28         0         28         3.5         8         4         28         0         28         3.5           Davis, Ah-Shaun         3         3         10         0  |                  |    |       |        |         |      |       |       |    |          |    |    |        |       |        |      |      |       |    |       |
| Conyers, Jermain         10         47         156         0         156         15.6           Adams, Nahjee         4         19         83         0         83         20.8         13         44         143         0         143         11.0           Paige, Devin         10         4         57         0         57         5.7         10         4         57         0         57         5.7           Edwards, Kente         9         8         42         0         42         4.7         9         8         42         0         42         4.7           Schuster, Ryan         3         20         -11         40         29         9.7         7         139         -19         446         427         61.0           Weber, Ethan         8         4         28         0         28         3.5         8         4         28         0         28         3.5           Davis, Ah-Shaun         3         3         10         0         10         3.3         19         440         -26         2058         2032         106.9           Steward, Elijah         11         2         10         0  | •                |    |       |        |         |      |       |       |    |          |    |    |        |       |        |      |      |       |    |       |
| Adams,Nahjee       4       19       83       0       83       20.8       13       44       143       0       143       11.0         Paige,Devin       10       4       57       0       57       5.7       10       4       57       0       57       5.7         Edwards,Kente       9       8       42       0       42       4.7       9       8       42       0       42       4.7         Schuster,Ryan       3       20       -11       40       29       9.7       7       139       -19       446       427       61.0         Weber,Ethan       8       4       28       0       28       3.5       8       4       28       0       28       3.5         Davis,Ah-Shaun       3       3       10       0       10       3.3       19       440       -26       2058       2032       106.9         Steward,Elijah       11       2       10       0       10       0.9       22       8       19       0       19       0.9         TEAM       11       695       2153       1881       4034       366.7  | Bruce,Troy       |    |       |        |         |      | 27.9  | 9     |    |          |    |    |        |       | -      |      |      |       |    |       |
| Paige, Devin       10       4       57       0       57       5.7         Edwards, Kente       9       8       42       0       42       4.7       9       8       42       0       42       4.7         Schuster, Ryan       3       20       -11       40       29       9.7       7       139       -19       446       427       61.0         Weber, Ethan       8       4       28       0       28       3.5       8       4       28       0       28       3.5         Davis, Ah-Shaun       3       3       10       0       10       3.3       19       440       -26       2058       2032       106.9         Steward, Elijah       11       2       10       0       10       0.9       22       8       19       0       19       0.9         TEAM       11       695       2153       1881       4034       366.7       366.7       366.7       366.7   |                  |    |       |        |         |      |       |       |    |          |    |    |        |       |        |      |      |       |    |       |
| Edwards,Kente       9       8       42       0       42       4.7       9       8       42       0       42       4.7         Schuster,Ryan       3       20       -11       40       29       9.7       7       139       -19       446       427       61.0         Weber,Ethan       8       4       28       0       28       3.5         Davis,Ah-Shaun       3       3       10       0       10       3.3       19       440       -26       2058       2032       106.9         Steward,Elijah       11       2       10       0       10       0.9       22       8       19       0       19       0.9         Total       11       695       2153       1881       4034       366.7       366.7   |                  |    |       |        |         |      |       |       |    |          |    |    |        |       |        |      |      |       |    |       |
| Schuster,Ryan         3         20         -11         40         29         9.7         7         139         -19         446         427         61.0           Weber,Ethan         8         4         28         0         28         3.5           Davis,Ah-Shaun         3         3         10         0         10         3.3         19         440         -26         2058         2032         106.9           Steward,Elijah         11         2         10         0         10         0.9         22         8         19         0         19         0.9           TEAM         11         695         2153         1881         4034         366.7         46.0         22         8         19         0         19         0.9  |                  |    |       |        |         |      |       |       |    |          |    |    |        |       |        |      |      |       |    |       |
| Weber,Ethan       8       4       28       0       28       3.5       8       4       28       0       28       3.5         Davis,Ah-Shaun       3       3       10       0       10       3.3       19       440       -26       2058       2032       106.9         Steward,Elijah       11       2       10       0       10       0.9       22       8       19       0       19       0.9         TEAM       11       695       2153       1881       4034       366.7  |                  |    |       |        |         |      |       |       |    |          |    |    |        |       |        |      |      |       |    |       |
| Davis,Åh-Shaun       3       3       10       0       10       3.3       19       440       -26       2058       2032       106.9         Steward,Elijah       11       2       10       0       10       0.9       22       8       19       0       19       0.9         TEAM       11       14       -35       0       -35       -3.2         Total       11       695       2153       1881       4034       366.7   |                  |    |       |        |         |      |       |       |    |          |    | 1  |        |       |        |      |      |       |    |       |
| Steward, Elijah     11     2     10     0     10     0.9       TEAM     11     14     -35     0     -35     -3.2       Total     11     695     2153     1881     4034     366.7   |                  |    |       |        |         |      |       |       |    |          |    |    |        |       |        |      |      |       |    |       |
| TEAM 11 14 -35 0 -35 -3.2<br>Total 11 695 2153 1881 4034 366.7   |                  |    |       |        |         |      |       |       |    |          |    | 4  |        |       |        |      |      |       |    |       |
| Total 11 695 2153 1881 4034 366.7  |                  |    |       |        |         |      |       |       |    |          | 22 |    | 8      | 19    | 0      | 19   | 0.9  |       |    |       |
|  |                  |    |       |        |         |      |       |       |    |          |    |    |        |       |        |      |      |       |    |       |
| Opponents 11 733 1305 2461 3766 342.4  |                  |    |       |        |         |      |       |       |    |          |    |    |        |       |        |      |      |       |    |       |
|  | Opponents        | 11 | 733   | 1305   | 2461    | 3766 | 342.4 | 1     |    |          |    |    |        |       |        |      |      |       |    |       |

|                  |     |      | SEA     | SON   |        |        |          |       |     |      | CAREE   | R              |     |    |       |       |
|------------------|-----|------|---------|-------|--------|--------|----------|-------|-----|------|---------|----------------|-----|----|-------|-------|
| All Purpose      | g   | rush | rcv     | pr    | kr     | ir     | total    | avg/g | g   | rush | rcv     | pr             | kr  | ir | total | avg/g |
| Curtis, Jamar    | 10  | 1333 | 140     | 0     | 0      | 0      | 1473     | 147.3 | 21  | 1798 | 249     | 31             | 325 | 0  | 2403  | 114.4 |
| Steward, Elijah  | 11  | 10   | 646     | 8     | 0      | 0      | 664      | 60.4  | 22  | 19   | 1016    | 8              | 0   | 0  | 1043  | 47.4  |
| Bruce, Troy      | 11  | 307  | 14      | 5     | 181    | 0      | 507      | 46.1  | 11  | 307  | 14      | 5              | 181 | 0  | 507   | 46.1  |
| Persing, Carson  | 11  | 0    | 292     | 0     | 24     | 0      | 316      | 28.7  | 11  | 0    | 292     | 0              | 24  | 0  | 316   | 28.7  |
| Carasia, Chris   | 11  | 0    | 308     | 0     | 0      | 0      | 308      | 28.0  | 28  | 2    | 615     | 0              | 0   | 0  | 617   | 22.0  |
| Gilbert, Mason   | 11  | 0    | 217     | 0     | 0      | 0      | 217      | 19.7  | 35  | 0    | 531     | 0              | 0   | 0  | 531   | 15.2  |
| Conyers, Jermain | 10  | 156  | 22      | 0     | 30     | 0      | 208      | 20.8  | 10  | 156  | 22      | 0              | 30  | 0  | 208   | 20.8  |
| Denobile, Dean   | 11  | 173  | -10     | 0     | 0      | 0      | 163      | 14.8  | 11  | 173  | -10     | 0              | 0   | 0  | 163   | 14.8  |
| Holmes, Dallas   | 10  | 0    | 113     | 0     | 0      | 0      | 113      | 11.3  | 13  | 0    | 145     | 0              | 0   | 0  | 145   | 11.2  |
| Adams, Nahjee    | 4   | 83   | 24      | 0     | 0      | 0      | 107      | 26.8  | 13  | 143  | 39      | 0              | 75  | 0  | 257   | 19.8  |
| Paige, Devin     | 10  | 57   | 50      | 0     | 0      | 0      | 107      | 10.7  | 10  | 57   | 50      | 0              | 0   | 0  | 107   | 10.7  |
| Edwards,Kente    | 9   | 42   | -1      | 0     | 47     | 0      | 88       | 9.8   | 9   | 42   | -1      | 0              | 47  | 0  | 88    | 9.8   |
| White,Saiku      | 11  | 0    | 0       | 0     | 0      | 46     | 46       | 4.2   | 30  | 0    | 0       | 0              | 0   | 78 | 78    | 2.6   |
| Rooney, Griffin  | 11  | 0    | 40      | 0     | 0      | 0      | 40       | 3.6   | 22  | 0    | 86      | 0              | 0   | 0  | 86    | 3.9   |
| DuBois.Gabe      | 11  | 0    | 0       | 39    | 0      | 0      | 39       | 3.5   | 32  | 0    | 0       | 39             | 0   | 26 | 65    | 2.0   |
| Weber,Ethan      | 8   | 28   | 0       | 0     | 0      | 0      | 28       | 3.5   | 8   | 28   | 0       | 0              | 0   | 0  | 28    | 3.5   |
| Brown, Neriyan   | 11  | 0    | 0       | 0     | 0      | 25     | 25       | 2.3   | 32  | 0    | 0       | 0              | 127 | 25 | 152   | 4.8   |
| Smith, Carl      | 6   | 0    | 25      | 0     | 0      | 0      | 25       | 4.2   | 21  | 0    | 145     | 0              | 143 | 0  | 288   | 13.7  |
| Johnson, Byron   | 8   | 0    | 0       | 0     | 0      | 12     | 12       | 1.5   | 18  | 0    | 0       | 0              | 0   | 12 | 12    | 0.7   |
| Davis,Ah-Shaun   | 3   | 10   | 0       | 0     | 0      | 0      | 10       | 3.3   | 19  | -26  | 1       | 0              | 0   | 0  | -25   | -1.3  |
| Purvy,Shaun      | 5   | 0    | 1       | 0     | 0      | 0      | 1        | 0.2   | 5   | 0    | 1       | 0              | 0   | 0  | 1     | 0.2   |
| Schuster,Ryan    | 3   | -11  | 0       | 0     | 0      | 0      | -11      | -3.7  | 7   | -19  | 0       | 0              | 0   | 0  | -19   | -2.7  |
| TEAM             | 11  | -35  | 0       | 0     | 0      | 0      | -35      | -3.2  |     | 10   | Ū       | Ū              |     | Ū  | 10    | ,     |
| Total            | 11  | 2153 | 1881    | 52    | 282    | 83     | 4451     | 404.6 |     |      |         |                |     |    |       |       |
| Opponents        | 11  | 1305 | 2461    | 128   | 801    | 27     |          | 429.3 |     |      |         |                |     |    |       |       |
|                  | • • | 1000 | 2.0.    |       |        |        |          | 120.0 |     |      |         |                |     |    |       |       |
| Field Goals      |     |      | att goo |       |        |        |          |       | att | good | long    | blkd           |     |    |       |       |
| Simonetta, Jack  |     |      | -       | 6 40  |        |        |          |       | 9   | 6    | 40      | 0              |     |    |       |       |
| Total            |     |      |         | 6 40  |        | )      |          |       |     |      |         |                |     |    |       |       |
| Opponents        |     | Ź    | 17      | 9 4   | 7 ′    | 1      |          |       |     |      |         |                |     |    |       |       |
| Punting          |     |      |         |       |        |        | blk      |       | no. | yds  | avg lg  | j blk          |     |    |       |       |
| Trestik, Jakob   |     |      |         | 40 1  | 455 36 | 5.4 57 | 0        |       | 149 | 5778 | 38.8 57 | <del>'</del> 1 |     |    |       |       |
| Denobile, Dean   |     |      |         | 1     | 29 29  | .0 29  | 0        |       | 1   | 29   | 29.0 29 | 0              |     |    |       |       |
| Total            |     |      |         | 41 1  | 484 36 | .2 57  | <u> </u> |       |     |      |         |                |     |    |       |       |
| Opponents        |     |      |         | 37 1  | 525 41 | .2 69  | 1        |       |     |      |         |                |     |    |       |       |
| Kickoffs         |     | no.  | vds a   | vg tb | ob     |        |          |       | no. | vds  | avg tb  | o ob           |     |    |       |       |
| Wu,Darren        |     |      |         | 1.4 4 | 2      |        |          |       | 54  |      | 51.4 4  |                |     |    |       |       |
| Trestik, Jakob   |     | 6    |         | 1.0 0 | 1      |        |          |       | 73  | 3904 | 53.5 7  |                |     |    |       |       |
| Total            |     |      |         | 1.7 4 | 3      |        |          |       |     | 0001 | 10.0    | 0              |     |    |       |       |
| Opponents        |     |      | 2235 43 |       | 4      |        |          |       |     |      |         |                |     |    |       |       |
| Opponionto       |     | 01   | 2200 T  | J.U   | 7      |        |          |       |     |      |         |                |     |    |       |       |

**SEASON CAREER Defensive Leaders** a total tfl sack int pbu fr ff blk total sack int pbu fr ff blk Shaeffer, Billy 20.5 10.0 36.5 12.5 White, Saiku 4.5 6.0 7.5 2.5 17.0 Olivas, Marco 36.5 Forney, Preston 14.0 3.0 7.0 2.5 DuBois.Gabe 0.0 1.0 Brown.Nerivan 0.5 0.5 O'Hearn, Tim 9.0 4.5 14.5 6.5 Thomas, Reggie 3.0 1.0 3.0 1.0 Meite.Blamassi 5.5 4.0 8.5 5.0 4.0 5.5 4.0 Joseph, Jaylon 5.5 Cannon, Terell 1.0 1.5 Ntantang, A.T. 2.0 1.0 3.5 1.0 2 16 0.5 0.5 Smallwood, Taylo 0.0 1.5 Cross, Semaj 1.0 Riley, Darien 3.5 1.0 3.5 1.0 3.0 Peiffer, Phillip 1.0 3.0 1.0 Vaughn, Michael 3.0 2.5 3.0 2.5 Roundtree.Trist 1.0 1.0 McDonald, Stone 0.0 0.0 Crawley, Ahmir 0.0 0.0 Jones, Avery 0.0 0.0 3 Ordonez, Owen 0.5 0.5 Ajose-Williamso 0.0 0.0 Edwards, Jalen 0.0 0.0 Cummiskey, Tighe 0.0 0.0 0.0 Rooney, Griffin 0.0 0.5 0.5 Langan, lan 0.0 0.0 Oliver-Goodwin, 0.0 Bright, Bryson 0.0 0.0 Johnson, Byron 1.0 Edwards, Kente 0.0 0.0 Watkins, Trey 0.0 0.0 Jeanty, Darson 0.0 0.0 Eldred, Austin 0.0 0.0 McCoy, De'Marion 1.0 1.0 1.0 1.0 Conyers, Jermain 0.0 0.0 TM TEAM 0.0 86 Steward. Elijah 0.0 0.0 Mitala, Justin 0.0 0.0 0.0 1K Wu,Darren 0.0 0.0 0.0 Olmstead, John Trestik, Jakob 0.0 0.0 Purvy, Shaun 0.0 0.0 27 Bruce, Troy 0.0 0.0 Total 6 42 

Opponents

423 248 671

6 27

## **TEAM GAME HIGHS**

| Rushes           | 52   | vs Columbia (Sep 16, 2023)     |
|------------------|------|--------------------------------|
| Yards Rushing    | 316  | vs Bucknell (Sep 30, 2023)     |
| Yards Per Rush   | 6.7  | vs Bucknell (Sep 30, 2023)     |
| TD Rushes        | 4    | vs Bucknell (Sep 30, 2023)     |
|                  | 4    | at Lehigh (Nov 18, 2023)       |
| Pass attempts    | 44   | vs Colgate (Nov 04, 2023)      |
| Pass completions | 29   | vs Colgate (Nov 04, 2023)      |
| Yards Passing    | 262  | at Holy Cross (Oct 21, 2023)   |
| Yards Per Pass   | 15.4 | at Holy Cross (Oct 21, 2023)   |
| TD Passes        | 4    | vs Bucknell (Sep 30, 2023)     |
| Total Plays      | 81   | vs Colgate (Nov 04, 2023)      |
| Total Offense    | 545  | vs Bucknell (Sep 30, 2023)     |
| Yards Per Play   | 8.3  | at Holy Cross (Oct 21, 2023)   |
| Points           | 56   | vs Bucknell (Sep 30, 2023)     |
| Sacks By         | 7    | vs Monmouth (Sep 23, 2023)     |
|                  | 7    | vs Bucknell (Sep 30, 2023)     |
|                  | 7    | at Princeton (Oct 07, 2023)    |
| First Downs      | 28   | vs Colgate (Nov 04, 2023)      |
| Penalties        | 7    | at Sacred Heart (Sep 02, 2023) |
|                  | 7    | vs Bucknell (Sep 30, 2023)     |
| Penalty Yards    | 82   | vs Bucknell (Sep 30, 2023)     |
| Turnovers        | 3    | vs Colgate (Nov 04, 2023)      |
| Interceptions By | 2    | at Georgetown (Oct 28, 2023)   |
| Punts            | 7    | at Princeton (Oct 07, 2023)    |
| Punting Avg      | 40.0 | vs Columbia (Sep 16, 2023)     |
|                  | 40.0 | at Holy Cross (Oct 21, 2023)   |
| Long Punt        | 57   | at Princeton (Oct 07, 2023)    |
| Punts inside 20  | 3    | at Princeton (Oct 07, 2023)    |
| Long Punt Return | 25   | vs Bucknell (Sep 30, 2023)     |

## **INDIVIDUAL GAME HIGHS**

| Rushes              | 31   | Curtis, Jamar vs Fordham (Nov 11, 2023)      |
|---------------------|------|--|
| Yards Rushing       | 229  | Curtis, Jamar at Holy Cross (Oct 21, 2023)   |
| TD Rushes           | 3    | Curtis, Jamar at Lehigh (Nov 18, 2023)       |
| Long Rush           | 72   | Curtis, Jamar vs Fordham (Nov 11, 2023)      |
| Pass attempts       | 44   | Denobile, Dean vs Colgate (Nov 04, 2023)     |
| Pass completions    | 29   | Denobile, Dean vs Colgate (Nov 04, 2023)     |
| Yards Passing       | 262  | Denobile, Dean at Holy Cross (Oct 21, 2023)  |
| TD Passes           | 4    | Denobile, Dean vs Bucknell (Sep 30, 2023)    |
| Long Pass           | 63   | Denobile, Dean vs Bucknell (Sep 30, 2023)    |
| Receptions          | 8    | Steward, Elijah vs Colgate (Nov 04, 2023)    |
| Yards Receiving     | 99   | Steward, Elijah at Holy Cross (Oct 21, 2023) |
| TD Receptions       | 1    | Carasia,Chris at Duke (Sep 09, 2023)         |
|                     | 1    | Carasia, Chris vs Monmouth (Sep 23, 2023)    |
|                     | 1    | Steward, Elijah vs Monmouth (Sep 23, 2023)   |
|                     | 1    | Persing, Carson vs Bucknell (Sep 30, 2023)   |
|                     | 1    | Carasia, Chris vs Bucknell (Sep 30, 2023)    |
|                     | 1    | Curtis, Jamar vs Bucknell (Sep 30, 2023)     |
|                     | 1    | Steward, Elijah vs Bucknell (Sep 30, 2023)   |
|                     | 1    | Gilbert, Mason at Princeton (Oct 07, 2023)   |
|                     | 1    | Persing, Carson at Holy Cross (Oct 21, 2023) |
|                     | 1    | Holmes, Dallas at Holy Cross (Oct 21, 2023)  |
|                     | 1    | Paige, Devin at Georgetown (Oct 28, 2023)    |
|                     | 1    | Persing, Carson vs Colgate (Nov 04, 2023)    |
|                     | 1    | Carasia,Chris vs Colgate (Nov 04, 2023)      |
|                     | 1    | Steward, Elijah vs Colgate (Nov 04, 2023)    |
|                     | 1    | Steward, Elijah vs Fordham (Nov 11, 2023)    |
|                     | 1    | Carasia,Chris at Lehigh (Nov 18, 2023)       |
|                     | 1    | Gilbert, Mason at Lehigh (Nov 18, 2023)      |
|                     | 1    | Holmes,Dallas at Lehigh (Nov 18, 2023)       |
| Long Reception      | 63   | Steward, Elijah vs Bucknell (Sep 30, 2023)   |
| Field Goals         | 2    | Simonetta, Jack vs Colgate (Nov 04, 2023)    |
| Long Field Goal     | 40   | Simonetta, Jack at Princeton (Oct 07, 2023)  |
| Punts               | 6    | Trestik, Jakob at Princeton (Oct 07, 2023)   |
| Punting Avg         | 40.0 | Trestik, Jakob vs Columbia (Sep 16, 2023)    |
|                     | 40.0 | Trestik, Jakob at Holy Cross (Oct 21, 2023)  |
| Long Punt           | 57   | Trestik, Jakob at Princeton (Oct 07, 2023)   |
| Punts inside 20     | 2    | Trestik, Jakob at Duke (Sep 09, 2023)        |
|                     | 2    | Trestik, Jakob vs Bucknell (Sep 30, 2023)    |
|                     | 2    | Trestik, Jakob at Princeton (Oct 07, 2023)   |
| Long Punt Return    | 25   | DuBois,Gabe vs Bucknell (Sep 30, 2023)       |
| Long Kickoff Return | 40   | Bruce, Troy at Holy Cross (Oct 21, 2023)     |
| Tackles             | 13   | Shaeffer,Billy at Georgetown (Oct 28, 2023)  |
| Sacks               | 3.5  | Shaeffer, Billy vs Bucknell (Sep 30, 2023)   |
| Tackles For Loss    | 5.5  | Shaeffer, Billy vs Bucknell (Sep 30, 2023)   |
| Interceptions       | 2    | White, Saiku at Georgetown (Oct 28, 2023)    |

## **OPPONENT INDIVIDUAL GAME HIGHS**

| Yards Rushing         330         Sluka, Matthew, at Holy Cross (Oct 21, 2023)           TD Rushes         3         Sluka, Matthew, at Holy Cross (Oct 21, 2023)           Long Rush         70         Sluka, Matthew, at Holy Cross (Oct 21, 2023)           Pass attempts         57         Lauter, Danny, at Georgetown (Oct 28, 2023)           Pass completions         35         Lauter, Danny, at Georgetown (Oct 28, 2023)           Yards Passing         428         Lauter, Danny, at Georgetown (Oct 28, 2023)           TD Passes         3         Lauter, Danny, at Georgetown (Oct 28, 2023)           Long Pass         81         Lauter, Danny, at Georgetown (Oct 28, 2023)           Receptions         10         Miller, Dymere, vs Monmouth (Sep 23, 2023)           Receptions         10         Miller, Dymere, vs Monmouth (Sep 23, 2023)           Yards Receiving         201         Kibble, Jimmy, at Georgetown (Oct 28, 2023)           TD Receptions         2         Miller, Dymere, vs Monmouth (Sep 23, 2023)           Long Reception         81         Kibble, Jimmy, at Georgetown (Oct 28, 2023)           Field Goals         2         Calton Jr, Micha, vs Monmouth (Sep 23, 2023)           Long Field Goal         47         Calton Jr, Micha, vs Monmouth (Sep 23, 2023)           Punts         6         Pruett, Shelby, vs Colgate (Nov  | Rushes              | 28   | Sluka, Matthew, at Holy Cross (Oct 21, 2023)   |
|--|---------------------|------|--|
| Long Rush  | Yards Rushing       | 330  | Sluka, Matthew, at Holy Cross (Oct 21, 2023)   |
| Pass attempts 57 Pass completions 35 Pass completions 35 Lauter, Danny, at Georgetown (Oct 28, 2023) Yards Passing 428 TD Passes 3 Lauter, Danny, at Georgetown (Oct 28, 2023) TD Passes 3 Stearney, Jake, vs Colgate (Nov 04, 2023) Long Pass 81 Lauter, Danny, at Georgetown (Oct 28, 2023) Receptions 10 Miller, Dymere, vs Monmouth (Sep 23, 2023) Yards Receiving 201 Kibble, Jimmy, at Georgetown (Oct 28, 2023) TD Receptions 2 Miller, Dymere, vs Monmouth (Sep 23, 2023) Long Reception 81 Kibble, Jimmy, at Georgetown (Oct 28, 2023) Long Reception 81 Kibble, Jimmy, at Georgetown (Oct 28, 2023) Long Field Goals 2 Calton Jr, Micha, vs Monmouth (Sep 23, 2023) Long Field Goal 47 Calton Jr, Micha, vs Monmouth (Sep 23, 2023) Punts 6 Pruett, Shelby, vs Colgate (Nov 04, 2023) Punts 6 Pruett, Shelby, vs Colgate (Nov 04, 2023) Long Punt 69 Schabel, Luke, vs Monmouth (Sep 23, 2023) Long Punt Return 17 Dunneman, Nichol, at Georgetown (Oct 28, 2023) Long Kickoff Return 61 Bennett, Coleman, vs Bucknell (Sep 30, 2023) Tackles 14 McDonald, Hayden, vs Columbia (Sep 16, 2023) Dobs, Jacob, at Holy Cross (Oct 21, 2023) Sweeney, Christi, vs Colgate (Nov 04, 2023) Interceptions 1 Mason, Marques, at Sacred Heart (Sep 02, 2023) Interceptions 1 Pickett, Joshua, at Duke (Sep 09, 2023) Ealey III, David, at Georgetown (Oct 28, 2023)  | TD Rushes           | 3    | Sluka, Matthew, at Holy Cross (Oct 21, 2023)   |
| Pass completions         35         Lauter, Danny, at Georgetown (Oct 28, 2023)           Yards Passing         428         Lauter, Danny, at Georgetown (Oct 28, 2023)           TD Passes         3         Lauter, Danny, at Georgetown (Oct 28, 2023)           Long Pass         81         Lauter, Danny, at Georgetown (Oct 28, 2023)           Receptions         10         Miller, Dymere, vs Monmouth (Sep 23, 2023)           Yards Receiving         201         Kibble, Jimmy, at Georgetown (Oct 28, 2023)           TD Receptions         2         Miller, Dymere, vs Monmouth (Sep 23, 2023)           Long Reception         81         Kibble, Jimmy, at Georgetown (Oct 28, 2023)           Long Reception         81         Kibble, Jimmy, at Georgetown (Oct 28, 2023)           Long Reception         81         Kibble, Jimmy, at Georgetown (Oct 28, 2023)           Long Reception         81         Kibble, Jimmy, at Georgetown (Oct 28, 2023)           Long Reception         81         Kibble, Jimmy, at Georgetown (Oct 28, 2023)           Long Reception         81         Kibble, Jimmy, at Georgetown (Oct 28, 2023)           Long Ried Goal         47         Calton Jr, Micha, vs Monmouth (Sep 23, 2023)           Punts         6         Pruett, Shelby, vs Colgate (Nov 04, 2023)           Long Field Goal         47         Calton Jr, Micha  | Long Rush           | 70   | Sluka, Matthew, at Holy Cross (Oct 21, 2023)   |
| Yards Passing         428         Lauter, Danny, at Georgetown (Oct 28, 2023)           TD Passes         3         Lauter, Danny, at Georgetown (Oct 28, 2023)           Long Pass         81         Lauter, Danny, at Georgetown (Oct 28, 2023)           Receptions         10         Miller, Dymere, vs Monmouth (Sep 23, 2023)           Yards Receiving         201         Kibble, Jimmy, at Georgetown (Oct 28, 2023)           TD Receptions         2         Miller, Dymere, vs Monmouth (Sep 23, 2023)           Long Reception         81         Kibble, Jimmy, at Georgetown (Oct 28, 2023)           Long Reception         81         Kibble, Jimmy, at Georgetown (Oct 28, 2023)           Long Reception         81         Kibble, Jimmy, at Georgetown (Oct 28, 2023)           Long Reception         81         Kibble, Jimmy, at Georgetown (Oct 28, 2023)           Long Reception         81         Kibble, Jimmy, at Georgetown (Oct 28, 2023)           Long Reception         81         Kibble, Jimmy, at Georgetown (Oct 28, 2023)           Long Reception         81         Kibble, Jimmy, at Georgetown (Oct 28, 2023)           Long Field Goal         47         Calton Jr, Micha, vs Monmouth (Sep 23, 2023)           Punts inside 20         3         Punts, Shelby, vs Colgate (Nov 04, 2023)           Punts inside 20         3         Hughes, W  | Pass attempts       | 57   | Lauter, Danny, at Georgetown (Oct 28, 2023)    |
| TD Passes 3 Lauter, Danny, at Georgetown (Oct 28, 2023) 3 Stearney, Jake, vs Colgate (Nov 04, 2023) Long Pass 81 Lauter, Danny, at Georgetown (Oct 28, 2023) Receptions 10 Miller, Dymere, vs Monmouth (Sep 23, 2023) Yards Receiving 201 Kibble, Jimmy, at Georgetown (Oct 28, 2023) TD Receptions 2 Miller, Dymere, vs Monmouth (Sep 23, 2023) Long Reception 81 Kibble, Jimmy, at Georgetown (Oct 28, 2023) Long Reception 81 Kibble, Jimmy, at Georgetown (Oct 28, 2023) Long Field Goals 2 Calton Jr, Micha, vs Monmouth (Sep 23, 2023) Ryan, Patrick, at Georgetown (Oct 28, 2023) Long Field Goal 47 Calton Jr, Micha, vs Monmouth (Sep 23, 2023) Punts 6 Pruett, Shelby, vs Colgate (Nov 04, 2023) Long Punt 69 Schabel, Luke, vs Monmouth (Sep 23, 2023) Long Punt 69 Schabel, Luke, vs Monmouth (Sep 23, 2023) Long Punt Return 17 Dunneman, Nichol, at Georgetown (Oct 28, 2023) Long Kickoff Return 61 Bennett, Coleman, vs Bucknell (Sep 30, 2023) Tackles 14 McDonald, Hayden, vs Columbia (Sep 16, 2023) Sacks 2.0 Sweeney, Christi, vs Colgate (Nov 04, 2023) Interceptions 1 Mason, Marques, at Sacred Heart (Sep 02, 2023) Interceptions 1 Mason, Marques, at Sacred Heart (Sep 02, 2023) Interceptions 1 Mason, Marques, at Duke (Sep 09, 2023) I pickett, Joshua, at Duke (Sep 09, 2023) Lale Junes, Myles, at Duke (Sep 09, 2023) | Pass completions    | 35   | Lauter, Danny, at Georgetown (Oct 28, 2023)    |
| Stearney, Jake, vs Colgate (Nov 04, 2023)   Long Pass   81   | Yards Passing       | 428  | Lauter, Danny, at Georgetown (Oct 28, 2023)    |
| Long Pass 81 Receptions 10 Miller,Dymere, vs Monmouth (Sep 23, 2023) Yards Receiving 201 Kibble,Jimmy, at Georgetown (Oct 28, 2023) TD Receptions 2 Miller,Dymere, vs Monmouth (Sep 23, 2023) TD Receptions 2 Kibble,Jimmy, at Georgetown (Oct 28, 2023) Long Reception 81 Kibble,Jimmy, at Georgetown (Oct 28, 2023) Field Goals 2 Calton Jr,Micha, vs Monmouth (Sep 23, 2023) Long Field Goal 47 Calton Jr,Micha, vs Monmouth (Sep 23, 2023) Long Field Goal 47 Punts 6 Pruett,Shelby, vs Colgate (Nov 04, 2023) Punting Avg 52.3 Schabel,Luke, vs Monmouth (Sep 23, 2023) Long Punt 69 Punts inside 20 3 Hughes,William, vs Columbia (Sep 16, 2023) Long Kickoff Return 17 Dunneman,Nichol, at Georgetown (Oct 28, 2023) Long Kickoff Return 61 Bennett,Coleman, vs Bucknell (Sep 30, 2023) Tackles 14 McDonald,Hayden, vs Columbia (Sep 16, 2023) Tackles 2.0 Sweeney,Christi, vs Colgate (Nov 04, 2023) Tackles For Loss 3.0 Interceptions 1 Mason,Marques, at Sacred Heart (Sep 02, 2023) Jones,Myles, at Duke (Sep 09, 2023) Pickett,Joshua, at Georgetown (Oct 28, 2023) Ealey III,David, at Georgetown (Oct 28, 2023)   | TD Passes           | 3    | Lauter, Danny, at Georgetown (Oct 28, 2023)    |
| Receptions 10 Miller, Dymere, vs Monmouth (Sep 23, 2023) Yards Receiving 201 Kibble, Jimmy, at Georgetown (Oct 28, 2023) TD Receptions 2 Miller, Dymere, vs Monmouth (Sep 23, 2023) Long Reception 81 Kibble, Jimmy, at Georgetown (Oct 28, 2023) Long Reception 81 Kibble, Jimmy, at Georgetown (Oct 28, 2023) Field Goals 2 Calton Jr, Micha, vs Monmouth (Sep 23, 2023) Long Field Goal 47 Calton Jr, Micha, vs Monmouth (Sep 23, 2023) Long Field Goal 47 Calton Jr, Micha, vs Monmouth (Sep 23, 2023) Punts 6 Pruett, Shelby, vs Colgate (Nov 04, 2023) Punting Avg 52.3 Schabel, Luke, vs Monmouth (Sep 23, 2023) Long Punt 69 Schabel, Luke, vs Monmouth (Sep 23, 2023) Punts inside 20 3 Hughes, William, vs Columbia (Sep 16, 2023) Long Rickoff Return 17 Dunneman, Nichol, at Georgetown (Oct 28, 2023) Long Kickoff Return 61 Bennett, Coleman, vs Bucknell (Sep 30, 2023) Tackles 14 McDonald, Hayden, vs Columbia (Sep 16, 2023) Sacks 2.0 Sweeney, Christi, vs Colgate (Nov 04, 2023) Tackles For Loss 3.0 Sweeney, Christi, vs Colgate (Nov 04, 2023) Interceptions 1 Mason, Marques, at Sacred Heart (Sep 02, 2023) Interceptions 1 Mason, Marques, at Sacred Heart (Sep 09, 2023) Pickett, Joshua, at Duke (Sep 09, 2023) Adams Jr., Rasho, at Georgetown (Oct 28, 2023) Ealey III, David, at Georgetown (Oct 28, 2023)  |                     | 3    | Stearney, Jake, vs Colgate (Nov 04, 2023)      |
| Yards Receiving 201 Kibble, Jimmy, at Georgetown (Oct 28, 2023) TD Receptions 2 Miller, Dymere, vs Monmouth (Sep 23, 2023) Long Reception 81 Kibble, Jimmy, at Georgetown (Oct 28, 2023) Long Reception 81 Kibble, Jimmy, at Georgetown (Oct 28, 2023) Field Goals 2 Calton Jr, Micha, vs Monmouth (Sep 23, 2023) Long Field Goal 47 Calton Jr, Micha, vs Monmouth (Sep 23, 2023) Punts 6 Pruett, Shelby, vs Colgate (Nov 04, 2023) Punting Avg 52.3 Schabel, Luke, vs Monmouth (Sep 23, 2023) Long Punt 69 Schabel, Luke, vs Monmouth (Sep 23, 2023) Punts inside 20 3 Hughes, William, vs Columbia (Sep 16, 2023) Long Punt Return 17 Dunneman, Nichol, at Georgetown (Oct 28, 2023) Long Kickoff Return 61 Bennett, Coleman, vs Bucknell (Sep 30, 2023) Tackles 14 McDonald, Hayden, vs Columbia (Sep 16, 2023) Sacks 2.0 Sweeney, Christi, vs Colgate (Nov 04, 2023) Tackles For Loss 3.0 Sweeney, Christi, vs Colgate (Nov 04, 2023) Interceptions 1 Mason, Marques, at Sacred Heart (Sep 02, 2023) I Jones, Myles, at Duke (Sep 09, 2023) Pickett, Joshua, at Duke (Sep 09, 2023) Faley III, David, at Georgetown (Oct 28, 2023)   | Long Pass           | 81   | Lauter, Danny, at Georgetown (Oct 28, 2023)    |
| TD Receptions 2 Miller, Dymere, vs Monmouth (Sep 23, 2023) 2 Kibble, Jimmy, at Georgetown (Oct 28, 2023) 2 Kibble, Jimmy, at Georgetown (Oct 28, 2023) 3 Kibble, Jimmy, at Georgetown (Oct 28, 2023) 4 Kibble, Jimmy, at Georgetown (Oct 28, 2023) 5 Calton Jr, Micha, vs Monmouth (Sep 23, 2023) 5 Ryan, Patrick, at Georgetown (Oct 28, 2023) 6 Ryan, Patrick, at Georgetown (Oct 28, 2023) 7 Calton Jr, Micha, vs Monmouth (Sep 23, 2023) 7 Punts 6 Pruett, Shelby, vs Colgate (Nov 04, 2023) 8 Punting Avg 52.3 Schabel, Luke, vs Monmouth (Sep 23, 2023) 8 Long Punt 69 Schabel, Luke, vs Monmouth (Sep 23, 2023) 8 Punts inside 20 3 Hughes, William, vs Columbia (Sep 16, 2023) 8 Long Punt Return 17 Dunneman, Nichol, at Georgetown (Oct 28, 2023) 8 Long Kickoff Return 61 Bennett, Coleman, vs Bucknell (Sep 30, 2023) 8 Tackles 14 McDonald, Hayden, vs Columbia (Sep 16, 2023) 8 Jacks 2.0 Sweeney, Christi, vs Colgate (Nov 04, 2023) 8 Sacks 2.0 Sweeney, Christi, vs Colgate (Nov 04, 2023) 8 Sacks 2.0 Sweeney, Christi, vs Colgate (Nov 04, 2023) 9 Interceptions 1 Mason, Marques, at Sacred Heart (Sep 02, 2023) 9 Interceptions 1 Pickett, Joshua, at Duke (Sep 09, 2023) 9 Pickett, Joshua, at Duke (Sep 09, 2023) 1 Adams Jr., Rasho, at Georgetown (Oct 28, 2023) 1 Ealey III, David, at Georgetown (Oct 28, 2023)   | Receptions          | 10   | Miller, Dymere, vs Monmouth (Sep 23, 2023)     |
| Long Reception 81 Kibble, Jimmy, at Georgetown (Oct 28, 2023) Field Goals 2 Calton Jr, Micha, vs Monmouth (Sep 23, 2023)  Long Field Goal 47 Calton Jr, Micha, vs Monmouth (Sep 23, 2023)  Long Field Goal 47 Calton Jr, Micha, vs Monmouth (Sep 23, 2023)  Punts 6 Pruett, Shelby, vs Colgate (Nov 04, 2023)  Punting Avg 52.3 Schabel, Luke, vs Monmouth (Sep 23, 2023)  Long Punt 69 Schabel, Luke, vs Monmouth (Sep 23, 2023)  Punts inside 20 3 Hughes, William, vs Columbia (Sep 16, 2023)  Long Punt Return 17 Dunneman, Nichol, at Georgetown (Oct 28, 2023)  Long Kickoff Return 61 Bennett, Coleman, vs Bucknell (Sep 30, 2023)  Tackles 14 McDonald, Hayden, vs Columbia (Sep 16, 2023)  Sacks 2.0 Sweeney, Christi, vs Colgate (Nov 04, 2023)  Tackles For Loss 3.0 Sweeney, Christi, vs Colgate (Nov 04, 2023)  Interceptions 1 Mason, Marques, at Sacred Heart (Sep 02, 2023)  I Jones, Myles, at Duke (Sep 09, 2023)  1 Adams Jr., Rasho, at Georgetown (Oct 28, 2023)  Ealey III, David, at Georgetown (Oct 28, 2023)  | Yards Receiving     | 201  | Kibble, Jimmy, at Georgetown (Oct 28, 2023)    |
| Long Reception 81 Kibble, Jimmy, at Georgetown (Oct 28, 2023) Field Goals 2 Calton Jr, Micha, vs Monmouth (Sep 23, 2023)  Long Field Goal 47 Calton Jr, Micha, vs Monmouth (Sep 23, 2023)  Punts 6 Pruett, Shelby, vs Colgate (Nov 04, 2023)  Punting Avg 52.3 Schabel, Luke, vs Monmouth (Sep 23, 2023)  Long Punt 69 Schabel, Luke, vs Monmouth (Sep 23, 2023)  Punts inside 20 3 Hughes, William, vs Columbia (Sep 16, 2023)  Long Punt Return 17 Dunneman, Nichol, at Georgetown (Oct 28, 2023)  Long Kickoff Return 61 Bennett, Coleman, vs Bucknell (Sep 30, 2023)  Tackles 14 McDonald, Hayden, vs Columbia (Sep 16, 2023)  Sacks 2.0 Sweeney, Christi, vs Colgate (Nov 04, 2023)  Tackles For Loss 3.0 Sweeney, Christi, vs Colgate (Nov 04, 2023)  Interceptions 1 Mason, Marques, at Sacred Heart (Sep 02, 2023)  Interceptions 1 Diones, Myles, at Duke (Sep 09, 2023)  Adams Jr., Rasho, at Georgetown (Oct 28, 2023)  Ealey III, David, at Georgetown (Oct 28, 2023)  | TD Receptions       | 2    | Miller, Dymere, vs Monmouth (Sep 23, 2023)     |
| Field Goals  2 Calton Jr,Micha, vs Monmouth (Sep 23, 2023)  Ryan,Patrick, at Georgetown (Oct 28, 2023)  Long Field Goal  47 Calton Jr,Micha, vs Monmouth (Sep 23, 2023)  Punts  6 Pruett,Shelby, vs Colgate (Nov 04, 2023)  Punting Avg  52.3 Schabel,Luke, vs Monmouth (Sep 23, 2023)  Long Punt  69 Schabel,Luke, vs Monmouth (Sep 23, 2023)  Punts inside 20  3 Hughes,William, vs Columbia (Sep 16, 2023)  Long Punt Return  17 Dunneman,Nichol, at Georgetown (Oct 28, 2023)  Long Kickoff Return  61 Bennett,Coleman, vs Bucknell (Sep 30, 2023)  Tackles  14 McDonald,Hayden, vs Columbia (Sep 16, 2023)  Dobbs,Jacob, at Holy Cross (Oct 21, 2023)  Sacks  2.0 Sweeney,Christi, vs Colgate (Nov 04, 2023)  Tackles For Loss  3.0 Sweeney,Christi, vs Colgate (Nov 04, 2023)  Interceptions  1 Mason,Marques, at Sacred Heart (Sep 02, 2023)  Jones,Myles, at Duke (Sep 09, 2023)  Pickett,Joshua, at Duke (Sep 09, 2023)  Adams Jr.,Rasho, at Georgetown (Oct 28, 2023)  Ealey III,David, at Georgetown (Oct 28, 2023)   |                     | 2    | Kibble, Jimmy, at Georgetown (Oct 28, 2023)    |
| Long Field Goal 47 Calton Jr,Micha, vs Monmouth (Sep 23, 2023)  Punts 6 Pruett,Shelby, vs Colgate (Nov 04, 2023)  Punting Avg 52.3 Schabel,Luke, vs Monmouth (Sep 23, 2023)  Long Punt 69 Schabel,Luke, vs Monmouth (Sep 23, 2023)  Punts inside 20 3 Hughes,William, vs Columbia (Sep 16, 2023)  Long Punt Return 17 Dunneman,Nichol, at Georgetown (Oct 28, 2023)  Long Kickoff Return 61 Bennett,Coleman, vs Bucknell (Sep 30, 2023)  Tackles 14 McDonald,Hayden, vs Columbia (Sep 16, 2023)  Sacks 2.0 Sweeney,Christi, vs Colgate (Nov 04, 2023)  Tackles For Loss 3.0 Sweeney,Christi, vs Colgate (Nov 04, 2023)  Interceptions 1 Mason,Marques, at Sacred Heart (Sep 02, 2023)  1 Jones,Myles, at Duke (Sep 09, 2023)  1 Pickett,Joshua, at Duke (Sep 09, 2023)  1 Adams Jr.,Rasho, at Georgetown (Oct 28, 2023)  Ealey III,David, at Georgetown (Oct 28, 2023)   | Long Reception      |      | Kibble, Jimmy, at Georgetown (Oct 28, 2023)    |
| Long Field Goal 47 Calton Jr,Micha, vs Monmouth (Sep 23, 2023)  Punts 6 Pruett,Shelby, vs Colgate (Nov 04, 2023)  Punting Avg 52.3 Schabel,Luke, vs Monmouth (Sep 23, 2023)  Long Punt 69 Schabel,Luke, vs Monmouth (Sep 23, 2023)  Punts inside 20 3 Hughes,William, vs Columbia (Sep 16, 2023)  Long Punt Return 17 Dunneman,Nichol, at Georgetown (Oct 28, 2023)  Long Kickoff Return 61 Bennett,Coleman, vs Bucknell (Sep 30, 2023)  Tackles 14 McDonald,Hayden, vs Columbia (Sep 16, 2023)  Sacks 14 Dobbs,Jacob, at Holy Cross (Oct 21, 2023)  Sacks 2.0 Sweeney,Christi, vs Colgate (Nov 04, 2023)  Tackles For Loss 3.0 Sweeney,Christi, vs Colgate (Nov 04, 2023)  Interceptions 1 Mason,Marques, at Sacred Heart (Sep 02, 2023)  Interceptions 1 Pickett,Joshua, at Duke (Sep 09, 2023)  Adams Jr.,Rasho, at Georgetown (Oct 28, 2023)  Ealey III,David, at Georgetown (Oct 28, 2023)  | Field Goals         | 2    | Calton Jr, Micha, vs Monmouth (Sep 23, 2023)   |
| Punts 6 Pruett,Shelby, vs Colgate (Nov 04, 2023)  Punting Avg 52.3 Schabel,Luke, vs Monmouth (Sep 23, 2023)  Long Punt 69 Schabel,Luke, vs Monmouth (Sep 23, 2023)  Punts inside 20 3 Hughes,William, vs Columbia (Sep 16, 2023)  Long Punt Return 17 Dunneman,Nichol, at Georgetown (Oct 28, 2023)  Long Kickoff Return 61 Bennett,Coleman, vs Bucknell (Sep 30, 2023)  Tackles 14 McDonald,Hayden, vs Columbia (Sep 16, 2023)  Tackles 2.0 Sweeney,Christi, vs Colgate (Nov 04, 2023)  Sacks 2.0 Sweeney,Christi, vs Colgate (Nov 04, 2023)  Tackles For Loss 3.0 Sweeney,Christi, vs Colgate (Nov 04, 2023)  Interceptions 1 Mason,Marques, at Sacred Heart (Sep 02, 2023)  Jones,Myles, at Duke (Sep 09, 2023)  Pickett,Joshua, at Duke (Sep 09, 2023)  Adams Jr.,Rasho, at Georgetown (Oct 28, 2023)  Ealey III,David, at Georgetown (Oct 28, 2023)   |                     |      | Ryan, Patrick, at Georgetown (Oct 28, 2023)    |
| Punting Avg 52.3 Schabel, Luke, vs Monmouth (Sep 23, 2023) Long Punt 69 Schabel, Luke, vs Monmouth (Sep 23, 2023) Punts inside 20 3 Hughes, William, vs Columbia (Sep 16, 2023) Long Punt Return 17 Dunneman, Nichol, at Georgetown (Oct 28, 2023) Long Kickoff Return 61 Bennett, Coleman, vs Bucknell (Sep 30, 2023) Tackles 14 McDonald, Hayden, vs Columbia (Sep 16, 2023) Dobbs, Jacob, at Holy Cross (Oct 21, 2023) Sacks 2.0 Sweeney, Christi, vs Colgate (Nov 04, 2023) Tackles For Loss 3.0 Sweeney, Christi, vs Colgate (Nov 04, 2023) Interceptions 1 Mason, Marques, at Sacred Heart (Sep 02, 2023) Interceptions 1 Dobs, Myles, at Duke (Sep 09, 2023) Pickett, Joshua, at Duke (Sep 09, 2023) Adams Jr., Rasho, at Georgetown (Oct 28, 2023) Ealey III, David, at Georgetown (Oct 28, 2023)  | Long Field Goal     | 47   | Calton Jr, Micha, vs Monmouth (Sep 23, 2023)   |
| Long Punt 69 Schabel,Luke, vs Monmouth (Sep 23, 2023) Punts inside 20 3 Hughes,William, vs Columbia (Sep 16, 2023) Long Punt Return 17 Dunneman,Nichol, at Georgetown (Oct 28, 2023) Long Kickoff Return 61 Bennett,Coleman, vs Bucknell (Sep 30, 2023) Tackles 14 McDonald,Hayden, vs Columbia (Sep 16, 2023)  Sacks 14 Dobbs,Jacob, at Holy Cross (Oct 21, 2023) Sacks 2.0 Sweeney,Christi, vs Colgate (Nov 04, 2023) Tackles For Loss 3.0 Sweeney,Christi, vs Colgate (Nov 04, 2023) Interceptions 1 Mason,Marques, at Sacred Heart (Sep 02, 2023) Interceptions 1 Dones,Myles, at Duke (Sep 09, 2023) I Pickett,Joshua, at Duke (Sep 09, 2023) Adams Jr.,Rasho, at Georgetown (Oct 28, 2023) Ealey III,David, at Georgetown (Oct 28, 2023)   | Punts               | 6    | Pruett, Shelby, vs Colgate (Nov 04, 2023)      |
| Punts inside 20 3 Hughes, William, vs Columbia (Sep 16, 2023) Long Punt Return 17 Dunneman, Nichol, at Georgetown (Oct 28, 2023) Long Kickoff Return 61 Bennett, Coleman, vs Bucknell (Sep 30, 2023) Tackles 14 McDonald, Hayden, vs Columbia (Sep 16, 2023) 14 Dobbs, Jacob, at Holy Cross (Oct 21, 2023) Sacks 2.0 Sweeney, Christi, vs Colgate (Nov 04, 2023) Tackles For Loss 3.0 Sweeney, Christi, vs Colgate (Nov 04, 2023) Interceptions 1 Mason, Marques, at Sacred Heart (Sep 02, 2023) 1 Jones, Myles, at Duke (Sep 09, 2023) 1 Pickett, Joshua, at Duke (Sep 09, 2023) 1 Adams Jr., Rasho, at Georgetown (Oct 28, 2023) 1 Ealey III, David, at Georgetown (Oct 28, 2023)  | Punting Avg         | 52.3 | Schabel,Luke, vs Monmouth (Sep 23, 2023)       |
| Long Punt Return 17 Dunneman, Nichol, at Georgetown (Oct 28, 2023) Long Kickoff Return 61 Bennett, Coleman, vs Bucknell (Sep 30, 2023) Tackles 14 McDonald, Hayden, vs Columbia (Sep 16, 2023) 14 Dobbs, Jacob, at Holy Cross (Oct 21, 2023) Sacks 2.0 Sweeney, Christi, vs Colgate (Nov 04, 2023) Tackles For Loss 3.0 Sweeney, Christi, vs Colgate (Nov 04, 2023) Interceptions 1 Mason, Marques, at Sacred Heart (Sep 02, 2023) 1 Jones, Myles, at Duke (Sep 09, 2023) 1 Pickett, Joshua, at Duke (Sep 09, 2023) 1 Adams Jr., Rasho, at Georgetown (Oct 28, 2023) 1 Ealey III, David, at Georgetown (Oct 28, 2023)  | Long Punt           |      | Schabel,Luke, vs Monmouth (Sep 23, 2023)       |
| Long Kickoff Return 61 Bennett, Coleman, vs Bucknell (Sep 30, 2023) Tackles 14 McDonald, Hayden, vs Columbia (Sep 16, 2023) 14 Dobbs, Jacob, at Holy Cross (Oct 21, 2023) Sacks 2.0 Sweeney, Christi, vs Colgate (Nov 04, 2023) Tackles For Loss 3.0 Sweeney, Christi, vs Colgate (Nov 04, 2023) Interceptions 1 Mason, Marques, at Sacred Heart (Sep 02, 2023) 1 Jones, Myles, at Duke (Sep 09, 2023) 1 Pickett, Joshua, at Duke (Sep 09, 2023) 1 Adams Jr., Rasho, at Georgetown (Oct 28, 2023) 1 Ealey III, David, at Georgetown (Oct 28, 2023)   | Punts inside 20     | 3    | Hughes, William, vs Columbia (Sep 16, 2023)    |
| Tackles 14 McDonald, Hayden, vs Columbia (Sep 16, 2023) 14 Dobbs, Jacob, at Holy Cross (Oct 21, 2023) Sacks 2.0 Sweeney, Christi, vs Colgate (Nov 04, 2023) Tackles For Loss 3.0 Sweeney, Christi, vs Colgate (Nov 04, 2023) Interceptions 1 Mason, Marques, at Sacred Heart (Sep 02, 2023) 1 Jones, Myles, at Duke (Sep 09, 2023) 1 Pickett, Joshua, at Duke (Sep 09, 2023) 1 Adams Jr., Rasho, at Georgetown (Oct 28, 2023) 1 Ealey III, David, at Georgetown (Oct 28, 2023)   | Long Punt Return    | 17   | Dunneman, Nichol, at Georgetown (Oct 28, 2023) |
| Sacks 2.0 Sweeney, Christi, vs Colgate (Nov 04, 2023) Tackles For Loss 3.0 Sweeney, Christi, vs Colgate (Nov 04, 2023) Interceptions 1 Mason, Marques, at Sacred Heart (Sep 02, 2023) 1 Jones, Myles, at Duke (Sep 09, 2023) 1 Pickett, Joshua, at Duke (Sep 09, 2023) 1 Adams Jr., Rasho, at Georgetown (Oct 28, 2023) 1 Ealey III, David, at Georgetown (Oct 28, 2023)   | Long Kickoff Return | 61   | Bennett, Coleman, vs Bucknell (Sep 30, 2023)   |
| Sacks 2.0 Sweeney, Christi, vs Colgate (Nov 04, 2023) Tackles For Loss 3.0 Sweeney, Christi, vs Colgate (Nov 04, 2023) Interceptions 1 Mason, Marques, at Sacred Heart (Sep 02, 2023) 1 Jones, Myles, at Duke (Sep 09, 2023) 1 Pickett, Joshua, at Duke (Sep 09, 2023) 1 Adams Jr., Rasho, at Georgetown (Oct 28, 2023) 1 Ealey III, David, at Georgetown (Oct 28, 2023)   | Tackles             | 14   | McDonald, Hayden, vs Columbia (Sep 16, 2023)   |
| Tackles For Loss 3.0 Sweeney, Christi, vs Colgate (Nov 04, 2023) Interceptions 1 Mason, Marques, at Sacred Heart (Sep 02, 2023) 1 Jones, Myles, at Duke (Sep 09, 2023) 1 Pickett, Joshua, at Duke (Sep 09, 2023) 1 Adams Jr., Rasho, at Georgetown (Oct 28, 2023) 1 Ealey III, David, at Georgetown (Oct 28, 2023)   |                     | 14   | Dobbs, Jacob, at Holy Cross (Oct 21, 2023)     |
| Interceptions  1 Mason, Marques, at Sacred Heart (Sep 02, 2023)  1 Jones, Myles, at Duke (Sep 09, 2023)  1 Pickett, Joshua, at Duke (Sep 09, 2023)  1 Adams Jr., Rasho, at Georgetown (Oct 28, 2023)  1 Ealey III, David, at Georgetown (Oct 28, 2023)   | Sacks               | 2.0  | Sweeney, Christi, vs Colgate (Nov 04, 2023)    |
| Jones, Myles, at Duke (Sep 09, 2023)  Pickett, Joshua, at Duke (Sep 09, 2023)  Adams Jr., Rasho, at Georgetown (Oct 28, 2023)  Ealey III, David, at Georgetown (Oct 28, 2023)  | Tackles For Loss    | 3.0  | Sweeney, Christi, vs Colgate (Nov 04, 2023)    |
| Pickett, Joshua, at Duke (Sep 09, 2023)  Adams Jr., Rasho, at Georgetown (Oct 28, 2023)  Ealey III, David, at Georgetown (Oct 28, 2023)  | Interceptions       |      | Mason, Marques, at Sacred Heart (Sep 02, 2023) |
| Adams Jr.,Rasho, at Georgetown (Oct 28, 2023)  Ealey III,David, at Georgetown (Oct 28, 2023)   |                     | 1    | Jones, Myles, at Duke (Sep 09, 2023)           |
| Ealey III, David, at Georgetown (Oct 28, 2023)   |                     |      | Pickett, Joshua, at Duke (Sep 09, 2023)        |
|  |                     |      | · · · · · · · · · · · · · · · · · · ·          |
| 1 Frankel Drew vs Colgate (Nov 04, 2023)   |                     |      |  |
| Ti Trankci, Diew, vs Coigate (Nov 07, 2023)  |                     | 1    | Frankel, Drew, vs Colgate (Nov 04, 2023)       |

## **OPPONENT TEAM GAME HIGHS**

| Rushes           | 47   | at Holy Cross (Oct 21, 2023)   |
|------------------|------|--------------------------------|
| Yards Rushing    | 440  | at Holy Cross (Oct 21, 2023)   |
| Yards Per Rush   | 9.4  | at Holy Cross (Oct 21, 2023)   |
| TD Rushes        | 4    | at Duke (Sep 09, 2023)         |
|                  | 4    | at Holy Cross (Oct 21, 2023)   |
| Pass attempts    | 57   | at Georgetown (Oct 28, 2023)   |
| Pass completions | 35   | at Georgetown (Oct 28, 2023)   |
| Yards Passing    | 428  | at Georgetown (Oct 28, 2023)   |
| Yards Per Pass   | 12.1 | at Duke (Sep 09, 2023)         |
| TD Passes        | 3    | at Georgetown (Oct 28, 2023)   |
|                  | 3    | vs Colgate (Nov 04, 2023)      |
| Total Plays      | 80   | at Georgetown (Oct 28, 2023)   |
| Total Offense    | 525  | at Holy Cross (Oct 21, 2023)   |
| Yards Per Play   | 7.8  | at Duke (Sep 09, 2023)         |
| Points           | 42   | at Duke (Sep 09, 2023)         |
| Sacks By         | 3    | at Sacred Heart (Sep 02, 2023) |
|                  | 3    | vs Columbia (Sep 16, 2023)     |
|                  | 3    | at Princeton (Oct 07, 2023)    |
|                  | 3    | at Georgetown (Oct 28, 2023)   |
|                  | 3    | vs Colgate (Nov 04, 2023)      |
| First Downs      | 28   | at Duke (Sep 09, 2023)         |
| Penalties        | 9    | at Sacred Heart (Sep 02, 2023) |
|                  | 9    | vs Monmouth (Sep 23, 2023)     |
|                  | 9    | vs Bucknell (Sep 30, 2023)     |
|                  | 9    | vs Fordham (Nov 11, 2023)      |
| Penalty Yards    | 89   | at Georgetown (Oct 28, 2023)   |
| Turnovers        | 3    | at Georgetown (Oct 28, 2023)   |
|                  | 3    | at Lehigh (Nov 18, 2023)       |
| Interceptions By | 2    | at Duke (Sep 09, 2023)         |
|                  | 2    | at Georgetown (Oct 28, 2023)   |
| Punts            | 6    | vs Colgate (Nov 04, 2023)      |
| Punting Avg      | 52.3 | vs Monmouth (Sep 23, 2023)     |
| Long Punt        | 69   | vs Monmouth (Sep 23, 2023)     |
| Punts inside 20  | 3    | vs Columbia (Sep 16, 2023)     |
| Long Punt Return | 17   | at Georgetown (Oct 28, 2023)   |

# **2023 LAFAYETTE FOOTBALL Lafayette - Long Plays**

| 20-YA     | RD PLU<br>Type | S PLAYS<br>Player(s)  | Opponent                |
|-----------|----------------|---|-------------------------|
| 72        | Rush           | Curtis, Jamar   | Fordham                 |
| 71*       | Rush           | Bruce, Troy   | Georgetown              |
| 63*       | Pass           | Steward, Elijah from Denobile, Dean                               | Bucknell                |
| 54        | Rush           |   | Bucknell                |
| 53*       | Pass           | Holmes,Dallas from Denobile,Dean                                  | Holy Cross              |
| 53        |                | Curtis, Jamar   | Holy Cross              |
| 51        | Rush           | Curtis, Jamar   | Bucknell                |
| 47        | Rush           | Curtis, Jamar   | Sacred Heart            |
| 46*       | Rush           | Curtis, Jamar   | Lehigh                  |
| 45        | Pass           | Steward, Elijah from Denobile, Dean                               | Georgetown              |
| 44        | Rush           | Curtis, Jamar   | Holy Cross              |
| 43*       | Pass           | Persing, Carson from Denobile, Dean                               | Holy Cross              |
| 42*       | INT            | White.Saiku   | Georgetown              |
| 41*       | Rush           | Curtis, Jamar   | Holy Cross              |
| 40        | Pass           | Steward, Elijah from Denobile, Dean                               | Holy Cross              |
| 40        | Rush           | Curtis, Jamar   | Fordham                 |
| 40        | KR             | Bruce, Troy   | Holy Cross              |
| 39*       | Pass           | Persing, Carson from Denobile, Dean                               | Colgate                 |
| 38        | Pass           | Steward, Elijah from Denobile, Dean                               | Holy Cross              |
| 37        | Pass           | Carasia, Chris from Denobile, Dean                                | Lehigh                  |
| 36        | Pass           | Steward, Elijah from Denobile, Dean                               | Princeton               |
| 35*       | Pass           | Carasia, Chris+McFadden, Dylan from Denobile, Dean                | Lehigh                  |
| 35        | Rush           | Curtis, Jamar   | Columbia                |
| 32        | Rush           | Adams, Nahjee   | Columbia                |
| 32        | Pass           | Carasia, Chris from Denobile, Dean                                | Holy Cross              |
| 32        | Pass           | Steward, Elijah from Denobile, Dean                               | Lehigh                  |
| 30        | Pass           | Carasia, Chris from Denobile, Dean                                | Columbia                |
| 30        | KR             | Bruce, Troy   | Holy Cross              |
| 30*       | Pass           | Persing, Carson from Denobile, Dean                               | Bucknell                |
| 29<br>29* | Pass           | Rooney, Griffin from Denobile, Dean                               | Monmouth                |
| 29<br>28* | Rush           | Curtis, Jamar   | Columbia                |
| 27        | Rush<br>Pass   | Curtis, Jamar<br>Stoward Elijah from Donobilo Doan                | Sacred Heart            |
| 27        | Pass           | Steward,Elijah from Denobile,Dean Curtis,Jamar from Denobile,Dean | Lehigh<br>Georgetown    |
| 27        | Rush           | Curtis, Jamar   | Monmouth                |
| 27*       | Pass           | Paige, Devin from Denobile, Dean                                  | Georgetown              |
| 27        | KR             | Bruce, Troy   | Sacred Heart            |
| 25        | Rush           | Bruce,Troy  | Colgate                 |
| 25        | Pass           | Persing, Carson from Denobile, Dean                               | Bucknell                |
| 25        | Pass           | Gilbert, Mason from Denobile, Dean                                | Colgate                 |
| 25        | PR             | DuBois,Gabe   | Bucknell                |
| 25        | INT            | Brown,Neriyan   | Bucknell                |
| 24        | KR             | Persing, Carson   | Colgate                 |
| 24        | Pass           | Gilbert, Mason from Denobile, Dean                                | Monmouth                |
| 24        | Pass           | Curtis, Jamar from Denobile, Dean                                 | Lehigh                  |
| 24        | KR             | Conyers, Jermain  | Monmouth                |
| 24        | Pass           | Steward, Elijah from Denobile, Dean                               | Fordham                 |
| 24        | Pass           | Adams, Nahjee from Denobile, Dean                                 | Sacred Heart            |
| 23        | Rush           | Curtis, Jamar   | Sacred Heart            |
| 23<br>22  | Pass           | Steward, Elijah from Denobile, Dean                               | Columbia                |
| 21*       | KR             | Edwards,Kente   | Colgate                 |
| 21        | Rush<br>Rush   | Curtis,Jamar+Reed,KJ<br>Denobile.Dean                             | Fordham<br>Sacred Heart |
| 20        | Pass           | Persing,Carson from Denobile,Dean                                 | Georgetown              |
| 20        | Rush           | Denobile,Dean   | Monmouth                |
| 20*       | Rush           | Curtis, Jamar   | Georgetown              |
| 20        | KR             | Bruce, Troy   | Bucknell                |
| 20        | KR             | Bruce, Troy   | Lehigh                  |
| 20        | KR             | Bruce,Troy  | Georgetown              |
| 20        | Rush           |   | Sacred Heart            |
|           |                |   |                         |

<sup>\*</sup> touchdown scored on play

| SCORING DRIVES in 2022 and 2023                             |       |   |  |  |  |  |  |  |  |  |  |
|---|-------|---|--|--|--|--|--|--|--|--|--|
| Longest   |       | Shortest  |  |  |  |  |  |  |  |  |  |
| 92 vs. Lehigh (11/19/22)<br>86 at Sacred Heart (9/2/23)     | YARDS | 15 at Temple (9/10/22)<br>17 at Lehigh (11/18/23)             |  |  |  |  |  |  |  |  |  |
| 13 at Bucknell (10/1/22)<br>17 vs. Monmouth (9/16/23)       | PLAYS | 1 at Fordham (11/12/22)<br>1 at Georgetown (10/28/23)         |  |  |  |  |  |  |  |  |  |
| 06:12 at Bucknell (10/1/22)<br>08:27 vs. Bucknell (9/30/23) | TIME  | 00:11 at Fordham (11/12/22)<br>00:10 at Georgetown (10/28/23) |  |  |  |  |  |  |  |  |  |

| LONG PLAYS BY THE  | NUMBER                            | S                                     |
|--|-----------------------------------|---------------------------------------|
| Long Plays By Yards  | No.                               | TD                                    |
| 100+   | 0                                 | 0                                     |
| 90-99  | 0                                 | 0                                     |
| 80-89  | 0                                 | 0                                     |
| 70-79  | 2                                 | 1                                     |
| 60-69  | 1                                 | 1                                     |
| 50-59  | 4                                 | 1                                     |
| 40-49  | 10                                | 4                                     |
| 30-39  | 12                                | 3                                     |
| 20-29  | 31                                | 5                                     |
| Long Plays By Type   | No.                               | TD                                    |
| Rushing Passing Punt returns Kick returns Interceptions Fumble returns Other TOTAL | 22<br>26<br>1<br>9<br>2<br>0<br>0 | 7<br>7<br>0<br>0<br>1<br>0<br>0<br>15 |

| 20-YARD PLUS BY PLAY<br>Player | ER<br>No. | TD | R  | Р  | KR | PR | IR | FR |
|--------------------------------|-----------|----|----|----|----|----|----|----|
| Curtis, Jamar                  | 17        | 5  | 15 | 2  | 0  | 0  | 0  | (  |
| Steward, Elijah                | 9         | 1  | 0  | 9  | 0  | 0  | 0  | Ċ  |
| Bruce, Troy                    | 8         | 1  | 2  | 0  | 6  | 0  | 0  | Ċ  |
| Persing, Carson                | 6         | 3  | 0  | 5  | 1  | 0  | 0  | (  |
| Carasia, Chris                 | 3         | 0  | 0  | 3  | 0  | 0  | 0  | (  |
| Paige, Devin                   | 2         | 1  | 1  | 1  | 0  | 0  | 0  | (  |
| Gilbert, Mason                 | 2         | 0  | 0  | 2  | 0  | 0  | 0  | (  |
| Denobile, Dean                 | 2         | 0  | 2  | 0  | 0  | 0  | 0  | (  |
| Adams, Nahjee                  | 2         | 0  | 1  | 1  | 0  | 0  | 0  | (  |
| Carasia, Chris+McFadden,       | 1         | 1  | 0  | 1  | 0  | 0  | 0  | (  |
| Curtis, Jamar+Reed, KJ         | 1         | 1  | 1  | 0  | 0  | 0  | 0  | (  |
| White,Saiku                    | 1         | 1  | 0  | 0  | 0  | 0  | 1  | (  |
| Holmes,Dallas                  | 1         | 1  | 0  | 1  | 0  | 0  | 0  | (  |
| DuBois, Gabe                   | 1         | 0  | 0  | 0  | 0  | 1  | 0  | (  |
| Conyers, Jermain               | 1         | 0  | 0  | 0  | 1  | 0  | 0  | (  |
| Edwards, Kente                 | 1         | 0  | 0  | 0  | 1  | 0  | 0  | (  |
| Rooney, Griffin                | 1         | 0  | 0  | 1  | 0  | 0  | 0  | (  |
| Brown, Neriyan                 | 1         | 0  | 0  | 0  | 0  | 0  | 1  | (  |
| TOTAL                          | 60        | 15 | 22 | 26 | 9  | 1  | 2  | (  |

### LONGEST PLAYS OF THE YEAR

Rushing
72 Curtis, Jamar vs Fordham (11/11/2023)

### Rushing Touchdown

71 Bruce, Troy vs Georgetown (10/28/2023)

### **Passing**

63 Steward, Elijah from Denobile, Dean vs Bucknell (9/30/2023)

### Passing Touchdown

63 Steward, Elijah from Denobile, Dean vs Bucknell (9/30/2023)

Punt Return 25 DuBois,Gabe vs Bucknell (9/30/2023)

40 Bruce, Troy vs Holy Cross (10/21/2023)

Interception Return 42 White,Saiku vs Georgetown (10/28/2023)

### Fumble Return

None

### Punt

57 Trestik, Jakob vs Princeton (10/7/2023)

43 Simonetta, Jack+Warren, Maxwell vs Holy Cross (10/21/2023)

# Lafayette Combined Team Statistics (Nov. 18, 2023) Conference games

| Date  * Sep 30, 2023  * Oct 21, 2023  * Oct 28, 2023  * Nov 04, 2023  * Nov 11, 2023  * Nov 18, 2023  | Opponent BUCKNELL at Holy Cross at Georgetown COLGATE FORDHAM at Lehigh  | Score W 56-22 W 38-35 W 35-25 L 34-37 W 24-16 W 49-21 1   | Att.<br>4283<br>0<br>2739<br>4418<br>4256<br>14453   | Record: All games Conference Non-Conference Team Statistics FIRST DOWNS  | Overall<br>5-1<br>5-1<br>0-0         | Home<br>2-1<br>2-1<br>0-0  | Away<br>3-0<br>3-0<br>0-0<br>LAF<br>131  | Neutral<br>0-0<br>0-0<br>0-0<br>0-0<br>OPP<br>119  |
|---|--|---|--|--|--------------------------------------|--|--|--|
| Rushing Curtis, Jamar Bruce, Troy Conyers, Jermain Paige, Devin Edwards, Kente Denobile, Dean Weber, Ethan Davis, Ah-Shaun Steward, Elijah Total Opponents  | gp         att         gain         loss           5         107         757         16           6         42         282         4           5         25         88         8           6         4         57         0           6         8         42         0           6         39         117         77           4         28         0           2         1         10         0           6         1         2         0 | net         avg         td         lg           741         6.9         9         72           278         6.6         2         71           80         3.2         1         14           57         14.2         0         54           42         5.2         1         12           40         1.0         3         13           28         7.0         1         10           10         10.0         0         10           2         2.0         0         2 | avg/g<br>148.2<br>46.3<br>16.0<br>9.5<br>7.0<br>6.7<br>7.0<br>5.0<br>0.3<br>211.2<br>133.7 | Rushing Passing Penalty RUSHING YARDAGI Rushing Attempts Average Per Game TDs Rushing PASSING YARDAGE Comp-Att-Int Average Per Pass Average Per Catch Average Per Game TDs Passing |                                      | 104-   | 63<br>57<br>11<br>1267<br>240<br>5.3<br>211.2<br>17<br>1289<br>156-3<br>8.3<br>12.4<br>214.8 | 42<br>67<br>10<br>802<br>187<br>4.3<br>133.7<br>9<br>1433<br>135-228-4<br>6.3<br>10.6<br>238.8<br>12 |
| Passing Denobile,Dean Davis,Ah-Shaun Total Opponents  | gp         effic comp-att-in           6         162.89         104-155-3           2         0.00         0-1-0           6         161.84         104-156-3           6         125.86         135-228-4   | t pct yds td<br>67.1 1289 14<br>0.0 0 0<br>66.7 1289 14<br>59.2 1433 12   | lg avg/g<br>63 214.8<br>0 0.0<br>63 214.8<br>81 238.8                                      | TOTAL OFFENSE Average Per Play Average Per Game KICK RETURNS: #-Y PUNT RETURNS: #- INT RETURNS: #-Ya   | Yards                                |  | 2556<br>6.5<br>426.0<br>1-201<br>3-32<br>4-71  | 2235<br>5.4<br>372.5<br>21-493<br>9-68<br>3-2  |
| Receiving<br>Steward,Elijah<br>Persing,Carson<br>Carasia,Chris<br>Gilbert,Mason<br>Curtis,Jamar<br>Holmes,Dallas  | gp no. yds avg<br>6 29 454 15.7<br>6 19 235 12.4<br>6 16 200 12.5<br>6 10 106 10.6<br>5 9 87 9.7<br>6 7 113 16.1   | td lg avg/g 3 63 75.7 3 43 39.2 3 37 33.3 1 25 17.7 1 27 17.4 2 53 18.8   |  | FUMBLES-LOST<br>PENALTIES-Yards<br>PUNTS-AVG<br>TIME OF POSSESS<br>3RD-DOWN Convers<br>4TH-DOWN Convers  | ON/Game                              | 19   | 4-2<br>3-235<br>9-34.6<br>30:45<br>38/74<br>6/9  | 9-3<br>38-343<br>23-38.8<br>29:15<br>32/86<br>12/19  |
| Paige, Devin<br>Bruce, Troy<br>Smith, Carl<br>Conyers, Jermain<br>Rooney, Griffin<br>Purvy, Shaun<br>Edwards, Kente<br>Denobile, Dean<br>Total<br>Opponents | 6 5 50 10.0<br>6 2 14 7.0<br>3 2 13 6.5<br>5 1 16 16.0<br>6 1 11 11.0<br>3 1 1 1.0<br>6 1 -1 -1.0<br>6 1 -10 -10.0<br>6 104 1289 12.4<br>6 135 1433 10.6   | 1 27 8.3<br>0 8 2.3<br>0 10 4.3<br>0 16 3.2<br>0 11 1.8<br>0 1 0.3<br>0 0 -0.2<br>0 0 -1.7<br>14 63 214.8<br>12 81 238.8  |  | Interceptions White,Saiku Brown,Neriyan  Punting Trestik,Jakob  Punt Returns Steward,Elijah Bruce,Troy   |                                      | yds avg<br>46 15.3<br>25 25.0<br>yds avg lg<br>657 34.6 47<br>yds avg<br>2 2.0<br>5 5.0  |  | 3 0 0  |
| Field Goals<br>Simonetta,Jack   | <b>fg pct.</b> 01-19 20-4-6 66.7 0-0 2-  | 29 30-39 40-49 50-  |  | DuBois,Gábe<br>Total<br>Opponents  | 1<br>3<br>9                          | 25 25.0<br>32 10.7<br>68 7.6   | 0 25<br>0 25<br>0 17   |  |
| Scoring<br>Curtis, Jamar<br>Simonetta, Jack<br>Persing, Carson<br>Carasia, Chris<br>Denobile, Dean  | td fg kick r 10 4-6 32-32 3 3 3  | PAT   | saf pts<br>- 60<br>- 44<br>- 18<br>- 18  | Kick Returns Bruce,Troy Edwards,Kente Persing,Carson Total Opponents   | no.<br>7<br>3<br>1<br>11<br>21       | yds avg<br>130 18.6<br>47 15.7<br>24 24.0<br>201 18.3<br>493 23.5  | td lg 0 40 0 22 0 24 0 40 0 61   |  |
| Steward, Elijah<br>Bruce, Troy<br>Holmes, Dallas<br>Conyers, Jermain<br>Edwards, Kente<br>Gilbert, Mason<br>Paige, Devin<br>Weber, Ethan<br>White, Saiku    | 3  |   | - 18<br>- 12<br>- 12<br>- 12<br>- 6<br>- 6<br>- 6  | All Purpose Curtis, Jamar Steward, Elijah Bruce, Troy Persing, Carson Carasia, Chris Total Opponents   | 5 2<br>5 278<br>6 0<br>6 0<br>6 1267 | 235 0<br>200 0<br>1289 32 2  |  | total avg/g<br>828 165.6<br>458 76.3<br>427 71.2<br>259 43.2<br>200 33.3<br>2860 476.7<br>2798 466.3 |
| Total Opponents  Score by Quarter Lafayette Opponents   | 32 4-6 32-32<br>21 5-9 15-16 (   | O-1 - 0-3   -  4th OT Total 59 3 236 53 6 156   | - 236<br>- 156   | Total Offense Denobile,Dean Curtis,Jamar Bruce,Troy Conyers,Jermain Paige,Devin Total Opponents  | <b>9</b> 6565666                     | plays         rush           194         40           107         741           42         278           25         80           4         57           396         1267           415         802 | 1289 13<br>0 7<br>0 2<br>0 0<br>1289 25  | tal avg/g<br>29 221.5<br>41 148.2<br>78 46.3<br>80 16.0<br>57 9.5<br>56 426.0<br>35 372.5            |

# **NCAA Statistics**

# Lafayette - 2023-24 Football Ranking Summary thru games 11/18/2023

| Statistic   | National<br>Rank | Conference<br>Rank | Value | National Leader                 | Value  | Conference<br>Leader           | Value          |
|---|------------------|--------------------|-------|---------------------------------|--------|--------------------------------|----------------|
| 3rd Down Conversion Pct (122 ranked)                      | 6                | 2                  | 0.479 | South Dakota St.                | 0.554  | Holy Cross                     | 0.519          |
| 3rd Down Conversion Pct Defense (122 ranked)              | 53               | 1                  | 0.375 | Merrimack                       | 0.228  | Lafayette                      | 0.375          |
| 4th Down Conversion Pct (121 ranked)                      | 10               |                    |       | N.C. Central                    |        | Lafayette                      | 0.684          |
| 4th Down Conversion Pct Defense (121 ranked)              | 76               | 7                  | 0.564 | ArkPine Bluff                   |        | Bucknell                       | 0.368          |
| Blocked Kicks (68 ranked)                                 | 37               | 4                  | 2     | New Hampshire                   | 11     | Bucknell<br>Colgate<br>Fordham | 4 4 4          |
| Blocked Kicks Allowed (122 ranked)                        | 1                | 1                  | 0     | 20 teams tied                   | C      | Georgetown<br>Lafayette        | 0              |
| Blocked Punts (18 ranked)                                 | 18               | 3                  |       | ETSU<br>New Hampshire<br>Yale   | 5<br>5 |                                | 3              |
| Blocked Punts Allowed (122 ranked)                        | 1                | 1                  | 0     | 56 teams tied                   | C      | Georgetown<br>Lafayette        | 0              |
| Completion Percentage (122 ranked)                        | 17               |                    | 0.654 | North Dakota St.                | 0.729  | Lafayette                      | 0.654          |
| Defensive TDs (54 ranked)                                 | 54               |                    |       | Mercer<br>Richmond<br>San Diego | 5<br>5 | Colgate                        | 2              |
| Fewest Penalties (122 ranked)                             | 9                |                    |       | Northwestern St.                |        | Lafayette                      | 49             |
| Fewest Penalties Per Game (122 ranked)                    | 6                |                    |       | Harvard                         |        | Lafayette                      | 4.45           |
| Fewest Penalty Yards (122 ranked)                         | 22               |                    |       | Northwestern St.                |        | Lafayette                      | 478            |
| Fewest Penalty Yards Per Game (122 ranked)                | 21               | 1                  |       | Harvard                         |        | Lafayette                      | 43.45          |
| First Downs Defense (122 ranked)                          | 61               | 1                  |       | Northwestern St.                |        | Georgetown<br>Lafayette        | 209<br>209     |
| First Downs Offense (122 ranked)                          | 49               |                    |       | Western Caro.                   |        | Fordham                        | 261            |
| Fumbles Lost (121 ranked)                                 | 12               |                    |       | Harvard                         |        | Lafayette                      | 4              |
| Fumbles Recovered (122 ranked)                            | 44               |                    |       | Alabama A&M                     |        | Colgate                        | 11             |
| Kickoff Return Defense (122 ranked)                       | 80               |                    |       | Columbia                        |        | Holy Cross                     | 17.06          |
| Kickoff Returns (122 ranked)                              | 92               |                    |       | North Dakota                    |        | Bucknell                       | 20.72          |
| Net Punting (122 ranked)                                  | 101              | 4                  |       | Montana St.                     |        | Fordham                        | 37.71          |
| Passes Had Intercepted (122 ranked)                       | 18               |                    | _     | Fordham                         |        | Fordham                        | 1              |
| Passes Intercepted (119 ranked)                           | 100              |                    |       | Morehead St.<br>Jackson St.     | 17     | Georgetown<br>Bucknell         | 10<br>10       |
| Passing Offense (122 ranked)                              | 93               |                    |       | Idaho St.                       |        | Fordham                        | 275.6          |
| Passing Yards Allowed (122 ranked)                        | 80               |                    |       | Howard                          |        | Georgetown                     | 171.7          |
| Passing Yards per Completion (122 ranked)                 | 77               |                    |       | Duquesne                        |        | Holy Cross                     | 14.37          |
| Punt Return Defense (122 ranked)                          | 62               |                    |       | Samford                         |        | Colgate                        | 3.59           |
| Punt Returns (122 ranked)                                 | 65               |                    |       | Austin Peay                     |        | Lehigh                         | 15.36          |
| Red Zone Defense (122 ranked)                             | 12               |                    |       | South Dakota St.                |        | Lafayette                      | 0.721          |
| Red Zone Offense (122 ranked)                             | 51               | 3                  |       | South Dakota St.                |        | Colgate                        | 0.906          |
| Rushing Defense (122 ranked) Rushing Offense (122 ranked) | 25<br>14         |                    |       | UAlbany<br>Davidson             |        | Lafayette<br>Holy Cross        | 115.7<br>264.2 |
| Sacks Allowed (122 ranked)                                | 57               |                    |       | Drake                           |        | Lehigh                         | 1.09           |
| Scoring Defense (122 ranked)                              | 31               | 1                  |       | South Dakota St.                |        | Lafavette                      | 22.2           |
| Scoring Offense (122 ranked)                              | 31               | 3                  |       | Montana St.                     |        | Holy Cross                     | 36.9           |
| Tackles for Loss Allowed (122 ranked)                     | 44               |                    |       | South Dakota St.                |        | Holy Cross                     | 4.09           |
| Team Passing Efficiency (122 ranked)                      | 23               |                    |       | South Dakota St.                |        | Holy Cross                     | 161.64         |
| Team Passing Efficiency Defense (122 ranked)              | 62               |                    |       |                                 |        | Georgetown                     | 110.93         |
| Team Sacks (122 ranked)                                   | 5                |                    |       | UAlbany                         |        | Lafayette                      | 3.18           |
| Team Tackles for Loss (121 ranked)                        | 13               |                    |       | Florida A&M                     |        | Lafayette                      | 7.3            |
| Time of Possession (122 ranked)                           | 58               |                    |       | Idaho                           |        | Georgetown                     | 33:06          |
| Total Defense (122 ranked)                                | 41               |                    |       | Florida A&M                     |        | Georgetown                     | 324.1          |
| Total Offense (122 ranked)                                | 56               |                    |       | Western Caro.                   |        | Holy Cross                     | 466.6          |
| Turnover Margin (122 ranked)                              | 42               |                    |       | Furman                          |        | Fordham                        | 0.55           |
| Turnovers Gained (121 ranked)                             | 88               |                    |       | Alabama A&M                     |        | Colgate                        | 17             |
| Turnovers Lost (122 ranked)                               | 12               |                    |       | Kennesaw St.                    |        | Fordham                        | 8              |
| Winning Percentage (117 ranked)                           | 4                | 1                  | 0.818 | South Dakota St.                | 1.000  | Lafayette                      | 0.818          |

| Statistic                                   | Player   | National Co<br>Rank | onference<br>Rank | Value                | National Leader  | Value Conference<br>Leader                               | Value  |
|---|--|---------------------|-------------------|----------------------|--|--|--------|
| All Purpose (198 ranked)                    | Jamar Curtis                                   | 4                   | 1                 | 147.30               | Dylan Laube, New Hampshire   |  | 147.30 |
| Blocked Kicks (8 ranked)                    |  |                     |                   |                      | Randall Harris, New Hampshire  | 5 Owen Goss, Colgate                                     | 3      |
| Combined Kick Returns (200 ranked)          | Troy Bruce                                     | 137                 | 8                 | 186                  | Devron Harper, Mercer  | 817 Coleman Bennett, Bucknell                            | 541    |
| Completion Percentage (97 ranked)           | Dean Denobile                                  | 14                  | 1                 | 0.667                | Kyle Wickersham, Richmond  | 0.753 Dean Denobile, Lafayette                           | 0.667  |
| Completions Per Game (148 ranked)           | Dean Denobile                                  | 65                  | 5                 | 14.55                | Michael Hiers, Samford   | 28.55 C.J. Montes, Fordham                               | 21.91  |
| Field Goal Percentage (81 ranked)           |  |                     |                   |                      | Richard McCollum, Western Caro.<br>Kyle Ramsey, Abilene Christian                    | 0.933 Brandon Peskin, Fordham 0.933                      | 0.824  |
| Field Goals Per Game (124 ranked)           | Jack Simonetta                                 | 90                  | 5                 | 0.55                 | Matthew Cook, UNI<br>Patrick Nations, Eastern Ky.                                    | 1.73 Brandon Peskin, Fordham<br>1.73                     | 1.27   |
| Forced Fumbles (28 ranked)                  | Billy Shaeffer                                 | 5                   | 1                 | 0.36                 | Cadillac Rhone, Northwestern St.   | 0.50 Billy Shaeffer, Lafayette                           | 0.36   |
| Fumbles Recovered (18 ranked)               | Preston Forney                                 | 18                  | 2                 | 2                    | Sam Buerkle, Fordham<br>Wyatt Pedigo, North Dakota                                   | 4 Sam Buerkle, Fordham<br>4                              | 4      |
| Interceptions Per Game (111 ranked)         | Saiku White                                    | 59                  | 3                 | 0.3                  | Trevin Gradney, Montana  | 0.6 Nahil Perkins, Fordham                               | 0.4    |
| Kickoff Return TDs (4 ranked)               |  |                     |                   |                      | Taymon Cooke, N.C. A&T<br>Donovan Wadley, Merrimack                                  | 3 Naiteitei Mose, Georgetown<br>3 Josh Gary, Bucknell    | 1      |
| Kickoff Returns (85 ranked)                 |  |                     |                   |                      | Donovan Wadley, Merrimack  | 37.9 Jaedon Henry, Colgate                               | 26.2   |
| Passes Defended (31 ranked)                 |  |                     |                   |                      | Russell Dandy, Eastern III.  | 1.7 Nahil Perkins, Fordham                               | 1.5    |
| Passing Efficiency (97 ranked)              | Dean Denobile                                  | 17                  | 3                 | 151.4                | Mark Gronowski, South Dakota St.   | ·  | 162.9  |
| Passing TDs (135 ranked)                    | Dean Denobile                                  | 29                  | 5                 | 18                   | Reese Poffenbarger, UAlbany  | 31 C.J. Montes, Fordham                                  | 26     |
| Passing Yards (147 ranked)                  | Dean Denobile                                  | 64                  | 4                 |                      | Max Brosmer, New Hampshire   | 3,449 C.J. Montes, Fordham                               | 3,000  |
| Passing Yards Per Game (149 ranked)         | Dean Denobile                                  | 67                  | 5                 |                      | Max Brosmer, New Hampshire   | 313.5 C.J. Montes, Fordham                               | 272.7  |
| Passing Yards per Completion (97 ranked)    | Dean Denobile                                  | 60                  | 4                 |                      | Darius Perrantes, Duquesne   | 17.90 Matthew Sluka, Holy Cross                          | 14.05  |
| Points Responsible For (188 ranked)         | Dean Denobile                                  | 21                  | 3                 |                      | Davius Richard, N.C. Central   | 210 C.J. Montes, Fordham                                 | 176    |
| r sinte i teoperiolore i er (100 talmes)    | Jamar Curtis                                   | 110                 | 9                 | 78                   |  | 2.0 o.o. memos, r.o.a.ia.ii                              |        |
|   | Jack Simonetta                                 | 188                 | 14                | 60                   |  |  |        |
| Points Responsible For Per Game (149 ranked | Dean Denobile<br>Jamar Curtis                  | 25<br>96            | 5<br>9            | 13.1<br>7.8          | Davius Richard, N.C. Central   | 21.0 C.J. Montes, Fordham                                | 16.0   |
| Punt Return TDs (4 ranked)                  |  |                     |                   |                      | Kam Thomas, Austin Peay<br>Brandon Codrington, N.C. Central<br>Devron Harper, Mercer | 2 Garrett Cody, Fordham<br>2 Nick Peltekian, Lehigh<br>2 | 1      |
| Punt Returns (36 ranked)                    |  |                     |                   |                      | Kam Thomas, Austin Peay  | 22.2 Nicholas Dunneman, Georgetown                       | 10.4   |
| Punting (88 ranked)                         |  |                     |                   |                      | Aidan Laros, UT Martin   | 47.2 Shelby Pruett, Colgate                              | 41.2   |
| Receiving TDs (108 ranked)                  | Chris Carasia<br>Elijah Steward                | 59<br>108           | 8<br>10           | 5<br>4               | Jalen Coker, Holy Cross  | 15 Jalen Coker, Holy Cross                               | 15     |
| Receiving Yards (150 ranked)                | Elijah Steward                                 | 62                  | 7                 | 646                  | Dymere Miller, Monmouth  | 1,293 Jalen Coker, Holy Cross                            | 1,040  |
| Receiving Yards Per Game (200 ranked)       | Elijah Steward                                 | 65                  | 7                 | 58.7                 | Dymere Miller, Monmouth  | 117.5 Jalen Coker, Holy Cross                            | 94.5   |
| Receptions Per Game (196 ranked)            | Elijah Steward                                 | 67                  | 8                 | 4.4                  | Chedon James, Idaho St.  | 9.3 Nicholas Dunneman, Georgetown                        | 6.4    |
| Rush Yards Per Carry (123 ranked)           | Jamar Curtis                                   | 18                  | 3                 | 6.47                 | Jawarn Howell, South Carolina St.  | 7.93 Jordan Fuller, Holy Cross                           | 6.71   |
| Rushing TDs (115 ranked)                    | Jamar Curtis<br>Dean Denobile                  | 14<br>76            | 2                 |                      | Jordan Fuller, Holy Cross  | 18 Jordan Fuller, Holy Cross                             | 18     |
| Rushing Yards (200 ranked)                  | Jamar Curtis                                   | 4                   | 1                 | 1,333                | Jaden Shirden, Monmouth  | 1,478 Jamar Curtis, Lafayette                            | 1,333  |
| Rushing Yards Per Game (200 ranked)         | Jamar Curtis                                   | 2                   | 1                 | 133.3                | Jaden Shirden, Monmouth  | 134.4 Jamar Curtis, Lafayette                            | 133.3  |
| Sacks (182 ranked)                          | Billy Shaeffer<br>Tim O'Hearn<br>Jaylon Joseph | 4<br>99<br>133      | 1<br>6<br>8       | 0.91<br>0.41<br>0.36 | Terrell Allen, Tennessee St.   | 1.32 Billy Shaeffer, Lafayette                           | 0.91   |
| Scoring (192 ranked)                        | Blamassi Meite Jamar Curtis                    | 133<br>19           | 8                 |                      | Jordan Fuller, Holy Cross  | 11.4 Jordan Fuller, Holy Cross                           | 11.4   |
| Cala Taakka (00 yanka il)                   | Jack Simonetta                                 | 91                  | 8                 | 5.5                  |  | 0.0 Jasah Dahha Hali Orasa                               |        |
| Solo Tackles (23 ranked)                    | Dille Ob # - ::                                |                     |                   | 1.0                  | Micah Davey, McNeese   | 8.2 Jacob Dobbs, Holy Cross                              | 7.0    |
| Tackles For Loss (62 ranked)                | Billy Shaeffer                                 | 3                   | 1                 |                      | Terrell Allen, Tennessee St.   | 2.5 Billy Shaeffer, Lafayette                            | 1.9    |
| Total Offense (200 ranked)                  | Dean Denobile<br>Jamar Curtis                  | 71<br>94            | 5<br>7            | 182.4<br>133.3       | Max Brosmer, New Hampshire   | 325.0 C.J. Montes, Fordham                               | 287.1  |
| Total Points Scored (0 ranked)              | <br>   |                     |                   |                      |  |  |        |
| Total Tackles (197 ranked)                  | Billy Shaeffer<br>Saiku White                  | 130<br>150          | 8                 | 6.5                  |  | 15.2 Jacob Dobbs, Holy Cross                             | 13.7   |
| Total Touchdowns (150 ranked)               | Jamar Curtis<br>Dean Denobile                  | 15<br>150           | 3<br>13           | 6                    | Jordan Fuller, Holy Cross  | 19 Jordan Fuller, Holy Cross                             | 19     |
| Yards per Pass Attempt (97 ranked)          | Dean Denobile                                  | 34                  | 3                 |                      | Mark Gronowski, South Dakota St.   |  | 8.68   |
| Yards per Reception (200 ranked)            | Elijah Steward                                 | 127                 | 7                 | 13.46                | Rayjuon Pringle, Villanova   | 25.70 Jimmy Kibble, Georgetown                           | 22.82  |

# **2023 Alphabetical Roster**

| 18         Peyton Cosover         Fr. DL S-11 285         Easton, Pa./Lawrenceville School           52         Ahmir Crawley         Fr. DL S-11 285         Windsor Mill, Md./Gilman School           8         Semaj Cross         Sr. DB 6-1 218         Toledo, Ohio/Toledo Central Catholic           33         Tighe Cummiskey         So. RB 6-1 202         Darien, Conn./Darien           14         Ah-Shaun Davis         Jr. QB 6-3 214         Williapporo, N.J./Willingboro           14         Ah-Shaun Davis         Jr. QB 6-3 214         Williapporo, N.J./Willingboro           16         Dean DeNobile         So. QB 6-1 192         Upper Saddle River, N.J./Morris Catholic           16         Dean DeNobile         So. QB 6-1 192         Upper Saddle River, N.J./Morris Catholic           17         DB 5-10 172         Cincinnati, Ohio/St. Xavier           25         Gabe DuBois         Jr. DB 5-10 172         Cincinnati, Ohio/St. Xavier           25         Gabe DuBois         Jr. DB 5-11 178         North Wales, Pa./North Penn           34         Kente Edwards         Fr. RB 5-8 187         Annandale, N.J./North Hunterdon           39         Jon Engel         Sr. DB 6-3 215         Litz, Pa./Manheim Township           40         Preston Forney         Sr. LB 6-1 238         Southlake, Texas/Car   | NO. | NAME            | YR. | POS. | HT.  | WT. | HOMETOWN/HIGH SCHOOL/LAST SCHOOL                  |
|--|-----|-----------------|-----|------|------|-----|---|
|  | _   |                 |     |      |      |     |   |
| 44         Mékhi Ajöse-Williamson         Jr.         R8         6-1         198         Philadelphia, Pa./Haverford           31         Isalah Ambroise         Jr.         D8         5-10         157         Birmingham, Ala.John Carroll Carbolic/Wyon           66         Brian Baucia         So.         O.L         6-2         302         Crofton, Md./Spalding           75         Jack Bayly         So.         LB         6-1         205         Easton, Pa./Easton           75         Beau Bedard         Sr.         O.L         6-3         285         Annapolis, Md./McDonogh           75         Besu Bedard         Sr.         O.L         6-3         285         Annapolis, Md./McDonogh           76         Neryan Brown         Sr.         DB         6-1         193         Atlanta, Ga., Morth Springs           77         Troy Bruce         Fr.         RR         8-8         870         Cetter Point, Ala./Center Point           82         Benjamin Bussiere         Fr.         DB         6-1         170         Tenete, M./Jecenter Point           82         Terell Cannon         Jr.         DL         6-51         227         Vauxhall, N.J./Union           75         Terell Cannon         <  |     |                 |     | -    |      |     |   |
|  |     |                 |     |      |      |     |   |
| 62         Mike Barr         Sr. OL         6-4         300         Havertown, Pa, Haverford School           66         Brian Baucia         So. OL         6-2         302         Crofton, Mu, Zspalding           75         Beau Bedard         Sr. OL         6-3         225         Annapolis, Md, McDonogh           51         Bryson Bright         So. LB         6-3         210         Willingboro, N, J/Willingboro           61         Neriyan Brown         Sr. DB         6-1         193         Atlanta, Ga, Morth Springs           71         Troy Bruce         Fr. RB         5-8         170         Center Point, Ala/Center Point           72         Troy Bruce         Fr. DB         6-1         170         Teaneck, N, J/Teaneck           73         Alexander Caba         Fr. DB         6-1         170         Teaneck, N, J/Teaneck           74         Carciasia         Jr.         WR         6-1         170         Teaneck, N, J/Teaneck           75         Treell Cannon         Jr.         DL         6-5         272         yauxhall, N, J/Joino           76         Reed Collins         So. OL         6-5         299         Jacksonville, Fla./Boiles School           78         Pera Collins <td></td> <td></td> <td></td> <td></td> <td></td> <td></td> <td></td>  |     |                 |     |      |      |     |   |
| 66         Brian Baucia         So.         OL         6-2         302         Crofton, MdJ/Spalding           57         Jack Bayly         So.         B. 6-1         206         Easton, Pa/Easton           57         Beau Bedard         Sr.         OL         6-3         210         Willingboro, N.J./Willingboro           51         Bryson Bright         So.         B. 6-3         210         Willingboro, N.J./Willingboro           51         Bryson Bright         So.         B. 6-1         193         Atlanta, Ga./North Springs           61         Reryander Caba         Fr.         BR         8-1         170         Creenfolling           56         Alexander Caba         Fr.         DB         6-1         170         Teaneck, N.J./Teaneck           57         Terd II.         Cocan Township, N.J./Ocean Township, Ocean Township, N.J. Mainer Carbies           58         Jermaine Conyers         Jr.         NB         8-8         19         Edgewood, M.J. Gilman School/Franklin & M.           8         Peyton Cosover         Fr.         QB         6-2         208   |     |                 |     |      |      |     |   |
| Seau Bedard  |     |                 |     |      |      |     |   |
| 75         Beau Bédard         Sr. OL 6-3 285 Annapolis, Md./McDonogh           51         Bryson Bright         So. B 6-3 210 Willingboro, NJ./Willingboro           75         Nerlyan Brown         Fr. D 6-1 193 Altanta, Ga./North Springs           27         Troy Bruce         Fr. RB 5-8 170 Center Point, Ala./Center Point, Ala./C  |     |                 |     | -    |      |     |   |
| 51         Bryson Bright         So. BB         6-3         210         Willingboro, NJ,/Willingboro           27         Troy Bruce         Fr. BB         6-1         193         Atlanta, Ga./North Springs           27         Troy Bruce         Fr. BB         6-1         170         Manalapan, NJ/St. Thomas Aquinas           36         Alexander Caba         Fr. DB         6-1         170         Manalapan, NJ/St. Thomas Aquinas           36         Alexander Caba         Fr. DB         6-1         170         Manalapan, NJ/St. Thomas Aquinas           36         Alexander Caba         Fr. DB         6-1         170         Manalapan, NJ/St. Thomas Aquinas           36         Alexander Caba         Fr. DB         6-1         184         Ocean Township, NJ/Jocean Township           37         Reed Collins         So. OL         6-2         292         Backsonville, Flat-Boole/School           18         Peyton Cosover         Fr. QB         6-2         208         Easton, Pa./Lawrenceville School           29         Ammir Crawley         Fr. DB         6-1         220         Darien, Conn, Darien           33         Tighe Cummiskey         So. RB         6-1         202         Darien, Conn, Darien           4  |     |                 |     |      |      |     |   |
| 6 Neriyan Brown         Sr. DB         6-1         193         Atlanta, Ga./North Springs           27 Tory Bruce         Fr. RB         5-8         170         Center Point, Ala./Center Point           82 Benjamin Bussiere         Fr. WR         6-1         170         Manalapan, N.J./St. Thomas Aquinas           36 Alexander Caba         Fr. DB         6-1         170         Teaneck, N.J./Junion           19 Chris Carasia         Jr. WR         6-1         140         Cean Township, N.J./Ocean Township           70 Red Collins         So. O.L         6-5         299         Jacksonville, Fla./Bolles School           81 Peyton Cosover         Fr. QB         6-2         208         Easton, Pa./Lawrenceville School           82 Ahmir Crawley         Fr. DL         5-11         285         Windsor Mill, Md./Gilman School Franklin & Mc           83 Tighe Cummiskey         So. RB         6-1         202         Darien, Conn./Darien           84 Semaj Cross         Sr. DB         6-1         210         Darien, Conn./Darien           85 Jalen Edwards         So. RB         6-1         120         Darien, Conn./Darien           86 Deacheer         Jr. BB         6-1         120         Darien, Conn./Darien           87 Deaph Cummiskey         So. RB   |     |                 |     |      |      |     |   |
| 27         Troy Bruce         Fr.         RB         5-8         170         Center Point, Ala./Center Point           82         Benjamin Bussiere         Fr.         WR         6-1         170         Manalapan, NJ./St. Thomas Aquinas           56         Alexander Caba         Fr.         DB         1         170         Manalapan, NJ./St. Thomas Aquinas           55         Terell Cannon         Jr.         DL         6-5         272         Vauxhall, NJ./Union           19         Chris Carasia         Jr.         WR         6-1         184         Ocean Township, NJ./Ocean Township           70         Red Collins         So.         OL         6-5         299         Jacksonville, Flaz Bolles School           28         Jermanie Conyers         Jr.         RB         5-8         193         Edgewood, Md./Gilman School/Franklin & Mz           28         Jermanie Conyers         Jr.         DB         6-1         213         Toledo, Ohio/Toledo Central Catholic           31         Tighe Curmiskey         So.         RB         6-1         220         Darien, Conn./Darien           32         Jamar Curtis         So.         RB         6-1         220         Darien, Conn./Darien           34   |     | , ,             |     |      |      |     |   |
| 82         Benjamin Bussiere         Fr.         WR         6-1         170         Manalapan, NJ./St. Thomas Aquinas           36         Alexander Caba         Fr.         DB         6-1         170         Tearneck, NJ./Teaneck           55         Terell Cannon         Jr.         DL         6-5         272         Vaxuall, NJ./Union           19         Chris Carasia         Jr.         NB         6-5         279         Javabal, NJ./Union           17         Red Gollins         So.         DL         6-5         299         Jacksonville, Fla/Bolles School           18         Peyton Cosover         Fr.         QB         6-2         208         Easton, Pa./Lawrenceville School           20         Ahmir Crawley         Fr.         DL         5-11         285         Windsor Mill, Md./Gilman School           21         Ahmir Crawley         Fr.         DL         5-11         285         Windsor Mill, Md./Gilman School           22         Jamar Curtis         So.         RB         6-1         210         Darien, Conn./Darien           23         Tige Curmiskey         So.         RB         6-1         210         Darien, Conn./Darien           24         Ahrishaun Davis <td< td=""><td></td><td>,</td><td></td><td></td><td></td><td></td><td></td></td<>  |     | ,               |     |      |      |     |   |
| 36         Alexander Caba         Fr.         DB         6-1         170         Teaneck, N.J./Teaneck           55         Terell Cannon         Jr.         DL         6-5         272         Vauxhall, N.J./Junion           10         Chris Carasia         Jr.         WR         6-1         184         Ocean Township, N.J./Ocean Township           70         Reed Collins         So.         OL         6-5         299         Jacksonville, Fla/Bolles School           28         Jermaine Conyers         Jr.         R8         5-8         193         Edgewood, Md/Gilman School/Franklin & Mc           52         Ahrnir Crawley         Fr.         DL         5-11         285         Windsor Mill, Md./Gilman School/Franklin & Mc           8         Semaj Cross         Sr.         DB         6-1         218         Toledo, Ohio/Toledo Central Catholic           33         Tighe Cummiskey         So.         RB         6-1         212         Darien, Conn./Darien           4         Ah-Shaun Davis         Jr.         DB         6-1         212         Valdorf, Md./St. John's College H.S.           4         Ah-Shaun Davis         Jr.         DB         6-1         212         Culpeper, Va/St. Anne-Selfield   |     |                 |     |      |      |     |   |
| 55         Terell Cannon         Jr.         NB         6-5         272         Vauxhall, N,J/Union           19         Chris Carasia         Jr.         WR         6-1         184         Ocean Township, N,J/Ocean Township of Red Collins           28         Jermaine Conyers         Jr.         RB         5-8         193         Edgewood, Md/Gilman School/Franklin & Ma           18         Peyton Cosover         Fr.         QB         6-2         208         Easton, Pa/Lawrenceville School           24         Ahrin Crawley         Fr.         DB         6-1         218         Toledo, Ohio/Toledo Central Catholic           38         Semaj Cross         Sr.         DB         6-1         220         Darien, Conn/Darien           38         Tighe Cummiskey         So.         RB         6-1         220         Darien, Conn/Darien           49         Gabe Decker         Jr.         PB         6-3         214         Willingboro, NJ/Moris College H.S.           49         Gabe Decker         Jr.         FB         6-1         221         Culpeper, Va./St. Anne's-Belfield           16         Dean DeNobile         So.         RB         5-8         192         Upper Saddle River, N.J./Morth Orlores College  |     |                 |     |      |      |     |   |
| 19         Chris Carasia         Jr.         WR         6-1         18.4         Ocean Township, N.J./Ocean Township           70         Reed Collins         So.         0L         6-5         299         jacksonville, Flaz/Bolles School           18         Jermaine Conyers         Jr.         RB         5-8         193         Edgewood, Md./Gilman School/ranklin & Me           18         Peyton Cosover         Fr.         QB         6-2         208         Easton, Pa./Lawrenceville School           52         Ahmir Crawley         Fr.         DL         5-11         285         Windsor Mill, Md./Gilman School           22         Jamar Curtis         So.         RB         6-1         202         Darien, Conn./Darien           22         Jamar Curtis         So.         RB         6-1         202         Darien, Conn./Darien           24         Ah-Shaun Davis         Jr.         QB         6-3         214         Willingboro, N.J./Willingboro           25         Gabe Decker         Jr.         FB         6-1         221         Culpper, Va./St. Anne*s-Belfeld           16         Dean Depolis         So.         QB         6-1         192         Upper Saddle River, N.J./Morris Catholic           16  |     |                 |     |      |      |     |   |
| 70         Reed Collins         50.         OL         6-5         299         Jacksonville, Flai/Bolles School           28         Jermaine Conyers         Jr.         RB         5-8         193         Edgewood, Md/Gilman School/Franklin & Md.           18         Peyton Cosover         Fr.         QB         6-2         208         Easton, Pai/Lawrenceville School           15         Ahmir Crawley         Fr.         DL         5-11         285         Windsor Mill, Md./Gilman School           18         Semaj Cross         Sr.         DB         6-1         212         Darnen, Conn./Darien           18         Semaj Cross         Sr.         DB         6-1         202         Darien, Conn./Darien           18         Tighe Cummiskey         So.         RB         6-1         202         Darien, Conn./Darien           18         Pean DeMobile         So.         RB         6-1         221         Culpeer, Va./St. Annes-s-Beffield           14         Ah-Shaun Davis         Jr.         DB         6-1         192         Upper Saddle River, N.J./Morris Catholic           16         Dean DeMobile         So.         DB         6-1         193         Upper Saddle River, N.J./Morrh           16   |     |                 | -   |      |      |     |   |
| 28         Jermaine Conyers         Jr.         RB         5-8         193         Edgewood, Md./Gilman School/Franklin & Ma           18         Peyton Cosover         Fr.         QB         6-2         208         Easton, Pa./Lawrenceville School           24         Ahrin Crawley         Fr.         DL         5-11         285         Windsor Mill, Md./Gilman School           8         Semaj Cross         Sr.         DB         6-1         218         Toldedo, Ohio/Toledo Central Carholic           33         Tighe Cummiskey         So.         RB         6-1         202         Darien, Conn./Darien           49         Gabe Decker         Jr.         CB         3         214         Willingboro, NJ./Willingboro           49         Gabe Decker         Jr.         FB         6-1         221         Culpeper, Va.7St. Anne's-Belfield           16         Dean DeNobile         So.         QB         6-1         192         Upper Saddle River, NJ./Morris Catholic           76         Michael Dincher         Fr.         OL         6-3         292         State College, Pa./State College           25         Gabe DuBois         Jr.         DB         5-10         172         Clinical College Na.           3  |     |                 |     |      |      |     |   |
| 18         Peyton Cosover         Fr. DL S-11 285         Easton, Pa./Lawrenceville School           52         Ahmir Crawley         Fr. DL S-11 285         Windsor Mill, Md./Gilman School           33         Tighe Cummiskey         So. RB 6-1 202         Darien, Conn./Darien           22         Jamar Curtis         So. RB 5-8 164         Waldorf, Md./St. Johns College H.S.           14         Ah-Shaun Davis         Jr. QB 6-3 214         Williapporo, N.J./Willingboro           19         Gabe Decker         Jr. FB 6-1 221         Culpeper, Va./St. Anne's-Belfield           16         Dean DeNobile         So. QB 6-1 192         Upper Saddle River, N.J./Morris Catholic           76         Michael Dincher         Fr. OL 6-3 292         State College, Pa./State College           25         Gabe DuBois         Jr. DB 5-10         T72         Cincinanti, Ohio/St. Xawier           25         Gabe DuBois         Jr. DB 5-11         T78         North Wales, Pa./North Penn           24         Kente Edwards         Fr. RB 5-8         187         Annandale, N.J./North Hunterdon           29         Jon Engel         Jr. DB 5-11 175         Marietta, Ga./Walton           29         Jon Engel         Jr. DB 5-11 175         Marietta, Ga./Walton           29         Jou Engel  |     |                 |     |      |      |     | Edgewood, Md./Gilman School/Franklin & Marshall   |
| 52         Ahmir Crawley         Fr. DL         5-11         285         Windsor Mill, Md./Gilman School           8         Semaj Cross         Sr. DB         6-1         218         Toledo, Ohio/Toledo Central Catholic           31         Tighe Cummiskey         So. RB         6-1         202         Darien, Conn./Darien           22         Jamar Curtis         So. RB         5-8         164         Waldorf, Md./St. John's College H.S.           14         Ah-Shaun Davis         Jr. QB         6-3         214         Willingboro, NJ./Willingboro           49         Gabe Decker         Jr. PB         6-1         192         Upper Saddle River, NJ./Morris Catholic           76         Michael Dincher         Fr. OL         6-3         292         State College, Pa./State College           25         Gabe DuBois         Jr. DB         5-10         172         Cincinnati, Ohio/St. Xavier           35         Jalen Edwards         Fr. RB         5-8         187         Annandale, NJ./North Penn           34         Kente Edwards         Fr. RB         5-8         187         Annandale, NJ./North Hunterdon           29         Jon Engel         Sr. DB         5-11         175         Marietta, Ga./Walton           30  | 18  |                 |     | QB   | 6-2  | 208 |   |
| 33 Tighe Cummiskey So. RB 6-1 202 Darien, Conn./Darien 24 Jamar Curtis So. RB 5-8 164 Waldorf, Md./St. John's College H.S. 14 Ah-Shaun Davis Jr. QB 6-3 214 Willingboro, N.J./Willingboro 149 Gabe Decker Jr. FB 6-1 221 Culpeper, Va./St. Anne's-Belfield 16 Dean DeNobile So. QB 6-1 192 Upper Saddle River, N.J./Morris Catholic 16 Michael Dincher Fr. OL 6-3 292 State College, Pa./State College 17 DB 5-10 172 Cincinnati, Ohio/St. Xavier 18 Jalen Edwards So. DB 5-11 178 North Wales, Pa./North Penn 19 Janustin Eldred Jr. DB 5-11 175 Marrietta, Ga./Walton 29 Austin Eldred Jr. DB 5-11 175 Marrietta, Ga./Walton 29 Jon Engel Sr. DB 6-3 215 Littiz, Pa./Manheim Township 18 Preston Forney Sr. LB 6-3 215 Littiz, Pa./Manheim Township 18 Preston Forney Sr. LB 6-1 238 Southlake, Texas/Carroll 18 Keller Gammons Jr. TE 6-6 244 Mountain View, Calif./St. Francis 19 Mason Gilbert Sr. TE 6-8 254 DeWitt, Mich./DeWitt 10 Andrew Hamacher Sr. OL 6-3 283 Kinnelon, N.J./Seton Hall Prep/Wake Fo 19 Andrew Hamacher Sr. OL 6-6 288 Yardley, Pa./Pennsbury 20 Shaikyi Hannah Sr. WR 5-11 178 Woodbury, N.J./Delsea 10 Hudson Harper Jr. OL 6-4 305 Dunkirk, Md./Northern 11 Janush Hall Prep./Wake Fo 12 Addison Hoffman Fr. OL 6-7 260 Boca Raton, Fla./St. Andrew/Srlaft Scho 19 Dallas Holmes So. TE 6-5 235 Bethlehem, Pa./Liberty/Wyoming Seminar 19 Brian Henesey Jr. P 6-1 200 Lansdale, Pa./Springside Chestnut Hill / 20 Addison Hoffman Fr. DL 6-2 215 Macungle, Pa./Springside Chestnut Hill / 21 Byron Johnson So. DB 5-10 160 Bryan, Texas/College Station 22 Byron Johnson So. DB 5-10 160 Bryan, Texas/College Station 23 Darkirk Malman 24 Byron Johnson So. LB 6-3 210 Upper Saddle River, N.J./Northern High 25 Ethan Krauss Fr. LB 6-1 220 Somers, N.Y./Somers/Choate Roseman 26 Ian Langan So. LB 6-3 210 Upper Saddle River, N.J./Northern High 27 Blamassi Meite Sr. DB 6-1 202 Berwyn, Pa./Malvern Prep 28 DeMarion McCoy Sr. DB 6-1 202 Berwyn, Pa./Malvern Prep 29 DeMarion McCoy Sr. DB 6-1 202 Berwyn, Pa./Malvern Prep 20 DeMarion McCoy Sr. DB 6-1 202 Berwyn, Pa./Malvern Prep 21 | 52  |                 | Fr. | DL   | 5-11 | 285 |   |
| 22 Jamar Curtis So. RB 5-8 164 Waldorf, Md./St. John's College H.S. 14 Ah-Shaun Davis Jr. QB 6-3 214 Willingboro, N.J./Willingboro 15 Gabe Decker Jr. FB 6-1 221 Culpeper, Va./St. Anne's-Belfield 16 Dean DeNobile So. QB 6-1 192 Upper Saddle River, N.J./Morris Catholic 17 Michael Dincher Fr. OL 6-3 292 State College, Pa./State College 18 Gabe DuBois Jr. DB 5-10 172 Cincinnati, Ohio/St. Xavier 19 Jalen Edwards So. DB 5-11 178 North Wales, Pa./North Penn 19 Jalen Edwards Fr. RB 5-8 187 Annandale, N.J./North Hunterdon 19 Jon Engel Sr. DB 6-3 215 Lititz, Pa./Manheim Township 18 Preston Forney Sr. LB 6-1 238 Southlake, Texas/Carroll 18 Veller Gammons Jr. TE 6-6 244 Mountain View, Calif./St. Francis 18 Mason Gilbert Sr. TE 6-6 244 Mountain View, Calif./St. Francis 19 Jalen Edwards Sr. OL 6-6 288 Yardley, Pa./Pennsbury 20 Austin Eldred Jr. OL 6-3 283 Kinnelon, N.J./Seton Hall Prep/Wake Fo 19 Jalyah Hannah Sr. WR 5-11 178 Woodbury, N.J./Delsea 10 Hudson Harper Jr. OL 6-4 305 Dunkirk, Md./Northern 19 Brian Henesey Jr. P 6-1 200 Lansdale, Pa./Springside Chestnut Hill / 19 Brian Henesey Jr. P 6-1 200 Lansdale, Pa./Springside Chestnut Hill / 20 Addison Hoffman Fr. OL 6-5 235 Bethlehem, Pa./Liberty/Myoming Seminar Byron Johnson So. DB 5-10 160 Bryan, Texas/College Station 19 Dallas Holmes So. TE 6-2 215 Macungie, Pa./Allentown Central Cathology Byron Johnson So. DB 5-10 160 Bryan, Texas/College Station 19 Jaylon Joseph Fr. DL 6-2 225 Middletown, Del./Appoquinimink 10 Ethan Krauss Fr. LB 6-1 200 Somers, N.Y./Somers/Choate Roseman Jaylon Joseph Fr. WR 6-1 170 Columbia, Md./Mount St. Joseph Academy 10 Tray Mauney Fr. QB 6-2 212 Forest City, N.C./Christ School 10 Tray Mauney Fr. QB 6-2 212 Forest City, N.C./Christ School 10 Tray Mauney Fr. QB 6-2 212 Forest City, N.C./Christ School 10 Tray Mauney Fr. QB 6-2 212 Forest City, N.C./Christ School 10 Tray Mauney Fr. QB 6-3 279 Palm Harbor, Fla./Clearwater 10 Sustin Mitala Sr. FB 6-2 230 Phoenixville, Pa./Pope John Paul II 12 Rent Montie Sr. QB 6-3 207 Palm Harbor, Fla./Clearwater 19 T | 8   | Semaj Cross     | Sr. | DB   | 6-1  | 218 | Toledo, Ohio/Toledo Central Catholic              |
| 14 Ah-Shaun Davis Jr. QB 6-3 214 Willingboro, N.J./Willingboro 15 Gabe Decker Jr. FB 6-1 221 Culpeper, Va./St. Anne's-Belfield 16 Dean DeNobile So. QB 6-1 192 Upper Saddle River, N.J./Morris Catholic 16 Michael Dincher Fr. OL 6-3 292 State College, Pa./State College 17 Gabe DuBois Jr. DB 5-10 172 Cincinnati, Ohio/St. Xavier 18 Jalen Edwards So. DB 5-11 178 North Wales, Pa./North Penn 19 Jalen Edwards Fr. RB 5-8 187 Annandale, N.J./North Hunterdon 19 Jon Engel Sr. DB 6-3 215 Lititz, Pa./Manheim Township 18 Preston Forney Sr. LB 6-3 215 Lititz, Pa./Manheim Township 18 Preston Forney Sr. LB 6-1 238 Southlake, Texas/Carroll 18 Keller Gammons Jr. TE 6-6 244 Mountain View, Calif./St. Francis 18 Mason Gilbert Sr. TE 6-8 254 DeWitt, Mich./DeWitt 19 Thomas Grippo Jr. OL 6-3 283 Kinnelon, N.J./Seton Hall Prep/Wake Fo 18 Andrew Hamacher Sr. OL 6-6 288 Yardley, Pa./Pennsbury 19 Brian Henesey Jr. OL 6-4 305 Dunkirk, Md./Northern 19 Brian Henesey Jr. P 6-1 200 Lansdale, Pa./Springside Chestnut Hill./ 19 Dallas Holmes So. TE 6-5 235 Bethlehem, Pa./Liberty/Wyoming Seminar 19 Dallas Holmes So. TE 6-5 235 Bethlehem, Pa./Liberty/Wyoming Seminar 19 Dallas Holmes Fr. WR 6-1 170 Columbia, Md./Mount St. Joseph 19 Jaylon Joseph Fr. DL 6-2 240 Houston, Texas/North Shore 19 Jaylon Joseph Fr. DL 6-2 240 Houston, Texas/North Shore 10 Tray Mauney Fr. DB 6-3 205 Bridgewood, N.J./Ridgewood 10 Tray Mauney Fr. LB 6-1 200 Berwyn, Pa./Mount St. Joseph Academy 11 Stone McDonald Sr. DB 6-1 205 Berwyn, Pa./Mount St. Joseph Academy 14 Stone McDonald Sr. DB 6-1 205 Berwyn, Pa./Mount St. Joseph Prop. DL 6-3 265 Bridgeton, N.J./Si. Joseph Academy 15 Justin Mitala Sr. FB 6-2 215 Mechanistourg, Pa./McDenarder Prep 26 Savion McKinnon Fr. WR 6-3 175 Arlington, Texas/Monsfield Timberview 27 Blamassi Meite Sr. DB 6-3 207 Palm Harbor, Fla./Clearwater 28 Tim O'Hearn Jr. LB 6-4 252 Ocopell, Texas/Cospill, Ga./McDonogh 29 Tyree Morris So. DL 6-6 257 Mechanistourg, Pa./Mechanicsburg/Palmette 29 Tyree Morris So. DL 6-6 250 North Reservicelle, Ga./McDonogh 20 Tyree | 33  | Tighe Cummiskey | So. | RB   | 6-1  | 202 | Darien, Conn./Darien                              |
| 49Gabe DeckerJr.FB6-1221Culpeper, Va./St. Anne's-Belfield16Dean DeNobileSo.QB6-1192Upper Saddle River, N.J./Morris Catholic76Michael DincherFr.OL6-3292State College, Pa./State College25Gabe DuBoisJr.DB5-10172Cincinnati, Ohio/St. Xavier35Jalen EdwardsSo.DB5-11178North Wales, Pa./North Penn34Kente EdwardsFr.RB5-8187Annandale, N.J./North Hunterdon29Austin EldredJr.DB5-11175Marietta, Ga./Walton29Jon EngelSr.DB6-3215Lititz, Pa./Manheim Township18Preston ForneySr.DB6-3215Lititz, Pa./Manheim Township18Preston ForneySr.DB6-3221Delwitt, Mich./DeWitt18Mason GilbertSr.TE6-6244Mountain View, Calif./St. Francis19Marore HamacherSr.TE6-8254DeWitt, Mich./DeWitt23Shaikyi HannahSr.TF6-1203Stardley, Pa./Pennsbury23Shaikyi HannahSr.WR5-11178Woodbury, N.J./Delsea61Hudson HarperJr.OL6-4305Dunkirk, Md./Northern23Brian HeneseyJr.P6-1200Lansdale, Pa./Springside Chestnut Hill // Maines24 <td>22</td> <td>Jamar Curtis</td> <td>So.</td> <td>RB</td> <td>5-8</td> <td>164</td> <td>Waldorf, Md./St. John's College H.S.</td>  | 22  | Jamar Curtis    | So. | RB   | 5-8  | 164 | Waldorf, Md./St. John's College H.S.              |
| 16 Dean DeNobile So. QB 6-1 192 Upper Saddle River, N.J./Morris Catholic Michael Dincher Fr. OL 6-3 292 State College, Pa./State College Sade DuBois Jr. DB 5-10 172 Cincinnati, Ohi/St. Xavier S Jalen Edwards So. DB 5-11 178 North Wales, Pa./North Penn 34 Kente Edwards Fr. RB 5-8 187 Annandale, N.J./North Hunterdon Jr. DB 5-11 175 Marietta, Ga./Walton Jon Engel Sr. DB 6-3 215 Lititz, Pa./Manheim Township So. DB 6-1 238 Southlake, Texas/Carroll Preston Forney Sr. LB 6-1 238 Southlake, Texas/Carroll R Preston Forney Sr. LB 6-6 244 Mountain View, Calif./St. Francis Mason Gilbert Sr. TE 6-8 254 DeWitt, Mich./DeWitt Mich./DeWit | 14  | Ah-Shaun Davis  | Jr. | QB   | 6-3  | 214 | Willingboro, N.J./Willingboro                     |
| 76 Michael Dincher Fr. OL 6-3 292 State College, Pa./State College 25 Gabe DuBois Jr. DB 5-10 172 Cincinnati, Ohio/St. Xavier 36 Jalen Edwards So. DB 5-11 178 North Wales, Pa./North Penn 37 Kente Edwards Fr. RB 5-8 187 Annandale, N.J./North Hunterdon 38 Kente Edwards Fr. RB 5-8 187 Annandale, N.J./North Hunterdon 39 Austin Eldred Jr. DB 5-11 175 Marietta, Ga./Walton 9 Jon Engel Sr. DB 6-3 215 Lititz, Pa./Manheim Township 18 Preston Forney Sr. LB 6-1 238 Southlake, Texas/Carroll 18 Keller Gammons Jr. TE 6-6 244 Mountain View, Calif./St. Francis 18 Mason Gilbert Sr. TE 6-8 254 DeWitt, Mich./DeWitt 18 Thomas Grippo Jr. OL 6-3 283 Kinnelon, N.J./Seton Hall Prep/Wake Fo 18 Andrew Hamacher Sr. OL 6-6 288 Yardley, Pa./Pennsbury 20 Shaikyi Hannah Sr. WR 5-11 178 Woodbury, N.J./Delsea 19 Hudson Harper Jr. OL 6-4 305 Dunkirk, Md./Northern 19 Brian Henesey Jr. P 6-1 200 Lansdale, Pa./Springside Chestnut Hill // Ga. Addison Hoffman Fr. OL 6-7 260 Boca Raton, Fla./St. AndrewS/Taft Scho 19 Dallas Holmes So. TE 6-5 235 Bethlehem, Pa./Liberty/Wyoming Semin Fr. DL 6-2 215 Macungie, Pa./Allentown Central Catho 14 Avery Jones Fr. WR 6-1 170 Columbia, Md./Mount St. Joseph Alle Kamara Fr. DL 6-2 220 Middletown, Del./Appoquinimink 19 Jaylon Joseph Fr. DL 6-2 220 Middletown, Del./Appoquinimink 10 Tray Mauney Fr. LB 6-1 220 Somers, N.Y./Somers/Choate Rosemany 10 Tray Mauney Fr. LB 6-1 202 Bluffton, S.C./Hilton Head Prep 11 Stone McDonald Sr. DB 6-1 202 Bluffton, S.C./Hilton Head Prep 12 Savion McKinnon Fr. UR 6-3 175 Arlington, Texas/Mansfield Timberview 13 Jaylon Joseph Fr. LB 6-1 239 Bernyn, Pa./Malvern Prep 24 Savion McKinnon Fr. UR 6-3 257 Mechanicsburg, Pa./Mechanicsburg/Palmette 25 Lawrenceville, Ga./Discovery 26 Justin Mitala Sr. FB 6-2 232 Phoenixville, Pa./Pope John Paul II 27 Rent Montie Sr. DB 6-3 207 Palm Harbor, Fla./Clearwater 28 Tim O'Hearn Jr. LB 6-2 217 Fort Worth, Texas/Koppoll   | 49  | Gabe Decker     | Jr. | FB   | 6-1  | 221 | Culpeper, Va./St. Anne's-Belfield                 |
| 25 Gabe DuBois Jr. DB 5-10 172 Cincinnati, Ohio/St. Xavier 35 Jalen Edwards So. DB 5-11 178 North Wales, Pa/North Penn 34 Kente Edwards Fr. RB 5-8 187 Annandale, N.J./North Hunterdon 35 Jalen Edwards Fr. RB 5-8 187 Annandale, N.J./North Hunterdon 36 Januard Sp. Jr. DB 5-11 175 Marietta, Ga./Walton 37 John Engel Sr. DB 6-3 215 Lititz, Pa./Manheim Township 38 Preston Forney Sr. LB 6-1 238 Southlake, Texas/Carroll 39 John Gilbert Sr. TE 6-6 244 Mountain View, Calif./St. Francis 30 Mason Gilbert Sr. TE 6-8 254 DeWitt, Mich./DeWitt 31 Mason Gilbert Sr. TE 6-8 254 DeWitt, Mich./DeWitt 32 Shaikyi Hannah Sr. WR 5-11 178 Woodbury, N.J./DeIsea 33 Kinnelon, N.J./Seton Hall Prep/Wake Fo 34 Andrew Hamacher Sr. OL 6-6 288 Yardley, Pa./Pennsbury 35 Shaikyi Hannah Sr. WR 5-11 178 Woodbury, N.J./DeIsea 46 Hudson Harper Jr. OL 6-4 305 Dunkirk, Md./Northern 47 Brian Henesey Jr. P 6-1 200 Lansdale, Pa./Springside Chestnut Hill / 48 Addison Hoffman Fr. OL 6-7 260 Boca Raton, Fla./St. AndrewS/Taft Scho 49 Dallas Holmes So. TE 6-5 235 Bethlehem, Pa./Liberty/Wyoming Semin Semin Sethan Hosak Fr. TE 6-2 215 Macungje, Pa./Allentown Central Catho 40 Darson Jeanty Fr. LB 6-4 210 Hillside, N.J./Hillside/Wyoming Seminar Pr. DL 6-2 240 Houston, Texas/College Station 40 Avery Jones Fr. WR 6-1 170 Collumbia, AM/Mount St. Joseph 41 Ale Kamara Fr. DL 6-2 220 Middletown, Del./Appoquinimink Semin Middletown McMinon School Pr. DL 6-2 220 Somers, N.Y./Somers/Choate Rosemany 42 Byron Johnson So. LB 6-3 210 Upper Saddle River, N.J./Northern High 43 Barson McKinnon Fr. WR 6-1 202 Bluffton, S.C./Hilton Head Prep 44 Alie Kamara Fr. DL 6-2 212 Forest City, N.C./Christ School 45 Blamassi Meite Sr. QB 6-3 257 Mechanicsburg, Pa./Mechanicsburg/Palmette 46 Colin McHugh Fr. LB 6-1 220 Energieton, N.J./St. Joseph Academy 47 Stone McColinal Sr. DB 6-1 255 Lawrenceville, Ga./Discovery 48 Justin Mitala Sr. FB 6-2 232 Phoenixville, Pa./Pope John Paul II 49 Rent Montie Sr. QB 6-3 207 Palm Harbor, Fla./Clearwater 40 Tyree Morris So. DL 6-6 257 Mechanicsburg, Pa./Mechan | 16  | Dean DeNobile   | So. | QB   | 6-1  | 192 | Upper Saddle River, N.J./Morris Catholic          |
| Jalen Edwards So. DB 5-11 178 North Wales, Pa./North Penn Kente Edwards Fr. RB 5-8 187 Annandale, N.J./North Hunterdon Jr. DB 5-11 175 Marietta, Ga./Walton Jr. DB 6-3 215 Lititz, Pa./Manheim Township Jr. DB 6-1 238 Southlake, Texas/Carroll Jr. DB 6-6 244 Mountain View, Calif./St. Francis Jr. DB 6-6 244 Mountain View, Calif./St. Francis Jr. DB 6-6 244 Mountain View, Calif./St. Francis Jr. DB 6-6 248 Yardley, Pa./Pennsbury Jr. DB 6-6 288 Yardley, Pa./Springside Chestnut Hill Jr. DB Brian Henesey Jr. P 6-1 200 Lansdale, Pa./Springside Chestnut Hill Jr. DB Brian Henesey Jr. P 6-1 200 Lansdale, Pa./Springside Chestnut Hill Jr. DB Dallas Holmes So. TE 6-5 235 Bethlehem, Pa./Liberty/Myoming Semin Jr. DB Dallas Holmes Jr. DB Brian Hosak Fr. TE 6-2 215 Macungle, Pa./Allentown Central Catho Jr. DB Dallas Holmes Jr. DB DB 5-10 160 Bryan, Texas/College Station Jr. DB Jryan, Texas/North Shore Jryan Mauney Jr. DB 6-2 240 Houston, Texas/North Shore Jryan Mauney Jr. DB 6-2 240 Houston, Texas/North Shore Jryan Mauney Jr. DB 6-1 202 Bluffton, S.C./Hilton Head Prep DB De'Marion McCoy Fr. DL 6-3 265 Bridgeton, N.J./St. Joseph Academy Jryan Mitala Sr. BB 6-1 202 Bluffton, S.C./Hilton Head Prep DB Jryan Mitala Sr. BB 6-1 255 Lawrenceville |     | Michael Dincher | Fr. | OL   | 6-3  |     |   |
| 34Kente EdwardsFr.RB5-8187Annandale, N.J./North Hunterdon29Austin EldredJr.DB5-11175Marietta, Ga./Walton9Jon EngelSr.DB6-3215Lititz, Pa./Manheim Township18Preston ForneySr.LB6-1238Southlake, Texas/Carroll28Keller GammonsJr.TE6-6244Mountain View, Calif./St. Francis31Mason GilbertSr.TE6-8254DeWitt, Mich./DeWitt73Thomas GrippoJr.OL6-3283Kinnelon, N.J./Seton Hall Prep/Wake Fo78Andrew HamacherSr.OL6-6288Yardley, Pa./Pennsbury23Shaikyi HannahSr.WR5-11178Woodbury, N.J./Delsea61Hudson HarperJr.OL6-4305Dunkirk, Md./Northern93Brian HenesseyJr.OL6-4305Dunkirk, Md./Northern93Brian HenesseyJr.OL6-7260Boca Raton, Fla./St. Andrew/SrTaft Scho89Dallas HolmesSo.TE6-5235Bethlehem, Pa./Liberty/Wyoming Seminar85Ethan HosakFr.TE6-2215Macungie, Pa./Allentown Central Catho40Byron JohnsonSo.DB5-10160Bryan, Texas/College Station41Avery JonesFr.WR6-1170Columbia, Md./Mount St. Joseph42 <td< td=""><td></td><td>Gabe DuBois</td><td>Jr.</td><td>DB</td><td>5-10</td><td>172</td><td>Cincinnati, Ohio/St. Xavier</td></td<>  |     | Gabe DuBois     | Jr. | DB   | 5-10 | 172 | Cincinnati, Ohio/St. Xavier                       |
| 29Austin EldredJr.DB5-11175Marietta, Ga./Walton9Jon EngelSr.DB6-3215Lititz, Pa./Manheim Township18Preston ForneySr.LB6-1238Southlake, Texas/Carroll84Keller GammonsJr.TE6-6244Mountain View, Calif./St. Francis81Mason GilbertSr.TE6-8254DeWitt, Mich./DeWitt73Thomas GrippoJr.OL6-3283Kinnelon, N.J./Seton Hall Prep/Wake Fo78Andrew HamacherSr.OL6-6288Yardley, Pa./Pennsbury23Shaikyi HannahSr.WR5-11178Woodbury, N.J./Delsea61Hudson HarperJr.OL6-4305Dunkirk, Md./Northern39Brian HeneseyJr.P6-1200Lansdale, Pa./Springside Chestnut Hill./63Addison HoffmanFr.OL6-7260Boca Raton, Fla./St. Andrews/Taff Scho89Dallas HolmesSo.TE6-5235Bethlehem, Pa./Liberty/Wyoming Seminar85Ethan HosakFr.TE6-2215Macungie, Pa./Allentown Central Catho43Darson JeantyFr.LB6-4210Hillside, N.J./Hillside/Wyoming Seminar42Byron JohnsonSo.DB5-10160Bryan, Texas/College Station42Byron JohnsonSo.DB5-10160Bryan, Texas/North Shore<  | 35  | Jalen Edwards   | So. |      |      |     |   |
| 9 Jon Engel Sr. DB 6-3 215 Lititz, Pa./Manheim Township 18 Preston Forney Sr. LB 6-1 238 Southlake, Texas/Carroll 284 Keller Gammons Jr. TE 6-6 244 Mountain View, Calif./St. Francis 285 Mason Gilbert Sr. TE 6-8 254 DeWitt, Mich./DeWitt 286 Thomas Grippo Jr. OL 6-3 283 Kinnelon, N.J./Seton Hall Prep/Wake For 287 Andrew Hamacher Sr. OL 6-6 288 Yardley, Pa./Pennsbury 288 Shaikyi Hannah Sr. WR 5-11 178 Woodbury, N.J./Delsea 299 Brian Henesey Jr. OL 6-4 305 Dunkirk, Md./Northern 390 Brian Henesey Jr. P 6-1 200 Lansdale, Pa./Springside Chestnut Hill Jr. 290 Brian Henesey Jr. P 6-1 200 Lansdale, Pa./Springside Chestnut Hill Jr. 291 Brian Henesey Jr. P 6-1 200 Lansdale, Pa./Springside Chestnut Hill Jr. 292 Byron Johnson So. TE 6-5 235 Bethlehem, Pa./Liberty/Wyoming Seminar 293 Brian Henesey Jr. P 6-1 200 Lansdale, Pa./Springside Chestnut Hill Jr. 294 Byron Johnson So. TE 6-5 235 Bethlehem, Pa./Liberty/Wyoming Seminar 295 Ethan Hosak Fr. TE 6-2 215 Macungie, Pa./Allentown Central Catho 296 Lansdale Pa./Springside Chestnut Hill Jr. 297 Byron Johnson So. DB 5-10 160 Bryan, Texas/College Station 298 Byron Johnson So. DB 5-10 160 Bryan, Texas/College Station 299 Alie Kamara Fr. DL 6-2 240 Houston, Texas/North Shore 290 Alie Kamara Fr. DL 6-2 225 Middletown, Del./Appoquinimink 290 Byron Johnson So. LB 6-3 210 Upper Saddle River, N.J./Northern High 291 Byron McCoy Fr. DL 6-3 265 Bridgeton, N.J./St. Joseph Academy 292 Byron McKinnon Fr. WR 6-1 200 Berwyn, Pa./Malvern Prep 293 Byron McKinnon Fr. WR 6-3 175 Arlington, Texas/Mansfield Timberview 294 Savion McKinnon Fr. WR 6-3 175 Arlington, Texas/Mansfield Timberview 295 Justin Mitala Sr. FB 6-2 232 Phoenixville, Pa./Pope John Paul II 210 Rent Montie Sr. DB 6-3 207 Palm Harbor, Fla./Clearwater 211 Byron Olivas Sr. DB 6-3 207 Palm Harbor, Fla./Clearwater 212 Byron Johnson Sr. DB 6-3 207 Palm Harbor, Fla./Clearwater 213 Byron Johnson Sr. DB 6-3 207 Palm Harbor, Fla./Clearwater 214 Davis Oliver-Goodwin Fr. DB 6-3 183 New Orleans, La./St. Augustine 215 Davis Oliver-Goodwin Fr. DB 6-3 |     | Kente Edwards   | Fr. |      |      |     | Annandale, N.J./North Hunterdon                   |
| 18Preston ForneySr.LB6-1238Southlake, Texas/Carroll84Keller GammonsJr.TE6-6244Mountain View, Calif./St. Francis81Mason GilbertSr.TE6-8254DeWitt, Mich./DeWitt73Thomas GrippoJr.OL6-3283Kinnelon, N.J./Seton Hall Prep/Wake Fo78Andrew HamacherSr.OL6-6288Yardley, Pa./Pennsbury79Shaikyi HannahSr.WR5-11178Woodbury, N.J./Delsea61Hudson HarperJr.OL6-4305Dunkirk, Md./Northern79Brian HeneseyJr.P6-1200Lansdale, Pa./Springside Chestnut Hill /80Addison HoffmanFr.OL6-7260Boca Raton, Fla./St. Andrew's/Taft Scho89Dallas HolmesSo.TE6-5235Bethlehem, Pa./Liberty/Wyoming Seminar85Ethan HosakFr.TE6-2215Macungie, Pa./Allentown Central Catho40Darson JeantyFr.LB6-4210Hillside, N.J./Hillside/Wyoming Seminar42Byron JohnsonSo.DB5-10160Bryan, Texas/College Station43Avery JonesFr.LB6-4210Hillside, N.J./Hillside/Wyoming Seminar42Byron JohnsonFr.DL6-2240Houston, Texas/North Shore43Jajon JosephFr.DL6-2240Houston, Tex   |     |                 |     |      |      |     |   |
| 84Keller GammonsJr.TE6-6244Mountain View, Calif./St. Francis81Mason GilbertSr.TE6-8254DeWitt, Mich./DeWitt73Thomas GrippoJr.OL6-3283Kinnelon, N.J./Seton Hall Prep/Wake Fo78Andrew HamacherSr.OL6-6288Yardley, Pa./Pennsbury23Shaikyi HannahSr.WR5-11178Woodbury, N.J./Delsea61Hudson HarperJr.OL6-4305Dunkirk, Md./Northern79Brian HeneseyJr.P6-1200Lansdale, Pa./Springside Chestnut Hill /80Addison HoffmanFr.OL6-7260Boca Raton, Fla./St. Andrew's/Taft Scho81Brian HeneseyJr.P6-1200Lansdale, Pa./Jelhertown Central Catho83Balas HolmesSo.TE6-5235Bethlehem, Pa./Lilberty/Wyoming Seminar85Ethan HosakFr.TE6-2215Macungie, Pa./Allentown Central Catho43Darson JeantyFr.LB6-4210Hillside, N.J./Hillside/Wyoming Seminar42Byron JohnsonSo.DB5-10160Bryan, Texas/College Station4Avery JonesFr.UB6-1170Columbia, Md./Mount St. Joseph93Jaylon JosephFr.DL6-2240Houston, Texas/North Shore94Alie KamaraFr.DL6-2225Middletown,   |     |                 |     |      |      |     |   |
| 81Mason GilbertSr.TE6-8254DeWitt, Mich./DeWitt73Thomas GrippoJr.OL6-3283Kinnelon, N.J./Seton Hall Prep/Wake Fo78Andrew HamacherSr.OL6-6288Yardley, Pa./Pennsbury23Shaikyi HannahSr.WR5-11178Woodbury, N.J./Delsea61Hudson HarperJr.OL6-4305Dunkirk, Md./Northern79Brian HeneseyJr.P6-1200Lansdale, Pa./Springside Chestnut Hill J63Addison HoffmanFr.OL6-7260Boca Raton, Fla./St. AndrewS/Taft Scho89Dallas HolmesSo.TE6-5235Bethlehem, Pa./Liberty/Wyoming Seminar89Dallas HolmesSo.TE6-5235Bethlehem, Pa./Liberty/Wyoming Seminar80Darson JeantyFr.TE6-2215Macungie, Pa./Allentown Central Catho81Darson JeantyFr.LB6-4210Hillside, N.J./Hillside/Wyoming Seminar82Byron JohnsonSo.DB5-10160Bryan, Texas/College Station83Jaylon JosephFr.DL6-2240Houston, Texas/North Shore94Alie KamaraFr.DL6-2225Middletown, Del./Appoquinimink95Ethan KraussFr.LB6-1220Somers, N.Y./Somers/Choate Roseman96Ryder LangsdaleJr.OL6-7287Ridge   |     |                 |     |      |      |     |   |
| 73 Thomas Grippo Jr. OL 6-3 283 Kinnelon, N.J./Seton Hall Prep/Wake Fo 78 Andrew Hamacher Sr. OL 6-6 288 Yardley, Pa./Pennsbury 79 Shaikyi Hannah Sr. WR 5-11 178 Woodbury, N.J./Delsea 70 Hudson Harper Jr. OL 6-4 305 Dunkirk, Md./Northern 71 John Henesey Jr. P 6-1 200 Lansdale, Pa./Springside Chestrut Hill / 72 Addison Hoffman Fr. OL 6-7 260 Boca Raton, Fla./St. Andrews/Taft Scho 73 Brian Henesey Jr. P 6-1 200 Lansdale, Pa./Springside Chestrut Hill / 74 Addison Hoffman Fr. OL 6-7 260 Boca Raton, Fla./St. Andrews/Taft Scho 75 Bethlehem, Pa./Liberty/Wyoming Seminer 76 Dallas Holmes So. TE 6-5 235 Bethlehem, Pa./Liberty/Wyoming Seminer 76 Ethan Hosak Fr. TE 6-2 215 Macungie, Pa./Allentown Central Catho 76 Darson Jeanty Fr. LB 6-4 210 Hillside, N.J./Hillside/Wyoming Seminar 77 Darson Jeanty Fr. WR 6-1 170 Columbia, Md./Mount St. Joseph 78 Jaylon Joseph Fr. DL 6-2 240 Houston, Texas/North Shore 99 Jaylon Joseph Fr. DL 6-2 240 Houston, Texas/North Shore 90 Jalie Kamara Fr. DL 6-2 225 Middletown, Del./Appoquinimink 91 Jan Langan So. LB 6-3 210 Upper Saddle River, N.J./Northern High 92 Ryder Langsdale Jr. OL 6-7 287 Ridgewood, N.J./Ridgewood 93 De'Marion McCoy Fr. DL 6-3 265 Bridgeton, N.J./St. Joseph Academy 94 Sovion McKinnon Fr. LB 6-1 202 Bluffton, S.C./Hilton Head Prep 95 Golin McHugh Fr. LB 6-1 208 Berwyn, Pa./Malvern Prep 16 Savion McKinnon Fr. WR 6-3 175 Arlington, Texas/Mansfield Timberview 17 Stone McDonald Sr. DB 6-3 207 Palm Harbor, Fla./Clearwater 18 Get 201 Palm Harbor, Fla./Clearwater 19 Get Tyree Morris So. DL 6-6 257 Mechanicsburg, Pa./McDonogh 19 Tim O'Hearn Jr. LB 6-4 252 Coppell, Texas/Coppell 20 Marco Olivas Sr. LB 6-2 217 Fort Worth, Texas/Fossil Ridge 21 John Olmstead Sr. OL 6-6 294 N. Brunswick, N.J./St. Joseph/Univ. of Notr  |     |                 |     |      |      |     | •   |
| 78Andrew HamacherSr.OL6-6288Yardley, Pa./Pennsbury23Shaikyi HannahSr.WR5-11178Woodbury, N.J./Delsea61Hudson HarperJr.OL6-4305Dunkirk, Md./Northern39Brian HeneseyJr.P6-1200Lansdale, Pa./Springside Chestnut Hill /63Addison HoffmanFr.OL6-7260Boca Raton, Fla./St. Andrews/Taft Scho89Dallas HolmesSo.TE6-5235Bethlehem, Pa./Liberty/Wyoming Semin85Ethan HosakFr.TE6-2215Macungie, Pa./Allentown Central Catho43Darson JeantyFr.LB6-4210Hillside, N.J./Hillside/Wyoming Seminar42Byron JohnsonSo.DB5-10160Bryan, Texas/College Station43Avery JonesFr.WR6-1170Columbia, Md./Mount St. Joseph44Avery JonesFr.DL6-2240Houston, Texas/North Shore44Avery JonesFr.DL6-2240Houston, Texas/North Shore44Alie KamaraFr.DL6-2225Middletown, Del./Appoquinimink58Ethan KraussFr.LB6-1220Somers, N.Y./Somers/Choate Roseman56Ian LanganSo.LB6-3210Upper Saddle River, N.J./Northern High68Ryder LangsdaleJr.OL6-7287Ridgewood, N.J./St.  |     |                 |     |      |      |     |   |
| 23Shaikyi HannahSr.WR5-11178Woodbury, N.J./Delsea61Hudson HarperJr.OL6-4305Dunkirk, Md./Northern39Brian HeneseyJr.P6-1200Lansdale, Pa./Springside Chestnut Hill /63Addison HoffmanFr.OL6-7260Boca Raton, Fla./St. Andrews/Taft Scho89Dallas HolmesSo.TE6-5235Bethlehem, Pa./Liberty/Wyoming Seminar85Ethan HosakFr.TE6-2215Macungie, Pa./Allentown Central Catho43Darson JeantyFr.LB6-4210Hillside, N.J./Hillside/Wyoming Seminar42Byron JohnsonSo.DB5-10160Bryan, Texas/College Station4Avery JonesFr.WR6-1170Columbia, Md./Mount St. Joseph4Avery JonesFr.DL6-2240Houston, Texas/North Shore94Alie KamaraFr.DL6-2225Middletown, Del./Appoquinimink58Ethan KraussFr.LB6-1220Somers, N.Y./Somers/Choate Roseman56Ian LanganSo.LB6-3210Upper Saddle River, N.J./Northern High68Ryder LangsdaleJr.OL6-7287Ridgewood, N.J./Ridgewood10Tray MauneyFr.QB6-2212Forest City, N.C./Christ School98De'Marion McCoyFr.DL6-3265Bridgeton, N   |     |                 |     |      |      |     |   |
| 61Hudson HarperJr.OL6-4305Dunkirk, Md./Northern39Brian HeneseyJr.P6-1200Lansdale, Pa./Springside Chestnut Hill / 20063Addison HoffmanFr.OL6-7260Boca Raton, Fla.//St. Andrew's/Taft Scho89Dallas HolmesSo.TE6-5235Bethlehem, Pa./Liberty/Wyoming Semina85Ethan HosakFr.TE6-2215Macungie, Pa./Allentown Central Catho43Darson JeantyFr.LB6-4210Hillside, N.J./Hillside/Wyoming Seminar42Byron JohnsonSo.DB5-10160Bryan, Texas/College Station4Avery JonesFr.WR6-1170Columbia, Md./Mount St. Joseph93Jaylon JosephFr.DL6-2240Houston, Texas/College Station4Avery JonesFr.DL6-2225Middletown, Del./Appoquinimink58Ethan KraussFr.DL6-2225Middletown, Del./Appoquinimink58Ethan KraussFr.LB6-1220Somers, N.Y./Somers/Choate Roseman56Ian LanganSo.LB6-3210Upper Saddle River, N.J./Northern High68Ryder LangsdaleJr.OL6-7287Ridgewood, N.J./Ridgewood10Tray MauneyFr.QB6-2212Forest City, N.C./Christ School98De'Marion McCoyFr.DL6-3265 <td></td> <td></td> <td></td> <td></td> <td></td> <td></td> <td></td>  |     |                 |     |      |      |     |   |
| 39Brian HeneseyJr.P6-1200Lansdale, Pa./Springside Chestnut Hill A63Addison HoffmanFr.OL6-7260Boca Raton, Fla./St. Andrews/Taft Scho89Dallas HolmesSo.TE6-5235Bethlehem, Pa./Liberty/Wyoming Semin85Ethan HosakFr.TE6-2215Macungie, Pa./Allentown Central Catho43Darson JeantyFr.LB6-4210Hillside, N.J./Hillside/Wyoming Seminar42Byron JohnsonSo.DB5-10160Bryan, Texas/College Station4Avery JonesFr.WR6-1170Columbia, Md./Mount St. Joseph93Jaylon JosephFr.DL6-2240Houston, Texas/North Shore94Alie KamaraFr.DL6-2225Middletown, Del./Appoquinimink58Ethan KraussFr.LB6-1220Somers, N.Y./Somers/Choate Roseman56Ian LanganSo.LB6-3210Upper Saddle River, N.J./Northern High68Ryder LangsdaleJr.OL6-7287Ridgewood, N.J./Ridgewood10Tray MauneyFr.QB6-2212Forest City, N.C./Christ School98De'Marion McCoyFr.DL6-3265Bridgeton, N.J./St. Joseph Academy41Stone McDonaldSr.DB6-1202Bluffton, S.C./Hilton Head Prep45Justin MitalaSr.LB6-12  |     |                 |     |      |      |     |   |
| 63Addison HoffmanFr.OL6-7260Boca Raton, Fla./St. Andrews/Taft Scho89Dallas HolmesSo.TE6-5235Bethlehem, Pa./Liberty/Wyoming Semin85Ethan HosakFr.TE6-2215Macungie, Pa./Allentown Central Catho43Darson JeantyFr.LB6-4210Hillside, N.J./Hillside/Wyoming Seminar42Byron JohnsonSo.DB5-10160Bryan, Texas/College Station4Avery JonesFr.WR6-1170Columbia, Md./Mount St. Joseph93Jaylon JosephFr.DL6-2240Houston, Texas/North Shore94Alie KamaraFr.DL6-2225Middletown, Del./Appoquinimink58Ethan KraussFr.LB6-1220Somers, N.Y./Somers/Choate Roseman56Ian LanganSo.LB6-3210Upper Saddle River, N.J./Northern High68Ryder LangsdaleJr.OL6-7287Ridgewood, N.J./Ridgewood10Tray MauneyFr.QB6-2212Forest City, N.C./Christ School98De'Marion McCoyFr.DL6-3265Bridgeton, N.J./St. Joseph Academy41Stone McDonaldSr.DB6-1202Bluffton, S.C./Hilton Head Prep45Justin MitalaSr.LB6-1255Lawrenceville, Ga./Discovery45Justin MitalaSr.FB6-2232   |     |                 |     |      |      |     | •   |
| 89Dallas HolmesSo.TE6-5235Bethlehem, Pa./Liberty/Wyoming Semin85Ethan HosakFr.TE6-2215Macungie, Pa./Allentown Central Catho43Darson JeantyFr.LB6-4210Hillside, N.J./Hillside/Wyoming Seminar42Byron JohnsonSo.DB5-10160Bryan, Texas/College Station4Avery JonesFr.WR6-1170Columbia, Md./Mount St. Joseph93Jaylon JosephFr.DL6-2240Houston, Texas/North Shore94Alie KamaraFr.DL6-2225Middletown, Del./Appoquinimink58Ethan KraussFr.LB6-1220Somers, N.Y./Somers/Choate Roseman56Ian LanganSo.LB6-3210Upper Saddle River, N.J./Northern High68Ryder LangsdaleJr.OL6-7287Ridgewood, N.J./Ridgewood10Tray MauneyFr.QB6-2212Forest City, N.C./Christ School98De'Marion McCoyFr.DL6-3265Bridgeton, N.J./St. Joseph Academy41Stone McDonaldSr.DB6-1202Bluffton, S.C./Hilton Head Prep46Colin McHughFr.LB6-1202Bluffton, Texas/Mansfield Timberview7Blamassi MeiteSr.LB6-1255Lawrenceville, Ga./Molonoph Paul II12Rent MontieSr.QB6-3207   |     |                 |     |      |      |     |   |
| 85Ethan HosakFr.TE6-2215Macungie, Pa./Allentown Central Catho43Darson JeantyFr.LB6-4210Hillside, N.J./Hillside/Wyoming Seminar42Byron JohnsonSo.DB5-10160Bryan, Texas/College Station4Avery JonesFr.WR6-1170Columbia, Md./Mount St. Joseph93Jaylon JosephFr.DL6-2240Houston, Texas/North Shore94Alie KamaraFr.DL6-2225Middletown, Del./Appoquinimink58Ethan KraussFr.LB6-1220Somers, N.Y./Somers/Choate Roseman56Ian LanganSo.LB6-3210Upper Saddle River, N.J./Northern High68Ryder LangsdaleJr.OL6-7287Ridgewood, N.J./Ridgewood10Tray MauneyFr.QB6-2212Forest City, N.C./Christ School98De'Marion McCoyFr.DL6-3265Bridgeton, N.J./St. Joseph Academy41Stone McDonaldSr.DB6-1202Bluffton, S.C./Hilton Head Prep46Colin McHughFr.LB6-1208Berwyn, Pa./Malvern Prep24Savion McKinnonFr.WR6-3175Arlington, Texas/Mansfield Timberview7Blamassi MeiteSr.CB6-1255Lawrenceville, Ga./Discovery45Justin MitalaSr.FB6-2232Phoenixville,  |     |                 |     |      |      |     |   |
| 43Darson JeantyFr.LB6-4210Hillside, N.J./Hillside/Wyoming Seminar42Byron JohnsonSo.DB5-10160Bryan, Texas/College Station4Avery JonesFr.WR6-1170Columbia, Md./Mount St. Joseph93Jaylon JosephFr.DL6-2240Houston, Texas/North Shore94Alie KamaraFr.DL6-2225Middletown, Del./Appoquinimink58Ethan KraussFr.LB6-1220Somers, N.Y./Somers/Choate Roseman56Ian LanganSo.LB6-3210Upper Saddle River, N.J./Northern High68Ryder LangsdaleJr.OL6-7287Ridgewood, N.J./Ridgewood10Tray MauneyFr.QB6-2212Forest City, N.C./Christ School98De'Marion McCoyFr.DL6-3265Bridgeton, N.J./St. Joseph Academy41Stone McDonaldSr.DB6-1202Bluffton, S.C./Hilton Head Prep46Colin McHughFr.LB6-1208Berwyn, Pa./Malvern Prep45Justin MitalaSr.FB6-2232Phoenixville, Pa./Pope John Paul II12Rent MontieSr.CB6-3207Palm Harbor, Fla./Clearwater96Tyree MorrisSo.DL6-6257Mechanicsburg/Palmetto5A.T. NtantangSr.DB5-9192Lawrenceville, Ga./McDonogh <td></td> <td></td> <td></td> <td></td> <td></td> <td></td> <td></td>   |     |                 |     |      |      |     |   |
| 42Byron JohnsonSo.DB5-10160Bryan, Texas/College Station4Avery JonesFr.WR6-1170Columbia, Md./Mount St. Joseph93Jaylon JosephFr.DL6-2240Houston, Texas/North Shore94Alie KamaraFr.DL6-2225Middletown, Del./Appoquinimink58Ethan KraussFr.LB6-1220Somers, N.Y./Somers/Choate Rosemany56Ian LanganSo.LB6-3210Upper Saddle River, N.J./Northern High68Ryder LangsdaleJr.OL6-7287Ridgewood, N.J./Ridgewood10Tray MauneyFr.QB6-2212Forest City, N.C./Christ School98De'Marion McCoyFr.DL6-3265Bridgeton, N.J./St. Joseph Academy41Stone McDonaldSr.DB6-1202Bluffton, S.C./Hilton Head Prep46Colin McHughFr.LB6-1208Berwyn, Pa./Malvern Prep45Justin MitalaSr.LB6-1255Lawrenceville, Ga./Discovery45Justin MitalaSr.FB6-2232Phoenixville, Pa./Pope John Paul II12Rent MontieSr.QB6-3207Palm Harbor, Fla./Clearwater96Tyree MorrisSo.DL6-6257Mechanicsburg, Pa./Mechanicsburg/Palmetto5A.T. NtantangSr.DB5-9192Lawrenceville, Ga./McDonog   |     |                 |     |      |      |     |   |
| 4 Avery Jones Fr. WR 6-1 170 Columbia, Md./Mount St. Joseph 93 Jaylon Joseph Fr. DL 6-2 240 Houston, Texas/North Shore 94 Alie Kamara Fr. DL 6-2 225 Middletown, Del./Appoquinimink 58 Ethan Krauss Fr. LB 6-1 220 Somers, N.Y./Somers/Choate Roseman 56 Ian Langan So. LB 6-3 210 Upper Saddle River, N.J./Northern High 68 Ryder Langsdale Jr. OL 6-7 287 Ridgewood, N.J./Ridgewood 10 Tray Mauney Fr. QB 6-2 212 Forest City, N.C./Christ School 98 De'Marion McCoy Fr. DL 6-3 265 Bridgeton, N.J./St. Joseph Academy 41 Stone McDonald Sr. DB 6-1 202 Bluffton, S.C./Hilton Head Prep 46 Colin McHugh Fr. LB 6-1 208 Berwyn, Pa./Malvern Prep 47 Savion McKinnon Fr. WR 6-3 175 Arlington, Texas/Mansfield Timberview 48 Justin Mitala Sr. LB 6-1 255 Lawrenceville, Ga./Discovery 49 Justin Mitala Sr. CB 6-3 207 Palm Harbor, Fla./Clearwater 90 Tyree Morris So. DL 6-6 257 Mechanicsburg/Palmetto 91 Justin Mitala Sr. DB 5-9 192 Lawrenceville, Ga./McDonogh 92 Marco Olivas Sr. LB 6-2 217 Fort Worth, Texas/Fossil Ridge 93 New Orleans, La./St. Augustine 94 Davis Oliver-Goodwin Fr. DB 6-3 183 New Orleans, La./St. Augustine 95 John Olmstead Sr. OL 6-6 294 N. Brunswick, N.J./St. Joseph/Univ. of Notr  |     |                 |     |      |      |     |   |
| 93Jaylon JosephFr.DL6-2240Houston, Texas/North Shore94Alie KamaraFr.DL6-2225Middletown, Del./Appoquinimink58Ethan KraussFr.LB6-1220Somers, N.Y./Somers/Choate Rosemany56Ian LanganSo.LB6-3210Upper Saddle River, N.J./Northern High68Ryder LangsdaleJr.OL6-7287Ridgewood, N.J./Ridgewood10Tray MauneyFr.QB6-2212Forest City, N.C./Christ School98De'Marion McCoyFr.DL6-3265Bridgeton, N.J./St. Joseph Academy41Stone McDonaldSr.DB6-1202Bluffton, S.C./Hilton Head Prep46Colin McHughFr.LB6-1208Berwyn, Pa./Malvern Prep24Savion McKinnonFr.WR6-3175Arlington, Texas/Mansfield Timberview45Justin MitalaSr.LB6-1255Lawrenceville, Ga./Discovery45Justin MitalaSr.FB6-2232Phoenixville, Pa./Pope John Paul II12Rent MontieSr.QB6-3207Palm Harbor, Fla./Clearwater96Tyree MorrisSo.DL6-6257Mechanicsburg, Pa./Mechanicsburg/Palmetto5A.T. NtantangSr.DB5-9192Lawrenceville, Ga./McDonogh54Tim O'HearnJr.LB6-4252Coppell, Texas/Cop   |     | , ,             |     |      |      |     | , ,   |
| 94Alie KamaraFr.DL6-2225Middletown, Del./Appoquinimink58Ethan KraussFr.LB6-1220Somers, N.Y./Somers/Choate Rosemary56Ian LanganSo.LB6-3210Upper Saddle River, N.J./Northern High68Ryder LangsdaleJr.OL6-7287Ridgewood, N.J./Ridgewood10Tray MauneyFr.QB6-2212Forest City, N.C./Christ School98De'Marion McCoyFr.DL6-3265Bridgeton, N.J./St. Joseph Academy41Stone McDonaldSr.DB6-1202Bluffton, S.C./Hilton Head Prep46Colin McHughFr.LB6-1208Berwyn, Pa./Malvern Prep24Savion McKinnonFr.WR6-3175Arlington, Texas/Mansfield Timberview7Blamassi MeiteSr.LB6-1255Lawrenceville, Ga./Discovery45Justin MitalaSr.FB6-2232Phoenixville, Pa./Pope John Paul II12Rent MontieSr.QB6-3207Palm Harbor, Fla./Clearwater96Tyree MorrisSo.DL6-6257Mechanicsburg, Pa./Mechanicsburg/Palmetto5A.T. NtantangSr.DB6-3207Palm Harbor, Fla./Clearwater96Marco OlivasSr.LB6-2217Fort Worth, Texas/Fossil Ridge47Davis Oliver-GoodwinFr.DB6-3183New O   |     |                 |     |      |      |     |   |
| 58Ethan KraussFr.LB6-1220Somers, N.Y./Somers/Choate Rosemary56Ian LanganSo.LB6-3210Upper Saddle River, N.J./Northern High68Ryder LangsdaleJr.OL6-7287Ridgewood, N.J./Ridgewood10Tray MauneyFr.QB6-2212Forest City, N.C./Christ School98De'Marion McCoyFr.DL6-3265Bridgeton, N.J./St. Joseph Academy41Stone McDonaldSr.DB6-1202Bluffton, S.C./Hilton Head Prep46Colin McHughFr.LB6-1208Berwyn, Pa./Malvern Prep24Savion McKinnonFr.WR6-3175Arlington, Texas/Mansfield Timberview7Blamassi MeiteSr.LB6-1255Lawrenceville, Ga./Discovery45Justin MitalaSr.FB6-2232Phoenixville, Pa./Pope John Paul II12Rent MontieSr.QB6-3207Palm Harbor, Fla./Clearwater96Tyree MorrisSo.DL6-6257Mechanicsburg, Pa./Mechanicsburg/Palmetto5A.T. NtantangSr.DB6-3207Palm Harbor, Fla./Clearwater5A.T. NtantangSr.DB6-3217Fort Worth, Texas/Coppell26Marco OlivasSr.LB6-2217Fort Worth, Texas/Fossil Ridge47Davis Oliver-GoodwinFr.DB6-3183New Orlea   |     |                 |     |      |      |     |   |
| 56lan LanganSo.LB6-3210Upper Saddle River, N.J./Northern High68Ryder LangsdaleJr.OL6-7287Ridgewood, N.J./Ridgewood10Tray MauneyFr.QB6-2212Forest City, N.C./Christ School98De'Marion McCoyFr.DL6-3265Bridgeton, N.J./St. Joseph Academy41Stone McDonaldSr.DB6-1202Bluffton, S.C./Hilton Head Prep46Colin McHughFr.LB6-1208Berwyn, Pa./Malvern Prep24Savion McKinnonFr.WR6-3175Arlington, Texas/Mansfield Timberview7Blamassi MeiteSr.LB6-1255Lawrenceville, Ga./Discovery45Justin MitalaSr.FB6-2232Phoenixville, Pa./Pope John Paul II12Rent MontieSr.QB6-3207Palm Harbor, Fla./Clearwater96Tyree MorrisSo.DL6-6257Mechanicsburg, Pa./Mcchanicsburg/Palmetto5A.T. NtantangSr.DB6-3207Palm Harbor, Fla./Clearwater5A.T. NtantangSr.DB6-3292Coppell, Texas/Coppell26Marco OlivasSr.LB6-2217Fort Worth, Texas/Fossil Ridge47Davis Oliver-GoodwinFr.DB6-3183New Orleans, La./St. Augustine71John OlmsteadSr.OL6-6294N. Brunswick, N.   |     |                 |     |      |      |     |   |
| 68         Ryder Langsdale         Jr.         OL         6-7         287         Ridgewood, N.J./Ridgewood           10         Tray Mauney         Fr.         QB         6-2         212         Forest City, N.C./Christ School           98         De'Marion McCoy         Fr.         DL         6-3         265         Bridgeton, N.J./St. Joseph Academy           41         Stone McDonald         Sr.         DB         6-1         202         Bluffton, S.C./Hilton Head Prep           46         Colin McHugh         Fr.         LB         6-1         208         Berwyn, Pa./Malvern Prep           24         Savion McKinnon         Fr.         WR         6-3         175         Arlington, Texas/Mansfield Timberview           7         Blamassi Meite         Sr.         LB         6-1         255         Lawrenceville, Ga./Discovery           45         Justin Mitala         Sr.         FB         6-2         232         Phoenixville, Pa./Pope John Paul II           19         Tyree Morris         So.         DL         6-6         257         Mechanicsburg, Pa./Mechanicsburg/Palmetto           5         A.T. Ntantang         Sr.         DB         6-3         252         Coppell, Texas/Coppell           54<  |     |                 |     |      |      |     |   |
| 10     Tray Mauney     Fr.     QB     6-2     212     Forest City, N.C./Christ School       98     De'Marion McCoy     Fr.     DL     6-3     265     Bridgeton, N.J./St. Joseph Academy       41     Stone McDonald     Sr.     DB     6-1     202     Bluffton, S.C./Hilton Head Prep       46     Colin McHugh     Fr.     LB     6-1     208     Berwyn, Pa./Malvern Prep       24     Savion McKinnon     Fr.     WR     6-3     175     Arlington, Texas/Mansfield Timberview       7     Blamassi Meite     Sr.     LB     6-1     255     Lawrenceville, Ga./Discovery       45     Justin Mitala     Sr.     FB     6-2     232     Phoenixville, Pa./Pope John Paul II       96     Tyree Morris     So.     DL     6-6     257     Mechanicsburg, Pa./Mechanicsburg/Palmetto       96     Tyree Morris     So.     DL     6-6     257     Mechanicsburg, Pa./McDonogh       94     Tim O'Hearn     Jr.     LB     6-4     252     Coppell, Texas/Coppell       95     Marco Olivas     Sr.     LB     6-2     217     Fort Worth, Texas/Fossil Ridge       47     Davis Oliver-Goodwin     Fr.     DB     6-3     183     New Orleans, La./St. Augustine  |     |                 |     | OL   | 6-7  |     |   |
| 98         DeMarion McCoy         Fr.         DL         6-3         265         Bridgeton, N.J./St. Joseph Academy           41         Stone McDonald         Sr.         DB         6-1         202         Bluffton, S.C./Hilton Head Prep           46         Colin McHugh         Fr.         LB         6-1         208         Berwyn, Pa./Malvern Prep           24         Savion McKinnon         Fr.         WR         6-3         175         Arlington, Texas/Mansfield Timberview           7         Blamassi Meite         Sr.         LB         6-1         255         Lawrenceville, Ga./Discovery           45         Justin Mitala         Sr.         FB         6-2         232         Phoenixville, Pa./Pope John Paul II           12         Rent Montie         Sr.         QB         6-3         207         Palm Harbor, Fla./Clearwater           96         Tyree Morris         So.         DL         6-6         257         Mechanicsburg, Pa./McDanicsburg/Palmetto           5         A.T. Ntantang         Sr.         DB         5-9         192         Lawrenceville, Ga./McDonogh           54         Tim O'Hearn         Jr.         LB         6-4         252         Coppell, Texas/Coppell           26  |     |                 | _   | QB   | 6-2  | 212 |   |
| 41       Stone McDonald       Sr.       DB       6-1       202       Bluffton, S.C./Hilton Head Prep         46       Colin McHugh       Fr.       LB       6-1       208       Berwyn, Pa./Malvern Prep         24       Savion McKinnon       Fr.       WR       6-3       175       Arlington, Texas/Mansfield Timberview         7       Blamassi Meite       Sr.       LB       6-1       255       Lawrenceville, Ga./Discovery         45       Justin Mitala       Sr.       FB       6-2       232       Phoenixville, Pa./Pope John Paul II         12       Rent Montie       Sr.       QB       6-3       207       Palm Harbor, Fla./Clearwater         96       Tyree Morris       So.       DL       6-6       257       Mechanicsburg, Pa./Mechanicsburg/Palmetto         5       A.T. Ntantang       Sr.       DB       5-9       192       Lawrenceville, Ga./McDonogh         54       Tim O'Hearn       Jr.       LB       6-4       252       Coppell, Texas/Coppell         26       Marco Olivas       Sr.       LB       6-2       217       Fort Worth, Texas/Fossil Ridge         47       Davis Oliver-Goodwin       Fr.       DB       6-3       183       New Orleans, La./S  | 98  |                 | Fr. | DL   | 6-3  | 265 |   |
| 46     Colin McHugh     Fr.     LB     6-1     208     Berwyn, Pa./Malvern Prep       24     Savion McKinnon     Fr.     WR     6-3     175     Arlington, Texas/Mansfield Timberview       7     Blamassi Meite     Sr.     LB     6-1     255     Lawrenceville, Ga./Discovery       45     Justin Mitala     Sr.     FB     6-2     232     Phoenixville, Pa./Pope John Paul II       12     Rent Montie     Sr.     QB     6-3     207     Palm Harbor, Fla./Clearwater       96     Tyree Morris     So.     DL     6-6     257     Mechanicsburg, Pa./Mechanicsburg/Palmetto       5     A.T. Ntantang     Sr.     DB     5-9     192     Lawrenceville, Ga./McDonogh       54     Tim O'Hearn     Jr.     LB     6-4     252     Coppell, Texas/Coppell       26     Marco Olivas     Sr.     LB     6-2     217     Fort Worth, Texas/Fossil Ridge       47     Davis Oliver-Goodwin     Fr.     DB     6-3     183     New Orleans, La./St. Augustine       71     John Olmstead     Sr.     OL     6-6     294     N. Brunswick, N.J./St. Joseph/Univ. of Notr   | 41  |                 | Sr. | DB   | 6-1  | 202 | Bluffton, S.C./Hilton Head Prep                   |
| 24Savion McKinnonFr.WR6-3175Arlington, Texas/Mansfield Timberview7Blamassi MeiteSr.LB6-1255Lawrenceville, Ga./Discovery45Justin MitalaSr.FB6-2232Phoenixville, Pa./Pope John Paul II12Rent MontieSr.QB6-3207Palm Harbor, Fla./Clearwater96Tyree MorrisSo.DL6-6257Mechanicsburg, Pa./Mechanicsburg/Palmetto5A.T. NtantangSr.DB5-9192Lawrenceville, Ga./McDonogh54Tim O'HearnJr.LB6-4252Coppell, Texas/Coppell26Marco OlivasSr.LB6-2217Fort Worth, Texas/Fossil Ridge47Davis Oliver-GoodwinFr.DB6-3183New Orleans, La./St. Augustine71John OlmsteadSr.OL6-6294N. Brunswick, N.J./St. Joseph/Univ. of Notr  |     | Colin McHugh    | Fr. | LB   | 6-1  | 208 | Berwyn, Pa./Malvern Prep                          |
| 45     Justin Mitala     Sr.     FB     6-2     232     Phoenixville, Pa./Pope John Paul II       12     Rent Montie     Sr.     QB     6-3     207     Palm Harbor, Fla./Clearwater       96     Tyree Morris     So.     DL     6-6     257     Mechanicsburg, Pa./Mechanicsburg/Palmetto       5     A.T. Ntantang     Sr.     DB     5-9     192     Lawrenceville, Ga./McDonogh       54     Tim O'Hearn     Jr.     LB     6-4     252     Coppell, Texas/Coppell       26     Marco Olivas     Sr.     LB     6-2     217     Fort Worth, Texas/Fossil Ridge       47     Davis Oliver-Goodwin     Fr.     DB     6-3     183     New Orleans, La./St. Augustine       71     John Olmstead     Sr.     OL     6-6     294     N. Brunswick, N.J./St. Joseph/Univ. of Notr  | 24  | Savion McKinnon | Fr. | WR   | 6-3  | 175 | Arlington, Texas/Mansfield Timberview             |
| 12     Rent Montie     Sr. QB     6-3     207     Palm Harbor, Fla./Clearwater       96     Tyree Morris     So. DL     6-6     257     Mechanicsburg, Pa./Mechanicsburg/Palmetto       5     A.T. Ntantang     Sr. DB     5-9     192     Lawrenceville, Ga./McDonogh       54     Tim O'Hearn     Jr. LB     6-4     252     Coppell, Texas/Coppell       26     Marco Olivas     Sr. LB     6-2     217     Fort Worth, Texas/Fossil Ridge       47     Davis Oliver-Goodwin     Fr. DB     6-3     183     New Orleans, La./St. Augustine       71     John Olmstead     Sr. OL     6-6     294     N. Brunswick, N.J./St. Joseph/Univ. of Notr  |     | Blamassi Meite  | Sr. | LB   |      |     | Lawrenceville, Ga./Discovery                      |
| 96     Tyree Morris     So. DL     6-6     257     Mechanicsburg, Pa./Mechanicsburg/Palmetto       5     A.T. Ntantang     Sr. DB     5-9     192     Lawrenceville, Ga./McDonogh       54     Tim O'Hearn     Jr. LB     6-4     252     Coppell, Texas/Coppell       26     Marco Olivas     Sr. LB     6-2     217     Fort Worth, Texas/Fossil Ridge       47     Davis Oliver-Goodwin     Fr. DB     6-3     183     New Orleans, La./St. Augustine       71     John Olmstead     Sr. OL     6-6     294     N. Brunswick, N.J./St. Joseph/Univ. of Notr   |     | Justin Mitala   |     | FB   |      | 232 |   |
| 5     A.T. Ntantang     Sr.     DB     5-9     192     Lawrenceville, Ga./McDonogh       54     Tim O'Hearn     Jr.     LB     6-4     252     Coppell, Texas/Coppell       26     Marco Olivas     Sr.     LB     6-2     217     Fort Worth, Texas/Fossil Ridge       47     Davis Oliver-Goodwin     Fr.     DB     6-3     183     New Orleans, La./St. Augustine       71     John Olmstead     Sr.     OL     6-6     294     N. Brunswick, N.J./St. Joseph/Univ. of Notr  |     |                 | Sr. |      |      |     | ·   |
| 54     Tim O'Hearn     Jr.     LB     6-4     252     Coppell, Texas/Coppell       26     Marco Olivas     Sr.     LB     6-2     217     Fort Worth, Texas/Fossil Ridge       47     Davis Oliver-Goodwin     Fr.     DB     6-3     183     New Orleans, La./St. Augustine       71     John Olmstead     Sr.     OL     6-6     294     N. Brunswick, N.J./St. Joseph/Univ. of Notr   |     |                 |     |      |      |     | Mechanicsburg, Pa./Mechanicsburg/Palmetto Prep    |
| 26Marco OlivasSr.LB6-2217Fort Worth, Texas/Fossil Ridge47Davis Oliver-GoodwinFr.DB6-3183New Orleans, La./St. Augustine71John OlmsteadSr.OL6-6294N. Brunswick, N.J./St. Joseph/Univ. of Notr  |     |                 |     |      |      |     |   |
| <ul> <li>47 Davis Oliver-Goodwin</li> <li>Fr. DB 6-3 183 New Orleans, La./St. Augustine</li> <li>71 John Olmstead</li> <li>Sr. OL 6-6 294 N. Brunswick, N.J./St. Joseph/Univ. of Notr</li> </ul>   |     |                 |     |      |      |     |   |
| 71 John Olmstead Sr. OL 6-6 294 N. Brunswick, N.J./St. Joseph/Univ. of Notr  |     |                 |     |      |      |     |   |
|  |     |                 |     |      |      |     |   |
| DD Characteristics Co. LD. CD. 240 March Miles De II accidence   |     | •               |     |      |      |     | N. Brunswick, N.J./St. Joseph/Univ. of Notre Dame |
|  | 90  | Owen Ordonez    | So. | LB   | 6-3  | 219 | West Milton, Pa./Lewisburg                        |
| 13 Devin Paige Fr. WR 5-5 125 Baltimore, Md./Dunbar  | 13  | Devin Paige     | Fr. | WK   | 5-5  | 125 | Baitimore, Md./Dunbar                             |

| NO. | NAME              | YR. | POS. | HT.  | WT. | HOMETOWN/HIGH SCHOOL/LAST SCHOOL                      |
|-----|-------------------|-----|------|------|-----|---|
| 97  | Phillip Peiffer   | Jr. | DL   | 6-5  | 263 | Frankfort, Ky./Franklin County                        |
| 7   | Carson Persing    | Fr. | WR   | 5-7  | 160 | Danville, Pa./Danville                                |
| 91  | Adam Port         | Sr. | DL   | 6-2  | 281 | Altoona, Pa./Altoona                                  |
| 3   | Shaun Purvy       | Fr. | WR   | 6-1  | 165 | Souderton, Pa./Souderton                              |
| 99  | Darien Riley      | Fr. | LB   | 6-4  | 235 | Humble, Texas/Summer Creek                            |
| 87  | Tyler Roberts     | Jr. | TE   | 6-4  | 229 | Morgan Hill, Calif./Valley Christian                  |
| 17  | Griffin Rooney    | Sr. | WR   | 6-2  | 203 | Westfield, N.J./Westfield                             |
| 1   | Tristen Roundtree | Sr. | LB   | 6-3  | 217 | Cary, N.C./Green Hope                                 |
| 65  | Gus Salopek       | Jr. | OL   | 6-5  | 264 | Richmond Heights, Ohio/St. Ignatius                   |
| 83  | Zack Saturn       | Sr. | WR   | 6-1  | 186 | Ho-Ho-Kus, N.J./Northern Highlands                    |
| 15  | Ryan Schuster     | So. | QB   | 6-2  | 208 | Macomb, Mich./Chippewa Valley                         |
| 88  | Michael Senatore  | Fr. | WR   | 6-1  | 175 | Somers, N.Y./Iona Prep                                |
| 21  | Billy Shaeffer    | Sr. | LB   | 6-3  | 232 | Warrington, Pa./Archbishop Wood                       |
| 67  | Matthew Sherer    | Jr. | OL   | 6-7  | 282 | Tampa, Fla./Plant                                     |
| 96  | Jack Simonetta    | Fr. | K/P  | 5-8  | 155 | Gotha, Fla./West Orange                               |
| 20  | Taylor Smallwood  | So. | DB   | 6-2  | 198 | Suwanee, Ga./North Gwinnett                           |
| 0   | Carl Smith        | Sr. | WR   | 6-1  | 178 | Philadelphia, Pa./West Catholic/Virginia Tech         |
| 38  | Ahren Stauffer    | So. | K/P  | 6-1  | 185 | Harrisburg, Pa./Central Dauphin                       |
| 40  | Robert Stevens    | Fr. | LB   | 6-1  | 205 | Washington, D.C./DeMatha Catholic                     |
| 86  | Elijah Steward    | So. | WR   | 5-10 | 171 | Galloway, N.J./Holy Spirit                            |
| 72  | Nick Strelczyk    | Fr. | OL   | 6-4  | 300 | Midlothian, Ill./St. Rita                             |
| 13  | Reggie Thomas     | Jr. | LB   | 6-1  | 210 | Campbellsville, Ky./Campbellsville                    |
| 37  | Jakob Trestik     | Sr. | K/P  | 5-9  | 183 | Irvine, Calif./Woodbridge                             |
| 95  | Michael Vaughn    | Fr. | DL   | 6-4  | 245 | Clinton, Md./St. Stephen's and St. Agnes/Wyoming Sem. |
| 30  | Trey Watkins      | So. | DB   | 6-1  | 177 | Rahway, N.J./St. Joseph Regional                      |
| 32  | Ethan Weber       | Fr. | RB   | 5-11 | 195 | Bedford, Pa./Bedford                                  |
| 79  | Sydney Weibel     | Jr. | OL   | 6-6  | 291 | Darien, Conn./Darien                                  |
| 11  | Saiku White       | Jr. | DB   | 6-1  | 201 | Atlanta, Ga./Greater Atlanta Christian School         |
| 64  | Sean Wilson       | Fr. | OL   | 6-3  | 255 | Easton, Pa./Easton                                    |
| 14  | Darren Wu         | Fr. | K/P  | 5-9  | 150 | Medford, N.J./Shawnee                                 |

### FRED M. KIRBY II '42 HEAD FOOTBALL COACH

John Troxell (Lafayette '94, Second season)

### OFFENSIVE STAFF

Kevin Baumann (Asst. Head Coach/OL)

T.J. DiMuzio (Offensive Coordinator/QB)

Ryan Roeder (WR)

Anthony Johnson (RB)

Tyler Noll (TE)

### DEFENSIVE STAFF

Mike Saint Germain '07 (Defensive Coordinator/LB)

Andrew Seumalo (Recruiting Coordinator/OLB)

Meade Clendaniel (S)

Donte Wilkins (DL)

Jeff Sejour '06 (CB) Jack Farr (QC)

FOOTBALL OPERATIONS

Maddie Rodgers (Director of Football Operations)

| Mekhi Ajose-Williamson . | uh-JOE-see      |
|--------------------------|-----------------|
| Isaiah Ambroise          | am-BROSE        |
| Brian Baucia             | BOSH-uh         |
| Kevin Baumann            | BAW-min         |
| Neriyan Brown            |                 |
| Benjamin Bussiere        | BOO-see-air     |
| Chris Carasia            |                 |
| Semaj Cross              | suh-MAHJ        |
| Tighe Cummiskey          | TIE             |
| Ah-Shaun Davis           | uh-SHAWN        |
| Dean DeNobile            | duh-NO-bull     |
| T.J. DiMuzio             | duh-MOOZE-ee-oh |
| Gabe DuBois              | DUE-boys        |
| Shaikvi Hannah           | Shuh-KYE        |

| <b>Pronunciat</b> | ion Guide      | •                    |
|-------------------|----------------|----------------------|
| nuh-JOE-see       | Darson Jeanty  | JEN-tee              |
| am-BROSE          | Alie Kamara    | ALL-ee kuh-MAR-uh    |
| BOSH-uh           | Blamassi Meite | bluh-MOSS-ee MAY-tay |
| BAW-min           | Justin Mitala  | mih-TALL-uh          |
| Ner-EYE-an        | A.T. Ntantang  | en-TAN-tang          |
| BOO-see-air       | Marco Olivas   | oh-LEAVE-ahs         |
| CARE-uh-SEE-uh    | Ryan Roeder    | ROE-der              |
| suh-MAHJ          | Gus Salopek    | SAL-o-peck           |
| TIE               | Jeff Sejour    | say-ZHORE            |
| uh-SHAWN          | Andrew Seumalo | SAY-u-MAH-low        |
| duh-NO-bull       | Matthew Sherer | SHEER-er             |
| duh-MOOZE-ee-oh   | Jack Simonetta | SIM-uh-NET-uh        |
| DUE-boys          | Ahren Stauffer | Aaron STAW-fer       |
| Shuh-KYE          | Nick Strelczyk | STRELL-zick          |
| HOE-sack          | Saiku White    | SAY-coo              |
|                   |                |                      |

# 2023 Numerical Roster

| NO.   | NAME                              | YR.        | POS.     | HT.         | WT.        | HOMETOWN/HIGH SCHOOL/LAST SCHOOL                                  |
|-------|-----------------------------------|------------|----------|-------------|------------|---|
| 0     | Carl Smith                        | Sr.        | WR       | 6-1         | 178        | Philadelphia, Pa./West Catholic/Virginia Tech                     |
| 1     | Tristen Roundtree                 | Sr.        | LB       | 6-3         | 217        | Cary, N.C./Green Hope   |
| 2     | Nahjee Adams                      | Jr.        | RB       | 5-11        | 213        | Easton, Pa./Easton  |
| 3     | Shaun Purvy                       | Fr.        | WR       | 6-1         | 165        | Souderton, Pa./Souderton  |
| 4     | Avery Jones                       | Fr.        | WR       | 6-1         | 170        | Columbia, Md./Mount St. Joseph                                    |
| 5     | A.T. Ntantang                     | Sr.        | DB       | 5-9         | 192        | Lawrenceville, Ga./McDonogh                                       |
| 6     | Neriyan Brown                     | Sr.        | DB       | 6-1         | 193        | Atlanta, Ga./North Springs  |
| 7     | Blamassi Meite                    | Sr.        | LB       | 6-1         | 255        | Lawrenceville, Ga./Discovery                                      |
| 7     | Carson Persing                    | Fr.        | WR       | 5-7         | 160        | Danville, Pa./Danville  |
| 8     | Semaj Cross                       | Sr.        | DB       | 6-1         | 218        | Toledo, Ohio/Toledo Central Catholic                              |
| 9     | Jon Engel                         | Sr.        | DB       | 6-3         | 215        | Lititz, Pa./Manheim Township                                      |
| 10    | Tray Mauney                       | Fr.        | QB       | 6-2         | 212        | Forest City, N.C./Christ School                                   |
| 11    | Saiku White                       | Jr.        | DB       | 6-1         | 201        | Atlanta, Ga./Greater Atlanta Christian School                     |
| 12    | Rent Montie                       | Sr.        | QB       | 6-3         | 207        | Palm Harbor, Fla./Clearwater                                      |
| 13    | Devin Paige                       | Fr.        | WR       | 5-5         | 125        | Baltimore, Md./Dunbar   |
| 13    | Reggie Thomas                     | Jr.        | LB       | 6-1         | 210        | Campbellsville, Ky./Campbellsville                                |
| 14    | Ah-Shaun Davis                    | Jr.        | QB       | 6-3         | 214        | Willingboro, N.J./Willingboro                                     |
| 14    | Darren Wu                         | Fr.        | K/P      | 5-9         | 150        | Medford, N.J./Shawnee   |
| 15    | Ryan Schuster                     | So.        | QB       | 6-2         | 208        | Macomb, Mich./Chippewa Valley                                     |
| 16    | Dean DeNobile                     | So.        | QB       | 6-1         | 192        | Upper Saddle River, N.J./Morris Catholic                          |
| 17    | Griffin Rooney                    | Sr.        | WR       | 6-2         | 203        | Westfield, N.J./Westfield   |
| 18    | Peyton Cosover                    | Fr.        | QB       | 6-2         | 208        | Easton, Pa./Lawrenceville School                                  |
| 18    | Preston Forney                    | Sr.        | LB       | 6-1         | 238        | Southlake, Texas/Carroll  |
| 19    | Chris Carasia                     | Jr.        | WR       | 6-1         | 184        | Ocean Township, N.J./Ocean Township                               |
| 20    | Taylor Smallwood                  | So.        | DB       | 6-2         | 198        | Suwanee, Ga./North Gwinnett                                       |
| 21 22 | Billy Shaeffer                    | Sr.        | LB<br>RB | 6-3         | 232<br>164 | Waldorf Md (St. John's College U.S.                               |
| 22    | Jamar Curtis                      | So.<br>Sr. | WR       | 5-8<br>5-11 | 178        | Waldorf, Md./St. John's College H.S.                              |
| 24    | Shaikyi Hannah<br>Savion McKinnon | Fr.        | WR       | 6-3         | 175        | Woodbury, N.J./Delsea   |
| 25    | Gabe DuBois                       |            | DB       | 5-10        | 172        | Arlington, Texas/Mansfield Timberview Cincinnati, Ohio/St. Xavier |
| 26    | Marco Olivas                      | Jr.<br>Sr. | LB       | 6-2         | 217        | Fort Worth, Texas/Fossil Ridge                                    |
| 27    | Troy Bruce                        | Fr.        | RB       | 5-8         | 170        | Center Point, Ala./Center Point                                   |
| 28    | Jermaine Conyers                  | Jr.        | RB       | 5-8         | 193        | Edgewood, Md./Gilman School/Franklin & Marshall                   |
| 29    | Austin Eldred                     | ار.<br>Jr. | DB       | 5-11        | 175        | Marietta, Ga./Walton  |
| 30    | Trey Watkins                      | So.        | DB       | 6-1         | 177        | Rahway, N.J./St. Joseph Regional                                  |
| 31    | Isaiah Ambroise                   | Jr.        | DB       | 5-10        | 157        | Birmingham, Ala./John Carroll Catholic/Wyoming Sem.               |
| 32    | Ethan Weber                       | Fr.        | RB       | 5-11        | 195        | Bedford, Pa./Bedford  |
| 33    | Tighe Cummiskey                   | So.        | RB       | 6-1         | 202        | Darien, Conn./Darien  |
| 34    | Kente Edwards                     | Fr.        | RB       | 5-8         | 187        | Annandale, N.J./North Hunterdon                                   |
| 35    | Jalen Edwards                     | So.        | DB       | 5-11        | 178        | North Wales, Pa./North Penn                                       |
| 36    | Alexander Caba                    | Fr.        | DB       | 6-1         | 170        | Teaneck, N.J./Teaneck   |
| 37    | Jakob Trestik                     | Sr.        | K/P      | 5-9         | 183        | Irvine, Calif./Woodbridge   |
| 38    | Ahren Stauffer                    | So.        | K/P      | 6-1         | 185        | Harrisburg, Pa./Central Dauphin                                   |
| 39    | Brian Henesey                     | Jr.        | Р        | 6-1         | 200        | Lansdale, Pa./Springside Chestnut Hill Aca.                       |
| 40    | Robert Stevens                    | Fr.        | LB       | 6-1         | 205        | Washington, D.C./DeMatha Catholic                                 |
| 41    | Stone McDonald                    | Sr.        | DB       | 6-1         | 202        | Bluffton, S.C./Hilton Head Prep                                   |
| 42    | Byron Johnson                     | So.        | DB       | 5-10        | 160        | Bryan, Texas/College Station                                      |
| 43    | Darson Jeanty                     | Fr.        | LB       | 6-4         | 210        | Hillside, N.J./Hillside/Wyoming Seminary                          |
| 44    |                                   | Jr.        | DB       | 6-1         | 198        | Philadelphia, Pa./Haverford                                       |
| 45    | Justin Mitala                     | Sr.        | FB       | 6-2         | 232        | Phoenixville, Pa./Pope John Paul II                               |
| 46    | Colin McHugh                      | Fr.        | LB       | 6-1         | 208        | Berwyn, Pa./Malvern Prep  |
| 47    | Davis Oliver-Goodwin              | Fr.        | DB       | 6-3         | 183        | New Orleans, La./St. Augustine                                    |
| 49    | Gabe Decker                       | Jr.        | FB       | 6-1         | 221        | Culpeper, Va./St. Anne's-Belfield                                 |
| 51    | Bryson Bright                     | So.        | LB       | 6-3         | 210        | Willingboro, N.J./Willingboro                                     |
| 52    | Ahmir Crawley                     | Fr.        | DL       | 5-11        | 285        | Windsor Mill, Md./Gilman School                                   |
| 54    | Tim O'Hearn                       | Jr.        | LB       | 6-4         | 252        | Coppell, Texas/Coppell  |
| 55    | Terell Cannon                     | Jr.        | DL       | 6-5         | 272        | Vauxhall, N.J./Union  |
| 56    | lan Langan                        | So.        | LB       | 6-3         | 210        | Upper Saddle River, N.J./Northern Highlands                       |
| 57    | Jack Bayly                        | So.        | LB       | 6-1         | 206        | Easton, Pa./Easton  |
| 58    | Ethan Krauss                      | Fr.        | LB       | 6-1         | 220        | Somers, N.Y./Somers/Choate Rosemary Hall                          |
| 59    | Dylan Aguilera                    | So.        | LS       | 5-10        | 208        | Elkridge, Md./Calvert Hall  |
| 61    | Hudson Harper                     | Jr.        | OL       | 6-4         | 305        | Dunkirk, Md./Northern   |
| 62    | Mike Barr                         | Sr.        | OL       | 6-4         | 306        | Havertown, Pa./Haverford School                                   |
| 63    | Addison Hoffman                   | Fr.        | OL       | 6-7         | 260        | Boca Raton, Fla./St. Andrew's/Taft School                         |
| 64    | Sean Wilson                       | Fr.        | OL       | 6-3         | 255        | Easton, Pa./Easton  |
| 65    | Gus Salopek                       | Jr.        | OL       | 6-5         | 264        | Richmond Heights, Ohio/St. Ignatius                               |
| 66    | Brian Baucia                      | So.        | OL       | 6-2         | 302        | Crofton, Md./Spalding   |
|       |                                   |            |          |             |            |   |

| NO. | NAME              | YR. | POS. | HT.  | WT. | HOMETOWN/HIGH SCHOOL/LAST SCHOOL                     |
|-----|-------------------|-----|------|------|-----|--|
| 67  | Matthew Sherer    | Jr. | OL   | 6-7  | 282 | Tampa, Fla./Plant                                    |
| 68  | Ryder Langsdale   | Jr. | OL   | 6-7  | 287 | Ridgewood, N.J./Ridgewood                            |
| 70  | Reed Collins      | So. | OL   | 6-5  | 299 | Jacksonville, Fla./Bolles School                     |
| 71  | John Olmstead     | Sr. | OL   | 6-6  | 294 | North Brunswick, N.J./St. Joseph/Univ. of Notre Dame |
| 72  | Nick Strelczyk    | Fr. | OL   | 6-4  | 300 | Midlothian, Ill./St. Rita                            |
| 73  | Thomas Grippo     | Jr. | OL   | 6-3  | 283 | Kinnelon, N.J./Seton Hall Prep/Wake Forest           |
| 74  | Spencer Adams     | So. | OL   | 6-4  | 347 | Darnestown, Md./Northwest                            |
| 75  | Beau Bedard       | Sr. | OL   | 6-3  | 285 | Annapolis, Md./McDonogh                              |
| 76  | Michael Dincher   | Fr. | OL   | 6-3  | 292 | State College, Pa./State College                     |
| 78  | Andrew Hamacher   | Sr. | OL   | 6-6  | 288 | Yardley, Pa./Pennsbury                               |
| 79  | Sydney Weibel     | Jr. | OL   | 6-6  | 291 | Darien, Conn./Darien                                 |
| 81  | Mason Gilbert     | Sr. | TE   | 6-8  | 254 | DeWitt, Mich./DeWitt                                 |
| 82  | Benjamin Bussiere | Fr. | WR   | 6-1  | 170 | Manalapan, N.J./St. Thomas Aquinas                   |
| 83  | Zack Saturn       | Sr. | WR   | 6-1  | 186 | Ho-Ho-Kus, N.J./Northern Highlands                   |
| 84  | Keller Gammons    | Jr. | TE   | 6-6  | 244 | Mountain View, Calif./St. Francis                    |
| 85  | Ethan Hosak       | Fr. | TE   | 6-2  | 215 | Macungie, Pa./Allentown Central Catholic             |
| 86  | Elijah Steward    | So. | WR   | 5-10 | 171 | Galloway, N.J./Holy Spirit                           |
| 87  | Tyler Roberts     | Jr. | TE   | 6-4  | 229 | Morgan Hill, Calif./Valley Christian                 |
| 88  | Michael Senatore  | Fr. | WR   | 6-1  | 175 | Somers, N.Y./Iona Prep                               |
| 89  | Dallas Holmes     | So. | TE   | 6-5  | 235 | Bethlehem, Pa./Liberty/Wyoming Seminary              |
| 90  | Owen Ordonez      | So. | LB   | 6-3  | 219 | West Milton, Pa./Lewisburg                           |
| 91  | Adam Port         | Sr. | DL   | 6-2  | 281 | Altoona, Pa./Altoona                                 |
| 93  | Jaylon Joseph     | Fr. | DL   | 6-2  | 240 | Houston, Texas/North Shore                           |
| 94  | Alie Kamara       | Fr. | DL   | 6-2  | 225 | Middletown, Del./Appoquinimink                       |
| 95  | Michael Vaughn    | Fr. | DL   | 6-4  | 245 | Clinton, Md./St. Stephen's & St. Agnes/Wyoming Sem.  |
| 96  | Tyree Morris      | So. | DL   | 6-6  | 257 | Mechanicsburg, Pa./Mechanicsburg/Palmetto Prep       |
| 96  | Jack Simonetta    | Fr. | K/P  | 5-8  | 155 | Gotha, Fla./West Orange                              |
| 97  | Phillip Peiffer   | Jr. | DL   | 6-5  | 263 | Frankfort, Ky./Franklin County                       |
| 98  | De'Marion McCoy   | Fr. | DL   | 6-3  | 265 | Bridgeton, N.J./St. Joseph Academy                   |
| 99  | Darien Riley      | Fr. | LB   | 6-4  | 235 | Humble, Texas/Summer Creek                           |
|     |                   |     |      |      |     |  |

### FRED M. KIRBY II '42 HEAD FOOTBALL COACH

John Troxell (Lafayette '94, Second season)

### OFFENSIVE STAFF

Kevin Baumann (Asst. Head Coach/OL)

T.J. DiMuzio (Offensive Coordinator/QB)

Ryan Roeder (WR)

Anthony Johnson (RB)

Tyler Noll (TE)

# DEFENSIVE STAFF

Mike Saint Germain '07 (Defensive Coordinator/LB)

Andrew Seumalo (Recruiting Coordinator/OLB)

Meade Clendaniel (S)

Donte Wilkins (DL)

Jeff Sejour '06 (CB) Jack Farr (QC)

### **FOOTBALL OPERATIONS**

Maddie Rodgers (Director of Football Operations)

# **Pronunciation Guide**

| Mekhi Ajose-Williamson .<br>Isaiah Ambroise |                 |
|---|-----------------|
| Brian Baucia                                |                 |
| Kevin Baumann                               | BAW-min         |
| Neriyan Brown                               | Ner-EYE-an      |
| Benjamin Bussiere                           | BOO-see-air     |
| Chris Carasia                               | CARE-uh-SEE-uh  |
| Semaj Cross                                 | suh-MAHJ        |
| Tighe Cummiskey                             | TIE             |
| Ah-Shaun Davis                              | uh-SHAWN        |
| Dean DeNobile                               | duh-NO-bull     |
| T.J. DiMuzio                                | duh-MOOZE-ee-oh |
| Gabe DuBois                                 | DUE-boys        |
| Shaikyi Hannah                              | Shuh-KYE        |
| Ethan Hosak                                 | HOE-sack        |

| Darson Jeanty  | JEN-tee              |
|----------------|----------------------|
|                | ALL-ee kuh-MAR-uh    |
| Blamassi Meite | bluh-MOSS-ee MAY-tay |
| Justin Mitala  | mih-TALL-uh          |
| A.T. Ntantang  | en-TAN-tang          |
|                | oh-LEAVE-ahs         |
| Ryan Roeder    | ROE-der              |
|                | SAL-o-peck           |
| Jeff Sejour    | say-ZHORE            |
| Andrew Seumalo | SAY-u-MAH-low        |
| Matthew Sherer | SHEER-er             |
| Jack Simonetta | SIM-uh-NET-uh        |
| Ahren Stauffer | Aaron STAW-fer       |
| Nick Strelczyk | STRELL-zick          |
|                | SAY-coo              |
|                |                      |