





### Contents

Quick Facts	
Rosters	2-6
Student-Athlete Bios	
Coaching Staff	44-58
2021 Statistics	59-83
Record Book	84-157

This production of Stanford University's Athletic Communications Department was written, compiled and edited by Scott Swegan and Nate Lowery.

Cover design by Benny Nguyen, Kenan Flagg and Kyle Monda.

Photos by ISI Photos.

Special thanks to all previous Stanford football media relations directors and Stanford communications staff.

### 2022 Schedule

9.3         COLGATE         5 P.M.           9.10         USC *	<u>Date</u>	Opponent	Time
9.24       at Washington *       TBD         10.1       at Oregon *       TBD         10.8       OREGON STATE *       TBD         10.15       at Notre Dame       4:30 p.m.         10.22       ARIZONA STATE *       TBD         10.29       at UCLA *       TBD         11.5       WASHINGTON STATE *       TBD         11.12       at Utah *       TBD         11.19       at California * (125th Big Game)       TBD	9.3	COLGATE	5 P.M.
10.1       at Oregon *	9.10	USC *	4:30 P.M.
10.8         OREGON STATE *	9.24	at Washington *	TBD
10.8         OREGON STATE *	10.1	at Oregon *	TBD
10.22         ARIZONA STATE *         TBD           10.29         at UCLA *         TBD           11.5         WASHINGTON STATE *         TBD           11.12         at Utah *         TBD           11.19         at California * (125th Big Game)         TBD	10.8		
10.29       at UCLA *	10.15	at Notre Dame	4:30 p.m.
11.5       WASHINGTON STATE *	10.22	ARIZONA STATE *	ТВD
11.12 at Utah *TBD 11.19 at California * (125th Big Game)TBD	10.29	at UCLA *	TBD
11.19 at California * (125th Big Game)TBD	11.5	WASHINGTON STATE *	TBD
	11.12	at Utah *	TBD
11.26 BYUTBD	11.19	at California * (125th Big Game)	TBD
	11.26	BYU	TBD

#### **HOME GAME**

\* Pac-12 matchup

### 2021 Schedule and Results 3-9 Overall, 2-7 Pac-12

Date	Opponent	Result
9.4	vs. Kansas State	L, 7-24
9.11	at #14 USC *	W, 42-28
9.18	at Vanderbilt *	W, 41-23
9.25	#24 UCLA *	L, 24-35
10.2	#3 OREGON *	W, 31-24 (OT)
10.8	at #22 Arizona State *	L, 10-28
10.16	at Washington State *	L, 31-34
10.30	WASHINGTON *	L, 13-20
11.5	UTAH *	L, 7-52
11.13	at Oregon State *	L, 14-35
11.20	CALIFORNIA * (124TH BIG GAME)	L, 11-41
11.27	NOTRE DAME	L, 14-45

### HOME GAME

\* Pac-12 matchup

#### **Future Schedule**

Date	Opponent	Season
9.1	at Hawai'i	2023
9.16	Sacramento State	2023
11.25	Notre Dame	2023
8.31	TCU	2024
9.7	Cal Poly	2024
10.12	at Notre Dame	2024
8.23	at Hawai'i	2025
9.13	at San Jose State	2025
8.29	Hawai'i	2026
11.28	San Jose State	2026
9.4	at TCU	2027
9.11	Vanderbilt	2027
9.2	Boston College	2028
11.25	San Jose State	2028
9.15	at Boston College	2029
8.31	Hawai'i	2030
8.30	at BYU	2031
9.4	Vanderbilt	2032
9.3	at Vanderbilt	2033
9.1	at San Jose State	2035

### Quick Facts

Nickname • Colors	Stanford, Calif. • 1891 Cardinal • Cardinal and White
	16,520 (7,083 undergraduate) . Stanford Stadium (50,424 • natural grass)
	Pacific-12
	Marc Tessier-Lavigne
	Persis Drell
1	virector of AthleticsBernard Muir eJeff Koseff

#### Staff

Staff	
Bradford M. Freeman Director of Football	David Shaw
Associate Head Coach	
» Willie Shaw Director of Defense • Outside	
Andrew Luck Director of Offense	Tavita Pritchard
» Kevin M. Hogan Quarterbacks Coach	
Special Teams Coordinator	Pete Alamar
Couch Family Defensive Backs Coach	
Running Backs	
Offensive Line	Terry Heffernan
The Krishnamurthi Wide Receivers Coach	
Defensive Line	
Tight Ends	
Inside Linebackers	
Defensive Quality Control Analyst	
Offensive Quality Control Analyst	Dorian Keller
Defensive Quality Control Analyst	
Special Teams Graduate Assistant  Defensive Graduate Assistant	Dorian Maddox
Offensive Graduate Assistant	
Defensive Graduate Assistant	
Senior Associate Athletics Director »Football Operations & Player Developme	Matt Doyle
Associate Athletics Director	III Miko Eubanka
» Recruiting and Football Relations Assistant Athletics Director	Callio Dalo
Assistant Athletics Director	Callie Dale
>> Enotball Operations & Student Athlete M	oll Boing
» Football Operations & Student-Athlete W	ell-Being
»Football Operations & Student-Athlete W Associate Director • Recruiting Operations	ell-Being Alexa Malone
» Football Operations & Student-Athlete W Associate Director • Recruiting Operations Assistant Director • Recruiting Operations	ell-Being Alexa Malone Ryan McGrady
»Football Operations & Student-Athlete W Associate Director • Recruiting Operations Assistant Director • Recruiting Operations Assistant Director • Football Operations	ell-BeingAlexa MaloneRyan McGradyKate Dalman
» Football Operations & Student-Athlete W Associate Director • Recruiting Operations Assistant Director • Recruiting Operations Assistant Director • Football Operations Asst. Director for Finance & Administration	ell-BeingRlexa MaloneRyan McGradyKate DalmanTheresa Miraglia
»Football Operations & Student-Athlete W Associate Director • Recruiting Operations Assistant Director • Recruiting Operations Asst. Director for Finance & Administration. Video Director	ell-BeingAlexa MaloneRyan McGradyKate DalmanTheresa MiragliaMike Gleeson
» Football Operations & Student-Athlete W Associate Director • Recruiting Operations Assistant Director • Recruiting Operations Assit Director • Football Operations Asst. Director for Finance & Administration. Video Director Kissick Family Director of Football Sports Perfor	ell-BeingAlexa MaloneRyan McGradyKate DalmanTheresa MiragliaMike Gleeson manceCullen Carroll
»Football Operations & Student-Athlete W Associate Director • Recruiting Operations Assistant Director • Recruiting Operations Assistant Director • Football Operations Asst. Director for Finance & Administration. Video Director Kissick Family Director of Football Sports Perfor Sports Performance Coach	ell-BeingAlexa MaloneRyan McGradyKate DalmanTheresa MiragliaMike Gleeson manceCullen CarrollJames Perez
»Football Operations & Student-Athlete W Associate Director • Recruiting Operations Assistant Director • Recruiting Operations Assistant Director • Football Operations Asst. Director for Finance & Administration. Video Director Kissick Family Director of Football Sports Perfor Sports Performance Coach	ell-BeingAlexa MaloneRyan McGradyKate DalmanTheresa MiragliaMike Gleeson manceCullen CarrollJames PerezMatthew Gebert
» Football Operations & Student-Athlete W Associate Director • Recruiting Operations Assistant Director • Recruiting Operations Assistant Director • Football Operations Asst. Director for Finance & Administration Video Director	ell-BeingAlexa MaloneRyan McGradyKate DalmanMike Gleeson manceCullen CarrollJames PerezMatthew GebertDavid Norris
»Football Operations & Student-Athlete W Associate Director • Recruiting Operations Assistant Director • Recruiting Operations Assistant Director • Football Operations Asst. Director for Finance & Administration. Video Director Kissick Family Director of Football Sports Perfor Sports Performance Coach	ell-Being
» Football Operations & Student-Athlete W. Associate Director • Recruiting Operations Assistant Director • Recruiting Operations Assistant Director • Football Operations Assist Director for Finance & Administration. Video Director Kissick Family Director of Football Sports Perfor Sports Performance Coach Sports Performance Applied Sports Science Director of Football Equipment Assistant Equipment Manager	ell-BeingAlexa MaloneRyan McGradyKate DalmanTheresa MiragliaMike Gleeson manceCullen CarrollJames PerezMatthew GebertDavid Norris eJoel ReinhardtGregory ValenzisiMicah Flores
» Football Operations & Student-Athlete W. Associate Director • Recruiting Operations Assistant Director • Recruiting Operations Assistant Director • Football Operations Assist Director for Finance & Administration. Video Director Kissick Family Director of Football Sports Perfor Sports Performance Coach Sports Performance Applied Sports Science Director of Football Equipment Assistant Equipment Manager	ell-BeingAlexa MaloneRyan McGradyKate DalmanTheresa MiragliaMike Gleeson manceCullen CarrollJames PerezMatthew GebertDavid Norris eJoel ReinhardtGregory ValenzisiMicah Flores
» Football Operations & Student-Athlete W. Associate Director • Recruiting Operations Assistant Director • Recruiting Operations Assistant Director • Football Operations Assist Director for Finance & Administration. Video Director Kissick Family Director of Football Sports Perfor Sports Performance Coach Sports Perform	ell-BeingAlexa MaloneRyan McGradyKate DalmanTheresa MiragliaMike Gleeson manceCullen CarrollJames PerezMatthew GebertDavid NorrisDavid NorrisDerigory ValenzisiMicah FloresSeth Sherman, MD
»Football Operations & Student-Athlete W. Associate Director • Recruiting Operations Assistant Director • Recruiting Operations Assistant Director • Football Operations Asst. Director for Finance & Administration. Video Director Kissick Family Director of Football Sports Perfor Sports Performance Coach Sports Performance Coach Sports Performance Coach Sports Performance Applied Sports Science Director of Football Equipment Assistant Equipment Manager Team Physician Team Physician	ell-BeingAlexa MaloneRyan McGradyKate DalmanTheresa MiragliaMike Gleeson manceCullen CarrollJames PerezMatthew GebertDavid NorrisDavid NorrisGregory ValenzisiMicah FloresSeth Sherman, MDGerald Keene, MD
» Football Operations & Student-Athlete W. Associate Director • Recruiting Operations Assistant Director • Recruiting Operations Assistant Director • Football Operations Assist Director for Finance & Administration. Video Director Kissick Family Director of Football Sports Perfor Sports Performance Coach Sports Perform	ell-Being
»Football Operations & Student-Athlete W Associate Director • Recruiting Operations Assistant Director • Recruiting Operations Assistant Director • Football Operations Assistant Director • Football Operations  Kissick Family Director of Football Sports Perfor Sports Performance Coach Sports Pe	ell-Being
»Football Operations & Student-Athlete W Associate Director • Recruiting Operations Assistant Director • Recruiting Operations Assistant Director • Football Operations Assistant Director • Football Operations  Asst. Director for Finance & Administration. Video Director  Kissick Family Director of Football Sports Perfor Sports Performance Coach  Football Equipment  Assistant Equipment Manager  Team Physician  Team Physician  Head Physical Therapist  Director of Athletic Training  Head Football Athletic Trainer	ell-Being
»Football Operations & Student-Athlete W Associate Director • Recruiting Operations Assistant Director • Recruiting Operations Assistant Director • Football Operations Assistant Director • Football Operations  Asst. Director for Finance & Administration. Video Director  Kissick Family Director of Football Sports Perfor Sports Performance Coach  Football Equipment  Assistant Equipment Manager  Team Physician  Team Physician  Head Physical Therapist  Director of Athletic Training  Head Football Athletic Trainer	ell-Being
»Football Operations & Student-Athlete W Associate Director • Recruiting Operations Assistant Director • Recruiting Operations Assistant Director • Football Operations Assistant Director • Football Operations  Kissick Family Director of Football Sports Perfor Sports Performance Coach Sports Pe	ell-BeingAlexa MaloneAlexa MaloneRyan McGradyKate DalmanTheresa MiragliaMike Gleeson manceCullen CarrollJames PerezMatthew GebertDavid NorrisDavid NorrisDavid NorrisDavid NorrisDavid NorrisMicah FloresMicah FloresSeth Sherman, MDGerald Keene, MDMD
»Football Operations & Student-Athlete W. Associate Director • Recruiting Operations Assistant Director • Recruiting Operations Assistant Director • Football Operations Assistant Director • Football Operations Assistant Director of Football Operations Kissick Family Director of Football Sports Perfor Sports Performance Coach Sports Performance Coach Sports Performance Coach Sports Performance Hoppied Sports Science Director of Football Equipment Assistant Equipment Manager Team Physician Team Physician Team Physician Head Physical Therapist Director of Athletic Trainer Associate Athletic Trainer Assistant Athletic Trainer Assistant Athletic Trainer Assistant Athletic Trainer	ell-Being
»Football Operations & Student-Athlete W. Associate Director • Recruiting Operations Assistant Director • Recruiting Operations Assistant Director • Football Operations Assistant Director • Football Operations Assistant Director of Football Operations Kissick Family Director of Football Sports Perfor. Sports Performance Coach Sports Performance Coach Sports Performance Coach Sports Performance Applied Sports Science Director of Football Equipment Assistant Equipment Manager Team Physician Team Physician Team Physician Head Physical Therapist Director of Athletic Training Head Football Athletic Trainer Assistant Athletic Trainer Assistant Athletic Trainer Adv. Post-Graduate Athletic Trainer Adv. Post-Graduate Athletic Trainer	ell-Being
»Football Operations & Student-Athlete W. Associate Director • Recruiting Operations Assistant Director • Recruiting Operations Assistant Director • Recruiting Operations Assistant Director • Football Operations Assistant Director of Football Operations Video Director  Kissick Family Director of Football Sports Perfor Sports Performance Coach Sports Performance Coach Sports Performance Coach Sports Performance/Applied Sports Science Director of Football Equipment Assistant Equipment Manager Team Physician Team Physician Team Physician Team Physician Head Physical Therapist Director of Athletic Training Head Football Athletic Trainer Associate Athletic Trainer Assistant Athletic Trainer Assistant Athletic Trainer Adv. Post-Graduate Athletic Trainer Football Nutritionist	ell-Being
»Football Operations & Student-Athlete W. Associate Director • Recruiting Operations Assistant Director • Recruiting Operations Assistant Director • Recruiting Operations Assistant Director • Football Operations Assistant Director of Football Operations Video Director  Kissick Family Director of Football Sports Perfor Sports Performance Coach Sports Performance Coach Sports Performance Coach Sports Performance/Applied Sports Science Director of Football Equipment Assistant Equipment Manager Team Physician Team Physician Team Physician Team Physician Iterapist Director of Athletic Training Head Football Athletic Trainer Associate Athletic Trainer Assistant Athletic Trainer Assistant Athletic Trainer Adv. Post-Graduate Athletic Trainer Football Nutritionist Sports Psychologist	ell-Being
»Football Operations & Student-Athlete W. Associate Director • Recruiting Operations Assistant Director • Recruiting Operations Assistant Director • Recruiting Operations Assistant Director • Football Operations Assistant Director for Finance & Administration. Video Director Kissick Family Director of Football Sports Perfor Sports Performance Coach Sports Performance Coach Sports Performance Coach Sports Performance Applied Sports Science Director of Football Equipment Assistant Equipment Manager Team Physician Team Physician Team Physician Team Physician Head Physical Therapist Director of Athletic Training Head Football Athletic Trainer Associate Athletic Trainer Assistant Athletic Trainer Assistant Athletic Trainer Adv. Post-Graduate Athletic Trainer Football Nutritionist Sports Psychologist Academic Advisor	ell-Being
» Football Operations & Student-Athlete W. Associate Director • Recruiting Operations Assistant Director • Recruiting Operations Assistant Director • Recruiting Operations Assistant Director • Football Operations Assistant Director for Finance & Administration. Video Director	ell-Being
»Football Operations & Student-Athlete W. Associate Director • Recruiting Operations Assistant Director • Recruiting Operations Assistant Director • Recruiting Operations Assistant Director • Football Operations Assistant Director for Finance & Administration. Video Director Kissick Family Director of Football Sports Perfor Sports Performance Coach Sports Performance Coach Sports Performance Coach Sports Performance Applied Sports Science Director of Football Equipment Assistant Equipment Manager Team Physician Team Physician Team Physician Team Physician Head Physical Therapist Director of Athletic Training Head Football Athletic Trainer Associate Athletic Trainer Assistant Athletic Trainer Assistant Athletic Trainer Adv. Post-Graduate Athletic Trainer Football Nutritionist Sports Psychologist Academic Advisor	ell-BeingAlexa MaloneAlexa Malone

Director • Communications...... Scott Swegan

swegans@stanford.edu • 419.575.9148

**2022 MEDIA GUIDE** 





NO NAME	POS	НТ	WT	CL	HOMETOWN / PREVIOUS SCHOOL
0 Aeneas DiCosmo	EDGE.	6-2	251	Sr	Montclair, N.J. / Bergen Catholic
0 Mudia Reuben	WR	6-2	209	Fr	Kansas City, Mo. / Park Hill South
					Lake Oswego, Ore. / Lake Oswego
					Coppell, Texas / Coppell
3 Levani Damuni	ILB	6-2	242	Sr	Providence, Utah / Ridgeline
3 Bryce Farrell	WR	5-10	180	Jr	Thousand Oaks, Calif. / Oaks Christian School
4 Salim Turner-Muhamma	id CB	5-11	190	Sr	Corona, N.Y. / Episcopal (Va.)
4 Michael Wilson	WR	6-2	209	5th	Simi Valley, Calif. / Chaminade
5 Wilfredo Aybar	EDGE.	6-2	245	So	Fall River, Mass. / Cheshire Academy
					Newport Beach, Calif. / Corona del Mar
					Austin, Texas / Bowie
					Tyrone, Ga. / Sandy Creek
					Etobicoke, Ontario, Canada / Clearwater Academy International (Fla.)
8 Tristan Sinclair	ILB	6-1	221	Sr	Alamo, Calif. / San Ramon Valley
					Ajax, Ontario, Canada / Blair Academy (N.J.)
					Orange, Calif. / St. John Bosco
					Provo, Utah / Provo
					Boise, Idaho / Bishop Kelly
					Northfield, N.H. / Hotchkiss (Conn.)
					Folsom, Calif. / Folsom
					The Woodlands, Texas / The Woodlands
					Fargo, N.D. / Shanley
					Buford, Ga. / Buford
					Sugar Land, Texas / Kempner
					New Albany, Ind. / Trinity (Ky.)
					Atlanta, Ga. / Westminster School
					Las Vegas, Nev. / Bishop Gorman
17 Nyu Diu Nelly	CD	0-1	100	JI	Rancho Santa Fe, Calif. / Cathedral Catholic
					Corona, Calif. / Centennial
					Dallas, Texas / South Oak Cliff
					Portland, Ore. / Central Catholic
					Sunfish Lake, Minn. / St. Thomas Academy
					Alpharetta, Ga. / Alpharetta
					Silver Spring, Md. / Bullis School
					Snellville, Ga. / Brookwood
					Ham Lake, Minn. / Blaine
					Dallas, Texas / Jesuit College Prep
					Irvine, Calif. / Mater Dei
23 Jacob Lowe	FB	6-0	240	Fr	Orange City, Fla. / University
					Tulsa, Okla. / Union / Oklahoma
					Melrose, Mass. / Buckingham Browne & Nichols
					Lomita, Calif. / Narbonne
					Hyde Park, Mass. / Catholic Memorial
					Stevenson Ranch, Calif. / Harvard Westlake
					Auburn, Ala. / Auburn
27 Ryan Sanborn	Р	6-3	207	Sr	San Diego, Calif. / Francis W. Parker School
28 Joshua Thompson	CB	6-1	195	Fr	Upper Marlboro, Md. / St. John's College (D.C.)
29 Terian Williams	S	5-8	175	Fr	Duluth, Ga. / Johns Creek
					Medicine Hat, Alberta, Canada / Deerfield Academy (Mass.)
					Powder Springs, Ga. / McEachern
					Eagle, Idaho / Eagle
					Laguna Hills, Calif. / Laguna Hills
					Laie, Hawaii / Punahou School
					McDonough, Ga. / Eagle's Landing
					Brecksville, Ohio / Brecksville-Broadview Heights
					Manvel, Texas. / Manvel
					Holladay City, Utah / Olympus
or ocotty Lawards		0 .0	∠∪∠	1 1	Tottaday City, Otali / Otympus

	200		14.00		HOMETOWN (PREMIONS COME OF
NO NAME	POS	HT	WT	CL	HOMETOWN / PREVIOUS SCHOOL
					Fresno, Calif. / San Joaquin Memorial
42 Bailey Parsons	LS	6-2	230	Jr	
43 Joshua Karty	K	6-2	207	Jr	Burlington, N.C. / Western Alamance
					Arlington, Texas / Martin
44 Coco Lukrich	FB	6-2	250	So	Heber City, Utah / Park City
					Alexandria, Va. / Episcopal
					West Covina, Calif. / Bishop Amat
					Las Vegas, Nev. / Bishop Gorman
					Oceanside, Calif. / Cathedral Catholic
					Stillwater, Minn. / Hill-Murray School
52 Duke Reeder	EDGE .	6-3	233	So	San Francisco, Calif. / St. Ignatius Prep
					Fresno, Calif. / Buchanan
55 Drake Metcalf	C	6-2	292	Jr	Orange, Calif. / St. John Bosco
57 Levi Rogers	OG	6-4	306	Jr	
					Lone Tree, Colo. / Highlands Ranch
					Aurora, Colo. / Eaglecrest
					Pasadena, Calif. / Sierra Canyon School
66 Branson Bragg	OG	6-4	315	Sr	Combine, Texas / Crandall
67 Fisher Anderson	OT	6-6	290	Fr	Franklin, Tenn. / Franklin
					Lenexa, Kan. / St. James Academy
					Sedalia, Colo. / Valor Christian School
					Franklin, Tenn. / Franklin
					Tampa, Fla. / Jesuit
					Cedar Hill, Texas / Parish Episcopal School
74 James Pogorelc	OT	6-8	309	Jr	Centreville, Va. / Chantilly
75 Walter Rouse	OT	6-6	318	Sr	Silver Spring, Md. / Sidwell Friends School (D.C.)
76 Jack Leyrer	OT	6-5	300	So	Dallas, Texas / Highland Park
77 Logan Berzins	C/OG	6-3	295	Jr	San Diego, Calif. / Cathedral Catholic
					John's Creek, Ga. / Greater Atlanta Christian
					Dallas, Texas / Highland Park
80 David Kasemervisz	WR	6-0	203	50	Sugar Land, Texas / Fort Bend Christian
					Los Angeles, Calif. / Venice
					Alexandria, La. / Alexandria Senior
86 Sam Rousn	IE	6-5	245	Fr	Nashville, Tenn. / Lipscomb AcademyLivermore, Calif. / Livermore
					Essex Fells, N.J. / Delbarton School Mission Viejo, Calif. / Mission Viejo
					Phoenix, Ariz. / Pinnacle
94 Anunony Frankum	DL	0-3	201	50	Birmingham, Mich. / Brother Rice
					Birmingham, Ala. / Oak Mountain
					Sirmingnam, Ala. / Oak Mountain San Diego, Calif. / Torrey Pines
					Bakersfield, Calif. / Garces Memorial
90 Zacii Duckey	 DI	ひ-ン 5_11	205	JU Ir	Far Rockaway, N.Y. / Christ the King
33 Zepilion Lesiel	DL	J-11	230	JI	ai Nockaway, N.I. / Chirist the King

# **PRONUNCIATIONS**

Aaron Armitage	arm-ih-tij
Wilfredo Aybar	
Elic Ayománor	
Pat Caughey	coy
Levani Damuni	liv-ahn-ee dah-MOON-ee
Aeneas DiCosmo	ah-KNEE-iss di-COZ-mo
Ese Dubre	essay DOO-bray
Bryce Farrell	FAIR-uĺl
Alaka'i Gilman	
Lucas Heyer	higher
Jake Hornibrook	
Spencer Jorgensen	jorgin-sin
David Kasemervisz	

Kyu Blu Kelly	kigh-yew
Lance Keneley	ken-uh-LEE
	lie-g-ber
	loo-krich
Jake Maikkula	mike-luh
Connor McLaughlin	mick-lock-linn
	rhymes with LIAISON
	moy
	pah-TOÓ
James Pogorelc	pogo-R(ELSE)
	moo-dee-uh
Walter Rouse	rhymes with HOUSE
Zach Rowell	rowl (rhymes with howl)

Jay Symonds	simmons
Kenji Swanson	ken-jee
Tevarua Tafiti	tev-uh-ROO-uh tah-FEE-TEE
Brycen Tremayne	trih-MAIN
Salim Turner-Muhammad	suh-LEEM
Austin Uke	oo-kay
Lukas Ungar	lucas UN-garr
Benjamin Yurosek	yer-AH-sick
, , , , , , , , , , , , , , , , , , , ,	······································





NO NAME			WT		HOMETOWN / PREVIOUS SCHOOL
					Franklin, Tenn. / Franklin
					Franklin, Tenn. / Franklin
87 Bradley Archer	IE	6-3	255	Sr	Livermore, Calif. / Livermore
9 Aaron Armitage	EDGE	6-5	260	So.	Ajax, Ontario, Canada / Blair Academy (N.J.)
5 Wilfredo Aybar	EDGE	6-2	245	50.	Fall River, Mass. / Cheshire Academy
30 Elic Ayomanor	WK	6-2	210	Fr	Medicine Hat, Alberta, Canada / Deerfield Academy (Mass.)
8 Brendon Barrow	KB	5-8	182	50.	Etobicoke, Ontario, Canada / Clearwater Academy International (Fla.)
11 Logan Berzins	C/UG	6-3	295	۱۱۰۰۰ J۲۰۰۰	San Diego, Calif. / Cathedral Catholic
					The Woodlands, Texas / The Woodlands
9 Colby Bowman	WK	6-2	200	کار	Orange, Calif. / St. John Bosco
					Combine, Texas / CrandallBakersfield, Calif. / Garces Memorial
					Essex Fells, N.J. / Delbarton School
41 Alejanuro Chavez	L3	0-Z	240	Fl Er	Arlington, Texas / Martin
2 Lovani Damuni	EDGE	0 <del>-4</del>	243	Fl Cr	Providence, Utah / Ridgeline
					Buford, Ga. / Buford
					Powder Springs, Ga. / McEachern
					Holladay City, Utah / Olympus
					Thousand Oaks, Calif. / Oaks Christian School
					Tulsa, Okla. / Union / Oklahoma
					Lake Oswego, Ore. / Lake Oswego
					Phoenix, Ariz. / Pinnacle
					Dallas, Texas / Highland Park
					Laie, Hawaii / Punahou School
15 Stanhan Harran	FDGF	o-3	230 237	۲ 1 Sr	New Albany, Ind. / Trinity (Ky.)
					Stillwater, Minn. / Hill-Murray School
					Austin, Texas / Bowie
					John's Creek, Ga. / Greater Atlanta Christian
					Las Vegas, Nev. / Bishop Gorman
5 John Humphreys	WR	6-5	209	lr.	Newport Beach, Calif. / Corona del Mar
34 Fvan Jackson	CB	5-9	175	So.	McDonough, Ga. / Eagle's Landing
					Lomita, Calif. / Narbonne
					Eagle, Idaho / Eagle
10 Spencer Jorgensen	ILB	6-3	229	Sr	Provo, Utah / Provo
					Lenexa, Kan. / St. James Academy
					Burlington, N.C. / Western Alamance
					Sugar Land, Texas / Fort Bend Christian
					Birmingham, Ala. / Oak Mountain
					Ham Lake, Minn. / Blaine
11 Thunder Keck	EDGE	6-2	245	6th	Northfield, N.H. / Hotchkiss (Conn.)
17 Kyu Blu Kelly	CB	6-1	188	Sr	Las Vegas, Nev. / Bishop Gorman
92 Lance Keneley	EDGE	6-4	252	Jr	Mission Viejo, Calif. / Mission Viejo
					Fargo, N.D. / Shanley
					Laguna Hills, Calif. / Laguna Hills
					Far Rockaway, N.Y. / Christ the King
76 Jack Leyrer	OT	6-5	300	So.	Dallas, Texas / Highland Park
					Orange City, Fla. / University
					Farmington, N.M. / Farmington
					Heber City, Utah / Park City
					Sedalia, Colo. / Valor Christian School
					Sugar Land, Texas / Kempner
					Sunfish Lake, Minn. / St. Thomas Academy
-					•

NO MAKE						
18. Tanner McKee QB. 6-6. 230 Jr. Corona, Calif. / Centennial T. Connor McLaughlin OT 6-7 300 Jr. Tampa, Fla. / Jesuit T. Connor McLaughlin OT 6-7 300 Jr. Tampa, Fla. / Jesuit T. S. Corona, Calif. / Buchanan S. Matthew Merritt DL. 6-1 262 Jr. Fresno, Calif. / Buchanan S. Drake Metcalf C. 6-2 292 Jr. Orange, Calif. / St. John Bosco 45. Ricky Miezan LLB. 6-2 237 5th Alexandria, Va. / Episcopal 63. Barrett Miller OG 6-5. 311 Sr. Aurora, Colo, / Eaglecrest T. Charlie Mirer QB. 6-6. 235 Fr. Rancho Santa Fe, Calif. / Cathedral Catholic 51. Jaxson Moi DL. 6-2 282 Fr. Oceanside, Calif. / Cathedral Catholic 10. Beau Nelson. QB. 6-6. 2007 Jr. Boise, Idaho / Bishop Kelly 60. Drake Nugent C. C. 6-1. 300 Sr. Lone Tree, Colo. / Highlands Ranch 42. Bailey Parsons. LS. 6-2 230 Jr. Watson, Ala. / Gardendale 11. Ari Patu QB. 6-64. 213 So. Folsom, Calif. / Folsom 40. Tobin Phillipp. DL. 6-3. 295 Jr. Fresno, Calif. / San Joaquin Memorial 74. James Pogorelc. OT 6-8. 309 Jr. Centreville, Va. / Chantilly 27. Omari Porter S. 6-2. 198. Jr. Auburn, Ala. / Laburn, Al	NO NAME	POS	HT	WT	CL	HOMETOWN / PREVIOUS SCHOOL
71. Connor McLaughlin.         OT         6-7	2 Jonathan McGill	S	5-9	183	Sr	Coppell, Texas / Coppell
93. Kaz Melzer	18 Tanner McKee	QB	6-6	230	Jr	Corona, Calif. / Centennial
93. Kaz Melzer	71 Connor McLaughlin	OT	6-7	300	Jr	Tampa, Fla. / Jesuit
55. Matthew Merritt         DL         6-1         262         Jr.         Fresno, Calif. / Buchanan           55. Drake Metcalf         C.         6-2         292         Jr.         Orange, Calif. / St. John Bosco           63. Barrett Miller         OG         6-5         311         Sr.         Alexandria, Va. / Episcopal           63. Barrett Miller         OG         6-5         311         Sr.         Aurora, Colo. / Eaglecrest           17. Charlie Mirer.         QB         6-6         235         Fr.         Rancho Santa Fe, Calif. / Cathedral Catholic           10. Beau Nelson.         QB         6-2         207         Jr.         Boise, Idaho / Bishop Kelly           60. Drake Nugent         C         6-1         300         Sr.         Lone Tree, Colo. / Highlands Ranch           40. Tobin Phillips         LS         2-2         230         Jr.         Watson, Ala. / Gardendale           11. Ari Patu         QB         6-4         213         So.         Fresno, Calif. / Folsom           40. Tobin Phillips         DL         6-3         295         Jr.         Fresno, Calif. / San Joaquin Memorial           41. James Pogorelc         OT         6-8         309         Jr.         Centreville, Va. / Chantilly	93 Kaz Melzer	DL	6-4	265	Fr	
55. Drake Metcalf         C. 6-2	55 Matthew Merritt	DL	6-1	262	Jr	Fresno, Calif. / Buchanan
45 . Ricky Miezan	55 Drake Metcalf	C	6-2	292	Jr	Orange, Calif. / St. John Bosco
63 Barrett Miller         QB         6-6         235         Fr.         Aurora, Colo / Eaglecrest           17 Charlie Mirer         QB         6-6         235         Fr.         Ancho Santa Fe, Calif. / Cathedral Catholic           15 Jaxson Moi         DL         6-2         282         Fr.         Oceanside, Calif. / Cathedral Catholic           10 Beau Nelson         QB         6-2         207         Jr.         Boise, Idaho / Bishop Kelly           40 Tobra Parsons         L.S         6-2         230         Jr.         Lone Tree, Colo / Highlands Ranch           41 James Pagorelc         O.         6-4         213         So         — Folsom, Calif. / Folsom           40 Tobin Phillips         DL         6-3         295         Jr.         — Fresno, Calif. / San Joaquin Memorial           41 James Pogorelc         OT         6-8         309         Jr.         — Centreville, Va. / Chantilly           42 Jayson Raines         WR         6-3         212         So         — West Orange, N.J. / West Orange           52 Duke Reeder         EDGE         6-3         221         So         — West Orange, N.J. / West Orange           52 Duke Reeder         EDGE         6-3         221         So         — Santosco, Calif. / Su gnatis <td>45 Ricky Miezan</td> <td>II B</td> <td>6-2</td> <td>237</td> <td>5th</td> <td>Alexandria Va. / Enisconal</td>	45 Ricky Miezan	II B	6-2	237	5th	Alexandria Va. / Enisconal
17. Charlie Mirer.         QB6-6.         235.         Fr.         Rancho Santa Fe, Calif. / Cathedral Catholic           13. Jaxson Moi.         DL6-2.         282.         Fr.         Oceanside, Calif. / Cathedral Catholic           10. Beau Nelson.         QB6-2.         207.         Jr.         Boise, Idaho / Bishop Kelly           60. Drake Nugent.         C.         .6-1.         300.         Sr.         Lone Tree, Colo. / Highlands Ranch           42. Bailey Parsons.         L.S.         .6-2.         230.         Jr.         Watson, Ala. / Gardendale           11. Ari Patu.         QB						
51. Jaxson Moi         DL         .6-2         .282         Fr.         Oceanside, Calif. / Cathedral Catholic           10. Beau Nelson         QB         .6-2         .207         Jr.         Boise, Idaho / Bishop Kelly           60. Drake Nugent         C         6-1         .300         Sr.         Lone Tree, Colo. / Highlands Ranch           42. Bailey Parsons         LS         6-2         230         Jr.         Watson, Ala. / Gardendale           11. Ari Patu         QB         6-3         295         Jr.         Fresno, Calif. / San Joaquin Memorial           14. James Pogorelc         OT         6-8         309         Jr.         Centreville, Va. / Chantilly           27. Omari Porter         5. 6-2         198         Jr.         Centreville, Va. / Chantilly           28. Jayson Raines         WR         6-3         212         So.         Sen Francisco, Calif. / St. Ignatius Prep           29. Duke Reeder         EDGE         6-3         212         So.         San Francisco, Calif. / San No. / Park Hill South           21. Caleb Robinson         RB         5-10         202         Jr.         San Silver Spring, Md. / Sidwell Friends School (D.C.)           25. Matt Rose         LB <td>17 Charlie Mirer</td> <td>OB</td> <td>6 5 6-6</td> <td>235</td> <td>Fr</td> <td>Rancho Santa Fe Calif / Cathedral Catholic</td>	17 Charlie Mirer	OB	6 5 6-6	235	Fr	Rancho Santa Fe Calif / Cathedral Catholic
10   Beau Nelson						
60 . Drake Nugent						
42. Bailey Parsons         LS         .6-2         .230         Jr.         Watson, Ala. / Gardendale           11. Ari Patu         QB         .6-4         .213         So         —Folsom, Calif. / Folsom           40. Tobin Phillips         DL         .6-3         .295         Jr.         —Fresno, Calif. / San Joaquin Memorial           74. James Pogorelc         OT         .6-8         .309         Jr.         —Centreville, Va. / Chantilly           74. James Pogorelc         OT         .6-8         .309         Jr.         —Centreville, Va. / Chantilly           74. James Pogorelc         OT         .6-8         .309         Jr.         —Auburn, Ala. / Auburn           82. Jayson Raines         .WR         .6-3         .212         So         .West Orange           52. Duke Reeder         .EDGE         .6-3         .233         So         .San Francisco, Calif. / St. Ignative           90. Mudia Reuben         .WR         .6-2         .209         Fr         .Kansas City, Mo. / Park Hill South           11. Caleb Robinson         RB         .5-10         .202         Jr.         Silver Spring, Md. / Sidwell Briends School (D.C.)           12. Caleb Robinson         RB         .5-10         .202         Jr.         Brecksville, Ohio / Brecksvill						
11 Ari Patu         QB         6-4         .213         So         Folsom, Calif. / Folsom           40 Tobin Phillips         .DL         .6-3         .295         Jr.         Fresno, Calif. / San Joaquin Memornal           74 James Pogorelc         .OT         .6-8         .309         Jr.         .Centreville, Va. / Chantilly           72 Omari Porter         .S.         .6-2         .198         Jr.         .Auburn, Ala. / Auburn           82 Jayson Raines         .WR         .6-3         .212         So	42 Pailor Parcons		0-1	220	JI Ir	Watson Ala / Gardondalo
40. Tobin Phillips	42 Dailey Fai SUI S	LJ	0-2	212	۰۰۰۰۰ کا	Folsom Calif / Folsom
74. James Pogorelc         OT         6-8	11 All Palli	QD	0-4	213	50	France Calif / San Jaarwin Managial
27. Omari Porter         .S	40 TODIN PHILLIPS	DL	6-3	295	Jr	Fresho, Calli. / San Joaquin Memorial
82 Jayson Raines WR 6-3						
52. Duke Reeder						
0	82 Jayson Raines	WR	6-3	212	So	West Orange, N.J. / West Orange
21. Caleb Robinson       RB       5-10       .202       Jr.       Silver Spring, Md. / Bullis School         57. Levi Rogers       .OG       .6-4       .306       Jr.       Woodinville, Wash. / Woodinville         35. Matt Rose       .ILB       .6-2       .210       Fr.       Brecksville, Ohio / Brecksville-Broadview Heights         75. Walter Rouse       .OT       .6-6       .318       Sr.       Silver Spring, Md. / Sidwell Friends School (D.C.)         86. Sam Roush       .TE       .6-5       .245       Fr.       Nashville, Tenn. / Lipscomb Academy         97. Zach Rowell       .DL       .6-3       .272       Fr.       Nan Diego, Calif. / Torrey Pines         27. Ryan Sanborn       .P       .6-3       .207       Sr.       San Diego, Calif. / Francis W. Parker School         8 Tristan Sinclair       .ILB       .6-1       .221       Sr.       Alamo, Calif. / San Ramon Valley         20. Jaden Slocum       .CB       .6-1       .192       So       Alpharetta, Ga. / Alpharetta         22. E.J. Smith       .RB       .6-0       .210       Jr.       Dallas, Texas / Jesuit College Prep         19. Silas Starr       .WR       .6-2       .221       Jr.       Portland, Ore. / Central Catholic         26. Kanji Swanson <td></td> <td></td> <td></td> <td></td> <td></td> <td></td>						
57 . Levi Rogers						
35 . Matt Rose	21 Caleb Robinson	RB	5-10	202	Jr	Silver Spring, Md. / Bullis School
75 . Walter Rouse						
86 . Sam Roush						
97 . Zach Rowell	75 Walter Rouse	OT	6-6	318	Sr	Silver Spring, Md. / Sidwell Friends School (D.C.)
27 . Ryan Sanborn	86 Sam Roush	TE	6-5	245	Fr	Nashville, Tenn. / Lipscomb Academy
8. Tristan Sinclair	97 Zach Rowell	DL	6-3	272	Fr	San Diego, Calif. / Torrey Pines
20 . Jaden Slocum	27 Ryan Sanborn	Р	6-3	207	Sr	San Diego, Calif. / Francis W. Parker School
22 . E.J. Smith	8 Tristan Sinclair	ILB	6-1	221	Sr	Alamo, Calif. / San Ramon Valley
22 . E.J. Smith	20 Jaden Slocum	CB	6-1	192	So	Alpharetta, Ga. / Alpharetta
19 . Silas Starr	22 E.J. Smith	RB	6-0	210	Jr	Dallas, Texas / Jesuit College Prep
26 . William Stockwell	19 Silas Starr	WR	6-2	221	Jr	Portland, Ore. / Central Catholic
65 Kenji Swanson	26 William Stockwell	ILB	6-1	222	So	Hyde Park, Mass. / Catholic Memorial
24 Jay Symonds	65 Kenii Swanson	OT	6-6	340	Fr	Pasadena, Calif. / Sierra Canvon School
90 Tevarua Tafiti	24 Jav Symonds	FB	6-3	251	5th	Melrose, Mass. / Buckingham Browne & Nichols
95. Aristotle Taylor						
85 . Shield Taylor						
26 . Jason Thompson						
28. Joshua Thompson       CB       .6-1       .195       Fr. Upper Marlboro, Md. / St. John's College (D.C.)         6 Nicolas Toomer       CB       .6-2       .185       Sr.       Tyrone, Ga. / Sandy Creek         81. Brycen Tremayne       WR       .6-4       .212       .5th						
6 Nicolas Toomer	20 Jason Thompson	VVI\	J-10	105	 Er	Lippor Mariboro Md. / St. John's College (D.C.)
81 Brycen Tremayne	C Nicolas Taomas	CD	0-1	105	Fl	Turana Ca / Sandy Crack
4 Salim Turner-Muhammad CB 5-11 190 Sr	01 Nicolas Toomer	CD	0-2	100	کا	Tyrone, Ga. / Sandy Creek
72 Austin Uke	81 Brycen Tremayne	WK	6-4	212	5tn.	Los Angeles, Calli. / venice
89 Lukas Ungar       TE       6-4      243       Jr.       Mendham, N.J. / Delbarton School         15 Connor Weselman      P      6-3      210      So      Atlanta, Ga. / Westminster School         29 Terian Williams      S      5-8      175       Fr.      Duluth, Ga. / Johns Creek         21 Kendall Williamson      S      6-0      203       5th      Snellville, Ga. / Brookwood         4 Michael Wilson      WR      6-2      209       5th      Simi Valley, Calif. / Chaminade         36 Collin Wright      S      6-0      190       Fr.       Manvel, Texas. / Manvel         18 Jimmy Wyrick      S      5-10      183      So      Dallas, Texas / South Oak Cliff						
15 Connor Weselman      P6-3      210      So.      Atlanta, Ga. / Westminster School         29 Terian Williams      S						
29 . Terian Williams       S						
21 Kendall Williamson      S6-0      203      5th      Snellville, Ga. / Brookwood         4 Michael Wilson      WR      6-2      209      5th      Simi Valley, Calif. / Chaminade         36 Collin Wright      S6-0      190      Fr      Manvel, Texas. / Manvel         18 Jimmy Wyrick      S5-10      183      So.      Dallas, Texas / South Oak Cliff						
4 Michael Wilson       WR       6-2       209       5th       Simi Valley, Calif. / Chaminade         36 Collin Wright       S       6-0       190       Fr       Manvel, Texas. / Manvel         18 Jimmy Wyrick       S       183       So       Dallas, Texas / South Oak Cliff						
36 Collin Wright	21 Kendall Williamson	S	6-0	203	5th.	Snellville, Ga. / Brookwood
18Jimmy Wyrick	4 Michael Wilson	WR	6-2	209	5th.	Simi Valley, Calif. / Chaminade
18 Jimmy Wyrick	36 Collin Wright	S	6-0	190	Fr	Manvel, Texas. / Manvel
84 Benjamin YurosekTE6-4242 JrBakersfield, Calif. / Bakersfield Christian	18 Jimmy Wyrick	S	5-10	183	So	Dallas, Texas / South Oak Cliff
	84 Benjamin Yurosek	TE	6-4	242	Jr	Bakersfield, Calif. / Bakersfield Christian

# **PRONUNCIATIONS**

Aaron Armitage	
Wilfredo Aybar	
Elic Ayomanor	el-lick eye-oh-manner
Pat Caughey	COV
Levani Damuni	liv-ahn-ee dah-MOON-ee
Aeneas DiCosmo	ah-KNEE-iss di-COZ-mo
Ese Dubre	essay DOO-bray
Bryce Farrell	FAIR-uĺl
Aláka'i Gilman	
Lucas Heyer	higher
Jake Hornibrook	
Spencer Jorgensen	iorgin-sin
David Kasemervisz	

Kyu Blu Kelly	kigh-yew
Lance Keneley	ken-uh-LEE
Mitch Leigber	lie-g-ber
Coco Lukrich	loo-krich
Jake Maikkula	mike-luh
Connor McLaughlin	mick-lock-linn
Ricky Miezan	
Jaxson Moi	moy
Ari Patu	
James Pogorelc	pogo-R(ELSE)
Mudia Reuben	
Walter Rouse	rhymes with HOUSE
Zach Rowell	

Jay Symonds	simmons
Kenji Śwanson Tevarua Tafiti	ken-jee
Tevarua Tafiti	tev-uh-ROO-uh tah-FEE-ŤEE
Brycen Tremayne	trih-MAIN
Salim Turner-Muhammad	suh-LEEM
Austin Uke	
Lukas Ungar	lucas UN-garr
Lukas Ungar Benjamin Yurosek	yer-AH-sick
•	•





NO NAME			WT		HOMETOWN / PREVIOUS SCHOOL	:
					Birmingham, Ala. / Oak Mountain	:
					Watson, Ala. / Gardendale Auburn, Ala. / Auburn	
94 Anthony Franklin	DL	6-4	266	So	Phoenix, Ariz. / Pinnacle	
9 Aaron Armitage	EDGE .	6-5	260	So	Ajax, Ontario, Canada / Blair Academy (N.J.)	
					Medicine Hat, Alberta, Canada / Deerfield Academy (Mass.)	:
					Etobicoke, Ontario, Canada / Clearwater Academy International (Fla.)	
87 Bradley Archer	TE	6-4	250	Sr	Livermore, Calif. / Livermore	
					Irvine, Calif. / Mater Dei	
77 Logan Berzins	C/OG	6-3	292	Jr	San Diego, Calif. / Cathedral Catholic	:
						:
					Bakersfield, Calif. / Garces Memorial	:
					West Covina, Calif. / Bishop Amat .Thousand Oaks, Calif. / Oaks Christian School	-
5 John Humphreys	WR	5-11 6-5	211	Jr Ir	Newport Beach, Calif. / Corona del Mar	i
					Lomita, Calif. / Narbonne	
92 Lance Keneley	EDGE .	6-5	253	Jr	Mission Viejo, Calif. / Mission Viejo	:
					Laguna Hills, Calif. / Laguna Hills	:
18 Tanner McKee	QB	6-6	226	Jr	Corona, Calif. / Centennial	:
					Fresno, Calif. / Buchanan	-
55 Drake Metcalf	C	6-2	297	Jr	Orange, Calif. / St. John Bosco	-
					Rancho Santa Fe, Calif. / Cathedral Catholic	
					Oceanside, Calif. / Cathedral Catholic	
					Folsom, Calif. / Folsom	:
					Fresno, Calif. / San Joaquin Memorial San Francisco, Calif. / St. Ignatius Prep	:
97 Zach Rowell	EDGE.	0 <del>-4</del>	223	30 Fr	San Piancisco, Calif. / St. Igriatius Frep	:
27 Ryan Sanhorn	DL P	o-4 6-3	202	Sr	San Diego, Calif. / Francis W. Parker School	- ;
8 Tristan Sinclair	ILB	6-2	216	Sr	Alamo, Calif. / San Ramon Valley	
						-
					Stevenson Ranch, Calif. / Harvard Westlake	
					Los Angeles, Calif. / Venice	:
					Simi Valley, Calif. / Chaminade	:
84 Benjamin Yurosek	TE	6-5	231	Jr	Bakersfield, Calif. / Bakersfield Christian	
					Sedalia, Colo. / Valor Christian School	
_					Lone Tree, Colo. / Highlands Ranch	
					Tampa, Fla. / Berkeley Prep	:
					Orange City, Fla. / University	:
_					Tampa, Fla. / Jesuit	
14 Ashton Daniels	QB	6-3	210	Fr	Buford, Ga. / Buford	i
						:
					John's Creek, Ga. / Greater Atlanta Christian	:
					McDonough, Ga. / Eagle's Landing Alpharetta, Ga. / Alpharetta	-
					Tyrone, Ga. / Sandy Creek	-
					Atlanta, Ga. / Westminster School	
					Duluth, Ga. / Johns Creek	:
					Snellville, Ga. / Brookwood	:
33 Alaka'i Gilman	S	5-11	195	lr.	Laie, Hawaii / Punahou School	:
					Waipahu, Hawaii / Punahou School	:
32 Donovan Jones	TE	6.4	215	Er	Eagle, Idaho / Eagle	- ;
					Boise, Idaho / Bishop Kelly	
15 Stephen Herron	EDGE .	6-4	240	Sr	New Albany, Ind. / Trinity (Ky.)	
68 Max Kalny	OG	6-5	295	Jr	Lenexa, Kan. / St. James Academy	
85 Shield Taylor	FB	6-4	235	So	Alexandria, La. / Alexandria Senior	
21 Caleb Robinson	RB	5-11	194	Jr	Silver Spring, Md. / Bullis School	
					Silver Spring, Md. / Sidwell Friends School (D.C.)	:
28 Joshua Thompson	CB	6-2	195	Fr	Upper Marlboro, Md. / St. John's College (D.C.)	:

: NO NAME	POS	нт	WT	CL	HOMETOWN / PREVIOUS SCHOOL
					Fall River, Mass. / Cheshire Academy
					Melrose, Mass. / Buckingham Browne & Nichols
243ay 3ymonus		0-5	270	JUI	Metrose, Mass. / Duckingham browne & Micross
95 Aristotle Taylor	EDGE .	6-8	240	So	Birmingham, Mich. / Brother Rice
					Stillwater, Minn. / Hill-Murray School
					Ham Lake, Minn. / Blaine
20 Danny McFadden	RB	5-9	172	So	Sunfish Lake, Minn. / St. Thomas Academy
22 Arlan Harric	DD	E 11	105	Er	
U Muula Reubell	VV F	0-3	201	FI	Kansas City, Mo. / Park Hill South
48 Beniamin Hudson	ILB	6-2	213	Fr	Las Vegas, Nev. / Bishop Gorman
					Las Vegas, Nev. / Bishop Gorman
,					
11 Thunder Keck	EDGE .	6-3	230	6th	Northfield, N.H. / Hotchkiss (Conn.)
					Essex Fells, N.J. / Delbarton School
					Montclair, N.J. / Bergen Catholic
82 Jayson Raines	WR	6-4	205	So	West Orange, N.J. / West Orange
					Mendham, N.J. / Delbarton School
				5111111	Hor person seriou
83 Kale Lucas	WR	6-1	197	So	Farmington, N.M. / Farmington
99 Zephron Lester	DL	6-0'	295	Jr	Far Rockaway, N.Y. / Christ the King
4 Salim Turner-Muhamm	nad CB	6-0	193	Sr	Corona, N.Y. / Episcopal (Va.)
43 Joshua Karty	K	6-3	203	Jr	Burlington, N.C. / Western Alamance
12	1/	C 4	100	C-	Favor N.D. / Chanley
13 Emmet Kenney	K	6-4	196	50	Fargo, N.D. / Shanley
35 Matt Pose	II R	6-2	205	Er	Brecksville, Ohio / Brecksville-Broadview Heights
Mate Nose		0 2	205		Dicersville, Olio / Dicersville Dioduview Heights
24 Patrick Fields	S	6-0	203	5th	Tulsa, Okla. / Union
					, ,
2 Casey Filkins	RB	5-11	196	Jr	Lake Oswego, Ore. / Lake Oswego
19 Silas Starr	WR	6-3	223	Jr	Portland, Ore. / Central Catholic
: 73 Jake Hornibrook	OG	6-5	300	Sr	West Chester, Pa. / Malvern Prep
70 Jason Amelor	ОТ	C E	วาา	Ç0	Franklin Tonn / Franklin
					Franklin, Tenn. / Franklin
					Franklin, Tenn. / Franklin
86 Sam Roush	TE	6-5	241	Fr	Nashville, Tenn. / Lipscomb Academy
12 Ethan Bonnor	CD	6 1	102	E+h	The Woodlands Toyas / The Woodlands
					The Woodlands, Texas / The Woodlands
					Combine, Texas / Crandall
44 Ernest Cooper	EDGE .	6-5	235	Fr	Arlington, Texas / Martin
: 19 Caleb Ellis	S	6-1	190	So	McKinney, Texas / Independence
79 Will Gibson	C	6-5	288	So	Dallas, Texas / Highland Park
					Austin, Texas / Bowie
					Sugar Land, Texas / Fort Bend Christian
					Dallas, Texas / Highland Park
: 14 Jacob Mangum-Farr	arILB	6-4	242	5th	Sugar Land, Texas / Kempner
2 Jonathan McGill	S	5-10	185	Sr	Coppell, Texas / Coppell
	RB	6-0	213	Jr	Dallas, Texas / Jesuit College Prep
72 Austin Uke					Cedar Hill. Texas / Parish Episcopal School
	OG	6-4	285	So	Cedar Hill, Texas / Parish Episcopal School
36 Collin Wright	OG S	6-4 6-1	285	So Fr	Cedar Hill, Texas / Parish Episcopal School Manvel, Texas. / Manvel
36 Collin Wright	OG S	6-4 6-1	285	So Fr	Cedar Hill, Texas / Parish Episcopal School
36 Collin Wright	OG S S	6-4 6-1 5-11	285 190 180	So Fr So	Cedar Hill, Texas / Parish Episcopal SchoolManvel, Texas. / ManvelDallas, Texas / South Oak Cliff
36 Collin Wright	OG S S	6-4 6-1 5-11	285 190 180	So Fr So Sr	Cedar Hill, Texas / Parish Episcopal SchoolManvel, Texas. / ManvelDallas, Texas / South Oak CliffProvidence, Utah / Ridgeline
36 Collin Wright	OG S S ILB	6-4 6-1 5-11 6-2	285 190 180 251 190	So Fr So Sr Fr	Cedar Hill, Texas / Parish Episcopal SchoolManvel, Texas. / ManvelDallas, Texas / South Oak CliffProvidence, Utah / RidgelineHolladay City, Utah / Olympus
36 Collin Wright	OG S S ILB ILB	6-4 6-1 6-2 6-1	285 190 180 251 190 233	So Fr So Sr Fr Sr	Cedar Hill, Texas / Parish Episcopal SchoolManvel, Texas. / ManvelDallas, Texas / South Oak CliffProvidence, Utah / RidgelineHolladay City, Utah / OlympusProvo, Utah / Provo
36 Collin Wright	OG S S ILB ILB	6-4 6-1 6-2 6-1	285 190 180 251 190 233	So Fr So Sr Fr Sr	Cedar Hill, Texas / Parish Episcopal SchoolManvel, Texas. / ManvelDallas, Texas / South Oak CliffProvidence, Utah / RidgelineHolladay City, Utah / Olympus
36 Collin Wright	OGSS	6-4 6-1 6-2 6-2 6-3	285 190 180 251 190 233 248	So Fr So Sr Fr Sr So	Cedar Hill, Texas / Parish Episcopal SchoolManvel, Texas. / ManvelDallas, Texas / South Oak CliffProvidence, Utah / RidgelineHolladay City, Utah / OlympusProvo, Utah / ProvoHeber City, Utah / Park City
36 Collin Wright	OGSS	6-4 6-1 5-11 6-2 6-3 6-3	285190180251190251233248242	So Fr So Sr Fr Sr So	Cedar Hill, Texas / Parish Episcopal SchoolManvel, Texas. / ManvelDallas, Texas / South Oak CliffProvidence, Utah / RidgelineHolladay City, Utah / OlympusProvo, Utah / ProvoHeber City, Utah / Park CityAlexandria, Va. / Episcopal
36 Collin Wright	OGSS	6-4 6-1 5-11 6-2 6-3 6-3	285190180251190251233248242	So Fr So Sr Fr Sr So	Cedar Hill, Texas / Parish Episcopal SchoolManvel, Texas. / ManvelDallas, Texas / South Oak CliffProvidence, Utah / RidgelineHolladay City, Utah / OlympusProvo, Utah / ProvoHeber City, Utah / Park City
36 Collin Wright	OGSILBSILBSILBILB	6-4 6-1 6-2 6-3 6-3 6-3 6-8	285190180	SoSoSoSo	Cedar Hill, Texas / Parish Episcopal SchoolManvel, Texas. / ManvelDallas, Texas / South Oak CliffProvidence, Utah / RidgelineProvo, Utah / OlympusProvo, Utah / Park CityHeber City, Utah / Park CityAlexandria, Va. / EpiscopalCentreville, Va. / Chantilly
36 Collin Wright	OGS	6-4 6-1 6-2 6-3 6-3 6-3 6-8	285190180251190233248242242240240	SoSoSoSoSrSrSrSrSrSrSoSrSrSrSrSr	Cedar Hill, Texas / Parish Episcopal SchoolManvel, Texas. / ManvelDallas, Texas / South Oak CliffProvidence, Utah / RidgelineHolladay City, Utah / OlympusProvo, Utah / ProvoHeber City, Utah / Park CityAlexandria, Va. / Episcopal





NO NAME					HOMETOWN / PREVIOUS SCHOOL
					Buford, Ga. / Buford
18 Tanner McKee	QB	6-6	226	Jr	Corona, Calif. / Centennial
17 Charlie Mirer	QB	6-6	215	Fr	Rancho Santa Fe, Calif. / Cathedral Catholic
10 Beau Nelson	QB	6-3	207	Jr	Boise, Idaho / Bishop Kelly
11 Ari Patu	QB	6-5	212	So	Folsom, Calif. / Folsom
8 Brendon Barrow	RR	5-8	170	So	. Etobicoke, Ontario, Canada / Clearwater Academy International (Fla.)
					Lake Oswego, Ore. / Lake Oswego
23 Arlan Harris	PR	5 11 5 <sub>-</sub> 11	195	51 Fr	
					Sunfish Lake, Minn. / St. Thomas Academy
					Sullish Eake, Milli. / St. Mollias Academy
					Orange City, Fla. / University
					Heber City, Utah / Park City
24 Jay Symonds	FB	6-3	248	5th	Melrose, Mass. / Buckingham Browne & Nichols
85 Shield Taylor	FB	6-4	235	So	Alexandria, La. / Alexandria Senior
87 Bradlev Archer	TE	6-4	250	Sr	Livermore, Calif. / Livermore
88 C.J. Hawkins	TF	6-7	220	Fr	Tampa, Fla. / Berkeley Prep
					Eagle, Idaho / Eagle
					Mendham, N.J. / Delbarton School
04 Denjamin rarosek		0 5	251	51	Dukersheta, edili./ Dukersheta erristian
					Medicine Hat, Alberta, Canada / Deerfield Academy (Mass.)
					Orange, Calif. / St. John Bosco
3 Bryce Farrell	WR	5-11	180	Jr	Thousand Oaks, Calif. / Oaks Christian School
6 Elijah Higgins	WR	6-3	235	Sr	Austin, Texas / Bowie
5 John Humphreys	WR	6-5	211	Jr	Newport Beach, Calif. / Corona del Mar
80 David Kasemervisz	WR	6-1	203	So	Sugar Land, Texas / Fort Bend Christian
83 Kale Lucas	WR	6-1	197	So	Farmington, N.M. / Farmington
82 Jayson Raines	WR	6-4	205	So	West Orange, N.J. / West Orange
0 Mudia Reuben	WR	6-3	207	Fr	Kansas City, Mo. / Park Hill South
19 Silas Starr	WR	6-3	223	Jr	Portland, Ore. / Central Catholic
26 Jason Thompson	WR	5-11	175	Fr	Stevenson Ranch, Calif. / Harvard Westlake
81 Brycen Tremayne	WR	6-4	210	5th	Los Angeles, Calif. / Venice
4 Michael Wilson	WR	6-2	210	5th	Simi Valley, Calif. / Chaminade
55 Drake Metcalf	C	6-2	297	Jr	Orange, Calif. / St. John Bosco
					Dallas, Texas / Highland Park
					Lone Tree, Colo. / Highlands Ranch
					San Diego, Calif. / Cathedral Catholic
GG Prancon Praga	00	6.4	221	۲-	Combine, Texas / Crandall
					Stillwater, Minn. / Hill-Murray School
					Lenexa, Kan. / St. James Academy
					Aurora, Colo. / Eaglecrest
72 Austin Uke	OG	6-4	285	50	Cedar Hill, Texas / Parish Episcopal School
70 Jason Amsler	OT	6-5	322	So	Franklin, Tenn. / Franklin
67 Fisher Anderson	OT	6-7	288	Fr	Franklin, Tenn. / Franklin
					.Silver Spring, Md. / Sidwell Friends School (D.C.)
					John's Creek, Ga. / Greater Atlanta Christian
					Dallas, Texas / Highland Park
					Tampa, Fla. / Jesuit
					Centreville, Va. / Chantilly
					Sedalia, Colo. / Valor Christian School

NO NAME	POS	нт	WT	CL	HOMETOWN / PREVIOUS SCHOOL
					Bakersfield, Calif. / Garces Memorial
					Essex Fells, N.J. / Delbarton School
					Phoenix, Ariz. / Pinnacle
					Birmingham, Ala. / Oak Mountain
					Far Rockaway, N.Y. / Christ the King
					Nine Mile Falls, Wash. / Gonzaga Prep
					Fresno, Calif. / Buchanan
					Oceanside, Calif. / Cathedral Catholic
					Fresno, Calif. / San Joaquin Memorial San Diego, Calif. / Torrey Pines
97 Zach Rowell	DL	6-4	260	Fr	San Diego, Calli. / Torrey Pines
					Ajax, Ontario, Canada / Blair Academy (N.J.)
5 Wilfredo Aybar	EDGE .	6-3	245	So	Fall River, Mass. / Cheshire Academy
23 David Bailey	EDGE .	6-3	230	Fr	Irvine, Calif. / Mater Dei
					Arlington, Texas / Martin
					New Albany, Ind. / Trinity (Ky.)Northfield, N.H. / Hotchkiss (Conn.)
52 Lance Reneley	FDGE.	0-5	220	۰۰۰۰۰ ۲۰۰۰۰	San Francisco, Calif. / St. Ignatius Prep
					Birmingham, Mich. / Brother Rice
					Providence, Utah / Ridgeline
					Las Vegas, Nev. / Bishop Gorman
					Provo, Utah / ProvoProvo, Utah / ProvoProvo, Utah / Provo
					Sugar Land, Texas / Kempner
					Alexandria, Va. / Episcopal
					Brecksville, Ohio / Brecksville-Broadview Heights
					Hyde Park, Mass. / Catholic Memorial
8 Tristan Sinclair	ILB	6-2	216	Sr	Alamo, Calif. / San Ramon Valley
13 Ethan Ronner	CB	6-1	192	5th	The Woodlands, Texas / The Woodlands
					McDonough, Ga. / Eagle's Landing
					Lomita, Calif. / Narbonne
					Las Vegas, Nev. / Bishop Gorman
20 Jaden Slocum	CB	6-2	190	So	Alpharetta, Ga. / Alpharetta
28 Joshua Thompson	CB	6-2	195	Fr	Upper Marlboro, Md. / St. John's College (D.C.)
					Tyrone, Ga. / Sandy Creek
4 Salim Turner-Muhamm	adCB	6-0'	193	Sr	Corona, N.Y. / Episcopal (Va.)
37 Scotty Edwards	S	6-1	190	Fr	Holladay City, Utah / Olympus
					Tulsa, Okla. / Union
					Laguna Hills, Calif. / Laguna Hills
2 Jonathan McGill	S	5-10	185	Sr	Coppell, Texas / Coppell
27 Omari Porter	S	6-2	192	Jr	Auburn, Ala. / Auburn
29 Terian Williams	S	5-11	174	Fr	Duluth, Ga. / Johns Creek
					Snellville, Ga. / Brookwood
					Manvel, Texas. / Manvel
					Dallas, Texas / South Oak Cliff
19 Caleb Ellis	S	6-1	190	So	McKinney, Texas / Independence
33 Alaka'i Gilman	S	5-11	195	Jr	Laie, Hawaii / Punahou School
13 Emmet Kenney	K	6-4	196	So	Fargo, N.D. / Shanley
					Burlington, N.C. / Western Alamance
15 Connor Weselman	P	6-4	209	So	Atlanta, Ga. / Westminster School
					San Diego, Calif. / Francis W. Parker School
					_
					West Covina, Calif. / Bishop Amat
42 Balley Parsons	LS	b-Z	231	Jr	Watson, Ala. / Gardendale





Undeclared Undeclared

NO	NAME	CLASS	MAJOR	70	Jason Amsler	So.	
68	Max Kalny	Jr.	Aeronautics & Astronautics	67	Fisher Anderson	Fr.	
15	Stephen Herron	Sr.	American Studies	9	Aaron Armitage	So.	
27	Omari Porter	Jr.	Bioengineering	5	Wilfredo Aybar	So.	
75	Walter Rouse	Sr.	Biomechanical Engineering	30	Elic Ayomanor	Fr.	
17	Kyu Blu Kelly	Sr.	Communication	23	David Bailey	Fr.	
2	Jonathan McGill	Sr.	Communication	8	Brendon Barrow	So.	
	Levi Rogers	Jr.	Communication	98	Zach Buckey	So.	
4	Michael Wilson	5th	Communication (MA) • Management Science and Engineering (BS)	91	Pat Caughey	Fr.	
43	Joshua Karty	Jr.	Computer Science	47	Alejandro Chavez	Fr.	
8	Tristan Sinclair	Sr.	Computer Science (MS, BS)	•	Ernest Cooper	Fr.	
	Logan Berzins	Jr.	Economics	14	Ashton Daniels	Fr.	
	Ethan Bonner	5th	Economics	30	Ese Dubre	So.	
3	Bryce Farrell	Jr.	Economics		Scotty Edwards	Fr.	
5	John Humphreys	Jr.	Economics		Caleb Ellis	So.	
18	Tanner McKee	Jr.	Economics	1	Anthony Franklin	So.	
74	James Pogorelc	Jr.	Economics		Will Gibson	So.	
	Brycen Tremayne	5th	Economics	•	Arlen Harris	Fr.	
4	Salim Turner-Muhammad	Sr.	Economics	•	C.J. Hawkins	Fr.	
0	Aeneas DiCosmo	Sr.	Film Studies	•	Lucas Heyer	Fr.	
	Myles Hinton	Jr.	Human Biology	•	Benjamin Hudson	Fr.	
40	Tobin Phillips	Jr.	Human Biology		Evan Jackson	So.	
24	Jay Symonds	5th	Human Biology		Donovan Jones	Fr.	
	Beau Nelson	Jr.	Management Science and Engineering	80		So.	
	Ryan Sanborn	Sr.	Management Science and Engineering  Management Science and Engineering		Jacob Katona	So.	
	,	Sr.	Mathematical and Computational Science	1	Emmet Kenney	So.	
	Branson Bragg Lance Keneley	Jr.	Mathematical and Computational Science Mechanical Engineering		Mitch Leigber	So.	
	Barrett Miller	Sr.	0 0		Jack Leyrer	So.	
	Patrick Fields	Sr. 5th	Mechanical Engineering	•	Jacob Lowe	Fr.	
			Mgmt. Science and Engineering (MS)	•	Kale Lucas	So.	
	Drake Metcalf	Jr.	Political Science		Coco Lukrich	So.	
14	Jacob Mangum-Farrar	5th	Product Design	69		Fr.	
2	Casey Filkins	Jr.	Psychology		Danny McFadden	So.	
6	Elijah Higgins	Sr.	Psychology		Kaz Melzer	Fr.	
	Jason Kaul	Sr.	Psychology		Charlie Mirer	Fr.	
	Caleb Robinson	Jr.	Psychology	1	Jaxson Moi	Fr.	
	Silas Starr	Jr.	Psychology	•	Ari Patu	So.	
	Bradley Archer	Sr.	Science, Tech. and Society	•	Jayson Raines	So.	
9	Colby Bowman	Sr.	Science, Tech. and Society	•	Duke Reeder	So.	
3	Levani Damuni	Sr.	Science, Tech. and Society	0	Mudia Reuben	Fr.	
	Alaka'i Gilman	Jr.	Science, Tech. and Society		Matt Rose	Fr.	
73	Jake Hornibrook	Sr.	Science, Tech. and Society		Sam Roush	Fr.	
	Brandon Jones	Jr.	Science, Tech. and Society		Zach Rowell	Fr.	
	Connor McLaughlin	Jr.	Science, Tech. and Society	20		So.	
	Matthew Merritt	Jr.	Science, Tech. and Society	26		So.	
	Drake Nugent	Sr.	Science, Tech. and Society	1	Kenji Swanson	Fr.	
	Bailey Parsons	Jr.	Science, Tech. and Society	•	Tevarua Tafiti	Fr.	
	E.J. Smith	Jr.	Science, Tech. and Society	•			
6	Nicolas Toomer	Sr.	Science, Tech. and Society	•	Aristotle Taylor	So. So.	
	Lukas Ungar	Jr.	Science, Tech. and Society	•	Shield Taylor		
	Benjamin Yurosek	Jr.	Science, Tech. and Society	26		Fr.	
99	Zephron Lester	Jr.	Sociology	28		Fr.	
	Ricky Miezan	5th	Sociology		Austin Uke	So.	
	Kendall Williamson	5th	Sociology (MA) • Product Design (BS)		Connor Weselman	So.	
	Thunder Keck	6th	Sustainability Science and Practice (MS) • Computer Science (BS)	: 29		Fr.	
10	Spencer Jorgensen	Sr.	Symbolic Systems	36	U	Fr.	
				: 18	Jimmy Wyrick	So.	







# #70 • Jason Amsler

Offensive Tackle
6-5 • 320 • Sophomore
Franklin, Tenn. • Franklin
Undeclared

#### As a Freshman (2021)

· Did not appear

#### **Prior to Stanford**

- · Played at Franklin High School in Franklin, Tenn. for head coach Donnie Webb
- Ranked No. 25 in Tennessee by PrepStar, No. 30 by Rivals and No. 55 by 247Sports
- · No. 62 ranked guard by PrepStar
- · 2020 preseason all-state first team
- Guided 2020 team to the state quarterfinals
- · Blue-Gray All-American Bowl invitee
- · Also competed in basketball and rugby
- 2020 Admiral Lawrence Award winner from NFF of Middle Tennessee
- · National Honor Society
- · NFF Team of Distinction
- · National Merit finalist
- · Williamson County Scholar Athlete of the Year
- · Garnered team academic award as a sophomore, junior and senior

#### Personal

- Son of Jim and Sue Amsler
- · Father played basketball at Vanderbilt
- · Mother played volleyball at University of Texas Arlington
- · Has two sisters, Jillian and Rowan, and one brother, Joey
- Sister, Jillian, plays volleyball at University of Chicago



# #67 • Fisher Anderson

Offensive Tackle 6-6 • 290 • Freshman Franklin, Tenn. • Franklin Undeclared

### **Prior to Stanford**

- A unanimous four star player according to ESPN, 247Sports, Rivals, PrepStar and On3
- Ranked in the top-300 nationally according to Rivals, ESPN, PrepStar and On3, peaking at No.
   223 according to Rivals
- Ranked No. 6 in Tennessee according to ESPN, PrepStar and On3, and No. 12 according to
- One of the top tackles in this year's class, ranking No. 18 by On3, No. 22 by Rivals, No. 23 by PrepStar, No. 24 by ESPN, and No. 25 by 247Sports
- A four year letterwinner in football at Franklin HS
- All-state selection in football as a junior and senior (2020-21)
- 2021 TACA All Mid-State selection
- Two-time Region 7 Offensive Lineman of the Year (2020-21)
- Three-time All Region-7 selection (2019-21)
- Led the Admirals to the TSSAA Division I Class 6A quarterfinals in 2020
- · Also lettered in basketball, wrestling, and track and field
- Led Franklin HS to a district championship and the state tournament in basketball
- Also qualified for the state championships in wrestling and track and field
- US Marine Corps Distinguished Athlete Award
- Placed second at the Tennessee State DECA competition
- Four year FCA leader and one year FCA President
- A two year class president at Franklin HS
- · High school teammate of current Stanford offensive lineman, Jason Amsler

#### Personal

- · Son of Stewart "McGowan" and Teri Anderson
- Has an older sister, Ashlyn, who is on the crew team at Tennessee

- Father is a retired Air Force Lt. Colonel and played basketball at the Air Force Academy
- Uncle played soccer at the Air Force Academy
- · Funded and planned a local disc golf course
- Is interested in studying Philosophy and Religious Studies, Sociology, Psychology, or Management Science and Engineering
- Had traveled to all 50 states before he started high school
- Is a registered Professional Disc Golf Association member
- · Enjoys disc golf, traveling, reading, board games and listening to music
- Born in Nashville, Tenn.



# #87 • Bradley Archer

Tight End
6-3 • 255 • Senior
Livermore, Calif. • Livermore
Science, Technologygy and Society

#### As a Junior (2021)

- · Appeared in 11 games, making four starts
- Had three receptions for 32 yards
- Recorded a six-yard reception against No. 24 UCLA (Sept. 25)
- Had a career long 13-yard reception against No. 3 Oregon (Oct. 2)
- Tied his career long with a 13-yard reception against California (Nov. 20)

### As a Sophomore (2020)

· Played in four games

#### As a Freshman (2019)

- Played in two games, making his debut at Washington State (Nov. 16) eligible to retain year of eligibility due to NCAA redshirt rules
- · Had one catch on the year

### **Prior to Stanford**

- Prepped at Livermore (Calif.) under head coach Terry Butler
- Four-star recruit by 247sports
- Nation's 14th-best tight end by 247sports, 17th by ESPN, 18th by Prepstar and 22nd by Rivals
- California's 39th-best recruit by 247Sports, 52nd by PrepStar, 53rd by 247Sports, 55th by Rivals, 72nd by ESPN
- 2018 team MVP
- · 2018 all-league first team tight end
- 2018 all-league second team middle linebacker
- 2017 all-league first team
- 2017 Cowboy Award
- 2016 all-league honorable mention tight end
- 2016 all-section honorable mention tight end
- 506 yards and eight touchdowns on 31 receptions as a senior
- 98 tackles (16 for loss), three sacks and 15 guarterback hurries as a senior
- 343 yards and four touchdowns on 30 receptions as a junior
- 81 tackles (20 for loss) and two sacks as a junior
- 110 yards and two touchdowns on 10 receptions as a sophomore
- 33 tackles (10 for loss) and one sack as a freshman
- Two-time team captain
- Starting tight end, middle linebacker and long snapper
- Also competed in baseball
- Starting third baseman and clean-up hitter for baseball team
- Three-time North Coast Section Scholar Athlete Award
- 2017 Academic Block Award

#### Personal

- · Son of Sonya and Matt Archer
- Has an older brother, Kyle







# #9 • Aaron Armitage

Edge

6-5 • 260 • Sophomore Ajax, Ontario, Canada • Blair Academy (N.J.) Undeclared

### As a Freshman (2021)

- · Appeared in three games, retains the ability to redshirt
- Made three tackles and a sack on the season
- · Lone sack came in the season finale against Notre Dame (Nov. 27)

#### **Prior to Stanford**

- Played at Blair Academy in Blairstown, N.J. for head coach Greg Bowman
- A four-star recruit ranked No. 114 nationally by PrepStar, No. 128 by Rivals and No. 252 by ESPN
- A consensus top-30 defensive end, ranked No. 8 at strong side by Rivals, No. 12 at strong side by PrepStar, No. 22 by 247Sports and No. 28 by ESPN
- Ranked No. 2 in New Jersey by PrepStar and Rivals, No. 3 by ESPN and No. 6 by 247Sports
- 2019 all-state first team
- 10.5 sacks, 25 tackles for loss and 60 tackles over six games in 2019
- · Also competed in track and field

#### Personal

- · Son of Howard Armitage and Zubeda Kakar
- · Father played football at University of Guelph
- Has one sister, Alexis
- · Entire immediate family is left-handed



# #5 • Wilfredo Aybar

Edge

6-2 • 245 • Sophomore Fall River, Mass. • Cheshire Academy Undeclared

### As a Freshman (2021)

- Two-time Stanford Scout Team Defensive Player of the Week (Week 3- Vanderbilt; Week 5-Oregon)
- Appeared in four games on the season, retains the ability to redshirt

#### Prior to Stanford

- Played at Cheshire Academy in Cheshire, Conn. for head coach David Dykeman
- Ranked No. 12 defensive end in the nation by ESPN
- Ranked No. 8 weakside defensive end in the nation by Rivals
- Ranked No. 11 EDGE in the nation by 247Sports#112 overall player in the nation by ESPN
- Ranked No. 147 overall player in the nation by Rivals
- Consensus No. 1 overall player in Connecticut by ESPN, Rivals and 247Sports
- Also competed in track and field
- Member of honor roll both semesters as a freshman and sophomore, in addition to final semester as a senior

#### Personal

- · Son of Minelly Lugo
- · Has one brother, Derek



# #30 • Elic Ayomanor

Wide Receiver
6-2 • 210 • Freshman
Medicine Hat, Alberta, Canada • Deerfield Academy (Mass.)
Undeclared

#### **Prior to Stanford**

 A top-10 recruit in Massachusetts, ranked No. 4 by 247Sports and On3, No. 5 by ESPN and PrepStar, and No. 9 by Rivals

- The 91st-ranked wide receiver in the Class of 2022 according to On3, No. 98 by PrepStar, No. 110 by ESPN, and No. 120 by 247Sports
- Led Deerfield Academy to a MPAL title
- · Won the NEPSAC Class A Bowl
- · Lettered in track and field and football
- · 2018 Canada West National Champions on Team Alberta
- Ranked No. 8 nationally in U18 Canada in the 200m in 2019

#### Personal

- · Son of Pamela Walcott
- Has an older sister, Jill
- Interested in majoring in biology or management science and engineering
- · Enjoys adventuring, reading and driving
- · Born in Medicine Hat, Alberta, Canada but attended high school in the United States
- Also from Kincaid, a town of less than 200 people



# #23 • David Bailey

Edge

6-3 • 238 • Freshman
Irvine, Calif. • Mater Dei
Undeclared

#### As a Freshman (2022)

• Preseason All-Pac-12 third team (Phil Steele)

#### **Prior to Stanford**

- A unanimous four-star recruit, and the first player left off 247Sport's five-star list
- Ranked No. 33 by 247Sports, No. 66 by PrepStar, No. 50 by On3, No. 66 by PrepStar, No. 79 by Rivals and No. 121 by ESPN
- In California, ranked No. 2 by 247Sports, No. 3 by On3, No. 6 by PrepStar and Rivals and No. 7 by ESPN
- Ranked No. 3 at edge by 247Sports, No. 6 at defensive end by PrepStar, No. 6 at outside linebacker by Rivals, No. 8 at edge by On3 and No. 11 at outside linebacker by ESPN
- Led Mater Dei to a 12-0 season and a victory in the California State Championship Open Division
- Led Mater Dei to a No. 1 national ranking in 2021
- · Named to the all-state first team as a junior
- Selected to the 2022 All-American Bowl
- 2021 California Defensive Player of the Year (Cal-Hi Sports)
- · Trinity League Defensive Player of the Year
- First-team All-Trinity League
- As a senior, made 54 tackles, 20.5 TFLs and 15.5 sacks
- Made 20.5 sacks in his prep career
- Principal's Honor Roll

#### Personal

- Son of Anthony and Monica Bailey
- · Siblings are DJ, Antoinette and Shawn
- · Older brother played football at Harvard
- · Interested in majoring in economics
- Originally born in Orange, Calif.



### #8 • Brendon Barrow

Running Back

5-8 • 182 • Sophomore

Etobicoke, Ontario, Canada • Clearwater International Academy (Fla.)
Undeclared

### As a Freshman (2021)

• Did not appear

- Played at Clearwater Academy International in Clearwater, Fla. for head coach Jesse Chinchar
- The No. 8 all-purpose running back according to 247Sports and No. 24 running back by





#### PrepStar

- · Ranked No. 81 in Florida by PrepStar and No. 86 by 247Sports
- · 2016 Team Ontario U16 MVP
- 2017 Team Canada U16
- · Team Captain as a senior
- Set school's single-season rushing record as a sophomore, rushing for more than 2,000 yards and 20 touchdowns
- 81 carries, 1,007 rushing yards and 16 touchdowns as a junior
- No. 1 running back and No. 5 player overall according to Canada Football Chat
- · Also competed in basketball and track and field
- · Dean's List all four years

#### Personal

- · Son of William and Debra Barrow
- · Has one brother, Will, and one sister, Bree
- Uncle, Breynan Hammons, played football at UNLV
- · Brother played football at Tulsa



# #77 • Logan Berzins

Center/Offensive Guard
6-3 • 295 • Junior
San Diego, Calif. • Cathedral Catholic
Economics

#### **Career Honors**

- 2021 Pac-12 Academic Honor Roll
- · Greg Piers Award Offense (2021)

#### As a Sophomore (2021)

- 2021 Pac-12 Academic Honor Roll
- · Greg Piers Award Offense
- Did not see action

### As a Freshman (2020)

Did not see action

### Prior to Stanford

- Played at Cathedral Catholic High School for head coach Sean Doyle
- Ranked No. 72 in California by PrepStar, No. 128 in the state by 247Sports and No. 163 by ESPN
- 2019 First Team All-CIF San Diego
- 2019 all-Western League
- 2019 Western League Champions
- 2018 Cal-High All-State Junior Team second team
- 2018 all-Western League first team
- 2018 all-CIF San Diego second team
- 2018 CCHS Offensive Lineman of the Year
- 2018 CIF 1AA State Runner-Up
- 2018 Southern California and Western League Champions
- 2017 all-Western League second team
- 2016 CCHS Freshman Defensive Player of the Year
- 2016 Western League Champions
- Earned 10 varsity letters (four in football, three in rugby, two in track & field and one in baseball)
- 2019 CIF Qualifier in shot put and discus
- 2019 CIF San Diego Division II Champions and Western League Champions in track & field
- Member of the National Honor Society and nine-time CIF All-Academic Team honoree
- Recipient of the Msgr. John A. Dickie Award for Freshman Academic Achievement
- Earned Father John Paul Cadden Award for Sophomore Academic Achievement
- Two-time recipient of the Robert E. Bull Trometter Memorial Scholarship
- San Diego Union Tribune Scholar-Athlete and earned Honor Roll recognition every semester

#### Personal

- Son of Alex and Erin Berzins
- Father went to Stanford while mother went to Cal
- Aunt, Aimee (Berzins) Schmitt '89, was an NCAA Champion swimmer for Stanford
- Grandfather, Michael Lawton, was a member of the crew team at M.I.T.
- One side of family is of Latvian heritage while the other side can be traced to the Revolutionary

War and Plymouth Rock

· High school teammate of former Stanford teammate Jake Lynch



# #13 • Ethan Bonner

Cornerback
6-1 • 190 • Fifth Year
The Woodlands, Texas • The Woodlands
Economics

#### As a Senior (2021)

- · Appeared in five games, making four starts at cornerback
- Finished the season with 21 tackles, 15 solo
- · Had six tackles at Oregon State (Nov. 13)
- Career high eight tackles came against Cal (Nov. 20)

### As a Junior (2020)

- · Played in two games with one start
- Totaled eight tackles and one tackle for loss
- Made first career start and finished with a career-high five tackles (four solo) at No. 12 Oregon (Nov. 7)

#### As a Sophomore (2019)

· Did not see action

#### As a Freshman (2018)

- Played in each of the last four games eligible to retain year of eligibility via NCAA redshirt rules
- Made collegiate debut and recorded first career tackle in win over Oregon State (Nov. 10)
- Stanford went 4-0 in games in which he played

#### **Prior to Stanford**

- · Prepped at The Woodlands (Texas) under head coach Mark Schmid
- Nation's 78th-best cornerback by ESPN, 106th by 247Sports
- Texas' 74th-best recruit by PrepStar, 140th by 247Sports, 156th by ESPN
- Five interceptions, 81 tackles, nine passes defended and two forced fumbles during prep career
- 2017 all-district first team
- 2017 all-county first team
- Led team to 2016 7-on-7 state title
- · Also competed in track
- Led team to 2017 track and field state title
- Set 6A state record in 4x200-meter relay
- 2017 Texas High School Coaches Association academic all-state
- 2017 all-district academic team

#### Personal

- Full name is Ethan Kelly Bonner
- · Born in Meridian, Miss.
- Son of Alan and Trisha Bonner
- · Has one sister, Olivia



# #9 • Colby Bowman

Wide Receiver
6-2 • 200 • Senior
Orange, Calif. • St. John Bosco
Science, Technology and Society

#### **Career Honors**

• 2021 Pac-12 Academic Honor Roll

#### As a Junior (2021)

- Pac-12 Academic Honor Roll
- Appeared in nine games





#### As a Sophomore (2020)

· Played in all six games

#### As a Freshman (2019)

· Did not see action

#### **Prior to Stanford**

- Prepped at St. John Bosco (Calif.) under head coach Jason Negro
- · Four-star recruit by 247sports, ESPN and PrepStar
- · Nation's 195th-best recruit by 247Sports, 231st by PrepStar, 245th by ESPN
- Nation's 26th-best wide receiver by 247Sports, 35th by PrepStar, 35th by ESPN, 57th by Rivals
- California's 25th-best recruit by 247sports, 26th by ESPN, 30th by PrepStar, 61st by Rivals
- · PrepStar All-American
- · 2019 Polynesian Bowl
- 2018 All-Trinity League first team
- · 2018 league champions
- 2018 The Opening Finals
- 2016 state champions
- 1,538 receiving yards and 15 touchdowns on 82 receptions (18.8 yards per catch) as a prep
- Also competed in track
- Left high school as school record-holder in the 200 meters (21.47) and 4x100-meter relay
   (40.94)
- 2018 CIF champion in the 200 meters and 4x100-meter relay
- · Track team won 2016 league title

#### Persona

- · Son of Robin and Rich Bowman
- · Has three siblings, Hayley, Kiley and Brady
- · Played seven different sports growing up
- High school teammate of current Stanford teammate Drake Metcalf and former Cardinal Kyle McCombs



# #66 • Branson Bragg

Offensive Guard 6-4 • 315 • Senior

Combine, Texas • Crandall Mathematical and Computational Science

#### Career Accolades

- Freshman All-America second team (The Athletic, 2020)
- All-Pac-12 third team offensive line Phil Steele (2021)
- All-Pac-12 Honorable Mention offensive line Coaches (2021)
- All-Pac-12 Honorable Mention- RG (PFF, 2021)
- 2021 Pac-12 Academic Honor Roll

### As a Senior (2022)

- Preseason All-Pac-12 honorable mention (Media)
- Preseason All-Pac-12 second team (Phil Steele)
- · Preseason All-Pac-12 third team (Athlon)
- · Shrine Bowl Watch List

#### As a Junior (2021)

- All-Pac-12 third team offensive line Phil Steele
- All-Pac-12 Honorable Mention offensive line Coaches
- All-Pac-12 Honorable Mention- RG (PFF)
- Pac-12 Academic Honor Roll
- Made nine starts on the offensive line, seeing time at right guard and right tackle
- · Made three starts at right tackle
- · Suffered a season-ending injury at Oregon State (Nov. 13)

#### As a Sophomore (2020)

- Freshman All-America second team (The Athletic)
- Played in and started all six games at right guard
- Started at right guard and helped protect QB Davis Mills who went 32 for 47 passing for 428 yards and three touchdowns as Stanford beat UCLA 48-47 in double overtime (Dec. 19)

#### As a Freshman (2019)

- Played in and started one game eligible to retain year of eligibility via NCAA redshirt rules
- · Made his collegiate debut and started at right tackle against UCF

#### **Prior to Stanford**

- Prepped at Crandall (Texas) under head coach Joe Dale Cary
- Four-star recruit by 247Sports, ESPN, Rivals and PrepStar
- Nation's 82nd-best recruit by 247Sports, 94th by PrepStar and 152nd by ESPN.
- Nation's second-best center by Rivals, second by PrepStar, fourth by 247Sports and fifth by ESPN
- Texas' 12th-best recruit by 247Sports, 13th by PrepStar, 23rd by ESPN and 26th by Rivals
- PrepStar Dream Team
- 2019 Under Armour All-America Game
- 2018 The Opening Finals
- · All-USA Texas first team (2018)
- District 9-4A offensive line MVP (2018)
- Academic all-state (2018)
- All-state first team (2017)
- District 8-4A Offensive Newcomer of the Year (2016)
- Also competed in track & field
- State champion in the shot put (2018)
- State bronze medalist in the discus (2018)
- State qualifier in the discus (2017)
- Three-time regional champion in the throws
- Placed fourth in the discus for the 13-14 age group at the 2014 USATF National Meet

#### Personal

- Son of Cathe Allen and Darrin Bragg
- Mother played basketball and volleyball, and ran track at Abilene Christian
- Mother appeared on Wheel of Fortune and won
- · Father ran track for national championship team at Abilene Christian
- · Has three siblings, Boston, Beau and Brooklyn
- · All siblings are named after cities, and all have BB initials



# #98 • Zach Buckey

Defensive Line 6-3 • 265 • Sophomore Bakersfield, Calif. • Garces Memorial Undeclared

#### As a Freshman (2021)

• Did not appear

#### Prior to Stanford

- Played at Garces Memorial High School in Bakersfield, Calif. for head coach Paul Golla
- In California, ranked No. 62 by PrepStar and No. 71 by Rivals
- · At weak-side defensive end, ranked No. 44 by PrepStar and No. 81 by 247Sports
- · 2019 all-area
- 2019 all-Southwest Yosemite League
- 10 sacks, 15 tackles for loss, 35 total tackles and one field goal block as a junior
- Top 100 Football Player and Top 15 Male Athlete according to Cal Hi Sports
- Also competed in track and field where he was a 2019 all-area selection
- National Honors Society
- Garces Memorial High School Top Scholar-Athlete
- California Scholarship Federation
- First Honors Recipient all four years
- · Hugh O'Brien Youth Leadership Award
- AP Scholar

#### Personal

- · Son of Jeff and Alissa Buckey
- Father played football at Stanford before embarking on a four-year career in the NFL with the Miami Dolphins and San Francisco 49ers
- Aunt, Mandy Daudel, competed in track and field at California
- Great grandfather, Sheldon Harden, played football at Santa Clara and served as head football coach at Cal Poly
- · Has three siblings, Grant, Quinn and Pierce





- · Has played piano since the age of five
- · Tenth member of his family to play a Division I sport



# #91 • Pat Caughey

Defensive Line 6-5 • 245 • Freshman Essex Fells, N.J. • Delbarton School **Undeclared** 

#### Prior to Stanford

- Ranked No. 18 in New Jersey according to PrepStar, No. 22 by On3, No. 24 by 247Sports, No. 26 by ESPN and No. 27 by Rivals
- Ranked nationally along the defensive line and at tight end . . . Ranked at tight end by On3 (No. 75) and PrepStar (No. 105), at defensive end by ESPN (No. 129) and on the defensive line by 247Sports (No. 162)
- Maxwell Club New Jersey Player of the Year in 2021
- · First-team all-state as a senior
- NJFCA All-State Super 100 in 2021
- · First-team all-county
- First-team All-North Jersey Super Football Conference
- Nominated for the Maxwell Award "Mini-Max" in New Jersey
- · Made 80 tackles with 14 TFL
- · Had nine sacks, three fumble recoveries, six passes deflected with a blocked punt and a
- · Earned a total of 7 letters at Delbarton School
- · Also lettered in basketball and track and field
- · Four-time Honor Roll recipient
- · Played hockey until the seventh grade

#### Personal

- · Son of Pat and Geri Caughey
- · Has four younger siblings: Sheridan, Delaney, Emmett and Caroline
- · Interested in majoring in Human Biology, Aeronautics and Astronautics or Architecture
- · Attended the same high school as current Cardinal, Lukas Ungar
- · Enjoys fishing and spending time with friends and family
- · Born in Livingstone, N.J.



# #47 • Alejandro Chavez

Long Snapper 6-2 • 248 • Freshman West Covina, Calif. • Bishop Amat **Undeclared** 

#### **Prior to Stanford**

- · A three-sport athlete, played football, basketball and baseball for Bishop Amat
- 2021 Mission League Offensive Lineman of the Year
- · Second-team all-league as a junior
- · Led Bishop Amat to the Division 2 quarterfinals
- · Two-time scholar-athlete

#### Personal

- Son of Beatriz and Miguel Chavez
- · Has an older brother, Miguel
- Collects shoes and Funko Pops
- Enjoys building Legos and going to sporting events
- · Interested in majoring in civil or architectural engineering
- · Born in Los Angeles



# #44 • Ernest Cooper

6-4 • 245 • Freshman Arlington, Texas • Martin Undeclared

#### **Prior to Stanford**

- · Ranked as a five-star recruit according to PrepStar, and a four-star recruit according to Rivals, 247Sports, ESPN and On3
- Ranked No. 27 by ESPN, No. 52 by PrepStar, No. 64 by On3 and No. 185 by Rivals
- Ranked No. 8 in Texas by ESPN, No. 10 by PrepStar, No. 14 by On3, No. 28 by Rivals and No. 44
- Ranked No. 5 at defensive end by ESPN, No. 9 on the defensive line by PrePstar, No. 10 at edge by On3, No. 17 at strong-side edge by Rivals and No. 38 on the defensive line by 247Sports
- · Under-Armour All-American
- · Unanimous Defensive Player of the Year
- As a senior was named first team all-district
- · A two-time team captain
- · Three-year varsity starter
- · Made 175 tackles, 40 TFLs, 17 sacks and five pass breakups in his career
- · Also added six forced fumbles with two recoveries, scoring two touchdowns
- · Honor roll recipient

- Son of Telecia and Ernest Cooper III
- · Siblings are Elijah Justin and Erin Jade
- · Interested in majoring in Biomedical Engineering
- · Enjoys playing video games, watching anime and editing videos
- · Born in New Haven, Conn.



# #3 • Levani Damuni

Inside Linebacker 6-2 • 242 • Senior Providence, Utah • Ridgeline Science, Technology and Society

### **Career Accolades**

· Greg Piers Award (2019)

### As a Senior (2022)

- Lott IMPACT Trophy Watch List
- · Butkus Award watch list
- · Preseason All-Pac-12 honorable mention (Media)
- Preseason All-Pac-12 second team (Phil Steele)
- · Shrine Bowl Watch List

### As a Junior (2021)

- Started all 12 games at inside linebacker
- Led the team with 88 tackles, 49 solo, while adding 5.0 TFLs, 2.0 sacks and a QB hurry
- Made at least eight tackles in six games
- Had five tackles, two solo, in the win at No. 14 USC (Sept. 11)
- Tied his career high in tackles with 12 against No. 24 UCLA (Sept. 25)
- Had nine tackles and a sack against No. 3 Oregon (Oct. 2)
- Made 12 tackles with a sack and two TFLs at Washington State (Oct. 16)
- Led the team with 12 tackles against Washington (Oct. 30)
- Had nine tackles with a TFL against Notre Dame (Nov. 27)

### As a Sophomore (2020)

- · Played in all six games and started each of the last four
- Finished second on the team with 42 tackles, adding 1/2 tackle for loss
- · Also had one interception and one fumble recovery
- Had an interception and fumble recovery, both career firsts, at No. 12 Oregon (Nov. 7)
- Compiled nine tackles (three solo) at California in the 123rd Big Game (Nov. 27)
- Posted a game-high 10 tackles (four solo) at Oregon State (Dec. 12)
- Posted a career-high 12 tackles, including six solo, in a double-overtime win at UCLA (Dec. 19)





#### As a Freshman (2019)

- Greg Piers Award, given to Most Outstanding Special Teams Scout Team player
- · Played in one game eligible to retain year of eligibility due to NCAA redshirt rules
- Made career debut against Notre Dame

#### **Prior to Stanford**

- · Served two-vear LDS mission in New Zealand
- · Prepped at Ridgeline (Utah) under head coach Christopher Howell
- Also prepped at Mountain Crest (Utah) under head coach Mark Wooton
- · Four-star recruit by Rivals
- · Nation's 18th-best inside linebacker by PrepStar, 36th by ESPN
- Nation's 23rd-best outside linebacker by 247Sports, 25th by Rivals
- Utah's fifth-best recruit by Rivals, sixth by 247Sports and PrepStar, 10th by Scout, 12th by ESPN
- 732 yards rushing and 12 touchdowns, 342 receiving yards and two touchdowns as a senior
- 63 tackles and 11 sacks as a senior
- 544 rushing yards on 62 carries and six touchdowns, 532 yards on 41 catches and seven touchdowns as a junior
- · 87 tackles, six sacks, one interception, blocked punt returned for a touchdown as a junior
- 350 yards rushing in limited time as a sophomore
- · 2017 Polynesian Bowl
- 2017 Hawk Award
- · 2016 Logan Herald All-Valley Player of the Year
- · 2015 Logan Herald All-Valley Defensive Player of the Year
- · Two-time all-state
- · Two-time all-region
- Also competed in basketball

#### Personal

- · Born in Logan, Utah
- · Full name is Levani Hengehenga Damuni
- Son of Waga and Val Damuni
- Father played football at Utah State
- Father is assistant athletic director for football operations at Utah State
- Mother is a Bay Area native (Millbrae)
- Mother sold wedding ring to pay for children to play football for local Boys and Girls Club
- Has six siblings, Emosi, Junior, Jovesa, Lavinia, Lusiana and Damien
- Uncle, Jack Damuni, played football at BYU
- · Cousin, Weslee Tonga, played football at Utah
- · Cousin, Sonny Tonga Mahe, played volleyball at BYU
- · Cousin, Kalani Tonga, played volleyball at Utah and BYU
- · Enjoys hiking, camping and cooking
- Fijian and Tongan roots
- Both sets of grandparents migrated from South Pacific Islands
- Paternal grandparents helped build the Polynesian Cultural Center in Laie, Hawaii
- Lived in Utah, Tennessee, Arkansas and Colorado growing up
- Related to Brandon Fanaika, Simi Fehoko, and Tangaloa Kaufusi



# #14 • Ashton Daniels

Quarterback
6-2 • 215 • Freshman
Buford, Ga. • Buford
Undeclared

#### Prior to Stanford

- Ranked as the No. 71 recruit in Georgia according to PrepStar, No. 83 by ESPN, No. 90 by 247Sports, No. 95 by On3 and No. 97 by Rivals
- Ranked as the No. 34 pocket passer quarterback in his class by ESPN, and at quarterback is ranked No. 49 by PrepStar, No. 56 by 247Sports and No. 63 by On3
- · Led Buford HS to three state titles in his career
- Threw the game-winning touchdown pass to lead Buford to its third-consecutive state title as a conjunt.
- Three-time GHSA 6A State Championship Game MVP
- Three-time region champions
- Two-time Captain's Award
- · Also lettered in lacrosse
- All-A Roll
- · Principal's Honor Roll

#### Personal

- · Son of Juan and Hadli Daniels
- · Has an older sister, Aubrey, and a young brother, Braylen
- Mother played volleyball at Georgia
- · Father played football at Georgia
- His family has won a combined 11 state championships
- · Intends to major in communication
- · Enjoys golfing, playing video games and spending time with friends and family
- · Born in Atlanta, Ga.



# #0 • Aeneas DiCosmo

Edge 6-2 • 251 • Senior Montclair, N.J. • Bergen Catholic Film Studies

#### **Career Accolades**

• Two-time Pac-12 All-Academic Honor Roll (2020, 2021)

#### As a Junior (2021)

- Pac-12 Academic Honor Roll
- · Stanford Defensive Scout Team Player of the Week (Week 5- Oregon)
- · Appeared in 11 games, making two tackles
- Assisted on a TFL against California (Nov. 20)

#### As a Sophomore (2020)

- Pac-12 All-Academic Honor Roll (2020)
- Played in each of the final two games of the season

#### As a Freshman (2019)

• Played in four games - eligible to retain year of eligibility per NCAA redshirt rules

### **Prior to Stanford**

- Prepped at Bergen Catholic (N.J.) under head coach Vito Campanile
- Four-star recruit by ESPN
- Nation's 29th-best outside linebacker by Rivals, 30th by ESPN
- · Nation's 32nd-best defensive end by 247Sports, 45th by PrepStar
- New Jersey's eighth-best recruit by ESPN, ninth by PrepStar, 12th by 247Sports, 13th by Rivals
- · 2019 Watkins Award finalist
- · 2018 The Opening Finals
- 2018 all-state honorable mention
- 2018 team captain
- 2017 all-county first team
- 2017 all-state second team
- · 2017 state champions
- 23 tackles (five for loss), two sacks and one receiving touchdown in three games as a senior
- 60 tackles (17 for loss), 10 sacks, one interception and one defensive touchdown, and 180 receiving yards for one touchdown on six catches as a junior
- 39 tackles, four sacks, two fumble recoveries in nine games as a sophomore
- · Also competed in football and track and field

#### Persona

- Son of Maia DeRoche and Anthony & LaShada DiCosmo
- Father played football at Boston College and professionally for the Tampa Bay Buccaneers.
- Mother, Maia, ran track at St. John's University
- Has three younger siblings, Phoenix-Orion, Amadeus and Cassiopeia







### #30 • Ese Dubre

Inside Linebacker
6-2 • 242 • Sophomore
Powder Springs, Ga. • McEachern
Undeclared

#### **Career Honors**

• Greg Piers Award - Defense (2021)

#### As a Freshman (2021)

- · Greg Piers Award Defense
- · Stanford Scout Team Defensive Player of the Week (Week 2, USC)
- · Did not see action

#### **Prior to Stanford**

- Played at McEachern High School in Powder Springs, Ga. for head coach Franklin Stephens
- At his position, ranked No. 21 by PrepStar, No. 23 by Rivals, No. 28 by ESPN and No. 38 by 247Sports
- · Ranked No. 35 in Georgia by Rivals and No. 42 by PrepStar
- · Ranked as the top linebacker in Georgia
- · All-county first team linebacker
- Guided team to the 2019 region championship
- Six-time Defensive Player of the Week
- 120 total tackles (80 solo), 10 sacks, three forced fumbles and two interceptions as a senior
- 112 total tackles (84 solo), seven sacks and four forced fumbles as a junior
- Also competed in wrestling and track and field
- · National Honors Society
- · Beta Club

#### Personal

- Son of Jerry and Danita Dubre
- · Has two siblings, Ovie and Ejiro



# #37 • Scotty Edwards

Safety

6-0 • 202 • Freshman Holladay City, Utah • Olympus Undeclared

#### **Prior to Stanford**

- Served on a two-year LDS mission to Johannesburg, South Africa
- Played at Olympus High School for head coach Aaron Whithead
- Has lettered three times in football and once in basketball, while also running track
- Ranked No. 15 in Utah by PrepStar and No. 19 by 247Sports
- The No. 71 athlete in the class by PrepStar and the No. 146 athlete by 247Sports
- 2019 Honorable Mention All-State
- Two-time All-Region (2018, 2019)
- Two-Time Region Champions (2018, 2019)
- · Member of the National Honor Society

#### Personal

- Son of Dave and Jill Edwards
- Father played football at Occidental College
- Has two siblings Amanda and Ryan
- Brother played football at Carnegie Mellon
- Uncle, Mike Sumko, played football at BYU
- Born on Halloween in Boston, Mass.
- · Intends to study management science and engineering or product design
- · A concert pianist whose other hobbies include playing the ukelele, skiing and watching movies



# #19 • Caleb Ellis

Safety
6-0 • 190 • Sophomore
McKinney, Texas • Independence
Undeclared

#### As a Freshman (2021)

- · Appeared in seven games
- Saw action at cornerback and on special teams

#### **Prior to Stanford**

- Played at Independence High School in Frisco, Texas for head coach Kyle Story
- Rated the No. 53 safety by PrepStar, No. 56 by ESPN and No. 94 by 247Sports
- · Guided his team to the 2019 area championship
- 33 tackles, an interception, three pass break-ups and two fumble recoveries as a sophomore
- 84 tackles, two interceptions, five pass break-ups and a forced fumble as a junior
- No. 33 on 2021 SportsDay's top recruits list
- · Also competed in track and field
- · National Honors Society

#### Personal

- Son of Klay Ellis and Courtney Ray Brown
- · Has two sisters, Sophia and Bliss



# #3 • Bryce Farrell

Wide Receiver
5-10 • 180 • Junior
Thousand Oaks, Calif. • Oaks Christian School
Economics

### Career Honors

• 2021 Pac-12 Academic Honor Roll

### As a Sophomore (2021)

- Pac-12 Academic Honor Roll
- Appeared in 11 games with three starts
- Caught 14 passes for 131 yards and a touchdown
- Made his first career start at Vanderbilt (Sept. 18)
- Caught his first career touchdown, a 52-yard catch, against No. 24 UCLA... ended the day with 80 yards on two receptions (Sept. 25)
- · Had three receptions for 53 yards at Washington State (Oct. 16)

#### As a Freshman (2020)

- Played in each of the last three games
- Had two punt returns for six yards

- Prepped at Oaks Christian School and played for head coach Charlie Collins
- · Four-year letterwinner in football
- A four-star recruit ranked No. 267 nationally by ESPN and No. 349 by PrepStar
- Ranked No. 22 in California by ESPN and No. 38 by PrepStar
- Ranked a Top-75 wide receiver by ESPN and PrepStar
- 2017 All-CIF Division II
- Three-time Marmonte League champion in football (2016-18)
- 2017 Division II State Champions in football
- Finished career with 3,080 all-purpose yards and 23 total touchdowns
- 22 catches, 384 all-purpose yards and four touchdowns in three games as a senior in 2019
- 16 catches, 541 all-purpose yards and five touchdowns as a junior in 2018
- 63 catches for 1,775 all-purpose yards and 12 touchdowns as a sophomore in 2017
- 18 catches, 380 all-purpose yards and two touchdowns as a freshman in 2016
- · Also competed in track
- 2017 4x100 State Champions in track





#### Personal

- · Son of Jason and Rhett Farrell
- Has one sibling, Chase
- Filipino heritage grandfather immigrated to the USA from the Philippines to join the U.S.
   Navy during the Vietnam War



## #24 • Patrick Fields

Safety
6-0 • 203 • Fifth Year
Tulsa, Okla. • Union • Oklahoma
Management Science and Engineering (MS)

#### **Career Accolades**

- · 2021 William V. Campbell Award finalist
- · 2021 Wuerffel Trophy finalist
- Two-time CoSIDA Academic All-American (2020- second team, 2021- first team)
- 2021 Jason Witten Collegiate Man of the Year finalist
- Two-time All-Big 12 honorable mention (2019, 2021)
- 2021 Alamo Bowl Defensive MVP
- Two-time CoSIDA Academic All-District (2020-21)
- Three-time Academic All-Big 12 first team (2019-21)
- 2018 Academic All-Big 12 rookie team

#### As a Fifth Year (2022)

- · Wuerffel Trophy watch list
- · Allstate/AFCA Good Works Team nominee
- · Preseason All-Pac-12 third team (Phil Steele)
- · Shrine Bowl Watch List

#### **Prior to Stanford**

- · A three-year starter at Oklahoma
- Graduated with master's degree and bachelors degree in economics
- Appeared in 42 games with the Sooners, totaling 193 tackles with three interceptions
- Helped Oklahoma to a 44-8 record in his career, with three Big 12 titles and two CFP appearances
- Named a team captain for the 2021 season
- Was Oklahoma's second leading tackler in 2021 with 71 tackles as a senior
- Named the Defensive MVP of the 2021 Alamo Bowl
- · Made a team-high eight tackles in the Cotton Bowl victory as a junior
- Started all 10 games he appeared in as a junior, making 45 tackles
- As a sophomore, made 64 tackles, 6.0 TFLs and five pass defenses
- Appeared in six games as a freshman, making 13 tackles

### Personal

- Started "Town Business" a financial literacy seminar for student-athletes
- Collaborated with the Oklahoma Alumni Association to create the Black Wall Street Foundation to provide scholarships to low income students
- One of two players to serve on the NCAA Division I Football Oversight Committee
- Earned both his bachelor's and master's degrees in accounting from Oklahoma



# #2 • Casey Filkins

Running Back
5-11 • 198 • Junior
Lake Oswego, Ore. • Lake Oswego
Psychology

#### **Career Accolades**

- 2021 Pac-12 Academic Honor Roll
- Greg Piers Award (2020)

### As a Junior (2022)

- Preseason All-Pac-12 honorable mention (Media)
- Preseason All-Pac-12 second team (Phil Steele)
- Preseason All-Pac-12 second team (Athlon)

#### As a Sophomore (2021)

- Pac-12 Academic Honor Roll
- Stanford Special Teams Player of the Game (Week 3- Vanderbilt; Week 5- Oregon)
- Appeared in six games
- · Saw time at running back, wide receiver and on the return units
- Had 11 carries for 44 yards and three receptions for 11 yards
- Returned nine punts for 134 yards, with a long of 48
- Missed the final five games with an injury
- Had four carries for 38 yards at Vanderbilt... also returned four punts for 82 yards -- including a 48-yard return at the end of the first half to set up a Cardinal field goal as time expired (Sept. 18)

#### As a Freshman (2020)

- · Greg Piers Award
- · Played in all six games
- · Had one catch while also returning one kick for 20 yards

#### **Prior to Stanford**

- Played at Lake Oswego High School for head coach Steve Coury
- · Lettered four years in football
- Ranked as the consensus No. 1 player in Oregon (Rivals, 247Sports and PrepStar)
- · Ranked as a consensus Top 15 All-Purpose/Athlete (Rivals, 247Sports and PrepStar)
- · 2020 All-American Bowl participant
- 2019 Oregon Gatorade Player of the Year
- Left high school with Oregon state records for career touchdowns, rushing touchdowns, career points, rushing touchdowns in a season, career and season all-purpose yards and career and season rushing yards
- Finished career with 6,786 total yards, 4,596 rushing yards, 100 total touchdowns and 81 rushing touchdowns
- As a senior in 2019, totaled 3,160 yards, 2,500 rushing yards, 45 total touchdowns and 40 rushing touchdowns
- 2019 OSAA 6A All-State
- Two-time Three Rivers League Offensive Player of the Year (2018-19)
- Three-time all-league first team (2017-19)
- Two-time 6A State Championship Game MVP (2018-19)
- 2018 Oregon Prep Player of the Year
- 2018 USA Today First Team running back
- · 2018 OSAA Oregonian 6A Offensive Player of the Year
- 2018 all-state first team
- 2017 all-state second team
- Guided team to 2017 6A State Semifinal Game
- Also competed in basketball and track and field
- Four-year member of the honor roll

#### Personal

- Son of Matt and Jody Filkins
- Father played football at the Air Force Academy and Idaho
- Has two siblings, Luke and Reese
- · Grandfather, Lee Omlid, played football at Washington State
- · Nickname is Moose



# #94 • Anthony Franklin

Defensive Line 6-3 • 267 • Sophomore Phoenix, Ariz. • Pinnacle Undeclared

#### As a Freshman (2021)

- · Appeared in four games, retains the ability to redshirt
- Made four tackles on the season

- Played at Pinnacle High School in Phoenix, Ariz. for head coach Dana Zupke
- Ranked No. 16 in Arizona by PrepStar and No. 25 by both ESPN and 247Sports
- At weak-side defensive end, ranked No. 47 by PrepStar and No. 94 by 247Sports
- · 2020 district Defensive Player of the Year
- 2019 all-region first team





- · 2019 all-district first team
- Helped his team to the 2018 region championship
- · 27 tackles, four sacks, three forced fumbles in 2020
- 47 tackles, nine sacks and a forced fumble in 2019
- Also competed in basketball
- · National Honors Society
- · Spanish Honor Society

#### Personal

- · Son of David and Kerwin Franklin
- · Father played football at Brown
- Uncle, Mark Franklin, played football at Harvard
- · Grandfather, Mike Krofchik, played football at Arizona State
- · Has four brothers, Mac, Cole, Jack and Haydon
- Brother, Mac, plays football at Brown



# #79 • Will Gibson

Center

6-4 • 300 • Sophomore
Dallas, Texas • Highland Park
Undeclared

#### As a Freshman (2021)

· Did not appear

#### Prior to Stanford

- Played at Highland Park High School in Dallas, Texas for head coach Randy Allen
- · Ranked as the No. 21 center by PrepStar
- Guided his team to a pair of district championships in 2019 and 2020
- Two-time all-district first team (2019-20)
- · Also competed in track and field
- National Honor Society

#### Personal

- Son of Dorsey and Alesa Gibson
- Father ran track at Oklahoma State
- Grandfather, Dorsey Gibson, played football at Oklahoma State
- · Grandfather, Gary Gardner, played basketball at Oklahoma City University
- · Has one brother, Grant
- Full name is Dorsey Willard Gibson and is the fourth Dorsey in his family



# #33 • Alaka'i Gilman

Safety

5-9 • 192 • Junior

Laie, Hawaii • Punahou School Science, Technology and Society

#### **Career Accolades**

- 2021 Pac-12 Academic Honor Roll
- Greg Piers Award (2020)

### As a Sophomore (2021)

- Pac-12 Academic Honor Roll
- Appeared in 10 games with two starts
- Had 20 tackles on the season, 13 solo
- Made his first career start, at free safety, against No. 24 UCLA... posted a career-high nine tackles (Sept. 25)

#### As a Freshman (2020)

- Greg Piers Award
- Played in each of the final two games on special teams
- Made one tackle

### **Prior to Stanford**

- Prepped at Punahou School and played for head coach Kale Ane
- Lettered four years in football
- · Ranked as a four-star recruit and No. 335 nationally by PrepStar
- Rated No. 4 in Hawaii by PrepStar, No. 7 by ESPN and No. 8 by 247Sports
- As a safety, ranked No. 28 by PrepStar, No. 34 by 247Sports and No. 35 by ESPN
- Participated in the 2020 Polynesian Bowl
- Three-year starter and two-time team captain, leading team to three consecutive 10-1 records
- Two-time All-InterScholastic League of Hawaii (ILH) first team (2018-19)
- · All-state first team (2018)
- · All-ILH second team (2017)
- All-state honorable mention (2017)
- Totaled more than 50 tackles, two interceptions, two forced fumbles, four fumble recoveries, five pass breakups and one touchdown as a senior in 2019
- Had 42 tackles, seven interceptions, four forced fumbles, two fumble recoveries and two touchdowns in 2018 as a junior
- Registered more than 40 tackles with six pass breakups, one interception, one forced fumble and 2.5 sacks as a sophomore in 2017
- Also competed in basketball and track
- · Member of National Honor Society and Dean's List

#### Persona

- Full first name is Kealakaikulaemaikala
- Son of Asai and Keawe Gilman
- · Father played football at Southern Utah University
- · Has six siblings, Kawelina, Kaena, Alohi, Makana, Nui and Kealoha
- · Sister, Kawelina, played soccer and rugby at Utah Valley University and BYU-Hawaii
- Brother, Alohi, plays for the Los Angeles Chargers
- · The middle of seven children
- Hawaiian descent grandmother is pure Hawaiian
- Attended same high school as former Stanford teammate Jet Toner



# #33 • Arlen Harris

Running Back
5-10 • 195 • Freshman
Wentzville, Mo. • Lutheran St. Charles
Undeclared

- · A consensus four-star recruit, earning the designation from 247Sports, ESPN and PrepStar
- Ranked No. 178 nationally by PrepStar and No. 247 by ESPN
- Ranked No. 4 in Missouri by PrepStar, No. 7 by ESPN, No. 9 by 247Sports, No. 11 by On3 and No. 12 by Rivals
- A unanimous top-40 running back in this year's class, ranked No. 17 by PrepStar, No. 20 by ESPN, No. 30 by 247Sports, No. 31 by Rivals, and No. 32 by On3
- · Led Lutheran St. Charles to a state championship as a senior
- Class AA Offensive Player of the Year (MFCA)
- · Gatorade State Player of the Year finalist as a senior
- Two-time all-state
- · Four-time all-district
- Two-time AAA Player of the Year
- · IAFO Player of the Year
- Four-time all-conference
- Led Lutheran St. Charles to a state title in 2021
- Also led his high school to a pair of conference and district titles
- · Scored 110 touchdowns in his prep career
- 5,309 career rushing yards
- 6,090 career total yards
- Owns school records for career touchdowns, career rushing yards, touchdowns in a single game and touchdowns in a single season
- Three-time Academic All-State
- Three-time AAA Academic Team
- Honor Society MemberCougar Award winner
- Cougai Awaru wiiiile
- Also lettered in track and field





#### Personal

- · Son of Arlen and Heather Harris
- · Siblings are Caeli and Ayden
- · Father played at Virginia and had a five year career in the NFL
- · Uncles, Aaron Harris and Billy Stout Jr., and grandfather, William Harris, played collegiate
- · Cousin is New England Patriots guard, Yasir Durant
- · Has lived in four different states: Missouri, Pennsylvania, Michigan and Florida
- · Enjoys fishing, gaming and reading
- · Interested in majoring in biology or business
- · Born in Abington, Penn.



# #88 • C.J. Hawkins

Tight End 6-5 • 230 • Freshman Tampa, Fla. • Berkeley Prep Undeclared

#### **Prior to Stanford**

- · A four-star recruit by ESPN and On3
- · Ranked No. 283 nationally by On3
- In the state of Florida, ranked No. 36 by On3, No. 38 by 247 Sports, No. 50 by ESPN and No. 70 by PrepStar
- The No. 11 Y-TE in this year's class according to ESPN, and at tight end ranked No. 15 by On3, No. 22 by 247Sports and No. 24 by PrepStar
- · Led Berkeley Prep to its first ever state championship game
- · Two-time first team all-county
- · Two-time Capital City Classic MVP
- · Had eight receptions for 224 yards and five touchdowns
- · Also lettered in basketball, playing at the AAU level
- Did not play football until his junior year of high school
- · Four-time Dean's list honoree
- · Hopes to also play basketball at Stanford

#### Personal

- Son of Christopher Hawkins Sr. and Crystale Alston
- · Has an older sister, Alyssa, and younger siblings: Gabby, Kyler and Kennedy
- Father and uncle and collegiate sport careers
- · Interested in majoring in business and communications
- Enjoys fashion, music, water sports and yoga
- Is Jamaican



# #15 • Stephen Herron

Edae 6-3 • 237 • Senior New Albany, Ind. • Trinity (Ky.) **American Studies** 

#### As a Junior (2021)

- Appeared in eight games with four starts
- Led the team with 3.0 sacks while also making 19 tackles
- Had a sack for a loss of six yards in the season opener against Kansas State (Sept. 4)
- Had seven tackles and a sack at Vanderbilt (Sept. 18)
- Had a sack against No. 24 UCLA (Sept. 25)

### As a Sophomore (2020)

- · Played in six games and started each of the final two
- Totaled 14 tackles, three tackles for loss and one sack
- · Also added a forced fumble
- Career-best seven tackles (two for loss), a sack and first career forced fumble in a doubleovertime win at UCLA (Dec. 19) ... forced fumble came on UCLA's final drive and handed the Cardinal the ball with 1:38 left in regulation - allowing Stanford to drive 72 yards in 1:20 to tie the game at 34 and force overtime ... sealed the victory by breaking through the line and delivering the game-winning rushing stop as UCLA went for two and the win in the second overtime period

#### As a Freshman (2019)

- · Played in three games eligible to retain year of eligibility due to NCAA redshirt rules
- Finished with two tackles and 0.5 tackles for loss

#### **Prior to Stanford**

- · Prepped at Trinity (Ky.) under head coach Bob Beatty
- Four-star recruit by Rivals, PrepStar, ESPN and 247Sports
- Nation's 88th-best recruit by PrepStar, 153rd by 247Sports, 163rd by Rivals and 172nd by ESPN
- Nation's fourth-best weakside defensive end by Rivals, ninth by 247Sports
- · Nation's 10th-best defensive end by Prepstar and 21st by ESPN
- · Kentucky's top-ranked recruit by PrepStar
- Kentucky's second-best recruit by Rivals and ESPN, and third-best by 247Sports
- PrepStar Dream Team
- · Three-time all-state first team (Kentucky)
- Three-time all-area first team (Kentucky)
- · 2018 district and regional champion
- · 2018 The Opening Finals
- Two-time district, regional, semi-state and state champions (2016-17)
- 2016 all-state second team (Indiana)
- 2016 all-area first team (Indiana)
- 84 tackles (59 solo), 36 tackles for loss, 19 sacks, 48 hurries, five forced fumbles, fumble recovery, two blocked kicks as a senior
- 97 tackles (26 solo), 42 tackles for loss, 21 sacks, 42 hurries, three forced fumbles, fumble recovery, two blocked kicks as a junior
- 70 tackles (34 solo), 16 tackles for loss, 10 sacks, 37 hurries, two forced fumbles as a
- 75 tackles (22 solo), 15 tackles for loss, seven sacks, 12 hurries and three blocked kicks as a
- · Also competed in wrestling and track

#### Personal

- · Son of Sherry and Steve Herron
- · Father played football at Centre College



# #52 • Lucas Heyer

Offensive Guard 6-5 • 304 • Freshman Stillwater, Minn. • Hill-Murray School Undeclared

#### **Prior to Stanford**

- · A four-star recruit according to Rivals and PrepStar
- Ranked No. 176 nationally by Rivals and No. 272 by PrepStar
- The top-ranked recruit in Minnesota according to Rivals and PrepStar, the No. 2 recruit by 247Sports and No. 3 by ESPN and On3
- A unanimous top-50 lineman in this year's class, ranked No. 16 at offensive tackle by 247Sports, No. 27 by PrepStar, No. 36 by On3 (interior lineman), No. 44 by Rivals and No. 48 by
- Two-time all-state selection
- Twice named to the Star Tribune's all-metro team
- Named to the Kare-11 all-metro team
- · Minnesota Mr. Football finalist
- · District Player of the Year winner
- District Offensive Lineman of the Year winner
- · Two-time all-district
- Team MVP and Team OL/TE/FB MVP
- · Two-time academic letterwinner
- · Earned a total of five varsity letters in football and track and field

#### Personal

- · Son of Karen and Michael Heyer
- Has an older brother, Jacob, and an older sister, Lauren
- Interested in majoring in political science
- Is the first person in his family to play a collegiate sport
- · Grew up playing hockey, baseball and football
- · Enjoys fishing, gaming, lifting weights, reading, boating and playing ping pong
- Born in Minneapolis, Minn.







# #6 • Elijah Higgins

Wide Reciever 6-3 • 234 • Senior Austin, Texas • Bowie Psychology

#### **Career Accolades**

- All-Pac-12 Honorable Mention- WR (PFF, 2021)
- Two-time Pac-12 Academic Honor Roll (2020, 2021)

#### As a Senior (2022)

- Preseason All-Pac-12 honorable mention (Media)
- · Shrine Bowl Watch List

### As a Junior (2021)

- · All-Pac-12 Honorable Mention- WR (PFF)
- Pac-12 Academic Honor Roll
- Earl Campbell Tyler Rose Award watch list
- Stanford Offensive Player of the Game (Week 5- Oregon)
- Started nine games while making 10 appearances
- Finished the season with a team-high 45 receptions for 500 yards, ranking second on the team in receiving yards
- · Caught four touchdown passes
- Scored his first career touchdown at USC, finishing with five receptions for 67 yards -- both team highs (Sept. 11)
- Had a career day against No. 24 UCLA... crossed the century mark with 103 yards receiving along with a 56-yard touchdown catch (Sept. 25)
- Scored the game-tying touchdown with 0:00 on the scoreboard to force overtime against No. 3
   Oregon . . . ended the game with a career high six receptions for 62 yards (Oct. 2)
- Posted career highs in receptions (7) and receiving yards (110) at No. 22 Arizona State, while scoring a touchdown for the third straight game (Oct. 8)

### As a Sophomore (2020)

- Pac-12 All-Academic Honor Roll
- Played in all six games and made one start
- Was fourth on the team with 15 receptions for 176 yards
- Career and game-high five catches for 37 yards at No. 23 Washington (Dec. 5)
- Matched a career high with five catches for 53 yards at Oregon State (Dec. 12)
- Caught four passes for a career-best 57 yards in a double-overtime win at UCLA (Dec. 19)

#### As a Freshman (2019)

- Played in all 12 games and made one start vs. Cal (Nov. 23)
- · Made one tackle on special teams

#### **Prior to Stanford**

- Prepped at Bowie (Texas) under head coach Jeff Ables
- Four-star recruit by Rivals, ESPN, PrepStar and 247Sports
- Nation's 86th-best recruit by PrepStar, 89th by 247Sports, 112th by ESPN and 119th by Rivals
- Nation's 14th-best wide receiver by PrepStart, 15th by 247Sports, 16th by ESPN and 18th by Rivals
- Texas' 12th-best recruit by PrepStar, 15th by 247Sports, 16th by Rivals and 18th by ESPN
- · PrepStar Dream Team
- · 2019 Polynesian Bowl
- 2018 Under Armour All-America Game
- 2017 all-district first team
- Trustee Award
- African-American Heritage Award
- Watkins Award finalist
- · Also competed in track and basketball

#### Personal

- Born in Florida
- Son of Karon and George Higgins
- · Father played football at University of South Florida
- Has two younger siblings, Kaleb and Bailey



# #78 • Myles Hinton

Offensive Tackle
6-7 • 320 • Junior
John's Creek, Ga. • Greater Atlanta Christian
Human Biology

#### Career Accolades

• Most Outstanding Freshman Award (2020)

#### As a Junior (2022)

• Preseason All-Pac-12 fourth team (Phil Steele)

#### As a Sophomore (2021)

- · Appeared in all 12 games, making nine starts all at right tackle
- Made his first career start at Kansas State (Sept. 4)

#### As a Freshman (2020)

- · Most Outstanding Freshman Award
- Played in four games on special teams and in extra offensive linemen packages primarily

#### Driar to Stanford

- Played at Greater Atlanta Christian School for head coach Tim Hardy
- Consensus five-star recruit ranked No. 14 by ESPN, No. 20 by PrepStar and No. 25 by Rivals
- Consensus Top-10 recruit from the state of Georgia ranked No. 4 by ESPN and PrepStar and No. 6 by Rivals
- Consensus Top-5 offensive tackle in the class ranked No. 3 by ESPN and PrepStar and No. 4 by Rivals
- · Played in the 2020 All-America Bowl
- Two-time all-state honoree
- · 2019 all-county first team
- Helped guide team to four regional championships
- · Also competed in track and field and basketball
- 2018 State Champion in the discus
- Member of the National Honor Society and Beta Club

#### Personal

- Son of Chris and Mya Hinton
- Father played football at Northwestern and in the NFL for 13 seasons, including seven Pro Bowl selections
- Mother played basketball at Northwestern
- · Has one brother, Christopher
- · Brother plays football at Michigan
- Aunt, Anique Whitmore, played basketball at Northwestern
- · Attended the same high school as former Stanford teammate Davis Mills



# #73 • Jake Hornibrook

Offensive Guard
6-5 • 308 • Senior
West Chester, Pa. • Malvern Prep
Science, Technology and Society

#### Career Accolades

• Two-time Pac-12 All-Academic Honor Roll (2020, 2021)

### As a Junior (2021)

- Pac-12 Academic Honor Roll
- Appeared in all 12 games with six starts
- Saw time at right guard

### As a Sophomore (2020)

- Pac-12 All-Academic Honor Roll
- · Played in all six games





#### As a Freshman (2019)

- Played in seven games and started the final six
- · Made first career start (right guard) vs. UCLA

#### **Prior to Stanford**

- Prepped at Malvern (Pa.) under head coach Dave Gueriera
- Nation's 16th-best guard by Rivals, 50th by 247Sports
- Nation's 18th-best tackle by PrepStar, 83rd by ESPN
- Pennsylvania's eighth-best recruit by PrepStar, 10th by Rivals, 13th by ESPN, 19th by 247Sports
- Three-time league champions
- · 2018 all-USA Pennsylvania first team
- 2018 all-southeastern Pennsylvania first team
- · 2018 all-city first team
- 2017 all-state second team
- · 2017 all-Southeastern (Pa.) first team
- · Two-time first-team all-league
- · Also competed in basketball

#### Personal

- Born in Austin, Texas
- · Son of Dawn and Jeff Hornibrook
- Father played football at Temple
- Mother played basketball at Gettysburg
- · Has two older siblings, Alex and Mackenzie
- Brother, Alex, played football at Wisconsin and Florida State
- · Sister, Mackenzie, swam at Penn State
- Uncle, Ben Davis, played baseball in the Major Leagues



# #48 • Benjamin Hudson

Inside Linebacker
6-2 • 214 • Freshman
Las Vegas, Nev. • Bishop Gorman
Undeclared

#### Prior to Stanford

- Ranked No. 10 in the state of Nevada by PrepStar, No. 14 by 247Sports, No. 15 by On3 and No. 17 by ESPN
- At linebacker, ranked No. 87 by PrepStar, No. 96 by On3, No. 116 by 247Sports and No. 135 by ESPN (OLB)
- Led Bishop Gorman to a state title
- All-League selection
- Made 47 tackles with four sacks and six QB hurries
- · Also lettered in bowling and track and field
- National Honor Society
- · National Spanish Honor Society
- National Society of High School Scholars

#### Personal

- Son of Trevor and Wynter Hudson
- · Younger brothers are Jaylen and Jayden
- Interested in majoring in business
- Enjoys hiking
- Lived overseas
- Born in San Antonio, Texas



# #5 • John Humphreys

Wide Receiver
6-5 • 209 • Junior
Newport Beach, Calif. • Corona del Mar
Economics

### **Career Honors**

• Pac-12 Academic Honor Roll (2021)

#### As a Junior (2022)

· Wuerffel Trophy watch list

#### As a Sophomore (2021)

- Pac-12 Academic Honor Roll
- · Appeared in eight games with five starts
- Hauled in 21 receptions for 287 yards and one touchdown
- Averaged 13.7 yards per receptions
- Had a career-high 53 yards off three receptions against Kansas State, converting a third down with a 20 yard catch (Sept. 4)
- Caught three passes for 40 yards in the win at No. 14 USC (Sept. 11)
- Scored the game-winning touchdown in overtime against No. 3 Oregon . . . ended the day with 53 receiving yards (Oct. 2)
- · Converted a two-point conversion against California (Nov. 20)

### As a Freshman (2020)

- · Played in all six games
- Made three catches for 43 yards
- Recorded his first career reception, a six-yard catch, at California in the 123rd Big Game (Nov. 27)
- Caught one pass for a career-long 30 yards at Oregon State (Dec. 12)

- Played at Corona Del Mar High School for head coach Dan O'Shea
- Unanimous four-star recruit ranked No. 76 by PrepStar, No. 86 by 247Sports, No. 113 by Rivals and No. 248 by ESPN
- Consensus top 20 recruit from California rated No. 9 by 247Sports, No. 13 by PrepStar, No. 15 by Rivals and No. 19 by ESPN
- Ranked No. 14 at wide receiver by 247Sports, No. 15 by PrepStar, No. 22 by Rivals and No. 38 by ESPN
- Left high school as California's all-time leader in career touchdowns with 78 and school's all-time leader for touchdowns in a season (32 in 2019) - matching the Orange County singleseason record
- 2020 Polynesian Bowl participant
- 2020 All-American Bowl participant
- · Three-time team captain
- Won 2019 CIF Division 1-A State Championship with 16-0 record
- · 2019 MaxPreps All-American second team
- Two-time Sunset Conference Most Valuable Player (2018-19)
- 2019 CDM Most Valuable Player
- 2018 Orange County Register Male Competitor of the Year
- Two-time all-state first team (2017-18)
- 2018 all-county first team
- 2018 CIF Southern Section Offensive Player of the Year
- 2018 Daily Pilot Dream Team Player of the Year
- 2017 all-CIF Southern Section
- 2017 all-Pacific Coast League
- 2017 Pacific Coast League Defensive MVP
- 2017 Daily Pilot Dream Team Co-All-Purpose Player of the Year
- Left high school as CDM's all-time leader in scoring for career (468) and season (192 in 2019)
- Finished prep career as CDM's all-time leader in yards for a career (5,118), season (2,001 in 2019) and game (279)
- Left high school as CDM's all-time leader in receptions for career (287), season (111 in 2019) and game (13)
- Had 111 receptions for 2,001 yards and 32 touchdowns as a senior in 2019
- Totaled 103 receptions for 1,783 yards and 28 touchdowns, to go with 30 tackles, as a junior in 2018
- Caught 55 passes for 1,100 yards and 16 touchdowns while adding 72 tackles as a sophomore
  in 2017
- Registered 18 receptions for 234 yards and two touchdowns as a freshman in 2016
- Also competed in basketball
- Named 2018 Co-MVP of the Sunset League in basketball
- 2018 all-PCL first team in basketball
- National Football Foundation Scholar-Athlete Award





#### Personal

- · Son of Brad and Wendy Humphreys
- · Father played football at Stanford and lettered from 1985-87
- Mother played volleyball at Stanford from 1984-87 and is in the Stanford Hall of Fame
- · Has three siblings, Kelsey, Ben and Ashley
- Sister, Kelsey, played volleyball at Stanford from 2013-16 and won a National Championship in 2016
- Brother, Ben, played football at Duke
- Aunt, Kari Rush, played volleyball at Stanford from 1980-83
- · Aunt, Jennifer Rush, played field hockey at Washington State
- · High school teammate of former Stanford teammate Kyle Petrucci



### #34 • Evan Jackson

Cornerback
5-9 • 175 • Sophomore
McDonough, Ga. • Eagle's Landing
Undeclared

#### As a Freshman (2021)

· Appeared in three games, retains the ability to redshirt

#### **Prior to Stanford**

- Played at Eagle's Landing High School and also at Woodland High School for head coach Antonio Andrews
- Lettered in football (four years), track (three years) and cross country (two years)
- Earned GHSA 5A Region Athlete of the Year in 2020
- Finished third in the 400 meters and seventh in the 200 meters in the 2019 state championship
- Helped his 4x400-meter team to the state championship in 2019
- Was Class President from 9th through 11th grade
- Advanced to the state science fair and was a member of the English National Honors Society and Science National Honors Society

#### Persona

- Son of Antaures and Cara Jackson
- Has four siblings: Mahogany, Betty, Antaures and Alec



# #25 • Brandon Jones

Cornerback
5-9 • 190 • Junior
Lomita, Calif. • Narbonne
Science, Technology and Society

### As a Sophomore (2021)

Saw action in three games

### As a Freshman (2020)

· Did not see action

#### **Prior to Stanford**

- Played at Narbonne High School for head coach Joe Aguirre
- A four-star recruit according to Rivals and PrepStar
- A consensus top 40 player out of California ranked No. 30 by PrepStar, No. 34 by Rivals and No. 40 by 247Sports
- A top 35 cornerback ranked No. 28 by Rivals, No. 29 by PrepStar and No. 34 by ESPN
- · All-state second team (2018)
- All-area first team (2018)
- All-city first team (2018)
- 2017 MaxPreps Sophomore All-American second team
- All-Tri-Valley first team (2017)
- 2016 MaxPreps Second Team Freshman All-American
- Missed his senior season in 2019 due to injury
- Registered 57 tackles, two interceptions, eight passes defended, two sacks, one forced fumble and had one touchdown as a junior in 2018
- Totaled 50 tackles, three interceptions, eight passes defended, 283 all-purpose yards and three total touchdowns as a sophomore in 2017

- Posted 40 tackles, three interceptions and seven passes defended in 2016 as a freshman
- Helped team to 2017 Open Division City Championship and 2016 CIF Championship
- · Also competed in basketball
- · Member of the Principal's Honor Roll as both a sophomore and junior

#### Persona

- · Son of Dovle and Brinna Jones
- Mother was a background dancer in both Michael Jackson and Janet Jackson videos
- Has three siblings, Doyle, Raylauni and Keziah



# #32 • Donovan Jones

Tight End 6-3 • 235 • Freshman Eagle, Idaho • Eagle Undeclared

#### **Prior to Stanford**

- The No. 8 player in the state of Idaho according to to PrepStar, No. 28 by 247Sports
- At tight end, ranked No. 82 by PrepStar and No. 146 by 247Sports
- Earned seven letters in football (3) and basketball (4)
- First-team all-conference at tight end and punter
- · As a senior, caught 52 passes for 794 yards and seven touchdowns
- · Second-team all-conference in basketball
- · Seven-time all-academic
- Honor roll

#### Personal

- Parents are Dale and Audrey Jones
- Older siblings are Derek and Adrianna Jones
- Derek played tight end at Davidson
- · Lived in Singapore for a year
- Enjoys hiking and being outdoors
- Interested in majoring in international relations and Pre-Law
- Born in nearby Boise, Idaho



# #10 • Spencer Jorgensen

Inside Linebacker 6-3 • 229 • Senior Provo, Utah • Provo Symbolic Systems

#### Career Accolades

• Two-time Pac-12 All-Academic Honor Roll (2020, 2021)

### As a Junior (2021)

- Pac-12 Academic Honor Roll
- · Saw action in 11 games at linebacker and special teams
- Made four tackles

#### As a Sophomore (2020)

- Pac-12 All-Academic Honor Roll
- Played in three games
- Made one tackle

### As a Freshman (2019)

- Played in 10 games on special teams
- Recorded first career punt block, which led to a Brycen Tremayne recovery in the end zone and a Stanford touchdown, vs. UCLA

- · Served a two-year LDS mission in Thailand
- Prepped at Provo (Utah) under head coach Tony McGeary
- All-state honorable mention (2016)
- Team MVP (2016)





- · Academic all-state (2016)
- · 2016 U.S. Marines Scholar Athlete Award
- · All-region (2015)
- Academic all-region (2014)
- · 3,101 passing yards, 711 rushing yards and 33 total touchdowns as a senior
- Three interceptions as a defensive back as a sophomore and junior
- Also competed in basketball

#### Personal

- · Son of Kristen and Rick Jorgensen
- · Has four siblings, Paden, Hannah, McKinley, Tess



# #68 • Max Kalny

Offensive Guard
6-4 • 298 • Junior
Lenexa, Kan. • St. James Academy
Aeronautics & Astronautics

#### Career Accolades

• Pac-12 Academic Honor Roll (2021)

#### As a Sophomore (2021)

- Pac-12 Academic Honor Roll
- Stanford Offensive Scout Team Player of the Week (Week 5- Oregon)
- Did not see action

#### As a Freshman (2020)

· Did not see action

#### Prior to Stanford

- · Played at St. James Academy for head coach Tom Radke
- Ranked No. 10 in the state of Kansas by PrepStar and No. 22 by 247Sports
- Ranked as the No. 67 offensive guard in the class by PrepStar
- 2019 Semper Fidelis All-American
- All-state first team (2019)
- All-Eastern Kansas League first team (2019)
- · Also competed in basketball and rugby
- Member of the National Honor Society and Science National Honors Society
- · Kansas Honors Scholar

#### Personal

- Son of Jim and Kathleen Kalny
- Has two siblings, Morgan and Nick



# #43 • Joshua Karty

6-2 • 207 • Junior
Burlington, N.C. • Western Alamance
Computer Science

#### **Career Honors**

- All Pac-12 third team PFF (2021)
- Pac-12 Academic Honor Roll (2021)
- Phil Moffat Award

### As a Sophomore (2021)

- All-Pac-12 third team PFF
- Pac-12 Academic Honor Roll
- · Phil Moffat Award
- Stanford Special Teams Player of the Game (Week 3, Vanderbilt)
- Appeared in 11 games as Stanford's primary place kicker and kickoff specialist
- Scored 57 points, going 10-of-15 on field goals and a perfect 27-of-27 on PATs
- All five of his misses were from 40+ yards, with four being from 50+ yards
- Averaged 63.5 yards per kickoff, with 33 of his 44 kickoffs being for touchbacks

- Was 6-for-6 on PATs in the win at No. 14 USC (Sept. 11)
- Was 2-for-2 on field goals -- long of 46 -- at Vanderbilt for his first career field goal . . . went 5-for-5 on PATs (Sept. 18)
- Kicked a 45-yard field goal against No. 24 UCLA, adding five touchbacks on five kickoffs (Sept. 25)
- Scored seven points (1-1 FG; 3-3 PAT) including the game-tying PAT with 0:00 on the scoreboard to force overtime (Oct. 2)
- Made a career long 51-yard field goal at Washington State, finishing with a career high 11 points - 3-3 FG, 2-2 PAT (Oct. 16)

#### As a Freshman (2020)

- · Played in one game
- · Kicked off one time for 63 yards

#### **Prior to Stanford**

- · Prepped at Western Alamance High School and played for head coach Jeffrey Snuffer
- Ranked as the consensus No. 1 kicker in the 2020 class
- Participated in the 2020 Under Armour All-America Game and the 2019 Shrine Bowl of the Carolinas
- Two-time all-state (2018-19)
- Three-time all-conference (2016, 2018-19)
- Totaled 219 touchbacks, the most in school history
- Made 24 consecutive field goals from 45 yards and in
- · Set his school record with a 52-yard field goal
- Was 16-of-21 on field goals with a long of 45 yards, made 44-of-47 PATs, totaled 65 touchbacks on 70 kickoffs, punted 35 times with an average of 44.8 yards per attempt, including 14 inside the 20 during his senior season in 2019
- Made 12-of-14 field goals with a long of 52 yards, was 52-of-53 on PATs, recorded 78 touchbacks on 80 kickoffs as a junior in 2018
- Was 1-for-2 on field goals as a sophomore in 2017, while making 15-of-15 PATs and totaling 49 touchbacks on 74 kickoffs
- Connected on 3-of-5 field goals while making 26-of-27 PATs as a freshman in 2016 and totaled 27 touchbacks on 59 kickoff attempts
- Also competed in track, tennis and swimming
- Three-time all-conference academic (2017-19)
- Was Junior Marshall and earned honor roll every semester

### Personal

- · Son of Joel and Valerie Karty
- Father was a rower at Stanford and received his PhD in physical and organic chemistry from the university
- Mother broke news of being pregnant with Joshua to father at Stanford Stadium
- Has one brother, Jacob
- Brother is a State Champion in soccer and World Champion for robotics
- Founder and President of his high school's ping pong club



# #80 • David Kasemervisz

Wide Receiver
6-0 • 203 • Sophomore
Sugar Land, Texas • Fort Bend Christian
Undeclared

#### Career Honors

• Greg Piers Award- Special Teams (2021)

### As a Freshman (2021)

- Greg Piers Award Special Teams
- · Stanford Scout Team Special Teams Player of the Week (Week 2, USC)
- Appeared once on special teams at Washington State (Oct. 16)

- Played at Fort Bend Christian Academy in Sugar Land, Texas for head coach Jordan Black ... also attended Clements High School and played for Bobby Darnell
- Helped 2020 squad to school's best season as a senior, reaching the quarterfinals of the playoffs
- · Posted 1,096 yards and 16 touchdowns as a senior





- · 2018 Offensive Newcomer of the Year
- · 2018 all-district first team
- · Also competed in basketball and track and field
- · 2018 Field Event Athlete of the Year in track and field
- Finished first in the 15-16 boys decathlon at the 2018 USATF Region 12 (Texas) meet, setting a
  meet record with score of 5.424
- Placed sixth at the 2018 USATF National Junior Olympics in 15-16 decathlon
- National Merit Commended
- · Three-time academic all-district

#### Personal

- Son of Bill and Laura Kasemervisz
- · Has three brothers, Michael, Paul and Andrew, and two sisters, Maria and Kathryn
- · Grandfather, Richard Mize, played basketball at Oklahoma
- · Aunt, Deborah Mize, played basketball at St. Edwards University



### #96 • Jacob Katona

Defensive Line
6-4 • 272 • Sophomore
Birmingham, Ala. • Oak Mountain
Undeclared

### As a Freshman (2021)

· Did not see action

#### Prior to Stanford

- · Played at Oak Mountain High School for coach Cris Bell
- Played football and baseball, earning two letters in football
- Totaled 64 tackles, 7.5 sacks, two forced fumbles, two fumble recoveries, two pass deflections and a blocked field goal his senior year
- Member of the National Honor Society, Mu Alpha Theta, Rho Kappa, the Spanish Honor Society, English Honor Society and Science Honor Society

#### Personal

- Son of Steven and Brandy Katona
- Has two sisters, Maddie and Sarah
- Father played baseball at Alabama Southern
- · Sister, Maddie, plays softball for Dartmouth



## #22 • Jason Kaul

Inside Linebacker 6-3 • 225 • Senior Ham Lake, Minn. • Blaine Psychology

#### **Career Accolades**

- Two-time Pac-12 All-Academic Honor Roll (2020, 2021)
- The Chris Draft Commitment to Community Outreach Award (Defense)

#### As a Junior (2021)

- Pac-12 Academic Honor Roll
- The Chris Draft Commitment to Community Outreach Award (Defense)
- Appeared in 10 games
- Made a solo tackle

### As a Sophomore (2020)

- Pac-12 All-Academic Honor Roll
- · Played in two games

#### As a Freshman (2019)

· Did not see action

### **Prior to Stanford**

- Prepped at Blaine (Minn.) under coaches Ben Geisler and Mike Law
- Team captain as a senior

- 2018 Minnesota Vikings all-state team
- · AP All-State First-Team Defense
- USA Today All-Minnesota Second-Team Defense
- Kare 11 All-Metro First Team
- Star Tribune All-Metro First Team
- · 2018 North Metro Defensive Player of the Year
- · 2018 Minnesota Football All-Star Game
- · Two-time all-district
- 2018 defensive team MVP
- · 2018 conference champions and state semifinalists
- 71 tackles, five interceptions, three forced fumbles, three fumble recoveries, four touchdowns and 377 total yards as a senior
- 55 tackles, one interception, three sacks, 3.0 TFL, two forced fumbles and one fumble recovery
  as a junior
- · Also competed in baseball and basketball
- · 2018 conference champions and state semifinalists in baseball
- 2018 Minnesota Basketball All-Star Game
- Two-time unanimous all-conference in basketball
- · Pitched a no-hitter during his junior baseball season
- Averaged 18 points, seven rebounds and three assists during senior basketball season
- · All-state academic team in football and basketball

#### Personal

- Son of Nichelle and Scott Kaul
- Father played baseball at the University of Northern Iowa
- · Has two siblings, one older, Jared, and one younger, A.J.
- Uncle, Ryan Bowen, played basketball at Iowa and spent 10 years in the NBA (Denver, Houston, New Orleans)



# #11 • Thunder Keck

Edge
6-2 • 245 • Sixth Year
Northfield, N.H. • Hotchkiss (Conn.)
Sustainability Science and Practice (MS) • Computer
Science (BS)

### Career Accolades

- Three-time Pac-12 Academic Honor Roll (2019-21)
- Pac-12 All-Academic honorable mention (2018)

### As a Fifth Year (2021)

- Pac-12 Academic Honor Roll
- Appeared in five games

### As a Senior (2020)

- Pac-12 All-Academic Honor Roll
- Played in and started each of the first five games
- Finished with nine tackles and one tackle for loss
- Made first career start and finished with three tackles (two solo) at No. 12 Oregon (Nov. 7)

#### As a Junior (2019)

- Member of Pac-12 Fall Academic Honor Roll
- Played in 10 games
- · Finished with three tackles and one forced fumble

### As a Sophomore (2018)

- Pac-12 All-Academic honorable mention
- · Played in 11 games
- Made collegiate debut in season opener vs. San Diego State (Aug. 31)

#### As a Freshman (2017)

· Did not see action

- · Prepped at Hotchkiss (Conn.)
- Six sacks, two passes defended, two forced fumbles, one fumble recovery in only six games as a prep
- · Also competed in track





- · Track team captain
- 4x100m anchor at 2016 Penn Relays
- Four-time Vermont all-star

#### Personal

- Born in Mission Viejo, Calif.
- · Full name is Thunder Justice Keck
- Son of Eric and Beth Wacome Keck
- Father played football at Saddleback and Columbia
- · Has three siblings, Zion, Phoebe and Zachri
- · Sister, Zion, rowed at Michigan State



# #17 • Kyu Blu Kelly

6-1 • 188 • Senior Las Vegas, Nev. • Bishop Gorman Communication

#### **Career Accolades**

- All-Pac-12 second team defensive back Coaches, Phil Steele (2021)
- All-Pac-12 honorable mention PFF (2021)
- All-Pac-12 honorable mention Coaches (2020)
- PFF Team of the Week & Play of the Week (Sept. 4, 2020)
- Pac-12 Defensive Player of the Week (Sept. 11, 2021)
- Gundelach Award (2021)

#### As a Senior (2022)

- · Thorpe Award watch list
- Bronko Nagurski Trophy watch list
- Bednarik Award watch list
- Preseason All-America fourth team (Phil Steele)
- Preseason All-Pac-12 first team (Media)
- Preseason All-Pac-12 first team (Phil Steele)
- Preseason All-Pac-12 first team (Athlon)
- Shrine Bowl Watch List

### As a Junior (2021)

- All-Pac-12 second team defensive back Coaches, Phil Steele
- · All-Pac-12 honorable mention PFF
- PFF Team of the Week & Play of the Week- Sept. 4
- Pac-12 Defensive Player of the Week (Sept. 11, 2021)
- Gundelach Award
- Stanford Defensive Player of the Game (Week 2, USC)
- Appeared in 11 games, making 11 starts
- Finished sixth on the team with 58 tackles
- Led the Pac-12 and ranked 20th nationally with 12 passes defended two interceptions, 10 deflections
- Intercepted a pass in the endzone for his second career interception against Kansas State earning play and team of the week honors from Pro Football Focus (Sept. 4)
- Had a career day in the win at No. 14 USC... scored his first touchdown on a 31-yard interception -- the first pick-6 by a Stanford player since Nov. 4, 2017 -- while breaking up four passes and making seven tackles (Sept. 11)
- Had two pass breakups and eight tackles -- tied for his career high -- at Vanderbilt (Sept. 18)
- Had two pass break-ups and forced a fumble against Washington (Oct. 30)
- Recovered a fumble and broke up a pass against California (Nov. 20)

### As a Sophomore (2020)

- All-Pac-12 honorable mention (Coaches)
- Played in and started each of the final five games of the season
- Totaled 20 tackles and one pass breakup
- Managed a career-best eight tackles (seven solo) in the victory at California in the 123rd Big Game (Nov. 27)

### As a Freshman (2019)

- Played in 12 games and started each of the final nine games
- Totaled 35 tackles with 1.5 tackles for loss and a sack
- · Added five pass breakups, one quarterback hurry and one interception

 Recorded the first two pass breakups and first interception of his career vs. No. 15 Washington (Oct. 5)

#### **Prior to Stanford**

- Prepped at Bishop Gorman (Nev.) under head coach Kenny Sanchez
- Nation's 48th-best cornerback by PrepStar, 56th by ESPN and 58th by 247Sports
- · Nevada's third-best recruit by PrepStar, third by 247Sports, fourth by Rivals, fifth by ESPN
- · 2018 all-state first team defense
- 2018 all-league first team cornerback and defensive MVP
- · 2017 all-state second team defense
- 2017 all-league first team cornerback
- 23 tackles (18 solo), one interception, three pass breakups, two blocked kicks, 174 receiving yards and one touchdown as a senior
- 18 tackles (11 solo), four interceptions and four pass breakups as a junior
- Two-time state champions (2017-18)
- · Also competed in track
- 2017 all-state track and field
- · 2017 track and field team MVP

#### Personal

- · Son of Lisa and Brian Kelly
- Father played at USC and 11 years professionally for the Tampa Bay Buccaneers (1998-07) and Detroit Lions (2008)
- · Has no middle name
- · Has two siblings, Brilan and Kiaran
- Left leg is longer than his right leg



# #92 • Lance Keneley

Edge 6-4 • 252 • Junior Mission Viejo, Calif. • Mission Viejo Mechanical Engineering

#### Career Accolades

- Pac-12 Academic Honor Roll (2021)
- Greg Piers Award (2020)

### As a Sophomore (2021)

- Pac-12 Academic Honor Roll
- · Appeared in 10 games making one start
- Made seven tackles with one QB hurry
- Made his first career start against California (Nov. 20)

### As a Freshman (2020)

- Greg Piers Award
- Made his career debut at UCLA

- · Played at Mission Viejo High School for head coach Chad Johnson
- · Also competed in wrestling and track
- Ranked as the No. 55 recruit in California by Rivals and 247Sports, No. 68 by PrepStar
- Ranked as the No. 20 strong side defensive end by 247Sports, the No. 34 weak side defensive end by Rivals and the No. 38 defensive end by PrepStar
- 2019 all-state second team
- Two-time all-league first team (2018-19)
- 2019 all-Los Angeles Times
- 2019 all-Orange County
- Two-time Defensive Most Valuable Player (2018-19)
- 2018 all-Orange County second team
- 2017 all-league second team
- Two-time South Coast League champions (2017, 2019)
- Finished with 48 tackles (19 for loss), 13 sacks, one forced fumble, three fumble recoveries and one field goal block as a senior in 2019
- Had 60 tackles (14 for loss), 10 sacks, one forced fumble, one fumble recovery and one blocked field goal in 2018 as a junior
- Had 39 tackles (six for loss), 4.5 sacks and one pass breakup in 2017 as a sophomore
- Four-Year Scholar-Athlete Award recipient





#### Personal

- · Son of Matthew Keneley and Antoinette Thomas
- Father played football at USC and had a professional career which spanned the NFL, XFL and Arena League
- · Mother played volleyball at USC
- · Has one brother, Hunter
- Hunter plays football at Brown
- Uncle, Todd Keneley, played football at USC
- Uncle, Clay Hattabaugh, played football at USC
- Has multiple family connections to Stanford, including his great uncle, great grandfather and cousin who all received degrees on The Farm



# #13 • Emmet Kenney

Kicker
6-2 • 197 • Sophomore
Fargo, N.D. • Shanley
Undeclared

#### As a Freshman (2021)

- · Appeared once on the season as the place kicker
- Scored his first career point on a PAT against No. 22 Arizona State (Oct. 8)

#### **Prior to Stanford**

- Played at Shanley High School in Fargo, N.D. for head coach Troy Mattern
- Two-time North Dakota Special Teams Player of the Year (2019-20)
- Helped his team to the 2018 state championship
- · Five-star kicker according to Kohl's Kicking Camps
- Kohl's Kicking Camps No. 21 kicker in the nation
- Finished 14th out of a field of 500+ in field goal charting at Kohl's National Scholarship Camp in July 2020
- Left high school as state record-holder for longest field goal (58 yards) and most touchbacks
- Finished prep career as school's all-time leading scorer (101 points)
- Made three field goals of 50-plus yards, including the state-record 58-yard kick and two 50-yard kicks in one game, in 2020
- Finished his senior year with five field goal makes, 30 touchbacks and was 31 of 31 in PATs
- Went 8 of 12 on field goals with a long of 43 yards, 23 of 25 in PATs, amassed 20 touchbacks, and averaged 37 yards per punt in 2019
- · Also competed in basketball, track and soccer
- · National Honors Society
- · Honor Roll all four years

#### Personal

- Son of Emmet and Diane Kenney
- Has three siblings, John, Sophie and Will
- Brother, John, graduated from Stanford Law School, while Will is a Stanford alumnus and is currently working on a Masters degree at Stanford
- · Sister, Sophie, played basketball at Augustana



# #32 • Mitch Leigber

6-1 • 207 • Sophomore Laguna Hills, Calif. • Laguna Hills Undeclared

### As a Freshman (2021)

- Appeared in two games
- Made a tackle against Vanderbilt (Sept. 18)

#### Prior to Stanford

- $\bullet \ \ \mathsf{Played} \ \mathsf{at} \ \mathsf{Laguna} \ \mathsf{Hills} \ \mathsf{High} \ \mathsf{School} \ \mathsf{in} \ \mathsf{Laguna} \ \mathsf{Hills}, \ \mathsf{Calif.} \ \mathsf{for} \ \mathsf{head} \ \mathsf{coach} \ \mathsf{Mike} \ \mathsf{Maceranka}$
- Ranked as a four-star recruit and No. 350 nationally by PrepStar  $\,$
- A unanimous top-40 safety, ranked No. 29 by PrepStar, No. 38 by 247Sports and No. 38 by Rivals and ESPN
- Rated No. 36 in California by Rivals, No. 38 by PrepStar, No. 43 by 247Sports and No. 46 by FSPN

- 2019 all-CIF Southern Section
- 2019 all-Orange County first team defensive back
- · 2019 Team Captain
- Two-time Team MVP (2018-19)
- · 2019 Sea View League Defensive Player of the Year
- 2018 all-Sea View League first team
- 2020 season postponed due to COVID-19 global pandemic
- 963 rushing yards, 510 receiving yards, 24 touchdowns, four interceptions, a forced fumble and 125 tackles as a junior in 2019
- 616 rushing yards, 314 receiving yards, 10 touchdowns, one interception and 61 tackles in 2018
- · Principal's Honor Roll
- Scholar Athlete Award all four years

#### Personal

- · Son of Chris and Alison Leigber
- Father played football at Chico State
- · Has two brothers, Ross and Troy



# #99 • Zephron Lester

Defensive Line
5-11 • 290 • Junior
Far Rockaway, N.Y. • Christ the King
Sociology

#### Career Accolades

· Pac-12 Academic Honor Roll

#### As a Sophomore (2021)

- Pac-12 Academic Honor Roll
- · Did not see action

#### As a Freshman (2020)

Did not see action

### **Prior to Stanford**

- · Played at Christ the King for head coach Jason Brown
- · Also competed in track and field
- Ranked No. 12 in New York by PrepStar and No. 23 by 247Sports
- Two-time CHSFL All-League Defense (2018-19)
- Executive board member of the National Honor Society
- Four-time Academic Excellence Award and honor roll student

#### Personal

- Son of Damien and Ayola Lester
- Father immigrated from Trinidad and mother immigrated from Guyana
- Has four siblings, Zaire, Avery, Faith and Joylyn
- Trains in Muay Thai



# #76 • Jack Leyrer

Offensive Tackle
6-5 • 300 • Sophomore
Dallas, Texas • Highland Park
Undeclared

### As a Freshman (2021)

Did not see action

- Played at Highland Park High School in Dallas, Texas for head coach Randy Allen
- A highly-rated offensive tackle, ranked No. 37 by ESPN and No. 52 by PrepStar
- Tabbed No. 76 in Texas by ESPN, No. 86 by Rivals and No. 88 by PrepStar
- 2020 Dallas Morning News preseason all-area
- 2020 Dave Campbell's preseason all-state 5A D1
- 2020 Whataburger Super Team finalist





- · 2019 all-district
- Guided his teams to the 2018 state championship and district and area titles in 2019
- · Cornerstone Scholar Athlete
- · Also competed in track and field
- · National Honor Society

#### Personal

- · Son of Matt and Shannan Leyrer
- · Has one sister, Lauren
- Has gone on mission trips every summer since fifth grade, with several trips to the Tenderloin District in San Francisco



### #23 • Jacob Lowe

Fullback 6-0 • 240 • Freshman Orange City, Fla. • University Undeclared

#### **Prior to Stanford**

- Earned nine letters in football, weightlifting and basketball
- Reached the state semifinals in 2019 and 2020 while at Windermere Prep
- Two-time Orlando Sentinel Super 60 selection
- Second-team all-conference at linebacker as a freshman
- As a junior, named first team all-conference at linebacker, second team on the offensive line, and honorable mention at tight end
- Team Defensive MVP Windermere Prep as a Junior
- · Twice Team Captain (Freshman & Junior)
- Named Game Captain 3 times Senior Year
- Team Defensive MVP Lake Mary Prep as a Freshman
- Florida Athletic Coaches Association District 11 2nd Team TE as Sophomore
- Florida Athletic Coaches Association District 9 1st Team LS and 2nd Team DE/LB as a Senior
- Floridahsfootball.com 2nd Team DL Independent Schools as a Junior
- Florida High School Football Scoreboard/VSN Defensive Player of the Week November 6, 2020 (State Quarterfinal Playoff Game)
- For his career, made 412 tackles, 60 TFL, 12.5 sacks, an interception, three forced fumbles and four fumble recoveries
- On offense had 47 receptions for 382 yards, seven touchdowns and 48 pancake blocks
- 2021 District Runner-Up Boys Weightlifting 238-lb Class
- · 2022 District Champion Boys Weightlifting 238-lb Class
- 2022 Sub-Regional Runner-Up Boys Weightlifting 238-lb Class
- Placed fourth in Snatch at 2022 Florida state championship meet 238-1b Class
- Placed 10th in Traditional at 2022 Florida state championship meet 238-1b Class
- Set University Orange City HS Boys Weightlifting Clean & Jerk Record for 238-lb Class
- University Orange City HS Boys Weightlifting Lifter of the Year 2022

#### Personal

- · Son of Michael and Kristine Lowe
- · Has an older sister, Katie
- Interested in majoring in computer science or biomedical computation
- · Born in Winter Park, Fla.



# #83 • Kale Lucas

Wide Receiver
6-0 • 190 • Sophomore
Farmington, N.M. • Farmington
Undeclared

#### As a Freshman (2019)

· Did not see action

#### Prior to Stanford

- Prepped at Farmington (N.M.) under head coach Jeff Dalton
- Varsity letters in football, track, basketball, soccer and rugby
- 2018 team captain

- · 2018 all-state first team
- 2017 all-state second team
- · 2018 District Defensive MVP
- 2018 All-Star
- · 2018 Receiver of the Year (Team Award)
- 2018 Defensive Back of the Year (Team Award)
- Two-time all-district first team (2017, 2018)
- · 2017 district champions and state semifinalists
- 740 total yards, 40 receptions, 489 receiving yards, 251 rushing yards and 10 touchdowns as a senior
- · Led team with 66 tackles and seven interceptions as a senior
- 518 receiving yards, three touchdowns and 60 tackles as a junior
- · 20 tackles and an interception as a sophomore
- · Four-time all-academic team (football)
- · Five-time all-academic team (track and basketball)
- · 2018 all-academic team (soccer)
- 2017 all-academic team (rugby)
- Sixth-place at 2018 State Championships in the 110 Hurdles
- · 2017 rugby team captain
- 2017 rugby state semifinalists

#### Personal

- · Son of Katauna and Jason Lucas
- Father played football at BYU
- Has two older brothers, Jacob and Joshua
- Grandfather, Fred Lucas, played football at SMU
- · Grandfather, Blaine Roberts played football at Utah State
- · Has traveled to five of the seven continents



# #44 • Coco Lukrich

Fullback 6-2 • 250 • Sophomore Heber City, Utah • Park City Undeclared

### As a Freshman (2021)

· Did not see action

#### **Prior to Stanford**

- Played at Park City High School in Park City, Utah for head coach Josh Montzingo
- Ranked No. 8 in Utah by PrepStar, No. 15 by ESPN and No. 17 by 247Sports
- At offensive guard, ranked No. 45 by PrepStar, No. 83 by 247Sports and No. 85 by ESPN
- Two-time all-state first team (2019-20)
- Three-time all-league first team (2018-20)
- Two-time Offensive Line League MVP (2019-20)
- 2018 all-state honorable mention
- 2018 Defensive Line League MVP
- Guided his team to three region championships (2018-20) and a 4A runner-up finish in 2019
- 112 pancakes and 0 sacks allowed in 2020
- 78 pancakes and zero sacks allowed in 2019
- 10 sacks and 65 pancakes in 2018
- Also competed in track and field and lacrosse
- High Honor Roll every quarter of high school

#### Personal

- Son of John and Kendal Lukrich
- Father played football and rugby at California
- · Has three siblings, Joey, Morgan and Miki
- Brother, Joey, plays football at Drake
- Only FBS football player to come out of Park City High School







# #69 • Jake Maikkula

Offensive Tackle/Offensive Guard 6-5 • 279 • Freshman Sedalia, Colo. • Valor Christian School Undeclared

#### **Prior to Stanford**

- Ranked No. 3 in Colorado by Rivals, ESPN and PrepStar, No. 4 by On3, and No. 6 by 247Sports
- At offensive tackle, ranked No. 41 by ESPN, No. 57 by PrepStar, No. 61 by Rivals and On3, and No. 124 by 247Sports
- · First team all-state as a senior
- · Second team all-state as a junior
- · Two-time first team all Douglas County
- · Led Valor Christian to a pair of 5A state runners-up finishes
- · First team academic all-state
- · Earned three varsity letters in football

#### Personal

- Son of Amy and Stephan Maikkula
- · Siblings are Will and Sam
- Stephan played college football
- · Will plays baseball at Saint John's University
- · Interested in majoring in political science or international relations
- · Mentored at-risk youth football players
- Fluent in Spanish, earning a Global Seal of Biliteracy
- · Enjoys lifting, traveling and reading
- Lives on a ranch with 15 rescue animals
- · Along with his brothers own over 500 autographed MLB baseballs
- · Born in Austin, Texas



# #14 • Jacob Mangum-Farrar

Inside Linebacker
6-4 • 235 • Fifth Year
Sugar Land, Texas • Kempner
Product Design

### As a Senior (2021)

- Appeared in the final 11 games making four starts at inside linebacker
- Finished eighth on the team with 41 tackles, adding a sack and a pass breakup
- Returned from injury for the first time since 2019 at No. 14 USC, making two tackles (Sept. 11)
- Started against No. 3 Oregon, making eight tackles (Oct. 2)
- First career sack came at No. 22 Arizona State (Oct. 8)
- Made a career-high 12 tackles at Oregon State (Nov. 13)

### As a Junior (2020)

• Did not see action

### As a Sophomore (2019)

· Played in first two games before suffering season-ending injury

#### As a Freshman (2018)

- Played in each of the last four games eligible to retain year of eligibility via NCAA redshirt rules
- Made collegiate debut in win over Oregon St. (Nov. 10)
- Stanford went 4-0 in games in which he played

### **Prior to Stanford**

- Prepped at Kempner (Texas) under head coach Darrin Andrus
- Nation's 316th-best recruit by 247Sports
- · Nation's 23rd-best outside linebacker by 247Sports, 64th by ESPN
- Texas' 46th-best recruit by 247Sports, 65th by PrepStar
- 85 tackles (nine for loss), two sacks, four forced fumbles, one fumble recovery for 99 yards as a senior
- 110.5 tackles (10 for loss), two sacks, two forced fumbles and three pass breakups as a junior
- Two-time all-district first team

- Two-time academic all-district
- 2017 Nike Regional Linebacker MVP
- Also competed in track
- · District and area champion in 300m hurdles

#### Personal

- Full name is Jacob Avery Mangum-Farrar
- · Born in Houston, Texas
- Son of Reginald Farrar and Stacy Mangum
- Has two siblings, Jioia and Charles
- · Started playing football in high school



# #20 • Danny McFadden

Running Back
5-8 • 175 • Sophomore
Sunfish Lake, Minn. • St. Thomas Academy
Undeclared

#### As a Freshman (2021)

Did not appear

#### **Prior to Stanford**

- Played at Saint Thomas Academy in Mendota Heights, Minn. for head coach Dan O'Brien
- · Team Captain
- 2019 District Offensive Player of Year
- · 2019 all-district first team
- · 2019 all-conference first team
- Guided team to three straight section titles (2018-20) and two state runner-up finishes (2018-19)
- 1,510 yards on 217 carries (6.96 yards per carry) with 24 touchdowns in 13 games played as a junior in 2019
- Totaled 748 yards and 11 touchdowns on 102 carries (7.33 yards per carry) as a senior in 2020
- Also competed in basketball and lacrosse
- · Three-time High Honor Roll
- Battalion Commander in Military Program and a Top 6 Cadet
- · Army Scholar Athlete Award

### Personal

- Son of Mike and Mary Kate McFadden
- Has four brothers, Conor, Patrick, Sean and Brendan, and one sister, Molly
- Brothers Conor and Pat played football at Stanford, while Sean played football at Boston College



# #2 • Jonathan McGill

Safety
5-9 • 183 • Senior
Coppell, Texas • Coppell
Communication

### **Career Accolades**

- Two-Time Pac-12 All-Academic Honor Roll (2020, 2021)
- · Team Technician Award (2021)
- Frank Rehm Award (2021)
- Outstanding Freshman Award (2019)

### As a Junior (2021)

- Pac-12 All-Academic Honor Roll
- Team Technician Award
- Frank Rehm Award
- Appeared in the final two games after missing the first 10 with an injury
- · Made two interceptions and a pass breakup in two starts at safety
- · Had 13 tackles and a TFL
- Returned from injury against California, returning an interception in the red zone 20 yards and finishing with six tackles (Nov. 20)
- Made an interception against Notre Dame (Nov. 27)





#### As a Sophomore (2020)

- Pac-12 All-Academic Honor Roll
- · Played in six games with four starts
- · Totaled 17 tackles with three tackles for loss
- · Added two pass breakups

#### As a Freshman (2019)

- · Outstanding Freshman Award
- Played in all 12 games and started six
- Finished with 35 tackles and three tackles for loss
- · Added three pass breakups, one interception and one fumble recovery
- Registered a 25-yard fumble recovery returned for a touchdown at UCF (Sept. 14) his first career score
- Recorded career-high 11 tackles, including one for loss, and a pass breakup at Oregon State (Sept. 28)
- Recorded first career interception at Washington State (Nov. 16)

#### **Prior to Stanford**

- · Prepped at Coppell (Texas) under head coach Mike Dewitt
- Nation's 39th-best safety by PrepStar, 41st by 247Sports
- Nation's 43rd-best cornerback by Rivals
- · Nation's 73rd-best athlete by ESPN
- Texas' 60th-best recruit by 247Sports, 60th by Rivals, 62nd by PrepStar and 123rd by ESPN
- · First four-year starter in school history
- 2018 District 6-6A MVP
- All-state defensive back (2017)
- · 2017 District 9-6A Defensive MVP
- · 2017 district champions
- 2016 District 9-6A Defensive Newcomer of the Year
- 2015 MaxPreps All-American
- 273 tackles (12 for loss), 10 interceptions, 25 pass deflections, five fumble recoveries, two forced fumbles as a prep
- 2,251 all-purpose yards, 20 touchdowns as a prep
- Also competed in track

#### Personal

- Son of Tonya and Norris McGill
- · Has two older siblings, Aierelle and Jarel
- · Attended same high school as former Cardinal Solomon Thomas



### **#18 • Tanner McKee**

Quarterback 6-6 • 230 • Junior Corona, Calif. • Centennial Economics

### **Career Accolades**

- All-Pac-12 honorable mention quarterback Coaches (2021)
- 2021 Davey O'Brien QB Class (2021)
- Two-time Manning Award Star of the Week (Sept. 11, 2021; Oct. 2, 2021)
- Two-time Davey O'Brien Award Great 8 (Sept. 11, 2021; Oct. 2, 2021)
- Two-time Pac-12 Freshman of the Week (Sept. 11, 2021; Oct. 2, 2021)
- Rose Bowl Pac-12 Player of the Week (Oct. 2, 2021)
- Irving S. Zeimer MVP (2021)
- Pac-12 All-Academic Honor Roll (2021)

#### As a Junior (2022)

- · Maxwell Award watch list
- Davey O'Brien Award watch list
- · Wuerffel Trophy watch list
- Preseason All-Pac-12 honorable mention (Media)
- Preseason All-Pac-12 fourth team (Phil Steele)

### As a Sophomore (2021)

- All-Pac-12 honorable mention quarterback Coaches
- Davey O'Brien QB Class
- Two-time Manning Award Star of the Week (Sept. 11, 2021; Oct. 2, 2021)

- Two-time Davey O'Brien Award Great 8 (Sept. 11, 2021; Oct. 2, 2021)
- Two-time Pac-12 Freshman of the Week (Sept. 11, 2021; Oct. 2, 2021)
- Rose Bowl Pac-12 Player of the Week (Oct. 2, 2021)
- Irving S. Zeimer MVP (2021)
- Pac-12 All-Academic Honor Roll
- Two-time Stanford Offensive Player of the Game (Week 2- USC; Week 5- Oregon)
- Started nine games, making 10 appearances on the season
- Only the third freshman quarterback to throw for 2,000 yards in a season, throwing for 2,327 off 206-of-315 (65.4%)
- · Scored 19 total touchdowns, the most by a freshman quarterback in program history
- · His 15 passing touchdowns tied Steve Stenstrom's freshman record
- Had five games with at least 3 total touchdowns -- third most in program history
- Threw his first career touchdown against Kansas State, finishing the game 15-of-18 for 118 yards while splitting time under center (Sept. 4)
- Became the 13th FBS quarterback since 2012 to beat a ranked opponent on the road in their
  first career start at No. 14 USC... went 16-of-23 for 234 yards, with two passing touchdowns,
  no interceptions, and one rushing touchdown... three total touchdowns are tied with Kevin
  Hogan (2012) for the most total touchdowns by a Stanford quarterback in their first career
  starts, dating back to 2003 (Sept. 11)
- 19-of-29 for 218 yards and two touchdown passes at Vanderbilt, adding a rushing touchdown
   ... six total touchdowns through first two career starts is the most by a Stanford quarterback since 2003 (Sept. 18)
- Had three touchdown passes and 293 passing yards against No. 24 UCLA... also added 42 yards on the ground (Sept. 25)
- Led the Cardinal to a comeback win over No. 3 Oregon . . . led a game-tying touchdown drive in
  the final 1:59, throwing the game-tying touchdown with 0:00 on the scoreboard and the gamewinning touchdown in overtime . . . had three touchdowns for the fourth straight game . . .
  became the first freshman quarterback since 2019 to defeat a Top-5 team (Oct. 2)
- First career 300-yard passing game (356) came at No. 22 Arizona State (Oct. 8)
- Had three touchdowns, two passing and one rushing, at Washington State (Oct. 16)

### As a Freshman (2020)

- Played in one game
- Finished 3-of-7 for 62 yards passing
- Made collegiate debut and finished 3 of 7 passing for 62 yards at No. 12 Oregon (Nov. 7)

### **Prior to Stanford**

- Spent two years before enrolling at Stanford on an LDS mission in Brazil
- · Prepped at Centennial (Calif.) under head coach Matt Logan
- Four-star recruit by Rivals, 247Sports, ESPN and PrepStar
- Nation's 38th-best recruit by 247Sports, 58th by PrepStar, 76th by ESPN, 78th by Rivals
- Nation's third-best pro-style quarterback by 247Sports, fourth by Rivals
- · Nation's fourth-best pocket passer by PrepStar, fifth by ESPN
- California's fifth-best recruit by 247Sports, seventh by ESPN, 10th by PrepStar, 11th by Rivals
- 2,150 yards passing and 23 touchdowns, 675 yards rushing and 11 touchdowns as a senior
- 3,755 yards passing and 39 touchdowns, 539 yards rushing and 17 touchdowns as a junior
- 709 yards passing and 74 yards rushing as a sophomore
- Finished prep career as school's all-time leader in completion pct. (.730), second all-time in passing yards
- School's record-holder for longest pass play from scrimmage (96 yards)
- School's single-game record holder for rushing yards by a quarterback (209 yards)
- 2018 Army All American Game
- 2018 Polynesian Bowl MVP
- Elite 11 Finalist
- 2017 all-state
- 2017 All-CIF
- 2017 All-CIF
   2017 Big VIII MVP
- · 2016 all-state second team
- 2016 All-CIF
- 2016 Big VIII Player of the Year
- · Led team to two CIF titles
- · Led team to two league titles
- Also competed in basketball and volleyball

#### Persona

- Full name is Tanner Jeremie McKee
- Born in Irvine, Calif.
- · Son of Jeremie and Layna McKee
- Has three siblings, Kayla, Alexa and Caden
  Married to wife, Lauren, in June 2022







# #71 • Connor McLaughlin

Offensive Tackle
6-7 • 300 • Junior
Tampa, Fla. • Jesuit
Science, Technology and Society

#### **Career Accolades**

· Pac-12 Academic Honor Roll (2021)

#### As a Sophomore (2021)

- Pac-12 Academic Honor Roll
- · Appeared in two games

#### As a Freshman (2020)

· Did not see action

#### **Prior to Stanford**

- Played at Jesuit High School for head coach Matt Thompson
- · Four-star recruit ranked No. 217 by Rivals and No. 272 by PrepStar
- Consensus top 30 offensive tackle in the class ranked No. 20 by Rivals, No. 28 by PrepStar and No. 29 by ESPN at the position
- · Played for Team USA in the 2020 International Bowl
- · Team captain
- Two-time state semifinalist (2018-19)
- 2018 FHSAA Floyd E. Lay Sunshine Cup All-Sports Award
- · Also competed in track & field
- · Four-time FHSAA's Academic Fall Sports Team Champions
- · Member of the National Honor Society and the Honor Roll

#### Personal

- Son of Kevin and Daun McLaughlin
- · Has one sister, Bridget
- Uncle, Christopher McLaughlin, wrestled at Princeton
- Uncle, Doug Hollins, played baseball at South Florida



### #93 • Kaz Melzer

Defensive Line
6-4 • 265 • Freshman
Nine Mile Fallas, Wash. • Gonzaga Prep
Undeclared

#### **Prior to Stanford**

- Ranked No. 10 in Washington by PrepStar and No. 29 by 247Sports
- The No. 48 defensive end in this year's class according to PrepStar, and the No. 81 edge by 247Sports
- Led Gonzaga Prep to three straight Greater Spokane League championships
- Washington Defensive Lineman of the Year as a senior (SBLive)
- 2021 Greater Spokane League Defensive MVP
- · A team captain
- · 2021 WIAA Academic State Champions
- · Also participated in debate
- National Honor Society
- · National Merit Scholar
- Founded and served as president of the Gonzaga Prep Investment Club

#### Personal

- Son of Rod and Ang Melzer
- Siblings are Zane and Oz
- His father played football at Air Force
- His mother was a professional ballerina
- · Enjoys weightlifting, surfing and video games
- · Interested in majoring in human biology or finance



# #55 • Matthew Merritt

Defensive Line
6-1 • 262 • Junior
Fresno, Calif. • Buchanan
Science, Technology and Society

#### **Career Accolades**

• Pac-12 Academic Honor Roll (2021)

#### As a Sophomore (2021)

- Pac-12 Academic Honor Roll
- · Did not see action

#### As a Freshman (2020)

Did not see action

#### **Prior to Stanford**

- · Played at Buchanan High School for head coach Matt Giordano
- · Two-time All-Valley performer
- Made 50 tackles with 10 tackles for loss and 7.5 sacks as a senior
- · Had 35 tackles with two sacks as a junior
- · Totaled 25 tackles and two sacks during his sophomore season

#### Personal

- · Born in Monroe, La.
- · Son of Rich and Shannon Merritt
- · Father played golf at San Jose State
- · Has an older brother, Richie
- Brother played football at Arizona



# #55 • Drake Metcalf

Center
6-2 • 292 • Junior
Orange, Calif. • St. John Bosco
Political Science

#### Career Accolades

• Pac-12 Academic Honor Roll (2021)

### As a Sophomore (2021)

- Pac-12 Academic Honor Roll
- · Appeared in all 12 games

#### As a Freshman (2020)

Did not see action

- Played at St. John Bosco High School for head coach Jason Negro
- Four-star recruit by both Rivals and PrepStar, where he's ranked No. 324 nationally
- Consensus top 40 player from California ranked No. 32 by Rivals, No. 37 by PrepStar and No. 39 by 247Sports
- Ranked as a top 10 center by Rivals (No. 5), PrepStar (No. 5) and 247Sports (No. 8)
- · Played in the 2020 Polynesian Bowl
- Two-time MaxPreps All-American (2018-19)
- All-state first team (2019)
- Team captain (2019)
- All-CIFSS first team (2018)
- All-area (2018)
- Led team to 2019 CIF Open Division State Championship and No. 1 national ranking
- Helped team to 2018 Trinity League Championship
- · Member of 2016 D1 State Champions and CIFSS Champions
- Four-time recipient of the Scholar-Athlete Award and also earned a spot on the Principal's Honor Roll all four years
- Was named Student of the Year for AP U.S. History as a junior and also Freshman Entrepreneur of the Year





#### Personal

- · Son of Weslie and Robyn Metcalf
- · Father played football at UNLV
- · Has one brother, Connor
- Learned to play the Scottish Highland Bagpipes after seeing them played at grandfather's funeral
- High school teammate of current Stanford teammate Colby Bowman and attended same high school as Kyle McCombs



# #45 • Ricky Miezan

Inside Linebacker 6-2 • 237 • Fifth Year Alexandria, Va. • Episcopal Sociology

### Career Accolades

• Three-time Pac-12 All-Academic Honor Roll (2019, 2020, 2021)

#### As a Fifth Year (2022)

- Preseason All-Pac-12 fourth team (Athlon)
- · Shrine Bowl Watch List

#### As a Senior (2021)

- Pac-12 Academic Honor Roll
- Mayo Clinic Comeback Player of the Year nominee
- Preseason All-Pac-12 fourth team (Phil Steele)
- · Appeared in 11 games with eight starts at inside linebacker
- · Finished second on the team with 68 tackles
- Added 6.5 TFLs, 2.0 sacks, two pass breakups, a QB hurry and recovered a fumble
- Returned from injury to lead the Cardinal with eight tackles, seven solo, in the season opener against Kansas State (Sept. 4)
- Was second on the team with seven total tackles in the win at No. 14 USC (Sept. 11)
- Had 1.5 sacks and a QB hurry, along with five tackles against No. 24 UCLA (Sept. 25)
- Made eight tackles with 0.5 sack and 1.5 TFL against No. 3 Oregon (Oct. 2)
- Recovered a fumble and added six tackles at No. 22 Arizona State (Oct. 8)
- Had eight tackles with a TFL at Washington State (Oct. 16)
- Made six tackles with a TFL against Washington (Oct. 30)
- · Made a career high nine tackles against Notre Dame (Nov. 27)

#### As a Junior (2020)

- Pac-12 All-Academic Honor Roll
- Played in and started the season opener before an injury ended his season
- Totaled four tackles and one tackle for loss
- Made first career start and finished with a career-best four solo tackles, including one for loss, at No. 12 Oregon (Nov. 7)

### As a Sophomore (2019)

- Pac-12 All-Academic Honor Roll
- · Played in the first two games before suffering a season-ending injury

#### As a Freshman (2018)

- $\bullet \ \ \text{Played in each of the last four games eligible to retain year of eligibility via NCAA \, redshirt \, rules \\$
- Made collegiate debut against Oregon St. (Nov. 10)
- Stanford went 4-0 in games in which he played

### **Prior to Stanford**

- Prepped at Episcopal (Va.) under head coach Panos Voulgaris
- · First played football as a junior in high school
- 55 tackles and seven sacks as a senior
- 2017 Under Armour All-America
- 2017 all-state first team
- 2017 all-IAC first team
- 2017 all-MET honorable mention
- 2016 all-IAC second team
- Led football team to 2016 IAC title
- · School-record 65-yard punt
- Also competed in soccer, lacrosse and track

- Nation's third-rated lacrosse player as a senior
- Nation's top-rated lacrosse player as a junior
- · 2017 all-state first team in lacrosse
- · Three-time All-IAC first team in lacrosse
- · 2017 all-MET second team in lacrosse
- 2016 team MVP in lacrosse
- Two-time lacrosse team captain
- · Led track team to third-place finish at 2016 state meet in 400m relay
- Led soccer team to 2015 IAC title

#### Persona

- Full name is Frederic Robert Miezan
- · Born in Washington, D.C.
- Son of William and Julie Miezan
- Father competed in the 1996 Olympic Games as a sprinter on the 4x100m relay team for Cote D'Ivoire
- · Has one brother, Willy
- · Brother played soccer at Longwood
- Father and brother were born and raised in Ivory Coast
- · Grandfather coached Ivory Coast Olympic kayaking team



### #63 • Barrett Miller

Offensive Guard 6-5 • 311 • Sr. Aurora, Colo. • Eaglecrest Mechanical Engineering

#### Career Accolades

• Two-time Pac-12 All-Academic Honor Roll (2020, 2021)

#### As a Junior (2021)

- Pac-12 Academic Honor Roll
- Played in and started all 12 games at left guard

### As a Sophomore (2020)

- Pac-12 All-Academic Honor Roll
- Played in and started all six games at left guard
- Started at left guard and helped protect QB Davis Mills who went 32 for 47 passing for 428 yards and three touchdowns as Stanford beat UCLA 48-47 in double overtime (Dec. 19)

#### As a Freshman (2019)

- Played in 11 games and made eight starts at left guard
- Made first career start (left guard) at Oregon State (Sept. 28)

### Prior to Stanford

- Prepped at Eaglecrest (Colo.) under head coach Garrett Looney
- · Four-star recruit by 247Sports
- Nation's 37th-best tackle by 247Sports, 38th by PrepStar, 56th by ESPN and 69th by Rivals
- · Colorado's top-ranked recruit by 247Sports
- Colorado's third-best recruit by ESPN, third by PrepStar, fourth by Rivals
- 2018 Gold Helmet award winner for Colorado's outstanding senior football player, scholar & citizen
- Three-time all-state first team (2016-18)
- Denver Post all-Colorado (2017)
- MaxPreps Lineman of the Year (2017)
- MaxPreps Class of 2019 lineman of the year (2016)
- All-state second team (2015)
- 2015 Aurora Scholar of the Year
- Three-time all-league
- Two-time league champions (2016-17)
- 2017 state runner-up
- · Also competed in track and field

### Personal

- Son of Stacy and Matthew Miller
- Mother played basketball at Emporia State
- · Father played football at Emporia State





- Grandfather, Paul Humphrey, played football at University of Arizona
- · Has a younger brother, Braden



# #17 • Charlie Mirer

Quarterback 6-6 • 235 • Freshman Rancho Santa Fe, Calif. • Cathedral Catholic Undeclared

#### **Prior to Stanford**

- Ranked No. 64 in California by PrepStar and No. 180 according to 247Sports
- The No. 57 quarterback in this year's class according to PrepStar, and No. 102 by 247Sports
- · Named to the All-Western League
- Led Cathedral Catholic to a California D1-AA State Championship in 2021
- · Voted as best team leader
- · Threw for 1,609 yards and 19 touchdowns
- · Cathedral Catholic won three league titles in his prep career
- Earned six letters in football and baseball for Cathedral Catholic

### Personal

- · Son of Stephanie and Rick Mirer
- · Older siblings are Mo and Oliver
- Father had a 12-year career in the NFL after being drafted second overall in the 1993 NFL Draft out of Notre Dame
- · Interested in majoring in economics
- · Originally from La Jolla, Calif.



### #51 • Jaxson Moi

Defensive Line
6-2 • 282 • Freshman
Oceanside, Calif. • Cathedral Catholic
Undeclared

### **Prior to Stanford**

- A four-star recruit according to ESPN
- In California, ranked No. 28 by On3, No. 30 by ESPN, and No. 38 by PrepStar, No. 39 by 247Sports and No. 60 by Rivals
- Ranked No. 34 at defensive tackle by ESPN, and along the defensive line ranked No. 43 by On3, No. 55 by 247Sports and No. 72 by PrepStar
- 2022 Polynesian Bowl selection
- Led Cathedral Catholic to a CIF 1-AA state title as a senior in 2021
- Two-time CIF-San Diego Section champions
- Four-time Western League champions
- Led Cathedral Catholic to a No. 9 national ranking according to MaxPreps
- KUSI News San Diego Defensive Player of the Year
- Polynesian Bowl All-American
- · Daygo Football Defensive Player of the Year
- · Also lettered in baseball
- · Highest Honor and Outstanding Junior Award
- Member of President's Advisory Council

#### Personal

- Son of Fara and Junior Moi
- Siblings are Jordan and Ayva
- Father played football at USC
- Related to former Stanford and current New York Giants tight end, Levine Toilolo
- Interested in majoring in journalism or communications
- · Enjoys fishing, swimming and spending time with friends and family
- Family is of Samoan, Irish and Armenian descent



# #10 • Beau Nelson

Quarterback
6-2 • 207 • Junior
Boise, Idaho • Bishop Kelly
Management Science and Engineering

#### **Career Accolades**

• Pac-12 Academic Honor Roll (2021)

#### As a Sophomore (2021)

- Pac-12 Academic Honor Roll
- · Did not see action

#### As a Freshman (2020)

· Did not see action

### **Prior to Stanford**

- Played at Bishop Kelly High School for head coach Tim Brennan
- Team captain
- Two-time 4A SIC honorable mention
- 2018 Conference champions and state runner-up
- Completed 88-of-142 for 1,534 yards and 19 touchdowns as a senior
- Completed 87-of-128 for 1,274 yards and 18 touchdowns as a junior
- · Was 19-4 as the starting quarterback in his two seasons
- Earned the Ikor Goitiandia Memorial Award in football
- Also competed in lacrosse and water polo
- Team captain in water polo and lacrosse
   All-state first team midfielder in lacrosse and team offensive player of the year
- Two-time National Lacrosse team member
- Earned team MVP honors in water polo

#### Dorsonal

- Son of Neil and Tyley Nelson
- · Father wrestled at Boise State
- · Has two siblings, Saylor and Crew



# #60 • Drake Nugent

Center
6-1 • 300 • Senior
Lone Tree, Colo. • Highlands Ranch
Science, Technology and Society

#### **Career Accolades**

- Pac-12 Academic Honor Roll (2021)
- All-Pac-12 honorable mention offensive line Coaches (2021)

### As a Senior (2022)

- Rimington Trophy watch list
- · Outland Trophy watch list
- Preseason All-Pac-12 fourth team (Athlon)

#### As a Junior (2021)

- Pac-12 Academic Honor Roll
- All-Pac-12 honorable mention offensive line Coaches
- Started all 12 games at center
- Made his first career start, starting at center against Kansas State (Sept. 4)

### As a Sophomore (2020)

· Played in one game

#### As a Freshman (2019)

- Played in two games eligible to retain year of eligibility via NCAA redshirt rules
- Made his collegiate debut in his home state against Colorado (Nov. 9) and also played in the season finale against Notre Dame (Nov. 30)





#### **Prior to Stanford**

- Prepped at Highlands Ranch (Colo.) under head coach John Trahan
- · Nation's sixth-best center by PrepStar, seventh by Rivals, 12th by ESPN, 17th by 247Sports
- Colorado's fourth-best recruit by PrepStar, fifth by Rivals, 10th by ESPN, 15th by 247Sports
- · Four-year starter
- · Two-time team captain
- · Missed most of senior year due to injury
- BSN Denver All-Colorado (2018)
- Denver Post all-Colorado defensive line (2017)
- · CHSAA all-state first team (2017)
- · South Metro Athlete of the Year (2017)
- · All-league first team (2016)
- 71 tackles (46 solo), three sacks and five hurries on defense, and 117 pancakes on offense, as a junior
- · Also competed in track
- Three-time state champion in the shot put (2016-18)
- · State runner-up in the discus (2018)

#### Personal

- · Son of Amy and Terry Nugent
- Father played football at Colorado State and in the NFL
- · Uncle, Brian Nugent, played football at Washington State
- · Has two older siblings, Shane and Abbey



# #42 • Bailey Parsons

Long Snapper
6-2 • 230 • Junior
Watson, Ala. • Gardendale
Science, Technology and Society

#### **Career Accolades**

- Pac-12 Academic Honor Roll (2021)
- All-Pac-12 fourth team long snapper Phil Steele

### As a Junior (2022)

• Preseason All-Pac-12 second team (Phil Steele)

### As a Sophomore (2021)

- Pac-12 Academic Honor Roll
- All-Pac-12 fourth team long snapper Phil Steele
- Appeared in all 12 games as the long snapper on punt units

### As a Freshman (2020)

• Played in each of the final five games as the Cardinal's long snapper

### Prior to Stanford

- Played at Gardendale High School for head coach Chad Eads
- Ranked as the No. 4 long snapper by 247Sports and No. 6 by PrepStar
- Rubio Snapping Preseason All-American
- Finished with 67 receptions for 597 yards and also had nine tackles on punt coverage as a senior in 2019
- Had 47 catches for 402 yards and eight tackles on punt coverage in 2018 as a junior
- Recorded 31 catches for 284 yards and five tackles on punt coverage as a sophomore in 2017
- Caught 22 passes for 198 yards and had seven tackles on punt coverage in 2016 as a freshman
- · Also competed in baseball, basketball and track
- Finished prep career as school record-holder in the javelin
- Member of National Honor Society and Class Valedictorian

#### Personal

- Son of Todd and Lori Parsons
- · Has one brother, Triston



# #11 • Ari Patu

Quarterback
6-4 • 213 • Sophomore
Folsom, Calif. • Folsom
Undeclared

#### As a Freshman (2021)

- · Appeared in two games with one start, retains the ability to redshirt
- Went 8-of-16 for 48 yards and a touchdown, with one interception
- · Added 31 yards on the ground
- Made his debut in the fourth quarter against Utah (Nov. 5)
- Made his first career start at Oregon State, throwing a touchdown pass in the third quarter... had 51 yards passing and 31 yards rushing before exiting the game in the third quarter... became the first true freshman to start at quarterback for Stanford since John Paye in 1983 (Nov. 13)

#### **Prior to Stanford**

- One of the first two early enrollees in program history
- · Played at Folsom High School in Folsom, Calif. for head coach Paul Doherty
- A four-star recruit ranked No. 193 nationally by PrepStar and No. 239 by ESPN
- A consensus top-25 dual-threat quarterback, ranked No. 6 by ESPN, No. 7 by PrepStar, No. 17 by Rivals and No. 22 by 247Sports
- Ranked No. 23 in California by PrepStar and ESPN, No. 39 by Rivals and No. 53 by 247Sports
- · 2021 Polynesian Bowl
- 2019 all-league honorable mention
- Guided team to a 2019 league title
- 61 of 105 passing for 882 yards (14.5 yards per completion) and four touchdowns in 2019-20...
   carried 31 times for 258 yards and four touchdowns
- 2020 season postponed due to COVID-19 global pandemic
- Also competed in track and field and basketball

#### Personal

- Son of Saul and Alana Patu
- Father played football at Oregon before playing in the NFL and Arena Football League
- Mother played softball at Oregon
- Has three siblings, Saniah, Orin and Kayo
- Brother, Orin, plays football at California
- Cousin, Naomi Mulitauaopele, played basketball at Stanford before being selected in the first round of the 2000 WNBA draft by the Utah Starzz



# #40 • Tobin Phillips

Defensive Line 6-3 • 295 • Junior Fresno, Calif. • San Joaquin Memorial Human Biology

### As a Sophomore (2021)

- Appeared in nine games with one start
- · Made five tackles on the year
- Made his collegiate debut in a start against Kansas State (Sept. 4)
- · Made a career high two tackles at Vanderbilt (Sept. 18)

#### As a Freshman (2020)

· Did not see action

- Played at San Joaquin Memorial High School for head coach Anthony Goston
- A four-star recruit ranked No. 350 by PrepStar and No. 366 by 247Sports
- Ranked No. 36 in California by 247Sports, No. 38 by ESPN, No. 39 by PrepStar and No. 41 by Rivals
- Top-rated defensive tackle ranked No. 27 by PrepStar, No. 29 by 247Sports, No. 30 by ESPN and No. 39 by Rivals
- All-state (2019)
- Two-time all-section first team (2018-19)





- Three-time all-league (2017-19)
- · All-state third team (2018)
- · Finished his senior season with 90 tackles and 14 sacks in 2019
- Totaled 70 tackles with eight sacks as a junior in 2018
- Registered 54 tackles with seven sacks in 2017 as a sophomore
- Also competed in track & field
- Finished in the top 10 in the state in the shot put
- · Member of the Principal's Honor Roll and California Scholarship Federation

#### Personal

- Son of David and Jennifer Phillips
- Father played football at Long Beach State
- · Has one sister, Georgia
- · Sister plays water polo at UCLA
- Uncle, Larry Curtis, played football at Cal Poly



# **#74 • James Pogorelc**

Offensive Tackle
6-8 • 309 • Junior
Centreville, Va. • Chantilly
Economics

#### **Career Accolades**

• Pac-12 Academic Honor Roll (2021)

#### As a Sophomore (2021)

- Pac-12 Academic Honor Roll
- · Did not see action

#### As a Freshman (2020)

· Did not see action

#### **Prior to Stanford**

- Played at Chantilly High School for head coach Sean Curry
- A four-star recruit ranked No. 247 by 247Sports and No. 334 by PrepStar
- Unanimous top 15 recruit in Virginia ranked No. 6 by 247Sports, No. 8 by PrepStar, No. 13 by Rivals and No. 14 by ESPN
- Consensus top 40 offensive tackle in the class, highlighted by a No. 19 ranking at the position by 247Sports
- 2019 all-conference first team
- 2019 all-region
- 2019 all-NOVA
- 2018 all-conference honorable mention
- Switched positions from tight end to offensive tackle before his junior season
- · Also competed in basketball
- Member of the National Honor Society
- · An AP Scholar with Distinction and Academic Letterwinner

#### Personal

- Son of Scott and Patricia Pogorelc
- Father played football at Occidental College
- Parents met while working at Stanford Telecom, an engineering company founded by Stanford alum James Spilker
- Father did a summer internship at the Stanford Linear Accelerator (SLAC)
- Has one brother, Sean
- Brother played football at Carnegie Mellon
- Cousin Richie Shaffer played baseball at Clemson and played for the Tampa Bay Rays
- · Cousin Chris Shaffer played football at Lenoir-Rhyne
- Cousin, Michael Kosar, played football at Virginia
- Cousin, Caroline Bates, played soccer at Johns Hopkins
- Nickname is Pogo



# #27 • Omari Porter

Safety 6-2 • 198 • Junior Auburn, Ala. • Auburn Bioengineering

#### **Career Accolades**

• Pac-12 Academic Honor Roll (2021)

#### As a Sophomore (2021)

- Pac-12 Academic Honor Roll
- Appeared in four games

### As a Freshman (2020)

- · Played in five games
- · Made one tackle

#### **Prior to Stanford**

- · Played at Auburn High School for head coach Adam Winegarden
- A consensus Top 25 recruit from Alabama No. 17 by PrepStar, No. 19 by Rivals, No. 21 by ESPN and No. 22 by 247Sports
- At cornerback, ranked No. 32 by PrepStar, No. 35 by ESPN, No. 45 by Rivals and No. 58 by 247Sports
- · Team captain (2019)
- 2019 Alabama-Mississippi All-Star Game participant
- · All-area second team (2018)
- Finished his senior season with 37 tackles, 20 pass breakups and two interceptions in 2019
- Totaled 30 tackles, 12 pass breakups and two interceptions in 2018
- Had 10 tackles and three pass breakups in 2017 as a sophomore
- Registered 12 tackles, two pass breakups and one interception as a freshman in 2016
- · Also competed in track & field
- · Boys State Class of 2019
- Member of the National Honor Society and the National Technical Honor Society

#### Personal

- Son of Larry and Sharmane Porter
- Father played football at Memphis and currently coaches at North Carolina
- Has two siblings, Brandon and Olivia
- Has lived in eight states growing up and was born in Jonesboro, Arkansas



# #82 • Jayson Raines

Wide Receiver 6-3 • 212 • Sophomore West Orange, Ala. • West Orange Undeclared

### As a Freshman (2021)

- Stanford Scout Team Special Teams Player of the Week (Week 5- Oregon)
- · Appeared in five games

- Played at West Orange High School in West Orange, N.J. for head coach Darnell Grant
- Ranked No. 15 in New Jersey by PrepStar, No. 20 by Rivals, No. 24 by ESPN and No. 25 by
  2475 parts

  2475 part
- The No. 78 wide receiver according to PrepStar
- Two-year Team Captain
- 2019 all-conference first team
- 2019 all-group second team
- 2019 Roman Oben Showcase Wide Receiver Top Performer
- 2019 West Orange High School Offensive MVP
- Guided his team to the 2020 conference championship
- Set the school single-season record for receiving yards (700) and touchdowns (12) while making 47 catches in 2019
- Also competed in baseball
- National Honor Society





#### Personal

- · Son of Gerald and Cynthia Raines
- Father played football for Navy
- · Has two sisters, Olivia and Sophia
- Uncle, Alfredo Roberts, is currently a coach with the Los Angeles Chargers after playing football at Miami and for the Chiefs and Cowboys in the NFL
- Cousin, Austin Roberts, played football at UCLA before signing with the Los Angeles Chargers



# #52 • Duke Reeder

Edge
6-3 • 233 • Sophomore
San Francisco, Calif. • St. Ignatius Prep
Undeclared

#### As a Freshman (2021)

· Did not appear

#### **Prior to Stanford**

- Played at St. Ignatius College Prep in San Francisco, Calif. for head coach John Regalia
- · Senior Captain
- WCAL all-league
- 2019 All-Bay Area honorable mention in first year playing football
- · Helped guide his team to the 2019 WCAL championship and a CCS semifinal finish
- Finished junior year with 7.5 sacks, 22 tackles, eight tackles for loss, 12 QB pressures and one fumble recovery
- Also competed in water polo and lacrosse
- Four-time WCAL all-league, UA Underclass All-American, 2020 Nike National All-Star and 2021 Adrenaline All-American in lacrosse
- · SFIAC Scholar-Athlete of the Year
- · Principal's Honor Roll all four years

#### Personal

- Son of Matt and Ali Reeder
- Father played volleyball at UC Santa Barbara and San Diego State
- Has two siblings, Coco and Lola



# #0 • Mudia Reuben

Wide Receiver
6-2 • 209 • Freshman
Kansas City, Mo. • Park Hill South
Undeclared

#### **Prior to Stanford**

- Ranked No. 11 in Missouri by Rivals, No. 12 by ESPN and PrepStar, and No. 14 by 247Sports and On3
- At wide receiver, ranked No. 71 by PrepStar, No. 72 by Rivals, No. 95 by On3, No. 109 by 247Sports and No. 113 by ESPN
- · KCSRC Offensive Player of the Year
- First-team all-district and all-conference
- Otis Taylor Award winner for the best receiver in Kansas City
- Totaled 1008 receiving yards and 14 touchdowns off 48 catches as a senior
- The 14 touchdowns and 10008 receiving yards are school records
- Set a school record with 23 receiving touchdowns in his career
- Led Park Hill South to back-to-back conference titles and to the district finals
- Was his high school team's kicker as well
- Also lettered in soccer and track and field
- Led Park Hill South to a district and sectional title and the state quarterfinals in soccer
- · Named all-conference and all-district in soccer
- Scored 10 goals as a sophomore
- Was the district champion in the triple champion to qualify for the state championships
- Four-year academic letterwinner
- Was a nationally recognized soccer player until picking up football in July of 2020 before his junior year

#### Personal

- · Son of Francis and Gladys Reuben
- · Siblings are Etinosa and Iyenoma
- · Brother, Etinosa, plays defensive tackle at Clemson
- · Enjoys playing soccer, cooking and hanging out with friends
- · His parents are from Nigeria
- Has citizenship in the United States, Canada and Nigeria
- · Interested in majoring in human biology



### #21 • Caleb Robinson

Running Back
5-10 • 202 • Junior
Silver Spring, Md. • Bullis School
Psychology

#### Career Accolades

• Pac-12 Academic Honor Roll (2021)

#### As a Sophomore (2021)

- Pac-12 Academic Honor Roll
- Stanford Scout Team Offensive Player of the Week (Week 3, Vanderbilt)
- Stanford Scout Team Special Teams Player of the Week (Week 3, Vanderbilt)
- · Appeared in two games

#### As a Freshman (2020)

Did not see action

#### **Prior to Stanford**

- Played at Bullis School for head coach Pat Cilento
- All-Interstate Athletic Conference (2019)
- Team captain (2019)
- Washington Post High School Player of the Week
- Brandon Burlsworth Character Award (2019)
- $\bullet \ \ \text{Matched school record for most rushing touchdowns in a single game with four vs. St. Albans}$
- Carried 75 times for 454 yards and seven touchdowns as a senior
- Also competed in wrestling and track & field
- Member of the National Honor Society
- · AP Scholar with Honors
- · Earned Global Seal of Biliteracy

#### Personal

- Born in Washington, D.C.
- Son of Alonford and Lisa Robinson
- Father is a 1994 graduate of Stanford and played football for the Cardinal
- Has one sister, Anna Rose, and a brother, Ethan



# #57 • Levi Rogers

Offensive Guard
6-4 • 306 • Junior
Woodinville, Wash. • Woodinville
Communication

#### Career Accolades

• Pac-12 Academic Honor Roll (2021)

### As a Sophomore (2021)

- Pac-12 Academic Honor Roll
- · Appeared in each of the final eight games

#### As a Freshman (2020)

Did not see action





#### **Prior to Stanford**

- Played at Boston College (Mass.) High School his sophomore year for head coach Jon Bartlett before playing at Woodinville (Wash.) High School for head coach Wayne Maxwell his junior and senior seasons
- A four-star recruit ranked No. 203 nationally by 247Sports and No. 346 by PrepStar
- Unanimous top 10 recruit in the state of Washington No. 3 by 247Sports, No. 5 by Rivals, No. 6 by ESPN and No. 7 by PrepStar
- Consensus top 20 offensive guard ranked No. 5 at the position by 247Sports, No. 12 by PrepStar and No. 17 by ESPN
- · Played in the 2020 Pro Football Hall of Fame World Bowl and Polynesian Bowl
- Two-time all-state (2018-19)
- Two-time all-area (2018-19)
- Two-time Kingco Lineman of the Year (2018-19)
- Two-time All-Kingco first team (2018-19)
- · Led team to a pair of 4A semifinals (2018-19)
- · 2018 Kingco Champions
- Competed in basketball and track and field and participated on the weightlifting team
- · Was a member of the National Honor Society and All-Academic team

#### Personal

- Son of Daniel and Michelle Rogers
- · Father played football at Georgia
- · Mother was a member of the crew team at USC
- · Has four siblings, Jessica, Luke, Sam and Hope
- Grandfather, John Moffitt, played basketball at Seattle Pacific University



### #35 • Matt Rose

Inside Linebacker
6-2 • 210 • Freshman
Brecksville, Ohio • Brecksville-Broadview Heights
Undeclared

#### Prior to Stanford

- Ranked No. 26 in Ohio by ESPN, No. 28 by PrepStar, No. 45 by On3 and No. 51 247Sports
- At inside linebacker, ranked No. 27 by ESPN, and at linebacker ranked No. 99 by PrepStar, No. 116 by On3 and No. 160 by 247Sports
- Named first team All-Ohio Division 2
- · Named first team all-district as a senior
- · Two-time first team all-conference
- As a junior all-district honorable mention
- All-conference honorable mention as a sophomore
- Academic All-Ohio
- · Led his high school team to a pair of league titles as a sophomore and junior
- As a junior led his high school to the regional semifinals
- Made 218 total tackles, 29 TFLs, three interceptions and seven sacks in his career
- All-time leading solo tackler (134) in school history
- · Second on the school record book in career TFLs
- · Named all-district in basketball as a junior
- · Lettered three years in both basketball and football

#### Personal

- Son of Juli and Mike Rose
- Older brothers are Jack, Jay, Luke and Mike
- Grandfather Chuck Lima played for Notre Dame, graduating in 1958
- Brother, Jack, played baseball at Dayton
- Brother, Jay, played football at Hillsdale College
- Brother, Mike, played football at Iowa State
- · Enjoys pickup sports and video games
- Is friends with former Stanford head coach Dennis Green's grandson, Trey
- · Interested in majoring in economics or management science and engineering



# **#75 • Walter Rouse**

Offensive Tackle
6-6 • 318 • Senior
Silver Spring, Md. • Sidwell Friends School (D.C.)
Biomechanical Engineering

#### **Career Accolades**

- All-Pac-12 honorable mention Coaches (2020)
- Freshman All-America second team (The Athletic, 2019)
- Pac-12 Academic Honor Roll (2021)
- DC Touchdown Club Player of the Week (Sept. 11, 2021)

#### As a Senior (2022)

- Preseason All-Pac-12 honorable mention (Media)
- Preseason All-Pac-12 fourth team (Athlon)
- · Shrine Bowl Watch List

#### As a Junior (2021)

- Pac-12 Academic Honor Roll
- · Outland Trophy watch list
- Preseason All-Pac-12 third team (Athlon, Phil Steele)
- · Preseason All-Pac-12 honorable mention offensive line Media
- DC Touchdown Club Player of the Week (Sept. 11, 2021)
- · Started all 12 games at left tackle
- Didn't allow a sack and graded out as an 88 in the win over No. 3 Oregon (Oct. 2)

#### As a Sophomore (2020)

- All-Pac-12 honorable mention (Coaches)
- Played in and started all six games at left tackle
- Started at left tackle and helped protect QB Davis Mills who went 32 for 47 passing for 428 yards and three touchdowns as Stanford beat UCLA 48-47 in double overtime (Dec. 19)

#### As a Freshman (2019)

- Freshman All-America second team (The Athletic)
- Played in all 12 games and started the final 11 at left tackle
- Made first career start at left tackle in week two at USC
- Stanford's second true freshman to start at left tackle since 2000 (Kirk Chambers, Walker Little)

#### Prior to Stanford

- Prepped at Sidwell Friends (D.C.) under head coach John Simon
- · Four-star recruit by Rivals
- Nation's 34th-best tackle by Rivals, 36th by PrepStar, 44th by ESPN and 53rd by 247Sports
- State's second-best recruit by PrepStar, fourth by 247Sports, fifth by ESPN and fifth by Rivals
- · Two-time team captain
- · 2018 DCSAA all-state offensive line
- 2018 all-Met honorable mention
- Two-time all-league first team offensive tackle (2017-18)
- 2018 all-USA Today D.C. first team
- 2018 Sidwell Friends Coaches Award
- 2017 DCSAA all-state offensive line
- 2017 all-USA Today D.C. second team
- · 2015 football state champions
- · Nominated for 2019 Big 33 Game
- Nominated for 2019 Gatorade Player of the Year
- 2018 Pro Football Hall of Fame World Bowl in Mexico City, Mexico
- 60 tackles, three sacks and 18 pancakes as a senior
- 97 tackles (nine for loss), seven sacks, 10 pancakes and two touchdowns as a junior
- Also competed in basketball and track
- Two-time team captain of basketball team
- 2017 basketball league champions

#### Personal

- Son of Hillary Lucas and the late Victor Rouse
- Grandfather, Walter V. Rouse, was a basketball All-American at Loyola University of Chicago
- Grandfather hit the game-winning shot in overtime of the 1963 NCAA Championship game
- Eagle Scout





- Pescatarian
- Attended Perelman School of Medicine Medical and Surgical program at University of Pennsylvania
- · Attended Physician Scientist Training program: Biomedical Research Training at SMU



### #86 • Sam Roush

Tight End 6-5 • 245 • Freshman Nashville, Tenn. • Lipscomb Academy Undeclared

#### **Prior to Stanford**

- · A consensus four-star recruit
- · Ranked No. 261 nationally by PrepStar and No. 284 by ESPN
- In the state of Tennessee, ranked No. 8 by ESPN and Rivals, No. 9 by 247Sports and PrepStar and No. 13 by On3
- A unanimous top-30 tight end, ranked No. 6 at Y-TE by ESPN, No. 9 by PrepStar, No. 11 by 247Sports, No. 13 Rivals, and No. 28 by On3
- Played at Lipscomb Academy, coached by Super Bowl-winning quarterback, Trent Dilfer
- Led Lipscomb Academy to a D2-AA state title as a senior in 2021
- 2021 Tennessee Co-Defensive Player of the Year
- · Also lettered in basketball

#### Personal

- · Son of Luke and Brooke Roush
- Younger sisters are Molly and Annie
- His father played football at Duke, while his mother played volleyball at Montana State
- Maternal grandfather, Phil Olsen, played football at Utah State and in the NFL with the LA Rams, Denver Broncos and Buffalo Bills
- Maternal great uncle is Pro Football Hall of Famer and actor, Merlin Olsen
- Other maternal great uncle is former BYU and Kansas City Chiefs player, Orrin Olsen
- Paternal grandfather, John Roush, played at Ohio
- Paternal uncle, Mark Roush, played football at Northwestern
- His mother's cousin, Nathan Olsen, played football at Stanford
- His paternal great grandfather played baseball for the St. Louis Cardinals
- Other paternal great grandfather was a national runner-up at the 1941 NIT with Ohio
- Cousin, Hans, played football at BYU
- X-Prize Ocean Quest Engineering Team Member on World Championship High School Team
- · Interested in majoring in computer science
- · Originally born in Atlanta, Ga.
- Has moved seven times, living in Atlanta, Ga.; Pleasanton, Calif.; Chapel Hill, N.C.; Kuala Lumpur, Malaysia; Jakarta, Indonesia; San Jose, Calif.; and Nashville, Tenn.
- Played rugby for Jakarta Komodo Rugby Club



### #97 • Zach Rowell

Defensive Line 6-3 • 272 • Freshman San Diego, Calif. • Torrey Pines Undeclared

#### **Prior to Stanford**

- Ranked No. 44 in the state of California by On3, No. 45 by 247Sports, No. 59 by ESPN, No. 61 by Rivals and No. 81 by PrepStar
- On the defensive line, ranked No. 58 by PrepStar, No. 69 by ESPN (DE), No. 65 by On3, and No. 70 by 247Sports
- First team all-state selection as a senior
- Named second team all-state as a junior
- · Three-time all conference
- Three-time team Defensive Player of the Year
- Team Captains Award
- Three-time scholar-athlete
- As a sophomore, made 58 tackles, 11 TFLs, five sacks and 15 QB hurries
- In six-game, spring junior season, made 56 tackles, 13 TFLs, a sack and 12 QB hurries
- As a senior, made 60 tackles, 16 TFLs, five sacks and 18 QB hurries
- Earned varsity letters in football and baseball

#### Personal

- Son of Greg Rowell and Kristi Smith
- · Older sibling is Jordan, who plays soccer at San Jose State
- Great uncles, Skip and Roger Crist, played football at Stanford . . . Skip played in the 1951 Rose Bowl
- Cousin, Lexi Rowell, is a junior on the Stanford women's water polo team
- Great grandfather and grandmother also attended Stanford
- Enjoys basketball, golf, skiing and going to the beach
- Interested in majoring in communication



# #27 • Ryan Sanborn

Punter
6-3 • 207 • Senior
San Diego, Calif. • Francis W. Parker School
Management Science and Engineering

#### Career Accolades

- All-Pac-12 honorable mention PFF (2021)
- All-Pac-12 honorable mention Coaches (2020)
- CoSIDA Academic All-District (2021)
- Two-time Pac-12 All-Academic Honor Roll (2020, 2021)
- Phil Moffatt Award (2019)

### As a Senior (2022)

- · Ray Guy Award watch list
- · Preseason All-Pac-12 honorable mention (Media)
- Preseason All-Pac-12 fourth team (Athlon)

#### As a Junior (2021)

- CoSIDA Academic All-District
- Pac-12 Academic Honor Roll
- All-Pac-12 honorable mention PFF
- Averaged 43.3 yards per punt off 63 punts on the year
- Had 19 punts pin opponents inside the 20
- Had 16 punts of 50+ yards with a long of 60 yards
- Averaged 49.4 yards per punt off seven punts against No. 24 UCLA... pinned the Bruins inside the 20 twice (Sept. 25)
- Served as the place kicker, kickoff specialist and punter at No. 22 Arizona State...1-1 on field
  goals (32 yards) and didn't allow a punt return, pinning the Sun Devils inside the 20 on all three
  of his punts (Oct. 8)

### As a Sophomore (2020)

- CoSIDA Academic All-District
- Pac-12 All-Academic Honor Roll
- All-Pac-12 honorable mention (Coaches)
- Played in all six games
- Punted 23 times for an average of 39.0 yards per punt
- Had a long of 53 yards, one touchback, nine downed inside the 20, three of more than 50 yards and seven fair caught
- Punted five times for 231 yards (46.2 per punt), including a long of 52, vs. Colorado (Nov. 14)
- Punted a career-high-tying eight times for 301 yards (37.6 per punt), including a long of 49, at California in the 123rd Big Game (Nov. 27) ... pinned four of the eight punts inside the 20 yard line

### As A Freshman (2019)

- Phil Moffatt Award, given to the Most Outstanding Special Teams player
- Only true freshman specialist in country to handle punting duties full-time, kickoff at least 20 times (27) and make 7-or-more field goals
- Punted 52 times for 2,106 yards (40.5 avg) with 18 inside the 20
- Kicked off 27 times for 1,694 yards (62.7 avg) with 14 touchbacks
- Made 7-of-9 field goals with a long of 48 yards
- Punted six times for 256 yards (42.7 avg), including a 57-yard punt, vs. Oregon (Sept. 21)
- Punted three times for 151 yards (50.3 avg), including a career-best 68-yard punt in the fourth quarter, at Oregon State (Sept. 28)
- Punted eight times for 324 yards (40.2 average) and was good on his first career PAT attempt vs LICLA (Oct. 17)
- Handled all three phases of kicking game vs. Arizona (Oct. 26) ... 2-for-2 on field goals (33, 21)





... made first career field goal attempt - a 33-yard kick to close Stanford's final drive of the first half ... punted five times and averaged 43.8 yards per punt with a long of 52 ... kicked off eight times with six touchbacks

- Connected on a 40-yard field goal at Colorado (Nov. 9)
- Connected on a career-best 48-yard field goal and also made a 44-yarder vs. California (Nov. 23)

#### **Prior to Stanford**

- Prepped at Francis W. Parker School (Calif.) under head coach Matt Morrison
- · Nation's second-best kicker by PrepStar, third by Rivals, third by 247Sports, eighth by ESPN
- Nation's third-best punter by 247Sports
- California's 100th-best recruit by ESPN
- · Set 14 single-season and nine single-game school records
- 2019 All-American Bowl
- · 2018 all-USA California first team
- 2018 CIF San Diego Section Kicker of the Year
- · 2018 League Offensive Player of the Year
- · 2018 League Kicker of the Year
- · 2018 preseason all-state first team punter
- 2018 Spanos All-Star Classic Bowl
- 2018 Makasi All-Star Bowl
- 2018 USA-American Football Worldwide Elite U19 team
- · 2017 MaxPreps Preseason First-Team All-American punter
- 2017 all-league first team quarterback
- 2017 all-league kicker/punter of the Year
- 2017 all-state second team small school punter
- 2016 special teams and defensive team MVP
- 2015 U.S. Army Youth All-American Bowl
- 2015 Elite Sports All-Star Bowl
- 2014 U.S. Army Youth All-American Bowl
- · Two-time team captain
- Two-time Team MVP (2017-18)
- Also competed in baseball and lacrosse
- Two-time league champion in lacrosse (2016-17)
- 2017 all-league first team in lacrosse
- 2016 all-league second team in lacrosse
- 2015 league champion in baseball
- Two-time all-league all-academic in football and lacrosse
- 2017 all-league all-academic in baseball

#### Personal

- · Son of Susan and Richard Sanborn
- Father was on the ski team and played rugby at Lyndon State College (Vt.)
- Father also played lacrosse at Bentley University (Mass.)
- Has an older sister, Caroline



# #8 • Tristan Sinclair

Inside Linebacker
6-1 • 221 • Senior
Alamo, Calif. • San Ramon Valley
Computer Science (MS, BS)

#### Career Accolades

• Two-time Pac-12 All-Academic Honor Roll (2020, 2021)

### As a Junior (2021)

- Pac-12 Academic Honor Roll
- · Appeared in 11 games on the season
- Made 31 tackles with 1.5 TFLs and one QB hurry
- Returned from injury to have three tackles, one for a loss, against Kansas State (Sept. 4)
- Had a career-high five tackles against Washington (Oct. 30) and at Oregon State (Nov. 13)

### As a Sophomore (2020)

- Pac-12 All-Academic Honor Roll
- Did not see action

### As a Freshman (2019)

- Played in four games eligible to retain year of eligibility per NCAA redshirt rules
- · Made his career debut at UCF (Sept. 14)
- Finished with seven tackles, one tackle for loss and one pass breakup

#### **Prior to Stanford**

- Prepped at San Ramon Valley (Calif.) under head coach Andrew Becker
- · Four-star recruit by 247Sports, ESPN and PrepStar
- · Nation's 105th-best recruit by 247Sports and 256th by PrepStar
- Nation's eighth-best outside linebacker by 247Sports, 19th by PrepStar, 29th by ESPN, 35th by
- · California's 19th-best recruit by 247Sports, 33rd by PrepStar, 43rd by ESPN, 56th by Rivals
- PrepStar All-American
- · 2019 All-American Bowl
- · First All-American in school history
- · 2019 Polynesian Bowl
- · 2018 The Opening Finals
- · All-USA California second team (2018)
- All-league running back first team (2018)
- All-league linebacker first team (2018)
- · All-league defensive back first team (2017)
- · All-Bay Area (2017)
- 1,024 yards and 11 touchdowns on 138 rushes; 179 yards and four touchdowns on 10 receptions as a senior
- 290 yards and six touchdowns on 28 carries as a junior

### Personal

- Son of Julie and Andrew Sinclair
- Father played football at Stanford
- Has two older siblings, Alina and Connor
- Brother, Connor, plays football at Claremont McKenna
- Mother, sister and both aunts went to Cal
- Attended numerous Stanford games as a kid
- Told Richard Sherman after a game that it was his dream to play at Stanford
- Built his first computer in sixth grade



### #20 • Jaden Slocum

Cornerback 6-1 • 192 • Sophomore Alpharetta, Ga. • Alpharetta Undeclared

### As a Freshman (2021

- Appeared in nine games with three starts
- Made three tackles
- Made his first career start, at cornerback, against No. 24 UCLA (Sept. 25)

- One of the first two early enrollees in program history
- Played at Alpharetta High School in Alpharetta, Ga. for head coach Jason Kervin
- A consensus top-70 safety, ranked No. 33 by Rivals, No. 38 by PrepStar, No. 63 by 247Sports and
- Ranked No. 34 in Georgia by Rivals, No. 40 by PrepStar and No. 55 by 247Sports
- Team co-Captain
- 2020 preseason all-state
- 2020 Sports Illustrated All-America candidate
- Two-time all-region first team (2018-19)
- 32 solo tackles, 19 tackle assists, a sack, four interceptions and 17 passes defended in 2018-19
   ... also caught seven passes for 123 yards and two touchdowns
- 18 solo tackles, six tackle assists, three interceptions and 10 passes defended in 2019-20...
   also totaled 158 kick return yards, 169 punt return yards, 11 receptions, 103 yards receiving and two touchdowns
- Also competed in track and field
- Three-time Scholar-Athlete





#### Personal

· Son of Eric Slocum and Dawn Jessie



### #22 • E.J. Smith

Running Back
6-0 • 210 • Junior
Dallas, Texas • Jesuit College Prep
Science, Technology and Society

#### **Career Accolades**

- Pac-12 Academic Honor Roll (2021)
- · Greg Piers Award (2020)

#### As a Junior (2022)

- · Doak Walker Award watch list
- Preseason All-Pac-12 honorable mention (Media)
- Preseason All-Pac-12 second team (Phil Steele)

#### As a Sophomore (2021)

- Pac-12 Academic Honor Roll
- Appeared in seven games making one start
- Rushed for 133 yards, averaging 5.1 yards per carry, with one touchdown
- Added 15 receptions for 74 yards
- Scored his first career touchdown on a fourth quarter run, totaling 41 yards (Sept. 18)
- Broke off a career long 32 -ard run against Utah, ending with 53 rushing yards (Nov. 5)

#### As a Freshman (2020)

- · Greg Piers Award
- · Played in three games
- Totaled three catches for seven yards
- Recorded his first two receptions, making two catches for three yards at California in the 123rd Big Game (Nov. 27)

#### **Prior to Stanford**

- Prepped at Dallas Jesuit High School for head coach Brandon Hickman
- Lettered three seasons in football
- Unanimous four-star recruit ranked No. 48 by ESPN, No. 74 by Rivals, No. 87 by PrepStar and No. 339 by 247Sports
- Ranked No. 7 in Texas by Rivals, No. 9 by ESPN, No. 13 by PrepStar and No. 43 by 247Sports
- Rated the No. 3 all-purpose back by Rivals and PrepStar, the No. 5 all-purpose back by 247Sports and the No. 5 athlete by ESPN
- 2020 Under Armour All-America Game participant
- 2019 District 9-6A Offensive Player of the Year
- · 2019 Unanimous all-district first team
- 2018 all-district second team
- 2018 Team Most Valuable Player
- 2017 MaxPreps Sophomore All-American
- 2017 all-state
- 2017 Dallas Morning News Area Newcomer of the Year
- 2017 District 9-6A Newcomer of the Year
- Finished with 167 rushes for 902 yards and 22 touchdowns while adding 32 catches for 502 yards and seven touchdowns as a senior in 2019, despite missing the first two games of the season
- Rushed for 872 yards and 12 touchdowns with 39 receptions for 498 yards and five touchdowns as a junior in 2018
- Finished with 1,303 rushing yards and 26 touchdowns while adding 43 catches for 613 yards and seven scores as a sophomore in 2017

#### Personal

- Full name is Emmitt James Smith IV
- · Son of Emmitt and Pat Smith
- Father is a Pro Football Hall of Famer who rushed for 18,355 yards and 164 touchdowns in 15 NFL seasons
- Has four siblings, Jasmin, Rheagen, Skylar and Elijah
- Sister, Rheagen, plays soccer at Texas A&M



# #19 • Silas Starr

Wide Receiver
6-2 • 221 • Junior
Portland, Ore. • Central Catholic
Psychology

#### **Career Accolades**

• Pac-12 Academic Honor Roll (2021)

#### As a Sophomore (2021)

- Pac-12 Academic Honor Roll
- · Appeared in eight games with three starts
- Made six receptions for 54 yards
- Had two receptions, the first of his career, at Washington State (Oct. 16)

#### As a Freshman (2020)

· Played in two games

#### **Prior to Stanford**

- · Played at Central Catholic for head coach Steve Pyne
- Unanimous Top-10 recruit from the state of Oregon ranked No. 2 by Rivals, No. 3 by PrepStar, No. 4 by ESPN and No. 8 by 247Sports
- Left high school as Central Catholic's all-time receiving leader with 3,410 yards
- · Totaled 180 receptions and 42 touchdowns in his career
- Guided team to 2019 state championship
- 2018 all-state first team
- Two-time all-conference first team (2017-18)
- Two-time Mount Hood Conference Champions (2016, 2019)
- Also competed in track and field

#### Personal

- · Son of Ian and LaReina Starr
- Mother was an All-American and Pac-10 champion in track at Oregon
- · Has one sister, Mia
- Uncle, LaMont Woods, played football and ran track at Oregon
- Uncle, Marcus Woods, played football at Oregon
- Attended same high school as former Cardinal Brennan and Cameron Scarlett



# #26 • William Stockwell

Inside Linebacker
6-1 • 222 • Sophomore
Hyde Park, Mass. • Catholic Memorial
Undeclared

#### As a Freshman (2021)

Did not see action

#### **Prior to Stanford**

- Played at Catholic Memorial High School in West Roxbury-Boston, Mass. for head coach John DiBiaso
- · Team Captain
- · All-state first team
- · Named to Dandy Dozen list
- Two-time Catholic Conference All-Star (2018-19)
- Guided his team to a pair of State Super Bowl appearances (2018-19) and a 2019 Catholic Conference Championship
- Posted two sacks, 68 total tackles (37 solo), 25 passes defended, three forced fumbles, four fumble recoveries and two interceptions as a junior in 2019
- Managed five sacks, 57 total tackles (33 solo), 10 passes defended, three forced fumbles and two fumble recoveries as a sophomore in 2018
- · Also competed in lacrosse and hockey
- Member of Scholars Program all four years
- National Honor Society, including serving as President of National Honor Society as a senior
- Rho Kappa National Social Studies Honor Society





#### Personal

- · Son of Bill and Dawn Stockwell
- Has two siblings, Walter and Madison
- Has served as a pallbearer in two funerals for homeless veterans through his high school



# #65 • Kenji Swanson

Offensive Tackle 6-6 • 340 • Freshman Pasadena, Calif. • Sierra Canyon School Undeclared

#### **Prior to Stanford**

- Ranked No. 29 in California by Rivals, No. 40 by On3, No. 46 by PrepStar, No. 57 by ESPN and No. 91 by 247Sports
- At offensive tackle is ranked No. 37 by Rivals, No. 44 by PrepStar, No. 53 by On3, No. 67 by ESPN and No. 96 by 247Sports
- Led Sierra Canyon to three league championships
- · Didn't start playing football until the ninth grade
- · Also lettered in basketball and track and field

#### Personal

- · Son of Michael and Christine Swanson
- · Siblings are Cole, Luke and Julia
- · His name means "healthy, intelligent, second son" in Japanese
- · Interested in majoring in film and media studies



# #24 • Jay Symonds

FUIIDACK

6-3 • 251 • Fifth Year Melrose, Mass. • Buckingham Browne & Nichols Human Biology

#### As a Senior (2021)

- Stanford Special Teams Player of the Game (Week 2, USC)
- · Appeared in 11 games
- Scored a touchdown with 56 receiving yards on the season
- Scored his first career touchdown and added a 26-yard reception at Vanderbilt (Sept. 18)

#### As a Junior (2020)

· Played in three games

#### As a Sophomore (2019)

- Played in all 12 games
- · Had four catches for 11 yards

#### As a Freshman (2018)

- Played in each of the last four games eligible to retain year of eligibility via NCAA redshirt rules
- Made collegiate debut in win over Oregon St. (Nov. 10)
- Stanford went 4-0 in games in which he played

#### **Prior to Stanford**

- Prepped at Buckingham Browne & Nichols (Mass.) under head coach Mike Wiley
- First true eighth grader to start on high school's varsity football team
- Five-year varsity starter
- Nation's second-best fullback by 247Sports and PrepStar
- Nation's 24th-best Y-tight end by ESPN
- · Massachusetts's third-best recruit by Rivals, ESPN and PrepStar, fifth by 247Sports
- 96 career receptions for 1,438 yards and 16 touchdowns
- 2017 Mass Prep Stars Preseason Super Team
- 2017 BB&N team captain
- 2017 Hugh Caldera Bowl finalist
- 2016 ITHMA all-state
- 2016 Mass Prep Stars All-State Super Team
- 2016 Rivals/Under Armour Select Camp

- 2016 ISL champion
- 2016 Ken O'Keefe Bowl champion
- · Two-time all-conference first team
- · Also competed in basketball

#### Personal

- Full name is Jav Patrick Symonds Jr.
- Son of Jay and Lisa Symonds
- Father played football at Bentley
- Mother played volleyball at Salem State
- Has one sibling, Holden
- Uncle, Jon Symonds, played football at Massachusetts
- · Uncle, Jeff Murray, played baseball at Merrimack
- Maternal 11th great-grandfather was a passenger on the Mayflower
- · Maternal great-grandfather was Purple Heart recipient, survived Normandy beach storming
- · Maternal grandfather was drafter on design team for original Stealth Bomber
- · Played over three quarters of a football game with a collapsed lung



# #90 • Tevarua Tafiti

Edge 6-2 • 227 • Freshman Waipahu, Hawaii • Punahou School Undeclared

#### **Prior to Stanford**

- · A unanimous four-star prospect
- Ranked No. 230 by Rivals, No. 246 by PrepStar and No. 253 by ESPN
- The top-ranked recruit in Hawaii by Rivals, ESPN, PrepStar and On3, and No. 2 by 247Sports
- Ranked No. 17 at weak-side defensive end by Rivals, No. 23 at outside linebacker by ESPN, No. 26 at linebacker by PrepStar, and No. 31 at linebacker by 247Sports and No. 35 by On3
- 2022 Polynesian Bowl selection
- All-state selection
- All-ILH selection
- Two-time OC16 Player of the Game
- John Fox Award winner for athletic and academic success
- · Also lettered in wrestling

#### Personal

- · Parents are Matthew and Traci
- · Siblings are Tavehi, Hina and Tautua
- Interested in majoring in environmental engineering
- Born in Lihue, Hawaii



# #95 • Aristotle Taylor

Edge

6-7 • 254 • Sophomore
Birmingham, Mich. • Brother Rice
Undeclared

#### As a Freshman (2021)

Did not see action

#### **Prior to Stanford**

- Played one season for Brother Rice and coach Adam Korzeniewski
- · Also played one season of basketball, his freshman year
- · Honor roll student

#### Personal

- · Son of Erin Taylor and the late Ken Taylor
- Has four siblings: Auguste, Xavier, Armelle and Genvieve
- Grandfather, Larry Dressell, played two seasons with the Pittsburgh Steelers
- Prior to playing football his senior year, he was a semi-professional Fortnite player and enjoys building computers







# #85 • Shield Taylor

Fullback
6-3 • 242 • Sophomore
Alexandria, La. • Alexandria Senior
Undeclared

#### As a Freshman (2021)

· Appeared in the final two games of the season, retains the ability to redshirt

#### **Prior to Stanford**

- Played at Alexandria Senior High School in Alexandria, La. for head coach Thomas Bachman
- Ranked the No. 18 Y-Tight End by ESPN, No. 20 tight end by PrepStar and Rivals and the No. 30 tight end by 247Sports
- Ranked No. 11 in Louisiana by PrepStar, No. 14 by Rivals, No. 19 by 247Sports and No. 20 by ESPN
- · 2019 all-Cenla first team
- 2019 all-district first team
- · 2019 all-state second team
- · Four catches for 75 yards and a touchdown as a junior
- Also competed in track and field and soccer
- · 2020 all-academic
- · National Honor Society

#### Personal

- · Son of Parrish and Rhonda Taylor
- Has three siblings, Skylar, Suede and Slayte



# #26 • Jason Thompson

Wide Receiver
5-10 • 178 • Freshman
Stevenson Ranch, Calif. • Harvard-Westlake
Undeclared

#### **Prior to Stanford**

- A top-90 prospect in California according to four recruiting services, ranked No. 71 by PrepStar and On3, No. 79 by ESPN, No. 81 by 247Sports and No. 87 by Rivals
- A top-150 wide receiver, ranked No. 122 by PrepStar, No. 133 by 247Sports, No. 140 by On3, and No. 148 by ESPN
- · Led Harvard-Westlake to an undefeated season and a league title as a junior in the spring
- Daily News' Male Athlete of the Year
- · Del Rey League MVP
- · California Player of the Year (small schools)
- · LA Times "Receiver to Watch"
- Two-time team MVP
- Lester Medvene Award for Most Outstanding Sophomore
- As a senior made 64 receptions for 1,237 yards and 18 touchdowns
- Scored 29 touchdowns in his career with 3,424 yards
- Scored five touchdowns with 380 yards in the league championship game in the Rose Bowl as a junior
- Also lettered in track and field, breaking the 29-year old school record and winning the Arcadia Invitational in the triple jump (47-2)

#### Personal

- Son of Shelitta Castille-Thompson and the late Bobby Thompson
- Has a younger sister, Jessica
- Father played basketball at Arizona State and ranks third in career assists after ending his
  career with the record
- Grandfather, Bobby, played football at Arizona, and is enshrined in the school's Hall of Fame . . . had a nine-year professional career in the NFL and CFL
- Has his black belt in Taekwondo
- Enjoys listening to music, anime and going to the beach
- · Interested in majoring in ethics in society or science, technology and society
- Born in Los Angeles



# #28 • Joshua Thompson

Cornerback
6-1 • 195 • Freshman
Upper Marlboro, Md. • St. John's College (D.C.)
Undeclared

#### **Prior to Stanford**

- · A four-star recruit according to On3
- The top-ranked recruit in Washington D.C. according to ESPN, PrepStar and On3, ranked No. 2 by 247Sports
- Ranked No. 36 at cornerback by On3, No. 51 by PrepStar, No. 56 by 247Sports, No. 58 by ESPN, and No. 69 by Rivals
- Led St. John's College HS to a D.C. championship for the Washington Catholic Athletic Conference
- · 2022 Under-Armour All-American Game
- · Two-time first team all-conference
- Named first team All-Met by the Washington Post
- Mat Dillon Award winner for best two-sport athlete
- · Also lettered in track and field
- Honor roll

#### Personal

- Son of Steve and Sabrina Thompson
- · Younger siblings are Sophia and Symone
- His grandfather at one time owned the Maryland state record for the 110m hurdles
- Wants to become an actor
- · Has been playing football since he was four years old
- · Interested in majoring in psychology
- · Born in Baltimore, Md.



### #6 • Nicolas Toomer

Cornerback
6-2 • 185 • Senior
Tyrone, Ga. • Sandy Creek
Science, Technology and Society

#### As a Junior (2021)

- Appeared in nine games with three starts
- Made three pass breakups and 22 tackles
- Added a TFL
- Had a tackle and a pass breakup against No. 24 UCLA (Sept. 25)
- Led the Cardinal with 10 tackles seven solo against No. 3 Oregon (Oct. 2)
- Had six tackles and a pass breakup at Oregon State (Nov. 13)

#### As a Sophomore (2020)

Did not see action

#### As a Freshman (2019)

- Played in one game eligible to retain year of eligibility via NCAA transfer rules
- Made his career debut at Washington State (Nov. 16)

#### **Prior to Stanford**

- Prepped at Sandy Creek (Ga.) under head coaches Wayne Brantley and Brett Garvin
- Nation's 45th-best safety by PrepStar
- Nation's 62nd-best cornerback by ESPN, 84th by Rivals and 105th by 247Sports
- Georgia's 45th-best recruit by PrepStar, 62nd by ESPN, 84th by Rivals and 105th by 247Sports
- Two-time all-region defense first team (2016, 2018)
- 2018 all-county defense first team
- 2017 all-region defense second team
- · One interception as a freshman cornerback
- · Seven interceptions and 30+ tackles as a sophomore cornerback
- Three interceptions and 50+ tackles as a junior safety
- · Five interceptions and 36 tackles as a senior cornerback
- Also competed in track
- 2018 highest point scorer at Class 4A track and field state championships





- 2018 state champion in the 400 meters (Class 4A)
- 2018 Class 4A state champion in the 4x400-meter relay
- 2017 Class A state champion in the 4x400-meter relay
- 2016 Class A triple jump state champion
- · 2015 Class A state championship team
- · Landmark Christian school record holder in the 400 meters (49.67)

#### Personal

- Son of Natalie and La'Mont Toomer
- · Father played football at West Georgia
- Has an older sister, Lauren
- Sister, Lauren, ran track at Georgia Southern



# #81 • Brycen Tremayne

Wide Receiver 6-4 • 212 • Fifth Year Losa Angeles, Calif. • Venice Economics

#### **Career Accolades**

- Three-time Pac-12 Academic Honor Roll (2019, 2020, 2021)
- Burlsworth Trophy nominee (2020, 2021)

#### As a Fifth Year (2022)

- · Preseason All-Pac-12 fourth team (Athlon)
- Shrine Bowl Watch List

#### As a Senior (2021)

- Pac-12 Academic Honor Roll
- Burlsworth Trophy nominee
- Preseason All-Pac-12 second team (Phil Steele)
- Stanford Special Teams Player of the Game (Week 2, USC)
- Was the team's leading receiver with five touchdowns and 240 yards before suffering a seasonending injury in the fifth game
- Scored a touchdown in all five games he played in
- Hauled in five receptions for 62 yards and a touchdown against Kansas State, all team highs (Sept. 4)
- Caught a touchdown at Vanderbilt, adding 54 yards on five receptions (Sept. 18)

#### As a Junior (2020)

- Pac-12 All-Academic Honor Roll
- Burlsworth Trophy nominee
- Played in all six games and made two starts
- Caught 14 passes for 265 yards
- Caught three passes for 48 yards at No. 12 Oregon (Nov. 7)
- Caught two passes for 59 yards at No. 23 Washington (Dec. 5)
- Career-best four catches for 58 yards, including a 40-yard reception, at Oregon State (Dec. 12)
- Matched a career high with four catches for a career-best 88 yards, including a career-long 42-yard reception, in a double-overtime win at UCLA (Dec. 19)

#### As a Sophomore (2019)

- Member of Pac-12 Fall Academic Honor Roll
- Played in all 12 games
- Three catches for 22 yards and three touchdowns
- Recorded four total touchdowns on the season (3 receptions and 1 blocked punt return)
- Made his first career catch, a three-yard touchdown reception from Davis Mills, at Oregon State (Sept. 28)
- Recovered a Spencer Jorgensen blocked punt in the end zone for a Stanford touchdown vs. UCLA (Oct. 17) - his second career TD
- Caught one pass for 14 yards and a touchdown vs. Arizona (Oct. 26) ... touchdown was the third
  of his career, including his second touchdown reception on his second career catch
- Managed touchdown catch on Stanford's opening drive vs. Notre Dame (Nov. 30) his third career touchdown reception on his third career reception

#### As a Freshman (2018)

Did not see action

#### **Prior to Stanford**

- Prepped at Venice (Calif.) under head coach Angelo Gasca as a senior
- Quarterback/safety for Windward High School for three years before transferring to Venice
- 44 receptions, 827 receiving yards, 1,073 total yards, 14 receiving touchdowns, 18.8 yards per catch and one passing touchdown as a senior
- · Also competed in baseball and track and field

#### Personal

- Son of Lexine Wong and Cuyler Tremayne
- · Has a younger sister, Sydney



# #4 • Salim Turner-Muhammad

Cornerback
5-11 • 190 • Senior
Corona, N.Y. • Episcopal (Va.)
Economics

#### Career Accolades

• Two-time Pac-12 All-Academic Honor Roll (2020, 2021)

#### As a Junior (2021)

- Pac-12 Academic Honor Roll
- · Appeared in the final four games of the year, making one start
- · Had nine tackles
- Made his first appearance of the season against Utah after suffering a preseason injury (Nov. 5)

#### As a Sophomore (2020)

- Pac-12 All-Academic Honor Roll
- · Played in and started five games
- Totaled 17 tackles and one tackle for loss
- · Added one pass breakup and one forced fumble
- Made first career start and finished with four tackles (three solo) at No. 12 Oregon (Nov. 7)
- Managed four tackles and a pass breakup while also forcing his first career fumble at California in the 123rd Big Game (Nov. 27)

#### As a Freshman (2019)

• Did not see action

#### **Prior to Stanford**

- Prepped at Episcopal (Va.) under head coach Mark Moroz and Panos Voulgaris
- Also competed in track
- Four-star recruit by ESPN, PrepStar and 247Sports
- Nation's 189th-best recruit by ESPN, 210th by PrepStar, 223rd by 247Sports
- Nation's 14th-best cornerback by PrepStar, 16th by ESPN, 21st by 247Sports, 48th by Rivals
- Virginia's fourth-best recruit by ESPN, sixth by PrepStar, seventh by 247Sports, 10th by Rivals
- No. 1-rated cornerback in Virginia by 247Sports
- PrepStar All-American
- 2018 The Opening Finals
- All-Met honorable mention (2018)
- Two-time all-league first team (2017-18)
- All-state first team (2017)
- 2016 league champions
- 10 career interceptions (three as a senior, five as a junior, two as a sophomore)
- Six passing touchdowns, 11 rushing touchdowns and one receiving touchdown as a freshman
- · High school teammate of current Cardinal Ricky Miezan
- Served as sports media camera operator and broadcaster in high school
- · Attended four different high schools

#### Persona

- Son of Rita Bridgewater Turner and David Turner
- Has six siblings, Khairi, Aisha, David, Jabril, Niya and Khalil







### #72 • Austin Uke

Offensive Guard
6-2 • 290 • Sophomore
Cedar Hills, Texas • Parish Episcopal School
Undeclared

#### As a Freshman (2021)

Did not see action

#### **Prior to Stanford**

- Played at Parish Episcopal School in Dallas, Texas for head coach Dan Novakov
- · A four-star by 247Sports
- A consensus Top 35 offensive tackle ranked No. 27 by PrepStar, No. 34 by ESPN and No. 35 by 247Sports
- Ranked No. 49 in Texas by 247Sports, No. 58 by PrepStar, No. 67 by ESPN and No. 93 by Rivals
- Guided his team to a pair of State titles in 2019 and 2020
- · 2021 247 Sports 4-Star Athlete
- 2021 Blue-Gray All-American
- · Also competed in track and field
- · National Honor Society

#### Personal

- · Son of Austin and Irene Uke
- · Has three sisters, Claire, Tiffany and Jessica
- · Sister, Claire, ran track at Rice
- Sister, Jessica, played volleyball at Arkansas State
- First generation Nigerian-American



# #89 • Lukas Ungar

Tight End
6-4 • 243 • Junior
Mendham, N.Y. • Delbarton School
Science, Technology and Society

#### **Career Accolades**

• Pac-12 Academic Honor Roll (2021)

#### As a Sophomore (2021)

- Pac-12 Academic Honor Roll
- · Made seven appearances with one start
- · Had two receptions for 13 yards
- · Caught his first pass at Washington State (Oct. 16)

#### As a Freshman (2020)

• Played in one game

#### **Prior to Stanford**

- Played at Delbarton School for head coach Brian Bowers
- Four-star recruit by Rivals and PrepStar, who ranked him No. 296
- Consensus top 10 recruit in New Jersey ranked No. 7 by PrepStar, No. 8 by Rivals, No. 9 by 247Sports and No. 11 by ESPN
- Unanimous top 20 tight end ranked No. 6 by ESPN and PrepStar, No. 11 by Rivals and No. 20 by 247Sports
- Pro Football Hall of Fame World Bowl participant
- 2019 team captain
- Did not play football in 2019 due to injury
- Awarded John Kowalik Coaches Cup in 2019 for football leadership
- Played in just three games as a junior in 2018, totaling 18 receptions for 232 yards and three touchdowns
- 2016 Under Armour Underclassmen All-American
- 2016 all-conference second team
- Had 25 catches for 442 yards and four touchdowns as a sophomore in 2017
- Also competed in basketball and lacrosse
- Led basketball team to the Morris County Championship in 2018

- Lacrosse team was ranked No. 1 in 2018, won the New Jersey Tournament of Champions and was Morris County Champions
- · Earned highest academic honors during the fall term of his senior year
- · Also earned academic honors each of his first three years

#### Personal

- · Son of Mark and Katherine Ungar
- · Has three siblings, Matthew, Kolina and Kendell
- Brother, Matthew, played football at Georgetown
- Sister, Kolina, is a member of Vermont's lacrosse program
- Great-grandfather, David Munson, was a 1904 Olympic Gold Medalist in track & field and was a collegiate national champion at Cornell in both 1904 and 1905
- Great-grandfather, Harvey Benjamin Blanton, was a captain of the University of Texas' track & field program in the mid-1920s



# #15 • Connor Weselman

Punter
6-3 • 210 • Sophomore
Atlanta, Ga. • Westminster School
Undeclared

#### As a Freshman (2021)

• Made one appearance as a holder, retains the ability to redshirt

#### **Prior to Stanford**

- Played at The Westminster Schools in Atlanta, Ga. for head coach Gerry Romberg
- The No. 3 punter nationally according to PrepStar, No. 5 punter according to 247Sports and the No. 8 kicker according to ESPN
- · 2020 preseason all-state
- 2019 all-region
- 2019 all-state
- 2019 Georgia Elite Classic participant
- 2019 GACA North/South All-Star Classic participant
- Charted third in the 2020 Kohl's National Scholarship Camp out of approximately 300 kickers
- Won Chris Sailer Kicking 2020 Top 12 Head to Head Punt Bracket
- Gross punt average of 41.5 yards and a net of 39 yards in the 2020 regular season
- · Also competed in swimming, soccer and track and field
- Helped his swim team to a pair of state championships (2019-20)
- · National Honor Society
- · AP Scholar with Honor

#### Personal

- Son of Brad and Kelly Weselman
- Has one brother, Bryan
- Uncle, Mark Browne, played football at Oklahoma State



# #29 • Terian Williams

Safety 5-8 • 175 • Freshman Duluth, Ga. • Johns Creek Undeclared

#### **Prior to Stanford**

- Ranked No. 53 in the state of Georgia by ESPN, No. 75 by PrepStar, No. 79 by Rivals, No. 94 by On3 and No. 101 by 247Sports
- The nation's No. 31-ranked athlete according to On3, No. 45 by ESPN, No. 46 by PrepStar, the No. 57 safety by Rivals, and the No. 84 athlete by 247Sports
- 2022 All-American Game
- 2022 Polynesian Bowl
- 2021 Nike Opening participant
- Two-time all-American (Adias and MaxPreps)
- Four-time all-state
- First team All-Fulton County
- Three-time all-region





- · Touchdown Club of Atlanta all-star
- In his career, made 211 tackles (129 solo), 21 pass breakups and 11 interceptions
- Owns the school record for interceptions in a season
- · Four-year letterwinner in football and track and field
- · Two-time state finalist in 4x100 relay
- · Coaches Award, Scholar-Athlete Award, and Captains Award recipient
- · Johns Creek High School Hall of Fame inductee

#### Personal

- · Son of Terian and Tamara Williams
- · Siblings are India and Imani
- · Interested in majoring in management science and engineering
- · Born in Atlanta, Ga.



### #21 • Kendall Williamson

Safety
6-0 • 203 • Fifth Year
Snellville, Ga. • Brookwood
Sociology (MA) • Product Design (BS)

#### **Career Accolades**

- · CoSIDA Academic All-District (2020)
- Three-time Pac-12 All-Academic Honor Roll (2019, 2020, 2021)
- Tommy Vardell Award (2021)

#### As a Fifth Year (2022)

- Preseason All-Pac-12 third team (Athlon)
- · Shrine Bowl Watch List

#### As a Senior (2021)

- Tommy Vardell Award
- Pac-12 Academic Honor Roll
- Started all 12 games at strong safety
- Finished third on the team with 66 tackles, 44 solo
- Added a sack, 3.5 TFLs and seven pass breakups, and a forced fumble
- Has six tackles, five solo, at No. 14 USC (Sept. 11)
- Had six tackles and two pass breakups at Vanderbilt (Sept. 18)
- Made a career-high eight tackles against No. 24 UCLA, adding a pass breakup (Sept. 25)
- · Had a pair of pass breakups at Washington State (Oct. 16)
- Forced a fumble at Oregon State, making seven tackles (Nov. 13)

#### As a Junior (2020)

- CoSIDA Academic All-District
- Pac-12 All-Academic Honor Roll
- · Played in and started all six games
- Totaled 32 tackles with 1.5 tackles for loss
- Managed a team-best six tackles (four solo) at No. 23 Washington (Dec. 5)

#### As a Sophomore (2019)

- Pac-12 Fall Academic Honor Roll
- Played in 11 games with nine starts
- Totaled 47 tackles with one tackle for loss, one pass breakup and one fumble recovery
- Recovered a fumble vs. Northwestern
- Matched a career high with seven tackles vs. Oregon

#### As a Freshman (2018)

- Played in 10 games and started one
- · Finished with 16 tackles (14 solo), 2.0 tackles for loss and two pass breakups
- Made collegiate debut in win at No. 20 Oregon (Sept. 22)
- One tackle and one pass breakup in win over Oregon State (Nov. 10)
- Led team with season-high seven tackles (all solo) and 2.0 tackles for loss, and one pass breakup in win at UCLA (Nov. 24)

#### **Prior to Stanford**

- Prepped at Brookwood (Ga.) under head coach Phillips Jones
- · Four-star recruit by Rivals, 247Sports and PrepStar
- · Nation's 261st-best recruit by PrepStar, 342nd by 247Sports

- Nation's 26th-best cornerback by PrepStar, 32nd by 247Sports, 34th by Rivals, 89th by ESPN
- Georgia's 25th-best recruit by PrepStar, 31st by 247Sports, 35th by Rivals, 105th by ESPN
- 94 tackles, four interceptions (two returned for touchdowns), six pass breakups as a senior
- Team captain
- · 2017 Georgia Sports Writers Association all-state second team
- · 2017 Gwinnett Daily Post all-county first team
- · 2017 all-county second team
- 2017 all-region first team
- Led team to 2017 regional title
- Also competed in track
- 4.0 grade-point average
- 2016 all-state academic
- · Georgia Certificate of Merit Scholar
- Three-time Brookwood Scholar Athlete

#### Personal

- Full name is Kendall Tyler Williamson
- Son of Bethel and Ursula Williamson
- · Has one brother, Chris
- Brother, Chris, played football at Florida and Minnesota



# #4 • Michael Wilson

Wide Receiver
6-2 • 209 • Fifth Year
Simi Valley, Calif. • Chaminade
Communication (MA) • Management Science and
Engineering (BS)

#### **Career Accolades**

- All-Pac-12 honorable mention Coaches (2020)
- Al Masters Award (2021)
- Jim Reynolds Award (2021)
- Team Technician Award (2020)
- Frank Rehm Award (2019, 2020)
- Three-time Pac-12 All-Academic Honor Roll (2019, 2020, 2021)

#### As a Fifth Year (2022)

- Preseason All-Pac-12 second team (Phil Steele)
- Preseason All-Pac-12 third team (Athlon)
- · Shrine Bowl Watch List

#### As a Senior (2021)

- · Al Masters Award
- Jim Reynolds Award
- Pac-12 Academic Honor Roll
- Returned from injury to start the last four games of the season
- Hauled in 19 receptions, fifth on the team, for 185 yards, sixth on the team
- Returned from injury against Utah his first game in 11 months (Nov. 5)
- Had over 50 receiving yards in each of the final three games high of 61 receiving yards came against California (Nov. 20)

#### As a Junior (2020)

- Pac-12 All-Academic Honor Roll
- All-Pac-12 honorable mention (Coaches)
- Team Technician Award
- Frank Rehm Award, given to the Most Outstanding Players in the Big Game
- · Played in and started each of the first four games before a season-ending injury
- · Finished third on the team with 19 catches for 261 yards and a touchdown
- Caught six passes for 95 yards against Colorado (Nov. 14)
- Caught seven passes for 88 yards and his first touchdown of the season at California in the 123rd Big Game (Nov. 27)

#### As a Sophomore (2019)

- Pac-12 All-Academic Honor Roll
- Frank Rehm Award, given to the Most Outstanding Players in the Big Game
- Started all 12 games for the Cardinal
- Led team with 56 catches for 672 yards and added five touchdowns, second most on the team
- Returned 12 punts for 72 yards





- 47 yards receiving and a touchdown on six catches vs. Northwestern (Aug. 31)
- Registered five receptions for 71 yards and a touchdown at UCF (Sept. 14)
- Caught three passes for a career-best 87 yards and a touchdown while also registering 27 punt return yards to finish with a career-best 114 all-purpose yards at Oregon State (Sept. 28)
- Caught five passes for a career-best 114 yards and one touchdown at Washington State (Nov. 16) ... touchdown was his fourth of the season and fifth of his career, while the 100-yard game was the first of his career ... receiving yards were highlighted by a career-best 47-yard reception from Davis Mills
- Caught a career-best 10 passes for 96 yards and a touchdown vs. Notre Dame (Nov. 30)

#### As a Freshman (2018)

- Played in all 13 games and started two
- Finished with 14 receptions for 126 yards and one touchdown ... also returned eight punts for 65 yards (8.1 yards/return), and rushed twice for nine yards
- · Had at least one catch in nine games, including each of the last eight
- Made collegiate debut in season opener against San Diego State (Aug. 31)
- First career reception for one yard, two punt returns for 37 yards in win over UC Davis (Sept. 15)
- One catch, 26-yard touchdown vs. Utah (Oct. 6)

#### **Prior to Stanford**

- Prepped at Chaminade (Calif.) under head coach Ed Croson
- · Four-star recruit by Rivals, ESPN, 247Sports and PrepStar
- Nation's 210th-best recruit by PrepStar, 219th by ESPN, 238th by 247Sports
- Nation's 34th-best wide receiver by ESPN, 36th by PrepStar, 40th by 247Sports, 47th by Rivals
- California's 27th-best overall recruit by ESPN, 31st by PrepStar, 34th by 247Sports, 42nd by Rivals
- 56 receptions for 1,157 yards and 12 touchdowns as a senior
- 70 receptions for 1,280 yards and 12 touchdowns as a junior
- 36 receptions for 463 yards and four touchdowns as a sophomore
- 2018 Polynesian Bowl participant
- · 2017 Mission League MVP
- 2017 Chaminade football MVP
- Two-time Chaminade Male Athlete of the Year
- Two-time first-team all-league (2016-17)
- 2016 all-state wide receiver
- Two-time all-section
- Led section in receiving yards in 2016
- · 2016 Chaminade Football Offensive Player of the Year
- · Left high school as school's all-time leading receiver (2,900 yards)
- Led team to 2017 Mission League title
- Also competed in basketball

#### Personal

- Full name is Michael George Wilson
- Son of Ngaire and Orville Wilson
- Has three siblings, Davon, Marcus and Miles
- Aunt, Maureen Jacobson, played soccer for the New Zealand World Cup team and was the first women's player inducted into the Wellington Football Hall of Fame
- · Uncle, Craighton McFarlane, played football at Prairie View A&M
- Cousin, Craighton Rafael McFarlane, ran track at Sacramento State



# #36 • Collin Wright

Safety 6-0 • 190 • Freshman Manvel, Texas • Manvel Undeclared

#### **Prior to Stanford**

- A four star prospect according to ESPN
- Ranked No. 71 in Texas by ESPN, No. 77 by PrepStar, No. 99 by Rivals, No. 122 by On3 and No. 134 by 247Sports
- A consensus Top-75 defensive back, at safety is ranked No. 30 by ESPN, No. 41 by PrepStar, No. 70 by On3 and No. 73 by 247Sports . . . is ranked No. 71 at cornerback by Rivals
- Earned seven varsity letters from Manvel High School
- · Named the defensive player of the year
- A three-time all-state selection
- · Also named all-district three times

- Totaled 156 tackles, 13 interceptions and 16 PBU in his prep career
- · Also lettered in basketball and track
- · High school honor roll
- · National Honor Society member

#### Personal

- · Parents are Lisa and Chad Wright
- Has an older brother, Jalen
- Intends to study management science and engineering or communications
- Enjoys watching movies, playing video games, song writing, video creation and photography
- · Originally from Houston



# **#18 • Jimmy Wyrick**

Safety
5-10 • 183 • Sophomore
Dallas, Texas • South Oak Cliff
Undeclared

#### Career Honors

· Outstanding Freshman Award (2021)

#### As a Freshman (2021)

- Outstanding Freshman Award
- Stanford Defensive Player of the Game (Week 3, Vanderbilt)
- · Appeared in 11 games making six starts at nickle
- Made 25 tackles with an interception and six pass breakups
- Made his first career start at nickel at No. 14 USC, adding a pass breakup (Sept. 11)
- Had his first interception in opponent territory to set up a Cardinal touchdown at Vanderbilt...
   totaling four tackles and three pass breakups (Sept. 18)
- Had a pass breakup and three tackles at Oregon State (Nov. 13)

#### **Prior to Stanford**

- Played at South Oak Cliff High School in Dallas, Texas for head coach Jason Todd
- At cornerback, ranked No. 38 by Rivals, 39 by PrepStar, No. 63 by ESPN and No. 64 by 247Sports
- Ranked No. 49 in Texas by Rivals and No. 77 by Prepstar
- Two-time all-district first team (2018-19)
- 2019 all-state second team
- Two interceptions, six pass breakups, a sack and 28 tackles (19 solo) so far in 2020
- Three pass breakups, 22 solo tackles and 38 total tackles in 2019
- Three interceptions, a fumble recovery, 28 solo tackles and 43 total tackles in 2018
- One fumble recovery, an interception and eight solo tackles in 2017
- · Also competed in basketball and track and field
- Honor Roll

#### Personal

- Son of Jimmy and Hatthasone Wyrick
- · Father played football at Minnesota
- · Has one sibling, Dominique



# #84 • Benjamin Yurosek

Tight End
6-4 • 242 • Junior
Bakersfield, Calif. • Bakersfield Christian
Science, Technology and Society

#### **Career Honors**

- All-Pac-12 first team tight end PFF (2021)
- All-Pac-12 third team tight end Phil Steele (2021)
- All-Pac-12 honorable mention tight end Coaches (2021)
- Deswarte-Eller Award (2021)
- Frank Rehm Award (2021)
- Pac-12 Academic Honor Roll (2021)





#### As a Junior (2022)

- · John Mackey Award watch list
- · Preseason All-Pac-12 second team (Media)
- · Preseason All-Pac-12 first team (Phil Steele)
- Preseason All-Pac-12 second team (Athlon)

#### As a Sophomore (2021)

- · All-Pac-12 first team PFF
- All-Pac-12 third team tight end Phil Steele
- All-Pac-12 honorable mention tight end Coaches
- Deswarte-Eller Award
- · Frank Rehm Award
- Pac-12 Academic Honor Roll
- Started 11 games at tight end, hauling in 43 receptions and led the team with 658 receiving yards
- Added three touchdowns
- Average 15.3 yards per reception to rank third among Power-5 tight ends averaging at least 3.5
  receptions per game
- Had 13 receptions of 20+ yards to rank second among Power-5 tight ends
- Only tight end in the Pac-12 to have multiple 40+ yard touchdown catches
- Had career highs in receptions (6) and receiving yards (118) at No. 22 Arizona State, becoming
  the first Stanford tight end with a 100-yard receiving game since Colby Parkinson in 2018 (Oct.
  8)
- Almost passed the century mark with 99 receiving yards at Washington State . . . scored his first touchdown on a then career best 45-yard reception (Oct. 16)
- Had 93 receiving yards off six receptions against Washington (Oct. 30)
- · Had 27 receiving yards and a touchdown at Oregon State (Nov. 13)
- Made five receptions for 64 yards against California (Nov. 20)
- Hade 87 yards off five receptions, including a career-long 49 yard reception for a touchdown against Notre Dame (Nov. 27)

#### As a Freshman (2020)

• Played in all six games

#### **Prior to Stanford**

- Played at Bakersfield Christian for head coach Darren Carr
- Four-star recruit ranked No. 283 by 247Sports
- Ranked No. 26 in the state of California by 247Sports, No. 41 by PrepStar, No. 43 by Rivals and No. 58 by ESPN
- Consensus top 15 tight end ranked No. 12 by ESPN, No. 13 by 247Sports and PrepStar
- Ranked as the No. 24 athlete by Rivals
- Two-time all-state first team (2017-18)
- Two-time County Defensive Player of the Year (2018-19)
- Three-time all-league first team (2017-19)
- 2019 CIF Division 3-A State Champions, the first in school history
- Caught three touchdowns in his final high school game to secure the win in the State Championship
- Three-time League Champion
- Totaled 49 catches for 741 yards and 11 touchdowns offensively and made 81 tackles (24 for loss), 22 sacks, five forced fumbles and one interception as a senior in 2019
- Had 27 catches for 329 yards and four touchdowns as a sophomore in 2018 and added 82 tackles (15.5 for loss) and 15.5 sacks
- Registered 35 catches for 346 yards and three touchdowns offensively with 64 tackles (20 for loss) and 13 sacks as a sophomore in 2017
- Also competed in basketball
- Member of the National Honor Society

#### Personal

- Son of Derek and Kellie Yurosek
- · Father played football at Colorado State
- Mother played volleyball at Colorado State
- Has four siblings, Sophia, Calvin, Owen and Vivian
- Great-grandfather, Mike Yurosek, is credited with inventing the baby carrot
- Family owns horses, cows and chickens







# **DAVID SHAW**

# BRADFORD M. FREEMAN DIRECTOR OF FOOTBALL 12TH SEASON

16TH YEAR AT STANFORD (27TH SEASON OVERALL)

#### **Honors and Awards**

- 2022 Bear Bryant Heart of a Champion Award
- 2020 Uplifting Athletes' Rare Disease Champion Team
- 2017 Bobby Dodd Coach of the Year
- 2017 Pac-12 Conference Coach of the Year
- 2015 Pac-12 Conference Coach of the Year
- 2015 Pac-12 Conference Coach of the Ye
- 2015 AFCA Regional Coach of the Year
- 2015 Eddie Robinson Coach of the Year Award finalist
- 2015 Paul "Bear" Bryant Coach of the Year finalist
- 2013 AFCA Regional Coach of the Year
- 2013 Eddie Robinson Coach of the Year Award finalist
- 2013 Paul "Bear" Bryant Coach of the Year finalist
- 2012 Pac-12 Conference Coach of the Year
- 2012 Paul "Bear" Bryant Coach of the Year finalist
- 2011 Pac-12 Conference Coach of the Year
- 2011 AFCA Regional Coach of the Year
- 2011 Paul "Bear" Bryant Coach of the Year finalist

David Shaw enters his 12th season as the Bradford M. Freeman Director of Football in 2022. A 1995 Stanford graduate who is the fifth alum to hold the position, Shaw is the 34th head coach in Stanford history, and the winningest coach in program history.

In his first 11 seasons, Shaw has guided Stanford to 93 wins, eight bowl games, four Pac-12 Championship Game appearances and three Rose Bowl Games. Shaw's teams have won at least 11 games four times and at least eight games eight times. He owns a career record of 93-45 (.674), including a 64-32 (.667) record in Pac-12 play. His 93 victories are tied for the 10th-most in conference history while his 64 league wins are tied for sixth most.

Shaw has led Stanford to three Pac-12 titles and a pair of wins in The Granddaddy of Them All. In total, the Cardinal has won five bowl games under Shaw.

Shaw is the longest tenured Black head football coach in FBS history at one school and the winningest Power Five Black head football coach.

He owns a 29-23 (.558) record against AP Top-25 opponents with 17 of those victories over Top-15 foes, 11 against Top-10 teams and five over Top-5 opponents.

Shaw's Cardinal has defeated multiple Top-15 opponents in five of his 11 seasons and has defeated at least one Top-20 opponent on the road in eight of his campaigns.

Shaw has produced 42 NFL Draft picks (including six first rounders), 40 first team All-Conference recipients, 24 AP All-Americans (including nine first teamers), 13 Academic All-Americans, three National Football Foundation scholar athletes, three Pac-12 Offensive Players of the Year, two COSIDA Academic All-Americans of the Year and numerous other National Award winners.

National Award recipients under Shaw include: Andrew Luck (2011 Walter Camp Player of the Year, Maxwell Award winner, CoSIDA Academic All-American of the Year, Heisman Trophy runner up); Christian McCaffrey (2015 Paul Hornung Award winner, CoSIDA Academic All-American of the Year, Heisman Trophy runner up); Bryce Love (2017 Doak Walker Award winner, Heisman Trophy runner up), Jordan Richards (2014 Pop Warner College Football Award winner, William V. Campbell Trophy finalist); Casey Toohill (2019 William V. Campbell Trophy finalist), Thomas Booker (2021 William V. Campbell Trophy). Three Cardinal have also been named to the Allstate AFCA Good Woks Team under Shaw (2020 Treyohn Butler, 2019 Connor Wedington, 2017 Harrison Phillips).

The 2017 Bobby Dodd National Coach of the Year, Shaw is the only four-time Pac-12 Coach of the Year in conference history (dating back to 1975). He was the recipient of the award in 2011, 2012, 2015 and 2017. He has been named AFCA Regional Coach of the Year three times and has been a finalist for National Coach of the Year four times.

Of the 42 NFL Draft picks under Shaw, six have been first round selections: Andrew Luck (2012, 1st Overall, Indianapolis), David DeCastro (2021, 24th Overall, Pittsburgh), Andrus Peat (2015, 13th Overall, New Orleans), Joshua Garnett (2016, 28th Overall, San Francisco), Solomon Thomas (2017, 3rd Overall, San Francisco) and Christian McCaffrey (2017, 8th Overall, Carolina).

Multiple Cardinal have been selected in all 10 NFL Drafts since Shaw took over as head coach, with at least four selections in seven different drafts. Six Stanford players were drafted in both the 2014 and 2015 drafts, the most during Shaw's tenure.

Shaw is one of seven active coaches in the country who is the winningest head coach at his current school. He is joined by North Carolina's Mack Brown, Northwestern's Pat Fitzgerald, lowa's Kirk Ferentz, Oklahoma State's Mike Gundy, Navy's Ken Niumatalolo and Utah's Kyle Wiitingham.

In 2021, Shaw led the Cardinal to wins over No. 3 Oregon (31-24 in overtime) and at No. 14 USC (42-28). The Cardinal were one of only two Pac-12 schools with multiple wins over Top-15 opponents, joined by Pac-12 champion Utah.

Six Cardinal garnered All-Pac-12 recognition, led by Thomas Booker and Kyu Blu Kelly who were both named to the second team. RG Branson Bragg, QB Tanner McKee, C Drake Nugent and TE Benjamin Yurosek were all honorable mention.

McKee ushered in a new era for the Cardinal offense, starting nine of 12 games and passing for 2,327 yards and 15 touchdowns. He added four more scores on the ground, setting a new freshman record at Stanford for total touchdowns. By defeating No. 14 USC, McKee became the first Pac-12 quarterback since Tavita Prtichard in 2007 to beat a Top-15 opponent on the road in his first career start. In October, McKee became the first freshman quarterback since Bo Nix in 2019 to defeat a Top-5 team with Stanford 31-24, overtime victory over No. 3 Oregon.

Booker and S Noah Williams were named Academic All-Americans, with Booker garnering a spot on the first team for the second consecutive season. Booker was also named an NFF Scholar-Athlete and finalist for the prestigious William V. Campbell Trophy, along with a Senior CLASS Award first teamer.

The off field success didn't stop in the classroom, as sixth-year QB Isaiah Sanders was named the recipient of the 2021 Wuerffel Trophy, college football's premier community service award.

Stanford's 2020 season was unlike any in program history, as Shaw guided the Cardinal to four straight wins to finish the season, en route to a 4-2 overall record. Playing a six-game, conference-only schedule due to the COVID-19 global pandemic, Stanford was forced to spend its final 19 days away from campus due to county restrictions.

The Cardinal began its winning streak with a one-point, Big Game win at Cal. Stanford went on to defeat Washington, Oregon State and UCLA on the road to end the year, capping off the UCLA win with a 14-point, fourth-quarter comeback and a double-overtime victory.

Shaw was named to the Uplifting Athletes' Rare Disease Champion Team in 2020. In 2018, Shaw was a bone marrow donor for his brother, Eric, who is now cancer free after battling a rare disease for over seven years.

Additionally, fifth-year CB Treyjohn Butler was a member of the AFCA Allstate Good Works Team, given to 11 FBS players who stand out both on the field and in the

In 2019, Stanford endured many injuries to starters and key players throughout the season. The Cardinal played 21 true freshmen, including 12 who used a year of eligibility by playing in more than four games, and eight who combined for 43 starts throughout the season. The Cardinal started three true freshmen on the offensive line for half the year, while four true freshmen started at least one game along the offensive

Off the field, Stanford student-athletes shined. The Cardinal had a league-best 33 named to the Pac-12 Honor Roll, which honors any student-athlete who boasts at least a 3.3 cumulative grade-point average, excluding freshmen. In addition, two Cardinal earned recognition for arguably the biggest off-field accolades in college football. Fifth-year OLB Casey Toohill was named one of 12 finalist for the William V. Campbell Trophy and a member of the NFF Scholar-Athlete Class, while junior WR Connor Wedington was a member of the AFCA Allstate Good Works Team.

In 2018, Shaw led Stanford to its 10th straight bowl game and a win over Pitt in the 2018 Sun Bowl for their fifth bowl game victory in eight seasons under Shaw. Quarterback K.J. Costello finished with the second-most passing yards and third-most touchdowns in a season in school history, while wideout JJ Arcega-Whiteside tied a 41-year-old school record with 14 receiving touchdowns.

Stanford did most of its damage on the ground during the 2017 season, as its 5.9 rushing yards/attempt ranked first in program history, and its 2,833 rushing yards ranked fourth. Running back Bryce Love set the school's single-season (2,118) and single-game (301) rushing records while being named the 2017 Doak Walker Award

### **THE SHAW FILE**

#### **PERSONAL**

Hometown	SAN DIEGO, CALIF.
College	STANFORD (1994)
Wife	KORI
Children	KEEGAN, CARTER, GAVIN

#### SHAW YEAR-BY-YEAR

#### AS HEAD COACH

YEAR OVERALL	PAC-12 (FINISH)	POSTSEASON
2021 3-9	. 2-7 (6TH NORTH)	
2020 4-2	. 4-2 (3RD NORTH)	
2019 4-8	. 3-6 (6TH NORTH)	
	. 6-3 (3RD NORTH)	
2017 9-5	. 7-2 (T-1ST NORTH)	ALAMO (L)
		PAC-12 CHAMP (L)
2016 10-3	. 6-3 (3RD NORTH)	SUN (W)
2015 12-2	. 8-1 (1ST NORTH)	ROSE (W)
		PAC-12 CHAMP (W)
	. 5-4 (2ND NORTH)	
2013 11-3	. 7-2 (T-1ST NORTH)	ROSE (L)
		PAC-12 CHAMP (W)
2012 12-2	. 8-1 (T-1ST NORTH)	ROSE (W)
		PAC-12 CHAMP (W)
	. 8-1 (T-1ST NORTH)	
<b>CAREER RECORD (11</b>	seasons)	93-45 (.674)
CONFERENCE RECOF	RD	64-32 (.667)
BOWL RECORD		5-3 (.625)

#### AS ASSISTANT COACH

PAC-12 CHAMPIONSHIPS GAME RECORD ...... 3-1 (.750)

YEAR	. SCHOOL	POSITION
2010		OFFENSIVE COORDINATOR/RB
2007-09	. STANFORD	OFFENSIVE COORDINATOR/WR
2006	. SAN DIEGO	PASS GAME COORDINATOR/WR
2005	. BALTIMORE RAVENS	WR
2002-04	. BALTIMORE RAVENS	QB/WR
2001	. OAKLAND RAIDERS	QB
1998-00	. OAKLAND RAIDERS	QUALITY CONTROL
1997	. PHILADELPHIA EAGLE	SQUALITY CONTROL
1996	. WESTERN WASHINGTO	ONTIGHT ENDS
1995	. WESTERN WASHINGTO	ONOUTSIDE LINEBACKERS







winner. Love, also the Lombardi Award winner and Heisman Trophy runner-up, set Stanford's career records for yards/rush (7.76) and consecutive 100-yard rushing games (9). The unanimous All-American combined with Cameron Scarlett to form the top rushing tandem in program history.

Love was the Pac-12 Offensive Player of the Year and winner of the Touchdown Club of Columbus Jim Brown Award. He ranked first among Power 5 conference running backs in over a dozen categories, including FBS records for 50-yard rushes (13), consecutive games with a 30-yard rush (13) and consecutive games with a 50-yard rush (11).

Shaw was named recipient of the Dodd Trophy following the 2017 season in which he guided Stanford to a 9-5 record. It was Stanford's third all-time national coach of the year award, following Chuck Taylor (1951) and Clark Shaughnessy (1940) winning the AFCA Coach of the Year Award. The Dodd Trophy, college football's most coveted coaching award, honors the head football coach whose program embodies the award's three pillars of scholarship, leadership and integrity, while also having success on the playing field throughout the season.

In 2016, Shaw led the Cardinal to the Sun Bowl where the 25-23 win over the Tar Heels capped a 10-3 season in which the Cardinal ranked 12th in the final AP and USA Today polls. The Cardinal also won at least 10 games for the fifth time under Shaw, a mark the program only accomplished four times from 1891-2010.

Stanford ranked eighth nationally in defensive touchdowns (4), 12th in winning percentage (.769), 17th in time of possession (32:46), 22nd in team sacks (2.85), 18th in scoring defense (20.4) and 25th in team passing efficiency defense (117.8). All-America running back Christian McCaffrey ranked first in all-purpose yards per game (21.16), fourth in rushing yards (145.7) and 20th in rushing yards per carry (6.34). Conrad Ukropina ranked fifth in field goals per game (1.83). Dallas Lloyd ranked 13th in total interceptions (5) and 18th in interceptions per game (0.4). Jake Bailey ranked 24th in punting (43.5).

McCaffrey and Love combined to rush for 2,386 yards, which was a school record until the next season, while McCaffrey's 284 rushing yards at Cal was a school record at the time, as well.

Stanford had two top-10 NFL Draft picks for only the fifth time, following the 2016 season. Solomon Thomas was the third overall pick by the San Francisco 49ers, and was the highest drafted defensive player in program history. Thomas also won the Pac-12's Morris Trophy, given to the league's top lineman. McCaffrey, the CoSIDA Academic All-American of the Year, was selected by the Carolina Panthers with the eighth overall pick. He was Stanford's highest running back draft pick since 1982.

Following the 2015 season, Stanford became the only school ever ranked in the top four by U.S. News and World Report (4th) and the Associated Press (3rd) in the same year.

Stanford was 12-2 overall and 8-1 in Pac-12 play in 2015, going on to win the Pac-12 and Rose Bowl crowns. The Cardinal toppled five ranked opponents, including Top-10 foes in No. 6 USC, No. 4 Notre Dame and No. 6 Iowa. Stanford was one of four teams in 2015 to record five or more wins over AP Top-25 opponents and one of four teams with three or more wins over AP Top-10 foes.

McCaffrey was named AP Player of the Year and won the Paul Hornung Award and Johnny "Jet" Rodgers Award. McCaffrey, also a Heisman Trophy finalist, set the NCAA record for all-purpose yards (3,864) and earned Academic All-America honors. McCaffrey earned ornsensus All-America first team nods and Outland Trophy winner Joshua Garnett received unanimous All-America distinction. Blake Martinez and Austin Hooper were named All-America third teamers. Fifteen Cardinal were lauded with All-Pac-12 honors and 22 received All-Pac-12 academic distinction.

McCaffrey posted the top four FBS individual all-purpose, single-game performances in 2015 and his 461 all-purpose yards vs. USC in the Pac-12 Championship Game was fifth-most in FBS history. He owned three of the top five 100-yard receiving and rushing games by an FBS player and became the only FBS player ever with 200 rushing, 100 receiving and 100 kickoff return yards vs. USC. He earned Pac-12 Offensive Player of the Year honors following the season.

Shaw was instrumental in the maturation of quarterback Kevin Hogan during his Cardinal career. Hogan appeared in more than 50 contests and posted a school-record 36-10 mark as a starter. He ranked first in career total offense (10,634), second in completion percentage (.659) and passing efficiency (154.6), and third in passing yards (9,385) and passing touchdowns (75). His 171.0 passing efficiency clip in 2015 was the best single-season mark ever by a Cardinal signal caller. Hogan also set school records for career rushing yards (1,249) and touchdowns (15) by a quarterback.

Stanford's West Coast offense led the nation with 13 consecutive games scoring at least 30 points. The Cardinal amassed a school-record 3,131 rushing yards on 610 attempts in 2015, the most ever by a Cardinal program. The offensive unit's 529 points ranked second-most in a season and its 33 rushing touchdowns, 223.7 rushing yards/game, 30 passing touchdowns, 37.8 points/game and 6,097 total yards of offense ranked third.

Stanford won eight games in 2014 and closed the season on a three-game winning streak, including a victory in the Foster Farms Bowl. The Cardinal scored at least 30 points in seven of 13 games.

While facing six nationally ranked opponents that season, including four on the road, the Cardinal defensive unit helped Stanford rank second nationally in scoring defense

(16.4 points/game), third in total defense (282.4 yards/game), seventh in rushing defense (104.5 yards/game) and eighth in passing defense (177.9 yards/game). The Cardinal joined Penn State and Clemson as the only three teams to finish in the top-10 nationally in all four categories. The team was also among the best nationally in getting to the quarterback, ranking sixth with 46 sacks. Stanford also led the nation in punt return average and strong safety Jordan Richards was a 2014 National Football Foundation's Scholar-Athlete and finalist for the William V. Campbell Trophy.

In 2013, Shaw led Stanford to a second straight Pac-12 title and the program's 14th trip to the Rose Bowl. Stanford became the only team to earn four consecutive BCS bowl bids during the Bowl Championship Series era.

After leading the team to a landmark regular season, Shaw received AFCA Regional Coach of the Year honors and was named a finalist for the Eddie Robinson Award and Paul "Bear" Bryant Coach of the Year.

Stanford defeated five nationally-ranked opponents at home in 2013 while winning 11 games despite playing the fifth-toughest schedule nationally in the Sagarin ratings. Stanford was among just three schools (Alabama and Oregon) with 10 or more wins in each season from 2010-13.

The Cardinal finished the 2013 campaign ranked fifth in the BCS standings, the fourth straight Top-10 BCS ranking for the Cardinal. The team ranked sixth in the final 2012 BCS standings, following back-to-back No. 4 rankings at the end of the 2010 and 2011

The 2013 team ranked among the nation's best in kickoff return average (1st), rushing defense (3rd), tackles for loss allowed (4th), sacks (t-7th), scoring defense (10th), kickoff coverage (10th), total defense (14th), sacks allowed (16th), red zone offense (16th), passing efficiency (17th) and red zone defense (19th).

Stanford had six players receive All-Pac-12 first-team honors with 19 all-conference selections in 2013. There were also eight different national awards that listed Stanford players as semifinalists and finalists. There were 25 players chosen to the Pac-12 All-Academic team and four were placed on the Capital One Academic All-District list, including Jordan Richards who was a second team All-America selection.

Shaw guided the Cardinal to a 12-2 record in 2012 and its first Pac-12 championship in 13 years. The campaign culminated with Stanford's first Rose Bowl victory in over 40 years. a 20-14 win over Wisconsin in 2013.

Shaw was named the 2012 Pac-12 Conference Coach of the Year, becoming the second to earn the honor outright in consecutive seasons since the award's inception in 1975. Stanford became the first school to defeat programs ranked No. 1 (Oregon) and 2 (USC) in the AP poll during the regular season and the Cardinal closed its season with five straight wins over as many ranked opponents.

Stanford's historic defensive output in 2012 broke the single-season sacks record (57) and led the Pac-12 in scoring defense (17.2), total defense (33.6.2), rushing defense (97.0), sacks (4.07) and tackles for loss (9.00). The Cardinal ranked first nationally in sacks, second in tackles for loss, fifth in rushing defense and 11th in scoring defense.

Stanford became the first program to win both the AFCA Academic Achievement Award and a BCS bowl game in the same season.

Stepfan Taylor, a Doak Walker Award semifinalist, set the Stanford career record with 4,300 rushing yards and Zach Ertz led Stanford pass catchers and all FBS tight ends in receiving yards (898) and total receptions (69), both school records for a tight end. Ertz was a John Mackey Award finalist and the seventh unanimous All-American in program history.

Stanford was one of five schools to have four or more players selected to the 2012 AP All-America teams, with Ertz earning the honor along with David Yankey (second team), Trent Murphy (third team) and Ed Reynolds (third team). Yankey was a consensus All-American.

In Shaw's first season as head coach in 2011, the Cardinal posted an 11-2 record and made its second consecutive BCS appearance, falling to Oklahoma State in the Fiesta Bowl. Shaw became just the ninth major college head coach in history to post 11 or more wins in his first season, and the first since Chris Peterson (13-0) of Boise State and Bret Bielema (12-1) of Wisconsin in 2006.

Shaw was named the 2011 Pac-12 Coach of the Year, becoming just the third in Stanford history to earn the award, following Bill Walsh (1977) and Tyrone Willingham (1995, 1999).

The Cardinal was ranked in the Top 10 of both major polls for all 16 weeks of the season, peaking at No. 3 in the AP poll and No. 2 in the USA Today Coaches poll on Nov 6

Behind 2011 Heisman Trophy runner-up Andrew Luck, Stanford averaged 43.2 points/ game and established a school-record with 561 points. Stanford's 11 victories in 2011 came by an average of 27.4 points.

Stanford's 2011 defense was ranked first or second in the Pac-12 in six categories, including rushing defense (1st - 84.4), third-down conversion defense (1st - 31.1), scoring defense (2nd - 21.9), total defense (2nd - 337.6), sacks/game (2nd - 3.00) and opponent first downs (2nd - 17.5).

Luck was named Walter Camp Football Foundation National Player of the Year along with receiving the Maxwell Award as the nation's top player. He finished second in the balloting for the Heisman Trophy and was the Pac-12's Offensive Player of the Year for a second straight season.

Right guard David DeCastro was a unanimous All-America selection; left tackle Jonathan Martin landed spots on the Walter Camp and AFCA All-America squads; tight end Coby Fleener and outside linebacker Chase Thomas were named All-Americans by Sporting News.

In all, 21 players earned All-Pac-12 honors in 2011, including six first-teamers. Twelve earned Pac-12 All-Academic honors, including first-team selections Luck and Brent Etiz. Luck was also named the Capital One Academic All-American of the Year by the College Sports Information Directors of America.

Prior to his appointment as head coach, Shaw served as Stanford's offensive coordinator for four seasons, playing an instrumental role in the resurgence of the Cardinal program which established school scoring records in 2009 and 2010 before setting another scoring mark in his first year as head coach. During Shaw's tenure as offensive coordinator, the Cardinal scored 40 or more points in 11 games from 2007-10.

Stanford's balanced offense amassed a school-record 6,142 yards during the 2010 season, averaging 213.8 on the ground and 258.7 yards through the air. In addition, Shaw's play calling in the red zone helped Stanford convert on a national-best 88.6 percent of its scoring opportunities inside the 20-yard line.

Prior to Stanford, Shaw served as the wide receivers and passing game coordinator at the University of San Diego during the 2006 season, winning the Division I-AA Mid-Major national title and the Pioneer League championship with the nation's top offense. The Toreros led all NCAA Division I-AA teams in passing offense (293.3 yards) game), total offense (494.25) and scoring offense (42.83). Quarterback Josh Johnson was one of four offensive All-Americans on the team and led all NCAA Division I-AA quarterbacks in passing efficiency (169.0 quarterback rating), touchdown passes (34), passing yards (3,320) and total offense (336.7).

Shaw's coaching resume also includes nine years of NFL experience with the Philadelphia Eagles (1997), Oakland Raiders (1998-2001) and Baltimore Ravens (2002-05). Shaw's last coaching job in the NFL with Baltimore included a stint as the quarterbacks and wide receivers coach from 2002-04 before working solely with the wide receivers in 2005. His tenure included an AFC North title in 2003. Derrick Mason set a franchise record with 86 receptions for 1,073 yards under Shaw's tutelage in 2005. Mark Clayton set a franchise rookie record for receptions in 2005 when he caught 44 balls for 471 yards.

After three seasons of quality control with the Oakland Raiders from 1998-2000, Shaw moved into the role of quarterbacks coach in 2001 as the Raiders won a second straight AFC West title. Quarterback Rich Gannon made the Pro Bowl for the second straight season and was the game's MVP.

Shaw began his NFL coaching career as the quality control coach with the Philadelphia Eagles in 1997.

He launched his coaching career at Western Washington, where he coached outside linebackers in 1995 and the tight ends in 1996.

A four-year letterwinner at Stanford from 1991-94 as a receiver, Shaw was a member of Stanford's 1991 Aloha Bowl team coached by Dennis Green that finished the season 8-4 and was the third-highest scoring team in school history at the time. He was also on the Cardinal team that went 10-3 and won the 1993 Blockbuster Bowl under Bill Walsh. Shaw finished his Stanford career with 57 catches for 664 yards and five touchdowns.

He also competed in a varsity track meet and a varsity basketball game before graduating in 1995 with a bachelor's degree in sociology.

Shaw's father, Willie, had two coaching stints at Stanford (1974-76, 1989-91) during his 33-year coaching career, which also included time with the Detroit Lions, Kansas City Chiefs, Minnesota Vikings, New Orleans Saints, Oakland Raiders, San Diego Chargers and St. Louis Rams. Stanford announced in 2013 that its defensive coordinator position had been endowed by a gift from an anonymous donor, named in honor of Willie Shaw.

Shaw is Chair of the NCAA Football rules committee and is on the Board of Trustees for the AFCA. He is also on the NCAA Football Competition Committee and represents the Pac-12 on the AFCA Ethics Committee. He was previously on USA Football Football Advisory Committee and a member of the NCAA Commission to Combat Campus Sexual Violence. In addition to his work with that commission, Shaw has been a leading advocate of the Set The Expectation program, aimed at working to end the culture of sexual assault and domestic violence among college and high school athletes. Stanford players became the first university in the country to sign the Set The Expectation student pledge, stating they would use their platforms to speak out against sexual assault and violence against women.

Born in San Diego, Shaw and his wife, Kori, are the parents of three children -- Keegan, Carter and Gavin.







# **LANCE ANDERSON**

# WILLIE SHAW DIRECTOR OF DEFENSE ASSOCIATE HEAD COACH (OUTSIDE LINEBACKERS) 16TH SEASON AT STANFORD 26TH SEASON OVERALL

Lance Anderson is in his 16th season on the Stanford staff in 2022 and ninth as the Willie Shaw Director of Defense. He is in his 13th campaign working with the outside linebackers. Anderson previously worked with the defensive tackles from 2007-09.

Prior to the 2018 season, Anderson was promoted to associate head coach.

One of the architects of Stanford's vaunted defense, Anderson also has received considerable praise for his work as the program's liaison to the Stanford admissions office.

Anderson's players have played key roles in guiding the Cardinal to three Rose Bowl appearances and three Pac-12 titles with one of the nation's top defensive units

In 2020, Anderson's defense made big plays when it counted, securing four victories in just six games. Junior defensive lineman Thomas Booker earned second team All-Pac-12, while four others earned honorable mention.Booker was again named to the all-conference second team as a senior in 2021, and he was joined on the defensive side by cornerback Kyu Blu Kelly - also a second-team selection.

Leading tackler Curtis Robinson and Levani Damuni anchored the defense from the inside linebacker positions, while Anderson's young outside linebackers made immense strides. By the end of the season, outside linebackers Gabe Reid and Stephen Herron had combined for 41 tackles and seven TFLs.

Cornerback Paulson Adebo was drafted in the third round of the 2021 NFL Draft by the New Orleans Saints.

In 2019, Anderson mentored fifth-year senior Casey Toohill at outside linebacker. Toohill, who finished with 60 tackles, 11.5 tackles for loss, eight sacks and 10 quarterback hurries, was named All-Pac-12 second team. A team captain, Toohill was also a finalist for the prestigious William V. Campbell Trophy and a member of the National Football Foundation's Scholar-Athlete Class.

Anderson has continually produced NFL talent from the defensive side of the ball, most recently instructing Philadelphia Eagles draft pick Casey Toohill and two-time All-Pac-12 selection Bobby Okereke, who was drafted in the third round by the Indianapolis Colts in 2019, and two-time team captain Peter Kalambayi, who was selected by the Houston Texans in the sixth round of the 2018 NFL Draft. Okereke finished with 240 tackles (114 solo), 19.0 tackles for loss, 10.5 sacks and nine passes defended in 51 career games, while Kalambayi accounted for 190 tackles, 18.5 sacks and seven passes defended throughout his career.

Anderson also helped mentor defensive tackle Harrison Phillips, as the All-American was selected 96th overall by the Buffalo Bills in the third round of the 2018 NFL Draft. Phillips was the fifth Stanford defensive lineman in as many seasons to be drafted. Phillips led Stanford in tackles with 103, the most of any defensive lineman in the nation. Among those 103 tackles were a team-best 17 for loss and 7.5 sacks, as well as two forced fumbles. He was a second-team All-America choice by the Football Writers Association of America, and the Associated Press voted him third-team All-America.

Joining Phillips in the NFL ranks, All-American safety Justin Reid was a thirdround NFL Draft selection by the Houston Texans, and a pivotal part of a Cardinal defense in 2017 that ranked 12th nationally in passes intercepted (18) and ninth in turnovers gained (28). Reid was one of three All-Pac-12 defensive backs in 2017, joining Quenton Meeks and Brandon Simmons.

Anderson held the controls during the breakout season of defensive lineman and All-American Solomon Thomas, the third overall pick in the 2017 NFL Draft. Thomas, who was selected by the San Francisco 49ers, was the highest drafted defensive player in program history. Thomas also won the Pac-12's Morris Trophy, given to the league's top lineman, and was one of seven Cardinal defenders to earn All-Pac-12 honors.

The 2016 team finished ranked 12th by both the Associated Press and USA Today after earning a 25-23 win over North Carolina in the Sun Bowl.

Stanford ranked among the Pac-12's best defensive units in 2015: second in thirddown conversion percentage (363), third in total defense (368.3), third in firstdown defense (267), third in scoring defense (22.6) and fourth in rushing defense (139.9). That unit was spearheaded by inside linebacker Blake Martinez, a fourthround draft choice of the Green Bay Packers. Martinez, Stanford's 11th defensive player taken in the NFL Draft since 2010, was selected to the AP All-America third team, USA Today All-America second team and All-Pac-12 first team as a senior in 2015. A semifinalist for the Butkus Award, Martinez also was named to the Rotary Lombardi Award, Nagurski Trophy and Bednarik Award watch lists, and was a quarterfinalist for the Lott IMPACT Trophy. As a senior, Martinez led the Pac-12 with 141 tackles (75 solo) -- ranking seventh nationally -- and averaged a conference-best 10.1 per contest. In 14 games, he collected 10 or more tackles nine times

The secondary was anchored by All-Pac-12 second team defensive back Ronnie Harris in 2015 when the Cardinal posted the league's fifth-best passing efficiency defense (123.96) and third-best total defense (368.3). Stanford's secondary allowed only 6.76 yards/pass attempt while picking off eight balls, led by Quenton Meeks' team-best three interceptions. Meeks added a pick-six in the Rose Bowl Game win over lowa. The Cardinal tied for fifth in the Pac-12 in pass breakurs (51)

While facing six ranked opponents in 2014, including four on the road, Anderson helped Stanford rank second nationally in scoring defense (16.4 points/game), third in total defense (282.4 yards/game), seventh in rushing defense (104.5 yards/game) and eighth in passing defense (177.9 yards/game). The Cardinal joined Penn State and Clemson as the only three to finish in the top-10 nationally in all four categories. The team was also among the best nationally in getting to the quarterback, ranking sixth with 46 sacks.

Strong safety Jordan Richards was awarded the 2014 National Football Foundation's Scholar-Athlete Award. Richards was also a first team All-Pac-12 selection and finished his career with 233 tackles, nine interceptions and five forced fumbles.

While facing seven nationally-ranked opponents in 2013, Anderson helped Stanford rank third in the NCAA in rushing defense (89.4 yards/game), 10th in scoring defense (19.0 points/game) and 16th in total defense (343.1 yards/game). The Cardinal was one of only five teams to allow fewer than 100 rushing yards/game. The team was also among the best nationally in producing stops for negative yardage, ranking fifth with 44 sacks and seventh with 109 tackles for loss.

Linebacker Trent Murphy led the nation with 15 sacks and was a semifinalist for the Lombardi Award and Chuck Bednarik Award. Murphy was also a first team All-Pac-12 selection and finished his career as the NCAA's active leader in sacks with 32.5

Anderson's work on the admissions front has been noteworthy. Stanford earned consecutive Academic Achievement Awards in 2015-16 from the American Football Coaches Association after posting a 100 percent graduation rate.

The 2012 defensive unit paved the way to a historic defensive output, breaking Stanford's single-season sacks record (57). The Cardinal went on to win the Pac-12 title and claimed its first Rose Bowl crown in over 40 years.

In 2011, outside linebacker Chase Thomas earned Sporting News All-America honors after leading the conference in tackles for loss and ranked second in sacks.

As Stanford's recruiting coordinator from 2007-11, Anderson played an instrumental role in landing four consecutive nationally acclaimed recruiting classes that were ranked in the top-25 by various scouting services.

Anderson came to Stanford from San Diego in 2007 after spending two seasons working with the Toreros under former Stanford head coach Jim Harbaugh.

Prior to joining Harbaugh in San Diego, Anderson had coached at Utah State, Saint Mary's, Bucknell and Idaho State.

In 1999, Anderson coached running backs for one season for the Mobile Admirals of the Regional Football League.

A native of Rupert, Idaho, Anderson began his coaching career in 1997 at his alma mater, Idaho State, where he spent two seasons.

He was a three-sport athlete at Idaho's Minico High School, participating in football, baseball and track. After serving a church mission, Anderson was a walk-on at Idaho State where he played linebacker in 1993 and 1994.

Anderson earned a bachelor's degree from Idaho State in 1996.

Lance and his wife, Sherri, have three children - Aubrey, Jaren and Braden.


#### THE ANDERSON FILE

PERSC	INAL
HOMETOWN	RUPERT, IDAHO
COLLEGE	IDAHO STATE (1996)
WIFE	SHERRI
CHII DRFN	AUBREY JAREN BRADEN

#### ANDERSON YEAR-BY-YEAR

#### AS ASSISTANT COACH

YEAR	SCHOOL	POSITION
2018-PR		ASSOCIATE HEAD COACH
		DEFENSIVE COORDINATOR/OLB
2014-17	STANFORD	DEFENSIVE COORDINATOR/OLB
2010-13	STANFORD	RECRUITING COORDINATOR/OLB
2007-09	STANFORD	RECRUITING COORDINATOR/DT
2005-06	SAN DIEGO	RECRUITING COORDINATOR/DL
2004	UTAH STATE	OLB
2003	ST. MARY'S	CO-DEFENSIVE COORDINATOR/DL
2001-02	BUCKNELL	RECRUITING COORDINATOR/DL
1999	BUCKNELL	TE/ASST OL
1999	MOBILE ADMIRALS	RB
1998	IDAHO STATE	TE/ASST OL
1997	IDAHO STATE	RB









# **TAVITA PRITCHARD**

# ANDREW LUCK DIRECTOR OF OFFENSE KEVIN M. HOGAN QUARTERBACKS COACH 13TH SEASON AT STANFORD 13TH SEASON OVERALL

Former Stanford quarterback Tavita Pritchard is Stanford's Andrew Luck Director of Offense and Kevin M. Hogan Quarterbacks Coach. The 2022 season is his 13th on the Cardinal coaching staff, fifth as the Andrew Luck Director of Offense and ninth as the Kevin M. Hogan Quarterbacks Coach.

In 2013, his first season as an assistant coach, Pritchard worked with the running backs. He was also a defensive assistant for two years after serving as a volunteer assistant in 2010.

A former Cardinal quarterback, Pritchard has helped produce five NFL draft picks in his first three seasons at the helm of the Stanford offense. In 2018, wide out JJ Arcega-Whiteisde was third in the nation and tied a school record with 14 touchdown receptions in addition to the fifth-most receiving yards (1,059) in a season in school history, while All-American running back Bryce Love finished his standout Cardinal career. Both earned multiple all-conference honors and were selected in the 2019 NFL Draft. Additionally, tight ends Dalton Schultz (2018 4th round, Dallas Cowboys), Kaden Smith (2019 6th round, San Francisco 49ers) and Colby Parkinson (2020 4th round, Sattle Seahawks) have been selected.

Pritchard's work helped lead to the emergence of Tanner McKee in the 2021 season. McKee took over the starting job in Week 2 and led the the Cardinal to upset victories over No. 14 USC and No. 3 Oregon. A midseason injury forced the Cardinal to start four quarterbacks during the season, with Jack West, Isaiah Sanders and Ari Patu - the first true freshman to start for the Cardinal since 1983 - each starting a game. It was the first time in program history Stanford has started more than three different quarterbacks in a season. Despite missing a pair of games, McKee's 19 total touchdowns were the most ever by a freshman starting quarterback, while his 15 passing touchdowns tied the freshman school record. McKee became only the third freshman to pass for over 2,000 yards in a season, joining Andrew Luck and Chad Hutchinson, as he passed for 2,327 yards. His five games with at least three total touchdowns was the fourth-most by a Stanford quarterback since 2000, and the most by a freshman.

In 2020, Pritchard mentored quarterback Davis Mills, who guided the Cardinal to a 4-2 record, including four straight wins to end the season. Mills earned honorable mention All-Pac-12, finishing 129-of-195 (66.2%) for 1,508 yards and 10 total touchdowns (7 passing, 3 rushing). His 301.6 passing yards per game was second best in the Pac-12. Stanford averaged 420.2 yards per game offensively, including 287.3 yards per game through the air and 132.8 on the ground. The Cardinal was much-improved on third down (48% in 2020 vs. 39% in 2019) and red-zone offense (78% TDs in 2020 vs. 47% TDs in 2019), while totaling 15 TDs on the ground in just six games vs. just eight rushing touchdowns in 2019 over 12 total games.

Center Drew Dalman and wide receiver Simi Fehoko earned first team All-Pac-12 honors under Pritchard, while six other offensive players were named honorable mention. Four Cardinal offensive players were drafted in the 2021 NFL Draft: OT Walker Little (2nd Round, Jacksonville), QB Davis Mills (3rd Round, Houston), C Drew Dalman (4th Round, Atlanta) and WR Simi Fehoko (5th Round, Dallas).

Despite starting three different quarterbacks for the first time since the 1974 season during 2019, Stanford's offense excelled under Pritchard's guidance. Cardinal quarterbacks passed for 3,149 yards (11th-most in school history) and 18 touchdowns. The 276 completions were the fourth-most in school history while the 444 passing attempts were third-most. Junior QB Davis Mills started six games for Stanford, while senior K.J. Costello started five and sophomore Jack West started one. Against Washington State, Mills set a new school record passing for 504 yards on 33-of-50 passing.

Four offensive players earned All-Pac-12 recognition in 2019, with C Drew Dalman and TE Colby Parkinson earning second-team honors. RT Foster Sarell and WR Connor Wedington earned honorable mention. The Cardinal continued to excel in pillars of the program under Pritchard in 2019, as Stanford ranked amongst the nation's best in turnovers lost (14th - 13), time of possession (19th - 32:11), fewest penalty yards (29th - 585) and red zone offense (37th - .882).

In 2018, under Pritchard's tutelage, K.J. Costello led a lethal passing attack that ranked second in the Pac-12 Conference. Costello ranked among the top of the league in nearly every statistical category as he was second in the Pac-12 in completion percentage, passing yards and touchdowns. His 3,540 passing yards were second-most in school history as were his seven 300-yard games, and only Andrew Luck has thrown more touchdown passes at Stanford than Costello's 29 in 2018.

Against Arizona State on Sept. 30, 2017, Costello became the seventh straight Stanford quarterback to win his starting debut. Costello went on to lead Stanford to three more wins – including victories over No. 9 Washington and No. 9 Notre Dame – and guided the Cardinal during the Pac-12 Championship Game and Alamo Bowl.

Pritchard's quarterbacks played a significant role in Stanford's success throughout the 2016 season, as the team utilized the skill sets of both Ryan Burns and Keller Chryst.

Burns was efficient in his starting debut against Kansas State, finishing with 156 yards passing and one touchdown while controlling the offense. Burns became the first quarterback since Florida State's Jameis Winston (2013) to begin his first career start with 10 straight pass completions, and the first Pac-12 quarterback to do so since Cal's Aaron Rodgers in 2004.

In a comeback win at UCLA, Burns led the Cardinal's late fourth-quarter scoring drive, which spanned 1:41 and covered 70 yards in 10 plays. Burns was 5 of 8 passing for 66 yards, including the winning 8-yard touchdown completion to JJ Arcega-Whiteside. Arcega-Whiteside and Trent Irwin, the two wide receivers named to the 2015 Parade All-America first team, accounted for all five receptions.

When Chryst assumed the starting role midway through the season against Arizona, he earned the first of six straight wins in as many starts. Chryst was the sixth straight Stanford quarterback to win his starting debut, and against Cal became the only Stanford quarterback in over two decades with both a rushing and passing touchdown in the Big Game.

Pritchard instructed Kevin Hogan, a fifth-round draft pick of the Kansas City Chiefs, during his monumental final season in a Cardinal uniform. Hogan led the Cardinal to the 2015 Pac-12 title and a Rose Bowl crown to cap a season in which he threw 27 touchdowns to eight interceptions and completed 67.8 percent of his throws.

Hogan appeared in more than 50 contests and posted a school-best 36-10 record as a starter. He ranked first in career total offense (10,634), second in completion percentage (.659) and passing efficiency (154.6), and third in passing yards (9,385) and passing touchdowns (75). His 171.0 passing efficiency clip in 2015 was the best single-season mark ever by a Cardinal signal caller.

Hogan also set school records for career rushing yards (1,249) and touchdowns (15) by a quarterback. But what Hogan boasted, based on four years' starting experience in the Pac-12, were intangibles: competitiveness, resilience, leadership and collectores.

In Pritchard's first season coaching the quarterbacks and wide receivers in 2014, Stanford averaged 229.8 yards/game through the air. Hogan increased his completion percentage from 61.0 to 65.9 percent and reduced his interception total from 10 to eight, even though he threw almost 60 more passes in 2014 than 2013.

Ty Montgomery led Stanford with 61 receptions for 604 yards and also added three receiving touchdowns. Devon Cajuste led the Cardinal with six receiving scores and amassed 557 yards on 34 catches.

As the running backs coach in 2013, Pritchard nurtured Tyler Gaffney to second team All-Pac-12 honors. Gaffney, a Doak Walker Award semifinalist, rushed for over 100 yards in nine games and was selected as the team's most valuable player. Gaffney rushed for 1,709 yards and 21 touchdowns on the season and was named the Pac-12 Championship Game MVP after rushing for 133 yards and three touchdowns in a 38-20 win over Arizona State.

Gaffney was selected in the sixth round of the NFL Draft by the Carolina Panthers.

Behind Pritchard's efforts with the defense, the Cardinal finished with consecutive top-15 national standings in defensive efficiency in 2011 and 2012. In 2012, Stanford's defense broke the school's season sacks record (57) and led the Pac-12 in scoring defense (17.21), total defense (336.21), rushing defense (97.0), sacks (4.07) and tackles for loss (9.00).

Capped off by a Pac-12 title game victory and Rose Bowl crown, the 2012 Cardinal ranked first nationally in sacks, second in tackles for loss, fifth in rushing defense and 11th in scoring defense.

A four-year letterwinner for the Cardinal from 2006-09, Pritchard appeared in 31 career games and made 20 starts, throwing for 2,865 yards and 15 touchdowns.

Pritchard made his first career start against USC on Oct. 6, 2007, and engineered an epic 24-23 upset of the second-ranked Trojans in the Los Angeles Coliseum when the Cardinal was a 41-point underdog. His 10-yard game-winning touchdown pass to Mark Bradford on fourth down with 0:49 left in the game secured his spot in Stanford football lore

Pritchard started all 12 games as a junior in 2008 and threw for 1,633 yards and 10 touchdowns, helping Stanford to a 5-7 record. He relinquished his starting duties to Andrew Luck in 2009. Pritchard saw action in five games that season, capped off by a start in the Sun Bowl for an injured Luck.

A native of Tacoma, Washington, Pritchard earned a communication degree from Stanford. He resides in Palo Alto with his wife, Caroline, and their sons, Afi and Manu, and their daughter, Leone.


# THE PRITCHARD FILE

PERSUNA	L
HOMETOWN	. TACOMA, WASHINGTON
COLLEGE	STANFORD (2009)
WIFE	CAROLINE
CHILDREN	AFI, MANU, LEONE

#### PRITCHARD YEAR-BY-YEAR

#### AS ASSISTANT COACH

YEAR	SCHOOL	POSITION
2018-PR		OFFENSIVE COORDINATOR/QB
2014-17	STANFORD	QB/WR
2013	STANFORD	RB
2011-12	STANFORD	DEFENSIVE ASSISTANT
2010	STANFORD	VOLUNTEER ASSISTANT









# **PETE ALAMAR**

# SPECIAL TEAMS COORDINATOR 11TH SEASON AT STANFORD 38TH SEASON OVERALL

Pete Alamar joined the Stanford staff in 2012 after serving as special teams coordinator and tight ends coach at Fresno State. The 2022 season is his 11th on The Farm.

A veteran of the Pac-12 Conference, Alamar also served as special teams coordinator and tight ends coach at California for seven seasons, and had a six-year stay at Arizona where he worked primarily with special teams.

Alamar has coached on eight teams that won at least 10 games -- two at Arizona, two at Cal and four at Stanford -- and has been a part of 18 bowl teams.

In 2021, Alamar's unit continued to be a bright spot for the Cardinal. Sophomore Joshua Karty entered his first season as the primary kicker for Stanford, handling both kickoff and place kicking duties, and was named to PFF's All-Pac-12 third team. Nathaniel Peat led the conference with 663 kickoff return yards, averaging 24.6 yards per return, and was named to Phil Steele's All-Pac-12 first team on special teams. Ryan Sanborn continued his impressive career with a junior season that saw him average 43.3 yards per punt off 63 punts.

2020 was just another year in the long list of them where Alamar's special teams units shined. Kicker Jet Toner was named second team All-Pac-12, Booker was named first team All-Pac-12 at the special teams spot and Sanborn and Peat were named honorable mention.

Booker blocked two kicks for the Card, including the game-sealing extra point in the 24-23 Big Game win over Cal. Simi Fehoko also blocked a field goal, giving Stanford three blocked kicks in just six games.

Toner finished his Stanford career with the school record for consecutive PATs made at 113, while his 280 career points are third-most in school history.

In 2019, Alamar's special teams rested on the leg of a true freshman in Sanborn following Toner's season-ending injury in the seventh game of the season. Sanborn was the Cardinal's punter all season, but handled kickoff and placekicking duties in each of the final five games as well. Sanborn was the only true freshman specialist in the country to handle full-time punting duties, kickoff at least 20 times (28) and make seven-or-more field goals. Sanborn and Toner combined to make 19 field goals on the year, tied for third-most in the conference.

In addition to the kicking game, Alamar's return units were strong as Connor Wedington ranked eighth nationally averaging 28.1 yards per kickoff return. He was named honorable mention All-Pac-12 as a kick returner. The Cardinal ranked sixth nationally in 2019 with four blocked kicks, including one that went for a touchdown. Stanford's special teams units ranked third in the Pac-12 in kickoff coverage with a net average of 40.2 yards per kick.

In 2018, Stanford special teams was at the top of the Pac-12 conference, led by punter Jake Bailey and kicker Jet Toner. Bailey, who was drafted in the fifth round of the 2019 NFL Draft by the New England Patriots, finished as Stanford's all-time career leader in punting average (43.81). Toner led the league and was No. 2 in the nation in field goal percentage as he made 14-of-15 and all 34 extra-point attempts. Both specialists took second-team All-Pac-12 honors.

In 2017, the Cardinal ranked eighth nationally in kickoff returns (25.11) and 12th in net punting (41.04). Cameron Scarlett led the nation with 1,008 kickoff return yards and 12 returns of 30 or more yards.

In 2016, Alamar's work with Conrad Ukropina made him one of the most prolific kickers in Cardinal history. Ukropina and the Cardinal set single-season team records for field goals made (22) and extra point percentage (1.000). He set individual career school records for field goal percentage (1.824) and consecutive extra points made (108), and individual single-season school records were set for field goals made (22), field goal percentage (1.900), extra points made (67) and extra point percentage (1.000).

Ukropina also ranked fifth nationally in field goals per game (1.83) and was named to the National Football Foundation's Hampshire Honor Society, comprised of college football players from all divisions who each maintained a cumulative 3.2 grade-point average or better throughout their career.

Heading into the 2017 season, Alamar's kickers made 169 consecutive extra-point attempts, the third-longest streak in the nation (Michigan - 284, Memphis - 209). The streak dates to Stanford's matchup at Oregon State on Oct. 26, 2013.

Alamar's specialists came through big in 2015 while helping the Cardinal to a third Pac-12 title in four years and a win over lowa in the Rose Bowl Game. Christian McCaffrey, who won the Jet Award as the nation's top kick returner, became the third Cardinal with more than 1,000 kickoff return yards (1,070) in a season. McCaffrey was second nationally in combined kick returns (1,200). Ukropina's .900 (18-20) field goal percentage was a single-season school record and ranked third nationally. Ukropina also made each of his 67 extra-point attempts, tied for the most for Stanford in a season.

Punter Alex Robinson's 42.42 average was the eighth-best single-season clip by a Cardinal. Reed Miller was named to the National Football Foundation's Hampshire Honor Society. Miller, a four-year starting long snapper, graduated with a degree in science, technology and society.

In 2014, Alamar helped the Cardinal lead the nation in punt-return average. Ty Montgomery averaged 19.8 yards per return and had two touchdowns, and freshman Christian McCaffrey averaged 17.1 yards per return.

Under Alamar's watch, fifth-year senior Jordan Williamson set a then-Stanford record with 77 consecutive extra points made and also passed John Hopkins for the most field goals in a career with 62.

The special teams units made a big impact for Stanford in 2013. Montgomery and the kickoff return unit ranked second nationally in return average at 27.4 yards/return. Montgomery returned two kickoffs for touchdowns, going 99 yards on the opening kickoff against Washington and a school-record 100 yards at Utah. The kickoff coverage unit was equally as good, allowing just 18.1 yards/return to rank 10th pationally.

Alamar was named Phil Steele's Special Teams Coach of the Year following the 2013 season.

Alamar steered Stanford's 2013 special teams to a trio of top 40 NCAA rankings, including net punting (33rd - 38.49 yards/punt), punt returns (21st - 11.96 yards/return) and kickoff returns (39th - 23.09).

Stanford also led the Pac-12 and ranked 10th nationally in kickoff coverage, allowing just 18.2 yards/return during the 2013 season. Williamson made 16 of his 20 field-goal attempts, including 13 of 14 inside 40 yards. Punter Ben Rhyne, the Pac-12 Scholar-Athlete of the Year, averaged 42.1 yards/punt with 10 kicks of 50 or more yards. He placed 15 punts inside the 20-yard line while notching just one touchback.

Alamar's specialists Daniel Zychlinski and Williamson posted banner years in 2012 with Zychlinski ranking among the nation's best punters at 43.12 yards/punt. Williamson delivered a series of clutch field goals at No. 1 Oregon, against UCLA in the Pac-12 Championship game and against Wisconsin in the Rose Bowl Game.

While at Fresno State, Alamar worked closely with punt returner Devon Wylie, who earned 2011 All-America honors from Yahoo (third team), Phil Steele (fourth team) and Sports Illustrated (honorable mention). Sophomore Isaiah Burse set NCAA FBS single-season records for most kickoff returns (75), most returns/game (5.8), kickoff return yardage (1.606) and most yards returned/game (123.5).

In 2010, Alamar worked with two-time all-WAC kicker Kevin Goessling, who led the team in scoring with 105 points, making 21 of 26 field goals and 42 of 44 of his extrapoint attempts. Jalen Saunders and Burse averaged over 20 yards on kick returns during the 2010 season under Alamar.

During his two years at Fresno State, the Bulldogs blocked 18 kicks.

Throughout Alamar's seven seasons at Cal, the Golden Bears special teams were among the most electrifying units in the nation. Alamar coached All-America punt returner DeSean Jackson, who led the nation with an average of 18.2 yards/return and set a pair of Pac-10 records with four touchdown returns in 2006.

Sporting News rated Cal's special teams as the best in the Pac-10 in its 2007 preview issue.

In 2008, Alamar mentored punter Bryan Anger, who was a finalist for the Ray Guy Award after earning first-team freshman All-America honors and second team all-conference accolades.

Alamar earned three letters as an offensive lineman at Western Oregon (1) and Cal Lutheran (2), and played on two national playoff teams, one at each school.

A native of Thousand Oaks, California, Alamar earned his bachelor's degree in physical education from Cal Lutheran in 1983.

Alamar and his wife, Tina, have three daughters -- Alicia, Alexandra and Amanda.


# THE ALAMAR FILE

#### **PERSONAL**

HOMETOWN	THOUSAND OAKS, CALIF.
COLLEGE	CAL LUTHERAN (1983)
WIFE	TINA
CHILDREN	ALICIA. ALEXANDRA. AMANDA

#### ALAMAR YEAR-BY-YEAR

YEAR	SCHOOL	POSITION
2012-PR	. STANFORD SPECIAL TI	EAMS COORDINATOR
2010-11	. FRESNO STATESPECIAL TEAM	IS COORDINATOR/TE
2003-09	. CALIFORNIASPECIAL TEAM	IS COORDINATOR/TE
2001-02	. EASTERN MICHIGAN OFFENSIN	E COORDINATOR/TE
2000	. EASTERN MICHIGAN OFFENSIV	'E COORDINATOR/OL
1998-99	. ARIZONA CO-SPECIAL TEAM	IS COORDINATOR/TE
	. ARIZONA SPECIAL TEAM	,
1996	. ARIZONASPECIAL TEAM	IS COORDINATOR/TE
1995	. ARIZONA	TE
1994	. UNIVERSIDAD AUTONOMA DE NUI	EVO LEON
1993	. ARIZONAGI	RADUATE ASSISTANT
	. JAMES MADISONTE/DE	
	. CAL POLY	
1985-86	. CAL LUTHERAN	OL
	. LOUISIANA-LAFAYETTEGI	
1983	. CAL POLYGI	RADUATE ASSISTANT









# **DUANE AKINA**

# 9TH SEASON AT STANFORD 43RD SEASON OVERALL

A 42-year coaching veteran, Duane Akina joined the Stanford coaching: Anchored by All-Pac-12 second team defensive back Ronnie Harris, staff in 2014. Akina is the program's first Couch Family Defensive Backs: Akina's secondary in 2015 included starting safeties Kodi Whitfield Coach after his position was endowed by a gift from George '69 and: and Lloyd, who each transitioned from offense. The Cardinal posted Debra Couch. The 2022 season marks his ninth on The Farm. the league's fifth-best passing efficiency defense (123.96) and third-

Akina has coached three Thorpe Award winners, six Thorpe finalists and 41 defensive backs who have played in the NFL -- including seven Pro Bowlers, nine Super Bowl participants and 12 All-Americans. Akina has coached in 26 bowl games.

Kyu Blu Kelly continued to establish himself as an elite cornerback in 2021, earning All-Pac-12 second team honors after leading the conference with 13 pass defenses, including two interceptions. Safety Jonathan McGill returned for the final two games of the season, notching interceptions in both, while freshman Jimmy Wyrick was Stanford's primary starter at nickleback en route to earning the program's Most Outstanding Freshman Award. Kendall Williamson was third on the team with a career-high 66 tackles. Injuries again plagued Akina's group, as eleven different players started in the secondary.

In 2020, two Cardinal defensive backs earned honorable mention All-Pac-12 in fifth-year free safety Malik Antoine and sophomore cornerback Kelly. Antoine finished third on the team with 38 tackles, to go along with three breakups, one interception and one sack. Kelly had 20 tackles and one breakup. Strong safety Kendall Williamson (32 tackles) and safety Jonathan McGill (3 TFL) also made strong strides in the pandemic-shortened season under Akina.

Cornerback Paulson Adebo, a 2021 third-round pick of the New Orleans Saints, joined a long lineage of defensive backs mentored by Akina to be selected in the NFL Draft.

For much of the 2019 season, Akina's group dealt with injuries, as eight different defensive backs each started at least three games, including freshmen CB Kyu Blu Kelly (nine starts) and NB Jonathan McGill (six starts). Preseason All-American and first team All-Pac-12 performer Paulson Adebo finished third nationally in passes defended per game (1.4), but missed the final three games of the season. Adebo's 38 passes defended over the last two seasons are the most by a single player in a two-year stretch in program history.

In 2018, Akina's secondary was led by the All-American Adebo, who led the nation with a school record 24 passes defended as a sophomore in 2018.

All-American safety Justin Reid was a third-round NFL Draft selection by the Houston Texans in 2018 and was a pivotal part of a Cardinal defense in 2017 that ranked 12th nationally in passes intercepted (18) and ninth in turnovers (28). Reid was one of three All-Pac-12 defensive backs, joining Quenton Meeks and Brandon Simmons.

In 2016, the secondary included two fifth-year senior safeties who provided the cornerstone of a deep and athletic unit. All-Pac-12 honorable mention safety Dallas Lloyd accounted for a team-high five of Stanford's 14 interceptions, including a pair to help secure Stanford's Sun Bowl win over North Carolina. Lloyd's total ranked 13th nationally and second among Pac-12 defenders. He was joined on the All-Pac-12 team by honorable mention selections Quenton Meeks and Justin Reid.

The Cardinal led the Pac-12 and ranked eighth nationally with four defensive touchdowns in 2016 and returned three picks for scores. Stanford also finished 25th nationally in team passing efficiency defense (117.75), a figure that was good for fourth among conference teams

Anchored by All-Pac-12 second team defensive back Ronnie Harris, Akina's secondary in 2015 included starting safeties Kodi Whitfield and Lloyd, who each transitioned from offense. The Cardinal posted the league's fifth-best passing efficiency defense (123.96) and third-best total defense (368.3). Stanford's secondary allowed only 6.76 yards/pass attempt while picking off eight, led by Meeks' team-best three interceptions. Meeks added a pick-six in the Rose Bowl win over lowa.

The Cardinal tied for fifth in the Pac-12 in pass breakups (51).

In Akina's first season in 2014, Stanford finished second nationally in scoring defense and eighth in passing defense. The Cardinal allowed only one passing score in nine games, including a stretch of five with zero. Stanford forced the same number of interceptions as passing touchdowns allowed (12).

Strong safety Jordan Richards led the Cardinal with three interceptions and forced three fumbles, and was awarded the 2014 National Football Foundation's Scholar-Athlete Award. Richards was a first team All-Pac-12 selection and finished his career with nine interceptions.

Akina came to Stanford from Texas, where he spent 13 seasons on defense while developing an impressive number of NFL defensive backs.

Akina's secondary helped Texas rank among the nation's top 10 in pass defense six times and featured consecutive Thorpe Award winners Michael Huff (2005) and Aaron Ross (2006) to go along with finalists in Earl Thomas (2009) and Quentin Jammer (2001) and 14 first team All-Big 12 picks.

Akina earned titles of assistant head coach and co-defensive coordinator in Austin

Prior to Texas, Akina spent 14 years at Arizona (1987-2000). He started as the defensive backs coach and was named associate head coach before spending four years as the offensive coordinator. He resumed defensive coordinator duties shortly before his departure.

Akina helped guide Arizona's famed "Desert Swarm" defense, one of the nation's most aggressive and productive groups. He coached 1990 Jim Thorpe Award winner Darryll Lewis and finalist Chris McAlister. Lewis went on to a 10-year NFL career and was a Pro Bowler for the San Diego Chargers. McAlister earned a spot in the 2004 Pro Bowl and was a member of the 2000 Super Bowl champion Baltimore Ravens.

Akina also spent five years at Hawaii (1981-85) following a graduate assistant role at his alma mater, Washington (1979-80).

His one season at the professional level came in 1986 when he served as the defensive backs coach for Calgary in the Canadian Football League.

A native of Hawaii, Akina graduated from Washington in 1979. He earned three letters as a quarterback for the Huskies.

Akina and his wife, Donna, have five children -- Kainoa, Keoni, Dionicia, Alli and Kamalii.

# THE AKINA FILE

PERS	ONAL
HOMETOWN	HONOLULU, HAWAII
COLLEGE	WASHINGTON (1979)
WIFE	DONNA
CHILDRENKAINOA	. KEONI, DIONICIA, ALLI, KAMALII

#### AKINA YEAR-BY-YEAR

YEAR	SCHOOL	POSITION
2014-PR	. STANFORD	DB
2008-13	. TEXAS	ASSISTANT HEAD COACH/DB
2004-07	. TEXAS	CO-DEFENSIVE COORDINATOR/DB
2003	. TEXAS	ASSISTANT HEAD COACH/DB
		DB
1996-00	. ARIZONA	DEFENSIVE COORDINATOR/DB
1992-95	. ARIZONA	OFFENSIVE COORDINATOR
1989-91	. ARIZONA	ASSOCIATE HEAD COACH/DB
1987-88	. ARIZONA	DB
1986	. CALGARY STAMPE	DERS DB
1984-85	. HAWAII	DB
1983	. HAWAII	OLB
		DB
1979-80	. WASHINGTON	GRADUATE ASSISTANT









# **RON GOULD**

# RUNNING BACKS 6TH SEASON AT STANFORD 33RD SEASON OVERALL

One of the most highly regarded running back coaches in the country, Ron Gould His tenure with the Aggies was marked by notable recruiting classes, remarkable joined the Stanford staff in the spring of 2017. The 2022 season is his sixth on adaptic achievements by his team and three wins in the Causeway Classic The Farm against rival Sacramento State Gould's emphasis on academic achievement

Gould spent the four seasons prior to his arrival at Stanford as head coach at UC Davis after a 16-year stint on Cal's coaching staff.

Five of the past nine Super Bowls have featured a running back whom Gould has

In 2021, Nathaniel Peat broke off an 87-yard touchdown run in an upset victory over No. 14 USC for the fifth-longest run in program history. It was also the 10th-longest play from scrimage in school history. Peat and Austin Jones combined for 782 yards on the season, with both contributing heavily in the return and passing game, respectively.

Gould mentored four young running backs in 2020, led by sophomores Jones and Peat who both garnered attention from the conference. Jones led the Pac-12 with nine rushing touchdowns, tied for 22nd nationally and second most among all players who played in six games or fewer. He finished with 550 rushing yards and added 156 receiving yards on 21 catches.

Peat had a standout year both as a dynamic running back and kick returner. He returned 16 kicks for 398 yards, an average of 24.9 yards per return, while adding 204 rushing yards and a touchdown.

Gould made an immediate impact on the Cardinal during his first three seasons, as running back Bryce Love set the school's single-season (2,118) and singlegame (301) rushing records while being named the 2017 Doak Walker Award winner. Love, also the Lombardi Award winner and Heisman Trophy runner-up as a junior, set Stanford's career records for yards/rush (6.79) and consecutive 100-yard rushing games (9). The unanimous All-American finished with the fourthmost rushing yards and fifth-most touchdowns in school history.

Love was drafted in the fourth round of the 2019 NFL Draft by the Washington Football Team.

In 2019, Gould helped fifth-year senior Cameron Scarlett rush for a career-high 840 yards and a team-best seven touchdowns. Scarlett also added 25 receptions for 240 yards. In addition to Scarlett, true freshmen backs Austin Jones and Nathaniel Peat combined for 54 carries, 284 yards and a touchdown on the ground while adding 19 catches for 151 yards.

In 2017, Love was the Pac-12 Offensive Player of the Year and winner of the Touchdown Club of Columbus Jim Brown Award. He ranked first among Power 5 conference running backs in over a dozen categories, including FBS records for 50-yard rushes (13), consecutive games with a 30-yard rush (13) and consecutive games with a 50-yard rush (11). Love's school-record 301 rushing yards on 25 carries (12.0 yards/rush) and three-touchdown performance against Arizona State was the eighth-best single-game rushing total in Pac-12 history. Love had 1,088 rushing yards through five games, fourth-most by any player in FBS history, and was the 11th running back in FBS history to gain 1,000 yards in his team's first five games. Love was the fastest Stanford running back to gain 1,000 yards rushing (fifth game, 87 carries) and the performance against the Sun Devils linked him with USC's Reggie Bush as the only Pac-12 players ever with 250 or more rushing yards in consecutive games.

Gould has mentored some of the top runners in the game, including Super Bowl champions C.J. Anderson (Denver Broncos), Shane Vereen (New England Patriots) and Marshawn Lynch (Seattle Seahawks). He also coached Jahvid Best, the former Detroit Lions back who showcased his speed while running the 100 meters for Saint Lucia in the 2016 Summer Olympics. The illustrious list of Gould-coached backs includes seven NFL Pro Bowl selections, three All-America first team choices — including Love, Lynch and J.J. Arrington — and six first-team all-conference performers.

His tenure with the Aggies was marked by notable recruiting classes, remarkable academic achievements by his team and three wins in the Causeway Classic against rival Sacramento State. Gould's emphasis on academic achievement yielded the Big Sky Conference's highest Academic Progress Rate from the NCAA for four straight years, and two consecutive Graduation Success Rates that paced the conference.

He didn't take long to place his stamp on the UC Davis running backs, helping guide Gabe Manzanares to the program's best rushing total (1,285 yards) in more than a decade in 2013. Manzanares went on to win Big Sky Newcomer of the Year honors while ranking among the conference and FCS leaders in several statistical categories. Manzanares was named to the All-Big Sky third team in 2014 while finishing with 2,116 career yards in two seasons.

In 2015, UC Davis ranked second among FCS programs in time of possession (34:37) and tied for fifth in red-zone efficiency (,906). Gould's first season with the Aggies produced a tie for fourth in the Big Sky, a run of five victories over UC Davis' final eight games, and a convincing 34-7 win over Sacramento State in Gould's first Causeway Classic. He highlighted his second year by reclaiming the Golden Horseshoe with a 48-35 win over rival Cal Poly.

Gould joined the Aggies after an impressive career at Cal, where he developed several of college football's top tailbacks, a list that includes NFL players Lynch, Arrington, Best, Vereen, Adimchinobe Echemandu (Houston Texans), Justin Forsett (Houston Texans), Tarik Smith (Dallas Cowboys) and Will Ta'ufo'ou (Jacksonville Jaguars). Other players who got their start with Gould and later signed NFL contracts include Chris Manderino (Cincinnati Bengals) and Byron Storer (Tampa Bay Buccaneers).

Nine of the program's top 11 individual rushing seasons and six of Cal's all-time top rushers were coached by Gould. Lynch was the 2006 Pac-10 Offensive Player of the Year, Arrington was eighth in the 2006 Heisman Trophy voting after leading the country with 2,018 yards, and Best, who was a two-time All-Pac-10 first-team selection.

Lynch (2007) and Best (2010) were first-round picks in the NFL Draft, while Arrington and Vereen were second-round choices.

Cal enjoyed its best rushing season in more than a half century in 2004 when it averaged 256.8 rushing yards/game while scoring a school-record 30 touchdowns on the ground. The 2005 season brought much of the same with the Bears averaging 235.3 yards/game.

Gould played football at Oregon, where he graduated in 1988. He was a graduate assistant at Oregon before stops at Portland State (1992) and Boise State (1993-96) before landing at Cal.

From 1997-2007, he was the running backs coach for the Golden Bears before being elevated to associate head coach in 2008. He added running game coordinator duties beginning in 2011.

Gould was a candidate for the 2010 American Football Coaches Association Assistant Coach of the Year Award and served NFL internships with the Atlanta Falcons, Arizona Cardinals, Green Bay Packers, Los Angeles Rams, San Francisco 49ers and St. Louis Rams.

A native of Scottsdale, Arizona, Gould played defensive back at Scottsdale Community College from 1984-85, later to earn a scholarship to Wichita State. The Shockers discontinued their program, leading him to Oregon, where he played for the Ducks and earned his bachelor's degree in human services.

Gould and his wife, Teresa, have two sons -- Tevin and Trae.


### THE GOULD FILE

#### **PERSONAL**

HOMETOWN	SCOTTSDALE, ARIZ.
COLLEGE	OREGON (1988)
WIFE	TERESA
CHILDREN	TEVIN, TRAE

#### **GOULD YEAR-BY-YEAR**

YEAR	SCHOOL	POSITION
2017-PR	STANFORD	RB
2013-16	UC DAVIS	HEAD COACH
2011-12	CALIFORNIA	ASSOCIATE HEAD COACH
		RUN GAME COORDINATOR/RB
2008-10	CALIFORNIA	RUN GAME COORDINATOR/RB
1997-07	CALIFORNIA	RB
1993-96	BOISE STATE	DB
1992	PORTLAND STATE	DB
1990-91	OREGON	GRADUATE ASSISTANT









# TERRY HEFFERNAN

# **OFFENSIVE LINE 2ND SEASON AT STANFORD 16TH SEASON OVERALL**

Terry Heffernan joined the Stanford coaching staff as the : Prior to his time with the Lions, Heffernan spent six offensive line coach in 2021. The 2022 season will mark: his second year on The Farm.

In his first season with the Cardinal, Branson Bragg and Drake Nugent earned All-Pac-12 honorable mention honors.

Heffernan came to The Farm following two years with the Buffalo Bills, helping them to the AFC Championship Game during the 2020 season. In total, he has five years of NFL coaching experience, having spent three seasons (2013-15) with the Detroit Lions. Heffernan also brings 13 years of collegiate coaching experience to Stanford, having most recently served as Eastern Kentucky's assistant head coach and offensive line coach in 2016-17, before a promotion to associate head coach and offensive line coach in 2018.

seasons at Wayne State. The first five he was the offensive line coach before moving to offensive coordinator in 2012.

Before his time at Wayne State, he served as a graduate assistant coach at both Louisville (2004-05) and Michigan (2005-07).

Heffernan graduated from Dayton with a degree in communications in 2003 and was a four-year football student-athlete.

He and his wife, Jamie, have two sons, Connor and Casey, and a daughter, Regan.

### THE HEFFERNAN FILE

PERSONAL					
HOMETOWN	ARLINGTON HEIGHTS, ILL.				
COLLEGE	DAYTON (2003)				
VIFE	JAMIE				
`HII DREN	CONNOR CASEY REGAN				

#### HEFFERNAN YEAR-BY-YEAR

#### AS ASSISTANT COACH

YEAR	SCHOOL	POSITION
		0L
2019-20	BUFFALO BILLS	ASSISTANT OL
2018	EASTERN KENTUCKY	ASSOCIATE HC/OL
2016-17	EASTERN KENTUCKY	ASSISTANT HC/OL
2013-15	DETROIT LIONS	ASSISTANT OL/OFF QC
2012	WAYNE STATE	OFFENSIVE COORDINATOR/OL
2007-11	WAYNE STATE	0L
2005-07	MICHIGAN	GRADUATE ASSISTANT
2004-05	LOUISVILLE	GRADUATE ASSISTANT









# **BOBBY KENNEDY**

# THE KRISHNAMURTHI WIDE RECEIVERS COACH **5TH SEASON AT STANFORD** 33RD SEASON OVERALL

Coach Bobby Kennedy, who has coached in 17 bowl games, including : four BCS contests (two BCS championship games, two Rose Bowls and one Fiesta Bowl).

Despite injuries plaguing the Cardinal wide receiving corps, Kennedy's group was a bright spot of the Stanford offense week in and week out during the 2021 season. Brycen Tremayne scored a touchdown in each of the first five games before suffering a season-ending injury against Oregon. It was Elijah Higgins (45 receptions for 500 yards) and John Humphreys (21 receptions for 287 yards) who stepped up in Tremayne's absence to lead the Cardinal to the overtime upset of the third-ranked

Team captain Michael Wilson returned from an offseason injury to record 19 receptions for 185 yards in the final four games of the year.

Kennedy coached one of Stanford's deepest units in 2020, led by first team All-Pac-12 receiver Simi Fehoko, Junior Michael Wilson also earned honorable mention despite playing in just three-and-a-half games before injury.

Fehoko became a fifth-round selection of the Dallas Cowboys in the 2021 NFL Draft.

He finished with 37 receptions for 584 yards and three touchdowns. His 584 yards led the Pac-12, as did his 97.3 yards per game. He capped off his Cardinal career with a school-record 16 receptions for 230 yards and three touchdowns, helping lead Stanford to a come-from-behind, two-overtime win at UCLA.

Wilson finished third on the team with 19 receptions for 261 yards, while adding a receiving touchdown against Colorado.

Despite a young receiving group in 2019, Kennedy's group shined. Sophomore Michael Wilson led the team with 56 catches for 672 yards and five touchdowns, while sophomore Simi Fehoko finished with 24: catches for 566 yards and six scores. Fehoko's 23.58 yards per reception were the second-most in the country and set a new school record.

Additionally, junior WR Connor Wedington was second on the team with 51 catches for 506 yards and a touchdown, earning All-Pac-12 honorable mention for his prowess in kick returns, where he averaged 28.1 yards per return. Junior WR Osiris St. Brown had 27 catches for 263 yards and sophomore WR Brycen Tremayne, who earned a scholarship prior to the season, caught touchdowns on all three of his receptions.

Wedington was a member of the AFCA Allstate Good Works Team in 2019, given to 11 FBS players who exemplify outstanding community

In Kennedy's first season at Stanford, wide out JJ Arcega-Whiteside finished with the fifth-most receiving yards in a season in school history, tied a 14-year-old record with 14 touchdowns and was drafted in the second round of the 2019 NFL Draft by the Philadelphia Eagles.

Kennedy brought 26 years of collegiate coaching experience to The Farm. His most recent stops included four years as the wide receivers coach at Iowa (2013-16), and he held the same position at Colorado (2011-12).

The 2022 is the fifth at Stanford for The Krishnamurthi Wide Receivers 🗧 The Hawkeyes reached a bowl game in all four years of Kennedy's tenure, including a perfect 12-0 regular season record in 2015, when Iowa won the West Division of the Big Ten Conference, participated in the 2016 Rose Bowl and ended the season in the top-10 of the national

> In his first season at Colorado, he helped mold senior Toney Clemons into one of the nation's top receivers. Clemons was selected by Pittsburgh in the 2012 NFL Draft.

> Kennedy joined the Colorado staff after spending time in Texas, where he spent seven seasons (2004-10) as wide receivers coach, the last six as the assistant recruiting coordinator. In his time at Texas, Kennedy coached in two BCS National Championship games, the 2005 Rose Bowl victory over USC when the Longhorns won the national championship, and in 2009 against Alabama.

> Kennedy's first season in Austin came immediately after the Longhorns had lost three wide receivers to the NFL. He proceeded to build a receiving corps that included three Biletnikoff Award candidates, including two semifinalists and one finalist.

> Jordan Shipley and Quan Crosby both surpassed 85 receptions and 1,000 yards in 2008, becoming the 11th duo in NCAA history to each surpass 1,000 yards. In 2009, Shipley was a consensus All-American, setting Texas records for catches (116) and receiving yards (1,485), while matching the school record for receiving touchdowns (13).

> Kennedy joined the Texas program from Washington, where he tutored wide receiver Reggie Williams to two All-America campaigns before he became the ninth overall pick in the 2004 NFL Draft. Williams set the Huskies' single-season marks for receptions (94) and receiving yards (1,454) in 2002. He finished his career as Washington's all-time leading receiver with 238 receptions and 3,536 yards.

> Kennedy coached running backs at Arizona in 2001, and had a six-year tenure at Wake Forest, coaching the Demon Deacon running backs in 1999-2000 after four years (1995-98) as receivers coach.

> Kennedy's first full-time coaching position came at Wyoming, where he coached wide receivers in 1993-94. He tutored two extremely talented receivers in Ryan Yarborough, who was second in the NCAA in receptions in 1993, and Marcus Harris, who led the nation in receiving yards in 1994. Both Harris and Yarborough earned All-America honors.

> Kennedy began his coaching career in the Big Ten Conference with two graduate assistant positions, coaching at Illinois (1990-91) and Penn State (1992). At Penn State, he worked with the tight ends and coached two future All-Americans in Troy Drayton and Kyle Brady.

> Kennedy earned a political science degree from Northern Colorado in 1989, after he played quarterback for four seasons (1985-88). He began his coaching career at Boulder High School (Colo.), his alma mater, where he lettered in football and track.

> Kennedy was born in Denver and grew up in Boulder. He is married to the former LaShonda Lawrence.


### THE KENNEDY FILE

#### **PERSONAL**

HOMETOWN.....BOULDER, COLO. COLLEGE ...... NORTHERN COLORADO (1989)

#### KENNEDY YEAR-BY-YEAR

YEAR	SCHOOL	POSITION
2018-PR	STANFORD	WR
2013-16	IOWA	WR
2011-12	COLORADO	WR
2004-10	TEXAS	WR
2002-03	WASHINGTON	WR
2001	ARIZONA	RB
1999-00	WAKE FOREST	RB
1995-98	WAKE FOREST	WR
1993-94	WYOMING	WR
1992	PENN STATE	GRADUATE ASSISTANT
1990-91	ILLINOIS	GRADUATE ASSISTANT









# **DIRON REYNOLDS**

# DEFENSIVE LINE 7TH SEASON AT STANFORD 23RD SEASON OVERALL

Diron Reynolds first joined the Stanford coaching staff in 2014 as a defensive assistant, and rejoined the Cardinal as defensive line coach prior to the 2016 season. The 2022 season is his seventh as a full-time member of the Stanford staff.

Reynolds succeeded Randy Hart, and served as a defensive assistant while working with Hart during the 2014 season, when the Cardinal ranked third nationally in total defense and tied for fifth among FBS squads by registering 46.0 sacks.

In 2020, junior Thomas Booker was named second team All-Pac-12 while fifth year Thomas Schaffer earned honorable mention. Booker totaled 21 tackles, three tackles for loss and a sack, while disruptive with two pass breakups and two blocked kicks. Schaffer, the first Austrian-born Power Five football player, shined in his final season under Reynolds, leading the team with four tackles for loss and three

Booker was again named to the All-Pac-12 second team as a senior in 2021 before being drafted in the fifth round of the 2022 NFL Draft by the Baltimore Rayens.

Reynolds recently instructed defensive tackle Harrison Phillips throughout his Cardinal career, and the All-American was selected 96th overall by the Buffalo Bills in the third round of the 2018 NFL Draft. Phillips was the fifth Stanford defensive lineman in as many seasons to be drafted. Phillips led Stanford in tackles with 103, the most of any defensive lineman in the nation. Among those 103 tackles were a teambest 17 for loss and 7.5 sacks, as well as two forced fumbles. He was a second-team All-America choice by the Football Writers Association of America, and the Associated Press voted him third-team All-America.

Phillips was also first-team all-conference and named a member of the America Football Coaches Association Good Works Team for his outstanding work in the community. He graduated two quarters early as a double major in science, technology and society, and sociology. Even more, he added a minor in education.

Reynolds also helped develop All-American Solomon Thomas into the third overall pick in the 2017 NFL Draft. Thomas, selected by the San Francisco 49ers, was the highest drafted Cardinal defensive player in program history. Thomas also won the Pac-12's Morris Trophy, given to the league's top lineman.

Reynolds' pedigree includes more than a decade of coaching in the NFL with Indianapolis, Miami and Minnesota. He was the defensive line coach at Oklahoma in 2015, helping lead the Sooners to a Big 12 Title, College Football Playoff berth and an 11-2 record.

Reynolds came to The Farm in 2014 following five seasons with the Minnesota Vikings, where he served as an assistant defensive line coach. Reynolds worked with Brendan Daly and Karl Dunbar on the unit, with Minnesota leading the NFL with 50 sacks and 15 fumble recoveries in 2011.

He spent the 2007 season with the Miami Dolphins as a defensive line coach and spent five seasons in Indianapolis as a member of Tony Dungy's coaching staff, where he served as a defensive quality control coach when the Colts won Super Bowl XLI. Reynolds worked alongside Colts defensive line coach John Teerlinck.

In 2001, Reynolds worked as a defensive tackles coach at Indiana. His first collegiate coaching experience came at his alma mater, Wake Forest, where he served as a graduate assistant in 1997-98 and outside linebackers coach from 1999-2000.

Reynolds began his coaching career in 1995 at Brookland-Cayce High School where he served as an assistant coach and strength and conditioning coach.

He earned four letters as a linebacker and special teams contributor at Wake Forest from 1990-93, graduating in 1994 with a degree in communication. He also earned a master's degree in liberal studies from Wake Forest in 1999.

Reynolds is married to Emon and the couple has four children.

### THE REYNOLDS FILE

PERSONAL
HOMETOWNAIKEN, S.C.
COLLEGEWAKE FOREST (1994)
WIFEEMON

#### **REYNOLDS YEAR-BY-YEAR**

#### AS ASSISTANT COACH

YEAR	SCHOOL	POSITION
2016-PR	STANFORD	DL
2015	OKLAHOMA	DL
2014	STANFORD	DEFENSIVE ASSISTANT
2009-13	MINNESOTA VIKINGS	ASSISTANT DL
2007	MIAMI DOLPHINS	DL
2002-06	INDIANAPOLIS COLTS	DEFENSIVE QC
2001	. INDIANA	DT
1999-00	WAKE FOREST	OLB
1997-98	WAKE FOREST	GRADUATE ASSISTANT
1995-96	BROOKLAND-CAYCE HS	ASSISTANT COACH









# **ERIC SANDERS**

# INSIDE LINEBACKERS **3RD SEASON AT STANFORD 16TH SEASON OVERALL**

coach in 2022. He works with the Cardinal inside linebackers. This : marks Sanders' second stint at Stanford, after he spent the 2015 campaign as a defensive assistant. He also adds nine years of NFL coaching experience.

Sanders led a much-improved inside linebacker corps in 2020, as his two starters Curtis Robinson and Levani Damuni were Stanford's top two tacklers. Robinson, who was a captain and named honorable mention All-Pac-12, tallied 44 tackles, three tackles for loss, one forced fumble, one fumble recovery and a pass breakup in just six games. Damuni, who had played in just one career game prior to the 2020 season, following a two-year LDS mission (2018-19), totaled 42 tackles with an interception and a fumble recovery.

Damuni continued his growth in the 2021 season as Stanford's leading tackler with 88, 49 solo tackles. The junior added 5.0 tackles for a loss with two being sacks. Damuni was followed by Ricky Miezan with 68 tackles as Stanford's two leading tacklers, as both came from Sanders' group. Miezan and Jacob Mangum-Farrar (41 tackles) both returned to the field after missing extensive time with injuries to lead the Cardinal defense on the season.

Eric Sanders begins his third season on The Farm as a full-time assistant 📜 Sanders spent the 2019 season as a defensive assistant with the New York Jets following three years in a similar capacity with the Cleveland

> Sanders spent the 2015 season working with the Cardinal defensive line, helping Stanford to the Pac-12 and Rose Bowl titles. During that Rose Bowl campaign, Sanders mentored future NFL stars such as Harrison Phillips, Brennan Scarlett and Solomon Thomas.

Prior to his time at Stanford in 2015, he spent five seasons with the Oakland Raiders, first as an offensive quality control coach before making the switch to the defensive side of the ball. Sanders spent two seasons coaching linebackers at UC Davis before making his move to the NFL. He also spent the 2007 season as a graduate assistant at Utah State, working with the defensive line.

Sanders is a 2005 graduate of UC Davis, where he began his career as a student assistant coach and video coordinator in 2003. After graduation, he transitioned to a coaching role as assistant offensive line and tight ends coach for two seasons.

He and his wife, Maki Ishihara-Sanders, have two sons, EJ and Arty.

# THE SANDERS FILE

	PERSONAL
Н	METOWNSAN FRANCISCO, CALIF.
C	LEGEUC DAVIS (2005)
W	EMAKI
CI	DRENEJ

#### SANDERS YEAR-BY-YEAR

#### AS ASSISTANT COACH

YEAR	SCHOOL	POSITION
2020-PR	STANFORD	ILB
2019	NEW YORK JETS	DEFENSIVE ASSISTANT
2016-18	CLEVELAND BROWNS.	DEFENSIVE ASSISTANT
2015	STANFORD	DEFENSIVE ASSISTANT
2010-14	OAKLAND RAIDERS	QUALITY CONTROL
2008-09	UC DAVIS	LINEBACKERS
2007	UTAH STATE	GRADUATE ASSISTANT









# MORGAN TURNER

# **TIGHT ENDS** 10TH SEASON AT STANFORD 13TH SEASON OVERALL

Morgan Turner is in his 10th season as a full-time member of the : Stanford's tight ends amassed 49 receptions for 625 yards and nine coaching staff in 2022 and his 13th season overall with the program.

Turner has worked closely with the program's West Coast offense and helped define a physical style of play that has separated Stanford from other programs. Stanford has become especially well-known for its recent production of NFL tight ends with Turner helping to develop recent players Dalton Schultz, Austin Hooper, Konrad Reuland, Coby Fleener, Levine Toilolo and Zach Ertz, as well as Kaden Smith and Stanford's most recent draft pick, Colby Parkinson.

The next in Turner's long line of game-changing tight ends made a name for himself in 2021: Benjamin Yurosek. Despite having only four tight ends on the roster - one of which was two-way starter Tucker Fisk, who started at defensive line - under Turner's direction, Yurosek put together one of the best seasons in recent memory. Yurosek led the program with 658 receiving yards. His 15.3 yards per reception, three games of 90+ yards, and 13 receptions of 20+ yards all ranked in the top three among Power-5 tight ends.

Stanford's 2020 tight ends did not come into the season with much starting experience, but fifth year Scooter Harrington and senior Tucker Fisk played an integral role in not only the passing game, but the rushing attack. Harrington and Fisk combined for three touchdown receptions, nearly half of Stanford's seven in the six-game season. Additionally, the Stanford tight ends played a large part in the Cardinal tallying 15 rushing touchdowns in 2020, up from just eight in the 12game season of 2019.

Parkinson, a fourth-round pick of the Seattle Seahawks in 2020, was a semifinalist for the Mackey Award and an All-Pac-12 second team honoree in 2019 finished the year with 48 receptions and 589 yards and one touchdown.

In fact, Super Bowl LI featured two Turner pupils: Atlanta's Toilolo and Hooper. Hooper, in his first NFL season, caught a 19-yard secondquarter touchdown to become the first rookie in 17 years to record a touchdown reception in the Super Bowl.

Turner's direction and guidance of Cardinal tight ends has played a significant role in Stanford's offensive production and the recent development of Schultz and Smith. A fourth-round selection by the Dallas Cowboys, Schultz was an All-Pac-12 first team selection in 2017. He was one of four standout tight ends to see significant time in 2017, as the unit accounted for over half of Stanford's receiving touchdowns (12 of 23). Smith was also a member of that unit and then led the Cardinal tight ends in 2018 with 635 receiving yards en route to allconference second team honors.

touchdowns in 2015, as the group was led by Hooper, an All-America performer and third-round draft pick.

The unit compiled 55 receptions for 763 yards and five touchdowns in 2014 and helped pave the way for the Cardinal rushing game, which averaged 158.8 yards/game and broke 200 yards in each of the last three games on the season.

Hooper led the way for Stanford in 2014, catching 40 passes for 499 vards and two touchdowns. Hooper was named to the All-Pac-12 second team and Scout Freshman All-America first team for his efforts.

In his first season as the tight ends coach, Turner helped continue the tradition of Stanford's power rushing offense. The 2013 tight ends corps played an integral part in Stanford rushing for 2,904 yards in 14

In 2012, Ertz was named unanimous All-America. Ertz and Toilolo combined to catch 93 passes for 1,291 yards and 10 touchdowns in 2012 as Stanford led all schools nationally in tight end productivity. Toilolo led Stanford in yards/catch (16.4), while Ertz led the nation's tight ends in receptions and yards.

Turner served as an offensive assistant from 2011-12 after having served as a sports performance intern during the 2010 season.

Prior to his arrival at Stanford, Turner spent the 2009 season as the quarterbacks coach at Indiana State, where he worked under head coach Trent Miles and offensive coordinator Troy Walters, a former Stanford All-America flanker.

During the 2008 season, Turner served as the quarterbacks coach and scout team coordinator for Illinois' Central High School. Turner helped Central to a berth in the Illinois state playoffs.

A 2009 graduate of Illinois, Turner served as a student coach for the Fighting Illini during the 2004 season.

The Champaign, Illinois, native earned a bachelor's degree in finance

Turner lives in Palo Alto with his wife, Melissa, their son, Nicolas, and their daughter, Mia.

# THE TURNER FILE

### **PERSONAL** HOMETOWN......CHAMPAIGN, ILL. COLLEGE ......ILLINOIS (2009) WIFE ...... MELISSA

#### **TURNER YEAR-BY-YEAR**

#### AS ASSISTANT COACH

L POSI'	TION
RD	TE
RD OFFENSIVE ASSIST	TANT
RDSPORTS PERFORMANCE IN	TERN
A STATE	QB









**Ray Clark**Defensive Quality Control Analyst



**Dylan Cruz**Offensive Quality Control Analyst



**Corey Edsall**Offensive Quality Control Analyst



**Tsuyoshi Kawata**Offensive Quality Control Analyst



**Dorian Keller**Offensive Quality Control Analyst



Patrick Moynahan
Defensive Quality Control Analyst



**Dorian Maddox** Special Teams Graduate Assistant



Jonathan McDonald
Defensive Graduate Assistant



**Thomas Merkle**Offensive Graduate Assistant



Jacob Russell
Defensive Graduate Assistant







**Matt Doyle** Senior Associate Athletics Director Director of Football Operations and Player Development



**Mike Eubanks Associate Athletics Director** Recruiting and Football Relations




**Callie Dale**Assistant Athletics Director
Football Operations and StudentAthlete Well-Being



Kate Dalman Operations and Recruiting Assistant



Theresa Miraglia
Assistant Director
Finance & Administration



Cullen Carroll
Kissick Family Director of Sports
Performance




James Perez
Associate Football Sports
Performance Coach



Matthew Gebert
Assistant Sports
Performance Coach



**David Norris**Assistant Sports
Performance Coach



Joel Reinhardt Sports Performance/ Applied Sports Science



**Alexa Malone Associate Director** Recruiting Operations



**Ryan McGrady Assistant Director** Recruiting Operations



Monique Holt Academic Advising



**Nick Combo** Academic Advising




**T.J. Burnett**Student-Athlete Development







**Seth Sherman, MD** Team Physician



**Gerald Keane, MD**Team Physician



**Calvin Hwang, MD**Team Physician



**Anthony Pass**Director of Athletic Training



Floyd Vitocruz Head Physical Therapist



Nathan Peck Head Football Athletic Trainer



**Karmont Mak** Associate Athletic Trainer



Wednesday Bienusa Assistant Athletic Trainer



**Andrew Cooman** Assistant Athletic Trainer



Halie Hurtado Advanced Post Graduate Athletic Trainer



Kelli Moran-Miller Sport Psychology



**Sebastian Zorn**Nutrition



**Gregory Valenzisi**Director, Football Equipment



**Micah Florex** Assistant Equipment Manager



Mike Gleeson Video Director



# **2021** TEAM STATISTICS



# 2021 SCHEDULE & RESULTS

RECORD: 3-9 (2-7 PAC-12) HOME: 1-5 ROAD: 2-3 NEUTRAL: 0-1

		HOME, I S NOND	. Z J IVLOTIVIL.	0 1	
	STAN				
DATE	RANK	OPPONENT	W/L	SCORE	ATT
Sept. 4	NR	vs Kansas State	L	7-24	28,668
Sept. 11	NR	at #14 USC*	W	42-28	56,945
Sept. 18	NR	at Vanderbilt	W	41-23	21,124
Sept. 25	RV	#24 UCLA*	L	24-35	47,236
Oct. 2	NR	#3 Oregon*	W	31-24 (OT)	31,610
Oct. 8	RV	at #22 Arizona State *	L	10-28	46,192
Oct. 16	NR	at Washington State	L	31-34	26,171
Oct. 30	NR	Washington*	L	20-13	28,014
Nov. 5	NR	Utah*	L	52-7	26,410
Nov. 13	NR	at Oregon State*	L	35-14	35,129
Nov. 20	NR	California*	L	41-11	49,265
Nov. 27	NR	Notre Dame	L	45-14	31,571

<sup>\*</sup> Pac-12 Conference game

RUSHING									
NAME	G	ATT	GAIN	_LOST	NET	AVG	TD	LONG _	AVG/G
Peat, Nathaniel	12	79	433 _	29	404	5.1	3	87	33.7
Jones, Austin	11	107	404	26	378	3.5	2	61	34.4
Smith, E.J	7	26	137	4	133	5.1	1	32	19.0
Sanders, Isaiah	11	22	68	2	66	3.0	3	11	6.0
Filkins, Casey	6	11	56	12	44	4.0	0	20	7.3
Patu, Ari	2	3	31	0	31	10.3	0	21	15.5
Yurosek, Benjamin _	11	2	11	0	11	5.5	0	11	1.0
Farrell, Bryce	11	1	8	0	8	8.0	0	8	0.7
McKee, Tanner	10	61	149	145	4	0.1	4	30	0.4
Plautz, Dylan	1_	1	0	3	3	3.0	0	0	3.0
TEAM	10	2	0	4	4	2.0	0	0	0.4
West, Jack	3	10	4	29	25	2.5	0	4	-8.3
Total	12	325	1301 _	254	1047	3.2	13	87	87.2
Opponents	12	493	3046	218	2828	5.7	33	96	235.7

PASSING										
NAMEGEFFC-A-IPCTYDSTDLONGYPG										
McKee, Tanner	10	138.72	206-315-7	65.4	2327	15	56	232.7		
West, Jack	3	84.47	20-30-3	66.7 _	135	0	27	45.0		
Patu, Ari	2	83.32	8-16-1	50.0	48	1	15	24.0		
Sanders, Isaiah	11	114.40	3-6-0	50.0	46	0	27	4.2		
Plautz, Dylan	1_	43.68	2-5-1	40.0	26	0	19	26.0		
Total	12	130.29	239-372-12	64.2	2582	16	56	215.2		
Opponents	12	136.89	212-341-6	62.2	2587	15	84	215.6		

	TEAM TOTALS	
	STANFORD	OPPONENTS
SCORING	245_	389
Points Per Game	20.4	32.4
		65
		275
		150
		110
,		15
		2828
		3046
		218
		493
		5.7
		235.7
TDs Rushing	13_	33
		2587
		212-341-6
		7.6
		12.2
Average Per Game	215.2	215.6
		15
		5415
		834 6.5
		6.5
KICK DETIIDNS: # Vards	302.4 22.764	451.2
		12-94
		13.8
		11.8
		7.8
		8-3
		78-815
Average Per Game	44.5	67.9
		42-1809
		43.1
		37.8
		72-4357
Average Per Kick	61.0	60.5
		37.8
TIME OF POSSESSION/Game	28:12	31:44
3RD-DOWN Conversions	48/144_	69/158
3rd-Down Pct	33%_	44%
4TH-DOWN Conversions	9/15_	14/24
4th-Down Pct	60%_	58%
SACKS BY-Yards	16-89	32-150
MISC YARDS	0	0
TOUCHDOWNS SCORED		44
		13-17
ON-SIDE KICKS	0-1_	0-0
RED-ZONE SCORES		(47-55) 85%
		(35-55) 64%
		(46-47) 98%
		185561
Games/Avg Per Game	6/35684	5/37112
Neutral Site Games		1/28668

SCORE BY QUARTER											
	1st 2nd 3rd 4th OT TOTAL										
STANFORD	54	47	52	85	7	245					
OPPONENTS	70	136	67	116	0	389					



# **2021** INDIVIDUAL STATISTICS



RECEIVING											
NAME	G	NO	YDS	AVG	TD	LONG	AVG/G				
Higgins, Elijah	10	44	502	11.4	4	56	50.2				
Yurosek, Benjamin	11	42	653	15.5	3	49	59.4				
Jones, Austin	11	32	267	8.3	1	49	24.3				
Humphreys, John	8	21	287	13.7	1	29	35.9				
Tremayne, Brycen	5	20	245	12.2	5	27	49.0				
Wilson, Michael	4	19	185	9.7	0	19	46.2				
Smith, E.J	7	16	72	4.5	0	11	10.3				
Farrell, Bryce	11	14	131	9.4	1	52	11.9				
Peat, Nathaniel	12	11	63	5.7	0	19	5.2				
Starr, Silas	8	6	54	9.0	0	12	6.8				
Symonds, Jay	11	5	56	11.2	1	26	5.1				
Archer, Bradley	9	3	32	10.7	0	13	3.6				
Filkins, Casey	6	3	11	3.7	0	6	1.8				
Ungar, Lukas	7	2	13	6.5	0	8	1.9				
Heimuli, Houston	12	1	11	11.0	0	11	0.9				
Total	12	239	2582	10.8	16	56	215.2				
Opponents	12	212	2587	12.2	15	84	215.6				

		А	LL-PU	JRPU:	)E			
				PUNT	KO			
NAME	G	RUSH	REC	RET	RET	IR	TOTAL	YPG
Peat, Nathaniel	12	404	63	0_	663	0	1130	94.2
Yurosek, Benjamin	11	11	653	0	0	0	664	60.4
Jones, Austin	11	378	267	0	0	0	645	58.6
Higgins, Elijah	10	0	502	0	0	0	502	50.2
Humphreys, John	8	0	287	0	0	0	287	35.9
Farrell, Bryce	11	8	131	46	68	0	253	23.0
Tremayne, Brycen	5	0	245	0	0	0	245	49.0
Smith, E.J								
Filkins, Casey	6	44	11	134	0	0	189	31.5
Wilson, Michael	4	0	185	0	0	0	185	46.2
Sanders, Isaiah	11	66	0	0	0	0	66	6.0
Symonds, Jay	11	0	56	0	0	0	56	5.1
Starr, Silas	8	0	54	0	0	0	54	6.8
McGill, Jonathan	2	0	0	0	0	43	43	21.5
Kaufusi, Tangaloa								
Archer, Bradley								
Kelly, Kyu Blu	11	0	0	0	0	31	31	2.8
Patu, Ari								
Ungar, Lukas								
Heimuli, Houston								
Wyrick, Jimmy								
Reid, Gabe								
McKee, Tanner	10	4	0	0	0	0	4	0.4
Plautz, Dylan								
TEAM								
West, Jack								
Total								388.1
Opponents	12	2828	2587	213	69	94	5791	482.6

TOTAL OFFENSE										
NAME	G	PLAYS	RUSH	PASS	YDS	YPG				
McKee, Tanner	10	376	4	2327	2331	233.1				
Peat, Nathaniel	12	79	404	0	404	33.7				
Jones, Austin	11	107	378	0	378	34.4				
Smith, E.J	7	26	133	0	133	19.0				
Sanders, Isaiah	11	28	66	46	112	10.2				
West, Jack	3	40	25	135	110	36.7				
Patu, Ari	2	19	31	48	79	39.5				
Filkins, Casey	6	11	44	0	44	7.3				
Plautz, Dylan	1	6	3	26	23	23.0				
Yurosek, Benjamin	11	2	11	0	11	1.0				
Farrell, Bryce	11	1	8	0	8	0.7				
TEAM	10	2	-4	0	-4	-0.4				
Total	12	697	1047	2582	3629	302.4				
Opponents	12	834	2828	2587	5415	451.2				

						14			
			PU	NTIN	Ĝ				
NAME									
Sanborn, Ryan			43.3	60	4	16	_ 18	16	0
Total									
Opponents	42_					18	_ 10	6	0
			(ICK	RETUI	KN2				
				YDS					
Peat, Nathaniel									
Kaufusi, Tangaloa Farrell, Bryce									
otal									
Opponents									
				RETU					
NAME			NO	YDS	AVG	TD			LONG
ilkins, Casey									
arrell, Bryce									
Total									
Opponents			18	213	11.8	0_			59
		11	NTER	CEPTI	ONS				
NAME			NO	YDS	AVG	TD			LONG
McGill, Jonathan									
Kelly, Kyu Blu									
Wyrick, Jimmy			1	6	6.0 _	0_			6
Reid, Gabe									
Fotal Opponents									
орроненся				E RET					
NAME									LONG
Total									
Opponents									
				KOFF					
NAME				ТВ	OB	RETN		NET	YDLN
Karty, Joshua									
Sanborn, Ryan	3	195	65.0	3	0				
Total	48	2930	61.0	36	4	69_		40.9	24

Opponents..... 72 4357 60.5 35 1 764 37.8 27



# **2021** SCORING DRIVES



Stanford Drives vs. Kansas State	51 1/ 1		•	Kansas State Drives vs. Stanford	
Otr Time Play	Plays-Yards		Score Score	Qtr Time Play Plays-Yards TOP	Score
4th 3:16 Tremayne 14 yd pass from McKee (Karty PAT)	10-75	3:54	STAN 7-KSU 24	1st     3:06     Thompson 6 yd run (Winkel PAT)     2-62     0:56       2nd     6:17     Vaughn 59 yd run (Winkel PAT)     3-71     1:39	STAN 0-KSU 7 STAN 0-KSU 14
				4th 10:08 Winkel 40 yd FG 9-44 4:43	STAN 0-KSU 17
				4th 7:10 Thompson 13 yd run (Winkel PAT) 2-20 0:46	STAN 0-KSU 24
				1.12 1110111p301125 ya tan (111111e11711) 2 25 0.10	517111 0 1130 21
Stanford Drives vs. USC				USC Drives vs. Stanford	
Qtr Time Play	Plays-Yards	TOP	Score	Qtr Time Play Plays-Yards TOP	Score
1st 9:04 Peat 87 yd run (Karty PAT)	1-87	0:12	STAN 7-USC 0	2nd 13:28 Ingram 2 yd run (Stadthaus PAT) 15-95 5:26	STAN 7-USC 7
2nd 8:34 Higgns 3 yd pass from McKee (Karty PAT)	9-75	4:54	STAN 14- USC 7	,	STAN 14-USC 10
2nd 0:09 Tremayne 6 yd pass from McKee (Karty PAT)	4-66	1:40	STAN 21-USC 10	· · · · · · · · · · · · · · · · · · ·	STAN 21-USC 13
3rd 5:02 Kelly 31 yd interception (Karty PAT)			STAN 28-USC 13	· · · · · · · · · · · · · · · · · · ·	STAN 42-USC 20
3rd 0:25 McKee 1 yd run (Karty PAT)	5-56	1:25	STAN 35-USC 13	4th 0:46 Barlow 4 yd run (Bryant Jr. pass) 10-69 2:39	STAN 42-USC 28
4th 9:16 Sanders 2 yd run (Karty PAT)	10-67	4:46	STAN 42-USC 13		
Stanford Drives vs. Vanderbilt				Vanderbilt Drives vs. Stanford	
Qtr Time Play	Plays-Yards	TOP	Score	Qtr Time Play Plays-Yards TOP	Score
1st 12:37 McKee 7 yd rush (Karty PAT)	4-75	2:23	STAN 7-VU 0	1st 7:35 Davis 1 yd rush (Bulovas PAT) 14-75 5:02	STAN 7-VU 7
1st 2:52 Peat 21 yd rush (Karty PAT)	9-68	4:36	STAN 14-VU 7	2nd 4:19 Boddie 3 yd pass from Seals (Bulovas PAT) 14-98 7:16	STAN 14-VU 14
2nd 1:53 Karty 46 yd FG	5-26	2:17	STAN 17-VU 14	3rd 8:26 Bulovas 34 yd FG 9-59 2:52	STAN 34-VU 17
2nd 0:40 Tremayne 5 yd pass from McKee (Karty PAT)	2-31	0:42	STAN 24-VU 14	4th 0:00 Johnson 26 yd pass from Wright (no PAT) 8-75 1:44	STAN 41-VU 23
2nd 0:00 Karty 35 yd FG			STAN 27-VU 14		
3rd 11:18 Symonds 5 yd pass from McKee (Karty PAT)	4-55	1:31	STAN 34-VU 14		
4th 1:44 Smith, E.J. 1 yd rush (Karty PAT)	8-86	5:08	STAN 41-VU 17		
Stanford Drives vs. UCLA				UCLA Drives vs. Stanford	
Qtr Time Play	Plays-Yards	TOP	Score	Qtr Time Play Plays-Yards TOP	Score
2nd 4:31 Tremayne 19 yd pass from McKee (Karty PAT)	7-70	4:05	STAN 7-UCLA 14	1st 12:12 Thompson-Robinson 1 yd run (Barr-Mira PAT) 4-13 2:16	STAN 0-UCLA 7
3rd 5:30 Higgins 56 yd pass from McKee (Karty PAT)	1-56	0:10	STAN 14-UCLA 21	, ,	STAN 0-UCLA 14
4th 13:06 Farrell 52 yd pass from McKee (Karty PAT)	5-80	2:16	STAN 21-UCLA 21	, , , , , , , , , , , , , , , , , , , ,	STAN 7-UCLA 21
4th 9:10 Karty 45 yd FG	7-45	3:46	STAN 24-UCLA 28	1 7 1 1 1 1	TAN 21-UCLA 28
				4th 2:30 Phillips 5 yd pass from Thompson-Robinson (Barr-Mira PAT) 13-75 6:40 S	TAN 24-UCLA 25
Stanford Drives vs. Oregon				Oregon Drives vs. Stanford	
Otr Time Play	Plays-Yards	TOP	Score	Qtr Time Play Plays-Yards TOP	<u>Score</u>
1st 10:30 Karty 25 yd FG	11-50	4:24	STAN 3-ORE 0	2nd 14:34 Brown 3 yd rush (Lewis PAT) 8-55 2:31	STAN 10-ORE 7
1st 6:25 Tremayne 18 yd pass from McKee (Karty PAT)	2-43	0:40	STAN 10-ORE 0		STAN 17-ORE 14
2nd 8:02 Sanders, I. 2 yd rush (Karty PAT)	12-75	6:32	STAN 17- ORE 7	,	STAN 17-ORE 17
4th 0:00 Higgins 2 yd pass from McKee (Karty PAT)	11-87	1:59	STAN 24-ORE 24	4th 9:32 Brown 5 yd rush (Lewis PAT) 5-80 2:11 5	STAN 17-ORE 24
OT1 Humphreys 15 yd pass from McKee (Karty PAT)	6-25		STAN 31-ORE 24		
Stanford Drives vs. Arizona State				Arizona State Drives vs. Stanford	
Qtr Time Play	Plays-Yards	TOP	Score	Qtr Time Play Plays-Yards TOP	Score
1st 4:09 Higgins 6 yd pass from McKee (Kenney PAT)	7-75	3:03	STAN 7-ASU 7	1st 7:12 Daniels, J. 51 yd rush (Zendejas PAT) 9-87 4:01	STAN 0-ASU 7
3rd 7:32 Sanborn 32 yd FG	9-46	4:26	STAN 10-ASU 21	1st     1:05     White, R. 5 yd rush (Zendejas PAT)     7-75     3:04       2nd     10:24     Badger 22 yd rush (Zendejas PAT)     6-80     2:14	STAN 7-ASU 14
				2nd       10:24       Badger 22 yd rush (Zendejas PAT)       6-80       2:14         3rd       2:38       Pierce, D. 27 yd interception (Zendejas PAT)	STAN 7-ASU 21 STAN 7-ASU 28
Stanford Drives vs. Washington State				31d 2.30 Frerce, D. 27 yu interception (Zendejas FAT)	31AN 1-A30 20
Otr Time Play	Plays-Yards	TOP	Score	Washington State Drives vs. Stanford	
1st 11:10 Yurosek 45 yd pass from McKee (Karty PAT)	7-75	3:50	STAN 7-WSU 0	Qtr Time Play Plays-Yards TOP	Score
1st 4:45 Karty 51 yd FG	5-15	1:10	STAN 10-WSU 0		STAN 13-WSU 7
1st 0:13 Karty 32 yd FG	8-33	3:36	STAN 13-WSU 0		STAN 13-WSU 13
2nd 0:39 Karty 31 yd FG	8-62	2:28	STAN 16-WSU 20		STAN 13-WSU 20
4th 14:06 McKee 1 yd rush (McKee rush GOOD)	9-74	5:23	STAN 24-WSU 27		STAN 16-WSU 27
4th 7:32 Jones 8 yd pass from McKee (Karty PAT)	11-85	5:28	STAN 31-WSU 27	4th 1:30 Borghi 2 yd rush (Janikowski PAT) 6-70 1:56 S	STAN 31-WSU 34
Stanford Drives vs. Washington					
Qtr Time Play	Plays-Yards	TOP	Score	Washington Drives vs. Stanford	
1st 7:56 Karty 35 yd. FG	13-58	7:04	STAN 3-UW 0	Qtr Time Play Plays-Yards TOP	Score
4th 12:52 McKee 1 yd rush (Karty PAT)	16-75	7:25	STAN 10-UW 12	2nd 14:07 Henry 24 yd FG 12-57 5:39	STAN 3-UW 3
4th 7:05 Karty 43 yd FG	7-29	3:25	STAN 13-UW 12	2nd 6:39 Henry 37 yd FG 8-50 4:37	STAN 3-UW 6
				2nd 0:00 Henry 32 yd FG 13-81 3:00	STAN 3-UW 9
				3rd 5:17 Henry 36 yd FG 6-18 2:37	STAN 3-UW 12
				4th 0:21 McMillan 20 yd pass from Morris (Jackson rush) 8-67 2:30	STAN 13-UW 20



# **2021** SCORING DRIVES



Stanford Drives vs. Utah				Utah Drives vs. Stanford			
Qtr Time Play	Plays-Yards	TOP	Score	Qtr Time Play	Plays-Yards	TOP	Score
3rd 10:14 Sanders 4 yd rush (Karty PAT)	9-64	4:46	STAN 7-UTAH 38	1st 10:57 Thomas 10 yd rush (Redding PAT)	9-65	4:03	STAN 0-UTAH 7
				1st 6:15 Thomas 5 yd rush (Redding PAT)	6-68	2:33	STAN 0-UTAH 14
				2nd 14:31 Thomas 58 yd rush (Redding PAT)	1-58	0:12	STAN 0-UTAH 21
				2nd 6:37 Thomas 11 yd rush (Redding PAT)	10-90	4:17	STAN 0-UTAH 28
				2nd 3:10 Pledger 96 yd rush (Redding PAT)	1-96	0:16	STAN 0-UTAH 35
				2nd 0:00 Redding 29 yd FG	9-52	1:07	STAN 0-UTAH 38
				4th 12:11 Lloyd 2 yd interception (Redding PAT)			STAN 7-UTAH 45
				4th 1:48 Bernard 11 yd rush (Redding PAT)	9-65	5:18	STAN 7-UTAH 52
Stanford Drives at Oregon State				Oregon State Drives vs. Stanford			
Qtr Time Play	Plays-Yards	TOP	Score	Qtr Time Play	Plays-Yards	TOP	Score
3rd 10:24 Yurosek 8 yd pass from Patu (Karty PAT)	7-75	3:00	STAN 7-OSU 21	1st 6:30 Nolan 4 yd rush (Hayes PAT)	16-75	7:29	STAN 0-OSU 7
4th 6:25 Peat 18 yd rush (Karty PAT)	14-75	6:54	STAN 14-OSU 35	2nd 0:17 Colletto 2 yd rush (Hayes PAT)	10-63	3:28	STAN 0-OSU 14
				3rd 13:24 Bradford 67 yd pass from Nolan (Hayes PAT)	3-75	1:36	STAN 0-OSU 21
				3rd 2:40 Baylor 6 yd rush (Hayes PAT)	12-80	5:06	STAN 7-OSU 28
				4th 13:19 Quitoriano 5 yd pass from Nolan (Hayes PAT)	6-34	2:02	STAN 7-OSU 35
Stanford Drives vs. California				California Drives vs. Stanford			
Qtr Time Play	Plays-Yards	TOP	Score	Qtr Time Play	Plays-Yards	TOP	Score
Qtr Time Play 2nd 0:00 Karty 32 yd FG	Plays-Yards 6-41	TOP 0:34	Score STAN 3-CAL 14	Otr Time Play 2nd 12:07 Clark 84 yd pass from Garbers (Longhetto PAT)	Plays-Yards 4-95	TOP 2:04	Score STAN 0-CAL 7
2nd 0:00 Karty 32 yd FG	6-41	0:34	STAN 3-CAL 14	2nd 12:07 Clark 84 yd pass from Garbers (Longhetto PAT)	4-95	2:04	STAN 0-CAL 7
2nd 0:00 Karty 32 yd FG	6-41	0:34	STAN 3-CAL 14	2nd 12:07 Clark 84 yd pass from Garbers (Longhetto PAT) 2nd 5:38 Brooks 1 yd pass from Garbers (Longhetto PAT)	4-95 11-80	2:04 5:21	STAN 0-CAL 7 STAN 0-CAL 14
2nd 0:00 Karty 32 yd FG	6-41	0:34	STAN 3-CAL 14	2nd 12:07 Clark 84 yd pass from Garbers (Longhetto PAT) 2nd 5:38 Brooks 1 yd pass from Garbers (Longhetto PAT) 3rd 11:05 Longhetto 24 yd FG	4-95 11-80 9-69	2:04 5:21 3:55	STAN 0-CAL 7 STAN 0-CAL 14 STAN 3-CAL 17
2nd 0:00 Karty 32 yd FG	6-41	0:34	STAN 3-CAL 14	2nd 12:07 Clark 84 yd pass from Garbers (Longhetto PAT) 2nd 5:38 Brooks 1 yd pass from Garbers (Longhetto PAT) 3rd 11:05 Longhetto 24 yd FG 3rd 4:40 Longhetto 34 yd FG	4-95 11-80 9-69 6-81	2:04 5:21 3:55 3:47	STAN 0-CAL 7 STAN 0-CAL 14 STAN 3-CAL 17 STAN 3-CAL 20
2nd 0:00 Karty 32 yd FG	6-41	0:34	STAN 3-CAL 14	2nd 12:07 Clark 84 yd pass from Garbers (Longhetto PAT) 2nd 5:38 Brooks 1 yd pass from Garbers (Longhetto PAT) 3rd 11:05 Longhetto 24 yd FG 3rd 4:40 Longhetto 34 yd FG 3rd 1:26 Dancy 76 yd run (Longhetto PAT)	4-95 11-80 9-69 6-81 2-80	2:04 5:21 3:55 3:47 0:53	STAN 0-CAL 7 STAN 0-CAL 14 STAN 3-CAL 17 STAN 3-CAL 20 STAN 3-CAL 27
2nd 0:00 Karty 32 yd FG 4th 12:48 Jones 1 yd run (McKee pass to Humphreys GOOD)	6-41	0:34	STAN 3-CAL 14	2nd 12:07 Clark 84 yd pass from Garbers (Longhetto PAT) 2nd 5:38 Brooks 1 yd pass from Garbers (Longhetto PAT) 3rd 11:05 Longhetto 24 yd FG 3rd 4:40 Longhetto 34 yd FG 3rd 1:26 Dancy 76 yd run (Longhetto PAT) 4th 10:30 Dancy 2 yd run (Longhetto PAT) 4th 5:00 Street 5 yd run (Longhetto PAT)	4-95 11-80 9-69 6-81 2-80 4-39	2:04 5:21 3:55 3:47 0:53 2:15	STAN 0-CAL 7 STAN 0-CAL 14 STAN 3-CAL 17 STAN 3-CAL 20 STAN 3-CAL 27 STAN 11-CAL 34
2nd 0:00 Karty 32 yd FG 4th 12:48 Jones 1 yd run (McKee pass to Humphreys GOOD)  Stanford Drives vs. Notre Dame	6-41 13-80	0:34 3:33	STAN 3-CAL 14 STAN 11-CAL 27	2nd 12:07 Clark 84 yd pass from Garbers (Longhetto PAT) 2nd 5:38 Brooks 1 yd pass from Garbers (Longhetto PAT) 3rd 11:05 Longhetto 24 yd FG 3rd 4:40 Longhetto 34 yd FG 3rd 1:26 Dancy 76 yd run (Longhetto PAT) 4th 10:30 Dancy 2 yd run (Longhetto PAT) 4th 5:00 Street 5 yd run (Longhetto PAT)  Notre Dame Drives vs. Stanford	4-95 11-80 9-69 6-81 2-80 4-39 8-60	2:04 5:21 3:55 3:47 0:53 2:15 4:39	STAN 0-CAL 7 STAN 0-CAL 14 STAN 3-CAL 17 STAN 3-CAL 20 STAN 3-CAL 27 STAN 11-CAL 34 STAN 11-CAL 41
2nd 0:00 Karty 32 yd FG 4th 12:48 Jones 1 yd run (McKee pass to Humphreys GOOD)  Stanford Drives vs. Notre Dame Qtr Time Play	6-41 13-80 Plays-Yards	0:34 3:33	STAN 3-CAL 14 STAN 11-CAL 27 Score	2nd 12:07 Clark 84 yd pass from Garbers (Longhetto PAT) 2nd 5:38 Brooks 1 yd pass from Garbers (Longhetto PAT) 3rd 11:05 Longhetto 24 yd FG 3rd 4:40 Longhetto 34 yd FG 3rd 1:26 Dancy 76 yd run (Longhetto PAT) 4th 10:30 Dancy 2 yd run (Longhetto PAT) 4th 5:00 Street 5 yd run (Longhetto PAT)  Notre Dame Drives vs. Stanford Qtr Time Play	4-95 11-80 9-69 6-81 2-80 4-39 8-60	2:04 5:21 3:55 3:47 0:53 2:15 4:39	STAN 0-CAL 7 STAN 0-CAL 14 STAN 3-CAL 17 STAN 3-CAL 20 STAN 3-CAL 27 STAN 11-CAL 34 STAN 11-CAL 41
2nd 0:00 Karty 32 yd FG 4th 12:48 Jones 1 yd run (McKee pass to Humphreys GOOD)  Stanford Drives vs. Notre Dame Qtr Time Play 3rd 13:06 Jones 5 yd run (Karty PAT)	6-41 13-80 Plays-Yards 2-13	0:34 3:33 TOP 0:39	STAN 3-CAL 14 STAN 11-CAL 27 Score STAN 7-ND 24	2nd 12:07 Clark 84 yd pass from Garbers (Longhetto PAT) 2nd 5:38 Brooks 1 yd pass from Garbers (Longhetto PAT) 3rd 11:05 Longhetto 24 yd FG 3rd 4:40 Longhetto 34 yd FG 3rd 1:26 Dancy 76 yd run (Longhetto PAT) 4th 10:30 Dancy 2 yd run (Longhetto PAT) 4th 5:00 Street 5 yd run (Longhetto PAT)  Notre Dame Drives vs. Stanford Qtr Time Play 1st 9:39 Lenzy 16 yd pass from Coan (Doerer PAT)	4-95 11-80 9-69 6-81 2-80 4-39 8-60 Plays-Yards	2:04 5:21 3:55 3:47 0:53 2:15 4:39 TOP 3:00	STAN 0-CAL 7 STAN 0-CAL 14 STAN 3-CAL 17 STAN 3-CAL 20 STAN 3-CAL 27 STAN 11-CAL 34 STAN 11-CAL 41  Score STAN 0-ND 7
2nd 0:00 Karty 32 yd FG 4th 12:48 Jones 1 yd run (McKee pass to Humphreys GOOD)  Stanford Drives vs. Notre Dame Qtr Time Play	6-41 13-80 Plays-Yards	0:34 3:33	STAN 3-CAL 14 STAN 11-CAL 27 Score	2nd 12:07 Clark 84 yd pass from Garbers (Longhetto PAT) 2nd 5:38 Brooks 1 yd pass from Garbers (Longhetto PAT) 3rd 11:05 Longhetto 24 yd FG 3rd 4:40 Longhetto 34 yd FG 3rd 1:26 Dancy 76 yd run (Longhetto PAT) 4th 10:30 Dancy 2 yd run (Longhetto PAT) 4th 5:00 Street 5 yd run (Longhetto PAT)  Notre Dame Drives vs. Stanford Qtr Time Play 1st 9:39 Lenzy 16 yd pass from Coan (Doerer PAT) 2nd 14:30 Takacs 2 yd pass from Coan (Doerer PAT)	4-95 11-80 9-69 6-81 2-80 4-39 8-60 Plays-Yards 5-74 9-69	2:04 5:21 3:55 3:47 0:53 2:15 4:39 TOP 3:00 3:40	STAN 0-CAL 7 STAN 0-CAL 14 STAN 3-CAL 17 STAN 3-CAL 20 STAN 3-CAL 27 STAN 11-CAL 34 STAN 11-CAL 41  Score STAN 0-ND 7 STAN 0-ND 14
2nd 0:00 Karty 32 yd FG 4th 12:48 Jones 1 yd run (McKee pass to Humphreys GOOD)  Stanford Drives vs. Notre Dame Qtr Time Play 3rd 13:06 Jones 5 yd run (Karty PAT)	6-41 13-80 Plays-Yards 2-13	0:34 3:33 TOP 0:39	STAN 3-CAL 14 STAN 11-CAL 27 Score STAN 7-ND 24	2nd 12:07 Clark 84 yd pass from Garbers (Longhetto PAT) 2nd 5:38 Brooks 1 yd pass from Garbers (Longhetto PAT) 3rd 11:05 Longhetto 24 yd FG 3rd 4:40 Longhetto 34 yd FG 3rd 1:26 Dancy 76 yd run (Longhetto PAT) 4th 10:30 Dancy 2 yd run (Longhetto PAT) 4th 5:00 Street 5 yd run (Longhetto PAT)  Notre Dame Drives vs. Stanford Qtr Time Play 1st 9:39 Lenzy 16 yd pass from Coan (Doerer PAT) 2nd 14:30 Takacs 2 yd pass from Coan (Doerer PAT) 2nd 11:27 Doerer 36 yd FG	4-95 11-80 9-69 6-81 2-80 4-39 8-60 Plays-Yards 5-74 9-69 5-5	2:04 5:21 3:55 3:47 0:53 2:15 4:39 TOP 3:00 3:40 2:23	STAN 0-CAL 7 STAN 0-CAL 14 STAN 3-CAL 17 STAN 3-CAL 20 STAN 3-CAL 27 STAN 11-CAL 34 STAN 11-CAL 41  Score STAN 0-ND 7 STAN 0-ND 14 STAN 0-ND 17
2nd 0:00 Karty 32 yd FG 4th 12:48 Jones 1 yd run (McKee pass to Humphreys GOOD)  Stanford Drives vs. Notre Dame Qtr Time Play 3rd 13:06 Jones 5 yd run (Karty PAT)	6-41 13-80 Plays-Yards 2-13	0:34 3:33 TOP 0:39	STAN 3-CAL 14 STAN 11-CAL 27 Score STAN 7-ND 24	2nd 12:07 Clark 84 yd pass from Garbers (Longhetto PAT) 2nd 5:38 Brooks 1 yd pass from Garbers (Longhetto PAT) 3rd 11:05 Longhetto 24 yd FG 3rd 4:40 Longhetto 34 yd FG 3rd 1:26 Dancy 76 yd run (Longhetto PAT) 4th 10:30 Dancy 2 yd run (Longhetto PAT) 4th 5:00 Street 5 yd run (Longhetto PAT)  Notre Dame Drives vs. Stanford Qtr Time Play 1st 9:39 Lenzy 16 yd pass from Coan (Doerer PAT) 2nd 14:30 Takacs 2 yd pass from Coan (Doerer PAT) 2nd 11:27 Doerer 36 yd FG 2nd 4:47 Williams 1 yd run (Doerer PAT)	4-95 11-80 9-69 6-81 2-80 4-39 8-60 Plays-Yards 5-74 9-69 5-5 12-75	2:04 5:21 3:55 3:47 0:53 2:15 4:39 TOP 3:00 3:40 2:23 5:09	STAN 0-CAL 7 STAN 0-CAL 14 STAN 3-CAL 17 STAN 3-CAL 20 STAN 3-CAL 27 STAN 11-CAL 34 STAN 11-CAL 41  Score STAN 0-ND 7 STAN 0-ND 14 STAN 0-ND 17 STAN 0-ND 24
2nd 0:00 Karty 32 yd FG 4th 12:48 Jones 1 yd run (McKee pass to Humphreys GOOD)  Stanford Drives vs. Notre Dame Qtr Time Play 3rd 13:06 Jones 5 yd run (Karty PAT)	6-41 13-80 Plays-Yards 2-13	0:34 3:33 TOP 0:39	STAN 3-CAL 14 STAN 11-CAL 27 Score STAN 7-ND 24	2nd 12:07 Clark 84 yd pass from Garbers (Longhetto PAT) 2nd 5:38 Brooks 1 yd pass from Garbers (Longhetto PAT) 3rd 11:05 Longhetto 24 yd FG 3rd 4:40 Longhetto 34 yd FG 3rd 1:26 Dancy 76 yd run (Longhetto PAT) 4th 10:30 Dancy 2 yd run (Longhetto PAT) 4th 5:00 Street 5 yd run (Longhetto PAT)  Notre Dame Drives vs. Stanford Qtr Time Play 1st 9:39 Lenzy 16 yd pass from Coan (Doerer PAT) 2nd 14:30 Takacs 2 yd pass from Coan (Doerer PAT) 2nd 11:27 Doerer 36 yd FG 2nd 4:47 Williams 1 yd run (Doerer PAT) 3rd 11:31 Coan 1 yd run (Doerer PAT)	4-95 11-80 9-69 6-81 2-80 4-39 8-60 Plays-Yards 5-74 9-69 5-5 12-75 4-75	2:04 5:21 3:55 3:47 0:53 2:15 4:39 TOP 3:00 3:40 2:23 5:09 1:35	STAN 0-CAL 7 STAN 0-CAL 14 STAN 3-CAL 17 STAN 3-CAL 20 STAN 3-CAL 27 STAN 11-CAL 34 STAN 11-CAL 41  Score STAN 0-ND 7 STAN 0-ND 14 STAN 0-ND 17 STAN 0-ND 17 STAN 0-ND 24 STAN 7-ND 31
2nd 0:00 Karty 32 yd FG 4th 12:48 Jones 1 yd run (McKee pass to Humphreys GOOD)  Stanford Drives vs. Notre Dame Qtr Time Play 3rd 13:06 Jones 5 yd run (Karty PAT)	6-41 13-80 Plays-Yards 2-13	0:34 3:33 TOP 0:39	STAN 3-CAL 14 STAN 11-CAL 27 Score STAN 7-ND 24	2nd 12:07 Clark 84 yd pass from Garbers (Longhetto PAT) 2nd 5:38 Brooks 1 yd pass from Garbers (Longhetto PAT) 3rd 11:05 Longhetto 24 yd FG 3rd 4:40 Longhetto 34 yd FG 3rd 1:26 Dancy 76 yd run (Longhetto PAT) 4th 10:30 Dancy 2 yd run (Longhetto PAT) 4th 5:00 Street 5 yd run (Longhetto PAT)  Notre Dame Drives vs. Stanford Qtr Time Play 1st 9:39 Lenzy 16 yd pass from Coan (Doerer PAT) 2nd 14:30 Takacs 2 yd pass from Coan (Doerer PAT) 2nd 11:27 Doerer 36 yd FG 2nd 4:47 Williams 1 yd run (Doerer PAT)	4-95 11-80 9-69 6-81 2-80 4-39 8-60 Plays-Yards 5-74 9-69 5-5 12-75	2:04 5:21 3:55 3:47 0:53 2:15 4:39 TOP 3:00 3:40 2:23 5:09	STAN 0-CAL 7 STAN 0-CAL 14 STAN 3-CAL 17 STAN 3-CAL 20 STAN 3-CAL 27 STAN 11-CAL 34 STAN 11-CAL 41  Score STAN 0-ND 7 STAN 0-ND 14 STAN 0-ND 17 STAN 0-ND 24



# **2021** SUPERLATIVES



# INDIVIDUAL SINGLE-GAME SUPERLATIVES

CATEGORY	NO.	STANFORD
Rushes	16	Jones, Austin vs Washington (Oct 30, 2021)
Yards Rushing	_ 115	Peat, Nathaniel at USC (Sep 11, 2021)
		13x , last: Jones, Austin vs Notre Dame (Nov 27, 2021)
		Peat, Nathaniel at USC (Sep 11, 2021)
Pass attempts	_ 45	McKee, Tanner at Arizona St. (Oct 08, 2021)
Pass completions	_ 27	McKee, Tanner at Arizona St. (Oct 08, 2021)
Yards Passing	_ 356	McKee, Tanner at Arizona St. (Oct 08, 2021)
TD Passes	_ 3	McKee, Tanner vs UCLA (Sep 25, 2021)
		McKee, Tanner vs Oregon (Oct 02, 2021)
		McKee, Tanner vs UCLA (Sep 25, 2021)
Receptions	_ 9	Jones, Austin at Washington St. (Oct 16, 2021)
Yards Receiving	_ 118	Yurosek, Benjamin at Arizona St. (Oct 08, 2021)
TD Receptions	_ 1	16x , last: Yurosek, Benjamin vs Notre Dame (Nov 27, 2021)
Long Reception	_ 56	Higgins, Elijah vs UCLA (Sep 25, 2021)
Field Goals	_ 3	Karty, Joshua at Washington St. (Oct 16, 2021)
Long Field Goal	_ 51	Karty, Joshua at Washington St. (Oct 16, 2021)
Punts	_ 8	Sanborn, Ryan vs Notre Dame (Nov 27, 2021)
Punting Avg	_ 49.4	Sanborn, Ryan vs UCLA (Sep 25, 2021)
Long Punt	_ 60	Sanborn, Ryan vs Utah (Nov 05, 2021)
Punts inside 20	_ 4	Sanborn, Ryan vs Notre Dame (Nov 27, 2021)
		Filkins, Casey at Vanderbilt (Sep 18, 2021)
		Farrell, Bryce vs UCLA (Sep 25, 2021)
Tackles	_ 12	4x, last: Mangum-Farrar, Jacob at Oregon St. (Nov 13, 2021)
Sacks	_ 1.5	Booker, Thomas vs UCLA (Sep 25, 2021)
		Miezan, Ricky vs UCLA (Sep 25, 2021)
		Reid, Gabe at Oregon St. (Nov 13, 2021)
Interceptions	_ 1	6x, last: McGill, Jonathan vs Notre Dame (Nov 27, 2021)

CATEGORY	NO	OPPONENT
		Charbonnet, Zac, vs UCLA (Sep 25, 2021)
Rushes	24	Charbonnet, Zac, vs UCLA (Sep 25, 2021)
Yards Rushing	177	Thomas,Tavion, vs Utah (Nov 05, 2021)
0		Thomas,Tavion, vs Utah (Nov 05, 2021)
		Pledger, T.J., vs Utah (Nov 05, 2021)
		Slovis, Kedon, at USC (Sep 11, 2021)
		Slovis,Kedon, at USC (Sep 11, 2021)
Yards Passing	345	Coan, Jack, vs Notre Dame (Nov 27, 2021)
		de Laura, Jayden, at Washington St. (Oct 16, 2021)
Long Pass	84	Garbers,Chase, vs California (Nov 20, 2021)
Receptions	9	Mayer,Michael, vs Notre Dame (Nov 27, 2021)
Yards Receiving	135	Clark,Trevon, vs California (Nov 20, 2021)
		Philips, Kyle, vs UCLA (Sep 25, 2021)
Long Reception	84	Clark,Trevon, vs California (Nov 20, 2021)
Field Goals	4	Henry,Peyton, vs Washington (Oct 30, 2021)
		Winkel, Taiten, vs Kansas State (Sep 04, 2021)
Punts	6	Smith,Harrison, at Vanderbilt (Sep 18, 2021)
		Akers,Luke, vs UCLA (Sep 25, 2021)
Punting Avg	48.5	Griffiths,Ben, at USC (Sep 11, 2021)
Long Punt	60	Akers,Luke, vs UCLA (Sep 25, 2021)
Punts inside 20	2	Griffiths,Ben, at USC (Sep 11, 2021)
		Akers,Luke, vs UCLA (Sep 25, 2021)
		Snee,Tom, vs Oregon (Oct 02, 2021)
		Philips, Kyle, vs UCLA (Sep 25, 2021)
		Hutson,Kris, vs Oregon (Oct 02, 2021)
		Bruener, Carson, vs Washington (Oct 30, 2021)
Sacks		Johnson,Tyler, at Arizona St. (Oct 08, 2021)
		Tunuufi,Voi, vs Washington (Oct 30, 2021)
Tackles For Loss	5.0	Lloyd,Devin, vs Utah (Nov 05, 2021)
Interceptions	1	12x, last: Gamble,Collin, vs California (Nov 20, 2021)

# TEAM SINGLE-GAME SUPERLATIVES

CATEGORY	NO.	STANFORD
Rushes	35	vs Oregon (Oct 02, 2021)
		at Washington St. (Oct 16, 2021)
Yards Rushing		at Vanderbilt (Sep 18, 2021
Yards Per Rush	7.6	at Vanderbilt (Sep 18, 2021
		at USC (Sep 11, 2021
		at Vanderbilt (Sep 18, 2021
Pass attempts	45	at Arizona St. (Oct 08, 2021
Pass completions	27	at Arizona St. (Oct 08, 2021
Yards Passing	356	at Arizona St. (Oct 08, 2021
Yards Per Pass	10.2	at USC (Sep 11, 2021
TD Passes	3	vs UCLA (Sep 25, 2021
15 1 40000		vs Oregon (Oct 02, 2021
Total Plays	71	vs Oregon (Oct 02, 2021
Total Offense	422	at Vanderbilt (Sep 18, 2021
		at Vanderbilt (Sep 18, 2021
Doints	1.5	at Validerbilt (Sep 16, 2021
		vs UCLA (Sep 25, 2021
FIRST DOWNS	23	vs Oregon (Oct 02, 2021
Penalties	10	vs Oregon (Oct 02, 2021
		vs Kansas State (Sep 04, 2021
Turnovers	3	at Arizona St. (Oct 08, 2021
		vs Washington (Oct 30, 2021
		at Oregon St. (Nov 13, 2021)
Interceptions By	1	6x, last: vs Notre Dame (Nov 27, 2021)
Punts	8	vs Notre Dame (Nov 27, 2021)
		vs UCLA (Sep 25, 2021)
Long Punt	60	vs Utah (Nov 05, 2021)
Punts inside 20	4	vs Notre Dame (Nov 27, 2021)
Long Punt Return	48	at Vanderbilt (Sep 18, 2021)
CATEGORY	NO.	OPPONENT
· · · · - · · · · · · · · · · · · · · ·		
Rushes	54	vs Oregon (Oct 02, 2021)
		vs Oregon (Oct 02, 2021)
Yards Rushing	441	vs Oregon (Oct 02, 2021) vs Utah (Nov 05, 2021)
Yards Rushing Yards Per Rush	441 10.4	vs Oregon (Oct 02, 2021)vs Utah (Nov 05, 2021)vs California (Nov 20, 2021)
Yards Rushing Yards Per Rush TD Rushes	441 10.4 6	vs Oregon (Oct 02, 2021)vs Utah (Nov 05, 2021)vs California (Nov 20, 2021)vs Utah (Nov 05, 2021)
Yards Rushing Yards Per Rush TD Rushes Pass attempts	441 10.4 6 42	vs Oregon (Oct 02, 2021)vs Utah (Nov 05, 2021)vs California (Nov 20, 2021)vs Utah (Nov 05, 2021)at USC (Sep 11, 2021)
Yards Rushing Yards Per Rush TD Rushes Pass attempts	441 10.4 6 42 27	
Yards Rushing Yards Per Rush TD Rushes Pass attempts Pass completions	441	
Yards Rushing	441	
Yards Rushing	441	vs Oregon (Oct 02, 2021) vs Utah (Nov 05, 2021) vs California (Nov 20, 2021) vs Utah (Nov 05, 2021) vs Utah (Nov 05, 2021) at USC (Sep 11, 2021) vs Notre Dame (Nov 27, 2021) vs Notre Dame (Nov 27, 2021) vs Kansas State (Sep 04, 2021)
Yards Rushing	441	vs Oregon (Oct 02, 2021) vs Utah (Nov 05, 2021) vs California (Nov 20, 2021) vs Utah (Nov 05, 2021) vs Utah (Nov 05, 2021) at USC (Sep 11, 2021) at USC (Sep 11, 2021) vs Notre Dame (Nov 27, 2021) vs Notre Dame (Nov 27, 2021) vs Kansas State (Sep 04, 2021) at Washington St. (Oct 16, 2021)
Yards Rushing	441	vs Oregon (Oct 02, 2021) vs Utah (Nov 05, 2021) vs California (Nov 20, 2021) vs Utah (Nov 05, 2021) vs Utah (Nov 05, 2021) at USC (Sep 11, 2021) at USC (Sep 11, 2021) vs Notre Dame (Nov 27, 2021) vs Kansas State (Sep 04, 2021) at Washington St. (Oct 16, 2021) at Vanderbilt (Sep 18, 2021)
Yards Rushing	441	vs Oregon (Oct 02, 2021 vs Utah (Nov 05, 2021 vs Utah (Nov 05, 2021 vs California (Nov 20, 2021 vs Utah (Nov 05, 2021 at USC (Sep 11, 2021 at USC (Sep 11, 2021 vs Notre Dame (Nov 27, 2021 vs Notre Dame (Nov 27, 2021 vs Kansas State (Sep 04, 2021 at Washington St. (Oct 16, 2021 at Vanderbilt (Sep 18, 2021 vs California (Nov 20, 2021
Yards Rushing	441	vs Oregon (Oct 02, 2021) vs Utah (Nov 05, 2021) at USC (Sep 11, 2021) at USC (Sep 11, 2021) vs Notre Dame (Nov 27, 2021) vs Notre Dame (Nov 27, 2021) vs Kansas State (Sep 04, 2021) at Washington St. (Oct 16, 2021) at Vanderbilt (Sep 18, 2021) vs California (Nov 20, 2021) vs California (Nov 20, 2021)
Yards Rushing Yards Per Rush TD Rushes Pass attempts Pass completions  Yards Passing Yards Per Pass TD Passes Total Plays Total Offense Yards Per Play Points	441	vs Oregon (Oct 02, 2021) vs Utah (Nov 05, 2021) vs California (Nov 20, 2021) vs Utah (Nov 05, 2021) vs Utah (Nov 05, 2021) at USC (Sep 11, 2021) at USC (Sep 11, 2021) vs Notre Dame (Nov 27, 2021) vs Notre Dame (Nov 27, 2021) vs Kansas State (Sep 04, 2021) at Washington St. (Oct 16, 2021) at Vanderbilt (Sep 18, 2021) vs California (Nov 20, 2021) vs California (Nov 20, 2021) vs Utah (Nov 05, 2021)
Yards Rushing Yards Per Rush TD Rushes Pass attempts Pass completions  Yards Passing Yards Per Pass TD Passes Total Plays Total Offense Yards Per Play Points	441	vs Oregon (Oct 02, 2021) vs Utah (Nov 05, 2021) vs California (Nov 20, 2021) vs Utah (Nov 05, 2021) vs Utah (Nov 05, 2021) at USC (Sep 11, 2021) at USC (Sep 11, 2021) vs Notre Dame (Nov 27, 2021) vs Notre Dame (Nov 27, 2021) vs Kansas State (Sep 04, 2021) at Washington St. (Oct 16, 2021) vs California (Nov 20, 2021) vs California (Nov 20, 2021) vs Utah (Nov 05, 2021) at Arizona St. (Oct 08, 2021)
Yards Rushing Yards Per Rush TD Rushes Pass attempts Pass completions  Yards Passing Yards Per Pass TD Passes Total Plays Total Offense Yards Per Play Points Sacks By	441 10.4 6 42 27 341 10.3 3 84 636 10.1 52 5	vs Oregon (Oct 02, 2021) vs Utah (Nov 05, 2021) vs California (Nov 20, 2021) vs Utah (Nov 05, 2021) vs Utah (Nov 05, 2021) at USC (Sep 11, 2021) at USC (Sep 11, 2021) vs Notre Dame (Nov 27, 2021) vs Notre Dame (Nov 27, 2021) vs Kansas State (Sep 04, 2021) at Washington St. (Oct 16, 2021) at Vanderbilt (Sep 18, 2021) vs California (Nov 20, 2021) vs California (Nov 20, 2021) vs Utah (Nov 05, 2021) at Arizona St. (Oct 08, 2021) vs Utah (Nov 05, 2021)
Yards Rushing Yards Per Rush TD Rushes Pass attempts Pass completions  Yards Passing Yards Per Pass TD Passes Total Plays Total Offense Yards Per Play Points Sacks By	441 10.4 6 42 27 341 10.3 3 84 636 10.1 52 5	vs Oregon (Oct 02, 2021) vs Utah (Nov 05, 2021) vs California (Nov 20, 2021) vs Utah (Nov 05, 2021) vs Utah (Nov 05, 2021) at USC (Sep 11, 2021) at USC (Sep 11, 2021) vs Notre Dame (Nov 27, 2021) vs Notre Dame (Nov 27, 2021) vs Kansas State (Sep 04, 2021) at Washington St. (Oct 16, 2021) at Vanderbilt (Sep 18, 2021) vs California (Nov 20, 2021) vs California (Nov 20, 2021) vs Utah (Nov 05, 2021) at Arizona St. (Oct 08, 2021) vs Utah (Nov 05, 2021)
Yards Rushing Yards Per Rush TD Rushes Pass attempts Pass completions  Yards Passing Yards Per Pass TD Passes Total Plays Total Offense Yards Per Play Points Sacks By First Downs	441 10.4 6 42 27 341 10.3 3 84 636 10.1 52 5 30	vs Oregon (Oct 02, 2021     vs Utah (Nov 05, 2021     vs California (Nov 20, 2021     vs Utah (Nov 05, 2021     vs Utah (Nov 05, 2021     vs Utah (Nov 05, 2021     at USC (Sep 11, 2021     at USC (Sep 11, 2021     vs Notre Dame (Nov 27, 2021     vs Notre Dame (Nov 27, 2021     vs Notre Dame (Nov 27, 2021     vs Kansas State (Sep 04, 2021     at Washington St. (Oct 16, 2021     at Vanderbilt (Sep 18, 2021     vs California (Nov 20, 2021     vs California (Nov 20, 2021     vs Utah (Nov 05, 2021     at Arizona St. (Oct 08, 2021     vs Utah (Nov 05, 2021
Yards Rushing Yards Per Rush TD Rushes Pass attempts Pass completions  Yards Passing Yards Per Pass TD Passes Total Plays Total Offense Yards Per Play Points Sacks By  First Downs Penalties	441 10.4 6 42 27 341 10.3 3 84 636 10.1 52 5 5 30 10	vs Oregon (Oct 02, 2021     vs Utah (Nov 05, 2021     vs California (Nov 20, 2021     vs Utah (Nov 05, 2021     vs Utah (Nov 05, 2021     vs Utah (Nov 05, 2021     at USC (Sep 11, 2021     at USC (Sep 11, 2021     vs Notre Dame (Nov 27, 2021     vs Notre Dame (Nov 27, 2021     vs Notre Dame (Nov 27, 2021     vs Kansas State (Sep 04, 2021     at Washington St. (Oct 16, 2021     at Vanderbilt (Sep 18, 2021     vs California (Nov 20, 2021     vs California (Nov 20, 2021     vs Utah (Nov 05, 2021     vs Oregon (Oct 02, 2021
Yards Rushing Yards Per Rush TD Rushes Pass attempts Pass completions  Yards Passing Yards Per Pass TD Passes Total Plays Total Offense Yards Per Play Points Sacks By  First Downs Penalties Penalty Yards	441	vs Oregon (Oct 02, 2021     vs Utah (Nov 05, 2021     vs California (Nov 20, 2021     vs Utah (Nov 05, 2021     vs Utah (Nov 05, 2021     vs Utah (Nov 05, 2021     at USC (Sep 11, 2021     at USC (Sep 11, 2021     vs Notre Dame (Nov 27, 2021     vs Notre Dame (Nov 27, 2021     vs Notre Dame (Nov 27, 2021     vs Kansas State (Sep 02, 2021     at Washington St. (Oct 16, 2021     at Wanderbilt (Sep 18, 2021     vs California (Nov 20, 2021     vs California (Nov 20, 2021     vs Utah (Nov 05, 2021     vs Oregon (Oct 02, 2021     at USC (Sep 11, 2021
Yards Rushing Yards Per Rush TD Rushes Pass attempts Pass completions  Yards Passing Yards Per Pass TD Passes Total Plays Total Offense Yards Per Play Points Sacks By  First Downs Penalties Penalty Yards Turnovers	441	vs Oregon (Oct 02, 2021) vs Utah (Nov 05, 2021) vs California (Nov 20, 2021) vs Utah (Nov 05, 2021) vs Utah (Nov 05, 2021) at USC (Sep 11, 2021) at USC (Sep 11, 2021) vs Notre Dame (Nov 27, 2021) vs Notre Dame (Nov 27, 2021) vs Kansas State (Sep 04, 2021) at Washington St. (Oct 16, 2021) at Washington St. (Oct 16, 2021) vs California (Nov 20, 2021) vs California (Nov 20, 2021) vs Utah (Nov 05, 2021) vs Oregon (Oct 02, 2021) at USC (Sep 11, 2021) vs California (Nov 20, 2021)
Yards Rushing Yards Per Rush TD Rushes Pass attempts Pass completions  Yards Passing Yards Per Pass TD Passes Total Plays Total Offense Yards Per Play Points Sacks By  First Downs Penalties Penalty Yards Turnovers Interceptions By	441	vs Oregon (Oct 02, 2021) vs Utah (Nov 05, 2021) vs Utah (Nov 05, 2021) vs California (Nov 20, 2021) vs Utah (Nov 05, 2021) at USC (Sep 11, 2021) at USC (Sep 11, 2021) vs Notre Dame (Nov 27, 2021) vs Notre Dame (Nov 27, 2021) vs Kansas State (Sep 04, 2021) at Washington St. (Oct 16, 2021) at Washington St. (Oct 16, 2021) vs California (Nov 20, 2021) vs California (Nov 20, 2021) vs Utah (Nov 05, 2021) vs Oregon (Oct 02, 2021) at USC (Sep 11, 2021) vs California (Nov 20, 2021) at USC (Sep 11, 2021) vs California (Nov 20, 2021) at Arizona St. (Oct 08, 2021)
Yards Rushing Yards Per Rush TD Rushes Pass attempts Pass completions  Yards Passing Yards Per Pass TD Passes Total Plays Total Offense Yards Per Play Points Sacks By  First Downs Penalties Penalty Yards Turnovers Interceptions By	441	vs Oregon (Oct 02, 2021     vs Utah (Nov 05, 2021     vs California (Nov 20, 2021     vs Utah (Nov 05, 2021     vs Utah (Nov 05, 2021     at USC (Sep 11, 2021     at USC (Sep 11, 2021     at USC (Sep 11, 2021     vs Notre Dame (Nov 27, 2021     vs Notre Dame (Nov 27, 2021     vs Notre Dame (Nov 27, 2021     vs Kansas State (Sep 04, 2021     at Washington St. (Oct 16, 2021     at Washington St. (Oct 16, 2021     vs California (Nov 20, 2021     vs California (Nov 20, 2021     vs California (Nov 20, 2021     vs Utah (Nov 05, 2021     vs Utah (Nov 05, 2021     vs Utah (Nov 05, 2021     vs Oregon (Oct 02, 2021     vs Oregon (Oct 02, 2021     at USC (Sep 11, 2021     vs California (Nov 20, 2021     at USC (Sep 11, 2021     vs California (Nov 20, 2021     at Arizona St. (Oct 08, 2021     at Vanderbilt (Sep 18, 2021
Yards Rushing Yards Per Rush TD Rushes Pass attempts Pass completions  Yards Passing Yards Per Pass TD Passes Total Plays Total Offense Yards Per Play Points Sacks By  First Downs Penalties Penalty Yards Turnovers Interceptions By Punts	441	vs Oregon (Oct 02, 2021     vs Utah (Nov 05, 2021     vs California (Nov 20, 2021     vs Utah (Nov 05, 2021     vs Utah (Nov 05, 2021     at USC (Sep 11, 2021     at USC (Sep 11, 2021     at USC (Sep 11, 2021     vs Notre Dame (Nov 27, 2021     vs Notre Dame (Nov 27, 2021     vs Notre Dame (Nov 27, 2021     vs Kansas State (Sep 04, 2021     at Washington St. (Oct 16, 2021     at Vanderbit (Sep 18, 2021     vs California (Nov 20, 2021     vs California (Nov 20, 2021     vs Utah (Nov 05, 2021     vs Oregon (Oct 02, 2021     at USC (Sep 11, 2021     vs California (Nov 20, 2021     at Vanderbilt (Sep 18, 2021     vs UCLA (Sep 25, 2021
Yards Rushing Yards Per Rush TD Rushes Pass attempts Pass completions  Yards Passing Yards Per Pass TD Passes Total Plays Total Offense Yards Per Play Points Sacks By  First Downs Penalties Penalty Yards Turnovers Interceptions By Punts Punting Avg	441	vs Oregon (Oct 02, 2021     vs Utah (Nov 05, 2021     vs Utah (Nov 05, 2021     vs California (Nov 20, 2021     vs Utah (Nov 05, 2021     at USC (Sep 11, 2021     at USC (Sep 11, 2021     vs Notre Dame (Nov 27, 2021     vs Notre Dame (Nov 27, 2021     vs Kansas State (Sep 04, 2021     at Washington St. (Oct 16, 2021     at Washington St. (Oct 16, 2021     at Vanderbilt (Sep 18, 2021     vs California (Nov 20, 2021     vs California (Nov 20, 2021     vs Utah (Nov 05, 2021     at Arizona St. (Oct 08, 2021     vs Utah (Nov 05, 2021     vs California (Nov 20, 2021     vs Utah (Nov 05, 2021     vs Utah (Nov 05, 2021     at USC (Sep 11, 2021     at Vanderbilt (Sep 18, 2021     vs UCLA (Sep 25, 2021     at USC (Sep 11, 2021
Yards Rushing Yards Per Rush TD Rushes Pass attempts Pass completions  Yards Passing Yards Per Pass TD Passes Total Plays Total Offense Yards Per Play Points Sacks By  First Downs Penalties Penalty Yards Turnovers Interceptions By Punts Punting Avg Long Punt	441	vs Oregon (Oct 02, 2021) vs Utah (Nov 05, 2021) vs California (Nov 20, 2021) vs Utah (Nov 05, 2021) vs Utah (Nov 05, 2021) at USC (Sep 11, 2021) at USC (Sep 11, 2021) vs Notre Dame (Nov 27, 2021) vs Notre Dame (Nov 27, 2021) vs Notre Dame (Nov 27, 2021) vs Kansas State (Sep 04, 2021) at Washington St. (Oct 16, 2021) at Washington St. (Oct 16, 2021) vs California (Nov 20, 2021) vs California (Nov 20, 2021) vs Utah (Nov 05, 2021) vs Oregon (Oct 02, 2021) at UsC (Sep 11, 2021) vs California (Nov 20, 2021) at Arizona St. (Oct 08, 2021) vs California (Nov 20, 2021) at UsC (Sep 11, 2021) vs UcLA (Sep 25, 2021) at USC (Sep 11, 2021) vs UCLA (Sep 25, 2021) at USC (Sep 11, 2021)
Yards Rushing Yards Per Rush TD Rushes Pass attempts Pass completions  Yards Passing Yards Per Pass TD Passes Total Plays Total Offense Yards Per Play Points Sacks By  First Downs Penalties Penalty Yards Turnovers Interceptions By Punts Punting Avg Long Punt Punts inside 20		vs Oregon (Oct 02, 2021) vs Utah (Nov 05, 2021) vs California (Nov 20, 2021) vs Utah (Nov 05, 2021) vs Utah (Nov 05, 2021) at USC (Sep 11, 2021) at USC (Sep 11, 2021) vs Notre Dame (Nov 27, 2021) at Washington St. (Oct 16, 2021) at Washington St. (Oct 16, 2021) vs California (Nov 20, 2021) vs California (Nov 20, 2021) vs Utah (Nov 05, 2021) vs Oregon (Oct 02, 2021) at Vs California (Nov 20, 2021) at Arizona St. (Oct 08, 2021) vs California (Nov 20, 2021) at Vanderbilt (Sep 11, 2021) vs UCLA (Sep 25, 2021) at USC (Sep 11, 2021) vs UCLA (Sep 25, 2021) at USC (Sep 11, 2021)
Yards Rushing Yards Per Rush TD Rushes Pass attempts Pass completions  Yards Passing Yards Per Pass TD Passes Total Plays Total Offense Yards Per Play Points Sacks By  First Downs Penalties Penalty Yards Turnovers Interceptions By Punts Punting Avg Long Punt Punts inside 20		vs Oregon (Oct 02, 2021) vs Utah (Nov 05, 2021) at USC (Sep 11, 2021) at USC (Sep 11, 2021) vs Notre Dame (Nov 27, 2021) vs Notre Dame (Nov 27, 2021) vs Kansas State (Sep 04, 2021) at Washington St. (Oct 16, 2021) at Vanderbilt (Sep 18, 2021) vs California (Nov 20, 2021) vs California (Nov 20, 2021) vs Utah (Nov 05, 2021) vs California (Nov 20, 2021) vs Utah (Nov 05, 2021) vs Utah (Nov 05, 2021) vs Utah (Nov 05, 2021) vs Utah (Nov 20, 2021) at USC (Sep 11, 2021) vs UCLA (Sep 25, 2021) at USC (Sep 11, 2021) vs UCLA (Sep 25, 2021) at USC (Sep 11, 2021)
Yards Rushing Yards Per Rush TD Rushes Pass attempts Pass completions  Yards Passing Yards Per Pass TD Passes Total Plays Total Offense Yards Per Play Points Sacks By  First Downs Penalties Penalty Yards Turnovers Interceptions By Punts Punting Avg Long Punt Punts inside 20		vs Oregon (Oct 02, 2021) vs Utah (Nov 05, 2021) vs Utah (Nov 05, 2021) vs California (Nov 20, 2021) vs Utah (Nov 05, 2021) at USC (Sep 11, 2021) at USC (Sep 11, 2021) vs Notre Dame (Nov 27, 2021) vs Notre Dame (Nov 27, 2021) vs Kansas State (Sep 04, 2021) at Washington St. (Oct 16, 2021) at Washington St. (Oct 16, 2021) vs California (Nov 20, 2021) vs California (Nov 20, 2021) vs Utah (Nov 05, 2021) vs Oregon (Oct 02, 2021) at Arizona St. (Oct 08, 2021) vs California (Nov 20, 2021) at USC (Sep 11, 2021) vs UCLA (Sep 25, 2021) at USC (Sep 11, 2021) vs UCLA (Sep 25, 2021) at USC (Sep 11, 2021) vs UCLA (Sep 25, 2021) vs UCLA (Sep 25, 2021)



# **2021** MISCELLANEOUS



### SCORING

				PAT	PAT	PAT	PAT		
SCORING	TD	FGS	KICK	RUSH	RCV	PASS	DXP	SAF	POINTS
Karty, Joshua	0	10-15	27-27	0-0	0	0-0	0	0	57
Tremayne, Brycen	5	0-0	0-0	0-0	0	0-0	0	00	30
McKee, Tanner	4	0-0	0-0	1-1	0	1-1	0	00	26
Higgins, Elijah	4	0-0	0-0	0-0	0	0-0	0	00	24
Sanders, Isaiah	3	0-0	0-0	0-0	0	0-0	0	0	18
Peat, Nathaniel	3	0-0	0-0	0-0	0	0-0	0	0	18
Jones, Austin	2	0-0	0-0	0-0	0	0-0	0	0	12
Yurosek, Benjamin	2	0-0	0-0	0-0	0	0-0	0	0	12
Humphreys, John	1	0-0	0-0	0-0	11	0-0	0	0	8
Smith, E.J	1	0-0	0-0	0-0	0	0-0	0	0	6
Farrell, Bryce	1	0-0	0-0	0-0	0	0-0	0	0	6
Symonds, Jay	1	0-0	0-0	0-0	0	0-0	0	0	6
Kelly, Kyu Blu	1	0-0	0-0	0-0	0	0-0	0	0	6
Sanborn, Ryan	0	1-1	0-0	0-0	0	0-0	0	0	3
Kenney, Emmet	0	0-0	1-1	0-0	0	0-0	0	0	1
Total	28	11-16	28-28	1-1	11	1-1	0	0	245
Opponents	44	12-17	46-47	1-1	11	1-1	0	0	389

# FIELD GOAL ACCURACY

NAME	FGM-FGA	PCT	10-19	20-29	30-39	40-49	50+	LONG	BLK
KARTY, JOSH	10-15	667		1-1	5-5	3-4	1-5	51	1
SANBORN, RYAN	1-1	1.000			1-1			32	0

FG SEQUENCE	STANFORD	OPPONENTS
Kansas State		
USC	49	(24), (33)
Vanderbilt	(46), (35)	(34)
UCLA	51, (45), 54	42
Oregon	(25)	(22)
Arizona State		
Washington State	(51), (32), (31)	
Washington	(35), (43)	(24), (37), (32), (35)
Utah		(29)
Oregon State	55	56
California	(32)	(24), (34)
Notre Dame	58	(36)

Numbers in (parentheses) indicate field goal was made.

### STANFORD IN THE RED ZONE

Possessions	34
Total scores	30
Percentage	88.2%
Points Scored	184
Touchdowns (rush/pass)	23 (11/12)
Field goals	7
Missed field goals	0
On downs	3
Turnovers	1
Clock	0

# OPPONENTS IN THE RED ZONE

Possessions	55
Total scores	47
Percentage	85.5%
Points Scored	283
Touchdowns (rush/pass)	35 (26/9)
Field goals	12
Missed field goals	2
On downs	4
Turnovers	0
Clock	1

# STANFORD NON-OFFENSIVE TOUCHDOWNS

YDS	_ PLAY	PLAYER	OPPONENT
31	_ Interception_	Kyu Blu Kelly	USC (Sept. 11)

### POINTS OFF TURNOVERS

	STAN	OPP	OPP	STAN
OPPONENT	TOs	POINTS	TOs	POINTS
vs. Kansas State	2	7	11	0
at #14 USC	0	0	11	7
at Vanderbilt	0	0	11	3
#24 UCLA	0	0	0	0
#3 Oregon	0	0	11	7
at #22 Arizona State	3	7	11	0
at Washington State	11	7	0	0
Washington	3	6	0	0
Utah		13	11	0
Oregon State	3	14	0	0
California	2	0	22	0
Notre Dame	0	0	11	0
Total	14	54	7	17



# **2021** GAME CAPSULES



			GAME-BY-GA	ME CAPS	SULES			
1ST DOW	'NS RUSHING	G		PASSING		TOTAL	3RD DOWN	TIME OF
GAMER-PS-P	N ATT-YDS	TD	C-ATT-INT	YDS	TD	PLAYS-YDS	CONV	POSSESSION
Stanford3-9-2			23-30-2			52-233		32:53
vs. KANSAS STATE8-5-2	31-200	3	9-14-1	144	0	45-344	2-7	27:07
Stanford 18-4-9		3	16-23-0	234	2	53-375	5-10	27:58
at USC 24-13-1	10 33-185	2	27-42-1	223	1	75-408	6-14	32:02
Stanford 7-10-3 at VANDERBILT 13-10-	3 27-204	3	19-29-0	218	2	56-422	2-9	28:38
at VANDERBILT13-10-	0 44-247	1		151		84-398	5-18	31:22
Stanford2-9-0	22-67	0	19-32-0	293	3	54-360	5-14	22:25
UCLA13-11-	0 52-204	3	18-29-0	251	2	81-455	10-18	37:35
Stanford 7-12-4	35-124	1	20-36-0	230	3	71-354	5-14	29:31
OREGON 12-9-0	54-228	3	14-26-1	186	0	80-414	6-16	30:29
Stanford 1-16-3			27-45-3			65-356	5-14	28:06
at ARIZONA STATE 12-8-1	44-255	3	14-23-0	175	0	67-430	7-13	31:54
Stanford 6-12-2			23-32-0			67-349		32:59
at WASHINGTON STATE _7-11-2	27-100	2	17-30-0	289	3	57-389	3-10	27:01
Stanford 5-10-2			21-32-2	194	0	59-265		29:50
WASHINGTON15-6-0	42-229	0	17-25-0	146	1	67-375	5-13	30:10
Stanford 4-6-1	31-83	1	15-23-1	85	0	54-168	3-13	29:38
UTAH23-7-1	46-441	6	13-22-0	140	0	68-581	7-11	30:22
Stanford 9-5-1				94		49-230	4-11	
at OREGON STATE 14-11-	4 51-218	3	19-25-0	257	2	76-475	10-15	36:47
Stanford4-13-4			26-43-2	239	0	69-282	4-12	
CALIFORNIA 12-10-	0 34-352	3	19-29-1	284	2	63-636	6-12	31:43
Stanford 5-5-1				172		47-227	3-11	25:50
CALIFORNIA 10-13-	4 35-169	4	21-36-1	341	2	71-510	2-11	34:10
			2021 CEN	TURY CL	UB			

### RUSHING [1]

Yards	Attempts	Name, Opponent
115	6	Nathaniel Peat, USC (Sept. 11)

### RECEIVING [3]

Yards	Receptions	Name, Opponent
103	5	Elijah Higgins, UCLA (Sept. 25)
118	6	Benjamin Yurosek, Arizona State (Oct. 8)
110	77	Elijah Higgins, Arizona State (Oct. 8)



# **2021** QUARTERBACKS



### **#0 Isaiah Sanders**

OPPONENT vs. Kansas State				
at #14 USC				
at Vanderbilt				
#24 UCLA				
# 3 Oregon				
at #22 Arizona State				
at Washington State				
Washington				
Utah	2-3-0	29	0	27
Oregon State	1-3-0	minus 3 _	0	0
California				
Notre Dame				
TOTALS	3-6-0	26	0	27

#### **CAREER HIGHS**

Pass attempts	3, 11/05/21 vs. Utah
Pass completions	2, 11/05/21 vs. Utah
Passing yards	29, 11/05/21 vs. Utah
Passing TDs	0
Long	27, 11/05/21 vs. Utah
Total Offense	34, 11/05/21 vs. Utah

#### **CAREER TOTALS**

400-yard passing games	0
300-yard passing games	0
200-yard passing games	0
Multiple TD pass games_	0
Record as a starter	0-1 (.000)

### RUSHING

OPPONENT	ATT-YDS-TD	LONG
vs. Kansas State	0-0-0	
at #14 USC	2-5-1	3
at Vanderbilt	1-0-0	0
#24 UCLA	1-minus 2-0	0
#3 Oregon	1-2-1	1
at #25 Arizona State	0-0-0	
at Washington State		DNP
Washington	2-8-0	5
Utah	5-6-1	4
at Oregon State	9-37-0	11
California		
Notre Dame		
TOTALS	21-56-3	11

#### **CAREER HIGHS**

Rushing attempts	9, 11/13/21 at Oregon State
Rushing yards	37, 11/13/21 at Oregon State
Long	11, 11/13/21 at Oregon State
Rushing TDs	2, 12/19/20 at UCLA
100-yard rushing games	

### #11 Ari Patu

OPPONENT	_ COMP-ATT-INT _	YDS	TD	LONG
vs. Kansas State				DNP
at #14 USC				DNP
at Vanderbilt				DNP
#24 UCLA				DNP
# 3 Oregon				DNP
at #22 Arizona State				
at Washington State	e			DNP
Washington				DNP
Utah	1-2-0	minus-3 _	0	0
at Oregon State	7-14-1	51	1	15
Notre Dame				
				_
TOTALS	8-16-1	48	1	15

#### **CAREER HIGHS**

Pass attempts	14, 11/13/21 at Oregon State
Pass completions	7, 11/13/21 at Oregon State
Passing yards	51, 11/13/21 at Oregon State
Passing TDs	1, 11/13/21 at Oregon State
Long	15, 11/13/21 at Oregon State
Total Offense	82, 11/13/21 at Oregon State

#### CAREER TOTALS

400-yard passing games	0
300-yard passing games	0
200-yard passing games	0
Multiple TD pass games_	0
Record as a starter	0-1 (.000)

#### RUSHING

OPPONENT	ATT-YDS-TD	LONG
vs. Kansas State		DNP
at #14 USC		DNF
at Vanderbilt		
#24 UCLA		
vs. Kansas State		DNP
at #22 Arizona State		DNP
at Washington State		DNP
Washington		DNP
Utah		
at Oregon State		
Notre Dame		

TOTALS 3-31-0 21

#### **CAREER HIGHS**

Rushing attempts	3, 11/13/21 at Oregon State
Rushing yards	31, 11/13/21 at Oregon State
Long	21, 11/13/21 at Oregon State
Rushing TDs	0
100-yard rushing games	0

#### **#18 Tanner McKee**

OPPONENT	COMP-ATT-INT	YDS _	TD	LONG
vs. Kansas State	15-18-0	118 _	1_	29
at #14 USC	16-23-0	234 _	2_	49
at Vanderbilt	19-29-0	218 _	2_	32
#24 UCLA	19-32-0	293 _	3_	56
#3 Oregon	20-36-0	230 _	3 _	23
at #22 Arizona State	27-45-3	356 _	1_	27
at Washington State	23-32-0	273 _	2_	45
Washington	21-32-2	194 _	0_	23
Utah				DNP
at Oregon State				DNP
California	26-43-2	239 _	0_	27
Notre Dame	20-25-0	172 _	1_	49
ZIATOT	206-315-7	2327	15	56

#### CAREER HIGHS

Pass attempts	45, 10/08/21 at #22 Arizona State
Pass completions	27, 10/08/21 at #22 Arizona State
Passing yards	356, 10/08/21 at #22 Arizona State
Passing TDs	3 (2x), 10/02/21 vs. #3 Oregon
Long	56, 09/25/21 vs. #24 UCLA
Total Offense	335, 09/25/21 vs. #24 UCLA

#### CAREER TOTALS

400-yard passing games	0
300-yard passing games	1, 10/08/21 at #22 Arizona State
200-yard passing games	7, 11/20/21 vs. California
Multiple TD pass games_	5, 10/16/21 at Washington State
Record as a starter	3-6 (.333)

#### **RUSHING**

OPPONENT	ATT-YDS-TD	LONG
****		
vs. Kansas State	4-minus 1-0	11
at #14 USC	4-7-1	3
at Vanderbilt	4-9-1	7
#24 UCLA	8-42-0	30
#3 Oregon	9-14-0	9
at #22 Arizona State	6-minus 36-0	0
at Washington State	11-12-1	17
Washington	4-minus 15-1	1
Utah		DNP
at Oregon State		DNP
California	6-minus 10-0	4
Notre Dame	4-minus 18-0	2
TOTALS	60-4-4	30

#### CARFER HIGHS

Rushing attempts	9, 10/02/21 vs. #3 Oregor
Rushing yards	30, 09/25/21 vs. #24 UCLA
Long	30, 09/25/21 vs. #24 UCLA
Rushing TDs	3; last: 10/30/21 vs. Washingtor
100-vard rushing games	



# **2021** RUNNING BACKS



# **#2 Casey Filkins**

	RUSHING		RECEIVING
OPPONENT	ATT-YDS-TD	LONG	REC-YDS-TD LONG
vs. Kansas State	0-0-0		1-6-0 6
at #14 USC	5-3-0	7	0-0-0 0
at Vanderbilt			0-0-0 0
#24 UCLA			DNP
# 3 Oregon	0-0-0		0-0-0
at #22 Arizona State	0-0-0		2-5-0 5
at Washington State			0-0-0 0
Washington			DNP
Utah			DNP
at Oregon State			DNP
California			DNP
Notre Dame			DNP
TOTALS	11-46-0	20	3-11-0 6
	CAREER HIGH	IS	
Rushing attempts			5, 09/11/21 at #14 USC
			38, 09/18/21 at Vanderbilt
			20, 09/18/21 at Vanderbilt
			0
100-yard games			0
Recentions			2, 10/08/21 at #22 Arizona State
			6
			6
			0
All-purpose yards			120, 09/18/21 at Vanderbilt

#### #8 Nathaniel Peat

	#6 Nutilalile	i reu	•
	RUSHING		RECEIVING
OPPONENT	ATT-YDS-TD	LONG	REC-YDS-TD LONG
vs. Kansas State	3-3-0	4	1-minus 4-04
	6-115-1		0-0-0 0
	5-51-1		1-5-0 5
#24 UCLA	13-27-0	11	4-37-0 19
# 3 Oregon	15-78-0	23	1-12-0 12
at #22 Arizona State	7-32-0	18	1-4-0 4
at Washington State	10-27-0	8	0-0-0 0
	4-13-0		0-0-0 0
Utah	3-1-0	4	0-0-0 0
at Oregon State	4-35-1	18	2-9-0 7
	6-19-0		0-0-0 0
	3-3-0		1-0-0 0
TOTALS	79-404-3	87	11-63 19
	CAREER HIGH	<u>IS</u>	
Rushing attempts			15, 10/02/21 vs. #3 Oregon
		115, 09/11/21 at #14 USC	
Rushing TDs			L (4x), last 11/13/21 at Oregon State
100-yard games			1, 09/11/21 at #14 USC
	4, 09/25/21 vs. #24 UCLA		
Long			
			0
All-purpose yards			191, 11/7/20 at #12 Oregon

### **#20 Austin Jones**

	RUSHING		RECEIVING
OPPONENT	ATT-YDS-TD	LONG	REC-YDS-TD LONG
vs. Kansas State	9-25-0	6	4-30-0 15
at #14 USC	10-13-0	5	2-54-0 49
at Vanderbilt	7-80-0	61	1-9-0 9
#24 UCLA			DNP
# 3 Oregon	9-30-0	11	2-1-0 3
at #22 Arizona State	7-13-0	5	5-43-0 13
at Washington State	11-23-0	9	9-75-1 32
Washington			2-20-0 10
Utah			2-6-0 3
at Oregon State			1-8-0 8
California	10-28-1	8	2-10-0 6
Notre Dame			2-11-0 13
TOTALS	107-378-2	61	32-267-1 52
	<u>CAREER HIGH</u>	<u>IS</u>	
Rushing attempts			31, 12/5/20 at #23 Washington
			138, 12/5/20 at #23 Washington
			61, 09/18/21 at Vanderbilt
Rushing TDs			2, 4x (last: 12/19/20 at UCLA)
100-yard games		3, la	ast: 12/12/20 at Oregon State (126)
	9, 10/16/21 at Washington State		
	75, 10/16/21 at Washington State		
	49, 09/11/21 at #14 USC		
			_ 1, 10/16/21 at Washington State
			166, 12/5/20 at #23 Washington

#### #22 E.J. Smith

	RUSHING		RECEIVING
OPPONENT		LONG	
vs. Kansas State			4-12-0 9
at #14 USC			2-14-0 7
at Vanderbilt			2-8-0 5
#24 UCLA			DNP
#3 Oregon			DNP
at #22 Arizona State			DNP
at Washington State			DNP
Washington	1-3-0	3	4-17-0 11
Utah			1-9-0 9
at Oregon State			DNP
California	4-6-0	3	1-minus 1-0
Notre Dame			1-6-0 6
TOTALS	26-134-1	32	15-65-0 11
	CAREER HIGH	<u> </u>	
Rushing attempts			
Rushing yards			54, 11/05/21 vs. Utah
long			32. 11/05/21 vs. Utah

ong	52, 11/05/21 vs. Otali
ushing TDs	1, 09/18/21 at Vanderbilt
00-yard games	0
eceptions	4 (2x); 10/30/21 vs. Washington
eceiving yards	17, 10/30/21 vs. Washington
ong	11, 10/30/21 vs. Washington
eceiving TDs	0
ll-purpose yards	30, 09/11/21 at #14 USC



# **2021** RECEIVERS



### #4 Michael Wilson, WR

OPPONENT	REC-YDS-TD	LONG
at #14 HSC		DNP
at Vanderhilt		DNP
#3 Oregon		DND
at #22 Arizona State		DNP
at Washington State		DND
Washington State		DND
Houre burne	0 0 0 2 0	13
TOTALS	19-190-0	19
#3 Oregon at #22 Arizona State at Washington State Washington Utah at Oregon State California Notre Dame	2-22-0 5-50-0 6-61-0 6-52-0 19-190-0	DNP DNP DNP DNP 12 17 19

	CARLERTHOTIS
Receptions	10, 11/30/19 vs. #15 Notre Dame
Yards	114, 11/16/19 at Washington State
Long	47, 11/16/19 at Washington State
TDs	1, 7x (last: 11/27/20 at California)
100-yard games _	1, 11/16/19 at Washington State (114)
All-purpose yards	114, 2x (last: 11/16/19 at Washington State)

#### #5 John Humphreys, WR

OPPONENT	REC-YDS-TD	LONG
vs. Kansas State	3-53-0	
at #14 USC	3-40-0	20
at Vanderbilt	1-26-0	26
#24 UCLA	2-33-0	25
	4-53-1	
	4-47-0	
Washington		DNP
Utah		DNP
at Oregon State	0-0-0	
	4-35-0	
TOTAL	21-187-1	29
	CAREER HIGHS	
Receptions	4 (2x), 11/2	0/21 vs. California
Yards	53 (2x), 10/0	2/21 vs. #3 Oregon
Long	30, 12/12/2	20 at Oregon State
TDs	1, 10/0	2/21 vs. #3 Oregon
100-yard games		0
All-purpose yards	53 (2x), 10/0	2/21 vs. #3 Oregon
		. 0

### #6 Elijah Higgins, WR

OPPONENT	REC-YDS-TD	LONG
	2-10-0	
	5-67-1	
at Vanderbilt	4-31-0	15
#24 UCLA	5-103-1	56
# 3 Oregon	6-62-1	25
at #22 Arizona State	7-110-1	24
at Washington State	4-27-0	10
Washington	4-39-0	16
Utah		DNP
at Oregon State		DNP
California	5-42-0	15
Notre Dame	2-11-0	13
TOTALO	44 500 4	50
101ALS	44-502-4	56
	CAREER HIGHS	
Receptions	7, 10/08/21 at	#22 Arizona State
Yards	110, 10/08/21 at	#22 Arizona State
Long	56, 09/2	5/21 vs. #24 UCLA
TDs	1 (4x), 10/08/21 at	#22 Arizona State
	2, 10/08/21 at	

110, 10/08/21 at #22 Arizona State

### #19 Silas Starr, WR

OPPONENT	REC-YDS-TD	LONG
vs. Kansas State		DNP
at #14 USC	0-0-0	
at Vanderbilt		
#24 UCLA		DNP
#3 Oregon		DNP
at #22 Arizona State	1-8-0	8
at Washington State		
Washington		
Utah		
at Oregon State	0-0-0	
California		
Notre Dame		DNP
TOTALS	6-54-0	12
	CAREER HIGHS	
Receptions		2 (2x), vs. Utah (11/5/21)
Yards		19, vs. Utah (11/5/21)
Long	12 (2x),	vs. California (11/20/21)

#### #25 Bryce Farrell, WR

19, vs. Utah (11/5/21)

100-yard games

All-purpose yards

OPPONENT	REC-YDS-TD	LONG
vs. Kansas State		
at #14 USC	0-0-0	
at Vanderbilt	0-0-0	
#24 UCLA	2-80-1	52
	0-0-0	
	3-53-0	
Washington	2-1-0	8
Utah	3-minus 11-0	0
at Oregon State	0-0-0	
California	1-3-0	3
	3-5-0	
TOTALS	14-131-1	52
	CAREER HIGHS	

	CAREER HIGHS
Receptions	3, 10/16/21 at Washington State, 11/05/21 vs. Utah
Yards	80, 09/25/21 vs. #24 UCLA
Long	52, 09/25/21 vs. #24 UCLA
TDs	1, 09/25/21 vs. #24 UCLA
100-yard games _	
All-purpose yards	80, 09/25/21 vs. #24 UCLA

#### #81 Brycen Tremayne, WR

	-	
OPPONENT	REC-YDS-TD	LONG
vs. Kansas State	5-62-1	27
at #14 USC	3-49-1	25
at Vanderbilt	5-54-1	24
#24 UCLA	4-32-1	19
	3-48-1	
at #22 Arizona S	tate	DNP
at Washington S	itate	DNP
Washington		DNP
utan		DNP
at Oregon State		DNP
California		DNP
Notre Dame		DNP
101ALS	20-245-5	27
	CAREER HIGHS	
Receptions 5	5 (2x), 09/18/21 at Vanderbilt;	09/04/21 vs. Kansas State
Yards		88, 12/19/20 at UCLA
Long		42, 12/19/20 at UCLA

88, 12/19/20 at UCLA

100-yard games

All-purpose yards \_

### #84 Benjamin Yurosek, TE

OPPONENT	REC-YDS-TD	LONG
	3-25-0	
	1-10-0	
	2-47-0	
	2 41 0	
#3 Oregon	3-41-0	14
at #22 Arizona State		
	5-99-1	
	6-93-0	
	4-42-0	
	2-27-1	
	5-64-0	
	5-87-1	
TOTALS	43-658-3	49

	<u>CAREER HIGHS</u>
Receptions	6 (2x); 10/30/21 vs. Washington
Yards	118, 10/08/21 at #22 Arizona State
Long	49, 11/27/21, vs. Notre Dame
TDs	1 (2x), 11/13/21 at Oregon State
100-yard games	1, 10/08/21 at #22 Arizona State
All-purpose yards	118, 10/08/21 at #22 Arizona State

### #87 Bradley Archer, TE

OPPONENT	REC-YDS-TD	LONG
vs. Kansas State	0-0-0	
at #14 USC	0-0-0	
at Vanderbilt	0-0-0	
	1-6-0	6
#3 Oregon	1-13-0	13
at #22 Arizona State	0-0-0	
at Washington State		
Washington		DNP
Utah	0-0-0	
	0-0-0	
California	1-13-0	13
Notre Dame		DNP
TOTALS	3-32-0	13

#### \_\_1 (4x), vs. California (11/20/21) 13 (2x), vs. California (11/20/21) Yards \_\_ 13 (2x), vs. California (11/20/21) Long TDs 100-yard games All-purpose yards

All-purpose yards \_



# **2021** SPECIALISTS



# **PLACEKICKERS**

# #43 Joshua Karty

OPPONENT	FG-FGA	PAT-A	POINTS _	LONG
vs. Kansas State	0-0	1-1	11	
at #14 USC	0-1	6-6	6	
at Vanderbilt	2-2	5-5	11	46
#24 UCLA	1-3	3-3	6	45
#3 Oregon	1-1	4-4	7	25
at #22 Arizona State				DNP
at Washington State			11	
Washington	2-2	1-1	7	43
Utah				
at Oregon State	0-1	2-2	2	
California	1-1		3	32
Notre Dame				
TOTALS	10-15	27-27	54	51

#### **CAREER HIGHS**

Field goal attempts	3, 10/16/21 at Washington State
Field goals made	3, 10/16/21 at Washington State
Long	3, 10/16/21 at Washington State

### **#13 Emmet Kenney**

OPPONENT	FG-FGA	PAT-A	POINTS	LONG
vs. Kansas State				DNP
at #14 USC				
at Vanderbilt				
#24 UCLA				
#3 Oregon				DNP
at #22 Arizona State				
at Washington State				DNP
Washington				
Utah				
at Oregon State				
California				
Notre Dame				
TOTALS	0-0	1-1	1	
		ER HIGHS		
Field goal attempts				
Field goals made				
Long				

# **PUNTERS**

# #23 Ryan Sanborn

OPPONENT	_ NO	YDS	AVG.	LONG	_TB _	FC	120	50+
vs. Kansas State	6	238	39.7	51	_ 1	2	2 _	1
at #14 USC	3	140	46.7	59	_ 1	1	1 _	1
at Vanderbilt	4	179	44.8	50	0	1	1 _	1
#24 UCLA	7	346	49.7	57	0	1	2 _	1
#3 Oregon	6	266	44.3	54	0	0	1	2
at #22 Arizona State_	4	123	30.8	40	_ 1	2	3 _	0
at Washington State_	4	145	36.3	41	0	0	0 _	0
Washington	4	142	35.5	50	0	1	1 _	1
Utah	7	324	46.3	60	0	0	1	2
at Oregon State	2	98	49.0	51	0	1	1	1
California	5	227	45.4	54	_ 1	2	2 _	2
Notre Dame	8	372	46.5	52	_ 0	5	4 _	2
TOTALS	60	2600	43.3	60	4	16	19	16

#### CAREER HIGHS

Punt attempts	8, 3x (last: 11/27/21 vs. #5 Notre Dame)
Punt Yards	372, 11/27/21 vs. #5 Notre Dame
Long	68, 9/28/19 at Oregon State

OPPONENT	FG-FGA	PAT-A	POINTS _	LONG
vs. Kansas State				N/A
at #14 USC				N/A
at Vanderbilt				N/A
#24 UCLA				N/A
#3 Oregon				N/A
at #22 Arizona State	1-1	0-0	3	32
at Washington State				N/A
Utah				N/A
at Oregon State				N/A
California				N/A
Notre Dame				N/A
TOTALS	1-1	0-0	3	32

#### CAREER HIGHS

Field goal attempts	3, at Colorado (11/9/19)
Field goals made	2 (3x); vs. California (11/23/19)
Long	48, vs. California (11/23/19)



# 2021 DEFENSE



DEFENSIVE LEADERS  3 Damuni, Levani  45 Miezan, Ricky  21 Williamson, Kendall  90 Reid, Gabe  4 Booker, Thomas  17 Kelly, Kyu Blu  9 Williams, Noah  14 Mangum-Farrar, Jacob  10 Fox, Jordan  8Z Sinclair, Tristan  1H Wyrick, Jimmy  24 Toomer, Nicolas  50 Wade-Perry, Dalyn  13 Bonner, Ethan  33 Gilman, Alaka'i  15 Herron, Stephen  23 Johnson, Ryan  88 Fisk, Tucker  31 Manley, Zahran  22 McGill, Jonathan  47 Kaufusi, Tangaloa  28 Turner-Muhammad, S.	SOLO	AST	TOTAL	TFL-YDS	SACKS-YDS 2.0-23 2.0-4  0.5-1 1.5-11	INT-YDS	BRUP 2 7 3 1	QBH 1 1 8	FR-YDS 1-0	FF · 11	KICK	SA
45 Miezan, Ricky 21 Williamson, Kendall 90 Reid, Gabe 4 Booker, Thomas 17 Kelly, Kyu Blu 9 Williams, Noah 14 Mangum-Farrar, Jacob 10 Fox, Jordan 8Z Sinclair, Tristan 1H Wyrick, Jimmy 24 Toomer, Nicolas 50 Wade-Perry, Dalyn 13 Bonner, Ethan 33 Gilman, Alaka'i 15 Herron, Stephen 23 Johnson, Ryan 88 Fisk, Tucker 31 Manley, Zahran 22 McGill, Jonathan 47 Kaufusi, Tangaloa	37 40 33 29 43 28 19 20 16 18	3126311615223115	68 66 62 60 59 43 41	5.0-13 1.5-16 9.5-21 5.0-21	2.0-4 	· · · · · · · · · · · · · · · · · · ·	7	1 1 8	 1-0	· ·1	·	
21 Williamson, Kendall 90 Reid, Gabe 4 Booker, Thomas 17 Kelly, Kyu Blu 9 Williams, Noah 14 Mangum-Farrar, Jacob 10 Fox, Jordan 8Z Sinclair, Tristan 1H Wyrick, Jimmy 24 Toomer, Nicolas 50 Wade-Perry, Dalyn 13 Bonner, Ethan 33 Gilman, Alaka'i 15 Herron, Stephen 23 Johnson, Ryan 88 Fisk, Tucker 31 Manley, Zahran 22 McGill, Jonathan 47 Kaufusi, Tangaloa	40 33 29 43 28 19 20 16 18	2629311615222015	66 62 60 59 43 41	1.5-16 9.5-21 5.0-21	 0.5-1	· · · · · · · · · · · · · · · · · · ·	7		1-0	·i	·	
21 Williamson, Kendall 90 Reid, Gabe 4 Booker, Thomas 17 Kelly, Kyu Blu 9 Williams, Noah 14 Mangum-Farrar, Jacob 10 Fox, Jordan 8Z Sinclair, Tristan 1H Wyrick, Jimmy 24 Toomer, Nicolas 50 Wade-Perry, Dalyn 13 Bonner, Ethan 33 Gilman, Alaka'i 15 Herron, Stephen 23 Johnson, Ryan 88 Fisk, Tucker 31 Manley, Zahran 22 McGill, Jonathan 47 Kaufusi, Tangaloa	33 29 43 28 19 20 16 18	2629311615222015	62 60 59 43 41	1.5-16 9.5-21 5.0-21		· · · · · · · · · · · · · · · · · · ·	7 3 1		·	1		
4 Booker, Thomas 17 Kelly, Kyu Blu 9 Williams, Noah 14 Mangum-Farrar, Jacob 10 Fox, Jordan 8Z Sinclair, Tristan 1H Wyrick, Jimmy 24 Toomer, Nicolas 50 Wade-Perry, Dalyn 13 Bonner, Ethan 23 Gilman, Alaka'i 15 Herron, Stephen 23 Johnson, Ryan 88 Fisk, Tucker 31 Manley, Zahran 22 McGill, Jonathan 47 Kaufusi, Tangaloa	29 43 28 19 20 16 18	31 16 15 22 20 15	60 59 43 41	5.0-21 ·		· · · · · · · · · · · · · · · · · · ·	3 1					
17 Kelly, Kyu Blu 9 Williams, Noah 14 Mangum-Farrar, Jacob 10 Fox, Jordan 8Z Sinclair, Tristan 1H Wyrick, Jimmy 24 Toomer, Nicolas 50 Wade-Perry, Dalyn 13 Bonner, Ethan 13 Gilman, Alaka'i 15 Herron, Stephen 23 Johnson, Ryan 88 Fisk, Tucker 31 Manley, Zahran 22 McGill, Jonathan 47 Kaufusi, Tangaloa	43 28 19 20 16 18	31 16 15 22 20 15	59 43 41	·	1.5-11	:	1					
17 Kelly, Kyu Blu 9 Williams, Noah 14 Mangum-Farrar, Jacob 10 Fox, Jordan 8Z Sinclair, Tristan 1H Wyrick, Jimmy 24 Toomer, Nicolas 50 Wade-Perry, Dalyn 13 Bonner, Ethan 13 Gilman, Alaka'i 15 Herron, Stephen 23 Johnson, Ryan 88 Fisk, Tucker 31 Manley, Zahran 22 McGill, Jonathan 47 Kaufusi, Tangaloa	28 19 20 16 18	15 22 20 15	43 41	·	·			6				
9Williams, Noah		22 20 15	41	· ·		2-31	11	1	1-0	1		
14Mangum-Farrar, Jacob		22 20 15		200		·			1-0			
10 Fox, Jordan  8Z Sinclair, Tristan  1H Wyrick, Jimmy  24 Toomer, Nicolas  50 Wade-Perry, Dalyn  13 Bonner, Ethan  33 Gilman, Alaka'i  15 Herron, Stephen  23 Johnson, Ryan  88 Fisk, Tucker  31 Manley, Zahran  22 McGill, Jonathan  47 Kaufusi, Tangaloa	16 18 15	15	40	3.0-6	1.0-3		1		·			
1HWyrick, Jimmy	18 15		ru	2.0-5	·					11		
1HWyrick, Jimmy	15	_	31	1.5-5				1				
24 Toomer, Nicolas 50 Wade-Perry, Dalyn 13 Bonner, Ethan 33 Gilman, Alaka'i 15 Herron, Stephen 23 Johnson, Ryan 88 Fisk, Tucker 31 Manley, Zahran 22 McGill, Jonathan 47 Kaufusi, Tangaloa	15	7	25	·		1-6	6	1				
50Wade-Perry, Dalyn	13	7	22	1.0-7			3					
13       Bonner, Ethan         33       Gilman, Alaka'i         15       Herron, Stephen         23       Johnson, Ryan         88       Fisk, Tucker         31       Manley, Zahran         22       McGill, Jonathan         47       Kaufusi, Tangaloa		9	22	3.5-16	1.0-8			1		2		
33Gilman, Alaka'i 15Herron, Stephen 23Johnson, Ryan 88Fisk, Tucker 31Manley, Zahran 27McGill, Jonathan 47Kaufusi, Tangaloa	15	6	21									
15Herron, Stephen	13	7	20									
23Johnson, Ryan	12	<sub>7</sub>	19	3.0-26	3.0-26							
88Fisk, Tucker		10	16					·				
31Manley, Zahran 2ZMcGill, Jonathan 47Kaufusi, Tangaloa	8	7	15	2.0-9	2.0-9	· · · · · · · · · · · · · · · · · · ·	·	·				
2ZMcGill, Jonathan 47Kaufusi, Tangaloa	8	7	15				 3	·				
47Kaufusi, Tangaloa	10	3	13	·	·	2-43	1	·				
	5	4	9					·				
	5	4	9	· · · · · · · · · · · · · · · · · · ·	·	·	·	·				
6Z Fox, Andres	2	· 5	7	0.5-5	0.5-2	· · · · · · · · · · · · · · · · · · ·	·	2				
92Keneley, Lance	3	4		0.0 0	0.0 Z	·	·	1				
40Phillips, Tobin		3	 5	·	·	·			· · · · · · · · · · · · · · · · · · ·	·		
29Jorgensen, Spencer	1	3	4	· ·	·	·				· ·		
94Franklin, Anthony	1	3	 4	· ·	·	· ·			·	· ·	·	
25Farrell, Bryce	3		 3	· ·	·	· ·			·	·-	·-	
97Amritage, Aaron	1	·	3	· ·	·	· ·			·	· ·	·	
34Heimuli, Houston	3		3	· ·	·	·	·		·	·-		
2JSlocum, Jaden	3 2	 1	3	· ·	·	·	·		·	·-		
0DiCosmo, Aeneas		1	3 2	· 0.5-2	 0.5-2	· ·			·	·-	·-	
42Parsons, Bailey		2 1	2	0.5-2	0.5-2	·-	·	·	·		·-	
56Lynch, Jake		†	2	· ·	·	· ·			·	·-	·-	
5ZLogan, Donjae		<sup>1</sup>	2	·	·	· ·	·	·	·			
9ZBowman, Colby			1	· ·	·	· ·			·	·-	·-	
32bowman, colby	<del>-</del>			· ·	·	·-	·	·	·		·-	
87Rrcher, Bradley		<u>'</u>	1	· ·	·	· ·			·	· ·	·-	
2DSymonds, Jay		<sup>1</sup>	<u>+</u>	· ·	·	· ·	·		·-	· ·		
2Syllolids, Jay 2Filkins, Casey	1			· ·	·	· ·	·		·-	· ·		
2Fikilis, casey 2BKaul, Jason	1		± 1	· ·	·	·				·-		
66Bragg, Branson			1	· ·	·	·				·-		
84 Yurosek, Benjamin		·	1	·-	·	·						
8Peat, Nathaniel	1	·	1	·-	·	·						
6Peat, Nathamet 44Kelly, Caleb		·	t	·-	·	·	: 1					
Total	471	 350	 821	· 42-191	 16-89	 6-84	1 40	 23	3-0	· 5		
Opponents	411	330	0ZI	4Z-TAT	TO-02	D-04				1		

 ${\tt SOLO - unassisted\ tackles \bullet AST - assisted\ tackles \bullet TOTAL - total\ tackles \bullet TFL - tackles\ for\ loss\ \bullet INT - interception}$ 

#### GAME-BY-GAME DEFENSIVE STATISTICS (TEAM) Sacks \_FR PBU QBH Opponent TFL INT. P\_BLK $\mathsf{FG}\_\mathsf{BLK}$ XP\_BLK vs. Kansas State 3.0 6.0 0 0\_ 0\_ 0 0 0 at #14 USC 1.0\_ \_0 \_ 0\_ \_0 \_ at Vanderbilt 1.0 3.0 0 0\_ 0 \_0 0 #24 UCLA\_ 4.0 5.0 0 0\_ 0\_ 0 0 \_0 5 6.0 # Oregon \_ 2.0 0\_ 3\_ 0 \_0 at #22 Arizona State 2.0 6.0 0 0\_ 0 0 0 at Washington State\_ 1.0 4.0\_ \_0 0\_ 0\_ \_0 3 Washington\_ 0.0 2.0\_ 0\_ 0\_ 0 0\_ \_0 Utah \_ 0.0 2.0 0 0\_ 0 0 \_0 at Oregon State 0.0 5.0 0\_ 0 0 \_0 California \_ 1.0 3.0\_ \_ 2\_ \_0 0 1\_ 0 \_0 Notre Dame 2.0 9.0 0 \_0 0\_ 2\_ \_0 0\_ \_0\_ 1\_ 52.0 \_38 \_ \_0



# 2021 DEFENSE



### GAME-BY-GAME TACKLES (INDIVIDUAL)

TOTAL TACKLES	UA-A	TOT	KSU	USC	VANDY	UCLA	OREGON _	ASU	WSU	UW	UTAH	OSU	CAL	ND
Damuni,L	50-39	89	2-1	2-5	3-1	6-6	5-4	4-1	5-7	5-7	7-1	1-2	5-0	5-4
Miezan,R	37-31	68	7-1	4-3	1-1	3-2	2-6	3-3	3-5	3-3	4-3	DNP	2-0	5-4
Williamson,K	40-26	66	2-1	5-1	1-5	2-6	5-2	4-0	4-2	2-4	2-0	6-1	4-1	3-3
Reid,G	33-29	62	1-1	2-1	6-1	0-6	1-5	7-3	0-1	3-3	3-0	5-3	4-1	1-4
Booker,T	29-31	60	1-2	2-4	3-1	3-7	5-2	1-2	3-1	3-3	3-1	4-5	1-1	0-2
Kelly,KB	43-16	59	1-1	6-1	5-3	2-2	4-1	5-0	3-3	4-2	5-2	DNP	2-1	6-0
Williams,N	28-15	43	2-1	8-1	3-0	DNP	2-0	DNP	DNP	5-3	3-1	2-7	3-2	-
Mangum-Farrar	19-22	41	DNP	2-0	0-2	1-3	6-2	1-0			4-3	4-8	1-2	0-2
Fox,J	20-20	40	1-1	1-2	6-1	1-1	2-6	2-4	2-1	2-1	1-0	0-1	0-1	2-1
Sinclair,T	16-15	31	2-1		0-1	3-1	0-4	1-2	DNP	3-2	0-2	4-1	1-0	2-1
Wyrick,J	18-7	25	DNP	4-1	4-0	3-0		2-0	2-1	0-1	0-1	2-1	1-1	0-1
Wade-Perry,D	13-9	22	3-0	1-1		2-0	1-3	1-2	1-0	2-1		1-2	1-0	-
Toomer,N	15-7	22	DNP	DNP		1-0	7-3	1-0	1-0	2-1		3-3	-	DNP
Bonner,E	15-6	21	2-1	DNP	DNP	DNP	DNP	DNP	DNP	DNP	1-1	5-1	6-2	1-1
Gilman,A	13-7	20	-	DNP	DNP	6-3	-	4-1	-	-	2-1	1-1	-	0-1
Herron,S	12-7	19	1-1	1-0	5-2	1-0	2-1	1-1	DNP	0-1	1-1	DNP	DNP	DNP
Johnson.R	6-10	16	1-0	1-2		1-2	0-2		1-0	2-1	0-1	0-1		0-1
Manley,Z	8-7	15	1-1	2-3	4-2	DNP	DNP	DNP	1-1	DNP	DNP	DNP	DNP	DNP
Fisk,T	8-7	15	2-0		DNP	1-5	1-0	2-1	DNP	0-1	1-0	DNP	1-0	DNP
McGill.J	10-3	13	DNP	DNP	DNP	DNP	DNP	DNP	DNP	DNP	DNP	DNP	3-3	7-0
Turner-Muhammad	5-4	9	DNP	DNP	DNP	DNP	DNP	DNP	DNP	DNP	1-2	2-1	1-0	1-1
Kaufusi.T	5-4	9	DNP	-	2-0		-	1-0			0-1	1-1	1-1	0-1
Keneley,L	3-4	7	DNP	1-0	DNP		-			0-1	1-0	0-1		1-2
Fox.A	2-5	7	DNP	DNP	DNP	DNP	DNP	DNP			1-1	0-2	0-1	1-1
Phillips.T	2-3	5		-	0-2	1-0	DNP	-		0-1	1-0	DNP	DNP	-
Franklin,An	1-3	4	DNP	DNP	0-1	DNP	DNP	DNP	DNP	DNP	1-0	0-1	DNP	0-1
Jorgensen,S	1-3	4		0-1		DNP	-		1-0			0-2		DNP
Slocum.J	2-1	3	DNP	DNP			0-1	1-0	DNP	1-0				
Armitage,A	1-2	3	DNP	-	0-2	DNP	DNP	DNP	DNP	DNP	DNP	DNP	DNP	1-0
Farrell,B	3-0	3		-	·		-	DNP		1-0	-	1-0	1-0	
Heimuli.H	3-0	3		-			1-0		1-0			1-0		
Logan,D	0-2	2		0-1										0-1
Lynch,J	1-1	2		°	0-1	1-0	-			DNP		-		DNP
Parsons,B	1-1	2	0-1	-	·	1-0	-					-		
DiCosmo.A	0-2	2	DNP	-			-					0-1	0-1	DNP
Yurosek.B	1-0	1	1-0			DNP	-					·	°	
Archer,B	0-1	1		0-1			-		DNP	DNP		-		DNP
Bragg,B	1-0	<del>1</del>	1-0				DNP						DNP	DNP
Filkins.C	1-0	1		-		DNP	1-0			DNP	DNP	DNP	DNP	DNP
Kaul,J	1-0	1	DNP	1-0		DNP								
Symonds,J	1-0	† 1	DINF	±-0		DINF	-		 DNP		 1-0			
Leigber,M	1-0	† 1	DNP	DNP	1-0	DNP	DNP	DNP	DNP	DNP	DNP	DNP		DNP
Peat.N	1-0	† 1	DINF			DINF	PINI	PINI		JINI	DINF 1-0			PINE
Bowman,C	1-0	<sup>+</sup>	DNP				1-0		DNP		<sup>+</sup> v	DNP		DNP

### 2021 OFFICIATING CREWS

1 - VS. KANSAS STATE
R: Chris Coyte
U: Greg Adams
HL: Darryl Johnson
LJ: Jonathan Stabile
BJ: Antony Little
FJ: Steve Currie
SJ: Jeff Dahle
CJ: Dwayne Johnson

2 - AT USC
R: Michael Mothershed
U: Roscoe Meisenheimer
HL: Kirk Mattson
LJ: Bob Day
BJ: Steve Hudson
FJ: Jeffrey Yock
SJ: Hector Arias
CJ: Justin Elliott

3 - AT VANDERBILT R: Steve Marlowe U: Paul Myers HL: Ralph Green LJ: Mark Bovos BJ: Wayne Gautney FJ: Gary Wiley SJ: Justin Larrew CJ: Eric Greene

4- UCLA
R: Mark Duddy
U: Mark Warner
HL: Rich Troyer
LJ: Tim Messuri
BJ: David Ross
FJ: Kevin Kieser
SJ: Shane Anderson
CJ: Christopher Wiggins

5- OREGON R: Mark Warner U: Mike Stephens HL: Rich Troyer LJ: Dale Keller BJ: Joe Johnston FJ: Brad Glenn SJ: Max Causey CJ: John Love

6- AT ARIZONA STATE
R: Steven Strimling
U: Bryan Hay
HL: Rod Ammari
LJ: Noel Kulbeck
BJ: John Morton
FJ: Michael Hall
SJ: JB Garza
CJ: Jim Wharrie

7-AT WASHINGTON
R: Michael Mothershed
U: Roscoe Meisenheimer
HL: Kirk Mattison
LJ: Bob Day
BJ: Steve Hudson
FJ: Jeffrey Yock
SJ: Hector Arias

8- WASHINGTON R: Mark Duddy U: Brian Hay HL: Harold Mitchell LJ: Tim Messuri BJ: David Ross FJ: Kevin Kieser SJ: Shane Anderson

CJ: Christopher Wiggins

9- UTAH R: Francisco Viilar U: Gregory Adams HL: John Fallman LJ: Cravonne Barrett BJ: Joe Johnston FJ: Michael Standley SJ: Bernie Huscher CJ: Michael Marsh

10- AT OREGON STATE
R: Mike McCabe
U: Matthew Jordan
HL: Jeff Hutcheon
LJ: Matt Dorman
BJ: Steven Steichen
FJ: Michael Standley

SJ: Gary Reed

CJ: Ty Druse

11- CALIFORNIA
R: Steve Strimling
U: Bryan Hay
HL: Rod Ammari
LJ: Noel Kulbeck
BJ: John Morton
FJ: Michael Hall
SJ: JB Garza
CJ: Jim Wharrie

12- NOTRE DAME
R: Gary Patterson
U: Mark Shupe
HL: Scott Held
LJ: Brian Sakowski
BJ: Keith Parham
FJ: Harry Tyson
SJ: Jamal Shears
CJ: Ryan Wingers



### **GAME 1** SEPT. 4, 2021



### AT&T STADIUM (ARLINGTON, TEXAS)

KICKOFF: 11:03 AM CT • GAME DURATION: 2:59



Qtr	Time	Team - Scoring Play	Plays-Yards	TOP	Score
1st	3:06	KSU - Thompson 6 yd run (Winkel PAT)	2-62	0:56	STAN 0-KSU 7
2nd	6:17	KSU - Vaughn 59 yd run (Winkel PAT)	3-71	1:39	STAN 0-KSU 14
4th	10:08	KSU - Winkel 40 yd FG	9-44	4:43	STAN 0-KSU 17
4th	7:10	KSU - Thompson 13 yd run (Winkel PAT)	2-20	0:46	STAN 0-KSU 24
4th	3:16	STAN - Tremayne 14 yd pass from McKee (Karty PAT)	10-75	3:54	STAN 7-KSU 24

	Stanford	Kansas State
FIRST DOWNS	14	15
RUSHES-YARDS (NET)	22-39	31-200
PASSING YDS (NET)	194	144
Passes Att-Comp-Int	23-30-2	9-14-1
TOTAL OFFENSE PLAYS-YARDS	52-233	45-344
Fumble Returns-Yards	0-0	0-0
Punt Returns-Yards	0-0	2-9
Kickoff Returns-Yards	1-21	0-0
Interception Returns-Yards	1-0	2-37
Punts (Number-Avg)	6-39.7	3-39.3
Fumbles-Lost	1-0	0-0
Penalties-Yards	9-65	9-80
Possession Time	32:53	27:07
Third-Down Conversions	4 of 12	2 of 7
Fourth-Down Conversions	1 of 1	1 of 1
Red-Zone Scores-Chances	1-1	2-2
Sacks By: Number-Yards	3-21	4-23

#### RUSHING

Stanford- Jones, A. 9-25; Smith, E.J. 3-18; Peat 3-3; McKee 4-minus 1; West 3-minus 6 Kansas State- Vaughn 13-124; Knowles 2-35; Thompson 10-33; Wright 1-6; Ervin 5-2

#### PASSING

Stanford- McKee 15-18-0-118; West 8-12-2-76 Kansas State- Thompson 9-14-1-144

#### RECEIVING

Stanford- Tremayne 5-62; Jones, A. 4-30; Smith, E.J. 4-12; Humphreys 3-53; Yurosek 3-25; Higgins 2-10; Filkins 1-6; Peat 1-minus 4

Kansas State- Brooks, P. 3-81; Imatorbhebhe 2-38; Knowles 2-13; Vaughn 2-12

#### INTERCEPTIONS

Stanford- Blu Kelly 1-0

Kansas State-Smith, TJ 1-39; Yeast 1-2

#### **FUMBLES**

Stanford- Jones, A. 1-0

#### SACKS (UA-A

Stanford- Wade-Perry (1-0); Fisk (1-0); Herron (1-0)

Kansas State-Fletcher (1-0); Duke (1-0); Huggins (1-0); Trussel (1-0)

#### TACKLES (UA-A)

Stanford- Miezan (7-1); Wade-Perry (3-0); Bonner (2-1); Williams (2-1); Williamson (2-1); Sinclair (2-1); Damuni (2-1); Booker (1-2); Fisk (2-0); Kelly (1-1); Reid (1-1); Herron (1-1); Fox (1-1); Manley (1-1); Johnson (1-0); Bragg (1-0); Yurosek (1-0); Parsons (0-1)

Kansas State- Green (4-5); Fletcher (4-4); Brents (4-1); Duke (2-2); Henington (2-1); Mason (2-1); Yeast (1-2); Smith (2-0); Denson (2-0); Huggins (1-1); McPherson (1-1); Pickle (1-1); Trussel (1-0); Horne (1-0); Ervin (1-0); Gardner (1-0); Anudike (1-0); Jones, W. (1-0); Elder (1-0); Boye-Doe (0-1); Stubblefield (0-0)

#### **Cardinal Falls in Opener**

**ARLINGTON, Texas (AP)** -- Kansas State sixth-year quarterback Skylar Thompson ran for two touchdowns, bulling into the end zone for the first one after missing most of last season with a shoulder injury, and the Wildcats opened the season with a 24-7 win over Stanford on Saturday.

Deuce Vaughn sprinted 59 yards for a touchdown and finished with 124 yards rushing on 13 carries for the Wildcats, who finished last season with a five-game losing streak.

Stanford was down 24-0 before Tanner McKee's 14-yard touchdown pass to Brycen Tremayne with 3:16 left on its last offensive snap. The Cardinal, who last year won the last four games of their pandemic-shortened 4-2 season, have played 177 games since last being shut out.

Thompson, who later had a 13-yard TD run, opened the scoring when he put his left shoulder down and knocked cornerback Kyu Blu Kelly to the ground on a 6-yard TD run in the first quarter.

On the possession before the first TD, Kelly had an impressive interception in the end zone, leaping and reaching back over Phillip Brooks and then managing to get one foot down inbounds. But Stanford went three-and-out, setting up the two-play TD drive, Thompson finding a wide-open Brooks for a 56-yard pass to the 6.



## **GAME 2** SEPT. 11, 2021



### LA MEMORIAL COLISEUM (LOS ANGELES)

KICKOFF: 7:46 PM PT • GAME DURATION: 3:28



Qtr	Time	Team - Scoring Play	Plays-Yards	TOP	Score
1st	9:04	Peat 87 yd run (Karty PAT)	1-87	0:12	STAN 7-USC 0
2nd	13:28	Ingram 2 yd run (Stadthaus PAT)	15-95	5:26	STAN 7-USC 7
2nd	8:34	Higgns 3 yd pass from McKee (Karty PAT)	9-75	4:54	STAN 14- USC 7
		Stadthaus 24 yd FG	15-68	6:38	STAN 14-USC 10
2nd	0:09	Tremayne 6 yd pass from McKee (Karty PAT)	4-66	1:40	STAN 21-USC 10
3rd	9:14	Stadthaus 33 yd FG	12-59	5:46	STAN 21-USC 13
3rd	5:02	Kelly 31 yd interception (Karty PAT)			STAN 28-USC 13
3rd	0:25	McKee 1 yd run (Karty PAT)	5-56	1:25	STAN 35-USC 13
4th		Sanders 2 yd run (Karty PAT)	10-67	4:46	STAN 42-USC 13
4th	5:54	London 11 yd pass from Slovis (Stadthaus PAT)	9-75	3:22	STAN 42-USC 20
4th	0:46	Barlow 4 yd run (Bryant Jr. pass)	10-69	2:39	STAN 42-USC 28

	Stanford	USC
FIRST DOWNS	18	24
RUSHES-YARDS (NET)	30-141	33-185
PASSING YDS (NET)	234	223
Passes Att-Comp-Int	16-23-0	27-42-1
TOTAL OFFENSE PLAYS-YARDS	53-375	75-408
Fumble Returns-Yards	0-0	0-0
Punt Returns-Yards	1-1	1-21
Kickoff Returns-Yards	2-58	1-17
Interception Returns-Yards	1-31	0-0
Punts (Number-Avg)	3-140	4-194
Fumbles-Lost	0-0	0-0
Penalties-Yards	5-27	9-111
Possession Time	27:58	32:02
Third-Down Conversions	5 of 10	6 of 14
Fourth-Down Conversions	1 of 1	1 of 1
Red-Zone Scores-Chances	4-4	5-5
Sacks By: Number-Yards	0-0	0-0

#### RUSHING

Stanford-Peat 6-115; Jones 10-13; McKee 4-7; Sanders 2-5; Filkins 5-3; Smith, E.J. 1-2; TEAM 2-minus 4 USC- Malepeai 15-94; Ingram 10-44; Slovis 5-25; Barlow 3-22

#### PASSING

Stanford-Mills 16-23-0-234 USC- Slovis 27-42-1-223

#### RECEIVING

Stanford- Higgins 5-67; Tremayne 3-49; Humphreys 3-40; Jones, A. 2-54; Smith, E.J. 2-14; Yurosek 2-10 USC- Washington 6-47; London 4-68; Bryant Jr. 4-11; Ford 3-35; Ingram 3-15; Manjack IV 2-14; Wolf 1-9; Malepeai 1-8; Trigg 1-7; Nixon 1-5; Epps 1-4

#### INTERCEPTIONS

Stanford- Blu Kelly 1-31

#### **FUMBLES**

SACKS (UA-A)

#### TACKLES (UA-A)

Stanford- Williams, N. 8-1; Blu Kelly 6-1; Miezan 4-3; Damuni 2-5; Williamson 5-1; Booker 2-4; Wyrick 4-1; Manley 2-3; Reid 2-1; Fox, J. 1-2; Johnson 1-2; Mangun-Farrar 2-0; Wade-Perry 1-1; Herron 1-0; Keneley 1-0; Kaul 1-0; Archer 0-1; Jorgensen 0-1; Logan 0-1

USC- Tuipuloto 2-5; Johnson, G. 4-1; Taylor-Stuart 3-2; Pola-Mao 4-0; Steele 3-1; Nomura 2-2; Jackson 2-2; Williams 2-2; Mauga 2-2; Goforth 0-4; Bullock 1-1; Thompson Jr. 0-2; Ta;ufo'ou 0-2; Figueroa 1-0; Lewis 1-0; Stadthaus 1-0; Scott 0-1; Lichtenstein 0-1

#### Trees Topple No. 14 Troy

LOS ANGELES (AP) - Tanner McKee passed for two touchdowns and rushed for another score in his first collegiate start, and Stanford rebounded from a season-opening loss with a 42-28 upset victory over No. 14 Southern California on Saturday night.

Nathaniel Peat had an 87-yard touchdown run while racking up a career-high 115 yards, and Kyu Blu Kelly returned an interception 31 yards for a touchdown in a surprising rout for the Cardinal (1-1, 1-0 Pac-12). Led by McKee, Stanford's offense came back superbly a 24-7 loss to Kansas State last week.

McKee went 16 of 23 for 234 yards while seizing his chance to start. McKee hit Elijah Higgins and Brycen Tremayne for TDs as Stanford rolled to a 29-point lead in the fourth quarter of its ninth victory over USC in the California rivals' last 14 meetings.

Kedon Slovis passed for 223 yards, and Keaontay Ingram and Darwin Barlow rushed for TDs as the Trojans' (1-1, 0-1) nine-game regular season winning streak ended in tonight's win for Stanford.

Stanford's defense limited star Trojans receiver Drake London to four catches for 68 yards and a touchdown with 5:54 to play.

The 100th meeting between the Pac-12's two California private schools resumed a rivalry that was interrupted last season for the first time since 1945 by the coronavirus pandemic.

Peat put the Cardinal ahead early with his long sprint down the Cardinal sideline for the fifth-longest TD run in Stanford history. The speedy big-play tailback and kick returner nearly topped his previous career-high of 93 yards rushing on that play alone.

USC evened it early in the second quarter with a 15-play, 95-yard drive capped by Ingram's 2-yard TD surge, but McKee put the Cardinal back ahead with a 3-yard TD pass to Higgins on fourth down only after Stanford decided to go for it after USC lined up in the neutral zone on a successful field goal.

Stanford went up 21-10 right before halftime on Tremayne's TD reception, set up by a 49-yard catch by Austin Jones

Kelly picked off Slovis' pass when it deflected off London's hands, and the cornerback eluded Slovis near the goal line to score his first career touchdown. The rout was on when McKee scored on a 1-yard keeper late in the third quarter.

Stanford's road trip to start the season continues when the Cardinal travels to Vanderbilt next Saturday, Sept. 18.



### **GAME 3** SEPT. 18, 2021



### VANDERBILT STADIUM (NASHVILLE, TENN.)

KICKOFF: 7:03 PM PT • GAME DURATION: 3:24



Qtr	Time	Team - Scoring Play	Plays-Yards	ТОР	Score
1st	12:37	STAN - McKee 7 yd rush (Karty PAT)	4-75	2:23	STAN 7-VU 0
1st	7:35	VU - Davis 1 yd rush (Bulovas PAT)	14-75	5:02	STAN 7-VU 7
1st	2:52	STAN - Peat 21 yd rush (Karty PAT)	9-68	4:36	STAN 14-VU 7
2nd	4:19	VU - Boddie 3 yd pass from Seals (Bulovas PAT)	14-98	7:16	STAN 14- VU 14
2nd	1:53	STAN - Karty 46 yd FG	5-26	2:17	STAN 17-VU 14
2nd	0:40	STAN - Tremayne 5 yd pass from McKee (Karty PAT)	2-31	0:42	STAN 24-VU 14
2nd	0:00	STAN - Karty 35 yd FG	1-0	0:05	STAN 27-VU 14
3rd	11:18	STAN - Symonds 5 yd pass from McKee (Karty PAT)	4-55	1:31	STAN 34-VU 14
3rd	8:26	VU - Bulovas 34 yd FG	9-59	5:08	STAN 34-VU 17
4th	1:44	STAN - Smith, E.J. 1 yd rush (Karty PAT)	8-86	5:08	STAN 41-VU 17
4th	0:00	VU - Johnson, C. 26 yd pass from Wright (no PAT)	8-75	1:44	STAN 41-VU 23

	Stanford	Vanderbilt
FIRST DOWNS	20	23
RUSHES-YARDS (NET)	27-204	44-247
PASSING YDS (NET)	218	151
Passes Att-Comp-Int	16-29-0	18-40-1
TOTAL OFFENSE PLAYS-YARDS	56-422	84-398
Fumble Returns-Yards	0-0	0-0
Punt Returns-Yards	4-82	1-0
Kickoff Returns-Yards	2-71	0-0
Interception Returns-Yards	1-6	0-0
Punts (Number-Avg)	4-44.8	6-45.2
Fumbles-Lost	0-0	0-0
Penalties-Yards	8-53	7-66
Possession Time	28:38	31:22
Third-Down Conversions	2 of 9	5 of 18
Fourth-Down Conversions	1 of 2	4 of 4
Red-Zone Scores-Chances	5 of 6	3 of 3
Sacks By: Number-Yards	1-9	1-3

#### RUSHING

Stanford-Jones, A. 7-80; Peat 5-51; Filkins 4-38; Smith, E.J. 5-26; McKee 4-9; Yurosek 1-0; Sanders 1-0 Vanderbilt- Griffin 19-107; Davis, R. 12-76; Wright 3-36; Seals 7-16; Ziglor III 2-8; Smith, P. 1-4

#### PASSING

Stanford-Mills 19-29-0218

Vanderbilt- Seals 16-37-1-120; Wright 2-3-0-31

#### RECEIVING

Stanford-Tremayne 5-54; Higgins 4-31; Yurosek 2-47; Symonds 2-31; Smith, E.J. 2-8; Humphreys 1-26; Jones, A. 1-9; Heimuli 1-7; Peat 1-5

Vanderbilt- Pierce 6-52; Shepperd 6-43; Johnson 2-28; Schoenwald 1-19; Abdur-Rahman 1-5; Boddie 1-3; Griffin 1-1

#### INTERCEPTIONS

Stanford-Wyrick 1-6

**FUMBLES** 

#### SACKS (UA-A)

Stanford- Herron 1-0

Vanderbilt-Owuso 0-1; Davis, D. 0-1

#### **TACKLES (UA-A)**

Stanford- Kelly, KB 5-3; Fox, J. 6-1; Reid 6-1; Herron 5-2; Manley 4-2; Williamson 1-5; Wyrick 4-0; Booker 3-1; Williams, N. 3-0; Damuni 2-1; Kaufusi 2-0; Miezan 1-1; Mangum-Farar 0-2; Phillips 0-2; Armitage 0-2; Leigber 1-0; Sinclair 0-1; Franklin 0-1; Lynch 1-1

Vanderbilt- Orji 5-1; Jerkins 4-1; Wright, D. 2-2; Harris 2-1; Barr 2-1; Jeudy 2-1; Owusu 1-2; Mahoney 2-0; Clifton 2-0; Afemui 2-0; George 2-0; Surgers 2-0; Williams 1-1; Wilkins 1-1; Davis, D. 1-1; Truesdell 1-0; Ziglor III 1-0; Pierce 1-0; Abdur-Rahman 1-0; Spencer 1-0; Lloyd 1-0; Anderson, B.J. 0-1; Worship 1-0

#### Nashville Heat

**NASHVILLE, Tenn. (AP)** -- Tanner McKee ran for a touchdown and threw for two more as Stanford beat Vanderbilt 41-23 Saturday night in the first meeting between the two programs.

Stanford (2-1) finally can head home on a two-game winning streak after playing the first three games on the road, the only Power Five program this season to even play its first two straight games away from home.

Stanford took control scoring 13 points in the final 1:53 of the second quarter. Joshua Karty kicked a 46-yard field goal, then Jimmy Wyrick picked off a Ken Seals pass for the first interception of his career. That set up McKee's second TD pass of the half, a 5-yarder to Brycen Tremayne with 40 seconds left.

The Cardinal defense forced the first three-and-out by Vandy. Casey Filkins returned the punt 48 yards to the Vandy 22, and an illegal formation penalty on the Commodores moved the ball to the 17. Karty came out for the easy 35-yarder for a 27-14 halftime lead. Those were the first field goals of the sophomore kicker's career.

Stanford made it 20 straight after forcing Vanderbilt three-and-out again to open the third quarter. McKee capped a 55-yard drive with a 5-yard TD pass to Jay Symonds for a 34-14 lead.

McKee finished with 218 yards passing in the second straight start of his career. The sophomore completed at least one pass to nine different receivers. Nathaniel Peat and E.J. Smith ran for a TD apiece.

The Cardinal had a 422-398 edge in total offense as Vanderbilt scored a TD on the final play of the game.

After a seven-game road trip that spans back to the 2020 season, Stanford finally returns home next Saturday to host UCLA on at Stanford Stadium.



## **GAME 4** SEPT. 25, 2021



### STANFORD, STADIUM (STANFORD, CALIF.)

KICKOFF: 3 PM PT • GAME DURATION: 3:12

STANFORD	24	0	7	7	10	_
Ucla#24 UCLA	35	14	7	7	10	_

Qtr	Time	Team - Scoring Play	Plays-Yards	TOP	Score
1st	12:12	UCLA - Thompson-Robinson 1 yd run (Barr-Mira PAT)	4-13	2:16	STAN 0-UCLA 7
1st	0:15	UCLA - Charbonnet 5 yd run (Barr-Mira PAT)	17-88	8:00	STAN 0-UCLA 14
2nd	4:31	STAN - Tremayne 19 yd pass from McKee (Karty PAT)	7-70	4:05	STAN 7-UCLA 14
2nd	0:23	UCLA - Thompson-Robinson 2 yd run (Barr-Mira PAT)	7-55	1:17	STAN 7-UCLA 21
3rd	5:30	STAN - Higgins 56 yd pass from McKee (Karty PAT)	1-56	0:10	STAN 14-UCLA 21
4th	13:06	STAN - Farrell 52 yd pass from McKee (Karty PAT)	5-80	2:12	STAN 21-UCLA 21
4th	12:56	UCLA - Phillips 75 yd pass from Thompson-Robinson (Barr-Mira PA	T) 1-75	0:10	STAN 21-UCLA 28
4th	9:10	STAN - Karty 45 yd FG	7-45	3:46	STAN 24-UCLA 28
4th	2:30	UCLA - Phillips 5 yd pass from Thompson-Robinson (Barr-Mira PA	T) 13-75	6:30	STAN 24-UCLA 35

	Stanford	UCLA
FIRST DOWNS	11	24
RUSHES-YARDS (NET)	22-67	52-204
PASSING YDS (NET)	293	251
Passes Att-Comp-Int	19-32-0	18-29-0
TOTAL OFFENSE PLAYS-YARDS	53-360	81-455
Fumble Returns-Yards	0-0	0-0
Punt Returns-Yards	1-15	3-74
Kickoff Returns-Yards	2-66	0-0
Interception Returns-Yards	0-0	0-0
Punts (Number-Avg)	7-49.4	6-46.5
Fumbles-Lost	0-0	0-0
Penalties-Yards	4-25	6-60
Possession Time	22:25	37:35
Third-Down Conversions	5 of 14	10 of 18
Fourth-Down Conversions	1 of 1	1 of 1
Red-Zone Scores-Chances	1 of 1	4 of 5
Sacks By: Number-Yards	4-25	2-16

#### **RUSHING**

Stanford-McKee 8-42; Peat 13-27; Sanders 1-minus 2

 ${\tt UCLA-Charbonnet~24-118; Brown, B.~8-66; Thompson-Robinson~16-30; Garber~1-2; Team~3-minus~12}\\$ 

#### PASSING

Stanford-McKee 19-32-0-293

UCLA- Thompson-Robinson 18-29-0-251

#### RECEIVING

Stanford- Higgins 5-103; Farrell 2-80; Peat 4-37; Humphreys 2-32; Tremayne 4-32; Archer 1-6; Symonds 1-2 UCLA- Phillips 5-120; Charbonnet 5-57; Dulcich 3-45; Brown, K. 1-16; Norwood 1-5; Loya 1-4; Brown, B. 2-4

#### INTERCEPTIONS

#### FUMBLES

#### SACKS (UA-A)

Stanford- Booker 1-1; Miezan 1-1; Herron 1-0 UCLA- Jackson, D. 1-0; Genmark-Heath 0-1; Knight 0-1

#### TACKLES (UA-A)

Stanford- Damuni 6-6; Booker 3-7; Gilman 6-3; Williamson 2-6; Fisk 1-5; Reid 0-6; Miezan 3-2; Sinclair 3-1; Mangum-Farrar 1-3; Kelly, KB 2-2; Wyrick 3-0; Johnson, R. 1-2; Fox, J. 1-1; Wade-Perry 2-0; Herron 1-0; Toomer 1-0; Phillips 1-0; Parsons 1-0; Lynch 1-0

UCLA- Knight 3-5; Jones, Jr. 4-1; Genmark-Heath 0-4; Calvert 2-2; Johnson, Cal. 1-3; Agude 1-3; Johnson, Cam. 2-1; Irby 1-1; Kirkwood 1-1; Medrano 1-1; Kaho 0-2; Jackson, D. 2-0; Shaw 1-1; Osling III 1-0; Churchwell 0-1; Eboh 0-1; Trojan 0-1; Ogbonnia 0-1; Isibor 1-0

#### Card Falls to #24 UCLAin Home Opener

**STANFORD, Calif. (AP)** -- Playing its first home game since Nov. 2020, Stanford's comeback fell short in a 35-24 loss to No. 24 UCLA on Saturday night at Stanford Stadium.

Stanford (2-2, 1-1 Pac-12) had played its last seven games away from home because of COVID-19 protocols last season and a tough opening schedule. The Cardinal managed to win six of those games but came up short against the Bruins (3-1, 1-0 Pac-12).

UCLA broke out to a 14-0 lead and then, after letting Stanford battle back to tie it, got the biggest play of the game when Thompson-Robinson found Kyle Phillips open deep over the middle for a 75-yard TD on the next play from scrimmage.

The Bruins sealed the win when Thompson-Robinson threw a 5-yard TD pass to Phillips after briefly leaving the game with an injury.

Stanford started the game with five straight three-and-outs and trailed 14-0 on short TD runs by Thompson-Robinson and Zach Charbonnet before the offense even got going.

McKee then started to find some open receivers downfield as the Cardinal worked its way back into the game. Brycen Tremayne made a toe-tapping 19-yard TD grab to get Stanford on the board in the second quarter.

Then, after the Bruins went back up by 14 on Thompson-Robinson's second TD run late in the first half, McKee connected on a 56-yard TD pass to Elijah Higgins in the third quarter and a 52-yarder to Bryce Farrell early in the fourth to tie the game at 21.

But Thompson-Robinson answered on the next play and UCLA held on for the win.

Stanford faces No. 3 Oregon on Saturday at Stanford Stadium.

2021 STATISTICS — 7!

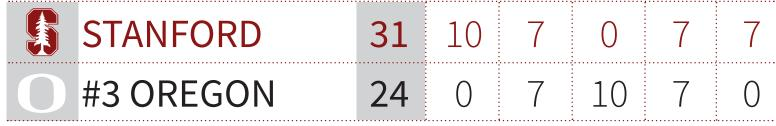


## **GAME 5** OCT. 2, 2021



### STANFORD STADIUM (STANFORD, CALIF.)

KICKOFF: 12:40 PM PT • GAME DURATION: 4:03



Qtr	Time	Team - Scoring Play	Plays-Yards	TOP	Score
1st	10:30	STAN - Karty 25 yd FG	11-50	4:24	STAN 3-ORE 0
1st	6:25	STAN - Tremayne 18 yd pass from McKee (Karty PAT)	2-43	0:40	STAN 10-ORE 0
2nd	14:34	ORE - Brown, A. 3 yd rush (Lewis, C. PAT)	8-55	2:31	STAN 10-ORE 7
2nd	8:02	STAN - Sanders, I. 2 yd rush (Karty PAT)	12-75	6:32	STAN 17-ORE 7
3rd	8:32	ORE - Verdell 1 yd rush (Lewis, C. PAT)	8-48	3:48	STAN 17-ORE 14
3rd	0:53	ORE - Lewis, C. 22 yd FG	12-34	6:16	STAN 17-ORE 17
4th	9:32	ORE - Brown, A. 5 yd rush (Lewis, C. PAT)	5-80	2:11	STAN 17-ORE 24
4th	0:00	STAN - Higgins 2 yd pass from McKee (Karty PAT)	11-87	1:59	STAN 24-ORE 24
OT1		STAN - Humphreys 14 yd pass from McKee (Karty PA	T) 6-25		STAN 31-ORE 24

	Stanford	Oregon
FIRST DOWNS	23	21
RUSHES-YARDS (NET)	35-124	54-228
PASSING YDS (NET)	230	186
Passes Att-Comp-Int	36-20-0	26-14-1
TOTAL OFFENSE PLAYS-YARDS	71-354	80-414
Fumble Returns-Yards	0-0	0-0
Punt Returns-Yards	2-17	4-49
Kickoff Returns-Yards	2-53	1-22
Interception Returns-Yards	1-4	0-0
Punts (Number-Avg)	6-44.3	5-42.8
Fumbles-Lost	1-0	1-0
Penalties-Yards	10-59	10-99
Possession Time	29:31	30:29
Third-Down Conversions	5 of 14	6 of 16
Fourth-Down Conversions	1 of 2	1 of 3
Red-Zone Scores-Chances	5-5	4-5
Sacks By: Number-Yards	2-6	2-8

#### RUSHING

Stanford-Peat 15-78; Jones, A. 9-30; McKee 9-14; Sanders, I. 1-2; West 1-0 Oregon- Dye, T. 19-96; Verdell 17-63; Brown, A. 12-35; Redd 2-29; Cardwell 3-5

#### PASSING

Stanford- McKee 20-36-0-230 Oregon- Brown, A. 14-26-1-186

#### RECEIVING

Stanford- Higgins 9-62; Humphreys 4-53; Tremayne 3-48; Yurosek 3-41; Jones, A. 2-1; Archer 1-13; Peat 1-12

Oregon- Dye, T. 4-39; Redd 3-16; Williams 2-20; Pittman 1-66; Johnson III 1-14; Verdell 1-13; Ferguson 1-11; Hutson 1-7

#### INTERCEPTIONS

Stanford-Reid 1-4

#### **FUMBLES**

#### SACKS (UA-A)

Stanford- Damuni 1-0; Miezan 0-1; Reid 0-1 Oregon- Sewell 1-0; Dorlus 0-1; Ware-Hudson 0-1

#### TACKLES (UA-A)

Stanford- Toomer 7-3; Damuni 5-4; Mangum-Farrar 6-2; Miezan 2-6; Fox 2-6; Williamson 5-2; Booker 4-2; Reid 1-5; Kelly, KB 4-1; Wade-Perry 1-3; Sinclair 0-4; Herron 2-1; Williams 2-0; Johnson, R. 0-2; Filkins 1-0; Heimuli 1-0; Bowman 1-0; Fisk 1-0; Slocum 0-1

Oregon- Hill 7-1; Heaukulani 5-3; Thibodeaux 4-2; Sewell 2-4; Wright 3-2; Aumava 2-3; McKinley III 2-2; Funa 2-2; James 2-2; Stephens 1-2; Brown 1-2; Dorlus 1-1; Ware-Hudson 0-2; Bridges 1-0; Johnson III 1-0; Manning 1-0; Happle 1-0; Bassa 1-0; Cardwell 1-0; Buckner 1-0; Jones 0-1; Williams 0-1

#### Cardinal Clips No. 3 Oregon in OT

**STANFORD, Calif. (AP)** -- Tanner McKee threw a TD pass on an untimed down at the end of regulation to tie the game and another on the opening possession of overtime to lead Stanford to a 31-24 victory over No. 3 Oregon on Saturday.

McKee came back after leaving for a play on the final drive of regulation with an injury to tie it on a 2-yard pass to Elijah Higgins after a holding penalty by Oregon (4-1, 1-1 Pac-12) in the end zone extended the game one play.

McKee then gave the Cardinal (3-2, 2-1) the lead with a 14-yarder to John Humphreys in overtime. Stanford then forced Anthony Brown to throw an incomplete pass on fourth-and-8 to seal its fourth win against an Oregon team ranked in the top 10 since 2009.

The Ducks were appeared poised for their first 5-0 start in eight years when they rallied from 10 points down at halftime to take a 24-17 lead early in the fourth quarter on Brown's second TD run of the game.

But then McKee delivered the big plays late and the Cardinal capitalized on three Oregon penalties on the gametying 87-yard drive in the final 1:59 of regulation.

McKee left the game for one play on the drive after being hit by Kayvon Thibodeaux on a play ruled targeting. Oregon was then called for another roughing the passer penalty and the holding penalty in the end zone on what appeared to be the final play.

The Cardinal got the untimed down and McKee delivered with the pass to Higgins. Stanford opted for the extra point and the game went to OT.

Stanford returns to play on a short week, traveling to Arizona State on Friday night.



## **GAME 6** OCT. 8, 2021



### SUN DEVIL STADIUM (TEMPE, ARIZ.)

KICKOFF: 7:35 PM PT • GAME DURATION: 3:17



# **STANFORD**

10

C

3

)

\_



## #22 ARIZONA STATE

28

14

7

7

Qtr	Time	Team - Scoring Play	Plays-Yards	TOP	Score
1st	0:27	ASU - Ruiz 34 yd FG	8-66	1:57	STAN 0-ASU 3
1st	07:12	ASU - Daniels, J. 51 yd run (Zendejas PAT)	9-87	4:20	STAN 0-ASU 7
1st	04:09	STAN - Higgins 6 yd pass from McKee (Kenney PAT)	7-75	3:03	STAN 7-ASU 7
1st	01:05	ASU - White, R. 5 yd run (Zendejas PAT)	7-75	3:04	STAN 7-ASU 14
2nd	10:24	ASU - Badger 22 yd run (Zendejas PAT)	6-80	2:14	STAN 7-ASU 21
3rd	07:32	STAN - Sanborn 32 yd field goal	9-46	4:26	STAN 10-ASU 21
3rd	02:38	ASU - Pierce 27 yd interception return (Zendejas PAT	¯)		STAN 10-ASU 28

	Stanford	Arizona State
FIRST DOWNS	20	21
RUSHES-YARDS (NET)	20-9	44-255
PASSING YDS (NET)	356	175
Passes Att-Comp-Int	27-45-3	14-23-0
TOTAL OFFENSE PLAYS-YARDS	65-365	67-430
Fumble Returns-Yards	1-0	0-0
Punt Returns-Yards	1-15	0-0
Kickoff Returns-Yards	0-0	0-0
Interception Returns-Yards	0-0	3-28
Punts (Number-Avg)	4-30.8	3-31.3
Fumbles-Lost	1-0	1-1
Penalties-Yards	4-40	5-53
Possession Time	28:06	31:54
Third-Down Conversions	5 of 14	7 of 13
Fourth-Down Conversions	1 of 3	1 of 2
Red-Zone Scores-Chances	2-2	1-3
Sacks By: Number-Yards	2-5	5-31

#### RUSHING

Stanford-Peat, Nathaniel 7-32; Jones, Austin 7-13; McKee, Tanner 6-minus 32 Arizona St.-White,Rachaad 13-96; Daniels,Jayden 13-76; Trayanum,DeaMon 9-50; Badger,Elijhah 1-22; Ngata,Daniyel 5-21; TEAM 3-minus 10.

#### PASSING

Stanford-McKee, Tanner 27-45-3-356 Arizona St.-Daniels, Jayden 14-23-0-175.

#### **RECEIVING**

RECEIVING: Stanford-Higgins, Elijah 7-110; Yurosek, Benjamin 6-118; Jones, Austin 5-43; Humphreys, John 4-47; Filkins, Casey 2-5; Symonds, Jay 1-21; Starr, Silas 1-8; Peat, Nathaniel 1-4 Arizona St.-Hodges, Curtis 4-76; Bunkley-Shelton 4-37; Pearsall, Ricky 2-17; Johnson, Andre 1-20; Badger, Elijhah 1-19; Thompson, Bryan 1-5; White, Rachaad 1-1.

#### INTERCEPTIONS

Arizona St.-Markham, Keon 1-2; Jones, Jack 1-0; Clark, Jordan 1-0; Pierce, Deandre 0-26.

#### **FUMBLES**

Stanford-Jones, Austin 1-0 Arizona St.-Trayanum, DeaMon 1-1.

#### SACKS (UA-A)

Stanford-Mangum-Farrar, Jacob 1-0; Fisk, Tucker 1-0.

Arizona St.-Johnson, Tyler 2-0; Pierce, Deandre 1-0; Cooper, Anthonie 1-0; Norman-Lott, Oma 1-0.

#### TACKLES (UA-A)

Stanford-Reid, Gabe 7-3; Miezan, Ricky 3-3; Fox, Jordan 2-4; Kelly, Kyu Blu 5-0; Gilman, Alaka'i 4-1; Damuni, Levani 4-1; Williamson, Kendall 4-0; Fisk, Tucker 2-1; Booker, Thomas 1-2; Wade-Perry, Dalyn 1-2; Sinclair, Tristan 1-2; Wyrick, Jimmy 2-0; Herron, Stephen 1-1; Toomer, Nicolas 1-0; Kaufusi, Tangaloa 1-0; Slocum, Jaden 1-0; Mangum-Farrar, Jacob 1-0.

Arizona St.-Fields, Evan 4-3; Johnson, Tyler 4-1; Jones, Jack 4-0; Pierce, Deandre 4-0; Robertson, Merli 3-1; Davis, Timarcus 2-1; Norman-Lott, Oma 2-1; Hill, Tommi 2-1; Cooper, Anthonie 1-2; Gentry, Eric 1-2; Butler, Darien 1-2; Clark, Jordan 2-0; Lucas, Chase 1-1; Davidson, D.J. 1-1; Soelle, Kyle 0-2; Markham, Keon 1-0; Markham, Kejuan 1-0; Woods, Ed 1-0; Boyd III, Jean 1-0.

#### Stanford Falls to No. 22 Arizona State in Tempe

TEMPE, Ariz. (AP) -- The Cardinal dropped a Pac-12 Friday night showdown against No. 22 Arizona State, 28-10, at Sun Devil Stadium.

The Sun Devils (5-0, 3-0 Pac-12) racked up 255 yards and three touchdowns on the ground. Jayden Daniels provided the balance, throwing for 175 yards and running for 76 more, including a 51-yard touchdown.

Stanford (3-3, 2-2) had trouble stopping Arizona State's run game, falling behind early, limited to 9 yards rushing on 20 carries.

Tanner McKee threw for 356 yards and a touchdown, but had his first three interceptions of the season. Pierce scored in the third quarter after Jack Jones stepped in front of a receiver for an interception and lateralled just before hitting the ground.

Elijah Higgins tallied 110 yards on seven catches with a touchdown, while sophomore tight end Benjamin Yurosek added 118 yards of his own on six catches.

Both teams were coming off big wins.

Stanford took down Oregon 31-24 by sending the game to overtime with a touchdown on an untimed final play of regulation.

Arizona State picked up one of its biggest wins under coach Herm Edwards, knocking off then-No. 20 UCLA 42-23.

The Sun Devils kept rolling against the Cardinal with an onslaught of big plays.

Daniels scrambled through a hole up the middle, ran away from two Stanford defenders who collided and raced off for a 51-yard touchdown run on Arizona State's opening drive.

Raachad White scored on a 5-yard run, one play after leaping a defender for a 29-yard gain. The Sun Devils pulled off consecutive trick plays covering 54 yards, the second Elijhah Badger's 22-yard TD run on a reverse to lead 21-7 at halftime.

Arizona State's offense stagnated in the second half, but the defense came up with the big plays when it needed.

Stanford had some early success on offense and scored when McKee hit Elijah Higgins on a 6-yard corner fade. The Cardinal stalled after that and McKee threw his first interception of the season on a pass that caromed off two players' hands in the closing seconds of the first half.



## **GAME 7** OCT. 15, 2021



### MARTIN STADIUM (PULLMAN, WASH.)

KICKOFF: 4:32 PM PT • GAME DURATION: 3:22



# **STANFORD**



# WASHINGTON ST. 34

Qtr	Time	Team - Scoring Play	Plays-Yards	TOP	Score
1st	11:10	STAN - Yurosek 45 yd pass from McKee (Karty PAT)	7-75	3:50	STAN 7-WSU 0
1st	4:45	STAN - Karty 51 yd FG	5-15	1:10	STAN 10-WSU 0
1st	0:13	STAN - Karty 32 yd FG	8-33	3:36	STAN 13-WSU 0
2nd	13:24	WSU - Harris 32 yd pass from de Laura (Janikowski PA	AT) 3-70	1:49	STAN 13-WSU 7
2nd	9:21	WSU - Jackson Jr. 31 yd pass from de Laura (Janikowski PAT blocke	ed) 6-55	2:58	STAN 13-WSU 13
2nd	3:07	WSU - Stribling 10 yd pass from de Laura (Janikowski PA	NT) 1-10	0:07	STAN 13-WSU 20
2nd	0:39	STAN - Karty 31 yd FG	8-62	2:28	STAN 16-WSU 20
3rd	4:34	WSU - Borghi 2 yd rush (Janikowski PAT)	7-66	3:29	STAN 16-WSU 27
4th	14:06	STAN - McKee 1 yd rush (McKee rush GOOD)	9-74	5:23	STAN 24-WSU 27
4th	7:32	STAN - Jones 8 yd pass from McKee (Karty PAT)	11-85	5:28	STAN 31-WSU 27
4th	1:30	WSU- Borghi 2 yd rush (Janikowski PAT)	6-70	1:56	STAN 31-WSU 34

	Stanford	<b>Washington State</b>
FIRST DOWNS	20	19
RUSHES-YARDS (NET)	35-76	27-100
PASSING YDS (NET)	273	289
Passes Att-Comp-Int	32-23-0	30-17-0
TOTAL OFFENSE PLAYS-YARDS	67-349	57-389
Fumble Returns-Yards	0-0	0-0
Punt Returns-Yards	1-19	1-6
Kickoff Returns-Yards	4-91	2-30
Interception Returns-Yards	0-0	0-0
Punts (Number-Avg)	4-36.2	4-44.8
Fumbles-Lost	2-2	0-0
Penalties-Yards	8-60	8-107
Possession Time	32:59	27:01
Third-Down Conversions	5 of 13	3 of 10
Fourth-Down Conversions	0 of 0	0 of 2
Red-Zone Scores-Chances	4-4	3-4
Sacks By: Number-Yards	1-19	4-17

#### RUSHING

Stanford-Peat, Nathaniel 10-27; Jones, Austin 11-23; McKee, Tanner 11-12; Yurosek, Benjamin 1-11; Filkins, Casey 2-3

Washington St.-Borghi, Max

17-89; McIntosh, Deon 5-22; Victor, Lincoln 2-3; TEAM 1-minus 2; de Laura, Jayden 2-minus 12.

#### PASSING

Stanford-McKee, Tanner 23-32-0-273 Washington St.-de Laura, Jayden 17-30-0-289.

#### RECEIVING

Stanford-Jones, Austin 9-75; Yurosek, Benjamin 5-99; Higgins, Elijah 4-27; Farrell, Bryce 3-53; Starr, Silas

Washington St.-Harris, Travell 5-71; Victor, Lincoln 2-73; Jackson, Jr., Ca 2-72; Hobert, Joey 2-29; Stribling, De'Zh 2-27; McIntosh, Deon 2-18; Borghi, Max 2-minus 1

#### INTERCEPTIONS

Stanford-None

Washington State- None

#### **FUMBLES**

Stanford-McKee, Tanner 1-1; Peat, Nathaniel 1-1 Washington St.-None

#### SACKS (UA-A)

Stanford-Damuni, Levani 1-0.

Washington St.-Roff, Quinn 1-0; Stone, Jr., Ron 1-0; Pule, Antonio 1-0; Jackson, Brennan 1-0.

TACKLES (UA-A): Stanford-Damuni, Levani 5-7; Miezan, Ricky 3-5; Williamson, Kendall 4-2; Kelly, Kyu Blu 3-3; Booker, Thomas 3-1; Fox, Jordan 2-1; Wyrick, Jimmy 2-1; Manley, Zahran 1-1; Wade-Perry, Dalyn 1-0; Johnson, Ryan 1-0; Toomer, Nicolas 1-0; Heimuli, Houston 1-0; Jorgensen, Spencer 1-0; Reid, Gabe 0-1. Washington St.-Rogers, Justus 5-3; Stone, Jr., Ron 5-2; Jackson, Brennan 3-3; Thornton, Kyle 2-4; Langford, Derric 4-1; Hicks III, Georg 3-1; Isom, Daniel 2-2; Marsh, Armani 2-2; Hill, Tyrone 1-3; Pule, Antonio 3-0; Brown,Travion 2-1; Mauigoa,Francis 2-0; Watson,Jaylen 2-0; Roff,Quinn 2-0; Wilson,Ben 1-1; Crowder, Ahmir 1-0; Smith-Wade, Chau 1-0; Edson, Andrew 1-0; Woods, Jahad 1-0; Hobert, Joey 0-1; Echevarria, Jesu 0-1; Mujahid, Amir 0-1; Victor, Lincoln 0-1; Mejia, Christian 0-1.

#### Cardinal Comes Up Short in Pullman

PULLMAN, Wash. (AP) -- The Cardinal mounted a second-half comeback in Pullman, but Max Borghi scored on a 2-yard run with 1:30 left in the game as Washington State overcame Stanford 34-31 on Saturday.

Borghi's winning score was set up by a 41-yard pass reception by Calvin Jackson Jr. Borghi finished with 89 yards rushing and two touchdowns.

Quarterback Jayden de Laura threw for 289 yards and three touchdowns for Washington State (4-3, 3-2 Pac-12), which won its third straight game and holds a five-game winning streak against Stanford.

Austin Jones and Benjamin Yurosek caught touchdown passes for Stanford (3-4, 2-3), while Joshua Karty kicked three field goals.

Quarterback Tanner McKee fired a 45-yard touchdown pass to Yurosek on Stanford's first possession. Karty added a pair of field goals as Stanford jumped to a 13-0 first quarter lead.

The Cougars came to life in the second quarter, as de Laura threw touchdown passes of 32 yards to Travell Harris, 31 yards to Jackson and 10 yards to De'Zhaun Stribling for a 20-13 lead.

Borghi powered over from the 2 late in the third quarter to lift WSU to a 27-16 lead.

But the Cardinal replied with a 74-yard drive. McKee pushed into the end zone from the 1 early in the fourth, then ran in the two-point conversion to cut Washington State's lead to 27-24.

After a Washington State punt, Stanford drove 85 yards and took a 31-27 lead on McKee's 8-yard scoring pass to Jones with 7:32 left in the game.

Washington State got the ball back on its 30 with 3:26 left. De Laura marched them down the field and Borghi scored the winning points with 1:30 left.

The Cardinal has a bye next Saturday before hosting Washington on Oct. 30.



## **GAME 8** OCT. 30, 2021



### STANFORD STADIUM (STANFORD, CALIF.)

KICKOFF: 7:40 P.M. PT • GAME DURATION: 3:18



Qtr	Time	Team - Scoring Play	Plays-Yards	TOP	Score
1st	7:56	STAN - Karty 35 yd FG	13-58	7:04	STAN 3- UW 0
2nd	14:07	UW - Henry 24 yd FG	12-57	5:39	STAN 3-UW 3
2nd	6:49	UW - Henry 37 yd FG	8-50	4:37	STAN 3-UW 6
2nd	0:00	UW - Henry 32 yd FG	13-81	3:00	STAN 3-UW 9
3rd	5:17	UW - Henry 35 yd FG	6-18	2:37	STAN 3-UW 12
4th	12:52	STAN - McKee 1 yd run (Karty PAT)	16-75	7:25	STAN 10-UW 12
4th	7:05	STAN - Karty 43 yd FG	8-29	3:25	STAN 13-UW 12
4th	0:21	UW - McMillan 20 yd pass from Morris (Jackson rush	8-67	2:30	STAN 13-UW 20

	Stanford	Washington
FIRST DOWNS	21	17
RUSHES-YARDS (NET)	42-229	28-67
PASSING YDS (NET)	146	194
Passes Att-Comp-Int	25-17-0	32-21-2
TOTAL OFFENSE PLAYS-YARDS	67-375	60-261
Fumble Returns-Yards	0-0	0-0
Punt Returns-Yards	0-0	3-31
Kickoff Returns-Yards	0-0	2-62
Interception Returns-Yards	2-25	0-0
Punts (Number-Avg)	3-43.0	4-35.5
Fumbles-Lost	1-0	1-1
Penalties-Yards	4-33	4-25
Possession Time	30:10	29:50
Third-Down Conversions	5 of 13	4 of 12
Fourth-Down Conversions	0 of 2	0 of 0
Red-Zone Scores-Chances	5-5	2-3
Sacks By: Number-Yards	4-18	0-0

#### RUSHING

Stanford-Jones, Austin 16-62; Peat, Nathaniel 4-13; Sanders, Isaiah 2-8; Smith, E.J. 1-3; McKee, Tanner 5-minus 19.

Washington-McGrew, Sean 19-114; Davis, Cameron 18-99; Bynum, Terrell 1-8; Morris, Dylan 2-7; Forward, Javon 1-2; TEAM 1-minus 1.

#### PASSING

Stanford-McKee, Tanner 21-32-2-194 Washington-Morris, Dylan 17-25-0-146

#### RECEIVING

Stanford-Yurosek, Benjamin 6-93; Higgins, Elijah 4-39; Smith, E.J. 4-17; Jones, Austin 2-20; Ungar, Lukas 2-13; Farrell, Bryce 2-1; Heimuli, Houston 1-11

Washington-McMillan, Jalen 6-84; Odunze, Rome 6-37; Otton, Cade 2-13; McGrew, Sean 1-5; Davis, Cameron 1-4; Culp, Devin 1-3

#### INTERCEPTIONS

Washington-Sirmon, Jackson 1-20; Radley-Hiles, Br 1-5

#### **FUMBLES**

Washington-Otton,Cade 1-0. Stanford-McKee, Tanner 1-1

#### SACKS (UA-A)

Washington-Tunuufi,Voi 2-0; Bruener,Carson 1-1; McDonald,Cooper 0-1

#### TACKLES (UA-A)

Stanford-Damuni, Levani 5-7; Williams, Noah 5-3; Kelly, Kyu Blu 4-2; Booker, Thomas 3-3; Miezan, Ricky 3-3; Reid, Gabe 3-3; Williamson, Kendall 2-4; Sinclair, Tristan 3-2; Johnson, Ryan 2-1; Toomer, Nicolas 2-1; Wade-Perry, Dalyn 2-1; Fox, Jordan 2-1; Slocum, Jaden 1-0; Farrell, Bryce 1-0; Herron, Stephen 0-1; Fisk, Tucker 0-1; Keneley, Lance 0-1; Phillips, Tobin 0-1; Wyrick, Jimmy 0-1 Washington-Bruener, Carson 11-5; Sirmon, Jackson 5-2; Hampton, Dominiq 5-0; Tafisi, MJ 3-1; Tunuufi, Voi 3-0; Radley-Hiles, Br 3-0; Letuligasenoa, T 2-1; McDonald, Cooper 2-1; McDuffie, Trent 1-2; Lolohea, Jordan 1-2; Taimani, Sam 1-1; Jackson, Giles 1-0; Powell, Mishael 1-0; Smalls, Sav'ell 1-0; Fautanu, Troy 1-0; Irvin, Julius 1-0; Racanelli, Sawye 1-0; Bandes, Jacob 0-1

#### Cardinal Falls to Huskies, 20-13

**STANFORD, Calif. (AP)** - Dylan Morris threw a 20-yard touchdown pass to Jalen McMillan with 21 seconds remaining, and Stanford fell in a Pac-12 North showdown to rivals Washington Saturday night on The Farm, 20-13.

Sean McGrew ran for 114 yards on 19 carries to pace Washington. Cameron Davis added 99 yards on 18 attempts to help the Huskies (3-2, 4-4 Pac-12) pile up a season-high 229 yards on the ground.

Peyton Henry matched his career-high with four field goals.

Stanford has lost three straight since knocking off then-No. 3 Oregon.

The Cardinal (2-4, 3-5) trailed most of the game before scoring 10 points in the fourth quarter to take a brief lead.

Quarterback Tanner McKee scored on a 1-yard dive and Joshua Karty kicked a 43-yard field goal that put

After Washington was called for a delay on the first play of its ensuing drive, the Huskies moved quickly downfield and appeared to be setting up for a field goal before Morris lofted a perfect throw to McMillan for the game-winning score.

Washington: The Huskies are feeling a lot better after their second consecutive comeback win. Morris made the game-winning throw but it was Washington's running game that made the difference. McGrew and Davis were unstoppable most of the night.

Stanford returns to Stanford Stadium to host Utah on Nov. 5.



## **GAME 9** NOV. 5, 2021



### STANFORD STADIUM (STANFORD, CALIF.)

KICKOFF: 7:40 P.M. PT • GAME DURATION: 3:00



Qtr	Time	Team - Scoring Play	Plays-Yards	TOP	Score
1st	10:57	UTAH - Thomas, Tavion 10 yd run (Redding, Jadon kid	ck) 9-65	4:03	STAN 0-UTAH 7
1st	06:15	UTAH - Thomas, Tavion 5 yd run (Redding, Jadon kick	() 6-68	2:33	STAN 0-UTAH 14
2nd	14:31	UTAH - Thomas, Tavion 58 yd run (Redding, Jadon kid	ck) 1-58	0:12	STAN 0-UTAH 21
2nd	06:37	UTAH - Thomas, Tavion 11 yd run (Redding, Jadon kid	ck) 10-90	4:17	STAN 0-UTAH 28
2nd	03:10	UTAH - Pledger,T.J. 96 yd run (Redding,Jadon kick)	1-96	0:16	STAN 0-UTAH 35
2nd	00:00	Redding, Jadon 29 yd field goal	9-52	1:07	STAN 0-UTAH 38
3rd	10:14	STAN - Sanders,I 4 yd run (Karty,J kick)	8-65	4:46	STAN 7-UTAH 38
4th	12:11	Lloyd, Devin 2 yd interception return (Redding, Jadon kick)			STAN 7-UTAH 45
4th	01:48	Bernard, Micah 11 yd run (Redding, Jadon kick)	9-65	5:18	STAN 7-UTAH 53

	Utah	Stanford
FIRST DOWNS	30	11
RUSHES-YARDS (NET)	46-441	31-83
PASSING YDS (NET)	140	85
Passes Att-Comp-Int	22-13-0	23-15-1
TOTAL OFFENSE PLAYS-YARDS	68-581	54-168
Fumble Returns-Yards	0-0	0-0
Punt Returns-Yards	4-42	0-0
Kickoff Returns-Yards	0-0	5-106
Interception Returns-Yards	1-2	0-0
Punts (Number-Avg)	1-40.0	7-46.3
Fumbles-Lost	2-1	1-1
Penalties-Yards	2-19	2-18
Possession Time	30:22	29:38
Third-Down Conversions	7 of 11	2 of 12
Fourth-Down Conversions	1 of 2	1 of 1
Red-Zone Scores-Chances	5-6	1-1
Sacks By: Number-Yards	5-24	0-0

#### RUSHING

Stanford- Smith, E.J. 7-54; Jones, Austin 9-33; Farrell, Bryce 1-8; Sanders, Isaiah 5-6; Peat, Nathaniel 3-1; West, Jack 6-minus 19

Utah Thomas, Tavion 20-177; Bernard, Micah 12-110; Pledger, T.J. 4-107; Curry, Chris 4-20; Covey, Britain 1-19; Jackson, Ja'Quin 1-10; Kuithe, Brant 1-minus 1; Rising, Cameron 3-minus 1

#### PASSING

Stanford- West, Jack 12-18-1-59; Sanders, Isaiah 2-3-0-29; Patu, Ari 1-2-0-minus 3 Utah- Rising, Cameron 13-22-0-140

#### RECEIVING

Stanford- Yurosek, Benjamin 4-42; Farrell, Bryce 3-minus 11; Wilson, Michael 2-22; Starr, Silas 2-15; Jones, Austin 2-6; Smith, E.J. 1-9; Symonds, Jay 1-2

Utah- Covey, Britain 3-23; Bernard, Micah 2-32; Vele, Devaughn 2-31; Enis, Solomon 2-29; Pledger, T.J. 2-9; Kuithe, Brant 1-9; Thomas, Tavion 1-7.

#### INTERCEPTIONS

Utah- Lloyd, Devin 1-2

#### FUMBLES

TEAM 1-0; Rising, Cameron 1-1 Stanford-West, Jack 1-1

#### SACKS (UA-A)

Utah- Fillinger, Van 1-0; Bishop, Cole 1-0; Tafua, Mika 1-0; Lloyd, Devin 1-0; Suguturaga, Miki 1-0

#### TACKLES (UA-A

Stanford- Damuni, Levani 7-1; Kelly, Kyu Blu 5-2; Mangum-Farrar, Jacob 4-3; Miezan, Ricky 4-3; Booker, Thomas 3-1; Williams, Noah 3-1; Reid, Gabe 3-0; Gilman, Alaka'i 2-1;T urner-Muhammad, S. 1-2; Williamson, Kendall 2-0; Herron, Stephen 1-1; Bonner, Ethan 1-1; Fox, Andres 1-1; Sinclair, Tristan 0-2; Franklin, Anthony 1-0; Phillips, Tobin 1-0; Keneley, Lance 1-0; Symonds, Jay 1-0; Peat, Nathaniel 1-0; Fox, Jordan 1-0; Fisk, Tucker 1-0; Wyrick, Jimmy 0-1; Johnson, Ryan 0-1; Kaufusi, Tangaloa 0-1 Utah- Lloyd, Devin 5-4; Tafua, Mika 4-2; Vaughn, Zemaiah 4-1; Sewell, Nephi 4-1; Bishop, Cole 2-3; Reid, Karene 3-1; Davis, Vonte 3-0; Elliss, Jonah 1-2; Phillips, Clark 2-0; Fillinger, Van 2-0; Furey, Hayden 1-1; Reeves, Bryson 0-2; Mata'afa, Andrew 1-0; Tafuna, Junior 1-0; McKinney, Brando 1-0; Rowan, Kyrese 1-0; Marks, Faybian 1-0; Latu, Kamo'i 1-0; Suguturaga, Miki 1-0; Vimahi, Aliki 1-0; Yassmin, Thomas 1-0; Reynolds, Trey 0-1

#### **Cardinal Falls to Utes**

STANFORD, Calif. (AP) - Stanford fell to Utah 52-7 on Friday night at Stanford Stadium.

The Cardinal (3-6, 2-5 Pac-12), which has lost four straight games, suffered its most lopsided loss since a 57-7 defeat to Notre Dame in 2003.

Playing without injured starting quarterback Tanner McKee, Stanford struggled offensively in totaling 168 yards overall.

The Cardinal's lone score came from Isaiah Sanders, who rushed for a four-yard touchdown with 10:14 remaining in the third quarter.

Sanders (2-3, 29 yards) and Jack West (12-18, 59 yards) shared guarterback duties in McKee's absence.

E.J. Smith finished with seven carries for 54 yards while Austin Jones rushed nine times for 33 yards.

Benjamin Yurosek finished with a team-high four catches for 42 yards.

Utah built a 38-0 halftime lead and was paced by Tavion Thomas, who ran for four first-half touchdowns on the way to 177 yards.

Stanford visits Oregon State next on Saturday, Nov. 13.



## **GAME 10** NOV. 13, 2021



### RESER STADIUM (CORVALLIS, ORE.)

KICKOFF: 2:40 P.M. PT • GAME DURATION: 3:04



# **STANFORD**



# OREGON STATE

Qtr	Time	Team - Scoring Play	Plays-Yards	TOP	Score
1st	6:30	Nolan 4 yd rush (Hayes PAT)	16-75	7:29	STAN 0-OSU 7
2nd	0:17	Colletto 2 yd rush (Hayes PAT)	10-63	3:28	STAN 0-OSU 14
3rd	13:24	Bradford 67 yd pass from Nolan (Hayes PAT)	3-75	1:36	STAN 0-OSU 21
3rd	10:24	Yurosek 8 yd pass from Patu (Karty PAT)	7-75	3:00	STAN 7-OSU 21
3rd	2:40	Baylor 6 yd rush (Hayes PAT)	12-80	5:06	STAN 7-OSU 28
4th	13:19	Quitoriano 5 yd pass from Nolan (Hayes PAT)	6-34	2:02	STAN 7-OSU 35
4th	6:25	Peat 18 yd rush (Karty PAT)	14-75	6:54	STAN 14-OSU 35

		Chamfand	Ouesan Chaha		
4th	6:25	Peat 18 yd rush (Karty PAT)	14-75	6:54	STAN 14-OSU 35
4th	13:19	Quitoriano 5 yd pass from Nolan (Hayes PAT)	6-34	2:02	STAN 7-OSU 35
3rd	2:40	Baylor 6 yd rush (Hayes PAT)	12-80	5:06	STAN 7-OSU 28
3rd	10:24	Yurosek 8 yd pass from Patu (Karty PAT)	7-75	3:00	STAN 7-OSU 21
3rd	13:24	Bradford 67 yd pass from Nolan (Hayes PAT)	3-75	1:36	STAN 0-OSU 21
2nd	0:17	Colletto 2 yd rush (Hayes PAT)	10-63	3:28	STAN 0-OSU 14
100	0.00	itolan i ya iash (nayesi in)	10 10	1.23	317111 0 000 1

	Stanford	Oregon State
FIRST DOWNS	15	28
RUSHES-YARDS (NET)	27-136	51-218
PASSING YDS (NET)	94	257
Passes Att-Comp-Int	22-10-2	25-19-0
TOTAL OFFENSE PLAYS-YARDS	49-230	76-475
Fumble Returns-Yards	0-0	0-0
Punt Returns-Yards	0-0	1-12
Kickoff Returns-Yards	1-36	0-0
Interception Returns-Yards	0-0	22
Punts (Number-Avg)	2-49.0	1-44.0
Fumbles-Lost	1-1	1-0
Penalties-Yards	7-58	6-55
Possession Time	23:13	36:47
Third-Down Conversions	4 of 11	10 of 15
Fourth-Down Conversions	2 of 2	2 of 3
Red-Zone Scores-Chances	2-2	4-5
Sacks By: Number-Yards	0-0	0-0

#### RUSHING

Stanford-Sanders, Isaiah 9-37; Jones, Austin 10-36; Peat, Nathaniel4-35; Patu, Ari 3-31; Plautz, Dylan

Oregon St.-Baylor,B.J. 23-80; Fenwick,Deshaun 6-50; Lowe,Trey 9-47; Nolan,Chance 7-29; Colletto,Jack 3-8; Gould, Anthony 1-4; Harrison, Tre'Sh 1-1; TEAM 1-minus 1

#### **PASSING**

Stanford-Patu, Ari 7-14-1-51; Plautz, Dylan 2-5-1-26; Sanders, Isaiah 1-3-0-17 Oregon St.-Nolan, Chance 19-25-0-257

#### RECEIVING

Stanford-Wilson, Michael 5-50; Yurosek, Benjamin 2-27; Peat, Nathaniel 2-9; Jones, Austin 1-8 Oregon St.-Harrison, Tre'Sh 5-55; Bradford, Trevon 3-80; Flemings, Champ 3-39; Quitoriano, Teag 3-31; Fenwick, Deshaun 2-14; Beason, Zeriah 1-19; Baylor, B.J. 1-13; Lowe, Trey 1-6

#### INTERCEPTIONS

Oregon St.-Wright, Rejzohn 1-0; Grant, Jaydon 1-minus 2

#### **FUMBLES**

Stanford-Jones, Austin 1-1 Oregon St.-Quitoriano, Teag 1-0

### SACKS (UA-A)

None

#### TACKLES (UA-A)

Kendall 6-1; Bonner, Ethan 5-1; Toomer, Nicolas 3-3; Sinclair, Tristan 4-1; Turner-Muhammad, S. 2-1; Wyrick, Jimmy 2-1; Wade-Perry, Dalyn 1-2; Damuni, Levani 1-2; Kaufusi, Tangaloa 1-1; Gilman, Alaka'i 1-1; Jorgensen, Spencer 0-2; Fox, Andres 0-2; Heimuli, Houston 1-0; Farrell, Bryce 1-0; Johnson, Ryan 0-1; Keneley, Lance 0-1; DiCosmo, Aeneas 0-1; Fox, Jordan 0-1; Franklin, Anthony 0-1 Oregon St.-Speights, Omar 3-6; Roberts, Avery 1-7; Oladapo, Kitan 4-2; Arnold, Akili 2-4; Grant, Jaydon 1-3; Hughes-Murray, A 2-1; Rawls, James 1-2; Wright, Rejzohn 1-2; Schad, Keonte 1-2; Sandberg, Simon 1-1;

Stanford-Mangum-Farrar, Jacob 4-8; Booker, Thomas 4-5; Williams, Noah 2-7; Reid, Gabe 5-3; Williamson,

#### **Cardinal Falls to Beavers in Corvallis**

Sharp, Riley 0-2; Mascarenas, East 0-1; Skelton, Alexand 0-1; Hayes, Everett 0-1; Austin, Alex 0-1

CORVALLIS, Ore. (AP) -- Chance Nolan passed for 257 yards and two touchdowns, and ran for a score, leading Oregon State to a 35-14 win over Stanford on Saturday.

Nolan completed 19 of 25 passes, including a 67-yard touchdown to Trevon Bradford that increased the lead to 21-0 early in the third quarter.

Injuries have taken a toll on Stanford (3-7, 2-6), which has lost five games in a row.

Freshman Ari Patu struggled to get the Cardinal's passing game going in his first career start, completing 7 of 14 for 51 yards with a touchdown and interception before leaving midway through the third quarter with an undisclosed injury. Stanford used three quarterbacks in the game.

Oregon State opened the scoring in the first quarter on Nolan's 4-yard touchdown run, culminating a 16-play, 74-yard drive.

Jack Colletto's 2-vard touchdown run on a direct snap with 17 seconds left in the first half gave the Beavers a 14-0 advantage at the break. Stanford managed just 74 total yards in the opening half and its best drive ended on a blocked field goal attempt from 55 yards.

Oregon State increased its lead on 21-0 early in the third quarter when Bradford turned a short pass into a 67-yard touchdown.

Stanford answered with its best drive of the game. Patu completed an 8-yard touchdown pass to tight end Benjamin Yurosek on fourth and 2, cutting the lead to 21-7.

B.J. Baylor's 6-yard touchdown run late in the third quarter, and a 5-yard touchdown pass to tight end Teagan Quitoriano early in the third quarter gave Oregon State a 35-7 lead.

Nathaniel Peat scored on a rush from 18 yards out to bring the game to its final score of 35-14.

The Cardinal hosts California next Saturday.



## **GAME 11** NOV. 20, 2021



### STANFORD STADIUM (STANFORD, CALIF.)

KICKOFF: 4:10 PM PT • GAME DURATION: 3:25



Qtr	Time	Team - Scoring Play	Plays-Yards	TOP	Score :
		Clark 84 yd pass from Garbers (Longhetto PAT)	4-95	2:04	STAN 0-CAL 7
2nd	5:38	Brooks 1 yd pass from Garbers (Longhetto PAT)	11-80	5:21	STAN 0-CAL 14
2nd	0:00	Karty 32 yd FG	6-41	0:34	STAN 3-CAL 14
3rd	11:05	Longhetto 24 yd FG	9-69	3:55	STAN 3-CAL 17
3rd	4:40	Longhetto 34 yd FG	6-81	3:47	STAN 3-CAL 20
3rd	1:26	Dancy 76 yd run (Longhetto PAT)	2-80	0:53	STAN 3-CAL 27
4th	12:48	Austin Jones 1 yd run (McKee pass to Humphreys good	d) 13-80	3:33	STAN 11-CAL 27
4th	10:30	Dancy 2 yd run (Longhetto PAT)	4-39	2:15	STAN 11-CAL 34
4th	5:00	Street 5 yd run (Longhetto PAT)	8-60	4:39	STAN 11-CAL 41

	California	Stanford
FIRST DOWNS	22	21
RUSHES-YARDS (NET)	34-352	26-43
PASSING YDS (NET)	284	239
Passes Att-Comp-Int	29-19-1	43-26-2
TOTAL OFFENSE PLAYS-YARDS	63-636	69-282
Fumble Returns-Yards	0-0	0-0
Punt Returns-Yards	1-0	0-0
Kickoff Returns-Yards	0-0	8-128
Interception Returns-Yards	2-4	1-20
Punts (Number-Avg)	1-36.0	5-45.4
Fumbles-Lost	1-1	0-0
Penalties-Yards	8-97	6-40
Possession Time	31:43	28:17
Third-Down Conversions	6 of 12	4 of 12
Fourth-Down Conversions	1 of 2	1 of 3
Red-Zone Scores-Chances	5-6	2-4
Sacks By: Number-Yards	3-10	1-4

#### RUSHING

Stanford-Jones, Austin 10-28; Peat, Nathaniel 6-19; Smith, E.J. 4-6; McKee, Tanner 6-minus 10 California-Brooks, Christop 13-131; Dancy, Marcel 4-92; Garbers, Chase 7-59; Remigio, Nikko 1-27; Street, Chris 4-24; Brooks, DeCarlos 1-10; Stredick, Ashton 2-8; Moore, Damien 1-5; Rowell, Robby 1-minus 4

#### **PASSING**

Stanford-McKee, Tanner 26-43-2-239

California-Garbers,Chase 18-27-1-250; Dancy,Marcel 0-1-0-0; Crawford,Kekoa 1-1-0-34; Rowell,Robby 0-0-0-0

#### RECEIVING

Stanford-Wilson, Michael 6-61; Yurosek, Benjamin 5-64; Higgins, Elijah 5-42; Humphreys, John 4-35; Jones, Austin 2-10; Archer, Bradley 1-13; Starr, Silas 1-12; Farrell, Bryce 1-3; Smith, E.J. 1-minus 1 California-Remigio, Nikko 4-16; Clark, Trevon 3-135; Crawford, Kekoa 3-41; Tonges, Jake 3-30; Brooks, Christop 2-2; Young, Monroe 1-30; Reinwald, Gavin 1-13; Latu, Keleki 1-12; Dancy, Marcel 1-5

#### INTERCEPTIONS

Stanford-McGill, Jonathan 1-20 California-Gamble, Collin 1-4; Hearns III, Lu-M 1-0

#### FUMBLES

California-Moore, Damien 1-1.

#### SACKS (UA-A)

Stanford- Stanford-Fox, Andres 0-1; DiCosmo, Aeneas 0-1 California- Goode, Cameron 1-1; Bimage, Marqez 0-1

#### TACKLES (UA-A)

Stanford- Bonner, Ethan 6-2; McGill, Jonathan 3-3; Damuni, Levani 5-0; Williamson, Kendall 4-1; Reid, Gabe 4-1; Williams, Noah 3-2; Kelly, Kyu Blu 2-1; Mangum-Farrar, Jacob 1-2; Miezan, Ricky 2-0; Booker, Thomas 1-1; Wyrick, Jimmy 1-1; Kaufusi, Tangaloa 1-1; Fisk, Tucker 1-0; Sinclair, Tristan 1-0; Wade-Perry, Dalyn 1-0; Farrell, Bryce 1-0; Turner-Muhammad, S. 1-0; Fox, Jordan 0-1; DiCosmo, Aeneas 0-1; Fox, Andres 0-1

California-Rutchena,Nate 10-1; Hicks,Elijah 5-1; Iosefa,Muelu 4-0; Scott,Daniel 3-1; Drayden,Josh 3-1; Hearns III,Lu-M 3-0; Goode,Cameron 2-1; Gamble,Collin 2-1; Bimage,Marqez 1-2; Smith,Branden 2-0; Puskas,Ryan 2-0; Young,Isaiah 2-0; Tattersall,Evan 2-0; Alftin,Nick 1-1; Mojarro,Elijah 0-2; Woodie III,Raym 0-2; Coleman,Ben 1-0; Correia,Ricky 1-0; Saunders,Ethan 1-0; Paster,Trey 1-0; Patu,Orin 1-0; Sturdivant,J. Mi 1-0; Tevis,JH 1-0; Longhetto,Dario 0-1

#### **Cardinal Falls to Cal**

**STANFORD, Calif.** - Stanford fell to California, 41-11, in the 124th Big Game between the two schools Saturday evening.

Chase Garbers was one of more than 20 players from Cal (4-6, 3-4 Pac-12) to miss the game at Arizona two weeks ago following a positive COVID-19 test. The Golden Bears had more than 40 positive tests in all for the program, leading to last week's game against Southern California to be postponed.

But nearly all of those players were back on Saturday for the Big Game and Cal took control over Stanford (3-8, 2-7) with 636 yards of offense, including 352 on the ground.

Garbers delivered the biggest play with an 84-yard TD pass to Trevon Young to open the scoring in the second quarter. That broke the record for longest pass in the Stanford/Cal series, eclipsing the 82-yarder Brian Johnson threw to Walter Batson for Stanford in 1987.

Garbers added a 1-yard TD pass to Christopher Brooks later in the half to deliver Cal just its second win in the past 11 Big Games. Garbers ran and threw for a score two years ago in a 24-20 win at Stanford Stadium that was the Bears' only other win in the past 11 games against Stanford (3-8, 2-7).

The Cardinal has dropped six straight games overall for their longest skid since losing their first nine games in 2006 under coach Walt Harris.

Even the return of Tanner McKee made little difference for Stanford. He missed the past two games when the Cardinal were outscored by 66 points in losses to Utah and Oregon State and struggled to get much going on offense.

Stanford was gashed again by big plays, allowing a 75-yard run to Brooks and a 76-yard TD run to Marcel Dancy in the third quarter. The Cardinal have allowed five TDs from scrimmage of more than 50 yards in the past three games.

Stanford hosts Notre Dame on Saturday to close out the 2021 season.



### **GAME 12** NOV. 27, 2021



### STANFORD STADIUM (STANFORD, CALIF.)

KICKOFF: 1:04 PM PT • GAME DURATION: 3:29



Qtr	Time	Team - Scoring Play	Plays-Yards	TOP	Score
1st	9:39	ND - Lenzy 16 yd pass from Coan (Doerer PAT)	5-74	3:00	STAN 0-ND 7
2nd	14:30	ND - Tackas 2 yd pass from Coan (Doerer PAT)	9-69	3:40	STAN 0- ND 14
	11:27	ND - Doerer 36 yd FG	5-5	2:23	STAN 0-ND 17
	4:47	ND - Williams 1 yd run (Doerer PAT)	12-75	5:09	STAN 0-ND 24
3rd	13:06	STAN - Jones 5 yd run (Karty PAT)	2-13	0:39	STAN 7-ND 24
	11:31	ND - Coan 1 yd run (Doerer PAT)	4-75	1:35	STAN 7-ND 31
4th	14:33	ND - Buchner 33 yd run (Doerer PAT)	3-72	0:35	STAN 7-ND 38
	11:44	STAN - Yurosek 49 yd pass from McKee (Karty PAT)	6-75	2:49	STAN 14-ND 38
	0:58	ND - Williams 12 yd run (Doerer PAT)	9-77	5:26	STAN 14-ND 45
	13:06 11:31 14:33 11:44	STAN - Jones 5 yd run (Karty PAT) ND - Coan 1 yd run (Doerer PAT) ND - Buchner 33 yd run (Doerer PAT) STAN - Yurosek 49 yd pass from McKee (Karty PAT)	2-13 4-75 3-72 6-75	0:39 1:35 0:35 2:49	STAN 7-ND 24 STAN 7-ND 31 STAN 7-ND 38 STAN 14-ND 38

	Notre Dame	Stanford
FIRST DOWNS	27	11
RUSHES-YARDS (NET)	35-169	22-55
PASSING YDS (NET)	341	172
Passes Att-Comp-Int	27-36-1	20-25-0
TOTAL OFFENSE PLAYS-YARDS	71-510	47-227
Fumble Returns-Yards	0-0	0-0
Punt Returns-Yards	1-0	0-0
Kickoff Returns-Yards	1-0	3-72
Interception Returns-Yards	0-0	1-23
Punts (Number-Avg)	5-212	8-372
Fumbles-Lost	0-0	3-2
Penalties-Yards	4-35	9-64
Possession Time	34:10	25:50
Third-Down Conversions	2 of 11	3 of 11
Fourth-Down Conversions	1 of 1	0 of 0
Red-Zone Scores-Chances	6-6	1-1
Sacks By: Number-Yards	2-20	2-16

#### RUSHING

Stanford- Jones, Austin 9-35; Smith, E.J. 5-25; Sanders, Isaiah 1-10; Peat, Nathaniel 3-3; McKee, Tanner 4-minus 18

Notre Dame- Williams,Kyren 19-74; Buchner,Tyler 3-56; Tyree,Chris 5-44; Lenzy,Braden 1-12; Diggs,Logan 4-minus 2; Coan,Jack 3-minus 15

#### PASSING

Stanford- McKee, Tanner 20-25-0-172

Notre Dame- Coan, Jack 26-35-1-345; Buchner, Tyler 1-1-0-minus 4

#### RECEIVING

Stanford-Wilson, Michael 6-52; Yurosek, Benjamin 5-87; Farrell, Bryce 3-5; Jones, Austin 2-11; Higgins, Elijah 2-11; Smith, E.J. 1-6; Peat, Nathaniel 1-0

Notre Dame-Mayer, Michael 9-105; Austin, Kevin 6-125; Lenzy, Braden 4-49; Styles, Lorenzo 4-27; Williams, Kyren 2-20; Evans, Mitchell 1-13; Takacs, George 1-2

#### INTERCEPTIONS

Stanford- McGill, Jonathan 1-23

#### FUMBLES

Stanford-Wilson, Michael 2-1; McKee, Tanner 1-1

SACKS (UA-A)

#### TACKLES (UA-A)

Stanford- Damuni, Levani 5-4; Miezan, Ricky 5-4; McGill, Jonathan 7-0; Kelly, Kyu Blu 6-0; Williamson, Kendall 3-3; Reid, Gabe 1-4; Fox, Jordan 2-1; Sinclair, Tristan 2-1; Keneley, Lance 1-2; Fox, Andres 1-1; Bonner, Ethan 1-1; Turner-Muhammad, S. 1-1; Booker, Thomas 0-2; Mangum-Farrar, Jacob 0-2; Amritage, Aaron 1-0; Gilman, Alaka'i 0-1; Wyrick, Jimmy 0-1; Logan, Donjae 0-1; Franklin, Anthony 0-1; Kaufusi, Tangaloa 0-1; Johnson, Ryan 0-1

Notre Dame-Ademilola, Jayso 4-1; Bertrand, JD 4-1; Kiser, Jack 2-3; White, Drew 1-4; Hart, Cam 3-1; Botelho, Jordan 2-2; Ademilola, Justi 2-2; Lewis, Clarence 3-0; Watts, Xavier 2-1; Griffith, Housto 2-1; Pryor, Isaiah 2-0; Mills, Rylie 1-1; Ehrensberger, Al 0-2; Williams, Kyren 1-0; Osafo-Mensah, Na 1-0; Henderson, Ramon 0-1; Bauer, Bo 0-1; Foskey, Isaiah 0-1; Brown, DJ 0-1; Lacey, Jacob 0-1; Hinish, Kurt 0-1; Bracy, TaRiq 0-1

#### **Stanford Drops Season Finale**

**STANFORD, Calif.** - Stanford closed out its 2021 campaign Saturday evening at Stanford Stadium, falling to No. 6 Notre Dame 45-14, in the annual meeting for the Legends Trophy.

Jack Coan threw two touchdown passes and ran for another score as Notre Dame kept its playoff hopes alive. The Fighting Irish (11-1, No. 6 CFP) won their final seven games following a home loss to Cincinnati but will likely need some help next week to get into the College Football Playoff for the third time in the past four seasons.

Stanford (3-9) was bidding for its third top-15 win of the season, having already defeated No. 14 USC and No. 3 Oregon. However, the Cardinal lost its seventh straight game to end the season.

Notre Dame built a 24-0 halftime lead following Kyren Williams' 1-yard touchdown rush with 4:47 in the second quarter.

Jonathan McGill intercepted Coan's pass on the first drive of the second half to set up a 13-yard drive, capped by Austin Jones' 5-yard run to make it 24-7.

The Irish moved ahead 38-7 before Tanner McKee connected with Benjamin Yurosek for a 49-yard passing touchdown with 11:44 remaining in the fourth quarter.

McKee completed 20-of-25 passes for 172 yards. Jones carried nine times for 37 yards while Michael Wilson caught six passes for 52 yards and Yurosek hauled in five receptions for 87 yards.



# **STANFORD** YEAR-BY-YEAR RECORDS



		(	Overal	l		Pac-12		onferen	ce Po	ints				Overal	l		Pac-12	C	onferen	e Po	oints
Season	Coach	W	L	T	W	L	Т		Stanford		Season	Coach	W	L	Т	W	L	Т		Stanford	
1891		3	1	0	-	-	-	-	52	26	1957	Charles A. Taylor	6	4	0	4	3	0	5th	227	158
1892	Walter Camp	1	0	2	-	-	-	-	44	29	1958	Jack C. Curtice	2	8	0	2	5	0	7th	93	226
1893	C.D. "Pop" Bliss	8	0	1	-	-	-	-	284	17	1959	Jack C. Curtice	3	7	0	0	4	0	5th	232	261
1894	Walter Camp	6	3	0	-	-	-	-	100	52	1960	Jack C. Curtice	0	10	0	0	4	0	5th	111	254
1895	Walter Camp	4	0	1	-	-	-	-	34	8	1961	Jack C. Curtice	4	6	0	1	3	0	t-4th	105	163
1896	H.P. Cross	2	1	1	-	-	-	-	30	4	1962	Jack C. Curtice	5	5	0	2	3	0	4th	124	174
1897	G.H. Brooke	4	1	0	-	-	-	-	54	26	1963	John Ralston	3	7	0	1	4	0	6th	154	199
1898	H.P. Cross	5	3	1	-	-	-	-	93	62	1964	John Ralston	5	5	0	3	4	0	5th	150	138
1899	Burr Chamberlain	2	5	2	-	-	-	-	61	78	1965	John Ralston	6	3	1	2	3	0	t-5th	144	149
1900	Fielding H. Yost	7	2	1	-	-	-	-	154	20	1966	John Ralston	5	5	0	1	4	0	8th	149	146
1901	C.M. Fickert	3	2	2	-	-	-	-	34	57	1967	John Ralston	5	5	0	3	4	0	t-4th	157	179
1902	C.L. Clemans	6	1	0	-	-	-	-	111	37	1968	John Ralston	6	3	1	3	3	1	3rd	268	162
1903	James F. Lanagan	8	0	3	-	-	-	-	199	6	1969	John Ralston	7	2	1	5	1	1	t-2nd	349	172
1904	James F. Lanagan	7	2	1	-	-	-	-	206	10	1970	John Ralston	9	3	0	6	1	0	1st	343	206
1905	James F. Lanagan	8	0	0	-	-	-	-	138	13	1971	John Ralston	9	3	0	6	1	0	1st	261	135
1906 •	James F. Lanagan	6	2	1	-	-	-	-	87	29	1972	Jack Christiansen	6	5	0	2	5	0	t-6th	266	183
1907 •	James F. Lanagan	8	4	0	-	-	-	-	138	93	1973	Jack Christiansen	7	4	0	5 5	2	0	3rd	244	240
1908 •	James F. Lanagan	12	2	0	-	-	-	-	220	39	1974	Jack Christiansen	5	4	2	5	1 2	1	2nd	197	228
1909 •	George Presley	8	1	0	-	-	-	-	233 179	22	1975	Jack Christiansen	6	4	0	5 5	2	0	t-3rd 3rd	322	279
1910 • 1911 •	George Presley George Presley	7 10	3	0	-	-	-	-	235	25 60	1976 1977	Jack Christiansen Bill Walsh	6	5 3	0	5	2	0	t-2nd	239 285	284 279
	,	5	3	•	-	-	-	-				Bill Walsh	8	4		4	3	0			
1912 •	George Presley		3	1	-	-	-	-	88 214	42 149	1978 1979	Rod Dowhower	8 5	5	0	3	3	1	t-4th 6th	326	221 239
1913 • 1914 •	Floyd C. Brown	8	0	0	-	-	-	-	214	43	1979		6	5	0	3	3 4	0	t-6th	259 312	239 275
	Floyd C. Brown	10	0	1	-	-	-	-				Paul Wiggin	4	5 7	0	4	4	0			
1915 •	Floyd C. Brown	10	1	0	-	-	-	-	370	64 109	1981	Paul Wiggin	-	6	0	3	5	0	t-6th 7th	314	281
1916 • 1917 •	Floyd C. Brown	9	0	0	-	-	-		256 15	109	1982 1983	Paul Wiggin	5	10	0	1	5 7	0	10th	328 159	297 293
	Jim Wylie	1	U	U	-	-	-	-				Paul Wiggin					5	-			
1918 1919	Bob Evans	4	3	0	1	1	0	5th	130	46	1984 1985	Jack Elway	5	6 7	0	3	5 5	0	t-7th t-7th	239 245	279 313
1919	Walter Powell	4	3	0	1 2	1	0	2nd	82	65	1986	Jack Elway Jack Elway	8	4	0	5	3	0	t-4th	279	191
1921	C.E. Van Gent	4	2	2	1	1	1	3rd	100	97	1987	Jack Elway Jack Elway	5	6	0	4	4	0	t-6th	262	268
1921	Andrew Kerr	4	5	0	1	3	0	t-5th	63	96	1988	Jack Elway Jack Elway	3	6	2	1	5	2	9th	238	216
1923	Andrew Kerr	7	2	0	2	2	0	t-4th	284	46	1989	Dennis Green	3	8	0	3	5	0	t-7th	187	258
1923	Glenn "Pop" Warner	7	1	1	3	0	1	1st	179	69	1990	Dennis Green	5	6	0	4	4	0	t-6th	263	284
1924	Glenn "Pop" Warner	7	2	0	4	1	0	2nd	231	71	1991	Dennis Green	8	4	0	6	2	0	t-2nd	368	246
1926	Glenn "Pop" Warner	10	0	1	4	0	0	1st	268	73	1992	Bill Walsh	10	3	0	6	2	0	t-1st	320	196
1927	Glenn "Pop" Warner	8	2	1	4	0	1	t-1st	162	82	1993	Bill Walsh	4	7	0	2	6	0	t-8th	291	389
1928	Glenn "Pop" Warner	8	3	1	4	1	1	3rd	274	69	1993	Bill Walsh	3	7	1	2	6	0	t-8th	327	359
1929	Glenn "Pop" Warner	9	2	0	5	1	0	2nd	288	53	1995	Tyrone Willingham	7	4	1	5	3	0	4th	344	307
1930	Glenn "Pop" Warner	9	1	1	4	1	0	3rd	252	69	1996	Tyrone Willingham	7	5	0	5	3	0	3rd	247	229
1931	Glenn "Pop" Warner	7	2	2	2	2	1	6th	160	44	1997	Tyrone Willingham	5	6	0	3	5	0	t-7th	276	317
1932	Glenn "Pop" Warner	6	4	1	1	3	1	7th	171	58	1998	Tyrone Willingham	3	8	0	2	6	0	t-8th	261	365
1933	C.E. Thornhill	8	2	1	4	1	0	1st	131	43	1999	Tyrone Willingham	8	4	0	7	1	0	1st	418	364
1933	C.E. Thornhill	9	1	1	5	0	0	1st	224	43	2000	Tyrone Willingham	5	6	0	4	4	0	4th	261	294
1935	C.E. Thornhill	8	1	0	4	1	0	t-1st	121	13	2001	Tyrone Willingham	9	3	0	6	2	0	t-2nd	422	339
1936	C.E. Thornhill	2	5	2	2	3	2	5th	80	109	2002	Buddy Teevens	2	9	0	1	7	0	t-9th	225	377
1937	C.E. Thornhill	4	3	2	4	2	1	2nd	68	53	2002	Buddy Teevens	4	7	0	2	6	0	t-8th	186	324
1938	C.E. Thornhill	3	6	0	2	5	0	8th	67	92	2004	Buddy Teevens	4	7	0	2	6	0	t-8th	242	233
1939	C.E. Thornhill	1	7	1	0	6	1	9th	54	146	2005	Walt Harris	5	6	0	4	4	0	t-4th	269	337
1940	Clark Shaughnessy	10	0	0	7	0	0	1st	196	85	2006	Walt Harris	1	11	0	1	8	0	10th	127	377
1941	Clark Shaughnessy	6	3	0	4	3	0	4th	160	95	2007	Jim Harbaugh	4	8	0	3	6	0	t-7th	235	339
1942	Marchmont Schwartz	6	4	0	5	2	0	3rd	204	121	2008	Jim Harbaugh	5	7	0	4	5	0	t-6th	315	329
1943		-	_	-	-	-	-	-	-	-	2009	Jim Harbaugh	8	5	0	6	3	0	t-2nd	461	345
1944		_	_	_	_	_	_	_	_	_	2010	Jim Harbaugh	12	1	0	8	1	0	2nd	524	226
1945		_	_	_	_	_	_	_	_	_	2011	David Shaw	11	2	0	8	1	0	t-1st*	561	285
1946	Marchmont Schwartz	6	3	1	3	3	1	5th	222	148	2012	David Shaw	12	2	0	8	1	0	1st*	390	241
1947	Marchmont Schwartz	0	9	0	0	7	0	10th	72	214	2013	David Shaw	11	3	0	7	2	0	1st*	452	266
1948	Marchmont Schwartz	4	6	0	3	4	0	5th	164	159	2014	David Shaw	8	5	0	5	4	0	2nd*	353	213
1949	Marchmont Schwartz	7	3	1	4	2	0	t-3rd	366	121	2015	David Shaw	12	2	0	8	1	0	1st*	529	316
1950	Marchmont Schwartz	5	3	2	2	2	2	4th	188	123	2016	David Shaw	10	3	0	6	3	0	3rd*	342	265
1951	Charles A. Taylor	9	2	0	6	1	0	1st	229	181	2017	David Shaw	9	5	0	7	2	0	t-1st*	453	318
1952	Charles A. Taylor	5	5	0	2	5	0	t-6th	187	226	2018	David Shaw	9	4	0	6	3	0	3rd*	369	298
1953	Charles A. Taylor	6	3	1	5	1	1	2nd	246	148	2019	David Shaw	4	8	0	3	6	0	6th*	260	358
1954	Charles A. Taylor	4	6	0	2	4	0	4th	123	229	2020	David Shaw	4	2	0	4	2	0	3rd*	176	190
1955	Charles A. Taylor	6	3	1	3	2	1	3rd	198	135	2021	David Shaw	3	9	0	2	7	0	6th*	245	389
1956	Charles A. Taylor	4	6	0	3	4	0	6th	218	213	Totals	127 seasons	758		52		311	21		28,159	
	<b>,</b>											seasons   * Pac-12 Confer								•	,
											1										



## **COACHING RECORDS** & TOP SEASONS



Coach	Seasons	Years	Won	Lost	Tied	Pct.
No Coach	1891	1	3	1	0	.750
Walter Camp	1892, '94-95	3	11	3	3	.735
Pop Bliss	1893	1	8	0	1	.944
H.P. Cross	1896, '98	2	7	4	2	.615
G.H. Brooke	1897	1	4	1	0	.800
Burr Chamberlain	1899	1	2	5	2	.333
Fielding H. Yost	1900	1	7	2	1	.750
C.M. Fickert	1901	1	3	2	2	.571
C.L. Clemans	1902	1	6	1	0	.857
James F. Lanagan	1903-08	6	49	10	5	.804
George Presley	1909-12	4	30	8	1	.782
Floyd C. Brown	1913-16	4	37	4	1	.892
Jim Wylie	1917	1	1	0	0	1.000
Bob Evans	1919	1	4	3	0	.571
Walter Powell	1920	1	4	3	0	.571
C.E. Van Gent	1921	1	4	2	2	.625
Andrew Kerr	1922-23	2	11	7	0	.611
Glenn "Pop" Warner	1924-32	9	71	17	8	.781
C.E. Thornhill	1933-39	7	35	25	7	.574
Clark Shaughnessy	1940-41	2	16	3	0	.842
Marchmont Schwartz	1942, '46-50	6	28	28	4	.500
Charles A. Taylor	1951-57	7	40	29	2	.577
Jack C. Curtice	1958-62	5	14	36	0	.280
John Ralston	1963-71	9	55	36	3	.601
Jack Christiansen	1972-76	5	30	22	3	.573
Rod Dowhower	1979	1	5	5	1	.500
Paul Wiggin	1980-83	4	16	28	0	.364
Jack Elway	1984-88	5	25	29	2	.463
Dennis Green	1989-91	3	16	18	0	.471
Bill Walsh	1977-78, '92-94	5	34	24	1	.585
Tyrone Willingham	1995-2001	7	44	36	1	.549
Buddy Teevens	2002-04	3	10	23	0	.303
Walt Harris	2005-06	2	6	17	0	.261
Jim Harbaugh	2007-10	4	29	21	0	.580
David Shaw	2011-present	11	93	45	0	.674
Totals		127	758	497	52	.599

National	Champio	nships
----------	---------	--------

Season	Coach	Overall	League	Bowl
1926	Pop Warner	10-0-1	4-0-0	Rose
1940	Clark Shaughnessy	10-0-0	7-0-0	Rose

• The 1926 team was declared national champions by the Dickinson System, Helms Athletic Foundation, National Championship Foundation and Sagarin Ratings. Although Minnesota was declared national champions in the final 1940 Associated Press Poll, which was the best-known and most widely circulated poll of sportswriters and broadcasters in determining the national champion, Stanford was recognized as national champions by the Billingsley Report, Helms Athletic Foundation and Poling System.

#### **Conference Championships**

Season	Conference	Coach	Overall	League	Bowl
1924	Pacific Coast	Pop Warner	7-1-1	3-0-1	Rose
1926	Pacific Coast	Pop Warner	10-0-1	4-0-0	Rose
1927	Pacific Coast	Pop Warner	8-2-1	4-0-1 (tie)	Rose
1933	Pacific Coast	C.E. Thornhill	8-2-1	4-1-0 (tie)	Rose
1934	Pacific Coast	C.E. Thornhill	9-1-1	5-0-0	Rose
1935	Pacific Coast	C.E. Thornhill	8-1-0	4-1-0 (tie)	Rose
1940	Pacific Coast	Clark Shaughnessy	10-0-0	7-0-0	Rose
1951	Pacific Coast	Charles Taylor	9-2-0	6-1-0	Rose
1970	Pacific-8	John Ralston	9-3-0	6-1-0	Rose
1971	Pacific-8	John Ralston	9-3-0	6-1-0	Rose
1992	Pacific-10	Bill Walsh	10-3-0	6-2-0 (tie)	Blockbuste
1999	Pacific-10	Tyrone Willingham	8-4-0	7-1-0	Rose
2012	Pacific-12	David Shaw	12-2-0	8-1-0	Rose
2013	Pacific-12	David Shaw	11-3-0	7-2-0	Rose
2015	Pacific-12	David Shaw	12-2-0	8-1-0	Rose

Season	Record	Coach	Final AP Ranking
1905	8-0-0	James F. Lanagan	
1940	10-0-0	Clark Shaughnessy	2
1340	10-0-0	Clark Straughtlessy	2
Unbeaten			
1892	1-0-2	Walter Camp	
1893	8-0-1	Pop Bliss	
1895	4-0-1	Walter Camp	
1903	8-0-3	James F. Lanagan	
1926	10-0-1	Pop Warner	
12-Win Season	•		
2010	12-1-0	Jim Harbaugh	4
2012	12-2-0	David Shaw	7
2015	12-2-0	David Shaw	3
2020	22 2 0	24114 011411	· ·
11-Win Season			_
2011	11-2-0	David Shaw	7
2013	11-3-0	David Shaw	11
10-Win Season	•		
1926	10-0-1	Pop Warner	
1940	10-0-0	Clark Shaughnessy	2
1992	10-3-0	Bill Walsh	9
2016	10-3-0	David Shaw	12
Nine-Win Seas	one		
1929	9-2-0	Pop Warner	
1930	9-1-1	Pop Warner	
1934	9-1-1	C.E. Thornhill	
1951	9-2-0	Chuck Taylor	7
1970	9-3-0	John Ralston	8
1971	9-3-0	John Ralston	10
1977	9-3-0	Bill Walsh	15
2001	9-3-0	Tyrone Willingham	16
2017	9-5-0	David Shaw	20
2018	9-4-0	David Shaw	
One-Loss Seas	ons		
1891	3-1-0	None	<u></u>
1896	2-1-1	H.P. Cross	
1897	4-1-0	G.H. Brooke	
1902	6-1-0	C.L. Clemens	
1924	7-1-1	Pop Warner	
1930	9-1-1	Pop Warner	
1934	9-1-1	C.E. Thornhill	
1334			
1935	8-1-0	C.E. Thornhill	

<sup>•</sup> Figures do not include rugby years from 1906-17.





### **Rushing Attempts**

Gam	٩	
1.	45	Tyler Gaffneyvs. Oregon • 2013
2.	39	Tommy Vardellvs. California • 1991
3.	38	Brad Muster at UCLA • 1986
	38	Toby Gerhartvs. Oregon • 2009
5.	37	Brad Mustervs. Washington State • 1986
6.	36	Tyler Gaffneyvs. UCLA • 2013
7.	35	Stepfan Taylorvs. Oklahoma State • 2012
8.	34	Ernie Neversvs. Notre Dame • 1925
	34	Brad Musterat California • 1984
	34	J.R. Lemonvs. Arizona State • 2003
Seas	on	
1.	343	Toby Gerhart2009
2.	337	Christian McCaffrey
3.	330	Tyler Gaffney
4.	322	Stepfan Taylor
5.	263	Bryce Love
6.	260	Brad Muster
7.	253	Christian McCaffrey
8.	247	Tommy Vardell
9.	242	Stepfan Taylor
10.	228	Jon Volpe
Care	or	
1.	843	Stepfan Taylor
2.	730	Darrin Nelson
3.	703	Brad Muster
4.	671	Toby Gerhart
5.	632	Christian McCaffrey
6.	569	Bryce Love
7.	559	Mike Mitchell
7.	555	Kerry Carter
9.	540	Anthony Bookman

498 Brian Allen......1998-01

### **Rushing Yards**

Rusi	iing Yar	as
Gam	е	
1.	301	Bryce Lovevs. Arizona State • 2017
2.	284	Christian McCaffreyat Cal • 2016
3.	263	Bryce Lovevs. UCLA • 2017
4.	243	Christian McCaffreyvs. UCLA • 2015
5.	223	Toby Gerhartvs. Oregon • 2009
6.	220	Jon Volpe at Washington • 1988
7.	211	Darrin Nelsonvs. San Jose State • 1977
8.	209	Lou Valliat California • 1956
9.	207	Christian McCaffreyvs. USC • 2015
10.	206	Christian McCaffrey at Oregon State • 2015
11.	205	Toby Gerhartvs. Notre Dame • 2009
12.	204	Brad Musterat California • 1984
	204	Christian McCaffreyvs. Rice • 2016
14.	202	Darrin Nelsonat Washington State • 1980
15.	201	Ernie Caddellvs. Dartmouth • 1930
16.	200	Darrin Nelsonvs. Tulane • 1978
	200	Toby Gerhartvs. Washington • 2009
Seas	on	
1.	2,118	Bryce Love
2.	2,019	Christian McCaffrey2015
3.	1,871	Toby Gerhart2009
4.	1,709	Tyler Gaffney2013
5.	1,603	Christian McCaffrey2016

### 

00.0	٠.	
1.	4,300	Stepfan Taylor2009-12
2.	4,169	Darrin Nelson 1977-78, 80-81
3.	3,922	Christian McCaffrey2014-16
4.	3,866	Bryce Love2015-18
5.	3,522	Toby Gerhart2006-09
6.	3,010	Brad Muster1984-87
7.	2,672	Anthony Bookman1994-97
8.	2,550	Mike Mitchell
9.	2,500	Tyler Gaffney2009-11, 13
10.	2,253	Glyn Milburn
11.	2,162	Brian Allen1998-01
12.	2,079	Kerry Carter1999-02
13.	1,940	Anthony Kimble2005-08
14.	1,893	Tommy Vardell1988-91
15.	1,786	Bobby Grayson1933-35
16.	1,768	Ray Handley1963-65
17.	1,689	Vincent White1979-82
18.	1,676	Cameron Scarlett2016-19
19.	1,674	Jon Volpe1987-90
20.	1,636	Kenneth Tolon2001-04

#### Rushing Yards Per Attempt

10	n	2	1-	- 1

Seas	on (min	iimum 400 yards)	
1.	11.50	Dick Hyland (38-437)1	926

1. 22.5 Ethan Allen (4-90) .....vs. Arizona State • 1993

2.	8.24	Andrew Luck (55-453)	2010
3.	8.05	Bryce Love (263-2,118)	2017
4.	7.05	Bryce Love (111-783)	2016
5.	6.56	Anthony Bookman (122-800)	1997
6.	6.41	Pete Kmetovic (95-609)	1940
7.	6.344	Darrin Nelson (183-1,161)	1978
8.	6.335	Christian McCaffrey (253-1,603)	2016
9.	6.07	Tyler Gaffney (74-449)	2011
10.	5.99	Christian McCaffrey (337-2,019)	2015

#### Career (minimum 1.000 vards)

are	areer (minimum 1,000 yarus)				
1.	6.79	Bryce Love (569-3,866)	2015-18		
2.	6.21	Christian McCaffrey (632-3,922)	2014-16		
3.	5.90	Phil Moffatt (193-1,139)	1929-31		
4.	5.71	Darrin Nelson (730-4,169)	1977-81		
5.	5.26	Vincent White (321-1,689)	1979-82		
6.	5.25	Toby Gerhart (671-3,522)	2006-09		
7.	5.18	Bob White (234-1,211)	1948-50		
8.	5.14	Tyler Gaffney (486-2,500)	2009-11, 13		
9.	5.10	Stepfan Taylor (843-4,300)	2009-12		
LO.	5.02	Bubba Brown (215-1,080)	1968-69		

#### **Rushing Touchdowns**

#### Game

4	Darrin Nelson	at Oregon State • 1981
4	Tommy Vardell	at Notre Dame • 1990
4	Kerry Carter	vs. USC • 2000
4	Kerry Carter	at Oregon • 2001
4	Toby Gerhart	vs. Washington State • 2008
4	Toby Gerhart	vs. California • 2009
4	Stepfan Taylor	vs. Arizona • 2010
4	Remound Wright	at California • 2014
4	Christian McCaffrey	vs. UCLA • 2015

#### Season

1.	28	Toby Gerhart
2.	22	Tommy Vardell1991
3.	21	Tyler Gaffney2013
4.	19	Bryce Love2017
5.	15	Toby Gerhart2008
	15	Stepfan Taylor2010
7.	14	Tommy Vardell
8.	13	Brad Muster
	13	Stepfan Taylor2012
	13	Remound Wright2015
	13	Christian McCaffrey2016

#### Career

1.	44	Toby Gerhart2006-09	
2.	40	Stepfan Taylor2009-12	
3.	39	Tommy Vardell1988-91	
4.	33	Tyler Gaffney2009-11, 13	
5.	30	Bryce Love2015-18	
6.	28	Brad Muster1984-87	
7.	26	Remound Wright2012-15	
8.	24	Cameron Scarlett2016-19	
	24	Darrin Nelson	
	24	Kerry Carter1999-02	
11.	21	Mike Mitchell1993-97	
	21	Christian McCaffrey2014-16	





<b>100-</b> Seas	•	ishing Games
1.	12	Bryce Love
2.	11	Toby Gerhart2009
	11	Christian McCaffrey
4.	9	Tyler Gaffney2013
5.	8	Tommy Vardell
	8	Toby Gerhart2008
	8	Stepfan Taylor
	8	Christian McCaffrey
9.	7	Stepfan Taylor2010
10.	6	Stepfan Taylor
Care	er	
1.	21	Stepfan Taylor2009-12
2.	20	Toby Gerhart2006-09
3.	19	Christian McCaffrey2014-16
4.	16	Darrin Nelson1977-78, 80-81
	16	Bryce Love
6.	11	Anthony Bookman1994-97
7.	10	Brad Muster
	10	Tyler Gaffney2009-11, 13
9.	9	Mike Mitchell
10.	8	Tommy Vardell1988-91
	8	Glyn Milburn1990-92
Cons	ecutive	e 100-yard Rushing Games
1.	9	Christian McCaffrey
	9	Bryce Love
3.	7	Toby Gerhart
4.	5	Stepfan Taylor2010
	5	Tyler Gaffney2013
	5	Christian McCaffrey2016
7.	4	Darrin Nelson
	4	Tommy Vardell (twice)
	4	Toby Gerhart2008
Long	est Rus	sh
Gam	е	
1.	96	Bill Rogersvs. Oregon State • 1952
<b>Top</b> Seas		g Tandems
1.		Bryce Love (2,118)2017
2.	2,386	Cameron Scarlett (389) Christian McCaffrey (1,603)
۷.	2,500	Bryce Love (783)
3.	2,355	Christian McCaffrey (2,019)
4.	2,225	Toby Gerhart (1,871)2009
5.	2,064	Andrew Luck (354) Tyler Gaffney (1,709)
6.	1,853	Kevin Hogan (355)  Toby Gerhart (1,136)2008
7.	1,842	Anthony Kimble (717)  Tommy Vardell (1,188)1991
8.	1,793	Glyn Milburn (654) Stepfan Taylor (1,530)
	,	Kevin Hogan (263)
9.	1,779	Stepfan Taylor (1,330)
10.	1,683	Darrin Nelson (1,161)

	•	ds by a Quarterback
Gam		
1.	129	Don Buncevs. Washington State • 1969
2.	112	Kevin Hoganat Washington State • 2015
Seas	on	
1.	453	Andrew Luck2010
2.	362	Gene Washington1966
3.	355	Kevin Hogan2013
4.	354	Andrew Luck
5.	336	Kevin Hogan2015
6.	295	Kevin Hogan2014
7.	263	Kevin Hogan2012
8.	250	Don Bunce
9.	209	Jim Plunkett
10.	205	Randy Fasani
Care	er	
1.	1,249	Kevin Hogan2012-15
2.	957	Andrew Luck2009-11
3.	481	Don Bunce
4.	369	Jim Plunkett
5.	362	Gene Washington1966-68
6.	348	Randy Fasani
7.	336	Alex Loukas2007-10
8.	299	Dave Lewis
9.	256	Scott Frost
10.	199	Trent Edwards2003-06
20.	199	Joe Borchard1998-99
	•	uchdowns by a Quarterback
Gam	e 3	Josh Nunesvs. Arizona • 2012
		202
Seas	on	
1.	6	Jim Plunkett1968
	6	Kevin Hogan2015
3.	5	John Paye1985
	5	Kevin Hogan2014
Care	er	
1.	15	Kevin Hogan2012-15
2.	10	Jim Plunkett1968-70
3.	9	John Brodie1954-56
	9	John Paye

Pass	Attem	ots
Game	е	
1.	68	Steve Smithvs. Notre Dame • 1989
2.	63	John Elwayat Ohio State • 1982
3.	59	Steve Stenstrom at Notre Dame • 1994
	59	T.C. Ostrandervs. UCLA • 2007
5.	56	John Payeat San Diego State • 1985
6.	55	Mike Borylaat Oregon • 1972
7.	54	Todd Husakvs. San Jose State • 1998
8.	53	Guy Benjamin at UCLA • 1976
9.	52	Steve Smithvs. San Jose State • 1989
10.	51	Mike Cordovaat Penn State • 1974
	51	Steve Dilsat Washington State • 1978
	51	John Elway at Washington • 1981
	51	Steve Stenstromvs. California • 1993
Seas	on	
1.	455	Steve Stenstrom
2.	447	Todd Husak1998
3.	419	Steve Dils
4.	413	K.J. Costello
5.	405	John Elway1982
	405	John Paye1985
7.	404	Andrew Luck
8.	388	Jim Plunkett1970
9.	379	John Elway1980
10.	372	Andrew Luck
Care		
1.	1,380	Steve Stenstrom
2.	1,246	John Elway1979-82
3.	1,198	John Paye
4.	1,103	Kevin Hogan2012-15
5.	1,064	Andrew Luck
6.	992	Jim Plunkett1968-70
7.	908	Todd Husak1996-99
8.	867	Trent Edwards2003-06
9.	844	Guy Benjamin1974-77
10.	791	K.J. Costello2017-19





### **Pass Completions**

Gam	e		
1.	40	John Payeat San Diego State • 1985	
2.	39	Steve Smithvs. Notre Dame • 1989	
3.	37	Steve Stenstrom at Notre Dame • 1994	
4.	35	Guy Benjamin at UCLA • 1976	
	35	John Elwayat Ohio State • 1982	
6.	34	Dick Normanvs. California • 1959	
	34	K.J. Costellovs. Washington State • 2018	
8.	33	Davis Mills at Washington State • 2019	
	33	John Elwayat Purdue • 1981	
	33	Andrew Luckat Arizona State • 2010	
Seas	on		
1.	300	Steve Stenstrom	
2.	288	Andrew Luck	
3.	271	John Paye	
4.	269	K.J. Costello	
5.	264	Steve Dils	
6.	263	Andrew Luck	
7.	262	John Elway 1982	
8.	248	John Elway 1980	
9.	234	Jason Palumbis1990	
10.	233	Todd Husak	
Care	er		
1.	866	Steve Stenstrom	
2.	774	John Elway1979-82	
3.	727	Kevin Hogan2012-15	
4.	715	John Paye1983-86	
5.	713	Andrew Luck2009-11	
6.	550	Jim Plunkett 1968-70	
7.	511	Guy Benjamin1974-77	
8.	495	K.J. Costello	
9.	488	Trent Edwards2003-06	
10.	483	Todd Husak1996-99	

### **Passing Yards**

Gam	ie	
1.	504	Davis Mills at Washington State • 2019
2.	450	Todd Husakvs. Oregon State • 1998
3.	430	Steve Dilsat Washington State • 1978
4.	428	Davis Mills at UCLA • 2020
5.	423	Andrew Luckat Arizona • 2009
6.	419	Todd Husak at UCLA • 1998
7.	418	John Elway at Purdue • 1981
8.	408	John Payeat Oregon • 1985
	408	Steve Stenstrom at UCLA • 1994
10.	407	John Elwayat Ohio State • 1982
	407	Steve Stenstromat Oregon • 1993
	407	Steve Stenstromvs. Oregon State • 1993
Seas	son	
1.	3,627	Steve Stenstrom
2.	3,540	K.J. Costello
3.	3,517	Andrew Luck 2011
4.	3,338	Andrew Luck
5.	3,242	John Elway1982
6.	3,153	Steve Dils
7.	3,092	Todd Husak1998
8.	2,980	Jim Plunkett1970
9.	2,946	Todd Husak1999
10.	2,889	John Elway
Care	or	
1.	10,911	Steve Stenstrom
2.	9,430	Andrew Luck
3.	9,385	Kevin Hogan2012-15
4.	9,349	John Elway
5.	7,809	Jim Plunkett
6.	7,669	John Paye
7.	6,834	Todd Husak1996-99
8.	6,215	Guy Benjamin
9.	6,151	K.J. Costello2017-19
10.	5,443	Trent Edwards 2003-06
11.	4,954	Jason Palumbis
12.	4,461	Chad Hutchinson1996-97
13.	4,456	Chris Lewis2000-03
14.	4,082	Mike Boryla1970-73
15.	3,783	T.C. Ostrander2004-07
16.	3,737	Dick Norman
17.	3,594	John Brodie1954-56
18.	3,556	Mike Cordova
19.	3,488	Steve Dils

20. 3,468 Davis Mills .......2018-20

#### Completion Percentage

Com	pletion	Percentage	
Seas	on (min	imum 180 attempts)	
1.	.7129	Andrew Luck (288-404)	2011
2.	.7070	Andrew Luck (263-372)	2010
3.	.6862	Jason Palumbis (234-341)	1990
4.	.6776	Kevin Hogan (206-304)	2015
5.	.6700	Turk Schonert (148-221)	1979
6.	.6691	John Paye (271-405)	
7.	.6615	Davis Mills (129-195)	2020
8.	.6593	Steve Stenstrom (300-455)	1993
9.	.6591	Kevin Hogan (232-352)	2014
10.	.6556	Davis Mills (158-241)	2019
Care	er (mini	mum 300 attempts)	
1.	.670	Andrew Luck (713-1,064)	
2.	.659	Kevin Hogan (727-1,103)	
3.	.655	Davis Mills (287-438)	2018-20
4.	.649	Tanner McKee (209-322)	2020-present
5.	.631	Steve Dils (291-461)	
6.	.628	Steve Stenstrom (866-1,380)	
7.	.626	K.J. Costello (393-624)	2017-19
8.	.624	Jason Palumbis (442-708)	1988-91

88





#### **Passing Efficiency**

Season (minimum 180 attempts) 1. 171.0 Kevin Hogan.... ......2015 (206-304, 2,867 yards, 8 INT, 27 TD) (263-372, 3,338 yards, 8 INT, 32 TD) (288-404, 3,517 yards, 10 INT, 37 TD) (148-221, 1,927 yards, 6 INT, 19 TD) (269-413, 3,540 yards, 11 INT, 29 TD) 6. 151.5 Kevin Hogan......2013 (180-295, 2,630 yards, 10 INT, 20 TD) (217-333, 2,822 yards, 6 INT, 16 TD) 147.2 John Elway......1980 (248-379, 2,889 yards, 11 INT, 27 TD) (300-455, 3,627 yards, 14 INT, 27 TD) 10. 145.8 Kevin Hogan......2014 (232-352, 2,792 yards, 8 INT, 19 TD) Career (minimum 300 attempts) 1. 162.8 Andrew Luck .......2009-11 (713-1,064, 9,430 yards, 22 INT, 82 TD) 2. 154.6 Kevin Hogan......2012-15 (727-1,103, 9,385 yards, 29 INT, 75 TD) 3. 143.8 K.J. Costello ......2017-19 (495-791, 6,151 yards, 18 INT, 49 TD) 4. 141.9 Davis Mills ......2018-20 (287-438, 3,468 yards, 8 INT, 18 TD) (866-1,380, 10,911 yards, 38 INT, 74 TD) 6. 139.3 John Elway......1979-82 (774-1,246, 9,349 yards, 39 INT, 77 TD) 7. 138.8 Steve Dils......1977-78 (291-461, 3,488 yards, 15 INT, 26 TD) (209-322, 2,389 yards, 7 INT, 15 TD)

11. 129.5 Jim Plunkett......1968-70

131.0 Guy Benjamin......1974-77

(199-390, 3,088 yards, 11 INT, 25 TD)

(511-844, 6,215 yards, 43 INT, 48 TD)

(550-992, 7,809 yards, 48 INT, 53 TD)

Touchdown Passes		
Gam	е	
1.	6	John Elwayvs. Oregon State • 1980
2.	5	Mike Borylavs. Washington State • 1973
	5	Steve Dilsat Washington State • 1978
	5	John Elwayat Washington State • 1980
	5	John Elwayvs. Oregon State • 1982
	5	Steve Stenstromvs. Colorado • 1993
	5	Joe Borchardvs. UCLA • 1999
	5	Kevin Hoganvs. California • 2013
	5	K.J. Costello at UCLA • 2018
10.	4	Jim Plunkettvs. San Jose State • 1968
	4	Jim Plunkettat Purdue • 1969
	4	Jim Plunkett at Washington • 1969
	4	Mike Cordovavs. Army • 1975
	4	John Elwayat Purdue • 1982
	4	Steve Stenstromvs. San Jose State • 1994
	4	Mark Butterfieldvs. UCLA • 1995
	4	Chad Hutchinsonvs. Oregon • 1997
	4	Todd Husakat Arizona State • 1999
	4	Randy Fasanivs. San Jose State • 2000
	4	Randy Fasanivs. Boston College • 2001
	4	Randy Fasanivs. Arizona State • 2001
	4	Chris Lewisvs. California • 2001
	4	Trent Edwardsat San Jose State • 2006
	4	Andrew Luckvs. Sacramento State • 2010
	4	Andrew Luckvs. Wake Forest • 2010
	4	Andrew Luckvs. Oregon State • 2010
	4	Andrew Luckvs. Virginia Tech • 2011
	4	Andrew Luckat Duke • 2011
	4	Andrew Luckat Washington State • 2011
	4	Andrew Luckvs. Notre Dame • 2011
	4	Kevin Hoganvs. Army • 2014
	4	Kevin Hoganvs. Notre Dame • 2015
	4	K.J. Costellovs. Notre Dame • 2017
	4	K.J. Costellovs. San Diego State • 2018
	4	K.J. Costellovs. Washington State • 2018
	4	K.J. Costellovs. Oregon State • 2018
Seas	on	
1.	37	Andrew Luck
2.	32	Andrew Luck
3.	29	K.J. Costello
4.	27	John Elway
	27	Steve Stenstrom
	27	Kevin Hogan2015
7.	25	Steve Dils
8.	24	John Elway1982
9.	22	Guy Benjamin1977
10.	20	Jim Plunkett
	20	John Elway
	20	Kevin Hogan2013
Care	er	
1.	82	Andrew Luck2009-11
2.	77	John Elway1979-82
3.	75	Kevin Hogan2012-15
4.	74	Steve Stenstrom
5.	53	Jim Plunkett
6.	49	K.J. Costello
7.	48	Guy Benjamin1974-77

8.	41	Todd Husak1996-99
9.	38	John Paye1983-86
10.	36	Trent Edwards2003-06
300-	yard P	assing Games
Seas	on	
1.	9	Steve Stenstrom
2.	7	K.J. Costello
	7	John Elway 1982
4.	6	Steve Stenstrom
5.	5	Todd Husak1999
	5	Andrew Luck
7.	4	Todd Husak1998
8.	3	Jim Plunkett
	3	John Paye1985
	3	Jason Palumbis
	3	Mark Butterfield1995
	3	Andrew Luck
Care	er	
1.	17	Steve Stenstrom 1991-94
2.	11	John Elway1979-82
3.	9	Todd Husak1996-99
	9	Andrew Luck2009-11
5.	8	K.J. Costello2017-19
6.	6	John Paye1983-86
7.	4	Jim Plunkett1968-70
8.	3	Guy Benjamin1974-77
	3	Jason Palumbis1988-91
	3	Mark Butterfield1992-95
	3	Kevin Hogan2012-15
		·
Inter	ceptio	ons
Gam	e	
1.	5	Jim Plunkettvs. Purdue • 1970
	5	John Elwayvs. San Jose State • 1981
		·
Seas	on	
1.	20	Mike Boryla 1972
		•
Care	er	
1.	48	Jim Plunkett1968-70

#### **Longest Pass Play**

Game





#### Receptions Game Simi Fehoko ...... at UCLA • 2020 1. 16 Eric Cross .....at Hawaii • 1972 2. Vincent White...... at UCLA • 1982 14 Brad Muster .....at Oregon • 1985 14 14 Jim Price ...... at Notre Dame • 1989 Gene Washington ..... at UCLA • 1968 13 Darrin Nelson.....vs. Ohio State • 1981 13 13 Troy Walters.....vs. Oregon • 1997 DeRonnie Pitts.....vs. USC • 2000 13 10. 12 Chris Burford .....vs. California • 1959 James Lofton ...... at Washington • 1977 12 Vincent White.....at Purdue • 1981 12 Brad Muster .....vs. Oregon State • 1985 12 12 Brad Muster .....at Arizona State • 1985 12 Brian Morris .....vs. UCLA • 1985 Mark Harris .....at Oregon • 1993 12 12 Luke Powell ......vs. San Jose State • 2003 Mark Bradford.....at Washington State • 2007 Season Troy Walters......1997 1. 86 2. 78 Brad Muster ...... 1985 77 DeRonnie Pitts.......2000 77 74 71 6. 71 69 Zach Ertz .......2012 9. 68 10. 67 67 Career 248 1. 2. 228 Darrin Nelson......1977-78, 80-81 198 Brad Muster ...... 1984-87 Ty Montgomery ......2011-14 5. 172 6. 169 7. 162 Jeff James......1984-87 9. 156 Justin Armour......1991-94 10. 152 11. 146 Ed McCaffrey......1986-87, 89-90 146 Chris Walsh ......1988-91 Glyn Milburn ......1990-92 146 Brian Manning ......1993-96 146 16. 140 Tony Hill......1973-76 Ryan Whalen......2007-10 140 18. 135 JJ Arcega-Whiteside ......2016-18 Luke Powell ......2000-03 19. 133

20. 124

	Receiving Yards Game			
1.	278	Troy WaltersUCLA • 1999		
2.	237	Darrin NelsonArizona State • 1981		
3.	230	Simi Fehoko at UCLA • 2020		
3. 4.	226	JJ Arcega-Whiteside San Diego State • 2018		
т. 5.	220	Justin Armour at UCLA • 1994		
5. 6.	209	Troy Walters at USC • 1997		
7.	192	Troy Walters		
1.	192	James Lofton at Washington • 1977		
9.	189	Mark Harrisat Oregon • 1993		
		Mark Harrisat USC • 1995		
10.	187	Mark Harris at USC • 1995		
Seas				
1.	1,508	Troy Walters		
2.	1,206	Troy Walters1997		
3.	1,117	Gene Washington		
4.	1,092	Justin Armour1994		
5.	1,059	JJ Arcega-Whiteside2018		
6.	1,029	Ken Margerum1978		
7.	1,021	Mark Harris 1995		
8.	1,012	DeRonnie Pitts		
9.	1,010	James Lofton1977		
10.	995	Chris Walsh		
Care	er			
1.	4,047	Troy Walters1996-99		
2.	3,023	DeRonnie Pitts1997-00		
3.	2,517	Ken Margerum1977-80		
4.	2,491	Justin Armour1991-94		
5.	2,469	Darrin Nelson1977-78, 80-81		
6.	2,431	Mark Bradford2003-07		
7.	2,365	Brian Manning 1993-96		
8.	2,333	Ed McCaffrey1986-87, 89-90		
9.	2,306	Jeff James1984-87		
10.	2,270	Emile Harry1981-84		
11.	2,225	Tony Hill		
12.	2,219	JJ Arcega-Whiteside2016-18		
13.	2,174	Luke Powell2000-03		
14.	2,125	Ty Montgomery2011-14		
15.	1,898	Chris Walsh		
16.	1,884	Ryan Whalen		
17.	1,825	Mike Tolliver		
18.	1,785	Gene Washington		
19.	1,783	Mark Harris		
20.	1,738	Trenton Irwin2015-18		
20.	1,.50	2013-10		

	ls Per Ca	atch
Gam		icii
1.	67.50	Bryce Love (2-135)vs. UCF • 201
		, (,
Seas	on (min	imum 20 receptions)
1.	23.58	Simi Fehoko (24-566)201
2.	22.93	Devon Cajuste (28-642)201
3.	21.17	Miles Moore (41-868)
4.	19.74	Randy Vataha (35-691)
5.	19.64	Luke Powell (45-884)
6.	19.62	Coby Fleener (34-667)
7.	19.58	Troy Walters (77-1,508)
8.	19.54	Brian Manning (46-899)199
9.	19.36	Mike Tolliver (33-639)198
10.	19.28	Emile Harry (25-482)198
_	,	25 (* )
		mum 35 receptions)
1.	21.09	Bob Blunt (35-738)
2.	18.90	Miles Moore (68-1,285)
3.	18.48	Simi Fehoko (62-1,146)2018-2
4.	18.46 18.22	Emile Harry (123-2,270)
5.		Eric Mullins (41-747)
6.	18.00	James Lofton (72-1,295)
7.	17.82	Randy Vataha (89-1,586)
8.	17.66	Devon Cajuste (90-1,589)2012-1
9.	17.24	Ken Margerum (146-2,517)1977-8 Jack Lasater (67-1,144)1968-7
10.	17.07	Jack Lasater (67-1,144)1968-7
Tou	chdown	Receptions
Gam		
1.	4	Ken Margerumvs. Oregon State • 198
	4	Ty Montgomeryvs. California • 201
	4	Colby Parkinsonvs. Oregon State • 201
C		
Seas		lamas Laffan
1.	14	James Lofton 197
	14	114 1411 11
2	11	9
3.	11	Ken Margerum 197
	11	Ken Margerum
<ul><li>3.</li><li>5.</li></ul>	11 10	Ken Margerum       197         Ken Margerum       198         Ken Margerum       197
	11 10 10	Ken Margerum       197         Ken Margerum       198         Ken Margerum       197         Troy Walters       199
	11 10 10 10	Ken Margerum       197         Ken Margerum       198         Ken Margerum       197         Troy Walters       199         Coby Fleener       201
5.	11 10 10 10 10	Ken Margerum       197         Ken Margerum       198         Ken Margerum       197         Troy Walters       199         Coby Fleener       201         Ty Montgomery       201
	11 10 10 10 10 9	Ken Margerum       197         Ken Margerum       198         Ken Margerum       197         Troy Walters       199         Coby Fleener       201         Ty Montgomery       201         Eric Cross       197
5.	11 10 10 10 10	Ken Margerum       197         Ken Margerum       198         Ken Margerum       197         Troy Walters       199         Coby Fleener       201         Ty Montgomery       201         Eric Cross       197         Doug Baldwin       201
5.	11 10 10 10 10 9 9	Ken Margerum       197         Ken Margerum       198         Ken Margerum       197         Troy Walters       199         Coby Fleener       201         Ty Montgomery       201         Eric Cross       197         Doug Baldwin       201
5.	11 10 10 10 10 9 9	Ken Margerum       197         Ken Margerum       198         Ken Margerum       197         Troy Walters       199         Coby Fleener       201         Ty Montgomery       201         Eric Cross       197         Doug Baldwin       201         JJ Arcega-Whiteside       201
5. 9.	11 10 10 10 10 9 9	Ken Margerum       197         Ken Margerum       198         Ken Margerum       197         Troy Walters       199         Coby Fleener       201         Ty Montgomery       201         Eric Cross       197         Doug Baldwin       201         JJ Arcega-Whiteside       201
5. 9. Care	11 10 10 10 10 9 9	Ken Margerum       197         Ken Margerum       198         Ken Margerum       197         Troy Walters       199         Coby Fleener       201         Ty Montgomery       201         Eric Cross       197         Doug Baldwin       201         JJ Arcega-Whiteside       201         Ken Margerum       1977-8
5. 9. Care 1.	11 10 10 10 10 9 9 9	Ken Margerum       197         Ken Margerum       198         Ken Margerum       197         Troy Walters       199         Coby Fleener       201         Ty Montgomery       201         Eric Cross       197         Doug Baldwin       201         JJ Arcega-Whiteside       201         Ken Margerum       1977-8         JJ Arcega-Whiteside       2016-1
5. 9. Care 1. 2. 2. 4.	11 10 10 10 10 9 9 9 9	Ken Margerum       197         Ken Margerum       198         Ken Margerum       197         Troy Walters       199         Coby Fleener       201         Ty Montgomery       201         Eric Cross       197         Doug Baldwin       201         JJ Arcega-Whiteside       201         Ken Margerum       1977-8         JJ Arcega-Whiteside       2016-1         Troy Walters       1996-9         DeRonnie Pitts       1997-0
5. 9. Caree 1. 2. 4. 5.	11 10 10 10 10 9 9 9 9 eer 32 28 26 24 20	Ken Margerum       197         Ken Margerum       198         Ken Margerum       197         Troy Walters       199         Coby Fleener       201         Ty Montgomery       201         Eric Cross       197         Doug Baldwin       201         JJ Arcega-Whiteside       201         Ken Margerum       1977-8         JJ Arcega-Whiteside       2016-1         Troy Walters       1996-9         DeRonnie Pitts       1997-0         Justin Armour       1991-9
5. 9. Care 1. 2. 2. 4.	11 10 10 10 10 9 9 9 9 eer 32 28 26 24 20 18	Ken Margerum       197         Ken Margerum       198         Ken Margerum       197         Troy Walters       199         Coby Fleener       201         Ty Montgomery       201         Eric Cross       197         Doug Baldwin       201         JJ Arcega-Whiteside       201         Ken Margerum       1977-8         JJ Arcega-Whiteside       2016-1         Troy Walters       1996-9         DeRonnie Pitts       1997-0         Justin Armour       1991-9         Tony Hill       1973-7
5. 9. Caree 1. 2. 4. 5.	11 10 10 10 10 9 9 9 9 eer 32 28 26 24 20	Ken Margerum       197         Ken Margerum       198         Ken Margerum       197         Troy Walters       199         Coby Fleener       201         Ty Montgomery       201         Eric Cross       197         Doug Baldwin       201         JJ Arcega-Whiteside       201         Ken Margerum       1977-8         JJ Arcega-Whiteside       2016-1         Troy Walters       1996-9         DeRonnie Pitts       1997-0         Justin Armour       1991-9         Tony Hill       1973-7         Vincent White       1979-8
5. 9. Caree 1. 2. 4. 5.	11 10 10 10 10 9 9 9 9 eer 32 28 26 24 20 18	Ken Margerum       197         Ken Margerum       198         Ken Margerum       197         Troy Walters       199         Coby Fleener       201         Ty Montgomery       201         Eric Cross       197         Doug Baldwin       201         JJ Arcega-Whiteside       201         Ken Margerum       1977-8         JJ Arcega-Whiteside       2016-1         Troy Walters       1996-9         DeRonnie Pitts       1997-0         Justin Armour       1991-9         Tony Hill       1973-7         Vincent White       1979-8         Coby Fleener       2008-1
5. 9. Caree 1. 2. 4. 5.	11 10 10 10 10 9 9 9 9 9	JJ Arcega-Whiteside       201         Ken Margerum       197         Ken Margerum       198         Ken Margerum       197         Troy Walters       199         Coby Fleener       201         Ty Montgomery       201         Eric Cross       197         Doug Baldwin       201         JJ Arcega-Whiteside       201         Ken Margerum       1977-8         JJ Arcega-Whiteside       2016-1         Troy Walters       1996-9         DeRonnie Pitts       1997-0         Justin Armour       1991-9         Tony Hill       1973-7         Vincent White       1978-8         Coby Fleener       2008-1         James Lofton       1975-7         Darrin Nelson       1977-78, 80-8





#### 100-vard Receiving Games

100-yaru kecelving dames			
Seas	on		
1.	7	Gene Washington 1968	
	7	Troy Walters	
3.	6	Troy Walters1997	
4.	5	Randy Vataha1970	
	5	Miles Moore1971	
	5	Ed McCaffrey1990	
	5	Justin Armour	
	5	Troy Walters1998	
	5	JJ Arcega-Whiteside2018	
9.	4	James Lofton 1977	
	4	Emile Harry 1983	
	4	Chris Walsh 1991	
	4	Mark Harris 1995	
	4	DeRonnie Pitts	
	4	Luke Powell2001	
Care	er		
1.	19	Troy Walters1996-99	
2.	10	DeRonnie Pitts1997-00	
3.	9	JJ Arcega-Whiteside2016-18	
4.	8	Ed McCaffrey1986-90	

Justin Armour......1991-94

Mark Bradford......2003-07 

Randy Vataha......1969-70

Ken Margerum ...... 1977-80

Jeff James......1984-87

Brad Muster ...... 1984-87

#### **Longest Reception**

6

6

8 8

Game

11.

Troy Walters from Joe Borchard (TD)...vs. UCLA • 1999

#### **Total Offense Attempts**

1. 69	Steve Smithvs. Notre Dame • 1989
Season	(68 passing, 1 rushing)
1. 512	Steve Stenstrom
Career	
1. 1,610	Steve Stenstrom1991-94 (1,380 passing, 230 rushing)

#### **Total Offense**

Game	е	
1.	491	Davis Mills at Washington State • 2019
2.	447	Todd Husakvs. Oregon State • 1998
3.	443	Andrew Luckat Arizona • 2009
4.	440	Davis Mills at UCLA • 2020
5.	438	Steve Dilsat Washington State • 1978
6.	428	Todd Husak at UCLA • 1998
7.	418	John Elwayat Ohio State • 1982
	418	John Payeat San Diego State • 1985
9.	416	Jim Plunkettat Purdue • 1969
10.	413	John Payeat Oregon • 1985
	413	Steve Stenstromvs. Oregon State • 1993
Seaso	on	
1.	3,791	Andrew Luck

1.	3,791	Andrew Luck2010
2.	3,667	Andrew Luck
3.	3,520	K.J. Costello
4.	3,398	Steve Stenstrom
5.	3,203	Kevin Hogan2015
6.	3,189	Jim Plunkett
7.	3,104	John Elway1982
8.	3,087	Kevin Hogan2014
9.	3,033	Steve Dils
LO.	3,026	Todd Husak1998

Care	ei	
1.	10,634	Kevin Hogan2012-15
2.	10,387	Andrew Luck
3.	10,179	Steve Stenstrom1991-94
4.	9,070	John Elway1979-82
5.	8,178	Jim Plunkett1968-70
6.	7,539	John Paye1983-86
7.	6,680	Todd Husak1996-99
8.	6,043	Guy Benjamin1974-77
9.	5,997	K.J. Costello2017-19
10.	5,642	Trent Edwards2003-06

#### Points Game

1. 30

Seas	on		
1.	172	Toby Gerhart	2009
2.	132	Tommy Vardell	1991
	132	Tyler Gaffney	2013
4.	121	Conrad Ukropina	2015
5.	117	Jet Toner	2017
6.	114	Bryce Love	2017
7.	112	Nate Whitaker	2010
8.	101	Nate Whitaker	. 2009
9.	100	Skip Face	1959
	100	Conrad Ukropina	2016

Darrin Nelson (5 TD) .....at Oregon State • 1981

Ty Montgomery (5 TD).....vs. California • 2013

#### Career

1.	374	Jordan Williamson2011-14
2.	289	Eric Abrams1992-95
3.	280	Jet Toner2017-20
4.	270	Stepfan Taylor2009-12
5.	268	Toby Gerhart2006-09
6.	256	Darrin Nelson1977-81
7.	254	John Hopkins1987-90
8.	252	Mark Harmon 1981-84
9.	247	Ken Naber1977-80
10.	239	Michael Sgroi2002-05
	239	Conrad Ukropina2012-16

#### **Touchdowns**

1.	5	Darrin Nelson at Oregon State • 1981
	5	Ty Montgomeryvs. California • 2013

#### Season

Ι.	28	Toby Gernart
2.	22	Tommy Vardell 1991
	22	Tyler Gaffney2013
4.	19	Bryce Love2017
5.	16	Darrin Nelson1981
	16	Brad Muster 1986
	16	Stepfan Taylor2010
	16	Christian McCaffrey 2016
9.	15	Vincent White
	15	Toby Gerhart2008
	15	Stepfan Taylor 2012
	15	Remound Wright2015
	15	Christian McCaffrey 2015

#### Career

Ι.	45	Stepian raylor	2009-12
2.	44	Toby Gerhart	2006-09
3.	42	Darrin Nelson	1977-81
4.	39	Tommy Vardell	1988-91
5.	37	Tyler Gaffney	2009-11, 13
6.	36	Brad Muster	1984-87
7.	33	Christian McCaffrey	2014-16
8.	32	Ken Margerum	1977-80
	32	Bryce Love	2015-18
9.	31	Vincent White	1979-80

Chamfan Taulan





#### Field Goals Made

Game		
1.	5	John Hopkinsat California • 1990
	5	Nate Whitaker at Notre Dame • 2010
Seaso	n	
1.	22	Conrad Ukropina2016
2.	21	Jet Toner2017
3.	19	John Hopkins1988
4.	18	Rod Garcia 1973
	18	John Hopkins1989
	18	Jordan Williamson2013
	18	Conrad Ukropina2015
8.	17	Eric Abrams
	17	Nate Whitaker2010
	17	Jordan Williamson 2012
Caree	er	
1.	63	Jordan Williamson2011-14
2.	59	John Hopkins1987-90

Eric Abrams......1992-95

Mark Harmon......1981-84

Michael Sgroi ......2002-05

Conrad Ukropina ......2013-16

#### **Field Goal Attempts**

53

47

44

42 9. 41

5. 50

10.

5	
6	Mark Harmon (4-6)vs. Oregon State • 198
6	John Hopkins (5-6)at California • 199
5	Rod Garcia (0-5)vs. San Jose State • 197
5	Nate Whitaker (5-5)at Notre Dame • 201
5	Jordan Williamson (4-5)vs. Oregon • 201
5	Conrad Ukropina (4-5)vs. Oregon State • 201
5	Conrad Ukropina (4-5) vs. North Carolina • 201
on	
31	Rod Garcia (16-31) 197
31	John Hopkins (18-31) 198
29	Rod Garcia (18-29) 197
27	Mike Michel (12-27)197
27	Derek Belch (15-27) 200
27	Jordan Williamson (17-27)201
27	Conrad Ukropina (22-27)201
26	Mike Langford (15-26) 197
26	Jet Toner (21-26)201
24	Rod Garcia (10-24) 197
24	John Hopkins (19-24) 198
24	Michael Sgroi (16-24)
er	
90	Jordan Williamson (63-90)2011-1
88	John Hopkins (59-88)1987-9
84	Rod Garcia (44-84)1971-7
76	Eric Abrams (53-76)1992-9
75	Michael Sgroi (47-75)2002-0
71	Ken Naber (41-71)1977-8
70	Mark Harmon (50-70)1981-8
68	Jet Toner (54-68)2017-2
51	Conrad Ukropina (42-51)2013-1
50	Steve Horowitz (23-50)1968-7
	6 6 6 5 5 5 5 5 5 5 5 5 5 5 5 5 5 5 5 5

		Percentage	
Seas	on (min	nimum 10 attempts)	
1.	.933	Jet Toner (14-15)	
2.	.900	Conrad Ukropina (18-20)	
3.	.895	Nate Whitaker (17-19)	
4.	.857	Mark Harmon (12-14)	
5.	.842	Eric Abrams (16-19)	
6.	.824	Aaron Zagory (14-17)	
7.	.818	Jordan Williamson (18-22)	
8.	.815	Conrad Ukropina (22-27)	
9.	.810	Eric Abrams (17-21)	
10.	.808	Jet Toner (21-26)	
11.	.792	John Hopkins (19-24)	1988
Care	er (mini	imum 25 attempts)	
1.	.824	Conrad Ukropina (42-51)2	013-16
2.	.805	Nate Whitaker (33-41)2	009-10
3.	.794	Jet Toner (54-68)2	017-20
4.	.733	Aaron Zagory (22-30)2	005-08
5.	.714	Mark Harmon (50-70)1	981-84
6.	.700	Jordan Williamson (63-90)2	011-14
7.	.697	Eric Abrams (53-76)1	992-95
8.	.694	Mike Biselli (34-49)1	998-01
9.	.670	John Hopkins (59-88)1	987-90
10.	.627	Michael Sgroi (47-75)2	002-05
	•	eld Goal Made	
Gam			
1.	59	Rod Garciaat USC	
	59	Mark Harmonat Purdue	• 1981
		s Made	
Gam			
1.	9	Gary Kerkorianvs. Idaho	
	9	Mark Harmonat Oregon State	• 1981
Seas	on		
1.	67	Conrad Ukropina (67-67)	
2.	61	Nate Whitaker (61-66)	
3.	54	Jordan Williamson (54-56)	2011
5.	54	Jet Toner (54-54)	2017
	53	Nate Whitaker (53-53)	2017 2009
6.	53 49	Nate Whitaker (53-53) Mike Biselli (49-52)	2017 2009 1999
	53 49 48	Nate Whitaker (53-53)	2017 2009 1999 2001
6.	53 49	Nate Whitaker (53-53)	2017 2009 1999 2001 2012
6. 7.	53 49 48 45 43	Nate Whitaker (53-53)	2017 2009 1999 2001 2012 2013
6. 7. 8.	53 49 48 45	Nate Whitaker (53-53)	2017 2009 1999 2001 2012 2013
6. 7. 8.	53 49 48 45 43	Nate Whitaker (53-53)	2017 2009 1999 2001 2013 2014
6. 7. 8. 9.	53 49 48 45 43	Nate Whitaker (53-53)	2017 2009 1999 2001 2012 2014
6. 7. 8. 9.	53 49 48 45 43 43	Nate Whitaker (53-53)	2017 2009 1999 2011 2013 2014
6. 7. 8. 9.	53 49 48 45 43 43 er 185	Nate Whitaker (53-53)	2017 2009 1999 2001 2012 2014 011-14 992-95
6. 7. 8. 9. Cared 1. 2.	53 49 48 45 43 43 er 185 130	Nate Whitaker (53-53)	2017 2009 1999 2001 2012 2014 011-14 992-95 998-01 977-80
6. 7. 8. 9. Cared 1. 2. 3.	53 49 48 45 43 43 er 185 130 123	Nate Whitaker (53-53)	2017 2009 1999 2012 2013 2014 011-14 992-95 998-01 977-80 017-20

7. 113 Conrad Ukropina (113-114)......2013-16 Mark Harmon (102-106) ......1981-84

Michael Sgroi (98-101)......2002-05 Steve Horowitz (89-100)......1968-70

8. 102

#### **Extra Point Percentage**

Seas	on (mini	imum 15 attempts)		
1.	1.000	Conrad Ukropina (67-67)	15	
	1.000	Jet Toner (54-54)20	17	
	1.000	Nate Whitaker (53-53)	09	
	1.000	Jordan Williamson (43-43)20	14	
	1.000	Aaron Mills (42-42)	91	
	1.000	Jet Toner (34-34)	18	
	1.000	Conrad Ukropina (34-34)	16	
	1.000	Michael Sgroi (32-32)	05	
	1.000	Joshua Karty (27-27) 20	21	
	1.000	Derek Belch (26-26)	07	
	1.000	John Hopkins (25-25) 19	88	
	1.000	Bill Shoemaker (18-18)	68	
	1.000	John Hopkins (15-15)	89	
Career (minimum 25 attempts)				

1.	1.000	Aaron Mills (50-50)	1991-94
	1.000	Derek Belch (26-26)	2004-07
	1.000	Joshua Karty (27-27)	2021-present
4.	.992	Jet Toner (118-119)	2017-20
5.	.991	Conrad Ukropina (113-114)	2013-16
6.	.979	Jordan Williamson (185-189)	2011-14
7.	.970	Michael Sgroi (98-101)	2002-05
8.	.964	Braden Beck (27-28)	1963-64
9.	.963	John Hopkins (77-80)	1987-90
0.	.962	Mark Harmon (102-106)	1981-84
1.	.959	David Sweeney (71-74)	1984-87

#### **Consecutive Extra Points**

Caree	r	
1.	113	Jet Toner2017-20
		(54-54 in '17, 34-34 in '18, 13-13 in '19, first 12 in '20)
2.	108	Conrad Ukropina2013-16
		(last six in '13, 1-1 in '14, 67-67 in '15, 34-34 in '16)
3.	77	Jordan Williamson2013-14
		(last 34 in '13, 43-43 in '14)
4.	71	John Hopkins1987-90
		(last 14 in '87, 25-25 in '88, 15-15 in '89, first 17 in '90)
5.	66	Nate Whitaker2009-10
		(53-53 in '09, first 13 in '10)





#### **Punt Returns Punt Return Average** Game Game Phil Moffatt .....vs. Dartmouth • 1930 13 1. 37.0 Ty Montgomery (2-74) ......vs. UC Davis • 2014 1. Ozzie Grenardo (4-139) .....vs. Cornell • 1991 Season 1. 41 Season (minimum 10 returns) 2. 36 34 3. Glyn Milburn ...... 1992 34 5. 32 Thomas Henley......1986 30 6. Troy Walters......1997 Troy Walters (30-424) ...... 1997 30 6. 14.13 8. 29 12.70 29 Ray Anderson......1974 8. 12.172 29 Career Alan Grant......1986-89 Career (minimum 15 returns) 93 Troy Walters......1996-99 2. 91 Luke Powell ......2000-03 Glyn Milburn (81-1,079) ......1990-92 3. 85 2. 13.32 81 3. 12.26 Thomas Henley (38-466) ...... 1983-86 4. 5. 72 12.22 Craig Zaltosky (32-391) ......1972-73 6. 71 5. 11.23 Drew Terrell (71-797)......2009-12 Christian McCaffrey (34-380)......2014-16 7. 70 6. 11.18 7. 10.70 8. 50 8. 10.45 Trenton Irwin (22-230)......2015-18 **Punt Return Yards** Luke Powell (85-882) .......2000-03 Craig Ritchey (28-286) ...... 1963-65 Game 10. 10.21 Ozzie Grenardo (4).....vs. Cornell • 1991 139 11. 10.09 Mark Marquess (22-222) ...... 1966-68 1. Season **Kickoff Returns** Glyn Milburn (34) ...... 1992 1. 589 Game Mike Dotterer.....vs. Arizona State • 1981 472 2. 1. 8 3. Alan Grant (27)......1987 Troy Walters (30) ...... 1997 424 Season Thomas Henley (32) ......1986 Cameron Scarlett......2017 5. 389 1. 39 6 358 2. 37 332 37 7. 8. 9. 308 Luke Powell (21) ...... 2001 36 Craig Zaltosky (21)......1973 6. 29 10. 299 28 7 Career 27 Glyn Milburn (81) ...... 1990-92 27 1. 1,079 Troy Walters (91) ......1996-99 2. 974 27 Nathaniel Peat ......2021 3. 894 882 4. Career Ryan Wells......1999-02 797 Drew Terrell (71)......2009-12 1. 95 6. 718 2. 91 78 3. 7. 663 Darrin Nelson (50)......1977-78, 80-81 4. 8. 469 5. 466 Thomas Henley (38) ......1983-86 67 Cameron Scarlett......2016-19 6. 66 Ray Anderson......1973-75

62
 56

9. 54

10. 53

Kickoff Return Yards Game				
1.	204	Ty Montgomery (4)vs. Washington • 2013		
Seas	son			
1.	1,167	Chris Owusu (37)2009		
2.	1,091	Ty Montgomery (36)2013		
3.	1,070	Christian McCaffrey (37)		
4.	1,008	Cameron Scarlett (39)2017		
5.	715	Ryan Wells (36)2002		
6.	680	Ty Montgomery (27)2011		
7.	663	Nathaniel Peat (27)2021		
8.	656	Damon Dunn (22)1995		
9.	653	T.J. Rushing (23)		
10.	603	Vincent White (29)		
Care	er			
1.	2,493	Ty Montgomery (91)2011-14		
2.	2,132	Chris Owusu (78)2008-11		
3.	2,071	Ryan Wells (95)1999-02		
4.	2,067	Damon Dunn (76)1994-97		
5.	1,613	Cameron Scarlett (67)2016-19		
6.	1,479	Christian McCaffrey (56)2014-16		
7.	1,409	T.J. Rushing (52)2002-05		
8.	1,356	Ray Anderson (66)1973-75		
9.	1,256	Glyn Milburn (54)		
10.	1,238	Kevin T. Scott (62)1987-90		
Kickoff Return Average				
		ırn Average		
Gam	ie	-		
		Irn Average  T.J. Rushing (1-99)vs. BYU • 2004		
Gam 1.	99.00	-		
Gam 1.	99.00	T.J. Rushing (1-99)vs. BYU • 2004 imum 12 returns)		
Gam 1. Seas	99.00 son (min	T.J. Rushing (1-99)vs. BYU • 2004 imum 12 returns) Ron Inge (12-407)1973		
Gam 1. Seas 1.	99.00 son (min 33.92	T.J. Rushing (1-99)vs. BYU • 2004 imum 12 returns)		
Gam 1. Seas 1. 2.	99.00 son (min 33.92 31.54	T.J. Rushing (1-99)vs. BYU • 2004 imum 12 returns) Ron Inge (12-407)1973 Chris Owusu (37-1,167)2009		
Gam	99.00 son (min 33.92 31.54 30.31	T.J. Rushing (1-99)vs. BYU • 2004 imum 12 returns) Ron Inge (12-407)1973 Chris Owusu (37-1,167)2009 Ty Montgomery (36-1,091)2013		
Seas 1. 2. 3. 4.	99.00 son (min 33.92 31.54 30.31 29.82	T.J. Rushing (1-99)vs. BYU • 2004 imum 12 returns) Ron Inge (12-407)1973 Chris Owusu (37-1,167)2009 Ty Montgomery (36-1,091)2013 Damon Dunn (22-656)1995		
Seas 1. 2. 3. 4. 5.	99.00 son (min 33.92 31.54 30.31 29.82 29.08	T.J. Rushing (1-99)vs. BYU • 2004 imum 12 returns) Ron Inge (12-407)		
Seas 1. 2. 3. 4. 5. 6.	99.00 son (min 33.92 31.54 30.31 29.82 29.08 28.92	T.J. Rushing (1-99)vs. BYU • 2004 imum 12 returns) Ron Inge (12-407)		
Seas 1. 2. 3. 4. 5. 6. 7.	99.00 son (min 33.92 31.54 30.31 29.82 29.08 28.92 28.40	T.J. Rushing (1-99)vs. BYU • 2004 imum 12 returns) Ron Inge (12-407)		
Seas 1. 2. 3. 4. 5. 6. 7.	99.00 son (min 33.92 31.54 30.31 29.82 29.08 28.92 28.40 28.10	T.J. Rushing (1-99)vs. BYU • 2004 imum 12 returns) Ron Inge (12-407)		
Gam 1. Seas 1. 2. 3. 4. 5. 6. 7. 8. 9.	99.00 son (min 33.92 31.54 30.31 29.82 29.08 28.92 28.40 28.10 27.38 27.25	T.J. Rushing (1-99)vs. BYU • 2004  imum 12 returns)  Ron Inge (12-407)		
Gam 1. Seas 1. 2. 3. 4. 5. 6. 7. 8. 9.	99.00 son (min 33.92 31.54 30.31 29.82 29.08 28.92 28.40 28.10 27.38 27.25	T.J. Rushing (1-99)vs. BYU • 2004 imum 12 returns) Ron Inge (12-407)		
Gam 1. Seas 1. 2. 3. 4. 5. 6. 7. 8. 9. 10.	99.00 son (mini 33.92 31.54 30.31 29.82 29.08 28.92 28.40 27.38 27.25	T.J. Rushing (1-99)vs. BYU • 2004 imum 12 returns) Ron Inge (12-407)		
Seass 1. 2. 3. 4. 5. 6. 7. 8. 9. 10. Caree 1.	99.00 son (mini 33.92 31.54 30.31 29.82 29.08 28.92 28.40 27.38 27.25 eer (minii 28.10	T.J. Rushing (1-99)vs. BYU • 2004 imum 12 returns) Ron Inge (12-407)		
Seas 1. 2. 3. 4. 5. 6. 7. 8. 9. 10. Care 1. 2.	99.00 son (mini 33.92 31.54 30.31 29.82 29.08 28.92 28.40 27.38 27.25 ser (minii 28.10 27.82	T.J. Rushing (1-99)vs. BYU • 2004 imum 12 returns) Ron Inge (12-407)		
Seass 1. 2. 3. 4. 5. 6. 7. 8. 9. 10. Caree 1. 2. 3.	99.00 son (min 33.92 31.54 30.31 29.82 29.08 28.92 28.40 27.38 27.25 eer (mini 27.82 27.40	T.J. Rushing (1-99)		
Gam 1.  Seass 1. 2. 3. 4. 5. 6. 7. 8. 9. 10.  Caree 1. 2. 3. 4.	99.00 son (min 33.92 31.54 30.31 29.82 29.08 28.92 28.40 27.38 27.25 eer (mini 27.82 27.40 27.33	T.J. Rushing (1-99)vs. BYU • 2004  imum 12 returns)  Ron Inge (12-407)		
Gam 1.  Seass 1. 2. 3. 4. 5. 6. 7. 8. 9. 10.  Caree 1. 2. 3. 4. 5.	99.00 son (min 33.92 31.54 30.31 29.82 29.08 28.92 28.40 27.38 27.25 eer (mini 28.10 27.82 27.40 27.33 27.20	T.J. Rushing (1-99)		
Gam 1.  Seas 1. 2. 3. 4. 5. 6. 7. 8. 9. 10.  Caree 1. 2. 3. 4. 5. 6. 7. 8. 8.	99.00 son (min 33.92 31.54 30.31 29.82 29.08 28.92 28.40 27.38 27.25 eer (mini 28.10 27.82 27.40 27.33 27.20 27.10 26.41 25.21	T.J. Rushing (1-99)		
Gam 1. Seass 1. 2. 3. 4. 5. 6. 7. 8. 9. 10. Caree 1. 2. 3. 4. 5. 6. 7. 8. 9.	99.00 son (min 33.92 31.54 30.31 29.82 29.08 28.92 28.40 27.38 27.25 er (mini) 28.10 27.82 27.40 27.33 27.20 27.10 26.41 25.21 24.07	T.J. Rushing (1-99)		
Gam 1.  Seas 1. 2. 3. 4. 5. 6. 7. 8. 9. 10.  Caree 1. 2. 3. 4. 5. 6. 7. 8. 8.	99.00 son (min 33.92 31.54 30.31 29.82 29.08 28.92 28.40 27.38 27.25 eer (mini 28.10 27.82 27.40 27.33 27.20 27.10 26.41 25.21	T.J. Rushing (1-99)		

2022 RECORD BOOK — 93

Kevin T. Scott......1987-90

Christian McCaffrey ......2014-16

Glyn Milburn ......1990-92





#### **Kickoff Return for Touchdown**

Game			
1.	1	multiplelast by Christia	an McCaffrey
		,	vs. Cal • 2015
Seaso	n		
1.	3	Chris Owusu	2009
Career	,		
1.	3	Damon Dunn	1994-97
	3	T.J. Rushing	2002-05
	3	Chris Owusu	2008-11
	3	Ty Montgomery	2011-14

#### **Opening Kickoff Return for Touchdown**

Gairie		
1.	1	Ty Montgomeryvs. Washington (2013)
	1	Chris Owusuvs. San Jose State (2009)*
	1	Chris Owusuvs. Washington (2009)*
		*back-to-back games

## **Longest Kickoff Return for Touchdown** Game

1.	100	Bob Bryan	vs. San Francisco • 195
	100	Damon Dunn	at Arizona State • 190

	100	Ty Montgomery at Utah • 2013		
All-Purpose Yards				
Gam	е			
1.	461	Christian McCaffreyvs. USC • 2015 (207 rushing, 105 receiving, 120 KOR, 29 PR)		
2.	389	Christian McCaffreyvs. Cal • 2015 (192 rushing, 49 receiving, 148 KOR)		
3.	379	Glyn Milburnat California • 1990 (196 rushing, 66 receiving, -6 PR, 123 KOR)		
4.	369	Christian McCaffreyvs. UCLA • 2015 (243 rushing, 4 receiving, 122 KOR)		
	369	Darrin Nelsonat Washington State • 1980 (202 rushing, 167 receiving)		
6.	368	Christian McCaffreyvs. Iowa • 2016 (172 rushing, 105 receiving, 63 PR, 28 KOR)		
Seas	on	, 0, 0, , ,		
		Christian McCoffron		
1.	3,864	Christian McCaffrey		
2.	2,327	Christian McCaffrey		
3.	2,234	Glyn Milburn		
4.	2,222	Glyn Milburn		
5.	2,208	Ty Montgomery		
6.	2,151	Bryce Love2017		
7.	2,028	(2,118 rushing, 33 receiving) Toby Gerhart2009		
8.	1,998	(1,871 rushing, 157 receiving) Darrin Nelson		
		(1,014 rushing, 846 receiving, 138 PR)		
9.	1,929	Troy Walters1999 (6 rushing, 1,508 receiving, 131 PR, 284 KOR)		
10.	1,915	Chris Owusu		
Care	er			
1.	7,120	Darrin Nelson1977-78, 80-81		
		(4,169 rushing, 2,469 receiving, 469 PR, 13 KOR)		
2.	6,987	Christian McCaffrey2014-16 (3,922 rushing, 1,206 receiving, 380 PR, 1,479 KOR)		
3.	6,146	Glyn Milburn		
4.	5,515	Troy Walters1996-99 (5 rushing, 4,047 receiving, 974 PR, 489 KOR)		
5.	5,190	Ty Montgomery		
6.	5,095	Stepfan Taylor2009-12		
7.	4,747	(4,300 rushing, 778 receiving, 17 KOR) Brad Muster		
8.	4,662	(3,010 rushing, 1,722 receiving, 15 KOR) Vincent White1979-82		
9.	4,456	(1,689 rushing, 1,722 receiving, 130 PR, 1,121 KOR) Bryce Love2015-18		
		(3,866 rushing, 465 receiving, 125 KOR)		
10.	4,072	Anthony Bookman1994-97		

<b>Punt</b> Game		
1.	16	Ernie Neversvs. USC • 1923
Seaso	on	
1.	89	Paul Stonehouse
2.	86	Eric Johnson
3.	78	Jay Ottovegio
4.	71	Dave Ottmar
т.	71	Tom Lynn
	71	,
7		Kevin Miller
7.	68	Kevin Miller
	68	Sean Tolpinrud
10	68	Jake Bailey
10.	67	Jay Ottovegio
Care	er	
1.	272	Jay Ottovegio2004-07
2.	257	Kevin Miller
3.	253	Paul Stonehouse
4.	224	Eric Johnson2000-03
5.	197	Doug Robison
6.	185	Jake Bailey2015-18
7.	142	Ken Naber
8.	128	David Green
9.	124	Dave Ottmar
10.	117	Ben Rhyne2011-14
Punt	ing Yard	dage
<b>Punt</b> Game	-	
	-	Ernie Nevers (12) at USC • 1925
Game	e 565	
Game 1.	e 565	Ernie Nevers (12) at USC • 1925
Game 1. Seaso	565 on 3,724	Ernie Nevers (12) at USC • 1925  Paul Stonehouse (89) 1992
1. Seaso 1.	565 on 3,724 3,687	Ernie Nevers (12)
1. Seaso 1. 2. 3.	565 on 3,724 3,687 3,215	Ernie Nevers (12)       at USC • 1925         Paul Stonehouse (89)       1992         Eric Johnson (86)       2003         Jay Ottovegio (78)       2007
1. Seaso 1. 2. 3. 4.	565 on 3,724 3,687 3,215 2,996	Ernie Nevers (12)       at USC • 1925         Paul Stonehouse (89)       1992         Eric Johnson (86)       2003         Jay Ottovegio (78)       2007         Jake Bailey (68)       2018
Seaso 1. 2. 3. 4. 5.	565 on 3,724 3,687 3,215 2,996 2,846	Ernie Nevers (12)       at USC • 1925         Paul Stonehouse (89)       1992         Eric Johnson (86)       2003         Jay Ottovegio (78)       2007         Jake Bailey (68)       2018         Daniel Zychlinski (66)       2012
Seaso 1. 2. 3. 4. 5. 6.	e 565 on 3,724 3,687 3,215 2,996 2,846 2,826	Ernie Nevers (12)       at USC • 1925         Paul Stonehouse (89)       1992         Eric Johnson (86)       2003         Jay Ottovegio (78)       2007         Jake Bailey (68)       2018         Daniel Zychlinski (66)       2012         Kevin Miller (71)       1998
Seaso 1. 2. 3. 4. 5. 6. 7.	e 565 on 3,724 3,687 3,215 2,996 2,846 2,826 2,765	Ernie Nevers (12)       at USC • 1925         Paul Stonehouse (89)       1992         Eric Johnson (86)       2003         Jay Ottovegio (78)       2007         Jake Bailey (68)       2018         Daniel Zychlinski (66)       2012         Kevin Miller (71)       1998         Tripp Hardin (66)       1983
Seaso 1. 2. 3. 4. 5. 6. 7.	e 565 on 3,724 3,687 3,215 2,996 2,846 2,826 2,765 2,750	Ernie Nevers (12)       at USC • 1925         Paul Stonehouse (89)       1992         Eric Johnson (86)       2003         Jay Ottovegio (78)       2007         Jake Bailey (68)       2018         Daniel Zychlinski (66)       2012         Kevin Miller (71)       1998         Tripp Hardin (66)       1983         Kevin Miller (68)       1996
Seaso 1. 2. 3. 4. 5. 6. 7.	e 565 on 3,724 3,687 3,215 2,996 2,846 2,826 2,765	Ernie Nevers (12)       at USC • 1925         Paul Stonehouse (89)       1992         Eric Johnson (86)       2003         Jay Ottovegio (78)       2007         Jake Bailey (68)       2018         Daniel Zychlinski (66)       2012         Kevin Miller (71)       1998         Tripp Hardin (66)       1983
Seaso 1. 2. 3. 4. 5. 6. 7. 8. 9.	e 565 on 3,724 3,687 3,215 2,996 2,846 2,826 2,765 2,750 2,744 2,728	Paul Stonehouse (89)       1992         Eric Johnson (86)       2003         Jay Ottovegio (78)       2007         Jake Bailey (68)       2018         Daniel Zychlinski (66)       2012         Kevin Miller (71)       1998         Tripp Hardin (66)       1983         Kevin Miller (68)       1996         Dave Ottmar (71)       1972
Seaso 1. 2. 3. 4. 5. 6. 7. 8. 9.	e 565 on 3,724 3,687 3,215 2,996 2,846 2,826 2,765 2,750 2,744 2,728	Ernie Nevers (12)       at USC • 1925         Paul Stonehouse (89)       1992         Eric Johnson (86)       2003         Jay Ottovegio (78)       2007         Jake Bailey (68)       2018         Daniel Zychlinski (66)       2012         Kevin Miller (71)       1998         Tripp Hardin (66)       1983         Kevin Miller (68)       1996         Dave Ottmar (71)       1972         Jay Ottovegio (66)       2004
Seaso 1. 2. 3. 4. 5. 6. 7. 8. 9. 10.	e 565 on 3,724 3,687 3,215 2,996 2,846 2,826 2,765 2,750 2,744 2,728	Ernie Nevers (12)       at USC • 1925         Paul Stonehouse (89)       1992         Eric Johnson (86)       2003         Jay Ottovegio (78)       2007         Jake Bailey (68)       2018         Daniel Zychlinski (66)       2012         Kevin Miller (71)       1998         Tripp Hardin (66)       1983         Kevin Miller (68)       1996         Dave Ottmar (71)       1972         Jay Ottovegio (66)       2004
Seaso 1. 2. 3. 4. 5. 6. 7. 8. 9. 10.	e 565 on 3,724 3,687 3,215 2,996 2,846 2,826 2,750 2,744 2,728 er 11,083 10,336	Ernie Nevers (12)       at USC • 1925         Paul Stonehouse (89)       1992         Eric Johnson (86)       2003         Jay Ottovegio (78)       2007         Jake Bailey (68)       2018         Daniel Zychlinski (66)       2012         Kevin Miller (71)       1998         Tripp Hardin (66)       1983         Kevin Miller (68)       1996         Dave Ottmar (71)       1972         Jay Ottovegio (66)       2004         Jay Ottovegio (272)       2004-07         Kevin Miller (257)       1995-98
Gamed 1.  Season 1. 2. 3. 4. 5. 6. 7. 8. 9. 10.  Careed 1. 2.	e 565 on 3,724 3,687 3,215 2,996 2,846 2,826 2,750 2,744 2,728 er 11,083 10,336 9,933	Ernie Nevers (12)       at USC • 1925         Paul Stonehouse (89)       1992         Eric Johnson (86)       2003         Jay Ottovegio (78)       2007         Jake Bailey (68)       2018         Daniel Zychlinski (66)       2012         Kevin Miller (71)       1998         Tripp Hardin (66)       1983         Kevin Miller (68)       1996         Dave Ottmar (71)       1972         Jay Ottovegio (66)       2004         Jay Ottovegio (272)       2004-07         Kevin Miller (257)       1995-98         Paul Stonehouse (253)       1989-92
Gamed 1. Season 1. 2. 3. 4. 5. 6. 7. 8. 9. 10. Careed 1. 2. 3.	e 565 on 3,724 3,687 3,215 2,996 2,846 2,826 2,750 2,744 2,728 er 11,083 10,336 9,933 8,926	Ernie Nevers (12)       at USC • 1925         Paul Stonehouse (89)       1992         Eric Johnson (86)       2003         Jay Ottovegio (78)       2007         Jake Bailey (68)       2018         Daniel Zychlinski (66)       2012         Kevin Miller (71)       1998         Tripp Hardin (66)       1983         Kevin Miller (68)       1996         Dave Ottmar (71)       1972         Jay Ottovegio (66)       2004         Jay Ottovegio (272)       2004-07         Kevin Miller (257)       1995-98         Paul Stonehouse (253)       1989-92         Eric Johnson (224)       2000-03
Gamed 1.  Seaso 1. 2. 3. 4. 5. 6. 7. 8. 9. 10.  Careed 1. 2. 3. 4.	e 565 on 3,724 3,687 3,215 2,996 2,846 2,826 2,750 2,744 2,728 er 11,083 10,336 9,933 8,926 8,210	Ernie Nevers (12)       at USC • 1925         Paul Stonehouse (89)       1992         Eric Johnson (86)       2003         Jay Ottovegio (78)       2007         Jake Bailey (68)       2018         Daniel Zychlinski (66)       2012         Kevin Miller (71)       1998         Tripp Hardin (66)       1983         Kevin Miller (68)       1996         Dave Ottmar (71)       1972         Jay Ottovegio (66)       2004         Jay Ottovegio (272)       2004-07         Kevin Miller (257)       1995-98         Paul Stonehouse (253)       1989-92         Eric Johnson (224)       2000-03         Doug Robison (197)       1984-87
Gamed 1.  Seaso 1. 2. 3. 4. 5. 6. 7. 8. 9. 10.  Careed 1. 2. 3. 4. 5.	e 565 on 3,724 3,687 3,215 2,996 2,846 2,826 2,750 2,744 2,728 er 11,083 10,336 9,933 8,926 8,210 8,105	Ernie Nevers (12)       at USC • 1925         Paul Stonehouse (89)       1992         Eric Johnson (86)       2003         Jay Ottovegio (78)       2007         Jake Bailey (68)       2012         Kevin Miller (71)       1998         Tripp Hardin (66)       1983         Kevin Miller (68)       1996         Dave Ottmar (71)       1972         Jay Ottovegio (66)       2004         Jay Ottovegio (272)       2004-07         Kevin Miller (257)       1995-98         Paul Stonehouse (253)       1989-92         Eric Johnson (224)       2000-03         Doug Robison (197)       1984-87         Jake Bailey (185)       2015-18
Game 1. Seaso 1. 2. 3. 4. 5. 6. 7. 8. 9. 10. Caree 1. 2. 3. 4. 5. 6. 6. 6. 6. 6. 6. 6. 6.	e 565 on 3,724 3,687 3,215 2,996 2,846 2,826 2,755 2,744 2,728 er 11,083 10,336 9,933 8,926 8,210 8,105 5,851	Ernie Nevers (12)       at USC • 1925         Paul Stonehouse (89)       1992         Eric Johnson (86)       2003         Jay Ottovegio (78)       2007         Jake Bailey (68)       2012         Kevin Miller (71)       1998         Tripp Hardin (66)       1983         Kevin Miller (68)       1996         Dave Ottmar (71)       1972         Jay Ottovegio (66)       2004         Jay Ottovegio (272)       2004-07         Kevin Miller (257)       1995-98         Paul Stonehouse (253)       1989-92         Eric Johnson (224)       2000-03         Doug Robison (197)       1984-87         Jake Bailey (185)       2015-18         Ken Naber (142)       1977-80
Gamed 1.  Season 1. 2. 3. 4. 5. 6. 7. 8. 9. 10.  Careed 1. 2. 3. 4. 5. 6. 7.	e 565 on 3,724 3,687 3,215 2,996 2,846 2,826 2,750 2,744 2,728 er 11,083 10,336 9,933 8,926 8,210 8,105	Ernie Nevers (12)       at USC • 1925         Paul Stonehouse (89)       1992         Eric Johnson (86)       2003         Jay Ottovegio (78)       2007         Jake Bailey (68)       2012         Kevin Miller (71)       1998         Tripp Hardin (66)       1983         Kevin Miller (68)       1996         Dave Ottmar (71)       1972         Jay Ottovegio (66)       2004         Jay Ottovegio (272)       2004-07         Kevin Miller (257)       1995-98         Paul Stonehouse (253)       1989-92         Eric Johnson (224)       2000-03         Doug Robison (197)       1984-87         Jake Bailey (185)       2015-18

(2,672 rushing, 561 receiving, 210 PR, 629 KOR)





#### **Punting Average**

Season			
1.	45.70	Doug Robison (44-2,011)19	987
2.	45.37	Jake Bailey (57-2,586)20	017
3.	44.90	Dave Lewis (29-1,302)19	965
4.	44.06	Jake Bailey (68-2,996)20	018
5.	43.74	Dave Lewis (34-1,487)19	964
6.	43.52	Jake Bailey (50-2,176)20	016
7.	43.32	Kevin Miller (59-2,556)19	997
8.	43.12	Daniel Zychlinski (66-2,846)20	012
9.	42.88	Ben Rhyne (52-2,230)20	013
10.	42.87	Eric Johnson (86-3,687)20	003

#### 

#### Interceptions

Career

Gairie		
1.	4	Bobby Graysonvs. Washington • 1934
2.	3	Tim Smithat Arizona • 1999
	3	Tim Smithvs. Washington State • 1998
	3	Leroy Pruittat Northwestern • 1994
	3	Toi Cookvs. San Jose State • 1986

Benny Barnes..... at Washington • 1971

Seaso	n		
1.	9	Phil Moffatt	1930
	9	Bobby Garrett	1953
3.	8	Phil Moffatt	1929
	8	Benny Barnes	1971
	8	Toi Cook	1986
6.	7	Jim Kaffen	1972
7.	6	Steve Murray	1972
	6	Brad Humphreys	1987
	6	Vaughn Bryant	1992
	6	Tim Smith	1998
	6	Tim Smith	1999
	6	Ed Reynolds	2012

1.	20	Phil Moffatt 1929-31
2.	17	Toi Cook 1983-86
3.	16	Tim Smith1996-99
4.	14	Brad Humphreys1985-87
5.	11	Dick Ragsdale
	11	Leroy Pruitt1993-96
7.	10	John Guillory 1964-66
	10	Vaughn Bryant
	10	Bo McNally2006-09
10.	9	Bobby Garrett
	9	Benny Barnes1970-71
	9	Steve Murray
	9	Randy Poltl1971-73
	9	Rich Walters1974-76
	9	Charles Hutchings
	9	Tank Williams

8.

	9	Oshiomogho Atogwe2001-04
<b>Longe</b> Game	st Inte	rception Return
1.	95	Tom Workvs. Occidental • 1926
<b>Tackl</b> Game	es	
1.	27	Dave Wymanat California • 1986
1. 2.	23	Don Parishvs. Oregon State • 1968
۷.	23	Don Parish at USC • 1969
4.	22	Pat Prestonat Washington State • 1968
4.	22	Gordy Ceresinovs. LSU • 1977
6.	21	Gordon Riegelat Washington State • 1972
7.	20	Dave Wymanvs. Washington • 1986
1.	20	Pat Mooreat Washington State • 1972
	20	Jim Merlovs. Oregon State • 1972
	20	Jim Merloat Washington State • 1972
	20	Gordy Ceresinovs. Georgia • 1978
		Gordy Ceresinovs. Georgia • 1376
Seaso 1.	n 196	Gordy Ceresino
2.	173	Dave Wyman
3.	167	Gordy Ceresino
4.	164	Jim Merlo
5.	159	Gordy Ceresino
6.	155	Jono Tunney
7.	154	Drew Palin
8.	150	Gordon Riegel 1974
9.	144	Dave Wyman
10.	143	Don Parish
Caree	r	
1.	571	Gordy Ceresino
2.	462	Dave Wyman
3.	430	Jono Tunney1987-90
4.	394	Matt Soderlund1982-85
5.	355	Don Parish1967-69
6.	353	Shayne Skov2009-13
7.	348	Chuck Evans
8.	347	Duncan McColl1974-76
9.	332	Chris Draft1994-97
10.	309	Pat Preston
	es for Lo	oss
Seaso 1.	28	Ron George
2.	26	Duncan McColl 1975
۷.	26	Ron George
4.	24	Kailee Wong
5.	23.5	Trent Murphy
6.	23	Duncan McColl
7.	22	Kailee Wong
	22	Rob Hinckley1988
9.	20	Willie Howard
	20	Riall Johnson
Caree	r	
1.	72	Ron George
2.	57	Duncan McColl1974-76
3.	54	Kailee Wong
4.	53	Riall Johnson
5.	52.5	Trent Murphy2010-13
6.	50.5	Chase Thomas2009-12
7.	50	Garin Veris1981-84

10.	41	Willie Howard1997-00		
Sacks				
Gam	е			
1.	5	Riall Johnsonvs. Washington State • 1999		
Seas	on			
1.	17	Duncan McColl1976		
2.	15	Ron George		
	15	Riall Johnson2000		
	15	Trent Murphy2013		
5.	14	Kailee Wong		
	14	Riall Johnson1999		
7.	13	Rob Hinckley1988		
8.	12	Kailee Wong1997		
9.	10	Ron George		
	10	Willie Howard1999		
	10	Jon Alston2004		
	10	Trent Murphy2012		
Care	er			
1.	36	Riall Johnson1997-00		
2.	33	Ron George1990-92		
3.	32.5	Trent Murphy		
4.	28	Kailee Wong		
5.	27.5	Chase Thomas		
6.	25	Duncan McColl		
	25	Garin Veris		
8.	22.5	Willie Howard1997-00		
9.	21.5	Carl Hansen		
	21.5	Jon Alston2002-05		

[Career records include all-time bowl games]



# **STANFORD** GAME & SEASON RECORDS



Single Game (Offense)
Points
vs. Mare Island • 1923
vs. UCLA • 1925
Points in a Half [since 1958]42 vs. California • 2013
Points in a Quarter [since 1958]
at Washington State • 1991
Touchdowns
vs. UCLA • 1925
Field Goals Made
at California • 1990
at Notre Dame • 2010
Field Goal Attempts6
at California • 1990
vs. Oregon State • 1983
Extra Points Made9
vs. Idaho • 1949
at Oregon State • 1981
vs. California • 2013
Extra Point Attempts
vs. Wake Forest • 2010
Rushing Yards446
vs. Washington • 2011
Fewest Rushing Yards34
vs. UCLA • 1997
Rushing Touchdowns
vs. Washington State • 2008
Pass Attempts
vs. Notre Dame • 1989
Fewest Pass Attempts 0 • multiple
Completions
Fewest Completions 0 • multiple
Passing Yards
vs. Arizona State • 1981
Fewest Passing Yards [since 1958]51
at UCLA • 2008
Interceptions5
at Purdue • 1970
vs. San Jose State • 1981
Passing Touchdowns6
vs. Oregon State • 1980
vs. Cal • 2013
Most Total Yards693
vs. Arizona State • 1981
Fewest Total Yards
vs. Arizona • 2006
Single Come (Defense)
Single Game (Defense) Points Allowed72
at UCLA • 1954
Points Allowed in a Half [since 1958]
at Texas • 1999
Points Allowed in a Quarter [since 1958]
vs. San Jose State • 1975
Fewest Rushing Yards Allowed36
at California • 1998
Fewest Passing Yards Allowed [modern record]9
vs. Army • 2014
Most Quarterback Sacks
vs. Washington State • 2012
Fewest Total Yards Allowed
at Colorado • 2012
Interceptions
vs. Washington • 1934

Single Game (Special Teams)	at Oregon State • 1987
Punt Returns	13
	vs. Dartmouth • 1930
Punt Return Yards	158
	vs. Washington • 1990
Kickoff Returns	
	vs. Oregon • 2007
Kickoff Return Yards	
	vs. Oregon • 2007
Kickoff Return for Touchdown	
	last vs. Cal • 2015
Punts	16
	vs. USC • 1923
Fewest Punts	0 • multiple
	last vs. San Jose State • 2013
First Downs	
	vs. Idaho • 1928
	34 [modern record]
	at Washington State • 1980
Fewest Penalties	
	last vs. UC Davis • 2005
Season (Offense)	
Rushing Attempts	610 (3,132 yards) • 2015
Yards	3,132 (610 attempts) • 2015
Yards Per Attempt	5.9 (480-2,833) • 2017
Yards Per Game	248.1 (2,481-10) • 1949
Touchdowns	39 • 2009
Passing Attempts	513 • 1998
Completions	
Completion Percentage	
Intercepted	
Yards	
Yards Per Game	
Touchdowns	
Total Yards	
	(2,738 rushing, 3,623 passing)
Fewest Yards	
	(1,476 rushing, 901 passing)
Most Yards Per Game	
Fewest Yards Per Game	231.9 • 2006
Points	561 • 2011
Points Per Game	
	(561 in 13 games)
Touchdowns	
Field Goals	
Extra Points	
Extra Point Percentage	
LAGUT OITH FEICEIRAGE	(last in 2017)
Punt Returns	
Return Average	
Return Average Returns for Touchdowns	
RELUITS FOI TOUCHDOWNS	3 • 1992, 2000

Kickoff Returns
Return Yards
Return Average
Returns for Touchdowns
Most Punts
Fewest Punts
Punting Average45.4 (57-2,586) • 2017
First Downs
By Passing
By Rushing
Fewest Penalties Per Game
Fewest Penalty Yards Per Game35.7 • 2006
Season (Defense)
Fewest Rushing Yards Allowed1,097 • 2011
Fewest Yards Allowed Per Game 84.4 • 2011
Fewest Yards Allowed Per Attempt 2.61 • 1971
Fewest Passing Yards Allowed
Fewest Yards Allowed Per Game77.0 • 1961
Most Quarterback Sacks
Foundt Total Varde Allawed 2 201 - 1005
Fewest Total Yards Allowed
rewest Yards Allowed Per Game
Interceptions
Returns for Touchdowns
Tecuris for Foucidowns
Fewest Points Allowed 4 (4 games) • 1896
13 (9 games) • 1935
,
Streaks
Consecutive Wins
(last 8 of 2010, first 9 of 2011)
Consecutive Losses
(last 1 of 1959, 10 in 1960)
(last 2 of 2005, first 9 of 2006)
Unbeaten Streak
(last 8 of 2010, first 9 of 2011)
Consecutive Wins in Conference Games14
(last 7 of 2010, first 7 of 2011)
Consecutive Wins at Home
(last 2 of 2011, 7 in 2012, 7 in 2013, first 1 in 2014)
Consecutive Shutouts
(last 6 of 1904, first 3 of 1905)
4 [modern record] • 1930, 1931
Consecutive Games Shut Out2 • multiple
last in 1961 at Washington (0-13) and vs. UCLA (0-20)
Consecutive Games Scored In



# **STANFORD** TEAM RECORDS



#### **Most Points Scored**

82	UCLA (0)	1925
82	Mare Island (0)	
74	Hawaii (20)	1949
68	San Jose State (20)	1968
68	Wake Forest (24)	2010
67	Army (14)	1975
65	Washington (21)	2011
63	California (13)	2013
63	San Jose State (26)	2002
63	at Oregon State (9)	1981
63	at Washington State (16)	1970
63	Idaho (0)	
63	San Jose State (21)	1969
62	Rice (7)	
59	U.S.S. Boston (0)	
59	UC Davis (0)	
58	Oregon (49)	1997
58	Washington State (0)	
58	UCLA (34)	
57	Fort Baker (0)	
57	at UCLA (0)	
57	Cal Tech (7)	
57	Utah Agriculture (0)	
57	San Jose State (3)	
56	Cornell (6)	
56	at USC (48) [30T]	
56	UCLA (35)	
55	Arizona (17)	
55	at Washington State (17)	
55	San Francisco (7)	
55	Santa Clara (6)	
55	at USC (21)	
54	Idaho (7)	
54	Washington State (17)	
54	Oregon State (13)	
54	Washington State (14)	
54	San Jose State (0)	
54	San Jose State (38)	
54	Arizona (48) [OT]	
52	Sacramento State (17)	
52	at Oregon (27)	
51	15th Infantry (0)	
51	Arizona State (28)	
51	Arizona (37)	
51	San Jose State (20)	
51	Oregon (42)	
50	at Port Townsend (0)	
50	, ,	
	at Arizona (22)	
50	at Arizona State (30)	
50	Duke (13)	2012

#### **Combined Score**

107	Oregon (W, 58-49)	199
104	at USC (W, 56-48) [30T]	201
102	Arizona (W, 54-48) [OT]	201
98	Arizona State (L, 36-62)	198
95	at UCLA (W, 48-47) [20T]	202
94	Hawaii (W, 74-20)	194
93	Oregon (W, 51-42)	
92	San Jose State (W, 54-38)	195
92	Wake Forest (W, 68-24)	
92	UCLA (W, 58-34)	201
91	Washington State (L, 42-49)	1984
91	at Oregon (L, 28-63)	199
91	at Oregon (W, 49-42)	200
91	UCLA (W, 56-35)	201
91	at UCLA (W, 49-42)	201
89	San Jose State (W, 63-26)	200
89	Arizona State (L, 24-65)	200
88	San Jose State (W, 68-20)	196
88	at Arizona (W, 51-37)	200
86	at Texas (L, 17-69)	199
86	Oregon (L, 31-55)	200
86	Washington (W, 65-21)	201
	= '	

### **Largest Margin of Victory**

-		
82	UCLA (82-0)	1925
82	Mare Island (82-0)	1923
63	Idaho (63-0)	1949
59	U.S.S. Boston (59-0)	1919
59	UC Davis (59-0)	1932
58	Washington State (58-0)	2008
57	Fort Baker (57-0)	1903
57	Utah Aggies (57-0)	1904
57	at UCLA (57-0)	1929
55	vs. Rice (62-7)	2017
54	Hawaii (74-20)	1949
54	San Jose State (54-0)	1953
54	at Oregon State (63-9)	1981
54	San Jose State (57-3)	
53	Army (67-14)	1975
51	15th Infantry (51-0)	1905
50	at Port Townsend (50-0)	
50	Cal Tech (57-7)	
50	Cornell (56-6)	
50	California (63-13)	

### **Largest Margin of Defeat**

72	at UCLA (0-72)	1954
52	at Texas (17-69)	1999
51	at Michigan (0-51)	1976
50	Notre Dame (7-57)	2003
49	Michigan (0-49)	1902
49	at USC (0-49)	1977
49	UCLA (0-49)	1987
47	USC (7-54)	1952
46	UCLA (13-59)	1973
45	Utah (7-52)	2021
43	vs. Army (0-43)	1948
42	UCLA (13-55)	1959
42	USC (0-42)	2006

41	at Arizona State (24-65)	2002
40	at Oregon State (3-43)	2003
Most	t Points Allowed	
72	at UCLA (0)	1954
69	at Texas (17)	1999
65	at Arizona State (24)	2002
63	at Oregon (28)	1998
62		
59	UCLA (13)	1973
57	Notre Dame (7)	2003
55	Oregon (31)	2007
55	Oregon (21)	1994
55	UCLA (13)	1959
54	000 (1)	
53	Oregon (30)	2011
52		
52		
52	C ca ( . )	
51	at Michigan (0)	1976
51	at USC (21)	2005
Over	time Games (6-5)	

	vertime Games (6-5)	Overti
vs. Oregoi	996 W, 27-24	1996
at Arizona State	998 L, 38-44	1998
at Californi	000 W, 36-30	2000
vs. UCL	005 L, 27-30	2005
at USC [30T	)11 W, 56-48	2011
vs. Oklahoma State (Fiesta Bowl	)12 L, 38-41	2012
vs. Arizon	)12 W, 54-48	2012
at Notre Dame	)12 L, 13-20	2012
at Oregoi	)12 W, 17-14	2012
vs. Utah [20T	)14 L, 17-20	2014
at Oregoi	)18 W, 38-31	2018
at UCLA [20T	)20 W, 48-47	2020
vs. Oregoi	)21 W, 31-24	2021



# **STANFORD** TOP PERFORMANCES



#### **Total Offense**

iotat c	, iiciisc					
Rank	Player	Opponent • Season	Plays	Rush	Pass	Total
1.	Davis Mills	at Washington State • 2019	52	-13	504	491
2.	Todd Husak	Oregon State • 1998	50	-3	450	447
3.	Andrew Luck	at Arizona • 2009	41	20	423	443
4.	Davis Mills	at UCLA • 2020	55	12	428	440
5.	Steve Dils	at Washington State • 1978	63	8	430	438
6.	Todd Husak	at UCLA • 1998	52	9	419	428
7.	John Paye	at San Diego State • 1985	67	33	385	418
	John Elway	at Ohio State • 1982	66	11	407	418
9.	Jim Plunkett	at Purdue • 1969	55	61	355	416
10.	Steve Stenstrom	Oregon State • 1993	44	6	407	413
	John Paye	at Oregon • 1985	48	5	408	413
12.	John Elway	at Purdue • 1981	52	-8	418	410
13.	Jim Plunkett	California • 1969	45	28	381	409
14.	Josh Nunes	Arizona • 2012	41	33	360	393
15.	Joe Borchard	UCLA • 1999	27	74	324	398
16.	K.J. Costello	Oregon State • 2018	34	45	342	387
17.	Chris Lewis	California • 2001	43	-6	390	384
18.	John Elway	at Washington State • 1980	42	4	379	383
19.	Steve Stenstrom	at UCLA • 1994	51	-26	408	382
	Randy Fasani	San Jose State • 2000	51	9	373	382
21.	Jason Palumbis	San Jose State • 1990	43	-6	387	381
22.	Andrew Luck	at Oregon • 2010	54	39	341	380
23.	Steve Stenstrom	Colorado • 1993	45	-8	382	374
24.	Guy Benjamin	at UCLA • 1976	56	-6	378	372
	Andrew Luck	Colorado • 2011	34	2	370	372
26.	John Paye	Texas • 1985	51	5	365	370
27.	Dick Norman	California • 1959	46	-35	401	366
	Andrew Luck	at USC • 2011	49	36	330	366
29.	Chad Hutchinson	Oregon • 1996	41	0	365	365
	Todd Husak	at Arizona • 1999	37	1	364	365

Rushi		0		V.I		
Rank		Opponent • Season	Att.	Yds.	Avg.	<u>TD</u>
1.	Bryce Love	Arizona State • 2017	25	301	12.0	3
2.	Christian McCaffrey	at Cal • 2016	31	284	9.2	3
3.	Bryce Love	UCLA • 2017	30	263	8.8	1
4.	Christian McCaffrey	UCLA • 2015	25	243	9.7	4
5.	Toby Gerhart	Oregon • 2009	38	223	5.9	3
6.	Jon Volpe	at Washington • 1988	29	220	7.6	0
7.	Darrin Nelson	San Jose State • 1977	20	211	10.6	0
8.	Lou Valli	at California • 1956	23	209	9.9	0
9.	Christian McCaffrey	vs. USC • 2015	32	207	6.5	1
10.	Christian McCaffrey	at Oregon State • 2015	30	206	6.9	0
11.	Toby Gerhart	Notre Dame • 2009	29	205	7.1	3
12.	Brad Muster	at California • 1984	34	204	6.0	0
	Christian McCaffrey	Rice • 2016	30	204	6.8	1
14.	Darrin Nelson	at Washington State • 1980	21	202	9.6	2
15.	Ernie Caddell	Dartmouth • 1930	13	201	15.5	0
16.	Darrin Nelson	Tulane • 1978	17	200	11.8	1
	Toby Gerhart	Washington • 2009	27	200	7.4	1
18.	Christian McCaffrey	Oregon State • 2016	32	199	6.2	1
19.	Glyn Milburn	at California • 1990	24	196	8.2	1
20.	Christian McCaffrey	Cal • 2015	29	192	6.6	0
21.	Darrin Nelson	at Oregon State • 1981	19	190	10.0	4
	Brad Muster	Washington State • 1986	37	190	5.1	0
23.	Darrin Nelson	UCLA • 1977	23	189	8.2	2
	Stepfan Taylor	at California • 2012	28	189	6.8	1
	Tyler Gaffney	Notre Dame • 2013	33	189	5.7	1
26.	Rick McMillen	Washington • 1958	26	185	7.1	0
27.	Bryce Love	at San Diego State • 2017	13	184	14.2	2
28.	Brad Muster	at UCLA • 1986	38	183	4.8	2
29.	Tommy Vardell	California • 1991	39	182	4.7	0
30.	Bryce Love	vs. Rice • 2017	13	180	13.8	1
31.	Mike Mitchell	San Jose State • 1994	21	179	8.5	3
32.	Toby Gerhart	at USC • 2009	29	178	6.1	3
33.	Darrin Nelson	at California • 1978	17	177	10.4	2
	Stepfan Taylor	vs. Oklahoma State • 2012	35	177	5.1	2
35.	Kevin B. Scott	Washington State • 1984	15	174	11.6	3
36.	Christian McCaffrey	vs. Iowa • 2015	18	172	9.6	0
	Christian McCaffrey	USC • 2016	31	172	5.5	1
38.	Tyler Gaffney	UCLA • 2013	36	171	4.8	2
39.	Christian McCaffrey	at Arizona • 2016	23	169	7.3	2
40.	Bryce Love	Washington • 2017	30	166	5.5	3
41.	Jon Volpe	San Diego State • 1988	31	165	5.3	3
42.	Chuck Smalling	Army • 1929	27	162	6.0	
	J.R. Lemon	Washington • 2004	19	162	8.5	3
44.	Bobby Grayson	San Jose State • 1934	28	161	5.8	
	Dave Lewis	Tulane • 1966	14	161	11.5	
	Stepfan Taylor	at Oregon • 2012	33	161	4.9	0
47.	Bryce Love	at USC • 2017	17	160	9.4	1
48.	Brad Muster	at Oregon State • 1987	20	159	8.0	2
49.	Tyler Gaffney	at USC • 2013	24	158	6.6	2
50.	Anthony Kimble	at Washington • 2008	15	157	10.5	2
	Tyler Gaffney	Oregon • 2013	45	157	3.5	1
52.	George Bogue	Unknown opponent • 1926	27	156	5.8	
	Christian McCaffrey	Arizona • 2015	17	156	9.2	1
54.	Lloyd Merriman	San Francisco • 1946	23	155	6.7	
	Mike Dotterer	at Washington State • 1982	24	155	6.5	2
56.	Darrin Nelson	at Washington • 1981	24	154	6.4	3
57.	Ron Inge	Washington State • 1975	9	153	17.0	3
	Stepfan Taylor	at Arizona • 2011	22	153	7.0	0
	Stepfan Taylor	USC • 2012	27	153	5.7	1
60.	Biff Hoffman	California • 1927	31	152	4.9	
	Bobby Grayson	vs. Columbia • 1934	28	152	5.4	0
	Chuck Shea	California • 1957	27	152	5.6	
	Bryce Love	at Utah • 2017	20	152	7.6	1



# **STANFORD** TOP PERFORMANCES



Passin Rank	Player	Opponent • Season	Att	Comp	Yds	Int.	TD	<b>Receivi</b> Rank	Player	Opponent • Season	Rec.	Yds.	Avg.	TD
1.	Davis Mills	at Washington State • 2019	50	33	504	3	2	1.	Troy Walters	UCLA • 1999	9	278	30.9	3
2.	Todd Husak	Oregon State • 1998	48	26	450	2	2	2.	Darrin Nelson	Arizona State • 1981	9	237	26.3	2
3.	Steve Dils	at Washington State • 1978	51	32	430	0	5	3.	Simi Fehoko	at UCLA • 2020	16	230	14.4	3
4.	Davis Mills	at UCLA • 2020	47	32	428	3	3	4.	JJ Arcega-Whiteside	San Diego State • 2018	6	226	37.7	3
5.	Andrew Luck	at Arizona • 2009	35	21	423	1	3	5.	Justin Armour	at UCLA • 1994	11	220	20.0	1
6.	Todd Husak	at UCLA • 1998	45	25	419	0	1	6.	Troy Walters	at USC • 1997	11	209	19.0	2
7.	John Elway	at Purdue • 1981	44	33	418	1	1	7.	Troy Walters	at UCLA • 1998	10	192	19.2	0
8.	Steve Stenstrom	at UCLA • 1994	45	28	408	1	2		James Lofton	at Washington • 1977	12	192	16.0	3
	John Paye	at Oregon • 1985	47	31	408	3	3	9.	Mark Harris	at Oregon • 1993	12	189	15.8	1
10.	Steve Stenstrom	Oregon State • 1993	37	28	407	0	3	10.	Mark Harris	at USC • 1995	10	187	18.7	2
	Steve Stenstrom	at Oregon • 1993	41	29	407	0	3	11.	Troy Walters	San Jose State • 1999	10	186	18.6	2
	John Elway	at Ohio State • 1982	63	35	407	3	2	12.	Mark Bradford	Arizona State • 2005	9	185	20.6	2
13.	Dick Norman	California • 1959	39	34	401	0	1	13.	Troy Walters	Notre Dame • 1999	8	183	22.9	2
14.	Chris Lewis	California • 2001	38	20	390	3	4	14.	Emile Harry	Arizona • 1983	10	179	17.9	2
15.	Jason Palumbis	San Jose State • 1990	39	27	387	1	1	15.	Richard Sherman	at Washington • 2006	6	177	29.5	1
16.	John Paye	at San Diego State • 1985	56	40	385	0	0	16.	DeRonnie Pitts	USC • 2000	13	176	13.5	0
17.	Steve Smith	San Jose State • 1989	52	28	384	2	3		Ed McCaffrey	Washington State • 1990	7	176	25.1	3
18.	Steve Stenstrom	Colorado • 1993	42	30	382	2	5	18.	Chris Walsh	at USC • 1991	9	174	19.3	2
19.	K.J. Costello	Utah • 2018	41	26	381	2	1	19.	Coby Fleener	vs. Virginia Tech • 2011	6	173	28.8	3
13.	John Elway	Oregon State • 1982	29	23	381	0	5	20.	Luke Powell	San Jose State • 2003	12	172	14.3	2
	Jim Plunkett	California • 1969	41	22	381	3	2		Tony Hill	at UCLA • 1976	10	172	17.2	2
22.	John Elway	at Washington State • 1980	36	29	379	1	5		Eric Cross	at Hawaii • 1972	14	172	12.3	1
23.	Guy Benjamin	at UCLA • 1976	53	35	378	1	2	23.	Gene Washington	Washington • 1968	6	170	28.3	2
23. 24.		at Washington • 1977	47	28	376	1	3		Gene Washington	San Jose State • 1968	5	170	34.0	3
	Guy Benjamin Steve Stenstrom	at Northwestern • 1994		25	374	0	1	25.	DeRonnie Pitts	at Arizona State • 1998	7	169	24.1	2
25. 26.	Randy Fasani	San Jose State • 2000	38 42	18	373	1	4	20.	Troy Walters	Oregon • 1997	13	169	13.0	2
27.	Andrew Luck	Colorado • 2011	33	26	370	1	3		Brad Muster	at Oregon • 1985	14	169	12.1	2
						0	3	28.	Troy Walters	at Arizona • 1999	8	168	21.0	0
28.	Chad Hutchinson	Oregon • 1996	41	27	365			20.	Mike Tolliver	at Purdue • 1981	8	168	21.0	0
20	John Paye	Texas • 1985	40	27	365	0	3		Miles Moore	at Army • 1971	5	168	33.6	2
30.	Todd Husak	at Arizona • 1999	35	21	364	0	1	31.	Jeff James	Texas • 1985	10	167	16.7	2
าา	John Paye	Washington • 1986	47	28	364	1	2	31.	Darrin Nelson	at Washington State • 1980	11	167	15.2	2
32.	John Elway	at Washington • 1981	51	27	361	1	2	33.	Troy Walters	San Jose State • 1997	8	166	20.8	0
33.	Josh Nunes	Arizona • 2012	34	21	360	0	2	33.	Colby Parkinson	Oregon State • 2018	6	166	27.7	4
	Steve Stenstrom	at Notre Dame • 1994	59	37	360	0	2	35.	Ed McCaffrey	San Jose State • 1989	10	165	16.5	2
	Jason Palumbis	USC • 1990	45	30	360	1	3	33.	Chris Owusu	Arizona • 2010	9		18.3	1
	Steve Dils	Washington • 1978	39	27	360	3	2	27	Mark Harris			165		
37.	John Elway	Arizona • 1982	33	22	359	1	1	37.		Washington • 1995 San Jose State • 1990	9 8	163	18.1	0
38.	Jim Plunkett	at Purdue • 1969	46	23	355	0	4	20	Glyn Milburn			163	20.4	1
39.	Tanner McKee	at Arizona State • 2021	45	27	356	3	1	39.	Jeff James	at Texas • 1986	9	162	18.0	3
39.	Jason Palumbis	Washington State • 1990	30	23	353	0	3	40.	Emile Harry	Washington • 1984	5	161	32.2	1
	John Paye	San Jose State • 1983	42	21	353	1	1	41.	Mark Harris	Arizona State • 1993	7	160	22.9	1
41.	John Elway	at UCLA • 1982	39	29	352	1	2		Ty Montgomery	California • 2013	5	160	32.0	4
42.	Mark Butterfield	Washington • 1995	35		348	2	3	43.	Troy Walters	Oregon State • 1998	6	159	26.5	0
43.	K.J. Costello	at Washington • 2018	43	29	347	3	2		Jon Pinckney	UCLA • 1991	5	159	31.8	1
	Andrew Luck	vs. Oklahoma State • 2012	31	27	347	1	2	45.	Luke Powell	at San Jose State • 2001	6	158	26.3	1
45.	T.C. Ostrander	UCLA • 2007	59	27	346	0	2		DeRonnie Pitts	at Oregon • 1998	10	158	15.8	1
	Steve Stenstrom	California • 1993	51	27	346	2	1	47.	Justin Armour	Colorado • 1993	10	155	15.5	3
47.	Mark Butterfield	at USC • 1995	47	29	345	0	1	48.	Jeff James	at San Diego State • 1987	6	154	25.7	0
48.	K.J. Costello	at UCLA • 2018	37	23	344	1	5	49.	Mark Bradford	at Oregon • 2003	7	153	21.9	0
49.	K.J. Costello	Oregon State • 2018	33	23	342	1	4		Justin Armour	USC • 1994	8	153	19.1	0
	17 1 11	•	29	17	341	0	3		Andre Kirwan	Oregon State • 1993	9	153	17.0	1
50.	Kevin Hogan	UCF • 2015	25	T.	011	•								





### Rushing

	9				
Yards					
No.	Yards	Att.	Avg.	TD	Season
1.	3,132	610	5.1	33	2015
2.	2,904	584	5.0	30	2013
3.	2,837	536	5.3	39	2009
4.	2,833	480	5.9	31	2017
5.	2,779	535	5.2	34	2010
6.	2,738	518	5.3	32	2011
7.	2,716	522	5.2	20	2016
8.	2,481	528	4.7	23	1949
9.	2,440	549	4.4	23	2012
10.	2,395	490	4.9	26	2008
11.	2,336	544	4.3	27	2001
12.	2,259	506	4.5	22	1957
13.	2,064	447	4.3	22	2014
14.	1,997	501	4.0	12	1977
15.	1,972	521	3.8	14	1978
16.	1,971	527	3.7	31	1991
17.	1,961	459	4.3	17	1969
18.	1,946	493	3.9	18	1955
19.	1,929	556	3.5	24	1951
20.	1,891	506	3.7	21	1995

Fewe	st Yards				
No.	Yards	Att.	Avg.	TD	Season
1.	700	301	2.3	8	1993
2.	781	367	2.1	3	2006
3.	825	336	2.5	3	1983
4.	831	346	2.4	11	1998
5.	893	353	2.5	13	2004
6.	941	386	2.4	19	1985
7.	994	381	2.6	6	1989
8.	1,015	387	2.6	8	2005
9.	1,043	325	3.2	13	2021
10.	1,054	414	2.5	10	2003

• Since 1951

### Touchdowns

No.	TD	Season				
1.	39	2009				
2.	34	2010				
3.	33	2015				
4.	32	2011				
5.	31	1991				
	31	2017				
7.	30	2013				
8.	27	2001				
9.	26	2008				
10.	24	1951				
	24	1994				
• Since 1949						

No.	Att.	Yards	Seasor			
1.	610	3,132	2015			
2.	584	2,904	2013			
3.	556	1,929	1951			
4.	549	2,440	2012			
5.	544	2,336	2001			
6.	538	1,812	1971			
7.	536	2,837	2009			
	536	1,634	1992			
9.	535	2,779	2010			
10.	528	2,481	1949			
• Since 1949						

### Yards Per Attempt

Yards Per Attempt					
	No.	Avg.	Att.	Yards	Season
	1.	5.902	480	2,833	2017
	2.	5.293	536	2,837	2009
	3.	5.286	518	2,738	2011
	4.	5.203	522	2,716	2016
	5.	5.194	535	2,779	2010
	6.	5.134	610	3,132	2015
	7.	4.973	584	2,904	2013
	8.	4.888	490	2,395	2008
	9.	4.699	528	2,481	1949
	10.	4.464	506	2,259	1957
	11.	4.444	549	2,440	2012
	12.	4.327	477	2,064	2014
	13.	4.294	544	2,336	2001
	14.	4.272	459	1,961	1969
	15.	4.175	418	1,745	1975
	16.	3.986	501	1,997	1977
	17.	3.970	463	1,838	1980
	18.	3.947	493	1,946	1955
	19.	3.874	435	1,685	1999
	20.	3.819	475	1,814	1981
	• Since	1949			

#### Yards Per Game

No.	Avg.	G	Total	Season
1.	248.1	10	2,481	1949
2.	225.9	10	2,259	1957
3.	223.7	14	3,132	2015
4.	218.2	13	2,837	2009
5.	213.8	13	2,779	2010
6.	210.6	13	2,738	2011
7.	208.9	13	2,716	2016
8.	207.4	14	2,904	2013
9.	202.4	14	2,833	2017
10.	199.6	12	2,395	2008
11.	196.1	10	1,961	1969
12.	194.7	12	2,336	2001
13.	194.6	10	1,946	1955
14.	181.8	10	1,818	1965
15.	178.2	10	1,782	1952
16.	177.4	10	1,774	1968
17.	175.4	11	1,929	1951
18.	174.3	14	2,440	2012
19.	174.2	10	1,742	1967
20.	167.3	10	1,673	1964
• Sinc	e 1949			

Fewe	st Yards			
No.	Avg.	Yards	G	Season
1.	63.6	700	11	1993

1.	63.6	700	11	1993
2.	65.1	781	12	2006
3.	75.0	825	11	1983
4.	75.5	831	11	1998
5.	81.2	893	11	2004
6.	85.5	941	11	1985
7.	86.9	1,043	12	2021
8.	90.4	994	11	1989
9.	92.3	1,015	11	2005
10.	95.8	1,054	11	2003

#### Passing

V						
Yards						
No.	Yards	Att.	Comp.	Int.	TD	Season
1.	3,712	420	237	12	25	1999
2.	3,709	474	308	14	27	1993
3.	3,623	417	297	10	38	2011
4.	3,550	424	271	11	29	2018
5.	3,516	513	263	8	22	1998
6.	3,363	379	266	8	32	2010
7.	3,358	422	255	12	18	1994
8.	3,311	422	268	13	25	1982
9.	3,215	421	226	22	19	1970
10.	3,157	429	268	17	27	1978
11.	3,149	444	276	8	18	2019
12.	3,125	408	258	15	23	1977
13.	3,066	410	241	14	22	1981
14.	2,988	381	248	8	20	2014
15.	2,981	369	193	12	26	2001
16.	2,965	318	213	8	30	2015
17.	2,958	382	217	17	26	1969
18.	2,921	383	251	12	27	1980
19.	2,874	439	295	15	10	1985
20.	2,805	398	230	11	16	1992

#### Fewest Yards

Yards	Att.	Comp.	Int.	TD	Season
901	183	85	17	3	1961
917	159	69	14	8	1963
1,083	173	88	16	4	1964
1,172	189	95	7	11	1957
1,172	210	101	17	8	1967
1,214	200	95	12	5	1962
1,250	207	89	19	7	1966
1,275	229	104	26	4	1954
1,313	248	110	16	5	1960
1,359	205	102	10	5	1965
	901 917 1,083 1,172 1,172 1,214 1,250 1,275 1,313	901 183 917 159 1,083 173 1,172 189 1,172 210 1,214 200 1,250 207 1,275 229 1,313 248	901 183 85 917 159 69 1,083 173 88 1,172 189 95 1,172 210 101 1,214 200 95 1,250 207 89 1,275 229 104 1,313 248 110	901         183         85         17           917         159         69         14           1,083         173         88         16           1,172         189         95         7           1,172         210         101         17           1,214         200         95         12           1,250         207         89         19           1,275         229         104         26           1,313         248         110         16	901         183         85         17         3           917         159         69         14         8           1,083         173         88         16         4           1,172         189         95         7         11           1,172         210         101         17         8           1,214         200         95         12         5           1,250         207         89         19         7           1,275         229         104         26         4           1,313         248         110         16         5

#### Touchdowns

No.	TD	Season
1.	38	2011
2.	32	2010
3.	30	2015
4.	29	2018
5.	27	1980
	27	1993
	27	1978
8.	26	1969
	26	2001
10.	25	1979
	25	1982
	25	1999





### Rushing

Yards	8				
No.	Yards	Att.	Avg.	TD	Season
1.	3,132	610	5.1	33	2015
2.	2,904	584	5.0	30	2013
3.	2,837	536	5.3	39	2009
4.	2,833	480	5.9	31	2017
5.	2,779	535	5.2	34	2010
6.	2,738	518	5.3	32	2011
7.	2,716	522	5.2	20	2016
8.	2,481	528	4.7	23	1949
9.	2,440	549	4.4	23	2012
10.	2,395	490	4.9	26	2008
11.	2,336	544	4.3	27	2001
12.	2,259	506	4.5	22	1957
13.	2,064	447	4.3	22	2014
14.	1,997	501	4.0	12	1977
15.	1,972	521	3.8	14	1978
16.	1,971	527	3.7	31	1991
17.	1,961	459	4.3	17	1969
18.	1,946	493	3.9	18	1955
19.	1,929	556	3.5	24	1951
20.	1,891	506	3.7	21	1995

Fewe	st Yards				
No.	Yards	Att.	Avg.	TD	Season
1.	700	301	2.3	8	1993
2.	781	367	2.1	3	2006
3.	825	336	2.5	3	1983
4.	831	346	2.4	11	1998
5.	893	353	2.5	13	2004
6.	941	386	2.4	19	1985
7.	994	381	2.6	6	1989
8.	1,015	387	2.6	8	2005
9.	1,054	414	2.5	10	2003
10.	1,119	366	3.1	13	1988
•					

Since 1951

#### Touchdowns

No.	TD	Season
1.	39	2009
2.	34	2010
3.	33	2015
٥.	33	2013
4.	32	2011
5.	31	1991
	31	2017
7.	30	2013
8.	27	2001
9.	26	2008
10.	24	1951
	24	1994

• Since 1949

#### Attempts

	1					
No.	Att.	Yards	Season			
1.	610	3,132	2015			
2.	584	2,904	2013			
3.	556	1,929	1951			
4.	549	2,440	2012			
5.	544	2,336	2001			
6.	538	1,812	1971			
7.	536	2,837	2009			
	536	1,634	1992			
9.	535	2,779	2010			
10.	528	2,481	1949			
• Since 1949						

#### Yards Per Attempt

		1		
No.	Avg.	Att.	Yards	Season
1.	5.902	480	2,833	2017
2.	5.293	536	2,837	2009
3.	5.286	518	2,738	2011
4.	5.203	522	2,716	2016
5.	5.194	535	2,779	2010
6.	5.134	610	3,132	2015
7.	4.973	584	2,904	2013
8.	4.888	490	2,395	2008
9.	4.699	528	2,481	1949
10.	4.464	506	2,259	1957
11.	4.444	549	2,440	2012
12.	4.327	477	2,064	2014
13.	4.294	544	2,336	2001
14.	4.272	459	1,961	1969
15.	4.175	418	1,745	1975
16.	3.986	501	1,997	1977
17.	3.970	463	1,838	1980
18.	3.947	493	1,946	1955
19.	3.874	435	1,685	1999
20.	3.819	475	1,814	1981
• Since	1949			

	Per Gam	-		
No.	Avg.	G	Total	Season
1.	248.1	10	2,481	1949
2.	225.9	10	2,259	1957
3.	223.7	14	3,132	2015
4.	218.2	13	2,837	2009
5.	213.8	13	2,779	2010
6.	210.6	13	2,738	2011
7.	208.9	13	2,716	2016
8.	207.4	14	2,904	2013
9.	202.4	14	2,833	2017
10.	199.6	12	2,395	2008
11.	196.1	10	1,961	1969
12.	194.7	12	2,336	2001
13.	194.6	10	1,946	1955
14.	181.8	10	1,818	1965
15.	178.2	10	1,782	1952
16.	177.4	10	1,774	1968
17.	175.4	11	1,929	1951
18.	174.3	14	2,440	2012
19.	174.2	10	1,742	1967
20.	167.3	10	1,673	1964
• Sinc	e 1949			

#### Fewest Yards Per Game

I CVVC	st raius i			
No.	Avg.	Yards	G	Season
1.	63.6	700	11	1993
2.	65.1	781	12	2006
3.	75.0	825	11	1983
4.	75.5	831	11	1998
5.	81.2	893	11	2004
6.	85.5	941	11	1985
7.	90.4	994	11	1989
8.	92.3	1,015	11	2005
9.	95.8	1,054	11	2003
10.	101.7	1,119	11	1988

### Passing

	0					
Yards	5					
No.	Yards	Att.	Comp.	Int.	TD	Season
1.	3,712	420	237	12	25	1999
2.	3,709	474	308	14	27	1993
3.	3,623	417	297	10	38	2011
4.	3,550	424	271	11	29	2018
5.	3,516	513	263	8	22	1998
6.	3,363	379	266	8	32	2010
7.	3,358	422	255	12	18	1994
8.	3,311	422	268	13	25	1982
9.	3,215	421	226	22	19	1970
10.	3,157	429	268	17	27	1978
11.	3,149	444	276	8	18	2019
12.	3,125	408	258	15	23	1977
13.	3,066	410	241	14	22	1981
14.	2,988	381	248	8	20	2014
15.	2,981	369	193	12	26	2001
16.	2,965	318	213	8	30	2015
17.	2,958	382	217	17	26	1969
18.	2,921	383	251	12	27	1980
19.	2,874	439	295	15	10	1985
20.	2,805	398	230	11	16	1992

#### Fewest Yards

Yards	Att.	Comp.	Int.	TD	Season
901	183	85	17	3	1961
917	159	69	14	8	1963
1,083	173	88	16	4	1964
1,172	189	95	7	11	1957
1,172	210	101	17	8	1967
1,214	200	95	12	5	1962
1,250	207	89	19	7	1966
1,275	229	104	26	4	1954
1,313	248	110	16	5	1960
1,359	205	102	10	5	1965
	901 917 1,083 1,172 1,172 1,214 1,250 1,275 1,313	901 183 917 159 1,083 173 1,172 189 1,172 210 1,214 200 1,250 207 1,275 229 1,313 248	901 183 85 917 159 69 1,083 173 88 1,172 189 95 1,172 210 101 1,214 200 95 1,250 207 89 1,275 229 104 1,313 248 110	901         183         85         17           917         159         69         14           1,083         173         88         16           1,172         189         95         7           1,172         210         101         17           1,214         200         95         12           1,250         207         89         19           1,275         229         104         26           1,313         248         110         16	901         183         85         17         3           917         159         69         14         8           1,083         173         88         16         4           1,172         189         95         7         11           1,172         210         101         17         8           1,214         200         95         12         5           1,250         207         89         19         7           1,275         229         104         26         4           1,313         248         110         16         5

#### Touchdowns

No.	TD	Seasor
1.	38	2011
2.	32	2010
3.	30	2015
4.	29	2018
5.	27	1980
	27	1993
	27	1978
8.	26	1969
	26	2001
10.	25	1979
	25	1982

#### Attempts

No.	Att.	Yards	Season
1.	513	3,516	1998
2.	474	3,709	1993
3.	444	3,149	2019
4.	439	2,874	1985
5.	437	2,604	1989
6.	429	3,157	1978
7.	424	2,536	2007
	424	3,550	2018
9.	422	3,311	1982
	422	3,358	1994

25 1999





Vards	s Per Gam	10				
No.	Avg.	G	Yards	Season		
1.	337.2	11	3,709	1993		
			,			
2.	319.6	11	3,516	1998		
3.	309.3	12	3,712	1999		
4.	305.3	11	3,358	1994		
5.	301.0	11	3,311	1982		
6.	295.8	10	2,958	1969		
7.	278.7	11	3,066	1981		
	278.7	13	3,623	2011		
9.	273.1	13	3,550	2018		
10.	267.9	12	3,215	1970		
11.	265.5	11	2,921	1980		
12.	263.1	12	3,157	1978		
13.	262.4	12	3,149	2019		
14.	261.3	11	2,874	1985		
15.	260.4	12	3,125	1977		
16.	258.7	13	3,363	2010		
			,			
17.	254.7	11	2,802	1983		
18.	252.1	10	2,521	1968		
19.	251.2	11	2,763	1990		
20.	248.4	12	2,981	2001		
_						
	st Yards F			Coacon		
No.	Avg.	Yards	G	Season		
1.	90.1	901	10	1961		
2.	91.7	917	10	1963		
3.	108.3	1,083	10	1964		
4.	117.2	1,172	10	1957		
	117.2	1,172	10	1967		
6.	121.4	1,214	10	1962		
7.	125.0	1,250	10	1966		
8.	127.5	1,275	10	1954		
9.	131.3	1,313	10	1960		
10.	135.9	1,359	10	1965		
	pletions					
No.			Season			
1.	308	3,709	1993			
2.	297	3,623	2011			
3.	295	2,874	1985			
4.	276	3,149	2019			
5.	268	3,311	1982			
	268	3,157	1978			
7.	266	3,363	2010			
8.	263	3,516	1998			
9.	258	3,125	1977			
10.	271	3,550	2018			
		,				
Com	pletion Pe	ercentag	ge			
No.	Pct.	Att.	Comp.	Int.	TD	Season
1.	.712	417	297	10	38	2011
2.	.702	379	266	8	32	2010
3.	.672	439	295	15	10	1985
4.	.670	318	213	8	30	2015
5.	.667	366	244	11	11	1990
6.	.655	383	251	12	27	1980
7.	.651	381	248	8	20	2014
8.	.650	474	308	14	27	1993
o. 9.						
J.	.639	424	271	11	29	2018

10. .635 422 268 13 25 1982

No.	s Total	TD	PAT	2-PT	FG	Saf.	Season
1.	561	73	68	1	17	1	2011
2.	529	68	67	0	18	0	2015
3.	524	68	61	2	17	0	2010
4.	461	59	53	3	16	0	2009
5.	453	56	54	0	21	0	2017
6.	452	56	54	0	20	1	2013
7.	422	55	48	4	12	0	2001
8.	418	53	49	0	15	3	1999
9.	390	49	45	0	17	0	2012
10.	369	46	42	2	15	1	2018
• 31110	e 1951						
Fewe	st Points						
No.	Total	TD	PAT	2-PT	FG	Saf.	Season
1.	93	13	6	3	1	0	1958
2.	105	15	9	0	0	0	1961
3.	111	15	8	2	3	0	1960
4.	123	19	9	0	0	0	1954
5.	124	17	7	3	3	0	1962
6.	127	15	13	0 1	8 7	0	2006
7. 8.	144 149	18 19	13 13	2	6	0	1965 1966
9.	150	18	15	0	9	0	1964
10.	154	18	12	4	8	1	1963
	e 1951	10			Ü	-	1000
Point	s Per Gai	mρ					
	PPG	Games	Points	Season			
No. 1.			Points 561	Season 2011			
No.	PPG	Games					
No. 1.	PPG 43.2	Games 13	561	2011			
No. 1. 2.	PPG 43.2 40.3	Games 13 13	561 524	2011 2010			
No.  1. 2. 3.	PPG 43.2 40.3 37.8	13 13 14	561 524 529	2011 2010 2015			
No. 1. 2. 3. 4.	PPG 43.2 40.3 37.8 35.5	13 13 14 13	561 524 529 461	2011 2010 2015 2009			
No.  1. 2. 3. 4. 5.	PPG 43.2 40.3 37.8 35.5 35.2	13 13 14 13 12	561 524 529 461 422	2011 2010 2015 2009 2001			
No.  1. 2. 3. 4. 5. 6.	PPG 43.2 40.3 37.8 35.5 35.2 34.9	13 13 14 13 12 10	561 524 529 461 422 349	2011 2010 2015 2009 2001 1969			
No. 1. 2. 3. 4. 5. 6. 7.	PPG 43.2 40.3 37.8 35.5 35.2 34.9 34.8	13 13 14 13 12 10 12	561 524 529 461 422 349 418	2011 2010 2015 2009 2001 1969 1999			
No.  1. 2. 3. 4. 5. 6. 7. 8. 9.	PPG 43.2 40.3 37.8 35.5 35.2 34.9 34.8 32.4 32.3 30.7	Games  13  14  13  12  10  12  14	561 524 529 461 422 349 418 453	2011 2010 2015 2009 2001 1969 1999 2017			
No.  1. 2. 3. 4. 5. 6. 7. 8. 9.	PPG 43.2 40.3 37.8 35.5 35.2 34.9 34.8 32.4 32.3	Games  13  14  13  12  10  12  14  14	561 524 529 461 422 349 418 453	2011 2010 2015 2009 2001 1969 1999 2017 2013			
No.  1. 2. 3. 4. 5. 6. 7. 8. 9. 110. • Since	PPG 43.2 40.3 37.8 35.5 35.2 34.9 34.8 32.4 32.3 30.7 e 1951 st Points	Games       13       14       13       14       12       10       12       14       14       12       Per Gam	561 524 529 461 422 349 418 453 452 368	2011 2010 2015 2009 2001 1969 1999 2017 2013 1991			
No.  1. 2. 3. 4. 5. 6. 7. 8. 9. 110. • Since	PPG 43.2 40.3 37.8 35.5 35.2 34.9 34.8 32.4 32.3 30.7 e 1951 st Points PPG	Games           13           13           14           13           12           10           12           14           14           12           Per Gam           Games	561 524 529 461 422 349 418 453 452 368	2011 2010 2015 2009 2001 1969 1999 2017 2013 1991			
No. 1. 2. 3. 4. 5. 6. 7. 8. 9. 110. • Since	PPG 43.2 40.3 37.8 35.5 35.2 34.9 34.8 32.4 32.3 30.7 e 1951 st Points PPG 9.3	Games       13       13       14       13       12       10       12       14       14       12       Per Games       10	561 524 529 461 422 349 418 453 452 368	2011 2010 2015 2009 2001 1969 1999 2017 2013 1991 Season 1958			
No. 1. 2. 3. 4. 5. 6. 7. 8. 9. 110. • Since Fewer No. 1. 2.	PPG 43.2 40.3 37.8 35.5 35.2 34.9 34.8 32.4 32.3 30.7 e 1951 st Points PPG 9.3 10.5	Games   13   13   14   13   12   10   12   14   14   12     Per Gam   Games   10   10	561 524 529 461 422 349 418 453 452 368	2011 2010 2015 2009 2001 1969 1999 2017 2013 1991 Season 1958 1961			
No. 1. 2. 3. 4. 5. 6. 7. 8. 9. 110. • Since No. 1. 2. 3.	PPG 43.2 40.3 37.8 35.5 35.2 34.9 34.8 32.4 32.3 30.7 e 1951 st Points PPG 9.3 10.5 10.6	Games   13   13   14   13   12   10   12   14   14   12	561 524 529 461 422 349 418 453 452 368 ne Points 93 105 127	2011 2010 2015 2009 2001 1969 1999 2017 2013 1991 Season 1958 1961 2006			
No. 1. 2. 3. 4. 5. 6. 7. 8. 9. 10. • Since Fewer No. 1. 2. 3. 4.	PPG  43.2  40.3  37.8  35.5  35.2  34.9  34.8  32.4  32.3  30.7 e 1951  st Points  PPG  9.3  10.5  10.6  11.1	Games       13       13       14       13       12       10       12       14       14       12       Per Games       10       12       10       12       10       12       10	561 524 529 461 422 349 418 453 452 368 ne Points 93 105 127 111	2011 2010 2015 2009 2001 1969 1999 2017 2013 1991 Season 1958 1961 2006 1960			
No. 1. 2. 3. 4. 5. 6. 7. 8. 9. 110. • Since Fewer No. 1. 2. 3. 4. 5.	PPG  43.2  40.3  37.8  35.5  35.2  34.9  34.8  32.4  32.3  30.7 e 1951  st Points  PPG  9.3  10.5  10.6  11.1  12.3	Games       13       13       14       13       12       10       12       14       14       12       Per Gam       Games       10       12       10       10       10       10       10       10	561 524 529 461 422 349 418 453 452 368 Points 93 105 127 111 123	2011 2010 2015 2009 2001 1969 1999 2017 2013 1991 Season 1958 1961 2006 1960 1954			
No. 1. 2. 3. 4. 5. 6. 7. 8. 9. 10. • Since Fewer No. 1. 2. 3. 4. 5. 6.	PPG  43.2 40.3 37.8 35.5 35.2 34.9 34.8 32.4 32.3 30.7 e 1951 st Points PPG  9.3 10.5 10.6 11.1 12.3 12.4	Games   13   13   14   13   12   10   12   14   14   12	561 524 529 461 422 349 418 453 452 368 Points 93 105 127 111 123 124	2011 2010 2015 2009 2001 1969 1999 2017 2013 1991 Season 1958 1961 2006 1960 1954 1962			
No. 1. 2. 3. 4. 5. 6. 7. 8. 9. 10. • Since Fewer No. 1. 2. 3. 4. 5. 6. 7.	PPG 43.2 40.3 37.8 35.5 35.2 34.9 34.8 32.4 32.3 30.7 e 1951 st Points PPG 9.3 10.5 10.6 11.1 12.3 12.4 14.4	Games  13 14 13 14 13 12 10 12 14 14 12  Per Gam Games 10 10 10 10 10 10 10	561 524 529 461 422 349 418 453 452 368 Points 93 105 127 111 123 124 144	2011 2010 2015 2009 2001 1969 1999 2017 2013 1991 Season 1958 1961 2006 1960 1960 1962 1965			
No.  1. 2. 3. 4. 5. 6. 7. 8. 9. 10. • Since Fewers No. 1. 2. 3. 4. 5. 6. 7. 8.	PPG  43.2  40.3  37.8  35.5  35.2  34.9  34.8  32.4  32.3  30.7 e 1951  st Points  PPG  9.3  10.5  10.6  11.1  12.3  12.4  14.4  14.5	Games  13 14 13 14 13 12 10 12 14 14 12  Per Games 10 10 10 10 10 11	561 524 529 461 422 349 418 453 452 368 Points 93 105 127 111 123 124 144 159	2011 2010 2015 2009 2001 1969 1999 2017 2013 1991 Season 1958 1961 2006 1960 1962 1965 1983			
No. 1. 2. 3. 4. 5. 6. 7. 8. 9. 10. • Since Fewer No. 1. 2. 3. 4. 5. 6. 7.	PPG 43.2 40.3 37.8 35.5 35.2 34.9 34.8 32.4 32.3 30.7 e 1951 st Points PPG 9.3 10.5 10.6 11.1 12.3 12.4 14.4	Games  13 14 13 14 13 12 10 12 14 14 12  Per Gam Games 10 10 10 10 10 10 10	561 524 529 461 422 349 418 453 452 368 Points 93 105 127 111 123 124 144	2011 2010 2015 2009 2001 1969 1999 2017 2013 1991 Season 1958 1961 2006 1960 1960 1962 1965			

			Offense				
Saf.	Coacon		Gained	Rush	Dace	Caacan	
3aı. 1	Season 2011	1.	Yards		Pass		
0	2011	1. 2.	6,361 6,142	2,738 2,779	3,623 3,363	2011	
0	2010	2. 3.	6,097	3,132	2,965	2010 2015	
0	2009	3. 4.	,	2,904	2,771		
0	2017		5,675	,	,	2013	
1	2013	5. 6.	5,559	2,837	2,722	2009	
0	2001	7.	5,441	2,833 1,685	2,608	2017	
3	1999	7. 8.	5,397	,	3,712	1999	
0	2012		5,317	2,336	2,981	2001	
1	2018	9.	5,242 5,129	2,440	2,802	2012	
		10.	5,129	1,972	3,157	1978	
		Fewe	st Yards (				
Saf.	Season	No.	Yards		Pass	Season	
0	1958	1.	2,377	1,476	901	1961	
0	1961	2.	2,530	1,217	1,313	1960	
0	1960	3.	2,559	1,642	917	1963	
0	1954	4.	2,728	1,453	1,275	1954	
0	1962	5.	2,756	1,673	1,083	1964	
0	2006	6.	2,758	1,544	1,214	1962	
0	1965	7.	2,783	781	2,002	2006	
0	1966	8.	2,830	1,249	1,581	1958	
0	1964	9.	2,914	1,742	1,172	1967	
1	1963	10.	2,918	1,668	1,250	1966	
		Yards	Gained F	Per Gam	e		
		No.	YPG	Yards		Season	
		1.	491.9	4,919	10	1969	
		2.	489.3	6,361	13	2011	
		3.	472.5	6,142	13	2010	
		4.	449.8	5,397	12	1999	
		5.	444.5	4,889	11	1994	
		6.	443.6	4,880	11	1981	
		7.	443.1	5,317	12	2001	
		8.	435.5	6,097	14	2015	
		9.	432.6	4,759	11	1980	
		10.	427.4	5,129	12	1978	
		• Sinc	e 1951				
		Fewe	st Yards (	Gained F	er Game	9	
		No.	YPG	Yards	Games	Season	
		1.	231.9	2,783	12	2006	
		2.	237.7	2,377	10	1961	
		3.	253.0	2,530	10	1960	
		4.	255.9	2,559	10	1963	
		5.	272.8	2,728	10	1954	
		6.	275.6	2,756	10	1964	
		7.	275.8	2,758	10	1962	
		8.	283.0	2,830	10	1958	
			283.0	3,113	11	2003	
		10.	287.9	3,167	11	1973	
		• Sinc	e 1951				





#### **Rushing Defense**

Fewe	st Rushin	g Yards	Allowed	Per Game	e
No.	Avg.	G	Yards	Season	
1.	84.4	13	1,097	2011	
2.	89.4	14	1,251	2013	
3.	97.0	14	1,358	2012	
4.	104.5	13	1,358	2014	
5.	110.2	10	1,102	1969	
6.	111.9	12	1,343	2001	
7.	112.5	12	1,350	1986	
8.	120.8	13	1,571	2010	
9.	123.6	13	1,607	1992	
10.	124.9	11	1,374	1989	
• Sinc	e 1953				

Most	Rushing Y	ards Al	lowed Pe	er Game
No.	Avg.	G	Yards	Season
1.	248.0	12	2,976	1977
2.	246.6	10	2,466	1958
3.	232.8	10	2,328	1959
4.	231.0	11	2,541	1975
5.	228.8	11	2,517	1993
6.	226.5	10	2,265	1960
7.	223.0	10	2,230	1956
8.	221.1	11	2,432	1973
9.	219.4	11	2,413	1979
10.	214.6	11	2,361	1983
• Sinc	e 1953			

#### **Passing Defense**

Fewe	st Passing	Yards	Allowed	Per Game
No.	Avg.	G	Yards	Season
1.	77.0	10	770	1961
2.	85.0	10	850	1956
3.	89.7	10	897	1958
4.	95.0	10	950	1955
5.	95.7	10	957	1965
6.	97.3	12	1,168	1971
7.	103.6	10	1,036	1953
8.	109.8	10	1,098	1962
9.	112.5	11	1,237	1972
10.	112.7	10	1,127	1960
• Sinc	e 1953			

Most	Passing Y	ards Al	lowed Pe	r Game
No.	Avg.	G	Yards	Season
1.	296.3	11	3,259	2003
2.	288.3	12	3,459	1999
3.	285.9	11	3,145	2005
4.	279.5	12	3,354	2019
5.	274.1	12	3,289	2001
6.	266.2	12	3,194	2007
7.	264.8	13	3,442	2009
8.	264.0	13	3,432	2018
9.	262.9	11	2,892	1998
10.	255.1	11	2,806	1987
• Sinc	e 1953			

### **Scoring Defense**

Fewest Points Allowed Per Game											
No.	PPG	G	Points	Season							
1.	11.3	12	135	1971							
2.	13.5	10	135	1955							
3.	13.8	10	138	1964							
4.	14.6	10	146	1966							
5.	14.8	10	148	1953							
6.	14.9	10	149	1965							
7.	15.1	13	196	1992							
8.	15.8	10	158	1957							
9.	15.9	12	191	1986							
10.	16.2	10	162	1968							
• Sinc	e 1951										

Most	Points All	owed F	er Game						
No.	PPG	G	Points	Season					
1.	35.4	11	389	1993					
2.	34.3	11	377	2002					
3.	33.2	11	365	1998					
4.	32.6	11	359	1994					
5.	31.4	12	377	2006					
6.	30.6	11	337	2005					
7.	30.3	12	364	1999					
8.	29.8	12	358	2019					
9.	29.5	11	324	2003					
10.	28.8	11	317	1997					
• Since 1951									

### Total Defense

Fewe	st Yards <i>l</i>	Allowed P	er Gar	ne
No.	YPG	Yards	G	Season
1.	226.2	2,714	12	1971
2.	236.1	2,361	10	1965
3.	242.3	2,423	10	1955
4.	267.5	2,675	10	1964
5.	269.6	2,696	10	1962
6.	274.0	2,740	10	1953
7.	275.8	2,758	10	1967
8.	279.4	3,632	13	1992
9.	280.3	2,803	10	1966
10.	282.4	3,671	13	2014
• Sinc	e 1953			

#### Most Yards Allowed Per Game

No.	YPG	Yards	G	Season
1.	465.4	5,119	11	1993
2.	443.5	4,879	11	1998
3.	442.7	5,312	12	1999
4.	441.9	4,861	11	2005
5.	435.5	5,226	12	2007
6.	433.8	4,772	11	2003
7.	430.2	5,163	12	2019
8.	428.5	4,714	11	1982
9.	410.1	5,331	13	2018
10.	407.6	4,483	11	1987
• Sinc	e 1953			





Passin	σ	Att.	Comp.	Pct.	Int	Yards TD	Rushing		Att.	Yards	Avg.	TD	Reception	nc	Rec.	Yards	Avg.	TD
1951	Gary Kerkorian	208	114	.548	9	1,583 7	1951	Harry Hugasian	127	491	3.9	9	1951	Bill McColl	46	669	14.5	7
1952	Bob Garrett	126	60	.476	15	871 10	1952	Bob Mathias	147	653	4.4	6	1952	Sam Morley	40	523	13.1	6
1953	Bob Garrett	205	118	.576		1,637 17	1953	Ron Cook	80	424	5.3	5	1953	Sam Morley	45	594	13.2	6
1954	John Brodie	163	81	.497	16	937 4	1954	Bill Tarr	154	729	4.7	7	1954	John Stewart	36	577	16.0	2
1955	John Brodie	133	76	.571	7	1,024 5	1955	Bill Tarr	172	687	4.0	8	1955	John Stewart	23	296	12.9	1
1956	John Brodie	240	139	.579	14	1,633 12	1956	Lou Valli	120	628	5.2	9	1956	Paul Camera	28	350	12.5	2
1957	Jack Douglas	146	78	.534	6	957 9	1957	Chuck Shea	163	840	5.2	7	1957	Gary Van Galder	18	182	10.2	1
1958	Bob Nicolet	146	77	.527	5	724 2	1958	Doug Dick	60	252	4.2	0	1958	Chris Burford	45	493	11.0	2
1959	Dick Norman	263	152	.578		1,963 11	1959	Skip Face	96	362	3.8	11	1959	Chris Burford	61	757	12.4	6
1960	Dick Norman	201	95	.473		1,057 4	1960	Gil Dowd	116	477	4.1	5	1960	Skip Face	29	270	9.3	3
1961	Rod Sears	82	37	.451	4	358 0	1961	Ken Babajian	55	189	3.4	4	1961	George Honore	22	225	10.2	0
1962	Steve Thurlow	115	55	.478	7	768 1	1962	J.D. Lodato	84	357	4.3	2	1962	Frank Patitucci	22	259	11.8	1
1963	Dick Berg	62	29	.468	5	301 1	1963	Steve Thurlow	92	495	5.4	4	1963	Bob Howard	11	174	15.8	2
1964	Terry DeSylvia	71	39	.549	7	451 1	1964	Ray Handley	197	936	4.8	4	1001	Dick Ragsdale	11	129	11.7	3
1965	Dave Lewis	183	94	.514		1,257 5	1965	Ray Handley	163	654	4.0	7	1964	John Mason	22	250	11.4	0
1966	Gene Washington		35	.343	11	479 4	1966	Jack Root	136	571	4.2	6	1965	Mike Connelly	29	366	12.6	1
1967	Chuck Williams	153	76	.497	11	923 7	1967	Nate Kirtman	130	573	4.6	1	1966	Bob Conrad	45	555	12.3	2
1968	Jim Plunkett	268	142	.530		2,156 14	1968	Howie Williams	105	499	4.8	3	1967	Gene Washington	48	575	12.0	2
1969	Jim Plunkett	336	197	.586	15	2,673 20	1969	Bubba Brown	127	588	4.6	4	1968	Gene Washington	71	1,117	15.7	8
1970	Jim Plunkett	388	211	.544	19	2,980 19	1970	Hillary Shockley	181	657	3.6	7	1969	Bob Moore	38	476	12.5	4
1971	Don Bunce	341	186	.545	16	2,555 13	1971	Jackie Brown	130	539	4.1	6	1970	Randy Vataha	54	895	16.6	7
1972	Mike Boryla	350	183	.523		2,284 14	1972	John Winesberry	125	536	4.3	7	1971	John Winesberry	45	655	14.6	4
1973	Mike Boryla	256	140	.547		1,629 17	1973	Scott Laidlaw	145	639	4.4	4	1972	Eric Cross	53	730	13.8	9
1974	Mike Cordova	295	128	.434		1,569 10	1974	Scott Laidlaw Scott Laidlaw	156	636	4.1	4	1973	Bill Singler	31	501	16.2	5
						1,311 11												
1975	Mike Cordova	231	106	.459			1975	Don Stevenson	138	650	4.7	2	1974	Tony Hill	34	542	15.9	2
1976	Guy Benjamin	295	170	.576		1,982 12	1976	Don Stevenson	121	452	3.7	1	1075	Eric Test	34	419	12.3	3
1977	Guy Benjamin	366	231	.631		2,790 22	1977	Darrin Nelson	194	1,105	5.7	3	1975	Tony Hill	55	916	16.7	7
1978	Steve Dils	419	264	.630		3,153 25	1978	Darrin Nelson	183	1,161	6.3	6	1976	Tony Hill	44	696	15.8	8
1979	Turk Schonert	221	148	.670	6	1,927 19	1979	Vincent White	104	475	4.6	1	1977	James Lofton	57	1,010	17.7	14
1980	John Elway	379	248	.654	11	2,889 27	1980	Darrin Nelson	161	889	5.5	4	1978	Ken Margerum	58	1,029	17.7	11
1981	John Elway	366	214	.584	13	2,674 20	1981	Darrin Nelson	192	1,014	5.3	11	1979	Andre Tyler	45	652	14.5	5
1982	John Elwav	405	262	.646		3,242 24	1982	Mike Dotterer	113	535	4.7	8	1980	Andre Tyler	53	737	13.9	7
1983	John Paye	297	150	.505		1,971 10	1983	Thomas Henley	66	228	3.5	1	1981	Darrin Nelson	67	846	12.6	5
1984	Fred Buckley	166	81	.488		940 5	1984	Brad Muster	184	823	4.5	2	1982	Vincent White	68	677	10.0	8
1985	John Paye	405	271	.669		2,589 10	1985	Brad Muster	140	521	3.7	6	1983	Mike Tolliver	58	656	11.3	3
1986		349	217	.622		2,363 10	1986	Brad Muster	260	1,123		13	1984	Brad Muster	31	228	6.9	0
	John Paye										4.3							
1987	Brian Johnson	203	112	.552		1,510 11	1987	Brad Muster	119	543	4.6	7	1985	Brad Muster	78	654	8.3	4
1988	Jason Palumbis	228	128	.561		1,569 8	1988	Jon Volpe	228	1,027	4.5	6	1986	Brad Muster	65	618	9.5	3
1989	Steve Smith	270	150	.556		1,502 7	1989	Scott Eschelman	77	334	4.3	0	1987	Jeff James	42	516	12.3	3
1990	Jason Palumbis	341	234	.686	9	2,579 11	1990	Glyn Milburn	152	729	4.8	2	1988	Charlie Young	43	560	13.0	2
1991	Steve Stenstrom	229	135	.590	8	1,853 15	1991	Tommy Vardell	247	1,188	4.8	22	1989	Ed McCaffrey	53	871	16.4	4
1992	Steve Stenstrom	363	214	.590	10	2,609 16	1992	Glyn Milburn	186	870	4.7	8	1990	Glyn Milburn	64	632	9.9	2
1993	Steve Stenstrom	455	300	.659	14	3,627 27	1993	Ellery Roberts	111	419	3.8	3	1991	Chris Walsh	71	995	14.0	6
1994	Steve Stenstrom	333	217	.652		2,822 16	1994	Anthony Bookman	129	577	4.5	7	1992	Mike Cook	55	704	12.8	1
1995	Mark Butterfield	360	209	.581		2,672 19	1995	Anthony Bookman	196	918	4.7	3	1993	Ethan Allen	52	313	6.0	1
1996	Chad Hutchinson	340	212	.624		2,360 11	1996	Mike Mitchell	180	883	4.9	4	1994	Justin Armour	67	1,092	16.3	7
1997	Chad Hutchinson	315	189	.600		2,101 10	1997	Anthony Bookman	122	800	6.6	7	1995	Mark Harris	60	1,021	17.0	6
1998	Todd Husak	447	233	.521	7	3,092 17	1998	Cov Wire	85	298	3.5	2	1996	Brian Manning	40	425	10.6	1
1999	Todd Husak	342	193	.564		,	1999	Brian Allen	121	608	5.0	4	1997		86	1,206	14.0	8
			93			2,946 18			179					Troy Walters				
2000	Randy Fasani	180		.517		1,400 11	2000	Kerry Carter		729	4.1	6	1998	DeRonnie Pitts	74	1,012	13.7	7
2001	Randy Fasani	188	97	.516		1,594 13	2001	Brian Allen	184	940	5.1	9	1999	Troy Walters	77	1,508	19.6	10
2002	Kyle Matter	214	116	.542		1,219 8	2002	Kerry Carter	149	524	3.5	2	2000	DeRonnie Pitts	77	882	11.5	8
2003	Chris Lewis	207	100	.483		1,178 8	2003	Kenneth Tolon	150	522	3.5	2	2001	Luke Powell	45	884	19.6	7
2004	Trent Edwards	273	149	.546		1,732 9	2004	J.R. Lemon	93	440	4.7	6	2002	Teyo Johnson	41	467	11.4	8
2005	Trent Edwards	268	168	.627		1,934 17	2005	Jason Evans	72	248	3.4	1	2003	Luke Powell	45	520	11.6	3
2006	Trent Edwards	156	94	.603	6	1,027 6	2006	Anthony Kimble	114	470	4.1	2	2004	Alex Smith	52	706	13.6	3
2007	T.C. Ostrander	229	130	.568	3	1,422 7	2007	Anthony Kimble	115	509	4.4	8	2005	Mark Bradford	37	609	16.5	6
2008	Tavita Pritchard	254	147	.579		1,633 10	2008	Toby Gerhart	210	1,136	5.4	15	2006	Richard Sherman	34	581	17.1	3
2009	Andrew Luck	288	162	.563		2,575 13	2009	Toby Gerhart	343	1,871	5.5	28	2007	Mark Bradford	51	642	12.6	3
2010	Andrew Luck	372	263	.707		3,338 32	2010	Stepfan Taylor	223	1,137	5.1	15	2008	Ryan Whalen	41	508	12.4	1
2011	Andrew Luck	404	288	.713		3,517 37	2011	Stepfan Taylor	242	1,330	5.5	10	2009	Ryan Whalen	57	926	16.2	4
2011	Josh Nunes	235	124	.528		1,643 10	2011	Stepfan Taylor	322	1,530	4.8	13	2010	Doug Baldwin	58	857	14.8	9
				.610								21				749	13.4	
2013	Kevin Hogan	295	180			2,630 20	2013	Tyler Gaffney	330	1,709	5.2		2011	Griff Whalen	56			4
2014	Kevin Hogan	352	232	.659		2,792 19	2014	Remound Wright	135	601	4.5	11	2012	Zach Ertz	69	898	13.0	6
2015	Kevin Hogan	304	206	.678		2,867 27	2015	Christian McCaffrey	337	2,019	6.0	8	2013	Ty Montgomery	61	958	15.7	10
2016	Ryan Burns	167	102	.611		1,151 5	2016	Christian McCaffrey	253	1,603	6.3	13	2014	Ty Montgomery	61	604	9.9	3
2017	K.J. Costello	211	124	.588		1,573 14	2017	Bryce Love	263	2,118	8.1	19	2015	Christian McCaffrey	45	645	14.3	5
2018	K.J. Costello	413	269	.651		3,540 29	2018	Bryce Love	166	739	4.5	6	2016	Trent Irwin	37	442	11.9	1
2019	Davis Mills	241	158	.656		1,960 11	2019	Cameron Scarlett	201	840	4.2	7		Christian McCaffrey	37	310	8.4	3
2020	Davis Mills	195	129	.662	3	1,508 7	2020	Austin Jones	126	550	4.4	9	2017	JJ Arcega-Whiteside	48	781	16.3	9
2021	Tanner McKee	315	206	.654		2,327 15	2021	Nathaniel Peat	79	404	5.1	3	2018	JJ Arcega-Whiteside	63	1,059	16.8	14
						,							2019	Michael Wilson	56	672	12.0	5
													2020	Simi Fehoko	37	574	15.5	3
													2021	Elijah Higgins	45	500	11.1	4
														1				





Receivir	ng Yards	Rec.	Yards	Avg.	TD	Scoring		TD	ХР	2XP	FG	Total	Total Of		Rush	Pass	Yards	Avg.
1951	Bill McColl	46	669	14.5	7	1951	Harry Hugasian	10	0	0	0	60	1951	Gary Kerkorian	19	1,583	1,602	145.6
1952	Sam Morley	40	523	13.1	6	1952	Bob Mathias	6	0	0	0	36	1952	Bob Mathias	653	225	878	87.8
1953	Sam Morley	45	594	13.2	6	1953	Ron Cook	9	0	0	0	54	1953	Bob Garrett	-135	1,637	1,502	150.2
1954	John Stewart	36	577	16.0	2	1954	Bill Tarr	7	1	0	0	43	1954	John Brodie	-63	937	874	87.4
1955	Paul Camera	22	330	15.0	5	1955	Bill Tarr	8	0	0	0	48	1955	John Brodie	20	1,024	1,044	104.4
1956	Paul Camera	28	350	12.5	2	1956	Lou Valli	10	0	0	0	60	1956	John Brodie	9	1,633	1,642	164.2
1957	Joel Freis	14	218	15.6	2	1957	Chuck Shea	8	0	0	0	48	1957	Jack Douglas	108	957	1,065	106.5
1958	Chris Burford	45	493	11.0	2	1958	Skip Face	3	6	1	1	29	1958	Bob Nicolet	6	724	730	81.0
1959	Chris Burford	61	757	12.4	6	1959	Skip Face	11	19	3	3	100	1959	Dick Norman	55	1,963	2,018	201.8
1960	Mac Wylie	25	377	15.1	0	1960	Skip Face	5	8	0	3	47	1960	Dick Norman	-59	1,057	998	99.8
1961	George Honore	22	225	10.2	0	1961	Ken Babajian	4	0	0	0	24	1961	Rod Sears	1	358	357	35.7
1962	Bob Howard	20	272	13.6	2	1962	Clark Weaver	3	0	0	0	18	1962	Steve Thurlow	194	768	962	96.2
1963	Bob Howard	11	174	15.8	2	1963	Dick Ragsdale	6	0	1	0	38	1963	Steve Thurlow	495	176	671	67.1
1964	Mike Connelly	17	266	15.6	0	1964	Braden Beck	0	15	0	9	42	1964	Ray Handley	936	3	939	93.9
1965	Mike Connelly	29	366	12.6	1	1965	Ray Handley	7	0	1	0	44	1965	Dave Lewis	183	1,257	1,440	144.0
1966	Bob Conrad	45	555	12.3	2	1966	Jack Root	6	0	0	0	36	1966	Gene Washington	362	479	841	84.1
1967		48	575	12.0	2	1967		-	17	0	6	47	1967	Chuck Williams	122			
	Gene Washington						Bill Shoemaker Gene Washington	2 9	0	0		54				923	1,045	130.6
1968	Gene Washington	71	1,117	15.7	8	1968					0		1968	Jim Plunkett	47	2,156	2,203	220.3
1969	Randy Vataha	35	691	19.7	5	1969	Steve Horowitz	0	41	0	10	71	1969	Jim Plunkett	113	2,673	2,786	278.6
1970	Randy Vataha	54	895	16.6	7	1970	Steve Horowitz	0	36	0	11	69	1970	Jim Plunkett	209	2,980	3,189	265.8
1971	Miles Moore	41	868	21.2	6	1971	Rod Garcia	0	25	0	16	73	1971	Don Bunce	250		2,805	233.8
1972	Eric Cross	53	730	13.8	9	1972	Rod Garcia	0	25	0	10	55	1972	Mike Boryla	-213	2,284	2,071	188.3
1973	Bill Singler	31	501	16.2	5	1973	Rod Garcia	0	22	0	18	76	1973	Mike Boryla	-75	1,629	1,554	141.3
1974	Tony Hill	34	542	15.9	2	1974	Mike Langford	0	20	0	15	65	1974	Mike Cordova	34	1,569	1,603	160.3
1975	Tony Hill	55	916	16.7	7	1975	Mike Langford	0	33	0	9	60	1975	Mike Cordova	10		1,321	132.1
1976	Tony Hill	44	696	15.8	8	1976	Mike Michel	0	25	0	12	61	1976	Guy Benjamin	-48	1,982	1,934	214.9
1977	James Lofton	57	1,010	17.7	14	1977	James Lofton	14	0	1	0	86	1977	Guy Benjamin	-103	2,790		244.3
1978	Ken Margerum	58	1,029	17.7	11	1978	Ken Naber	0	29	1	13	70	1978	Steve Dils	-120	3,153	3,033	252.8
1979	Ken Margerum	41	733	17.9	10	1979	Ken Margerum	10	0	0	0	60	1979	Turk Schonert	46	1,927	1,973	179.4
1980	Andre Tyler	53	737	13.9	7	1980	Ken Margerum	11	0	0	0	66	1980	John Elway	50	2,889	2,939	267.2
1981	Darrin Nelson	67	846	12.6	5	1981	Darrin Nelson	16	0	0	0	96	1981	John Elway	-158	2,674	2,516	228.7
1982	Emile Harry	44	763	17.3	5	1982	Vincent White	15	0	1	0	92	1982	John Elway	-138		3,104	282.2
1983	Emile Harry	44	829	18.8	6	1983	Mark Harmon	0	13	0	10	43	1983	John Paye	-39		1,932	175.6
1984	Emile Harry	35	482	19.3	4	1984	Mark Harmon	0	23	0	14	65	1984	Fred Buckley	-29	940	911	113.9
1985	Greg Baty	61	690	11.3	3	1985	Brad Muster	10	0	1	0	62	1985	John Paye	-40	2,589	2,549	231.7
1986	Jeff James	56	820	14.6	8	1986	Brad Muster	16	0	0	0	96	1986	John Paye	-72	2,261	2,189	199.0
1987	Ed McCaffrey	30	533	17.8	2	1987	Brad Muster	8	0	0	0	48	1987	Brian Johnson	-90	1,510	1,420	177.5
1988	Charlie Young	43	560	13.0	2	1988	John Hopkins	0	25	0	19	82	1988	Jason Palumbis	-90	1,569	1,479	147.9
1989	Ed McCaffrey	53	871	16.4	4	1989	John Hopkins	0	15	0	18	69	1989	Steve Smith	-115	1,502	1,387	138.7
1990	Ed McCaffrey	61	917	15.0	8	1990	Tommy Vardell	14	0	0	0	84	1990	Jason Palumbis	-136	2,579	2,443	222.1
1991	Chris Walsh	71	995	14.0	6	1991	Tommy Vardell	22	0	0	0	132	1991	Steve Stenstrom	-123	1,853	1,730	173.0
1992	Mike Cook	55	704	12.8	1	1992	Eric Abrams	0	34	0	17	85	1992	Steve Stenstrom	-272	2,609	2,337	179.8
1993	Justin Armour	51	764	15.0	6	1993	Eric Abrams	0	34	0	11	67	1993	Steve Stenstrom	-229	3,627	3,398	308.9
1994	Justin Armour	67	1,092	16.3	7	1994	Eric Abrams	0	28	0	9	55	1994	Steve Stenstrom	-108	2,822	2,714	301.6
1995	Mark Harris	60	1,021	17.0	6	1995	Eric Abrams	0	34	0	16	82	1995	Mark Butterfield	65	2,672	2,737	228.1
1996	Damon Dunn	39	515	13.2	2	1996	Kevin Miller	0	26	0	13	65	1996	Chad Hutchinson	-243	2,360	2,117	176.4
1997	Troy Walters	86	1,206	14.0	8	1997	Troy Walters	10	0	0	0	60	1997	Chad Hutchinson	-216	2,101	1,885	171.4
1998	DeRonnie Pitts	74	1,012	13.7	7	1998	Kevin Miller	0	29	0	10	59	1998	Todd Husak	-66	3,092	3,026	275.1
1999	Troy Walters	77	1,508	19.6	10	1999	Mike Biselli	0	49	0	15	94	1999	Todd Husak	-15	2,946	2,931	266.5
2000	DeRonnie Pitts	77	882	11.5	8	2000	DeRonnie Pitts	8	0	1	0	50	2000	Randy Fasani	123	1,400	1,523	190.4
2001	Luke Powell	45	884	19.6	7	2001	Mike Biselli	0	48	0	12	84	2001	Randy Fasani	205	1,594	1,799	199.9
2002	Teyo Johnson	41	467	11.4	8	2002	Teyo Johnson	8	0	2	0	52	2002	Kyle Matter	64	1,219	1,283	128.3
2003	Mark Bradford	37	587	15.9	3	2003	Michael Sgroi	0	21	0	7	42	2003	Chris Lewis	-11	1,178	1,167	129.7
2004	Alex Smith	52	706	13.6	3	2004	Michael Sgroi	0	22	0	16	70	2004	Trent Edwards	32	1,732	1,764	196.0
2005	Mark Bradford	37	609	16.5	6	2005	Michael Sgroi	0	32	0	15	77	2005	Trent Edwards	153	1,934	2,087	189.7
2006	Richard Sherman	34	581	17.1	3	2006	Aaron Zagory	0	13	0	8	37	2006	Trent Edwards	37	1,027	1,064	152.0
2007	Richard Sherman	39	651	16.7	4	2007	Derek Belch	0	26	0	15	71	2007	T.C. Ostrander	-171		1,251	156.4
2008	Ryan Whalen	41	508	12.4	1	2008	Toby Gerhart	15	0	0	0	90	2008	Tavita Pritchard	113	1,633	1,746	145.5
2009	Ryan Whalen	57	926	16.2	4	2009	Toby Gerhart	28	0	2	0	172	2009	Andrew Luck	354		2,929	244.1
2010	Doug Baldwin	58	857	14.8	9	2010	Nate Whitaker	0	61	0	17	112	2010	Andrew Luck	453	3,338		291.6
2011	Griff Whalen	56	749	13.4	4	2011	Jordan Williamson	0	54	0	13	93	2011	Andrew Luck	150		3,667	282.1
2012	Zach Ertz	69	898	13.0	6	2012	Jordan Williamson	0	45	0	17	96	2012	Josh Nunes	74		1,717	171.7
2013	Ty Montgomery	61	958	15.7	10	2013	Tyler Gaffney	22	0	0	0	132	2013	Kevin Hogan	355	2,630	2,985	213.2
2014	Ty Montgomery	61	604	9.9	3	2014	Jordan Williamson	0	43	0	15	88	2014	Kevin Hogan	295	2,792	3,087	237.5
2015	Christian McCaffrey	45	645	14.3	5	2015	Conrad Ukropina	0	67	0	18	121	2015	Kevin Hogan	336	2,867	3,203	228.8
2016	Trent Irwin	37	442	11.9	1	2016	Conrad Ukropina	0	34	0	22	100	2016	Christian McCaffrey	1,603	0	1,603	145.7
2017	JJ Arcega-Whiteside	48	781	16.3	9	2017	Jet Toner	0	54	0	21	117	2017	Bryce Love	2,118	0	2,118	162.9
2018	JJ Arcega-Whiteside	63	1,059	16.8	14	2018	JJ Arcega-Whiteside	14	0	1	0	86	2017	K.J. Costello	-20	3,540	3,520	270.8
2019	Michael Wilson	56	672	12.0	5	2019	Jet Toner	0	13	0	12	49	2019	Davis Mills	44	1,960	2,004	250.5
2020	Simi Fehoko	37	574	15.5	3	2020	Austin Jones	9	0	0	0	54	2020	Davis Mills	37		1,545	309.0
2021	Benjamin Yurosek	43	658	15.3	3	2020	Joshua Karty	0	27	0	10	57	2021	Tanner McKee	0		2,327	232.7
	_ cja ruroscii	15	550	20.0	9			•		•		٠.			•	-,521	_,521	





Dunt D	atuuma.	No	Vardo	TD	Λισ	١a	Vieleefi	Dotumo	No	Varde	TD	Λυσ	1055	John Bradia	17	CEA	20 E
1955	<u>eturns</u> Jeri McMillin	<u>No.</u> 6	<u>Yards</u> 56	<u>TD</u> 0	Avg. 9.3	<u>Lg.</u> 	1955	FReturns Gordy Young	<u>No.</u> 6	Yards 145	<u>TD</u> 0	Avg. 24.2	1955 1956	John Brodie John Brodie	17 27	654 906	38.5 33.6
								Lou Valli		187				Al Harrington			33.6
1956	Gordy Young	11	126	0	11.5		1956	Chuck Shea	8		0	23.4	1957		17	571	
1957	Jeri McMillin	7	87	0	12.4		1957		7	173	0	24.7	1958	Roderick McMillen	19	730	38.4
1958	Dick Bowers	7	56	0	8.0		1958	Jim Byrer	7	154	0	22.0	1959	Roderick McMillen	15	602	40.1
1959	Skip Face	6	63	0	10.5		1959	Skip Face	8	181	0	22.6	1960	Gary Craig	44	1,678	38.1
1960	Gary Craig	11	90	0	11.0		1960	Skip Face	19	387	0	20.4	1961	Rod Sears	26	839	32.3
1961	Gary Craig	17	98	0	5.8		1961	Tyce Fitzmorris	10	161	0	16.1	1962	Stan Lindskog	27	900	33.3
1962	Dick Ragsdale	6	70	0	11.7	33	1962	J.D. Lodato	10	170	0	17.0	1963	Dick Ragsdale	34	1,252	36.8
1963	Craig Ritchey	6	141	1	23.5		1963	Dick Ragsdale	8	179	0	22.4	1964	Dave Lewis	34	1,487	43.7
1964	John Guillory	7	88	0	12.6		1964	Bob Blunt	14	347	0	24.8	1965	Dave Lewis	29	1,302	44.9
1965	Dale Rubin	14	157	1	11.2		1965	Bob Blunt	7	151	0	21.5	1966	Dave Lewis	52	2,090	40.2
1966	Mark Marquess	16	129	0	8.0		1966	Dave Lewis	12	251	0	10.9	1967	Bob Reinhard	58	2,145	37.0
1967	Tom Massey	18	184	0	10.2		1967	Nate Kirtman	8	236	1	29.6	1968	Tim Abena	41	1,592	38.8
1968	Jim Kauffman	22	200	0	9.1		1968	Jim Kauffman	15	254	0	16.6	1969	Bob Reinhard	49	1,888	38.5
1969	Randy Vataha	9	129	1	14.7	 C1 (TD)	1969	Miles Moore	7	177	0	25.3	1970	Steve Murray	40	1,342	33.6
1970	Eric Cross	29	358	1	12.3	61 (TD)	1970	Eric Cross	20	418	0	20.9	1971	Steve Murray	50	1,891	37.8
1971	James Ferguson	18	124	0	6.9	17	1971	Miles Moore	16	300	0	18.8	1972	Dave Ottmar	71	2,744	38.6
1972	Eric Cross	27	191	0	7.1	23	1972	Reggie Sanderson	13	378	1	29.1	1973	Dave Ottmar	53	2,199	41.5
1973	Craig Zaltosky	21	299	1	14.2	68 (TD)	1973	Ron Inge	12	407	1	33.9	1974	Tom Lynn	71	2,592	36.5
1974	Ray Anderson	29	205	0	7.1	30	1974	Ray Anderson	28	579	0	20.7	1975	Mike Michel	41	1,352	33.0
1975	Ray Anderson	14	150	1	10.7	65	1975	Ray Anderson	25	540	0	21.6	1976	Mike Michel	66	2,627	39.8
1976	Savann Thompson		83	0	8.3	14	1976	Ron Inge	10	252	0	25.2	1977	Brad Fox	49	1,992	40.7
1977	Darrin Nelson	10	77	0	7.7	44	1977	Billy Anderson	19	395	0	20.8	1978	Ken Naber	32	1,289	40.3
1978	Darrin Nelson	20	254	0	12.7	74	1978	Gordon Banks	15	313	0	20.9	1979	Ken Naber	62	2,628	42.4
1979	Andre Tyler	19	122	0	6.4	13	1979	Vincent White	24	518	0	21.6	1980	Ken Naber	48	1,934	40.3
1980	Andre Tyler	23	109	0	4.7	21	1980	Vincent White	29	603	0	20.8	1981	Greg Topp	54	1,954	36.7
1981	Darrin Nelson	20	138	0	6.9	27	1981	Mike Dotterer	24	584	0	24.3	1982	Tripp Hardin	48	1,905	39.6
1982	Vincent White	5	104	1	20.8	76 (TD)	1982	Ken Williams	25	568	0	22.7	1983	Tripp Hardin	66	2,765	41.8
1983	Emile Harry	9	67	0	7.4	18	1983	Shaun Avant	14	326	0	23.3	1984	Doug Robison	44	1,742	39.5
1984	Emile Harry	17	68	0	4.0	11	1984	Kevin B. Scott	19	455	0	23.9	1985	Doug Robison	47	1,868	39.7
1985	Thomas Henley	6	77	0	12.8	33	1985	Thomas Henley	21	440	0	20.9	1986	Doug Robison	62	2,589	41.8
1986	Thomas Henley	32	389	1	12.2	92 (TD)	1986	Kevin B. Scott	12	327	1	27.3	1987	Doug Robison	44	2,011	45.7
1987	Alan Grant	27	446	2	16.5	77 (TD)	1987	Charlie Young	17	336	0	19.8	1988	John Hopkins	44	1,625	36.9
1988	Alan Grant	30	207	0	6.9	37	1988	Kevin T. Scott	27	596	1	22.1	1989	Paul Stonehouse	49	1,840	37.6
1989	Alan Grant	34	218	0	6.4	26	1989	Kevin T. Scott	24	491	0	20.5	1990	Paul Stonehouse	55	2,134	38.8
1990	Glyn Milburn	24	267	1	11.1	73	1990	Glyn Milburn	24	594	0	24.8	1991	Paul Stonehouse	60	2,235	37.3
1991	Glyn Milburn	23	223	0	9.7	54	1991	Ozzie Grenardo	13	344	0	26.5	1992	Paul Stonehouse	89	3,724	41.8
1992	Glyn Milburn	34	589	3	17.3	79	1992	Glyn Milburn	15	316	0	21.1	1993	Aaron Mills	63	2,661	42.2
1993	Leroy Pruitt	20	113	0	5.7	21	1993	Mike Mitchell	25	579	0	23.2	1994	Aaron Mills	44	1,781	40.5
1994	Ozzie Grenardo	10	85	0	8.5	24	1994	Damon Dunn	17	412	1	24.2	1995	Kevin Miller	59	2,204	37.4
1995	Damon Dunn	15	95	0	6.3	20	1995	Damon Dunn	22	656	1	29.8	1996	Kevin Miller	68	2,750	40.4
1996	Troy Walters	29	332	1	11.4	75 (TD)	1996	Damon Dunn	16	433	1	27.1	1997	Kevin Miller	59	2,556	43.3
1997	Troy Walters	30	424	2	14.1	77 (TD)	1997	Damon Dunn	21	566	0	27.0	1998	Kevin Miller	71	2,826	39.8
1998	Troy Walters	13	87	0	6.7	22	1998	Juan Carlos Lacey	9	196	0	21.8	1999	Sean Tolpinrud	68	2,489	36.6
1999	Troy Walters	19	131	0	6.9	22	1999	Ryan Wells	18	460	0	25.5	2000	Mike Biselli	36	1,340	37.2
2000	DeRonnie Pitts	16	81	0	5.1	13	2000	Ryan Wells	22	494	0	22.5	2001	Eric Johnson	55	2,083	37.9
2001	Luke Powell	21	308	0	14.7	58	2001	Brian Allen	16	427	0	26.7	2002	Eric Johnson	58	2,306	39.8
2002	Luke Powell	19	154	0	8.1	32	2002	Ryan Wells	36	715	0	19.9	2003	Eric Johnson	86	3,687	42.9
2003	Luke Powell	36	325	1	9.0	90 (TD)	2003	Nick Sebes	19	420	0	22.1	2004	Jay Ottovegio	66	2,728	41.3
2004	David Marrero	27	224	0	8.3	64	2004	T.J. Rushing	23	653	1	28.4	2005	Jay Ottovegio	67	2,723	40.6
2005	T.J. Rushing	14	128	0	9.1	20	2005	T.J. Rushing	21	575	2	27.4	2006	Jay Ottovegio	61	2,417	39.6
2006	Chris Hobbs	13	73	0	5.6	20	2006	Jason Evans	16	349	0	21.8	2007	Jay Ottovegio	78	3,215	41.2
2007	Chris Hobbs	18	122	0	6.8	29	2007	Doug Baldwin	23	555	0	24.1	2008	David Green	53	2,116	39.9
2008	Doug Baldwin	18	155	0	8.6	38	2008	Jeremy Stewart	14	328	0	23.4	2009	David Green	33	1,360	41.2
2009	Richard Sherman	15	154	1	10.3	59	2009	Chris Owusu	37	1,167	3	31.5	2010	Daniel Zychlinski	24	1,003	41.8
2010	Drew Terrell	18	219	0	12.2	34	2010	Chris Owusu	19	462	0	24.3	2011	David Green	34	1,417	41.7
2011	Drew Terrell	18	216	0	12.0	42	2011	Ty Montgomery	27	680	1	25.2	2012	Daniel Zychlinski	66	2,846	43.1
2012	Drew Terrell	24	291	0	12.1	76 (TD)	2012	Ty Montgomery	11	293	0	26.6	2013	Ben Rhyne	52	2,230	42.9
2013	Kodi Whitfield	9	40	0	4.4	25	2013	Ty Montgomery	36	1,091	2	30.3	2014	Ben Rhyne	56	2,227	39.8
2014	Ty Montgomery	12	238	2	19.8	60 (TD)	2014	Ty Montgomery	17	429	0	25.2	2015	Alex Robinson	38	1,612	42.4
2015	Christian McCaffrey		130	1	8.7	63 (TD)	2015	Christian McCaffrey	37	1,070	1	28.9	2016	Jake Bailey	50	2,176	43.5
2016	Christian McCaffrey	,	96	0	9.6	33	2016	Christian McCaffrey	14	318	0	22.7	2017	Jake Bailey	57	2,586	45.4
2017	Jay Tyler	9	70	0	7.8	18	2017	Cameron Scarlett	39	1,008	0	25.8	2018	Jake Bailey	68	2,996	44.1
2018	Trent Irwin	14	162	0	11.6	39	2018	Cameron Scarlett	24	566	0	23.6	2019	Ryan Sanborn	52	2,106	40.5
2019	Michael Wilson	12	72	0	6.0	27	2019	Connor Wedington	21	590	0	28.1	2020	Ryan Sanborn	23	898	39.0
2020	Michael Wilson	2	14	0	7.0	8	2020	Nathaniel Peat	16	398	0	24.9	2021	Ryan Sanborn	60	2,600	43.3
2021	Casey Filkins	9	134	0	14.9	48	2021	Nathaniel Peat	27	663	0	24.6					
							Puntin	8		No.	Yards	Avg.					





												14		
Interce		Int.	Yards	Avg.		eptions	Int.	Yards	Avg.	Tackles		Solo	Assist	Total
1955	Tony Mosich	2	28	14.0	2006	Bo McNally	2	49	24.5	1965	Bob Rath			108
1050	Gordy Young	2	12	6.0	2007	Nick Sanchez	4	0	0.0	1966	Marty Brill			83
1956	Five tied	1	120	42.0	2008	Bo McNally	4	65	16.2	1967	Blaine Nye			104
1957	Jack Taylor	3	129	43.0	2009	Bo McNally	2	82	41.0	1968	Don Parish			143
1958	Roch Conklin Bob Nicolet	2	30 12	15.0 6.0		Richard Sherman Delano Howell	2 2	43 4	21.5 2.0	1969 1970	Don Parish Jeff Siemon			141 98
1959	Ben Robinson	1		0.0	2010	Delano Howell	5	0	0.0	1970	Jeff Siemon			121
1939	Skip Face	1			2010	Michael Thomas	3	131	43.7	1972	Rich Merlo			164
	Mac Wylie	1			2011	Ed Reynolds	6	301	50.2	1973	Pat Donovan			109
1960	Six tied	1			2012	Jordan Richards	3	55	18.3	1974	Drew Palin	68	86	154
1961	Gary Craig	4	80	20.0	2014	Jordan Richards	3	0	0.0	1975	Duncan McColl	59	80	139
1962	Dick Ragsdale	3	23	7.7	2011	Blake Martinez	3	2	0.7	1976	Gordy Ceresino	85	74	159
1963	Dick Ragsdale	3	30	10.0	2015	Quenton Meeks	3	83	27.7	1977	Gordy Ceresino	111	85	196
1964	Dick Ragsdale	5	67	13.4	2016	Dallas Lloyd	5	142	28.4	1978	Gordy Ceresino	86	81	167
1965	Craig Ritchey	3	63	21.0	2017	Justin Reid	5	1	0.2	1979	Chuck Evans	83	35	118
	Dale Rubin	3	26	8.7	2018	Paulson Adebo	4	45	11.3	1980	Craig Zellmer	58	50	108
1966	Dave Nelson	5	78	15.6	2019	Paulson Adebo	4	4	1.0	1981	Dave Morze	50	35	85
1967	Marty Brill	3	60	20.0	2020	Levani Damuni	1	0	0.0	1982	Vaughn Williams	63	31	94
	Tom Massey	3	23	7.7		Malik Antoine	1	0	0.0	1983	Dave Wyman	92	52	144
	Dick Oliver	3	52	17.3	2021	Kyu Blu Kelly	2	31	15.5	1984	Dave Wyman	68	60	128
	Donn Renwick	3	0	0.0		Jonathan McGill	2	43	21.5	1985	Matt Soderlund	26	113	139
1968	Tom Massey	4	35	8.8						1986	Dave Wyman	56	117	173
	Dennis Moore	4	41	10.3		Defended	PBU	INT	PD	1987	Kevin Richardson	32	81	113
1969	Jim Kauffman	3	18	6.0	1974	Kelly Walker	9	0	9	1988	Jono Tunney	59	96	155
	Rich Keller	3	62	20.8	1975	Savann Thompson	7	2	9	1989	Jono Tunney	44	58	102
1970	Jack Schultz	4	63	15.8	1976	Larry Reynolds	10	1	11	1990	Jono Tunney	38	44	82
1971	Benny Barnes	8	111	13.9	1977	Ralph Phillips	6	1	7	1991	Seyon Albert	54	21	75
1972	Steve Murray	6	45	7.5	1978	Rick Parker	8	3	11	1992	John Lynch	38	45	83
1973	Jim Kaffen	7	58	8.3	1979	Rick Parker	10	2	12	1993	Toby Norwood	61	36	97
1974	Paul Skrabo	4	40	10.0	1980	Rick Gervais	10	1	11	1994	Coy Gibbs	51	33	84
1975	Rich Waters	4	50	12.5	1981	Kevin Baird	8	0	8	1995	Mike Hall	68	47	115
1976	Gordy Ceresino	3	41	13.6	1982	Vaughn Williams	10	3 4	13	1996	Jon Haskins	61	47	108
	Savann Thompson Rich Waters	3	21 48	7.0 16.0	1983 1984	Vaughn Williams Eric Price	2 11	4	6 15	1997 1998	Chris Draft Tim Smith	63 82	18 27	81 109
1977	Ray Cardinalli	2	43	21.5	1985	Jack Gilmete	5	0	5	1998	Marc Stockbauer	62 57	48	109
1311	Robert Chapman	2	12	6.0	1986	Toi Cook	9	8	17	2000	Coy Wire	57	24	81
	John Pigott	2	7	3.5	1987	Jono Tunney	5	1	6	2000	Coy Wire	55	48	103
	Rick Parker	2	8	4.0	1988	Alan Grant	5	3	8	2002	Oshiomogho Atogwe	47	24	71
1978	Steve Budinger	5	50	10.0	1989	Kevin Scott	15	2	17	2003	Oshiomogho Atogwe	54	36	90
1979	Rick Gervais	4	0	0.0	1990	Darrien Gordon	7	2	9	2004	Oshiomogho Atogwe	46	31	77
1980	Kevin Baird	3	65	21.7	1991	Darrien Gordon	7	2	9	2005	Kevin Schimmelmann	52	34	86
1981	Charles Hutchings	2	15	7.5	1992	Darrien Gordon	17	4	21	2006	Michael Okwo	57	38	95
	Dave Morze	2	36	18.0	1993	Vaughn Bryant	18	4	22	2007	Bo McNally	71	43	114
1982	Charles Hutchings	5	54	10.8	1994	Leroy Pruitt	5	4	9	2008	Bo McNally	53	23	76
1983	Vaughn Williams	4	21	5.2	1995	Leroy Pruitt	13	4	17	2009	Bo McNally	55	28	83
1984	Toi Čook	4	29	7.3	1996	Leroy Pruitt	17	4	21	2010	Shayne Skov	50	34	84
	Mark Hashimoto	4	0	0.0	1997	Chris Johnson	8	3	11	2011	Jarek Lancaster	44	26	70
	Eric Price	4	72	18.0	1998	Donnie Spragan	8	3	11	2012	Shayne Skov	43	38	81
1985	Toi Cook	5	116	23.2	1999	Ruben Carter	13	2	15	2013	Shayne Skov	62	47	109
1986	Toi Cook	8	131	16.4	2000	Brian Taylor	10	3	13	2014	Blake Martinez	53	49	102
1987	Brad Humphreys	6	14	2.3	2001	Ryan Fernandez	12	2	14	2015	Blake Martinez	75	66	141
1988	Brad Cook	4	77	19.3	2002	Stanley Wilson	6	2	8	2016	Solomon Thomas	41	21	62
1989	Albert Richardson	5	19	3.8	2003	Leigh Torrence	11 7	0	11	2017	Harrison Phillips	37	66	103
1990 1991	Kevin T. Scott Albert Richardson	3 2	19 18	6.3 9.0	2004 2005	Oshiomogho Atogwe Brandon Harrison	4	4	11 7	2018 2019	Bobby Okereke Andrew Pryts	52	44	96 71
1991	Vaughn Bryant	6	37	6.2	2005	Wopamo Osaisai	6	1	7	2019	Curtis Robinson	40 31	31 13	44
1993	Vaughn Bryant	4	79	19.8	2007	Wopamo Osaisai	8	1	9	2020	Levani Damuni	48	39	87
1994	Leroy Pruitt	4	12	3.0	2007	Wopamo Osaisai	8	0	8	2021	Levalli Dalliulli	40	33	01
1995	Josh Madsen	4	33	8.3	2009	Richard Sherman	8	2	10					
1333	Leroy Pruitt	4	68	17.0	2010	Richard Sherman	9	4	13					
1996	Tim Smith	4	55	13.8	2011	Johnson Bademosi	7	0	7					
1330	Josh Madsen	4	62	15.5	2012	Jordan Richards	12	3	15					
1997	Chris Johnson	3	49	16.3	2013	Alex Carter	8	1	9					
1998	Tim Smith	6	69	11.5	2014	Alex Carter	9	1	10					
1999	Tim Smith	6	86	14.3	2015	Ronnie Harris	10	0	10					
2000	Ryan Fernandez	3	0	0.0	2016	Justin Reid	7	0	7					
	Aaron Focht	3	2	0.7		Alameen Murphy	7	0	7					
	Brian Taylor	3	56	18.7	2017	Quenton Meeks	8	2	10					
	Tank Williams	3	10	3.3	2018	Paulson Adebo	17	2	19					
2001	Tank Williams	5	22	4.4	2019	Paulson Adebo	10	4	14					
2002	Leigh Torrence	3	55	18.3	2020	Malik Antoine	3	1	4					
	Oshiomogho Atogwe	3	43	14.3	2021	Kyu Blu Kelly	13	2	11					
2003	Trevor Hooper	3	66	22.0										
2004	Oshiomogho Atogwe	4	33	8.2										
000-	Leigh Torrence	4	24	6.0										
2005	Brandon Harrison	3	0	0.0										



## **STANFORD** YEAR-BY-YEAR LEADERS



Sacks		No.	<u>Yards</u>	Tackle	es for Loss	No.	Yards
1976	Duncan McColl	17		1974	Drew Palin	9	48
1977	Chuck Evans	3			Pat Donovan	9	28
1978	Chuck Evans	7		1975	Duncan McColl	26	87
	Milt McColl	7		1976	Duncan McColl	23	122
1979	Chuck Evans	5		1977	Gordy Ceresino	8	33
1980	Milt McColl	4		1978	Chuck Evans	17	98
	Doug Rogers	4		1979	Chuck Evans	11	50
1981	Tom Hall	4		1980	Milt McColl	8	27
	Garin Veris	4		1981	Tom Hall	9	49
1982	Garin Veris	9		1982	Garin Veris	16	84
983	Garin Veris	7		1983	Garin Veris	12	46
1984	Garin Veris	5	65	1984	Garin Veris	16	120
1985	Tony Leiker	4	45	1985	Tom Prukop	8	36
1986	Lester Archambeau	8	52	1986	Chris Weber	12.5	55
1987	Lester Archambeau	7	41	1987	Lester Archambeau	13	52
L988	Rob Hinckley	13	109	1988	Rob Hinckley	22	133
1989	Jono Tunney	6	47	1989	Jono Tunney	12	62
1990	Ron George	10	64	1990	Ron George	28	144
	0	8				18	
1991 1992	Ron George	o 15	58 107	1991 1992	Ron George	26	94 142
	Ron George				Ron George		
1993	Damon Phillips	3	28	1993	Toby Norwood	10	35
004	Jason White	3	12	1994	Jason Fisk	11	49
.994	Jason Fisk	6	39	1995	Carl Hansen	10	52
1995	Carl Hansen	8	46	1996	Kailee Wong	24	134
1996	Kailee Wong	14	105	1997	Kailee Wong	22	110
1997	Kailee Wong	12	77	1998	Donnie Spragan	12	56
.998	Riall Johnson	6	37		Riall Johnson	12	53
1999	Riall Johnson	14	122	1999	Willie Howard	20	86
000	Riall Johnson	15	110	2000	Riall Johnson	20	130
1001	Matt Leonard	4.5	34	2001	Coy Wire	13	50
1002	Amon Gordon	4	65	2002	Matt Leonard	8	38
2003	Babatunde Oshinowo	4	30	2003	Jared Newberry	10	37
2004	Jon Alston	10	100	2004	Jon Alston	14.5	109
1005	Julian Jenkins	7	47	2005	Babatunde Oshinowo	10.5	51
1006	Trevor Hooper	2.5	20	2006	Tim Sims	5.5	27
2007	Clinton Snyder	8	66		Pannel Egboh	5.5	17
800	Thomas Keiser	6	33	2007	Pat Maynor	16.5	80
009	Thomas Keiser	9	70	2008	Pat Maynor	8.5	39
010	Chase Thomas	7.5	56	2009	Thomas Keiser	15	84
	Shayne Skov	7.5	51	2010	Chase Thomas	11.5	63
011	Chase Thomas	8.5	73	2011	Chase Thomas	17.5	96
012	Trent Murphy	10	56	2012	Trent Murphy	18	87
013	Trent Murphy	15	119	2013	Trent Murphy	23.5	147
014	Henry Anderson	8.5	55	2014	Henry Anderson	15.0	72
015	Brennan Scarlett	5.5	37	2015	Aziz Shittu	14.0	49
2016	Solomon Thomas	8.0	46	2015	Solomon Thomas	15.0	67
2017	Harrison Phillips	7.5	38	2017	Harrison Phillips	17.0	58
018	Gabe Reid	5.5	36 34	2017	Jordan Fox	9.5	48
018	Casey Toohill	3.5 8.0	62	2018	Casey Toohill	9.5 11.5	46 68
1019	Thomas Schaffer	3.0	62 14	2019	Gabe Reid	4.0	68 27
			14 26	2020	Thomas Schaffer		
2021	Stephen Herron	3.0	26	2021		4.0	16
				2021	Gabe Reid	10.0	19





Rushin	g					Passing					Total Of	fense					Receivi	ng			
	G	Att.	Yards	Avg.	TD	G	Att. Comp	Int. Yar	ds Pct.	TD		G	Rush	Pass	Total	Avg.		Rec.	Yards	Avg.	TD
1951	11	556	1,929	3.5	24	1951 11	245 130	14 1,7		9	1951	11	1,929	1,733	3,662	332.9	1951	130	1,733	13.3	9
1952	10	473	1,782	3.8	14	1952 10	211 99	,		13	1952	10	,	1,367	3,149	314.9	1952	99	1,367	13.8	13
1953 1954	10 10	438 406	1,654 1,453	3.8	17 15	1953 10 1954 10	230 130 229 104	13 1,79 26 1,2		19 4	1953 1954	10 10	1,654 1,453	1,795 1,275	3,449 2,728	344.9 272.8	1953 1954	130 104	1,795 1,275	13.8 12.3	19 4
1955	10	493	1,946	3.9	18	1955 10	244 130	15 1,6		11	1955	10	1,946	1,605	3,551	355.1	1955	130	1,605	12.3	11
1956	10	388	1,408	3.6	17	1956 10	305 170	18 2,0		16	1956	10	1,408	2,044	3,452	345.2	1956	170	2,044	12.0	16
1957	10	506	2,259	4.5	22	1957 10	189 95		72 .503	11	1957	10	2,259	1,172	3,431	343.1	1957	95	1,172	12.3	11
1958	10	330	1,249	3.8	3	1958 10	305 164	11 1,5		6	1958	10	1,249	1,581	2,830	283.0	1958	164	1,581	9.6	6
1959 1960	10 10	358 366	1,192 1,217	3.3	7 4	1959 10 1960 10	307 176 248 110	18 2,2 16 1,3		11 5	1959 1960	10 10	1,192 1,217	2,278 1,313	3,470 2,530	347.0 253.0	1959 1960	176 110	2,278 1,313	12.9 11.9	11 5
1961	10	475	1,476	3.1	11	1961 10	183 85		1 .464	3	1961	10	1,476	901	2,377	237.7	1961	85	901	10.6	3
1962	10	478	1,544	3.2	10	1962 10	200 95	12 1,2		5	1962	10	1,544	1,214	2,758	275.8	1962	95	1,214	12.8	5
1963	10	457	1,642	3.6	9	1963 10	159 69		7 .434	8	1963	10	1,642	917	2,559	255.9	1963	69	917	13.3	8
1964	10	475	1,673	3.5	12	1964 10	173 88	16 1,0		4	1964	10	1,673	1,083	2,756	275.6	1964	88	1,083	12.3	4
1965 1966	10 10	521 504	1,818 1,668	3.5 3.3	11 12	1965 10 1966 10	205 102 207 89	10 1,3 19 1,2		5 7	1965 1966	10 10	1,818 1,668	1,359 1,250	3,177 2,918	317.7 291.8	1965 1966	102 89	1,359 1,250	13.3 14.0	5 7
1967	10	512	1,742	3.4	10	1967 10	210 101	17 1,1		8	1967	10	,	1,172	2,914	291.4	1967	101	1,172	11.6	8
1968	10	519	1,774	3.4	16	1968 10	297 156	18 2,5		18	1968	10	1,774	2,521	4,295	429.5	1968	156	2,521	16.2	18
1969	10	459	1,961	4.3	17	1969 10	382 217	17 2,9		26	1969	10	1,961	2,958	4,919	491.9	1969	217	2,958	13.6	26
1970	12	512	1,880	3.7	23	1970 12 1971 12	421 226	22 3,2		19	1970	12	1,880	3,215	5,095	424.6	1970	226	3,215	14.2	19
1971 1972	12 11	538 430	1,812 1,186	3.4 2.8	17 14	1971 12	372 200 386 203	16 2,70 23 2,50		13 16	1971 1972	12 11	1,812 1,186	2,704 2,509	4,516 3,695	376.3 335.9	1971 1972	200 203	2,704 2,509	13.5 12.4	13 16
1973	11	408	1,175	2.9	7	1973 11	318 173	12 1,9		19	1973	11	1,175	1,992	3,167	287.9	1973	173	1,992	11.5	19
1974	11	413	1,280	3.1	7	1974 11	383 180	17 2,19		15	1974	11	1,280	2,195	3,475	315.9	1974	180	2,195	12.2	15
1975	11	418	1,745	4.2	17	1975 11	374 189	20 2,4		21	1975	11	1,745	2,432	4,177	379.7	1975	189	2,432	12.9	21
1976	11	428	1,448	3.4	12	1976 11	408 223	23 2,6		16	1976	11	1,448	2,669	4,117	374.3	1976	223	2,669	12.0	16
1977 1978	12 12	501 521	1,997 1,972	4.0 3.8	12 14	1977 12 1978 12	408 258 429 268	15 3,1 17 3,1		23 27	1977 1978	12 12	1,997 1 972	3,125 3,157	5,122 5 129	426.8 427.4	1977 1978	258 268	3,125 3,157	12.1 11.8	23 27
1979	11	460	1,460	3.2	9	1979 11	318 198	,	71 .623	25	1979	11	1,460	2,471		357.4	1979	198	2,471	12.5	25
1980	11	463	1,838	4.0	14	1980 11	383 251	12 2,9		27	1980	11	1,838	2,921	4,759	432.6	1980	251	2,921	11.6	27
1981	11	475	1,814	3.8	18	1981 11	410 241	14 3,0		22	1981	11	1,814	3,066	4,880	443.6	1981	241	3,066	12.7	22
1982 1983	11 11	355 336	1,241 825	3.5 2.5	15 3	1982 11 1983 11	422 268 420 210	13 3,3 24 2,8		25 15	1982 1983	11 11	1,241 825	3,311 2,802	4,552 3,627	413.8 329.7	1982 1983	268 210	3,311 2,802	12.3 13.3	25 15
1984	11	471	1,696	3.6	18	1984 11	314 158	21 1,78		9	1984	11	1,696	1,788	3,484	316.7	1984	158	1,788	11.3	9
1985	11	386	941	2.4	19	1985 11	439 295	15 2,8		10	1985	11	941	2,874	3,815	346.8	1985	295	2,874	9.7	10
1986	12	452	1,536	3.4	18	1986 12	399 244		17 .612		1986	12	1,536	2,517	4,053	337.8	1986	244	2,517	10.3	17
1987	11	437	1,377	3.2	15	1987 11	340 174	24 2,3		14	1987	11	1,377	2,341	3,718	338.0	1987	174	2,341	13.5	14
1988 1989	11 11	366 381	1,119 994	3.1 2.6	13 6	1988 11 1989 11	363 200 437 252	14 2,3 18 2,6		11 11	1988 1989	11 11	1,119 994	2,336 2,604	3,455 3,598	314.1 327.1	1988 1989	200 252	2,336 2,604	11.7 10.3	11 11
1990	11	451	1,456	3.2	20	1990 11	366 244	11 2,7		11	1990	11		2,763	4,219	383.5	1990	244	2,763	11.3	11
1991	12	527	1,971	3.7	31	1991 12	371 217	12 2,6		15	1991	12	1,971	2,684	4,655	387.9	1991	217	2,684	12.4	15
1992	13	536	1,634	3.0	17	1992 13	398 230	11 2,8		16	1992	13	1,634	2,805	4,439	341.5	1992	230	2,805	12.2	16
1993 1994	11 11	301 411	700 1,531	2.3 3.7	8 24	1993 11 1994 11	474 308 422 255	14 3,70 12 3,3		27 18	1993 1994	11 11	700 1,531	3,709 3,358	4,409 4,889	400.8 444.5	1993 1994	308 255	3,709 3,358	12.0 13.2	27 18
1995	12	506	1,891	3.7	21	1995 12	364 212	11 2,6		19	1995	12	1,891	2,684	4,575	381.3	1995	212	2,684	12.7	19
1996	12	450	1,393	3.1	12	1996 12	381 232	15 2,5		12	1996	12	1,393	2,574	3,967	330.6	1996	232	2,574	11.1	12
1997	11	404	1,306	3.2	17	1997 11	393 226	14 2,6		15	1997		1,306	2,683	,	362.6	1997	226	2,683	11.9	15
1998	11	346	831	2.4	11	1998 11	513 263		16 .513	22	1998	11	831	3,516	4,347	395.2	1998	263	3,516	13.4	22
1999 2000	12 11	435 452	1,685 1,528	3.9 3.4	23 12	1999 12 2000 11	420 237 385 186	12 3,7 11 2,6		25 20	1999 2000	12 11	1,685 1,528		5,397 4,133	449.8 375.7	1999 2000	237 186	3,712 2,605	15.7 14.0	25 20
2001	12	544	2,336	4.3	27	2001 12	369 193	12 2,9		26	2001	12	2,336	2,981		443.1	2001	193	2,981	15.4	26
2002	11	427	1,465	3.4	12	2002 11	369 190	22 1,9		14	2002	11	1,465	1,960	3,425	311.4	2002	190	1,960	10.3	14
2003	11	414	1,054	2.5	10	2003 11	397 189	18 2,0		12	2003	11	1,054	2,059	3,113	283.0	2003	189	2,059	10.9	12
2004 2005	11 11	353 387	893 1,015	2.5 2.6	13 8	2004 11 2005 11	408 208 337 207	14 2,7		13 18	2004 2005	11 11	893	2,720 2,463	3,613	328.5 316.2	2004 2005	208 207	2,720 2,463	13.1 11.9	13 18
2006	12	367	781	2.1	3	2006 12	316 167	11 2,0		10	2005	12	781		2,783	231.9	2005	167	2,002	12.0	10
2007	12	446	1,334	3.0	14	2007 12	424 227	13 2,5		12	2007	12	1,334	2,536		322.5	2007	227	2,536	11.2	12
2008	12	490	2,395	4.9	26	2008 12	287 162	15 1,8			2008	12	-	1,826	-	351.8	2008	162	1,826	11.3	11
2009	13	536	2,837	5.3	39	2009 13	313 174		22 .556	14	2009	13	,	2,722	,	427.6	2009	174	2,722	15.6	14
2010 2011	13 13	535 518	2,779 2,738	5.2 5.3	34 32	2010 13 2011 13	379 266 417 297	10 3,6	63 .702		2010 2011	13 13	2,779 2,738	3,363 3,623		472.5 489.3	2010 2011	266 297	3,363 3,623	12.6 12.2	32 38
2012	14	549	2,440	4.4	23	2011 13	399 240	10 2,8			2012	14	,	2,802	,	374.4	2012	240	2,802	11.7	19
2013	14	584	2,904	5.0	30	2013 14	311 190	10 2,7	71 .611	21	2013	14		2,771		405.4	2013	190	2,771	14.6	21
2014	13	477	2,064	4.3	22	2014 13	381 248		88 .651		2014	13		,	5,052	388.6	2014	248	2,988	12.0	20
2015 2016	14	610 522	3,132	5.1	33	2015 14 2016 13	318 213 305 179		65 .670 56 .587	30 15	2015 2016	14	3,132	,	6,097	435.5	2015 2016	213	2,965 2,056	13.9	30 15
2016	13 14	522 480	2,716 2,833	5.2 5.9	20 31	2016 13	305 179 363 208		08 .573	23	2016	13 14		2,056 2,608	4,772 5.441	367.1 388.6	2016	179 208	2,056	11.5 12.5	15 23
2018	13	384	1,403	3.7	16	2018 13	424 271	11 3,5	50 .639	29	2018	13	1,403		4,953	381.0	2018	271	3,550	13.1	29
2019	12	346	1,266	3.7	8	2019 12	444 276		49 .622		2019	12	1,266	3,149	4,415	367.9	2019	276	3,149	11.4	18
2020	6	198	797	4.0	15	2020 6	222 145			7 16	2020	6	797	1,724		420.2	2020	145	1,724	11.9	7 16
2021	12	325	1,043	3.2	13	2021 12	239 372	12 2,5	04.042	10	2021	12	1,043	2,582	3,023	302.1	2021	239	2,582	10.8	16





Scorin	g						Kick Re	turns				Punt Ret	urns				Punting				
	TD_	ΧP	2XP	FG	Saf.	Total		No.	Yards	Avg.	TD		No.	Yards	Avg.	TD		G	No.	Yards	Avg.
1951	33	28	0	1	0	229	1951	34	599	17.6		1951	24	175	7.3		1951	11	54	2,107	39.0
1952	27	25	0	0	0	187	1952	38	700	18.4		1952	29	242	9.3		1952	10	46	1,605	34.9
1953	36	30	0	0	0	246	1953	29	441	15.2		1953	18	171	9.5		1953	10	42	1,546	36.8
1954	19	9	0	0	0	123	1954	40	666	16.6		1954	24	165	6.8		1954	10	33	1,098	33.2
1955 1956	29 33	22 20	0	0	1 0	198 218	1955 1956	27 35	539 605	20.0 17.3		1955 1956	20 29	149 378	7.5 13.0		1955 1956	10 10	36 34	1,312 1,126	36.4 33.1
1957	34	23	0	0	0	227	1957	26	588	22.6		1957	24	295	12.3		1957	10	32	1,045	32.7
1958	13	6	3	1	0	93	1958	38	649	17.1		1958	31	161	5.2		1958	10	52	1,808	34.8
1959	32	21	5	3	0	232	1959	43	673	15.7		1959	17	99	5.8		1959	10	33	1,315	39.8
1960	15	8	2	3	0	111	1960	46	852	18.5		1960	19	161	8.5		1960	10	52	1,982	38.1
1961	14	9	0	4	0	105	1961	32	493	15.4	0	1961	19	98	5.2	0	1961	10	51	1,718	33.7
1962	17	7	3	3	0	124	1962	31	514	16.6	0	1962	14	112	8.0	0	1962	10	61	2,041	33.5
1963 1964	18 18	12 15	4 0	8 9	1	154 150	1963 1964	35 30	689 683	19.7 22.8	0	1963 1964	20 23	322 192	16.1 8.3	1	1963 1964	10 10	52 48	1,914 1,966	36.8 41.0
1965	18	13	1	7	0	144	1965	31	608	19.6	0	1965	23 28	225	8.0	1	1965	10	56	2,313	41.4
1966	19	13	2	6	0	149	1966	31	575	18.6	0	1966	20	147	7.4	0	1966	10	52	2,090	40.2
1967	20	17	1	6	0	157	1967	39	770	19.7	1	1967	46	369	8.0	0	1967	10	66	2,370	35.9
1968	36	30	2	6	0	268	1968	34	605	17.8	1	1968	40	349	8.7	0	1968	10	48	1,928	40.2
1969	46	41	0	10	1	349	1969	30	598	19.6	0	1969	43	357	8.3	1	1969	10	50	1,917	38.4
1970	45	36	2	11	0	343	1970	40	728	18.2	0	1970	36	482	13.4	1	1970	12	53	1,830	34.5
1971	31	25	1	16	0	261	1971	33	649	19.7	1	1971	38	279	7.3	0	1971	12	66 76	2,436	36.9
1972 1973	34 28	26 22	2	10 18	1	266 244	1972 1973	36 44	712 976	19.8 22.2	1 1	1972 1973	40 23	321 306	8.0 13.3	1	1972 1973	11 11	76 76	2,928 2,956	38.5 38.9
1974	22	20	0	15	0	197	1974	45	871	19.4	0	1974	32	236	7.4	0	1974	11	74	2,679	36.2
1975	42	33	3	9	2	322	1975	46	940	20.4	0	1975	28	298	10.6	2	1975	11	65	2,164	33.3
1976	29	25	1	12	1	239	1976	35	644	18.4	0	1976	25	160	6.4	0	1976	11	66	2,627	39.8
1977	35	30	2	13	1	285	1977	43	744	17.3	0	1977	24	145	6.0	0	1977	12	49	1,992	40.7
1978	42	29	2	13	1	326	1978	25	463	18.5	0	1978	32	343	10.7	0	1978	12	65	2,310	35.5
1979	34	31	0	8	0	259	1979	32	640	20.0	0	1979	26	152	5.8	0	1979	11	62	2,628	42.4
1980 1981	42 41	35 30	1 1	7 12	1	312 314	1980 1981	36 29	722 670	20.1 23.1	0	1980 1981	24 34	106 208	4.1 6.1	0	1980 1981	11 11	48 56	1,934 1,983	40.3 35.4
1982	41	36	2	14	0	328	1982	39	725	18.5	0	1982	14	162	11.5	1	1982	11	58	2,245	38.7
1983	19	13	1	10	0	159	1983	35	687	19.6	0	1983	13	78	6.0	0	1983	11	69	2,768	40.1
1984	28	23	2	14	1	239	1984	34	725	21.3	0	1984	21	123	5.9	1	1984	11	60	2,354	39.2
1985	30	25	1	12	1	245	1985	44	919	20.8	0	1985	22	149	6.7	0	1985	11	55	2,119	38.5
1986	38	35	1	4	1	279	1986	38	743	19.6	1	1986	36	458	12.7	1	1986	12	69	2,790	40.4
1987	31	25	2	15	1	262	1987	46	836	18.2	0	1987	32	503	15.7	2	1987	11	53	2,305	43.5
1988 1989	26 18	25 15	0 3	19 18	0 2	238 187	1988 1989	46 48	937 927	20.4 19.3	1	1988 1989	31 35	232 242	7.5 6.9	0 1	1988 1989	11 11	56 62	1,996 2,260	35.6 36.5
1990	32	23	3	14	0	263	1990	41	878	21.4	0	1990	24	267	11.1	1	1990	11	55	2,200	38.8
1991	49	46	0	8	2	368	1991	33	725	22.0	0	1991	31	392	12.6	1	1991	12	63	2,363	37.5
1992	38	35	1	17	2	320	1992	25	482	19.3	0	1992	39	613	15.7	3	1992	13	89	3,724	41.8
1993	37	34	1	11	0	291	1993	59	1,214	20.6	0	1993	25	128	5.1	0	1993	11	63	2,661	42.2
1994	43	35	2	10	0	327	1994	55	1,080	19.6	1	1994	23	160	7.0	0	1994	11	44	1,781	40.5
1995	43	34	2	16	0	344	1995	45	1,212	26.9	2	1995	28	262	9.4	0	1995	12	60	2,204	36.7
1996 1997	29 37	26 31	2	13 5	2	247 276	1996 1997	38 34	817 845	21.5 24.9	1	1996 1997	37 33	423 460	11.4 13.9	1 2	1996 1997	12 11	68 59	2,750 2,556	40.4 43.3
1998	33	29	1	10	1	261	1998	52	1,032	19.8	0	1998	20	166	8.3	0	1998	11	71	2,826	39.8
1999	53	49	0	15	3	418	1999	46	985	21.4	0	1999	28	199	7.1	1	1999	12	71	2,576	36.3
2000	35	26	1	7	1	261	2000	38	767	20.2	0	2000	28	258	9.2	3	2000	11	78	2,737	35.1
2001	55	48	4	12	0	422	2001	44	957	21.8	0	2001	24	353	14.7	0	2001	12	58	2,083	35.9
2002	28	24	3	9	0	225	2002	44	803	18.2	0	2002	27	237	8.8	0	2002	11	58	2,306	39.8
2003	24	21	0	7	0	186	2003	43	892	20.7	0	2003	36	325	9.0	1	2003	11	86	3,687	42.9
2004 2005	28 32	22 32	2 0	16 15	0	242 269	2004 2005	38 41	936 906	24.6 22.1	1 2	2004 2005	29 27	270 178	9.3 6.6	1 1	2004 2005	11 11	66 67	2,728	41.3
2005	15	13	0	8	0	127	2005	48	859	17.9	0	2005	13	73	5.6	0	2005	12	68	2,723 2,640	40.6 38.8
2007	27	26	0	15	1	235	2007	64	1,375	21.5	0	2007	28	177	6.3	0	2007	12	78	3,215	41.2
2008	39	35	0	14	2	315	2008	57	1,274	22.4	0	2008	21	222	10.6	1	2008	12	53	2,116	39.9
2009	59	53	3	16	0	461	2009	58	1,597	27.5	3	2009	30	229	7.6	1	2009	13	38	1,534	40.4
2010	68	61	2	17	0	524	2010	43	936	21.8	0	2010	26	261	10.0	0	2010	13	32	1,347	42.1
2011	73	68	1	17	1	561	2011	44	992	22.5	1	2011	19	215	11.3	0	2011	13	37	1,511	40.8
2012 2013	49 56	45 54	0	17 20	0	390 452	2012	32 43	739 1 179	23.1 27.4	0	2012 2013	25 19	299 147	12.0 8.2	1 0	2012 2013	14	75 52	3,216	42.9 42.9
2013	56 44	54 44	0	20 15	1 0	452 353	2013 2014	43 29	1,178 651	22.4	2	2013	18 22	147 403	18.3	2	2013	14 13	52 59	2,230 2,252	38.2
2015	68	67	0	18	0	529	2015	51	1,265	24.8	1	2015	17	130	8.7	1	2015	14	48	1,959	40.8
2016	39	34	1	22	3	342	2016	38	564	14.8	0	2016	13	88	6.8	0	2016	13	54	2,324	43.0
2017	56	54	0	21	0	453	2017	45	1,130	25.1	0	2017	20	172	8.6	1	2017	14	57	2,586	45.4
2018	46	42	2	15	1	369	2018	32	695	21.7	0	2018	24	245	10.2	0	2018	13	68	2,996	44.1
2019	29	27	1	19	0	260	2019	32	770	24.1	0	2019	13	93	7.2	1	2019	12	56	2,223	39.7
2020 2021	22 30	17 28	3 2	7 11	0	176	2020 2021	21 32	513 764	24.4 23.9	0	2020 2021	4 13	20 180	5.0 13.8	0	2020 2021	6 12	23 60	898 2,600	39.0 43.3
2021	30	20	2	11	0	245	2021	32	104	23.9	U	2021	13	100	13.0	U	2021	12	OU	۷,000	45.5





1	Scoring	g Defer	ıse					Total D	efense					Pass	Defe	nse						Rush D	efense				
1955   20																					TD						TD
1956   23																			,						,		
1956   22   23   0										,									,						,		
1955   24																											
1985   23   8   9   2   1   26   1985   10   2,468   89   3,863   3863   395   10   14   64   897   484   65   11   1996   10   2,665   45   2,245   45   45   45   45   45   45   45				-																							
1959   37				-						,									,						,		
1961   24   12   1   1   1   183				9												168	92				11				,		
1952   24   15   2   3   1   174   1962   10   1595   1696   26	1960	36	25	2	3	0	254	1960	10	2,265	1,127	3,392	339.2	1960	10	133	70	6	1,127	.526	11	1960	10	490	2,265	4.6	22
1954   196   20																									,		
1996   2																			,		-				,		
1986   19   11   10   2   0   149   1496   1596   10   1494   1495   10   1494   1495   10   1494   1495   10   1494   1495   10   1494   1495   10   1494   1495   10   1494   1495   10   1494   1495   10   1494   1495   10   1494   1495   10   1494   1495   10   1494   1495   14										,									,		12				,		
1966   19																			,		6				,		
1968   22   22   0										,															,		
1989   23   23   1																			,		4				,		
1970   25   21   3   9   1   266   1970   12   1971   244   3,440   3,464   3,243   1970   12   377   12   18   2,146   3,66   10   1971   12   239   3,156   2,67   1,157	1968	23	13	1	3	0	162	1968	10	1,596			293.6	1968	10	241	98	19	1,340	.407	4	1968	10	481	1,596	3.3	18
1971   1971   10																			,						,		
1973   29   23   17   2   8   0   183   1972   11   2.05   1.25   2.05										,									,						,		
1974   27   40   14   0   128   1973   11   2,424   1973   11   2,414   1973   11   2,541   1,415																			,								
1975   34   7   24   0   14   0   228   1974   11   249   316   3287   314   0   37   149   346   51   1975   13   249   346   249   349										,									,		7				,		
1976   38   27   5   14   0   279   1975   11   2564   1,744   4285   3895   1975   11   3264   1,764   428   42   20   40   40   41   41   41   41   41   4										,									,		5				,		
1976   38   27   3   7   1   284   1976   11   2,000   1,825   3,485   3,495   1976   11   307   142   14   1,825   463   11   1976   12   1509   2,000   4.0   24   1,978   27   23   0   12   0   221   1978   12   2,469   1,700   4,169   3474   1978   12   285   131   20   1,700   460   0   1978   12   619   2,079   6.8   244   1,978   12   23   23   23   23   23   23   23				-															,						,		
1979   30   22   3   9   22   23   1978   12   2469   1,700   4,169   3474   1978   12   285   131   20   1,700   4,60   10   1978   12   2431   342   1395   1395   13   245   255   24	1976	38		3	7	1			11					1976	11	307	142		,		12						
1999   30   22   3   9   2   239   1979   11   2,441   1,603   4,016   3,651   1,979   11   2,661   2,616   2,616   3,617   3,617   3,618	1977	37	34	1	7	0	279	1977	12	2,976		4,789	399.1	1977	12	254	145				11	1977	12	619	2,976	4.8	24
1981   36   40   9   9   281   1980   11   \$\frac{1}{2}98\$   \$2,152   \$4,505   \$4,955   \$4,										,									,						,		
1982   38   34   0   9   2   281   1981   11   1.442   2.411   3.853   350.2   1981   11   330   161   2.95   30.6   30   16   1982   11   3.46   2.46   4.48   1.89   1																											
1983   32   40   11   1   297   1982   11   2,346   2,368   4,714   428.5   1982   11   23.6   12   2,368   503   16   1982   11   534   2,246   4.4   21   1983   11   2,361   138   3,761   10   1983   11   2,361   138   3,761   10   1983   11   2,361   138   3,761   10   1983   11   2,361   138   3,761   10   1983   11   3,761   138   13   2,915   13   12   138   176   18   2,499   3,77   14   1984   11   1478   1,569   3,33   20   1985   11   1,677   2,668   3,688   3,288   1986   12   3,871   1985   11   2,084   4,82   21   13   13   184   12   1,675   3,686   3,										,															,		
1984   35   24   1   23   3   293   1983   11   2,361   1,389   4,200   381.8   1983   11   2,961   1382   1576   10   1993   11   570   2,361   41   15   1984   11   1,590   2,361   41   15   1985   14   1985   11   10   1984   11   1,590   2,361   41   15   1985   11   1985   11   10   1985   11   10   1985   11   10   10   10   10   10   10   1				-															,						,		
1985   40   37   71   10   2   313   31   1   10   191   1985   11   2,024   2,225   2,256   3,271   3,20																			,								
1986   23   18   1   11   0   191   1986   12   1,350   2,536   3,866   32.8   1986   12   389   223   22   2,536   5,73   8   1986   12   463   1,350   2.9   15   1888   14   1871   1,677   2,506   4,483   407.6   4,483   407.6   4,484   4,484						0				,									,								
1987   32   25   2   15   1   268   1987   11   1,677   2,806   4,833   407.6   1987   11   348   209   18   2,806   5,601   17   1987   11   463   1,677   3,6   14   1,988   11   188   11   318   13   318   13   318   15   3   3   3   3   1   5   0   2,588   1,989   11   1,374   2,760   4,134   375.8   1,989   11   362   197   12   2,760   5,44   15   1989   11   425   1,374   3,2   3   1   1990   35   32   31   1   5   0   2,646   1990   11   1,772   2,295   4,020   365.5   1990   11   2,889   13   38   2,272   5,660   15   1991   12   497   1,655   3,3   17   1992   26   18   1   6   0   389   1993   11   2,517   2,605   3,622   2,794   1992   13   3,94   1,74   2,760   2,44   2,44   3,8   3,8   3   17   0   359   1,994   11   2,136   2,310   4,446   40,42   1,994   11   2,136   2,310   4,446   40,42   1,994   11   2,136   2,310   4,446   40,42   1,994   11   2,136   2,310   4,446   40,42   1,994   11   2,136   2,310   4,446   40,42   1,994   1,995   1,2   1,995   1,2   1,995	1985	40	37	1	10	2	313	1985	11	2,034			387.1	1985	11	291	164	13	2,225	.564	12	1985	11	496		4.1	27
1989   31   25   20   2   14   0   216   1988   11   1,871   2,309   4,180   380.0   1988   11   313   184   21   2,309   588   7   1988   11   425   1,374   3.8   17   1989   31   25   1   15   0   258   1989   11   1,772   2,255   4,020   365.5   1999   11   36   37   2   13   1999   31   25   1   1   425   1,374   3.2   13   1999   33   31   1   5   0   246   1991   12   1,655   2,227   3,662   321.8   1991   12   37   183   8   12   1995   11   425   1,374   3.2   13   1999   33   31   1   5   0   246   1991   12   1,655   2,227   3,662   321.8   1991   12   37   183   8   2,227   5.00   15   1991   12   492   1,655   3.3   17   1990   11   425   1,374   3.2   13   1993   10   1   425   1,374   3.2   13   1994   14   1   1,471   1,472   1,472   1,474   1,475   1,475										,									,								
1989   31   25   1   15   0   258   1989   11   1,374   2,760   4,134   375,8   1980   11   28,715   1990   12   2,760   5.44   15   1990   11   4.42   1,725   3,9   1991   13   31   1   5   0   2.46   1990   11   1,725   2,295   4,020   36.55   1990   11   2,817   5.02   1,990   11   2,817   5.02   1,990   11   2,817   5.02   1,990   11   2,817   5.02   1,990   11   2,817   5.02   1,990   11   2,817   5.02   1,990   11   2,817   5.02   1,990   11   2,817   5.02   1,990   11   2,817   5.02   1,990   11   2,817   5.02   1,990   11   2,817   5.02   1,990   11   2,817   5.02   1,990   11   2,817   5.02   1,990   11   2,817   5.02   1,990   11   2,817   5.02   1,990   11   2,817   5.02   1,990   11   2,817   5.02   1,990   11   2,817   5.02   1,990   11   2,817   2,800   11   2,817   2,800   1,990   11   2,817   2,800   1,990   11   2,817   2,800   1,990   11   2,817   2,800   1,990   11   2,817   2,800   1,990   11   2,817   2,800   1,990   12   2,818   2,990   1,990   12   2,818   2,990   1,990   12   2,818   2,990   1,990										,									,								
1990   35   32   3   12   0   284   1990   11   1,725   2,295   4,020   36.5   1990   11   288   159   9   2,295   5.52   17   1990   11   442   1,725   3.9   16   1991   12   37   3.6   18   18   3.6   2,273   3,862   321.8   1991   12   37   38   3.5   1.0   1																			,								
1992   33   31   1   5   0   246   1991   12   1,635   2,227   3,662   271,8   1991   12   327   183   88   2,227   5,60   15   1991   12   492   1,635   3.3   17   1993   15   1,607   3,632   271,8   1994   11   2,91   12   2,91   13   3,91   1,607   3,632   2,71   1,91   1,229   1,007   1,																			,						,		
1992   26										,									,						,		
1995   44   38   3   17   0   359   1994   11   2,136   2,310   4,446   40,42   1994   11   2,136   2,310   4,446   40,42   22   1995   12   2,136   2,310   2,310   3,420   1995   12   2,136   2,310   3,420   1995   12   1,508   2,599   4,107   3,423   1,598   12   3,195   12   1,508   3,111   1,1997   11   1,617   2,420   4,247   3,611   1,518   3,195   1,518					6	1													,						1,607		
1995   38   35   1																			,								
1996   28   26   0																									,		
1997   40																			,								
1998   48   47   0   10   0   365   1998   11   1,987   2,892   4,879   443.5   1998   11   336   192   15   2,892   5,71   17   1998   11   448   1,987   4.4   26																			,								
1999																											
2001 43 38 2 13 0 339 2001 12 1,343 3,289 4,632 386.0 2001 12 471 225 16 3,289 4,78 22 2001 12 376 1,343 3.6 14 2002 44 40 1 23 1 377 2002 11 1,60 2,772 4,232 384.7 2002 11 364 204 16 2,772 .560 22 2002 11 392 1,460 3.7 18 2004 28 25 1 12 1 233 2004 11 1,513 3,259 4,772 43.8 2004 11 372 222 16 2,738 .597 13 2004 11 435 1,513 4.0 16 2004 28 25 1 12 1 233 2004 11 1,577 2,738 4,315 392.3 2004 11 372 222 16 2,738 .597 13 2004 11 435 1,517 3.6 14 2005 46 37 2 6 1 337 2005 11 1,716 3,145 4,861 441.9 2005 11 388 236 12 3,145 .608 21 2005 11 433 1,716 4.0 23 2006 46 45 0 18 1 377 2006 12 2,526 2,124 4,650 387.5 2006 12 325 196 7 2,124 6.03 14 2006 12 519 2,526 4.9 26 2009 44 42 0 13 0 345 2009 13 1,573 3,442 5,235 402.7 2009 44 42 0 13 0 345 2009 13 1,571 2,626 4,197 322.8 2010 13 455 286 8 3,442 6.29 23 2009 13 424 1,793 4.2 19 2010 29 27 1 7 1 266 2010 13 1,571 2,626 4,197 322.8 2010 13 455 286 18 2,014 18 2,016 13 363 1,097 3,09 4,000 15 2	1999	48	38	4	10	0	364		12	,	,			1999	12	428	230		,		21	1999	12	497	,	3.7	22
2002	2000							2000	11	1,614	2,410	4,024		2000	11	335	177								1,614		19
2003										,																	
2004 28 25 1 12 1 233										,																	
2005																											
2006																											
2008         40         37         2         16         0         329         2008         12         1,835         2,720         4,555         379.6         2008         12         385         243         7         2,720         631         18         2008         12         427         1,835         4.3         20           2009         44         42         0         13         0         345         2009         13         1,793         3,442         5,235         402.7         2009         13         455         200         13         424         1,793         4.2         19           2010         29         27         1         7         1         226         2010         13         1,571         2,626         4,197         322.8         2010         13         424         241         18         2,626         .568         16         2010         13         406         1,571         3,939         13         2011         13         363         1,097         3,0         16           2012         28         26         1         15         0         241         2012         14         1,251         3,553         4,804																											
2009	2007	39	37	1	22	0	339	2007	12	2,032				2007	12	418	256	11	3,194	.612	18	2007	12	480	2,032	4.2	19
2010 29 27 1 7 1 226 2010 13 1,571 2,626 4,197 322.8 2010 13 424 241 18 2,626 .568 16 2010 13 406 1,571 3.9 12 2011 37 32 2 9 0 285 2011 13 1,097 3,292 4,389 337.6 2011 13 452 279 7 3,292 .617 18 2011 13 363 1,097 3.0 16 2012 28 26 1 15 0 241 2012 14 1,358 3,349 4,707 336.2 2012 14 550 336 15 3,349 .611 13 2012 14 446 1,358 3.0 15 2013 31 27 1 17 0 266 2013 14 1,251 3,553 4,804 343.1 2013 14 554 344 13 3,553 .621 22 2013 14 435 1,251 2.9 8 2014 26 24 0 11 0 213 2014 13 1,358 2,313 3,671 282.4 2014 13 430 245 12 2,313 .570 12 2014 13 443 1,358 3.1 12 2015 36 29 0 23 0 316 2015 14 1,958 3,198 5,156 368.3 2015 14 473 271 8 3,198 .573 19 2015 14 453 1,958 4.3 16 2016 33 29 1 12 0 265 2016 13 1,878 2,907 4,785 368.1 2016 13 437 239 14 2,907 .547 18 2016 13 457 1,878 4.1 15 2017 39 35 2 15 0 318 2017 14 2,366 3,306 5,672 405.1 2017 14 433 274 8 3,306 .633 20 2017 14 516 2,366 4.6 18 2018 33 32 0 22 1 298 2018 13 1,899 3,432 5,331 410.1 2018 13 466 283 11 3,432 .607 14 2018 13 476 1,899 4.0 17 2019 45 43 0 15 0 358 2019 12 1,809 3,354 5,163 430.2 2019 12 413 270 8 3,354 .654 27 2019 12 406 2,156 4.5 17 2020 25 22 0 6 0 190 2020 6 1,332 1,300 2,632 438.7 2020 6 156 100 2 1,300 .641 12 2020 6 118 1,332 5.5 12																											
2011 37 32 2 9 0 285 2011 13 1,097 3,292 4,389 337.6 2011 13 452 279 7 3,292 617 18 2011 13 363 1,097 3.0 16 2012 28 26 1 15 0 241 2012 14 1,358 3,349 4,707 336.2 2012 14 550 336 15 3,349 611 13 2012 14 446 1,358 3.0 15 2013 31 27 1 17 0 266 2013 14 1,251 3,553 4,804 343.1 2013 14 554 344 13 3,553 621 22 2013 14 435 1,251 2.9 8 2014 26 24 0 11 0 213 2014 13 1,358 2,313 3,671 282.4 2014 13 430 245 12 2,313 5.70 12 2014 13 443 1,358 3.1 12 2015 36 29 0 23 0 316 2015 14 1,958 3,198 5,156 368.3 2015 14 473 271 8 3,198 5.73 19 2015 14 453 1,958 4.3 16 2016 33 29 1 12 0 265 2016 13 1,878 2,907 4,785 368.1 2016 13 437 239 14 2,907 5.47 18 2016 13 457 1,878 4.1 15 2017 39 35 2 15 0 318 2017 14 2,366 3,306 5,672 405.1 2017 14 433 274 18 3,306 6.63 20 2017 14 516 2,366 4.6 18 2018 33 32 0 22 1 298 2018 13 1,899 3,432 5,331 410.1 2018 13 466 283 11 3,432 607 14 2018 13 476 1,899 4.0 17 2019 45 43 0 15 0 358 2019 12 1,809 3,354 5,163 430.2 2019 12 413 270 8 3,354 6.54 27 2019 12 406 2,156 4.5 17 2020 25 22 0 6 0 190 2020 6 1,332 1,300 2,632 438.7 2020 6 156 100 2 1,300 641 12 2020 6 118 1,332 5.5 12																											
2012 28 26 1 15 0 241 2012 14 1,358 3,349 4,707 336.2 2012 14 550 336 15 3,349 .611 13 2012 14 446 1,358 3.0 15 2013 31 27 1 17 0 266 2013 14 1,251 3,553 4,804 343.1 2013 14 554 344 13 3,553 .621 22 2013 14 435 1,251 2.9 8 2014 26 24 0 11 0 213 2014 13 1,358 2,313 3,671 282.4 2014 13 430 245 12 2,313 .570 12 2014 13 443 1,358 3.1 12 2015 36 29 0 23 0 316 2015 14 1,958 3,198 5,156 368.3 2015 14 473 271 8 3,198 .573 19 2015 14 453 1,958 4.3 16 2016 33 29 1 12 0 265 2016 13 1,878 2,907 4,785 368.1 2016 13 437 239 14 2,907 .547 18 2016 13 457 1,878 4.1 15 2017 39 35 2 15 0 318 2017 14 2,366 3,306 5,672 405.1 2017 14 433 274 18 3,306 .633 20 2017 14 516 2,366 4.6 18 2018 33 32 0 22 1 298 2018 13 1,899 3,432 5,331 410.1 2018 13 466 283 11 3,432 .607 14 2018 13 476 1,899 4.0 17 2019 45 43 0 15 0 358 2019 12 1,809 3,354 5,163 430.2 2019 12 413 270 8 3,354 .654 27 2019 12 406 2,156 4.5 17 2020 25 22 0 6 0 190 2020 6 1,332 1,300 2,632 438.7 2020 6 156 100 2 1,300 .641 12 2020 6 118 1,332 5.5 12																											
2013 31 27 1 17 0 266 2013 14 1,251 3,553 4,804 343.1 2013 14 554 344 13 3,553 6.21 22 2013 14 435 1,251 2.9 8 2014 26 24 0 11 0 213 2014 13 1,358 2,313 3,671 282.4 2014 13 430 245 12 2,313 5.70 12 2014 13 443 1,358 3.1 12 2015 36 29 0 23 0 316 2015 14 1,958 3,198 5,156 368.3 2015 14 473 271 8 3,198 5.73 19 2015 14 453 1,958 4.3 16 2016 33 29 1 12 0 265 2016 13 1,878 2,907 4,785 368.1 2016 13 437 239 14 2,907 5.47 18 2016 13 457 1,878 4.1 15 2017 39 35 2 15 0 318 2017 14 2,366 3,306 5,672 405.1 2017 14 433 274 18 3,306 6.33 20 2017 14 516 2,366 4.6 18 2018 33 32 0 22 1 298 2018 13 1,899 3,432 5,331 410.1 2018 13 466 283 11 3,432 607 14 2018 13 476 1,899 4.0 17 2019 45 43 0 15 0 358 2019 12 1,809 3,545 5,163 430.2 2019 12 413 270 8 3,354 6.54 27 2019 12 406 2,156 4.5 17 2020 25 22 0 6 0 190 2020 6 1,332 1,300 2,632 438.7 2020 6 156 100 2 1,300 6.41 12 2020 6 118 1,332 5.5 12																											
2014																		13	3,553	.621	22						
2016 33 29 1 12 0 265 2016 13 1,878 2,907 4,785 368.1 2016 13 457 1,878 4.1 15 2017 39 35 2 15 0 318 2017 14 2,366 3,306 5,672 405.1 2017 14 433 274 18 3,306 .633 20 2017 14 516 2,366 4.6 18 2018 33 32 0 22 1 298 2018 13 1,899 3,432 5,331 410.1 2018 13 466 283 11 3,432 .607 14 2018 13 476 1,899 4.0 17 2019 45 43 0 15 0 358 2019 12 1,809 3,354 5,163 430.2 2019 12 413 270 8 3,354 .654 27 2019 12 406 2,156 4.5 17 2020 25 22 0 6 0 190 2020 6 1,332 1,300 2,632 438.7 2020 6 156 100 2 1,300 .641 12 2020 6 118 1,332 5.5 12																		12	2,313	.570	12						
2017 39 35 2 15 0 318 2017 14 2,366 3,306 5,672 405.1 2017 14 433 274 18 3,306 .633 20 2017 14 516 2,366 4.6 18 2018 33 32 0 22 1 298 2018 13 1,899 3,432 5,331 410.1 2018 13 466 283 11 3,432 .607 14 2018 13 476 1,899 4.0 17 2019 45 43 0 15 0 358 2019 12 1,809 3,354 5,163 430.2 2019 12 413 270 8 3,354 .654 27 2019 12 406 2,156 4.5 17 2020 25 22 0 6 0 190 2020 6 1,332 1,300 2,632 438.7 2020 6 156 100 2 1,300 .641 12 2020 6 118 1,332 5.5 12										,																	
2018 33 32 0 22 1 298 2018 13 1,899 3,432 5,331 410.1 2018 13 466 283 11 3,432 607 14 2018 13 476 1,899 4.0 17 2019 45 43 0 15 0 358 2019 12 1,809 3,354 5,163 430.2 2019 12 413 270 8 3,354 6,54 27 2019 12 406 2,156 4.5 17 2020 25 22 0 6 0 190 2020 6 1,332 1,300 2,632 438.7 2020 6 156 100 2 1,300 6,41 12 2020 6 118 1,332 5.5 12																											
2019 45 43 0 15 0 358 2019 12 1,809 3,354 5,163 430.2 2019 12 413 270 8 3,354 6.54 27 2019 12 406 2,156 4.5 17 2020 25 22 0 6 0 190 2020 6 1,332 1,300 2,632 438.7 2020 6 156 100 2 1,300 6.41 12 2020 6 118 1,332 5.5 12																											
2020 25 22 0 6 0 190 2020 6 1,332 1,300 2,632 438.7 2020 6 156 100 2 1,300 .641 12 2020 6 118 1,332 5.5 12										,																	





Intercep	otions		Sacks				
meereep	No.	Yards	Avg.	TD	Jucks	No.	Yards
1951	20	65	3.3		1974	37.0	
1952	22	378	17.2		1975		
1953	20	139	7.0		1976	41.0	
1954	13	514	39.5		1977	13.0	
1955	13	215	16.5	0	1978	27.0	
1956	5	39	7.8	0	1979	17.0	
1957	12	198	16.5 8.3	0	1980	15.0	
1958 1959	11 11	91 125	o.s 11.4	0	1981 1982	22.0 27.0	
1960	6	78	13.0	0	1983	13.5	
1961	16	200	12.5	0	1984	27.5	233
1962	14	141	10.1	0	1985	17.5	112
1963	12	49	4.1	0	1986	40.5	217
1964	19	223	11.7	2	1987	33.0	222
1965	11	168	15.3	0	1988	41.0	299
1966	15	164	10.9	0	1989	20.0	147
1967	18	159	8.8	1	1990	31.0	210
1968	19	181	9.5	0	1991	17.0	112
1969	19	198	10.4	2	1992	39.0	242
1970 1971	18 22	221 230	12.3 10.5	2	1993 1994	17.0 31.0	117 99
1972	26	362	13.9	2	1995	22.0	120
1973	18	108	6.0	0	1996	39.0	259
1974	17	115	6.8	0	1997	32.0	193
1975	16	262	16.4	2	1998	28.0	193
1976	14	131	9.4	1	1999	48.0	366
1977	13	118	9.1	0	2000	30.0	209
1978	20	245	11.7	1	2001	21.0	165
1979	16	201	12.6	0	2002	24.0	222
1980	13	102	7.8	0	2003	22.0	158
1981 1982	8 22	54 224	6.8 10.1	1 1	2004 2005	30.0 32.0	231 212
1983	11	66	6.0	1	2005	14.0	111
1984	18	226	12.6	1	2007	37.0	284
1985	13	146	11.2	1	2008	34.0	252
1986	22	262	11.9	1	2009	21.0	173
1987	18	137	7.6	0	2010	36.0	241
1988	21	236	11.2	1	2011	39.0	301
1989	12	69	5.8	0	2012	57.0	346
1990	9 8	67	7.5	0	2013	44.0	310
1991 1992	20	88 234	11.0 11.7	1 2	2014 2015	46.0 34.0	338 260
1993	9	139	15.4	1	2015	37.0	224
1994	10	93	9.3	0	2017	32.0	215
1995	15	126	8.4	0	2018	36.0	249
1996	22	265	12.0	2	2019	28.0	197
1997	13	200	15.4	2	2020	9.0	67
1998	15	110	7.3	0	2012	15.0	101
1999	17	289	17.0	2			
2000 2001	17 16	136	8.0	0			
2001	16 16	108 266	6.8 16.6	0 1			
2002	9	95	10.6	0			
2004	16	123	7.7	0			
2005	12	70	5.8	1			
2006	7	147	21.0	2			
2007	11	100	9.1	1			
2008	7	102	14.6	1			
2009	8	152	19.0	2			
2010 2011	18 7	153 131	8.5 18.7	1 1			
2011	15	359	23.1	4			
2012	13	172	13.2	3			
2014	12	68	5.7	0			
2015	8	125	27.7	1			
2016	14	261	18.6	3			
2017	18	191	10.6	1			
2018	11	113	10.3	0			
2019 2020	8 2	15 0	1.9 0.0	0			
2020	6	83	13.8	0 1			
2021	U	55	10.0	-	1		



80

80

## **STANFORD** LONGEST PLAYS



#### 80+ Yard Touchdown Run (14) 1. 96 Bill Rogers.....vs. Oregon State • 1952 94 Casey Moore ......vs. California • 1999 90 Dave Lewis......vs. Tulane • 1966 Christian McCaffrey.....at California • 2016 Nathaniel Peat..... at USC • 2021 6. John Winesberry ......vs. San Jose State • 1972 Buck Fawcett.....vs. Santa Clara • 1941 Anthony Kimble ...... at Washington • 2008 83 Ethan Allen .....vs. Arizona State • 1993 82 J.R. Lemon.....vs. USC • 2004 Ken Afflerbaugh .....vs. Oregon State • 1931 12. 80 Bob White.....vs. USC • 1948 Reggie Sanderson ...... at USC • 1971 Darrin Nelson ...... at Oregon State • 1981 80 Brian Allen ...... at Washington • 2001 80+ Yard Touchdown Pass (14) Joe Borchard to Troy Walters......1999 Jim Plunkett to Randy Vataha.....1970 at Washington State Kevin Hogan to Bryce Love ......2015 3. 93 92 Steve Stenstrom to Glyn Milburn ...... 1991 4. vs. Oregon State 91 Steve Stenstrom to Brian Manning ...... 1993 Bobby Garrett to Ron Cook......1953 84 Randy Fasani to Kerry Carter......2000 at Washington State Brian Johnson to Jon Pinckney...... 1989 8. 83 at Arizona State Brian Johnson to Walter Batson...... 1987 9. 82 vs. California Andrew Luck to Doug Baldwin......2010 10. 81 vs. Sacramento State John Elway to Emile Harry......1980 11. 80

vs. Arizona State

vs. Oregon

vs. Washington State

vs. San Diego State

Chad Hutchinson to Damon Dunn...... 1997

Joe Borchard to Troy Walters.....1998

K.J. Costello to J.J. Arcega-Whiteside

Field (	Goal	
1.	59	Rod Garcia at USC • 1973
	59	Mark Harmonat Purdue • 1981
3.	57	Mark Harmonvs. Illinois • 1984
4.	56	Ken Nabervs. UCLA • 1979
5.	55	Mike Langfordat USC • 1975
6.	54	Rod Garciaat Oregon • 1972
	54	John Hopkinsvs. San Jose State • 1989
	54	Nate Whitakerat Wake Forest • 2009
9.	53	Rod Garciavs. UCLA • 1973
	53	Mark Harmonvs. Washington State • 1984
11.	52	Braden Beckat Washington State • 1964
	52	Rod Garcia at USC • 1973
	52	Mike Langfordvs. Michigan • 1974
	52	Mike Michelat Penn State • 1976
	52	Mike Michel at Army • 1976
	52	Mark Harmon at Oregon State • 1983
	52	Mike Bisellivs. Washington State • 1999
	52	Derek Belchvs. San Jose State • 2007
	52	Aaron Zagoryvs. San Jose State • 2008
	52	Conrad Ukropinavs. UCF • 2015
	52	Conrad Ukropinavs. Oregon State • 2016
Punt		
1.	84	Jake Baileyat Cal • 2018
2.	79	Frankie Albertvs. Oregon State • 1940
3.	75	Stan Andersonat California • 1932
	75	Dave Lewisat California • 1964
	75	Kevin Millervs. Utah • 1996
6.	71	Mike Durketvs. California • 1947
7.	70	Tom Lynn at USC • 1975
	70	Doug Robisonvs. Arizona State • 1984
	70	Paul Stonehouse vs. Washington State • 1992
	70	David Greenvs. Arizona • 2008

Kicko	ff Ret	ırn for Touchdown	
1.	100	Bob Bryanvs. San Francisco • 1950	
	100	Damon Dunnat Arizona State • 1994	
	100	Ty Montgomeryat Utah • 2013	
4.	99	T.J. Rushingvs. Brigham Young • 2004	
	99	Ty Montgomeryvs. Washington • 2013	
6.	98	Nate Kirtmanvs. Oregon State • 1967	
	98	Christian McCaffreyvs. Cal • 2015	
8.	96	Bob Stansberryvs. Montana • 1933	
	96	Bob Mathiasat USC • 1951	
	96	Ron Ingeat Oregon State • 1973	
	96	Marlon Evansat Oregon • 1995	
	96	Ty Montgomery at Washington State • 2011	
13.	95	Kevin T. Scottat California • 1988	
14.	94	Chris Owusuvs. San Jose State • 2009	
15.	93	Damon Dunnvs. USC • 1996	
17	93	T.J. Rushingat Navy • 2005	
17.	91	Damon Dunn	
	91	Chris Owusuvs. Washington • 2009	
75+ Ya	ard Pu	nt Return for Touchdown (12)	
1.	92	Thomas Henleyvs. Oregon • 1986	
2.	90	Luke Powellvs. UCLA • 2003	
3.	81	Ozzie Grenardovs. Cornell • 1991	
4.	80	Murray Cuddebackvs. Olympic Club • 1923	
5.	79	Glyn Milburn at Oregon State • 1992	
6.	77	Alan Grantat Washington State • 1987	
	77	Troy Waltersat Washington State • 1997	
8.	76	Vincent Whitevs. Washington • 1982	
	76	Glyn Milburnat California • 1992	
	76	Drew Terrellvs. Duke • 2012	
11.	75	Glyn Milburn at UCLA • 1992	
	75	Troy Waltersat Washington State • 1996	
Interd	eptio	n Return for Touchdown	
1.	95	Tom Workvs. Occidental • 1926	
2.	85	Ralph Phillipsvs. Army • 1975	
3.	79	Leroy Pruitt • Josh Madsen vs. Michigan State • 1996	
4.	78	Alan Grantvs. San Jose State • 1988	
5.	72	Wopamo Osaisaivs. Arizona • 2006	
6.	71	Gordy Riegelat California • 1972	
	71	Ed Reynoldsvs. Duke • 2012	
8.	67	Jack Taylorvs. San Jose State • 1957	
	67	Ruben Cartervs. Washington State • 1999	
10.	66	Quenton Meeksvs. lowa • 2016	



## **STANFORD** THE LAST TIME



<b>Team</b> 300+ yards passing356 at #22 Ari	
400+ yards passing	10/8/21 28 at UCLA
500+ yards passing504 at Washin	
<100 yards passing94, at Ori	11/16/19
	11/13/21
300+ yards rushing	9/30/17
400+ yards rushing	
500+ yards total offense56	60 at UCLA
600+ yards total offense	56 vs. Rice
<200 yards total offense	8 vs. Utah
<150 yards total offense145 at Ariz	, ,
Top-25 win at home31-24 (OT) vs.	
Top-20 win at home	10/02/21
	10/02/21
Top-15 win at home	10/02/21
Top-10 win at home31-24 (OT) vs.	
Top-5 win at home31-24 (OT) vs.	#3 Oregon
Top-25 win on road42-28 a	at #14 USC
Top-20 win on road	, ,
Top-15 win on road	
Top-10 win in neutral	9/11/21
	Rose Bowl)
Top-10 win on road	9/19/15
Top-5 win on road	11/17/12
Forced 5+ turnovers5 at	
Threw 3+ interceptions3 at #22 Ari	zona State
No turnoversvs.	#3 Oregon
4+ turnovers and won	egon State
No offensive touchdownvs. #	11/10/12 16 Oregon
2+ defensive touchdownsvs. Washin	9/21/19
	9/28/13
2+ interceptions returned for touchdownsvs. Washin	9/28/13
Defensive shutout at home	
Defensive shutout on road48-0 at	t Colorado
Overtime game31-24 (10T) vs.	#3 Oregon
Two-point conversionvs. California (McKee pass to Hu	umphreys)
20+ points in a quarter24 (2nd) v	
30+ points in a half31 (1st) v	10/26/19
40+ points in a game	10/26/19
40+ points in a game	

Individual Rushing 100+ yardsNathaniel Peat (115) at #14 USC
9/11/21 200+ yardsBryce Love (301) vs. Arizona State
9/30/17 50+-yard rush
9/11/21 30+ rushing attemptsAustin Jones (31) at #23 Washington
40+ rushing attemptsTyler Gaffney (45) vs. Oregon
Bryce Love (111), Christian McCaffrey (204) vs. Rice
Rushing and receiving TDCameron Scarlett (3, 46) at California12/1/18
Rushing, receiving and passing TDKevin Hogan (7, 11, 28), Christian McCaffrey (10, 28, 11) vs. USC
12/5/15 (Pac-12 Championship Game) Two players with rushing and receiving TD
100 yards rushing and receiving
Passing
300+ yardsTanner McKee (356) at #22 Arizona State
350+ yards
400+ yards
500+ yards
30+ completions
50+ attempts
50+-yard completionTanner McKee to Elijah Higgins (56) vs. #24 UCLA
75+-yard completionK.J. Costello to Simi Fehoko (79) at Colorado 11/9/19
90+-yard completionKevin Hogan to Bryce Love (93) vs. UCF9/12/15
4+ touchdowns
5+ touchdowns
6+ touchdowns
Non-QB threw touchdown pass
Receiving         10+ receptions         Simi Fehoko (16) at UCLA           12/19/20         12/19/20
100+ yards
250+ yards
Benjamin Yurosek (118), Elijah Higgins (110) at #22 Arizona State

Individual Defense
15+ tacklesZach Hoffpauir (15) vs. Washington Stati
2+ interceptions
3+ sacks
Interception and Fumble RecoveryLevani Damuni (1-1) at #12 Oregoi
Two players with 2+ sacks
Peter Kalambayi (2.5), Jordan Watkins (2) vs. Kansas Stat
Interception return for TDKyu Blu Kelly (31) at #14 USI9/11/2
Fumble return for TD
Safety Bobby Okereke (Sack) vs. San Diego State 8/31/1:
-, -, -
Special Teams 50+-yard FGJoshua Karty (51) at Washington State
Kickoff return for TD Christian McCaffrey (98) vs. Californi
Opening kickoff return for TDTy Montgomery (99) vs. Washington
Fumble return for TD on kickoff
Kickoff return TD and receiving TD Christian McCaffrey (98, 49) vs. Ca
Punt return for TD
Punt return for TD and receiving TDChristian McCaffrey (63, 75) vs. low
1/1/16 (Rose Bow Blocked punt return for TD
Blocked punt for safetyTeam block vs. Arizona State
9/21/1: Blocked FG return for TDMax Bergen (75) [Bergen block] vs. Colorado
Blocked punt Spenser Jorgensen vs. UCL
Two blocked kicks
Two blocked punts Team (12), Ben Gardner (24) vs. Arizona Stat
9/21/1: Touchdown on fake FGBo McNally at Oregoi
Recovered two onside kicks



## **OPPONENT** THE LAST TIME



## 300+ yards passing.... 400+ yards passing......520 at Washington State 500+ yards passing .......520 at Washington State <0 yards rushing .....-26 vs. Washington State <200 yards total offense......181 vs. UCF Stanford forced 5+ turnovers ...... 5 vs. California Stanford forced 6+ turnovers ...... 6 vs. San Jose State Opponent threw 4+ interceptions...... 4 at California No opponent turnovers ......at Oregon State Stanford shut out at home ...... 0-42 vs. USC ....11/4/06

Individual	
	Christopher Brooks (131) vs. California
200+ yards	
50+-yard rushM	arcel Dancy (76), Christopher Brooks (75)vs. California, 11/20/21
60+-yard rushM	arcel Dancy (76), Christopher Brooks (75)vs. California, 11/20/21
70+-yard rushM	arcel Dancy (76), Christopher Brooks (75) vs. California, 11/20/21
30+ rushing attempts	Ronald Jones (30) vs. USC 12/1/17 (Pac-12 Championship Game)
40+ rushing attempts	
Two 100-yard rushers	
	'), Micah Bernard (117), T.J. Pledger (107) vs. Utah, 11/5/21
Rushing and receiving TD	Max Borghi (4, 2) at Washington State11/16/19
Rushing, receiving and passing TI	DKenny Hill (6, 27, 11 & 93) vs. TCU 12/28/17 (Alamo Bowl)
Passing	
300+ yards	
350+ yardsAr	nthony Gordon (520) at Washington State 11/16/19
400+ yardsAr	nthony Gordon (520) at Washington State
500+ yardsAr	nthony Gordon (520) at Washington State
30+ completions	Inthony Gordon (44) at Washington State11/16/19
40+ completions	Anthony Gordon (44) at Washington State11/16/19
50+ attempts	Anthony Gordon (60) at Washington State11/16/19
60+ attempts	Anthony Gordon (60) at Washington State11/16/19
50+-yard completion Jack (	Coan to Kevin Austin (61), vs. Notre Dame11/27/21
60+-yard completion Jack (	Coan to Kevin Austin (61), vs. Notre Dame11/27/21
	arbers to Trevon Clark (84), vs. California
	arbers to Trevon Clark (84), vs. California 11/20/21
90+-yard completion	Kenny Hill to Jalen Reagor (93) vs. TCU 12/28/17 (Alamo Bowl)
4+ passing touchdowns	
5+ passing touchdowns	Anthony Gordon (5) at Washington State11/16/19
	an Thompson-Robinson (4) vs. #24 UCLA 09/25/21
5+ total touchdowns	Anthony Gordon (5) at Washington State11/16/19
	. ,
	Kevin Austin (125) vs. Notre Dame
200+ yards	
	9/22/18

Individual Defense	
15+ tackles	Carson Bruener (15) vs. Washington
20+ tackles	10/30/21 Michael Clay (20) at Oregon
2+ interceptions	Tedric Thompson (2) vs. Colorado
3+ sacks	
4+ sacks	
5+ sacks	Mkristo Bruce (5.0) vs. Washington State
Interception return for TD	Devin Lloyd (2) vs. Utah
Fumble return for TD	Khalid Kareem (0) vs. #15 Notre Dame 11/30/19
Safety	Martin Andrus at UCLA
Special Teams	
	Darnay Holmes (93) at UCLA 11/24/18
Punt return for TD	Desmon White (76) vs. TCU
	12/20/11 (/ttaillo bowt)
	ck (75) [Wade Keliikipi block] vs. Oregon 11/7/13
Blocked FG	Teagan Quitoriano at Oregon State
Blocked punt	Isaiah Foskey vs. #15 Notre Dame 11/30/19
Blocked PAT	Lee Butler vs. Duke





				First	Last					First	Last	Most	Meeting	zs.			
Opponent	Won	Lost	Tied	Game	Game	Opponent	Won	Lost	Tied	Game	Game	Califo	ornia				124
Air Force	4	3	0	1958	1970	Northwestern	4	2	2	1933	2019						
Alabama	0	1	1	1927	1935	Notre Dame	13	22	0	1954	2021						
Arizona	17	14	0	1979	2019	Occidental	4	0	0	1923	1926		-				
Arizona State	15	18	0	1978	2021	Ohio State	3	2	0	1955	1982						
Arkansas	1	0	0	1970	1970	Oklahoma	1	4	0	1978	2009						
Army	7	5	0	1928	2014	Oklahoma State	0	1	0	2012	2012		-	tate			
Boston College	2	2	0	1979	2002	Oregon	49	35	1	1900	2021			e			
Brigham Young	2	0	0	2003	2004	Oregon State	59	26	3	1919	2021						
California	64	48	11	1892	2021	Pacific	4	1	0	1953	1968						
Cal Tech	3	0	0	1926	1930	Penn State	1	4	0	1973	1992						
Chicago	1	1	0	1894	1894	Pitt	2	2	0	1922	2018						
Clemson	0	1	0	1986	1986	Purdue	1	3	0	1969	1982						
Colorado	6	6	0	1904	2020	Rice	3	3	0	1959	2017	1					
Columbia	0	2	1	1904	1937	Sacramento State	1	0	0	2010	2010						
Cornell	1 4	0	0	1991	1991	Saint Mary's	2	1	0	1919	1927						
Dartmouth		-	0	1930	1939	Saint Mary's Pre-Flight		0	0	1942	1942	MICH	igan		•••••	•••••	10
Duke	3 0	1	0	1971	2012	San Diego State	4 8	2	0	1985	2018	Most	Ctanfau	d Wine			
East Carolina Fresno State	•	0		1995	1995	San Francisco San Jose State	-	0	0	1932	1950		Stanfor	a wins			CE
	3	0	0	1926	1928		52	14	1	1900	2013						
Georgia Toch	1	2	0	1978	1978	Santa Clara SMU	22 1	11 0	2	1912	1952 1936	_		e			
Georgia Tech	-	0		1991	2001		2			1936							
Harvard Hawaii	1	0	0	1949 1946	1949	Texas	0	2 1	0	1985 1992	2000 1992						
Idaho	5 6	1	0	1923	1972 1949	Texas A&M TCU	0	3	0	2007	2017		0				
Illinois	6	4	0	1952	1949	Tulane	7	1	0	1961	1980			tate			
lowa	1	0	0	2015	2015	UC Davis	3	1	0	1932	2018		0				
Kansas	1	0	0	1967	1967	UCF	1	1	0	2015	2019						
Kansas State	1	1	0	2016	2021	UCLA	43	47	3	1925	2013						
LSU	1	0	0	1977	1977	USC	34	63	3	1905	2021						
Maryland	1	0	0	2014	2014	Utah	4	6	0	1902	2021						
Michigan	3	6	1	1902	1976	Utah Agriculture	1	0	0	1904	1904						
Michigan State	2	4	0	1956	2014	Vanderbilt	1	0	0	2021	2021	1104					20
Minnesota	1	1	1	1930	1966	Virginia Tech	1	0	0	2011	2011						
Missouri	1	0	0	1971	1971	Wake Forest	1	1	0	2009	2010						
Montana	4	0	0	1924	1948	Washington	44	44	4	1893	2021						
Navy	1	2	1	1954	2006	Washington State	40	30	1	1936	2021						
Nebraska	1	0	0	1941	1941	West Virginia	1	0	0	1972	1972						
Nevada	16	1	2	1899	1931	Willamette	1	0	0	1905	1905						
North Carolina	2	1	0	1997	2016	Wisconsin	1	4	1	1959	2013						
												1					
American Athletic (10	0-4-1)			_	Sky (14-2-	0)		Ind	epende	nts (22-2	7-0)			Pacific-12 (377-336-26	)		
	Won	Lost	Tied	Idal	ho	6 1	0	Arn	•		7	5	0	Arizona	17	14	0
East Carolina	0	1	0		ntana	4 0	0	,	gham Yo	0	2	0	0	Arizona State	15	18	0
Navy	1	2	1		ramento St		0	Not	re Dame	<u>;</u>	13	22	0	California	65	48	11
SMU	1	0	0	UC	Davis	3 1	0		_					Colorado	6	6	0
Tulane	7	1	0		_ /	-1			League	(6-2-1)		_		Utah	4	6	0
UCF	1	1	0	_	Ten (25-29				umbia		0	2	1	Oregon	50	34	1
	۵۱				nois	6 4	0		nell		1	0	0	Oregon State	59	26	3
Atlantic Coast (11-10	•	2	^	low		1 0	0		tmouth		4	0	0	UCLA	43	47	3
Boston College	2	2	0		ryland	1 0 3 6	0	Hai	vard		1	0	0	USC	34	63	3
Clemson Duke	0 3	1	0		higan higan State		1	Ma		Unat 100 1	20.21			Washington	44	44	4
		1			inesota					Vest (82-2	•	2	0	Washington State	40	30	1
Georgia Tech North Carolina	0 2	2 1	0			$\begin{array}{ccc} 1 & 1 \\ 1 & 0 \end{array}$	1		Force	•	4	3 0	0				
Pitt	2	2	0		oraska rthwestern	4 2	2		sno Stat waii	е	3	0	0	Southeastern (5-2-1)			
Virginia Tech	1	0	0		io State	3 2	0		vali /ada		3 16	1	2	Alabama	0	1	1
Wake Forest	1	1	0		in State	1 4	0		raua 1 Diego S	tato	4	2	0	Arkansas	1	0	0
wake i diest	1	1	U		due	1 3	0		i Jose St		52	14	1	Georgia	1	0	0
Big 12 (6-11-0)					consin	1 3	1	Sal	، ١٠٥٢ کال	utc	JZ	14	1	LSU	1	0	0
Kansas	1	0	0	VVIS		1 7	-							Missouri	1	0	0
Kansas State	1	1	0	Cor	nference U	SA (3-3-0)								Texas A&M	0	1	0
Oklahoma	1	4	0	Rice		3 3	0							Vanderbilt	1	0	0
Oklahoma State	0	1	0	11101	-	ů ů											
TCU	0	3	0														
Texas	2	2	0														
West Virginia	1	0	0	ı				1						I			
=																	





	Air	Force (4-3-0	))		2006	L	3	38	Α	1923	L	0	9	Α	1999	W	31	13	Н
Season		Stanford	AF	Site	2007	L	3	41	Н	1924	T	20	20	Α	2000 [OT		36	30	Α
1958	L	0	16	Н	2008	L	17	41	Α	1925	W	27	14	Н	2001	W	35	28	Н
1960	L	9	32	Α	2009	W	33	14	Н	1926	W	41	6	Α	2002	L	7	30	Α
1965	W	17	16	Α	2010	W	17	13	Α	1927	W	13	6	Н	2003	L	16	28	Н
1966	W	21	6	H	2013	W	42	28	Н	1928	T	13	13	A	2004	L	6	41	A
1968	W	24	13	Н	2013	W	38	14	A	1929	W	21	6	H	2005	L	3	27	H
1969	W	47	34	Н	2014	L	10	26	A	1930	W	41	0	A	2006	L	17	26	A
1970	L	14	31	Α	2017 2018	W	34 20	24 13	H A	1931 1932	L T	0	6 0	H A	2007 2008	W L	20 16	13 37	H A
	ΔΙ:	abama (0-1-1	1)		2018	L	10	28	A	1933	w	7	3	Н	2008	L	28	34	Н
Season	Result		UA	Site	2021	L	10	20	Λ.	1934	W	9	7	A	2010	W	48	14	A
1927	T	7	7	N		Arl	kansas (1-0	-0)		1935	W	13	0	Н	2011	W	31	28	Н
1935	Ĺ	13	29	N	Season		Stanford	UA	Site	1936	Ĺ	0	20	Α	2012	W	21	3	Α
					1970	W	34	28	A	1937	L	0	13	Н	2013	W	63	13	Н
	Ari	zona (17-14-	0)							1938	L	0	6	Α	2014	W	38	17	Α
	Result	Stanford	UA	Site			Army (7-5-0)			1939	L	14	32	Н	2015	W	35	22	Н
1979	W	30	10	A	Season		Stanford	Army	<u>Site</u>	1940	W	13	7	A	2016	W	45	31	A
1981	L	13	17	A	1928	W	26	0	A	1941	L	0	16	Н	2017	W	17	14	Н
1982 1983	L W	27 31	41 22	H H	1929 1948	W L	34 0	13 43	H A	1942 1946	W	26 25	7 6	A A	2018 2019	W L	23 20	13 24	A H
1984	L VV	31 14	28	A	1948	L	0	43 7	Н	1946	VV L	25 18	21	Н	2019	W	24	23	А
1985	W	28	17	Н	1965	W	31	14	H	1948	Ĺ	6	7	A	2020	L	11	41	Ĥ
1986	W	29	24	A	1967	L	20	24	A	1949	Ĺ	14	33	Н	2021	-		71	
1987	Ľ	13	23	H	1971	W	38	3	A	1950	T	7	7	A		Ca	ıl Tech (3-0-0	0)	
1989	L	3	19	Α	1975	W	67	14	Н	1951	L	7	20	Н	Season	Result	Stanford	СТ	Site
1990	W	23	10	Α	1976	L	20	21	Α	1952	L	0	26	Α	1926	W	13	0	Н
1991	L	23	28	Α	1979	L	13	17	Н	1953	T	21	21	Н	1929	W	39	0	Н
1992	L	6	21	Н	2013	W	34	20	Α	1954	L	20	28	Α	1930	W	57	7	Н
1993	L	24	27	Α	2014	W	35	0	Н	1955	W	19	0	Н					
1994	L	10	34	Н		Б.	C II //			1956	L	18	20	A			nicago (1-1-0		611
1997	L	22	28	A	C		n College (2		C:+-	1957	W	14	12	Н	Season	Result	Stanford	UC	<u>Site</u>
1998 1999	L W	14 50	31 22	H A	Season 1979	W	Stanford 33	BC 14	<u>Site</u> H	1958 1959	L L	15 17	16 20	A H	1894 1894	L W	4 12	24 0	S.F. L.A.
2000	L	3	27	Н	1980	L	13	30	А	1960	Ĺ	10	21	A	1034	VV	12	U	L.A.
2001	W	51	37	A	2001	W	38	22	H	1961	W	20	7	Н		Cl	emson (0-1-	n)	
2002	W	16	6	Н	2002	Ľ	27	34	A	1962	W	30	13	A	Season	Result	Stanford	CU	Site
2005	W	20	16	A	2002	-		٠.		1963	W	28	17	Н	1986	L	21	27	N
2006	L	7	20	Н			BYU (2-0-0)			1964	W	21	3	Α					
2007	W	21	20	Α	Season	Result	Stanford	BYU	<u>Site</u>	1965	W	9	7	Н			lorado (6-6-	0)	
2008	W	24	23	Н	2003	W	18	14	Α	1966	W	13	7	Α	Season	Result	Stanford	CU	Site
2009	L	38	43	Α	2004	W	37	10	Н	1967	L	3	26	Н	1904	W	33	0	Α
2010	W	42	17	Н		- 116				1968	W	20	0	Α	1977	L	21	27	Α
2011	W	37	10	A			ornia (65-48	,	611	1969	W	29	28	H	1987	L	17	31	A
2012 [OT]	W	54	48	Н	Season		Stanford	Cal	<u>Site</u>	1970	L	14	22	A	1990	L	17	21	A
2015 2016	W	55 34	17 10	H A	1892 1892	W T	14 10	10 10	S.F. S.F.	1971 1972	W L	14 21	0 24	H A	1991 1993	W	28 41	21 37	H H
2016	W	34 41	31	Н	1893	T	6	6	з.г. S.F.	1972	W	26	24 17	Н	2011	W	41	31 7	Н
2013	VV	41	31	11	1894	W	6	0	S.F.	1974	W	22	20	A	2011	W	48	0	A
	Arizon	a State (15-1	18-0)		1895	T	6	6	S.F.	1975	L	15	48	Н	2015	W	42	10	A
Season		Stanford	ASU	Site	1896	W	20	0	S.F.	1976	W	27	24	Α	2016	L	5	10	Н
1978	W	21	14	A	1897	W	28	0	S.F.	1977	W	21	3	Н	2019	L	13	16	Α
1979	W	28	21	Н	1898	L	0	22	S.F.	1978	W	30	10	Α	2020	L	32	35	Н
1981	L	36	62	Н	1899	L	0	30	S.F.	1979	L	14	21	Н					
1982	L	17	21	Α	1900	W	5	0	S.F.	1980	L	23	28	Α			lumbia (0-2-		
1983	L	11	29	Α	1901	L	0	2	S.F.	1981	W	42	21	Н	Season		Stanford	CU	Site
1984	L	10	28	Н	1902	L	0	16	S.F.	1982	L	20	25	A	1934	L	0	7	N
1985	L	14	21	A	1903	T	6	6	S.F.	1983	L	18	27	Н	1936	L T	0	7	A
1988 1989	W L	24 22	3 30	H A	1904 1905	W	18 12	0 5	A H	1984 1985	W	27 24	10 22	A H	1937	ı	U	0	Α
1989	L	30	38	H	1905	W	6	3	П A	1985	L VV	24 11	17	А		C	ornell (1-0-0	١	
1994	Ĺ	35	36	A	1907	W	21	11	H	1987	W	31	7	Н	Season		Stanford	CU	Site
1995	W	30	28	A	1908	W	12	3	A	1988	T	19	19	A	1991	W	56	6	H
1996	Ľ	9	41	Н	1909	L	13	19	Н	1989	W	24	14	Н	2002	••		ŭ	••
1997	Ĺ	14	31	Н	1910	Ĺ	6	25	Α	1990	W	27	25	Α		Dar	tmouth (4-0	-0)	
1998 [OT]	L	38	44	Α	1911	L	3	21	Н	1991	W	38	21	Н	Season		Stanford	DC	Site
1999	W	50	30	Α	1912	T	3	3	Α	1992	W	41	21	Α	1930	W	14	7	Н
2000	W	29	7	Н	1913	W	13	8	Н	1993	L	17	46	Н	1931	W	32	6	Α
2001	W	51	28	Н	1914	W	26	8	Α	1994	L	23	24	Α	1938	W	23	13	Н
2002	L	24	65	Α	1919	L	10	14	Н	1995	W	29	24	Н	1939	W	14	3	Α
2003	W	38	27	H	1920	L	0	38	A	1996	W	42	21	A					
2004	1	31	34	Α	1921	L	7	42	Н	1997	W	21	20	Н					
2005	L W	45	35	Н	1922	L	0	28	Н	1998	W	10	3	Α					





																	A STATE OF		
		D   (0 1 0)					1 (11 (1 0 0)			1001	-				1071	147	07		
		Duke (3-1-0)					LSU (1-0-0)			1921	T	14	14	Н	1971	W	27	17	N
Season	Result	Stanford	Duke	Site	Season	Result	Stanford	LSU	Site	1922	W	17	7	Н	1981	L	19	24	Н
1971	L	3	9	Н	1977	W	24	14	N	1923	W	27	0	Н	1982	W	23	20	Α
					1311	v v	27	14	14						1302	v v	23	20	Λ.
1972	W	10	6	Α						1926	W	33	9	Н					
2011	W	44	14	Α		Ma	aryland (1-0-	-0)		1927	W	20	2	Н		Ok	lahoma (1-4	1-0)	
2012	W	50	13	Н	Season	Result	Stanford	UM	Site	1931	W	26	0	Н	Season	Result	Stanford	OU	Site
2012	**	30	15							1331	**	20	U	"					
					2014	W	45	21	N						1978	L	39	35	Н
	East	Carolina (0-	1-0)									Carolina (2	2-1-0)		1980	W	31	14	Α
Season	Result	Stanford	ECU	Site		Mi	chigan (3-6-	-1)		Season	Result	Stanford	UNC	Site	1983	L	14	27	Н
1995	L	13	19	N	Coacon		Stanford	UM	Site	1997	L	17	28	A	1984	Ĺ	7	19	A
1995	L	13	15	IN	Season														
					1902	L	0	49	N	1998	W	37	34	Н	2009	L	27	31	N
	Fres	no State (3-0	0-0)		1947	L	13	49	Α	2016	W	25	23	N					
Season	Result	Stanford	ŕSU	Site	1949	L	7	27	Н							Oklah	oma State	(0_1_0)	
											NI		2.21					٠,	C:4-
1926	W	44	0	Н	1951	W	23	13	Α			nwestern (4	,		Season		Stanford	OSU	Site
1927	W	44	7	Н	1952	W	14	7	Н	Season	Result	Stanford	NU	<u>Site</u>	2012 [01	] L	38	41	N
1928	W	47	0	Н	1972	W	13	12	N	1933	Т	0	0	Α					
1020	•••		•		1973	L	10	47	A	1934	W	20	0	Н		Or	egon (49-35	1)	
	_																		
	G	eorgia (1-0-0	)		1974	L	16	27	Н	1957	W	26	6	Н	Season	Result	Stanford	UO	Site
Season	Result	Stanford	UGA	Site	1975	T	19	19	Α	1958	L	0	28	Α	1900	W	34	0	Н
1978	W	25	22	N	1976	L	0	51	Α	1992	W	35	24	Н	1904	W	35	0	Н
1310	**	25	22	14	1310	_	U	31	/ \										
										1994	T	41	41	Α	1905	W	10	4	Н
	Geoi	rgia Tech (0-2	2-0)			Michi	gan State (2	2-4-0)		2015	L	6	16	Α	1920	W	10	0	Н
Season	Result	Stanford	GT	Site	Season	Result	Stanford	MSU	Site	2019	W	17	7	Н	1923	W	14	3	Α
1991	L	17	18	N	1955	L	14	38	A	2020					1924	W	28	13	Н
												_ ,							
2001	L	14	24	N	1956	L	7	21	Н		Notre	Dame (13-	22-0)		1925	W	35	13	Н
					1961	L	3	31	Α	Season	Result	Stanford	ND	Site	1926	W	29	12	Α
	н	arvard (1-0-0	١)		1962	W	16	13	Н	1925	L	10	27	N	1927	W	19	0	Н
C		,	,	C:L-															
Season		Stanford	HU	<u>Site</u>	1996	W	38	0	N	1942	L	0	27	Α	1928	W	26	12	Α
1949	W	44	0	Н	2014	L	20	24	N	1963	W	24	14	Н	1929	W	33	7	Н
										1964	L	6	28	Α	1936	T	7	7	Н
		awaii (3-0-0)	١			Mir	nesota (1-1	1\		1988	Ĺ	14	42	A	1937	Ĺ	6	7	
_					_		,	,											Α
<u>Season</u>	Result	Stanford	UH	Site	Season	Result	Stanford	UM	<u>Site</u>	1989	L	17	27	Н	1938	W	27	16	Н
1946	W	18	7	Α	1930	T	0	0	Α	1990	W	36	31	Α	1939	L	0	10	Α
1950	W	74	20	N	1931	W	13	0	Н	1991	L	26	42	Н	1940	W	13	0	Н
1972	W	39	7	Α	1966	L	21	35	Α	1992	W	33	16	Α	1941	W	19	15	Н
										1993	L	20	48	Н	1947	L	6	21	Н
	1	daho (6-1-0)				M	issouri (1-0-	0)		1994	L	15	34	Α	1948	L	12	20	Н
Concon		Stanford		Cito	Concon		Stanford	UM	Cito	1997	W	33	15	Н	1951	W	27	20	A
Season	Result		UI	Site	Season				Site										
1923	W	17	7	Н	1971	W	19	0	Α	1998	L	17	35	Α	1952	L	20	21	Н
1924	W	3	0	Α						1999	W	40	37	Н	1953	W	7	0	Α
1928	W	47	0	S.F.		M	ontana (4-0-	٠٠١		2000	L	14	20	Α	1954	W	18	13	Α
									C:t-										
1942	W	54	7	Н	Season		Stanford	UM	Site	2001	W	17	13	Н	1955	W	44	7	Н
1946	W	45	0	Н	1924	W	41	3	Н	2002	L	7	31	Α	1956	W	21	7	Α
1947	L	16	19	Н	1933	W	33	7	Н	2003	L	7	57	Н	1957	L	26	27	Н
1949	W	63	0	Н.		W	32	0	Н			15				Ĺ	0	12	
1949	VV	03	U	п	1935					2004	L		23	Α	1958				Α
					1948	W	39	7	Н	2005	L	31	38	Н	1959	L	27	28	Н
	II.	linois (6-4-0)	)							2006	L	10	31	Α	1960	L	6	27	Α
Season		Stanford	UI	Site			Navy (1-2-1)	1		2007	Ĺ	14	21	Н	1961	Ĺ	7	19	Н
	Nesult				_				611							-			
1952	L	7	40	N		Result	Stanford			2008	L	21	28	Α	1962	L	14	28	Α
1953	L	21	33	Α	1954	L	0	25	Н	2009	W	45	38	Н	1963	L	7	36	Н
1954	W	12	2	Н	1965	T	7	7	Н	2010	W	37	14	Α	1964	W	10	8	Α
1966	W	6	3	Α	2005	W	41	38	Α	2011	W	28	14	Н	1965	W	17	14	Н
1973	W	24	0	Α	2006	L	9	37	Н	2012	L	13	20 [OT]	Α	1966	L	3	7	Α
1974	L	7	41	Н						2013	W	27	20	Н	1967	W	17	14	Н
1977	W	37	24	Н		Ne	braska (1-0	-0)		2014	L	14	17	Α	1968	W	28	12	Α
1978					Concon		Stanford		Cito	2015	W						28	0	
	W	35	10	Α	Season				Site			38	36	Н	1969	W			Н
1983	L	7	17	Α	1941	W	21	13	N	2016	W	17	10	Α	1970	W	33	10	Α
1984	W	34	19	Н						2017	W	38	20	Н	1971	W	38	10	Н
						Ma	evada (16-1-	2)		2018	Ĺ	17	38	A	1972	L	13	15	Α
		(4 0 0)					,	,											
		lowa (1-0-0)			Season		Stanford	UN	<u>Site</u>	2019	L	24	45	Н	1973	W	24	7	Н
Season	Result	Stanford	lowa	Site	1899	W	17	5	Н	2021	L	14	45	Н	1974	W	17	0	Α
2016	W	45	16	N	1900	L	0	6	Н						1975	W	33	30	Н
2010	**	73	10	14							0 -	idontal / /	۱ ۵۱						
					1901	W	12	0	Н			idental (4-0			1976	W	28	17	Α
	K	ansas (1-0-0)	)		1902	W	11	5	Н	Season	Result	Stanford	00	<u>Site</u>	1977	W	20	10	Н
Season	Result	Stanford	KU	Site	1903	Т	0	0	Н	1923	W	42	0	Α	1979	L	7	16	Н
1967	W	21	20	H	1904	W	17	0	Н	1924	W	20	6	Н	1980	W	35	26	A
1201	٧V	71	20	п															
					1905	W	21	0	Н	1925	W	28	0	Н	1981	W	42	3	Н
	Kans	sas State (1-:	1-0)		1906	W	11	0	Н	1926	W	19	0	Н	1983	L	7	16	Н
Season		Stanford	KSU	Site	1907	W	31	0	N						1985	Ĺ	28	45	Α
											OI-	o Ctata /2 0	۱۵)						
2016	W	26	13	Н	1908	W	14	0	Α			o State (3-2			1986	W	41	7	Α
2021	L	7	24	N	1909	W	26	0	Н	Season	Result	Stanford	OSU	<u>Site</u>	1987	W	13	10	Н
					1910	W	8	0	Н	1955	W	6	0	Н	1988	L	3	7	Α
					1911	W	41	0	н	1956	Ľ	20	32	A	1989	W	18	17	Н
					1311	٧V	41	U	11	1330	L	20	JZ	Λ	1303	٧٧	10	ΤI	П





1990	L	0	31	٨	1973	W	24	23	Α	I	Di	urdue (1-3-0	۸		1967	W	28	14	Н
1990	W	33	13	A A	1973	W	24 17	13	A	Season		Stanford	PU	Site	1968	W	28 68	20	Н
1992	W	21	7	Н	1975	W	28	22	A	1969	L	35	36	A	1969	W	63	21	Н.
1993	W	38	34	Α	1976	W	24	3	Н	1970	L	14	26	Н	1970	W	34	3	Н
1994	L	21	55	Н	1977	W	26	7	Α	1981	L	19	27	Α	1971	L	12	13	Н
1995	W	28	21	Α	1978	W	24	6	Н	1982	W	35	14	Α	1972	W	44	0	Н
1996 [OT]	W	27	24	Н	1979	L	31	33	Α						1973	W	23	12	Н
1997	W	58	49	Н	1980	W	54	13	Н	_		Rice (3-3-0)			1974	T	21	21	Н
1998	L	28	63	A	1981	W	63	9	A	Season	Result	Stanford	Rice	<u>Site</u>	1975	L	34	36	Н
2001	W	49	42	A	1982	W	45	5	Н	1957	L	7	34	A	1976	W	28	23	Н
2002	L	14	41	A	1983	L	18	31	A	1958	L	7	30	Н	1977	W	31	26	Н
2003 2004	L L	0 13	35 16	A H	1984 1985	W	28 39	21 24	A H	1963 1964	L W	13 34	23 7	A H	1978 1979	W	38 45	9 29	H H
2004	L	20	44	Н	1986	W	39 17	7	А	2016	W	41	17	Н	1980	W	35	23	Н
2006	Ĺ	10	48	A	1987	W	38	7	A	2017	W	62	7	N	1981	L	6	28	Н
2007	Ĺ	31	55	Н	1988	T	20	20	H	2011	••	02	•	.,	1982	Ĺ	31	35	Н.
2008	Ĺ	28	35	A	1989	Ĺ	16	20	A		Sacram	nento State	(1-0-0)		1983	Ĺ	10	23	Н
2009	W	51	42	Н	1990	W	37	3	Н	Season		Stanford	SS	Site	1984	W	28	27	Н
2010	L	31	52	Α	1991	W	40	10	Н	2010	W	52	17	Н	1985	W	41	7	Н
2011	L	30	53	Н	1992	W	27	21	Α						1986	W	28	10	Н
2012 [OT]	W	17	14	Α	1993	W	31	27	Н			t Mary's (4-1			1987	L	17	24	Н
2013	W	26	20	Н	1994	W	35	29	Α	Season	Result	Stanford	SMC	<u>Site</u>	1988	W	44	12	Н
2014	L	16	45	A	1995	W	24	3	Н	1919	W	34	0	Н	1989	L	33	40	Н
2015	L	36	38	Н	1996	L	12	26	A	1920	W	41	0	Н	1990	L	23	29	H
2016	W	52	27	A	1997	W	27	24	A	1921	W	10	7	Н	1992	W	37	13	Н
2017 2018 [OT]	W	49	7	Н	1998	L W	23 21	30 17	H H	1922 1927	W L	9	0 16	H H	1993	W	31 51	28 20	Н
2018 [01]	VV L	38 6	31 21	A H	1999 2000	L VV	6	38	A	1921	L	U	10	П	1994 1995	W	47	33	H A
2019	Ĺ	14	35	A	2000	Ĺ	21	31	Н		San Di	iego State (4	1-2-0)		1996	W	25	2	H
2021 [OT]	W	31	24	Н	2002	Ĺ	3	43	A	Season		Stanford	SDSU	Site	1997	W	28	12	Н.
2021[01]		31			2004	Ĺ	19	24	Н	1985	L	22	41	A	1998	Ľ	23	35	Н.
	Orego	on State (59	-26-3)		2005	W	20	17	Α	1986	W	17	10	Н	1999	L	39	44	Н
Season	Result	Stanford	OSU	Site	2006	L	7	30	Н	1987	W	44	40	Α	2000	L	27	40	Н
1919	W	14	6	Α	2007	L	6	23	Α	1988	W	31	10	Н	2001	W	41	14	Α
1921	W	14	7	Н	2008	W	36	28	Н	2017	L	17	20	Α	2002	W	63	26	Н
1922	W	6	0	Α	2009	L	28	38	Α	2018	W	31	10	Н	2003	W	31	10	Н
1925	W	26	10	Н	2010	W	38	0	Н				1		2004	W	43	3	Н
1927	W	24	6	A	2011	W	38	13	A			rancisco (8-		6.1	2006	L	34	35	A
1929 1930	W	40 13	7 7	H H	2012 2013	W	27 20	23 12	H A	Season 1932	Result W	Stanford 20	USF 7	<u>Site</u> A	2007 2008	W	37 23	0 10	H H
1931	W	25	7	Н	2013	W	38	14	Н	1932	W	20	13	A	2008	W	42	17	Н
1932	W	27	0	A	2015	W	42	24	A	1934	W	3	0	Н	2011	W	57	3	Н.
1934	W	17	0	Н	2016	W	26	15	Н	1935	W	10	0	A	2012	W	20	17	Н.
1936	W	20	14	Α	2017	W	15	14	Α	1940	W	27	0	Α	2013	W	34	13	Н
1937	Τ	0	0	Н	2018	W	48	17	Н	1941	W	42	26	Н					
1938	L	0	6	Α	2019	W	31	28	Α	1946	W	33	7	Н		Sant	a Clara (22	-11-2)	
1939	L	0	12	Н	2020	W	27	24	Α	1950	W	55	7	Н	Season	Result	Stanford		Site
1940	W	23	14	Н	2021	L	14	35	Α						1912	L	10	15	Н
1941	L	0	10	A			. (c. /4 4 0)					se State (52		611	1914	W	13	0	Н
1942	W	49	13	Н		1	Pacific (4-1-0)			Season		Stantord			1915	W	30	0	S.F.
1946 1947			Λ		Coacon	Docult	. ,	LIOD	Cito			Stanford		<u>Site</u>					Н
	T	0 7	0 13	A	Season 1953		Stanford	UOP 25	Site H	1900	W	35	0	Α	1916	L	5	38 11	н
	L	7	13	Н	1953	L	Stanford 20	25	Н	1900 1900	W	35 24	0	A H	1916 1917	L W	5 15	11	H H
1949	L W	7 27	13 7	H H	1953 1954	L W	Stanford 20 13	25 12	H A	1900 1900 1933	W W W	35 24 27	0 0 0	A H H	1916 1917 1918	L W W	5 15 13		Н
1949 1950	L W W	7 27 21	13 7 0	H H H	1953 1954 1955	L W W	20 13 33	25 12 14	H A H	1900 1900 1933 1934	W W W	35 24 27 48	0 0 0	A H H H	1916 1917 1918 1920	L W W	5 15 13 21	11 0	H A
1949	L W	7 27	13 7	H H	1953 1954	L W	Stanford 20 13	25 12	H A	1900 1900 1933	W W W	35 24 27	0 0 0	A H H	1916 1917 1918	L W W	5 15 13	11 0 7	H A H
1949 1950 1951	L W W	7 27 21 35	13 7 0 14	Н Н Н Н	1953 1954 1955 1959	L W W	Stanford 20 13 33 21	25 12 14 6	H A H H	1900 1900 1933 1934 1935	W W W W	35 24 27 48 35	0 0 0 0	A H H H	1916 1917 1918 1920 1922	L W W W	5 15 13 21 7	11 0 7 0	H A
1949 1950 1951 1952	L W W W	7 27 21 35 41	13 7 0 14 28	Н Н Н Н	1953 1954 1955 1959	L W W W	Stanford 20 13 33 21	25 12 14 6 0	H A H H	1900 1900 1933 1934 1935 1948	W W W W	35 24 27 48 35 26	0 0 0 0 0 20	A H H H H	1916 1917 1918 1920 1922 1923	L W W W	5 15 13 21 7 55	11 0 7 0 6	H A H H
1949 1950 1951 1952 1953 1955 1956	L W W W W L L	7 27 21 35 41 21	13 7 0 14 28 0 10 20	H H H A H	1953 1954 1955 1959 1968	L W W W	Stanford  20 13 33 21 24 nn State (1-4-	25 12 14 6 0	H A H H A	1900 1900 1933 1934 1935 1948 1949 1950 1951	W W W W W W W	35 24 27 48 35 26 49 33 26	0 0 0 0 0 20 0 16 13	A H H H H H	1916 1917 1918 1920 1922 1923 1924 1925 1926	L W W W W	5 15 13 21 7 55 20 20 33	11 0 7 0 6 0 3 14	H A H H H
1949 1950 1951 1952 1953 1955 1956 1957	L W W W W L L	7 27 21 35 41 21 0 19	13 7 0 14 28 0 10 20 24	H H H A H A	1953 1954 1955 1959 1968 Season 1973	L W W W W	Stanford  20 13 33 21 24  nn State (1-4 Stanford 6	25 12 14 6 0 -0) PSU 20	H A H H A Site	1900 1900 1933 1934 1935 1948 1949 1950 1951 1952	W W W W W W W	35 24 27 48 35 26 49 33 26 35	0 0 0 0 0 20 0 16 13	A H H H H H	1916 1917 1918 1920 1922 1923 1924 1925 1926 1927	L W W W W W W W	5 15 13 21 7 55 20 20 33 6	11 0 7 0 6 0 3 14 13	H A H H H
1949 1950 1951 1952 1953 1955 1956 1957 1958	L W W W W L L	7 27 21 35 41 21 0 19 14	13 7 0 14 28 0 10 20 24 24	H H H A H A H	1953 1954 1955 1959 1968 Season 1973 1974	L W W W Pe Result L	Stanford  20 13 33 21 24  nn State (1-4 Stanford  6 20	25 12 14 6 0 -0) PSU 20 24	H A H A Site H A	1900 1900 1933 1934 1935 1948 1949 1950 1951 1952 1953	W W W W W W W W	35 24 27 48 35 26 49 33 26 35 54	0 0 0 0 0 0 20 0 16 13 13	A H H H H H H	1916 1917 1918 1920 1922 1923 1924 1925 1926 1927 1928	L W W W W W W W	5 15 13 21 7 55 20 20 33 6 31	11 0 7 0 6 0 3 14 13 0	H A H H H H
1949 1950 1951 1952 1953 1955 1956 1957 1958 1959	L W W W W L L L	7 27 21 35 41 21 0 19 14 16 39	13 7 0 14 28 0 10 20 24 24 24	H H H A H A H A	1953 1954 1955 1959 1968 Season 1973 1974 1975	L W W W Pe Result L L	Stanford  20 13 33 21 24  nn State (1-4  Stanford  6 20 14	25 12 14 6 0 -0) PSU 20 24 34	H A H A Site H A	1900 1900 1933 1934 1935 1948 1949 1950 1951 1952 1953 1954	W W W W W W W W W	35 24 27 48 35 26 49 33 26 35 54	0 0 0 0 0 20 0 16 13 13 0	A H H H H H H	1916 1917 1918 1920 1922 1923 1924 1925 1926 1927 1928 1929	L W W W W W W L	5 15 13 21 7 55 20 20 33 6 31 7	11 0 7 0 6 0 3 14 13 0	H H H H H H
1949 1950 1951 1952 1953 1955 1956 1957 1958 1959 1960	L W W W W L L L	7 27 21 35 41 21 0 19 14 16 39 21	13 7 0 14 28 0 10 20 24 24 22 25	H H H A H A H A H	1953 1954 1955 1959 1968 Season 1973 1974 1975 1976	L W W W Pe Result L L	Stanford 20 13 33 21 24 24 Stanford 6 20 14 12	25 12 14 6 0 -0) PSU 20 24 34 15	H A H A A Site H A A	1900 1900 1933 1934 1935 1948 1949 1950 1951 1952 1953 1954 1955	W W W W W W W W W	35 24 27 48 35 26 49 33 26 35 54 14	0 0 0 0 0 20 0 16 13 13 0	A H H H H H H	1916 1917 1918 1920 1922 1923 1924 1925 1926 1927 1928 1929 1930	L W W W W W W L W	5 15 13 21 7 55 20 20 33 6 31 7 20	11 0 7 0 6 0 3 14 13 0 13	H A H H H H H
1949 1950 1951 1952 1953 1955 1956 1957 1958 1959 1960 1961	L W W W W L L L W	7 27 21 35 41 21 0 19 14 16 39 21 34	13 7 0 14 28 0 10 20 24 24 22 25 0	H H H A H A H A H A H A	1953 1954 1955 1959 1968 Season 1973 1974 1975	L W W W Pe Result L L	Stanford  20 13 33 21 24  nn State (1-4  Stanford  6 20 14	25 12 14 6 0 -0) PSU 20 24 34	H A H A Site H A	1900 1900 1933 1934 1935 1948 1949 1950 1951 1952 1953 1954 1955 1956	W W W W W W W W W W	35 24 27 48 35 26 49 33 26 35 54 14 34	0 0 0 0 0 20 0 16 13 13 0 19 18 20	A H H H H H H	1916 1917 1918 1920 1922 1923 1924 1925 1926 1927 1928 1929 1930 1931	L W W W W W W L W L	5 15 13 21 7 55 20 20 20 33 6 31 7 20 6	11 0 7 0 6 0 3 14 13 0 13 0	H A H H H H H
1949 1950 1951 1952 1953 1955 1956 1957 1958 1959 1960 1961 1962	L W W W L L L W L	7 27 21 35 41 21 0 19 14 16 39 21 34 0	13 7 0 14 28 0 10 20 24 24 22 25 0 27	H H A H A H A H A H	1953 1954 1955 1959 1968 Season 1973 1974 1975 1976	L W W W Pe Result L L	Stanford  20 13 33 21 24 nn State (1-4 Stanford  6 20 14 12 24	25 12 14 6 0 -0) PSU 20 24 34 15	H A H A A Site H A A	1900 1900 1933 1934 1935 1948 1949 1950 1951 1952 1953 1954 1955 1956 1957	W W W W W W W W W W	35 24 27 48 35 26 49 33 26 35 54 14 34 40 46	0 0 0 0 0 20 0 16 13 13 0 19 18 20 7	A H H H H H H H	1916 1917 1918 1920 1922 1923 1924 1925 1926 1927 1928 1929 1930 1931 1932	L W W W W W W L W L	5 15 13 21 7 55 20 20 33 6 31 7 20 6	11 0 7 0 6 0 3 14 13 0 13 0	H A H H H H H
1949 1950 1951 1952 1953 1955 1956 1957 1958 1959 1960 1961 1962 1963	L W W W L L L W L	7 27 21 35 41 21 0 19 14 16 39 21 34 0 7	13 7 0 14 28 0 10 20 24 24 22 25 0 27	H H A H A H A H A	1953 1954 1955 1959 1968 Season 1973 1974 1975 1976 1993	L W W W W Pe Result L L L W	Stanford  20 13 33 21 24 nn State (1-4 Stanford 6 20 14 12 24 Pitt (2-2-0)	25 12 14 6 0 -0) PSU 20 24 34 15 3	H A H A Site H A A N	1900 1900 1933 1934 1935 1948 1949 1950 1951 1952 1953 1954 1955 1955 1956	W W W W W W W W W W W W W	35 24 27 48 35 26 49 33 26 35 54 14 34 40 46 54	0 0 0 0 0 0 20 0 16 13 13 0 19 18 20 7	A H H H H H H H	1916 1917 1918 1920 1922 1923 1924 1925 1926 1927 1928 1929 1930 1931 1932 1933	L W W W W W W L W U W	5 15 13 21 7 55 20 20 33 6 31 7 20 6 14 7	11 0 7 0 6 0 3 14 13 0 13 0 0	H A H H H H H H
1949 1950 1951 1952 1953 1955 1956 1957 1958 1959 1960 1961 1962 1963 1964	L W W W L L L W L W	7 27 21 35 41 21 0 19 14 16 39 21 34 0 7	13 7 0 14 28 0 10 20 24 24 22 25 0 27 10 7	H H H A H A H A H A H	1953 1954 1955 1959 1968 Season 1973 1974 1975 1976 1993	L W W W W Pe Result L L L W	Stanford  20 13 33 21 24  nn State (1-4 Stanford 6 20 14 12 24  Pitt (2-2-0) Stanford	25 12 14 6 0 -0) PSU 20 24 34 15 3	H A H A Site H A A N Site	1900 1900 1933 1934 1935 1948 1949 1950 1951 1952 1953 1954 1955 1956 1957 1959	W W W W W W W W W W L	35 24 27 48 35 26 49 33 26 35 54 14 34 40 46 54 20	0 0 0 0 0 0 20 0 16 13 13 0 19 18 20 7 38 34	A H H H H H H H	1916 1917 1918 1920 1922 1923 1924 1925 1926 1927 1928 1929 1930 1931 1932 1933 1934	L W W W W W U L W U W T	5 15 13 21 7 55 20 20 33 6 31 7 20 6 14 7 7	11 0 7 0 6 0 3 14 13 0 13 0 0 0 7	H A H H H H H H
1949 1950 1951 1952 1953 1955 1956 1957 1958 1959 1960 1961 1962 1963	L W W W L L L W L	7 27 21 35 41 21 0 19 14 16 39 21 34 0 7	13 7 0 14 28 0 10 20 24 24 22 25 0 27	H H A H A H A H A	1953 1954 1955 1959 1968 Season 1973 1974 1975 1976 1993	L W W W W Pe Result L L L W	Stanford  20 13 33 21 24 nn State (1-4 Stanford 6 20 14 12 24 Pitt (2-2-0)	25 12 14 6 0 -0) PSU 20 24 34 15 3	H A H A Site H A A N	1900 1900 1933 1934 1935 1948 1949 1950 1951 1952 1953 1954 1955 1955 1956	W W W W W W W W W W W W W	35 24 27 48 35 26 49 33 26 35 54 14 34 40 46 54	0 0 0 0 0 0 20 0 16 13 13 0 19 18 20 7	A H H H H H H H	1916 1917 1918 1920 1922 1923 1924 1925 1926 1927 1928 1929 1930 1931 1932 1933	L W W W W W W L W U W	5 15 13 21 7 55 20 20 33 6 31 7 20 6 14 7	11 0 7 0 6 0 3 14 13 0 13 0 0	H A H H H H H H H
1949 1950 1951 1952 1953 1955 1956 1957 1958 1959 1960 1961 1962 1963 1964 1964	L W W W W L L L W L W L	7 27 21 35 41 21 0 19 14 16 39 21 34 0 7	13 7 0 14 28 0 10 20 24 24 22 25 0 0 7 13	H H H A H A H A H A H A	1953 1954 1955 1959 1968 Season 1973 1974 1975 1976 1993	L W W W Pe Result L L L W W	Stanford  20 13 33 21 24 nn State (1-4- Stanford 6 20 14 12 24 Pitt (2-2-0) Stanford 7	25 12 14 6 0 PSU 20 24 34 15 3	H A H H A A A A N Site H H	1900 1900 1933 1934 1935 1948 1949 1950 1951 1952 1953 1954 1955 1956 1957 1959 1960 1961	W W W W W W W W W W W U L W W W W W	35 24 27 48 35 26 49 33 26 35 54 14 34 40 46 54 20 17	0 0 0 0 0 20 0 16 13 13 0 19 18 20 7 38 34 6	A H H H H H H H H	1916 1917 1918 1920 1922 1923 1924 1925 1926 1927 1928 1929 1930 1931 1932 1933 1934 1935	L W W W W W W L W L W W T	5 15 13 21 7 55 20 20 33 6 31 7 20 6 14 7 7	11 0 7 0 6 0 3 14 13 0 13 0 0 0 0 7 6	H A H H H H H H
1949 1950 1951 1952 1953 1955 1956 1957 1958 1959 1960 1961 1962 1963 1964 1967 1968	L W W W W L L L W L W L	7 27 21 35 41 21 0 19 14 16 39 21 34 0 7 7 16 7	13 7 0 14 28 0 10 20 24 24 22 25 0 27 10 7 13 29	H H H A H A H A H A H A H A H A H A H A	1953 1954 1955 1959 1968 Season 1973 1974 1975 1976 1993	L W W W W Pe Result L L L U W	Stanford  20 13 33 21 24 nn State (1-4- Stanford 6 20 14 12 24 Pitt (2-2-0) Stanford 7 7	25 12 14 6 0 -0) PSU 20 24 34 15 3	H A H H A A A A N Site H N	1900 1900 1933 1934 1935 1948 1949 1950 1951 1952 1953 1954 1955 1956 1957 1959 1960 1961 1962	W W W W W W W W W W W W W W W W W W W	35 24 27 48 35 26 49 33 26 35 54 14 34 40 46 54 20 17 21	0 0 0 0 0 20 0 16 13 13 0 19 18 20 7 7 38 34 6	A H H H H H H H H	1916 1917 1918 1920 1922 1923 1924 1925 1926 1927 1928 1929 1930 1931 1932 1933 1934 1935 1936	L W W W W W W L W W W T W	5 15 13 21 7 55 20 20 33 6 31 7 20 6 14 7 7	11 0 7 0 6 0 3 14 13 0 0 0 0 0 7 6 13 13 0 13 2 2	H H H H H H H H
1949 1950 1951 1952 1953 1955 1956 1957 1958 1959 1960 1961 1962 1963 1964 1967 1968 1969	L W W W W L L W L W L W	7 27 21 35 41 21 0 19 14 16 39 21 34 0 7 16 7 7 33	13 7 0 14 28 0 10 20 24 24 22 25 0 27 10 7 13 29 0	H H H A H A H A H A H A H A H A H A H A	1953 1954 1955 1959 1968 Season 1973 1974 1975 1976 1993 Season 1922 1928 1932	L W W W Pe Result L L W Result U W Result L U R Result L W L	Stanford  20 13 33 21 24  nn State (1-4 Stanford  6 20 14 12 24  Pitt (2-2-0) Stanford  7 7 0	25 12 14 6 0 -0) PSU 20 24 34 15 3 Pitt 16 6 7	H A H H A A A A N Site H N A	1900 1900 1933 1934 1935 1948 1949 1950 1951 1952 1953 1954 1955 1956 1957 1959 1960 1961 1962 1963	W W W W W W W W W W W U U W W W W W W W	35 24 27 48 35 26 49 33 26 35 54 14 34 40 46 54 20 17 21 29	0 0 0 0 0 20 0 16 13 13 0 19 18 20 7 38 34 6 9 13	A H H H H H H H H H	1916 1917 1918 1920 1922 1923 1924 1925 1926 1927 1928 1929 1930 1931 1932 1933 1934 1935 1936 1937	L W W W W W L W L W W W T	5 15 13 21 7 55 20 20 23 33 6 31 7 20 6 14 7 7 7 9 0	11 0 7 0 6 0 3 14 13 0 0 0 0 0 7 6 13 13	H H H H H H H H





1041	1A/	27	7	- 11	1047		•	20		2010		1.0	24	- 11	1000		22	27	
1941	W	27	7	Н	1947	L	6	39	Н	2019	L	16	34	Н	1990	L	22	37	Н
1942	L	6	14	S.F.	1948	W	34	14	Α	2020 [20]	T] W	48	47	Α	1991	W	24	21	Α
1946	W	33	27	Н	1949	L	7	14	Н	2021	L	24	35	Н	1992	W	23	9	Н
1947	Ľ	7	13	Н							-		-	• • •	1993		20	48	Α
					1950	L	7	21	Α							L			
1948	L	14	27	Н	1951	W	21	7	Н		U	SC (34-63-3)			1994	L	20	27	Н
1949	T	7	7	Н	1952	L	14	24	Α	Season	Result	Stanford	USC	Site	1995	L	30	31	Α
	W												0		1996	W		20	Н
1950		23	13	Н	1953	W	21	20	Н	1905	W	16		Н			24		
1951	W	21	14	Н	1954	L	0	72	Α	1919	L	0	13	Α	1997	L	21	45	Α
1952	W	28	13	Н	1955	L	13	21	Н	1920	L	0	10	Α	1998	L	9	34	Н
1332	**	20	15																
					1956	L	13	14	Α	1922	L	0	6	Н	1999	W	35	31	Α
		SMU (1-0-0)			1957	W	20	6	Н	1923	L	7	14	Н	2000	W	32	30	Н
Season		Stanford	SMU	Site	1958	W	21		Α	1925	W	13	9	Α	2001	W	21	16	Α
								19											
1936	W	7	0	N	1959	L	13	55	Н	1926	W	13	12	Α	2002	L	17	49	Н
					1960	L	8	26	Α	1927	T	13	13	Н	2003	L	21	44	Α
	т	exas (2-2-0	١							1928	Ĺ	0	10	Α	2004	Ĺ	28	31	Н
					1961	L	0	20	Н										
<u>Season</u>	Result	Stanford	UT	Site	1962	W	17	7	Α	1929	L	0	7	Н	2005	L	21	51	Α
1985	L	34	38	Н	1963	L	9	10	Н	1930	L	12	41	Α	2006	L	0	42	Н
1986	W	31									Ĺ	0	19	Α		W	24	23	Α
			20	Α	1964	L	20	27	Α	1931					2007				
1999	L	17	69	Α	1965	L	13	30	Н	1932	L	0	13	Н	2008	L	23	45	Н
2000	W	27	24	Н	1966	L	0	10	Α	1933	W	13	0	Α	2009	W	55	21	Α
										1934	W	16	0	Н	2010	W	37	35	Н
	_	/	1		1967	L	16	21	Н										
		as A&M (0-1			1968	L	17	20	Α	1935	W	3	0	Α	2011 [3OT	] W	56	48	Α
Season	Result	Stanford	TAMU	Site	1969	T	20	20	Н	1936	L	7	14	Н	2012	W	21	14	Н
1992	L	7	10	N						1937	W	7	6	Α	2013	L	17	20	Α
1992	L	1	10	IN	1970	W	9	7	Α										
					1971	W	20	9	Н	1938	L	2	13	Н	2014	L	10	13	Н
		TCU (0-3-0)			1972	L	23	28	Α	1939	L	0	33	Α	2015	W	41	31	Α
Concon		. ,	TCU	Cito							W	21	7	Н	2015	W		22	N
<u>Season</u>		Stanford		Site	1973	L	13	59	Н	1940							41		
2007	L	36	38	Н	1974	T	13	13	Α	1941	W	13	0	Α	2016	W	27	10	Н
2008	L	14	31	Α	1975	L	23	31	Н	1942	W	14	6	S.F.	2017	L	24	42	Α
2017	L	37	39	N	1976	L	20	38	Α	1946	L	20	28	Н	2017	L	28	31	N
					1977	W	32	28	Н	1947	L	0	14	Α	2018	W	17	3	Н
	T	ulane (7-1-0	))		1978	L	26	27	Α	1948	L	6	7	Н	2019	L	20	45	Α
C				C:t-															A
<u>Season</u>	Result	Stanford	TU	Site	1979	W	27	24	Н	1949	W	34	13	Α	2021	W	42	28	А
1961	W	9	7	Н	1980	L	21	35	Α	1950	T	7	7	Н					
1962	W	6	3	Α	1981	W	26	23	Н	1951	W	27	20	Α		- 1	Jtah (4-6-0)		
															_		. ,		C*1
1965	W	16	0	Α	1982	L	35	38	Α	1952	L	7	54	Н	Season	Result	Stanford	Utah	Site
1966	W	33	14	Н	1983	L	21	39	Н	1953	L	20	23	Α	1902	W	35	11	Α
1977	W	21	17	Α	1984	W	23	21	Α	1954	L	7	21	Н	1924	W	30	0	N
1978	W	17	14	Н	1985	L	9	34	Н	1955	W	28	20	Α	1989	L	24	27	Н
1979	L	10	33	Α	1986	W	28	23	Α	1956	W	27	19	Н	1995	W	27	20	Α
1980	W	19	14	Н						1957	W	35	7	Α	1996	L	10	17	Н
1300	VV	19	14	П	1987	L	0	49	Н										
					1988	L	17	27	Α	1958	L	6	29	Н	2013	L	21	27	Α
	UC	Davis (3-1-	.0)		1989	W	17	14	Н	1959	L	28	30	Α	2014 [201	1 1	17	20	Н
C				C:t-												-			
<u>Season</u>		Stanford	UCD	<u>Site</u>	1990	L	31	32	Α	1960	L	6	21	Н	2017	W	23	20	Α
1932	W	59	0	Н	1991	W	27	10	Н	1961	L	15	30	Α	2018	L	21	40	Н
2005	L	17	20	Н	1992	W	19	7	Α	1962	L	14	39	Н	2021	L	7	52	Н
												11			2021	-		32	
2014	W	45	0	Н	1993	L	25	28	Н	1963	L		25	Α					
2018	W	30	10	Н	1994	L	30	31	Α	1964	L	10	15	Н		Utah A	griculture (	1-0-0)	
					1995	1	28	42	Н	1965	1	0	14	Α	Season	Result	Stanford	UA	Site
		UCF (1-1-0)				14/				1966	Ĺ	7	21	H	1904	W	57	0	H
					1996	W	21	20	Α						1904	VV	31	U	П
<u>Season</u>	Result	Stanford	UCF	<u>Site</u>	1997	L	7	27	Н	1967	L	0	30	Α					
2015	W	31	7	Н	1998	L	24	28	Α	1968	L	24	27	Н		Var	nderbilt (1-0	)-()	
2019	Ĺ	27	45	Α						1969	Ĺ	24	26	Α	Season		Stanford	VU	Site
2013	L	21	40	Α	1999	W	42	32	Н										
					2000	L	35	37	Α	1970	W	24	14	Н	2021	W	41	23	Α
	U(	CLA (43-47-3	3)		2001	W	38	28	Н	1971	W	33	18	Α					
Season		Stanford		Site						1972	L	21	30	Н		Virai	nia Tech (1-	0.0)	
					2002	L	18	28	Α										
1925	W	82	0	Н	2003	W	21	14	Н	1973	L	26	27	Α	Season	Result	Stanford	VT	Site
1928	W	45	7	Н	2004	L	0	21	Α	1974	L	10	34	Н	2011	W	40	12	N
1929	W	57	0	Α						1975	W	13	10	Α					
					2005	L	27	30	Н										
1930	W	20	0	Н	2006	L	0	31	Α	1976	L	24	48	Н			e Forest (1-	1-0)	
1931	W	12	6	Н	2007	L	17	45	Н	1977	L	0	49	Α	Season	Result	Stanford	WF	Site
1932	L	6	13	Α						1978	L	7	13	Н	2009	L	17	24	A
					2008	L	20	23	Α										
1933	W	3	0	Н	2009	W	24	16	Н	1979	T	21	21	Α	2010	W	68	24	Н
1934	W	27	0	Α	2010	W	35	0	Α	1980	L	9	34	Н					
																Mach	ington /44	11 1	
1935	L	6	7	Н	2011	W	45	19	Н	1981	L	17	25	Α			ington (44-		
1936	W	19	6	Α	2012	W	35	17	Α	1982	L	21	41	Н	Season	Result	Stanford	UW	Site
1937	W	12	7	Н	2012	W	27	24	Н	1983	L	7	30	Α	1893	W	40	0	Α
1938	L	0	6	Α	2013	W	24	10	Н	1984	L	11	20	Н	1920	W	3	0	Α
1939	T	14	14	Н	2014	W	31	10	Α	1985	L	6	30	Α	1921	Τ	0	0	Α
1940	W	20	14	Α	2015	W	56	35	Н	1986	Ĺ	0	10		1922	Ĺ	8	12	Н
														Α.					
1941	W	33	0	Н	2016	W	22	13	Α	H 1987	L	24	39	Α	1925	L	0	13	Α
1942	L	7	21	Н	2017	W	58	34	Н	1988	L	20	24	Н	1926	W	29	10	Н
	L	6	26	Α	2018	W	49	42	A	1989	L	0	19	Α	1927	W	13	7	Α
1946			20	/ 1	FUTO	VV	43	74	Λ	1000	_	U	10	/ 1	1741	* *	10		/ 1

1940 W 20 14 A 2015 W 56 35 H 1986 L 0 10 1922 L 8 12 H 1941 W 33 0 H 2016 W 22 13 A H 1987 L 24 39 A 1925 L 0 13 A 1942 L 7 21 H 2017 W 58 34 H 1988 L 20 24 H 1926 W 29 10 H 1946 L 6 26 A 2018 W 49 42 A 1989 L 0 19 A 1927 W 13 7 A 

2022 RECORD BOOK





1928	W	12	0	Н	2010	W	41	0	Α	2008	W	58	0	Н
1928	W	6	0	A	2010	W	65	21	Н	2008	W	39	13	А
1930	W	25	7	Н	2011	L	13	17	A	2003	W	38	28	H
1931	T	0	0	A	2013	W	31	28	Н	2011	W	44	14	A
1932	Ĺ	13	18	Н	2014	W	20	13	A	2012	W	24	17	Н
1933	Ĺ	0	6	Α	2015	W	31	14	Н	2013	W	55	17	A
1934	W	24	0	Н	2016	Ĺ	6	44	A	2014	W	34	17	H
1935	W	6	0	Α	2017	W	30	22	Н	2015	W	30	28	Α
1936	T	14	14	Н	2018	L	23	27	Α	2016	L	16	42	Н
1937	W	13	7	Α	2019	W	23	13	Н	2017	L	21	24	Α
1938	L	7	10	Н	2020	W	31	26	Α	2018	L	38	41	Н
1939	L	5	8	Α	2021	L	13	20	Н	2019	L	22	49	Α
1940	W	20	10	Н						2021	L	31	34	Α
1941	W	13	7	Α			gton State (4	40-30-1)						
1942	W	20	7	S.F.	Season	Result	Stanford	WSU	Site		Wes	t Virginia (1-	-0-0)	
1946	L	15	21	Н	1936	L	13	14	Α	Season		Stanford	WVU	Site
1947	L	0	25	Α	1937	W	23	0	Н	1972	W	41	35	Н
1948	W	20	0	Н	1938	W	8	0	Н					
1949	W	40	0	A	1939	L	0	7	Н	_		lamette (1-0		
1950	L	7	21	Н	1940	W	26	14	A	Season		Stanford	WU	<u>Site</u>
1951	W	14	7	A	1941	L	13	14	H	1905	W	12	0	Н
1952	L	14	27	Н	1942	L	0	6	H		147	/1 . 4	1\	
1953	W	13	7	A	1946	W	27	26	Н	C		sconsin (1-4		C:4-
1954	W	13	7	Н	1948	L	7	14	A	Season		Stanford	WIS	<u>Site</u>
1955	T	7 13	7	A	1950	W	28	18	Н	1959	L L	14 7	16	A
1956 1957	L W	21	34 14	H A	1951 1952	W	21 14	13 13	A H	1960 1995	T	24	24 24	H H
1958	W	22	12	Н	1953	W	48	19	Н	1996	Ĺ	0	14	A
1959	L	0	10	A	1954	L	26	30	H	1999	Ĺ	9	17	N
1960	Ĺ	10	29	Н	1956	W	40	26	A	2013	W	20	14	N
1961	Ĺ	0	13	A	1957	L	18	21	Н	2013	**	20	14	IN
1962	Ĺ	0	14	Н	1958	Ĺ	6	40	A					
1963	Ĺ	11	19	A	1959	Ĺ	19	36	Н					
1964	Ĺ	0	6	H	1960	Ĺ	14	15	A					
1965	Ĺ	8	41	A	1961	Ĺ	0	30	Н					
1966	Ĺ	20	22	Н	1962	Ĺ	6	21	Α					
1967	W	14	7	Α	1963	L	15	32	Н					
1968	W	35	20	Н	1964	L	23	29	Α					
1969	W	21	7	Α	1967	W	31	10	Н					
1970	W	29	22	Н	1968	T	21	21	Α					
1971	W	17	6	Α	1969	W	49	0	Н					
1972	W	24	0	Н	1970	W	63	16	Α					
1973	W	23	14	Α	1971	L	23	24	Н					
1974	W	34	17	Н	1972	L	13	27	Α					
1975	W	24	21	Α	1973	W	45	14	Н					
1976	W	34	28	Н	1974	W	20	18	Α					
1977	L	21	45	A	1975	W	54	14	H					
1978	L	31	34	Н	1976	W	22	16	A					
1980	L	24	27	Н	1977	W	31	29	H					
1981	L	31	42	A	1978	W	43	27	A					
1982 1983	W	43	31 32	Н	1980 1982	W	48	34	A					
1983	L L	15 15	32 37	A H	1982	W L	31 42	26 49	A H					
1985	Ĺ	0	34	A	1986	W	42	12	Н					
1986	Ĺ	14	24	Н	1987	W	44	7	A					
1987	Ĺ	21	31	A	1988	L	21	24	H					
1988	Ĺ	25	28	A	1989	Ĺ	13	31	A					
1990	Ĺ	16	52	Н	1990	W	31	13	H					
1991	Ĺ	7	42	H	1991	W	49	14	A					
1992	Ĺ	7	41	Α	1992	W	40	3	Н					
1993	Ĺ	14	31	A	1995	W	36	28	A					
1994	W	46	28	Н	1996	W	33	17	Н					
1995	Ĺ	28	38	Н	1997	Ĺ	28	38	Α					
1996	L	6	27	Α	1998	W	38	28	Н					
1999	L	30	35	Α	1999	W	54	17	Н					
2000	L	28	31	Н	2000	W	24	10	Α					
2001	L	28	42	Α	2001	L	39	45	Н					
2003	L	17	28	Α	2002	L	11	36	Н					
2004	W	27	13	Н	2003	L	14	24	Н					
2006	W	20	3	Α	2004	W	23	17	Α					
2007	L	9	27	Н	2005	W	24	21	Α					
2008	W	35	28	Α	2006	L	10	36	Н					
2009	W	34	14	Н	2007	L	17	33	Α					





1891	(3-1)
Captain . John	R Whittemore

Jan. 30	Hopkins AcademyW	10-6
Feb. 6	Berkeley Gym •W	22-0
Feb. 13	Olympic ClubL	6-10
March 19	California ••W	14-10
• San Jose	, Calif.	
. San Erai	ocisco Calif (Haight Street Grounds	1

## •• San Francisco, Calif. (Haight Street Grounds)

### 1892 (1-0-2) Coach • Walter Camp Captain • Carl L. "Clem" Clemans

Nov. 30	Olympic ClubW	20-5
Dec. 11	Olympic Club • T	14-14
Dec. 17	California • T	10-10
<ul> <li>San Fran</li> </ul>	cisco, Calif (Haight Street Grounds)	

#### 1893 (8-0-1) Coach • C.D. "Pop" Bliss Captain • J.F. Wilson

Nov. 4	Oliveration Clark	14/	40.0
NOV. 4	Olympic Club •	VV	46-0
Nov. 11	Reliance Club ••	W	34-0
Nov. 18	Olympic Club •	W	24-11
Nov. 30	California •	Τ	6-6
Dec. 16	Reliance Club •	W	18-0
Dec. 25	at Tacoma	W	48-0
Dec. 27	at Port Townsend	W	50-0
Dec. 29	at Washington	W	40-0
Jan. 1	at Multnomah •••	W	18-0
<ul> <li>San Fran</li> </ul>	icisco, Calif. (Haight Street Grou	nds)	
•• San Jos	e, Calif.		
••• Portlan	id, Ore.		

## 1894 (6-3) Coach • Walter Camp Captain • Paul M. Downing

Oct. 20	Reliance Athletic Club •L	4-12
Oct. 27	at Santa CruzW	14-4
Nov. 3	Reliance Club •L	6-12
Nov. 10	at Sacramento ClubW	6-0
Nov. 14	Reliance Athletic ClubW	20-0
Nov. 29	California •W	6-0
Dec. 25	Chicago •L	4-24
Dec. 29	Chicago ••W	12-0
Jan. 1	at Los Angeles Athletic ClubW	28-0
• San Fran	cisco, Calif. (Haight Street Grounds)	
•• Los Ange	eles, Calif.	

## 1895 (4-0-1) Coach • Walter Camp Captain • Guy H. Cochran

Oct. 19	Olympic Club	.W	4-0
Oct. 22	Reliance Athletic Club	.W	8-0
Nov. 5	Olympic Club •	.W	10-2
Nov. 16	Olympic Club	.W	6-0
Nov. 28	California •	. T	6-6
• San Erano	icco Calif (Contral Dark at 9th	and	Markat)

## 1896 (2-1-1) Coach • Harold P. "Harry" Cross Captain • Charles M. Fickert

Oct. 10	Olympic Club • T	0-0
Oct. 24	Reliance Athletic ClubW	/ 10-0
Oct. 31	Olympic Club •L	. 0-4
Nov. 26	California •W	/ 20-0

• San Francisco, Calif. (Central Park at 8th and Mission)

## 1897 (4-1) Coach • George H. Brooke Captain • Steuart W. Cotton

Oct. 9	Reliance Athletic Club •W	6-4			
Oct. 23	Reliance Athletic Club •W	8-6			
Oct. 30	Reliance Athletic Club ••W	12-6			
Nov. 13	Reliance Athletic Club •L	0-10			
Nov. 25	CaliforniaW	28-0			
San Francisco, Calif. (Recreation Grounds)					
•• at San Jose, Calif.					

## 1898 (5-3-1) Coach • Harold P. Cross Captain • Forrest S. Fisher

Sept. 30	Washington VolunteersW	22-0
Oct. 5	Kansas VolunteersW	10-0
Oct. 8	Olympic Club •W	22-0
Oct. 14	Kansas VolunteersW	15-11
Oct. 20	Iowa VolunteersL	0-6
Oct. 28	League of the CrossW	18-5
Nov. 5	Olympic Club •T	6-6
Nov. 8	Olympic Club •L	0-12
Nov. 24	California •L	0-22
• San Fran	ncisco, Calif. (Recreation Grounds)	

#### 1899 (2-5-2) Coach • B.C. "Burr" Chamberlain Captain • Chester G. "Chet" Murphy

Sept. 7	Olympic Club • T	0-0
Oct. 5	Olympic Club • T	0-0
Oct. 7	Olympic Club •L	5-6
Oct. 27	Olympic ClubL	5-16
Nov. 11	NevadaW	17-5
Nov. 27	Olympic Club •L	0-10
Nov. 30	California •L	0-30
Dec. 16	at Multnomah Club ••L	6-11
Dec. 25	at All-SeattleW	28-0
• San Fran	ncisco, Calif.	
•• Portlan	d, Ore.	

## 1900 (7-2-1) Coach • Fielding H. Yost Captain • William W. Burnett

Sept. 29	Reliance Athletic Club	W	6-0			
Oct. 11	at San Jose Normal	W	35-0			
Oct. 13	Reliance Club •	W	6-0			
Oct. 20	San Jose Normal	W	24-0			
Oct. 26	Stanford Alumni	L	0-14			
Nov. 3	Reliance Athletic Club	W	44-0			
Nov. 10	Oregon	W	34-0			
Nov. 17	Nevada	L	0-6			
Nov. 29	California •	W	5-0			
Dec. 25	at Multnomah Club ••	T	0-0			
San Fran	icisco, Calif.					
• Portlan	Portland, Ore.					

#### 1901 (3-2-2) Coach • Charles M. Fickert Captain • R.S. Fischer

Sept. 7	Olympic ClubW	6-0			
Oct. 5	Reliance Club • T	0-0			
Oct. 12	Olympic Club • T	6-6			
Oct. 26	Reliance ClubW	10-0			
Nov. 2	NevadaW	12-0			
Nov. 9	California •L	0-2			
Jan. 1	vs. Michigan ••L	0-49			
San Francisco, Calif.					
Pacado	• Pasadona Calif (Roso Rowl)				

## 1902 (6-1) Coach • Carl L. "Clem" Clemens Captain • H.S. "Tubby" Lee

Sept. 27	Reliance Athletic Club	W	12-0	
Oct. 4	Stanford Alumni	W	18-0	
Oct. 11	Reliance Club	W	12-0	
Oct. 27	Nevada	W	11-5	
Nov. 1	Reliance Athletic Club	W	23-5	
Nov. 8	California •	L	0-16	
Nov. 27	at Utah	W	35-11	
• at San Francisco, Calif.				

#### 1903 (8-0-3) Coach • James F. Lanagan Captain • Louis P. "Little Bansie" Bansbach

Sept. 19	Reliance Athletic Club	Τ	0-0	
Sept. 26	Pensacola	W	17-0	
Oct. 3	Reliance Club	W	34-0	
Oct. 10	Pensacola	W	34-0	
Oct. 15	Fort Baker	W	57-0	
Oct. 24	Nevada	Τ	0-0	
Oct. 28	Chemawa Indians	W	33-0	
Oct. 31	Reliance Club	W	17-0	
Nov. 7	Multnomah Club	W	11-0	
Nov. 14	California •	Τ	6-6	
Nov. 28	Sherman Indians ••	W	18-0	
• San Fran	ncisco, Calif. (Richmond Field)			
•• Los Angeles, Calif.				

## 1904 (7-2-1) Coach • James F. Lanagan Captain • George H. Clark

Sept. 19	Olympic ClubL	0-5
Sept. 26	PensacolaW	34-0
Oct. 1	Olympic ClubW	12-0
Oct. 8	Sherman IndiansL	0-5
Oct. 12	Multnomah ClubT	0-0
Oct. 20	NevadaW	17-0
Oct. 29	OregonW	35-0
Nov. 5	Utah Agricultural CollegeW	57-0
Nov. 12	at CaliforniaW	18-0
Nov. 24	at ColoradoW	33-0

### 1905 (8-0) Coach • James F. Lanagan Captain • A.J. "Bull" Chalmers

Sept. 23	St. Vincent	W	10-0
Sept. 30	Willamette	W	12-0
Oct. 7	15th Infantry	W	51-0
Oct. 14	Oregon	W	10-4
Oct. 21	Nevada	W	21-0
Oct. 28	Sherman Indians •	W	6-4
Nov. 4	USC	W	16-0
Nov. 11	California	W	12-5
<ul> <li>Los Ange</li> </ul>	eles, Calif.		

## 1906 (6-2-1) • Rugby Coach • James F. Lanagan Captain • Edmund Plowden "Stump" Stott

Oct. 20	NevadaW	11-0
Oct. 27	Pomona •W	26-0
Oct. 31	VancouverW	5-3
Nov. 3	VancouverW	16-6
Nov. 10	CaliforniaW	6-3
Dec. 25	at VancouverL	9-11
Dec. 29	at VancouverL	0-3
Jan. 1	at VancouverT	3-3
Jan. 5	Victoria ••W	11-0
<ul> <li>Los Ange</li> </ul>	eles, Calif.	

•• Seattle, Wash.

## 1907 (8-4) • Rugby Coach • James F. Lanagan Captain • William "Dutch" Koerner

Sept. 28	BarbariansW	10-6
Oct. 5	Castaways of Los Angeles W	15-11
Oct. 18	Barbarians •W	16-13
Oct. 23	Nevada •W	31-0
Oct. 28	Barbarians •L	6-13
Oct. 30	Vancouver •W	23-12
Nov. 2	Vancouver •W	5-3
Nov. 9	CaliforniaW	21-11
Dec. 25	at VancouverL	0-3
Dec. 28	at VancouverW	3-0
Jan. 1	at VancouverL	5-9
Jan. 4	at VictoriaL	3-12
• Los Ange	eles, Calif.	

## 1908 (12-2) • Rugby Coach • James F. Lanagan Captain • David P. "Babe" Crawford

Sept. 19	Barbarians	W	22-0
Sept. 26	Olympic Club	W	28-0
Oct. 3	Barbarians	W	24-0
Oct. 10	Olympic Club	W	12-3
Oct. 17	Barbarians	W	28-3
Oct. 24	at Nevada •	W	14-0
Oct. 31	at Nevada •	W	26-0
Nov. 4	Vancouver	.L	3-11
Nov. 7	Vancouver	W	11-3
Nov. 14	at California	W	12-3
Dec. 25	at Vancouver ••	W	11-0
Dec. 29	at Vancouver ••	W	10-3
Jan. 1	at Vancouver ••	W	16-10
Feb. 10	Australian Wallabies	.L	3-13
• Reno, Ne	evada		
•• Vancou	ver, Canada (Stanley Park)		

### 1909 (8-1) • Rugby Coach • George J. "Pres" Presley Captain • Mowatt M. "Mow" Mitchell

Sept. 18	Barbarians	W	16-0
Sept. 25	Olympics	W	3-0
Oct. 2	Barbarians	W	11-0
Oct. 9	Olympics	W	15-0
Oct. 23	Castaways •	W	41-0
Oct. 30	Reliance Club	W	59-0
Nov. 3	Vancouver	W	56-0
Nov. 6	Vancouver	W	19-3
Nov. 13	California	L	13-19
• I ns Ang	eles Calif		

## 1910 (7-1) • Rugby Coach • George J. Presley Captain • Kenneth L. "Kenny" Dole

Sept. 17	OlympicsW	4-0
Sept. 24	BarbariansW	21-0
Oct. 1	OlympicsW	19-0
Oct. 8	BarbariansW	34-0
Oct. 22	NevadaW	8-0
Oct. 29	BarbariansW	60-0
Nov. 5	OlympicsW	27-0
Nov 12	California	6 20





## 1911 (10-3) • Rugby Coach • George J. Presley Captain • Benjamin E. Erb

Sept. 16	BarbariansW	23-3
Sept. 23	OlympicsW	19-0
Sept. 30	BarbariansW	31-3
Oct. 7	OlympicsW	16-0
Oct. 14	NevadaW	41-0
Oct. 21	USCW	6-3
Oct. 28	OlympicsW	39-3
Nov. 1	British ColumbiaW	27-3
Nov. 4	British ColumbiaL	5-6
Nov. 11	CaliforniaL	3-21
Nov. 15	at VancouverL	6-13
Nov. 22	at VancouverW	10-5
Nov. 25	at VancouverW	9-0

## 1912 (5-3-1) • Rugby Coach • George J. Presley Captain • Louis Cass

Sept. 28	BarbariansW	12-0
Oct. 5	OlympicsW	17-0
Oct. 12	Australian WaratahsL	0-6
Oct. 16	Australian WaratahsW	13-12
Oct. 19	at USCW	14-0
Oct. 23	Santa ClaraL	10-15
Oct. 26	BarbariansL	0-6
Nov. 2	OlympicsW	19-0
Nov. 9	at CaliforniaT	3-3

## 1913 (8-3) • Rugby Coach • Floyd C. Brown Captain • James H. Thoburn

Sept. 13	OlympicsL	3-5
Sept. 20	BarbariansW	88-3
Sept. 27	U.C. ClubW	13-3
Oct. 4	BarbariansW	18-0
Oct. 11	OlympicsW	29-3
Oct. 15	New Zealand All BlacksL	0-54
Oct. 18	New Zealand All BlacksL	0-56
Oct. 25	BarbariansW	21-5
Nov. 1	OlympicsW	19-12
Nov. 8	CaliforniaW	13-8
Nov. 22	at USCW	10-0

## 1914 (10-0) • Rugby Coach • Floyd C. Brown Captain • Frank J. "Deke" Gard

Sept. 12	Olympic Club	W	17-0
Sept. 19	Barbarians	W	31-3
Sept. 26	University Alumni	W	61-8
Oct. 3	Barbarians	W	19-4
Oct. 10	Olympic Club	W	19-5
Oct. 17	Titans	W	35-6
Oct. 24	Santa Clara	W	13-0
Oct. 31	University Alumni	W	31-3
Nov. 7	Olympic Club	W	36-6
Nov. 14	at California	W	26-8

## 1915 (10-0-1) • Rugby Coach • Floyd C. Brown Captain • Daniel B. "Danny" Carroll

C 11	Olympia Club	0.0	
Sept. 11	Olympic ClubT	0-0	
Sept. 18	BarbariansW	31-6	
Sept. 25	Titan ClubW	18-0	
Oct. 2	Olympic ClubW	48-13	
Oct. 9	BarbariansW	80-0	
Oct. 16	Olympic ClubW	49-8	
Oct. 20	Palo Alto Athletic ClubW	28-3	
Oct. 23	Palo Alto Athletic ClubW	36-18	
Oct. 30	Southern California All-Stars W	21-5	
Nov. 6	Olympic ClubW	29-11	
Nov. 13	Santa Clara •W	30-0	
San Francisco, Calif. (Ewing Field)			

## 1916 (9-1) • Rugby Coach • Floyd C. Brown Captain • Joseph R. Braden

Sept. 9	Olympic Club	W	9-8
Sept. 16	Barbarians	W	43-0
Sept. 23	Olympic Club	W	38-16
Sept. 30	Palo Alto Athletic Club	W	13-8
Oct. 7	Olympic Club	W	39-16
Oct. 14	Palo Alto Athletic Club	W	19-8
Oct. 21	Presley's All-Stars	W	35-6
Oct. 28	Palo Alto Athletic Club	W	26-9
Nov. 4	Olympic Club	W	29-0
Nov. 11	Santa Clara •	L	5-28
• San Fran	icisco, Calif. (Ewing Field)		

#### 1917 (1-0) Coach • Jim Wylie Captain • Henry S. Pettingill

Sept. 9	Santa ClaraW	15-11

# 1918 (0-4) Unofficial Schedule Student Army Training Corps Team Coach • Lieutenant Arthur H. Badenoch Captain • Alfred P. "Pret" Holt

Nov. 9	Mare IslandL	0-80	
Nov. 16	Mather FieldL	0-70	
Nov. 23	at USC •L	8-25	
Nov. 28	at CaliforniaL	0-67	
Pasadena, Calif. (Tournament Park)			

## 1919 (4-3) Coach • Melbourne C. Evans Captain • Edgar R. "Reg" Caughley

Oct. 15	U.S.S. BostonW	59-0
Oct. 17	Olympic ClubL	0-13
Oct. 26	at Agricultural College of Oregon W	14-6
Nov. 1	Saint Mary'sW	34-0
Nov. 15	Santa ClaraW	13-0
Nov. 22	CaliforniaL	10-14
Nov. 27	at USCL	0-13

## 1920 (4-3) Coach • Walter D. Powell Captain • C.A. "Art" Wilcox

Oct. 2	Saint Mary'sW	41-0
Oct. 7	Olympic ClubL	7-10
Oct. 16	at USCL	0-10
Oct. 23	at Santa ClaraW	21-7
Oct. 30	OregonW	10-0
Nov. 6	at WashingtonW	3-0
Nov. 20	at CaliforniaL	0-38

## 1921 (4-2-2) Coach • C.E. "Gene" Van Gent Captain • John C. "Jack" Patrick

Oct. 1	U.S. MarinesW	41-0
Oct. 8	Saint Mary'sW	10-7
Oct. 15	Olympic ClubW	7-0
Oct. 22	Pacific FleetL	7-27
Oct. 29	Oregon StateW	14-7
Nov. 5	at WashingtonT	0-0
Nov. 12	Nevada T	14-14
Nov. 19	CaliforniaL	7-42

## 1922 (4-5) Coach • Andrew "Andy" Kerr IV Captain • Dudley S. "Dud" DeGroot

Oct. 7	Olympic ClubL	9-27
Oct. 14	Santa ClaraW	7-0
Oct. 21	Saint Mary'sW	9-0
Oct. 28	at Oregon StateW	6-0
Nov. 4	NevadaW	17-7
Nov. 11	USCL	0-6
Nov. 18	WashingtonL	8-12
Nov. 25	CaliforniaL	0-28
Dec. 30	PittL	7-16

## 1923 (7-2) Coach • Andrew "Andy" Kerr IV Captain • John D. "Scotchy" Campbell

Sept. 29	Mare Island	W	82-0
Oct. 6	Nevada	W	27-0
Oct. 13	Santa Clara	W	55-6
Oct. 20	at Occidental	W	42-0
Oct. 27	USC	L	7-14
Nov. 3	Olympic Club	W	40-7
Nov. 10	at Oregon •	W	14-3
Nov. 17	Idaho	W	17-7
Nov. 24	at California	L	0-9
<ul> <li>Portland</li> </ul>	l, Ore.		

#### 1924 (7-1-1) Coach • Glenn "Pop" Warner Captain • James W. "Jim" Lawson

Oct. 4	OccidentalV	l	20-6
Oct. 11	Olympic ClubV	l	7-0
Oct. 18	OregonV	/ :	28-13
Oct. 25	at Idaho •V	l	3-0
Nov. 1	Santa ClaraV	l	20-0
Nov. 8	vs. Utah ••V	l	30-0
Nov. 15	MontanaV	l	41-3
Nov. 22	at California		20-20
Jan. 1	vs. Notre Dame •••l	. :	10-27
• Portland	Ore		

• Berkeley, Calif.

••• Pasadena, Calif. (Rose Bowl)

## 1925 (7-2) Coach • Glenn "Pop" Warner Captain • Ernie Nevers

Sept. 26	Olympic ClubL	0-9
Oct. 3	Santa ClaraW	20-3
Oct. 10	OccidentalW	28-0
Oct. 17	at USCW	13-9
Oct. 24	Oregon StateW	26-10
Oct. 31	OregonW	35-13
Nov. 7	at WashingtonL	0-13
Nov. 14	UCLAW	82-0
Nov. 21	CaliforniaW	27-14

## 1926 (10-0-1) National Champions Coach • Glenn "Pop" Warner Captain • Frederick Swan

Sept. 25	Fresno StateW	44-0	
Sept. 25	Cal TechW	13-0	
Oct. 2	OccidentalW	19-0	
Oct. 9	Olympic ClubW	7-3	
Oct. 16	NevadaW	33-9	
Oct. 23	at OregonW	29-12	
Oct. 30	at USCW	13-12	
Nov. 6	Santa ClaraW	33-14	
Nov. 13	WashingtonW	29-10	
Nov. 20	at CaliforniaW	41-6	
Jan. 1	vs. Alabama • T	7-7	
Pasadena, Calif. (Rose Bowl)			

## 1927 (8-2-1) Coach • Glenn "Pop" Warner Captain • J. Harold McCreery

Sept. 24	Fresno State	W	44-7
Sept. 24	Olympic Club	W	7-6
Oct. 1	Saint Mary's	L	0-16
Oct. 8	Nevada	W	20-2
Oct. 15	USC	T	13-13
Oct. 22	at Oregon State •	W	20-6
Oct. 29	Oregon	W	19-0
Nov. 5	at Washington	W	13-7
Nov. 12	Santa Clara	L	6-13
Nov. 19	California	W	13-6
Jan. 2	vs. Pitt ••	W	7-6
<ul> <li>Portland</li> </ul>	l, Ore.		
•• Pasade	na, Calif. (Rose Bowl)		

#### 1928 (8-3-1) Coach • Glenn "Pop" Warner Captain • Clifford P. "Biff" Hoffman

Sept. 22	YMIL	0-6
Sept. 22	West Coast ArmyW	21-8
Sept. 29	Olympic ClubL	6-12
Oct. 6	at OregonW	26-12
Oct. 13	UCLAW	45-7
Oct. 20	vs. Idaho •W	47-0
Oct. 27	Fresno StateW	47-0
Nov. 3	at USCL	0-10
Nov. 10	Santa ClaraW	31-0
Nov. 17	WashingtonW	12-0
Nov. 24	at CaliforniaT	13-13
Dec. 1	vs. Army ••W	26-0
Can Fran	aciena Calif	

• San Francisco, Calif. •• New York, N.Y. (Yankee Stadium)





## 1929 (9-2) Coach • Glenn "Pop" Warner Captain • Donald F. "Mush" Muller

Sept. 21	West Coast ArmyW	45-0
Sept. 28	Olympic ClubW	6-0
Oct. 5	OregonW	33-7
Oct. 12	at UCLAW	57-0
Oct. 19	Oregon StateW	40-7
Oct. 26	USCL	0-7
Nov. 2	Cal TechW	39-0
Nov. 9	at WashingtonW	6-0
Nov. 16	Santa ClaraL	7-13
Nov. 23	CaliforniaW	21-6
Dec. 28	ArmyW	34-13

## 1930 (9-1-1) Coach • Glenn "Pop" Warner Captain • Ray E. Tandy

West Coast ArmyW	32-0
Olympic ClubW	18-0
Santa ClaraW	20-0
at MinnesotaT	0-0
Oregon StateW	13-7
at USCL	12-41
UCLAW	20-0
WashingtonW	25-7
Cal TechW	57-7
at CaliforniaW	41-0
DartmouthW	14-7
	Olympic Club         W           Santa Clara.         W           at Minnesota         T           Oregon State         W           at USC         L           UCLA         W           Washington         W           Cal Tech         W           at California         W

## 1931 (7-2-2) Coach • Glenn "Pop" Warner Captain • Harry Hillman

Sept. 19	West Coast ArmyW	46-0
Sept. 26	Olympic ClubT	0-0
Oct. 3	Santa ClaraW	6-0
Oct. 10	MinnesotaW	13-0
Oct. 17	Oregon StateW	25-7
Oct. 24	at Washington T	0-0
Oct. 31	UCLAW	12-6
Nov. 7	at USCL	0-19
Nov. 14	NevadaW	26-0
Nov. 21	CaliforniaL	0-6
Nov. 28	vs. Dartmouth •W	32-6
• Cambrid	lge, Mass.	

## 1932 (6-4-1) Coach • Glenn "Pop" Warner Captains • Ernest W. Caddel, William F. Bates

Sept. 17	Olympic ClubW	6-0
Sept. 24	at San FranciscoW	20-7
Oct. 1	at Oregon State •W	27-0
Oct. 8	Santa ClaraW	14-0
Oct. 15	West Coast ArmyW	26-0
Oct. 22	USCL	0-13
Oct. 29	at UCLAL	6-13
Nov. 5	WashingtonL	13-18
Nov. 12	UC DavisW	59-0
Nov. 19	at CaliforniaT	0-0
Nov. 26	at PittL	0-7
<ul> <li>Portland.</li> </ul>	. Ore.	

# 1933 (8-2-1) Pacific Coast Conference Champions Coach • Claude E. "Tiny" Thornhill Captain • Ray E. Tandy

Sept. 23	San Jose StateW	27-0
Sept. 30	UCLAW	3-0
Oct. 7	Santa ClaraW	7-0
Oct. 14	at Northwestern • T	0-0
Oct. 21	at San FranciscoW	20-13
Oct. 28	at WashingtonL	0-6
Nov. 4	Olympic ClubW	21-0
Nov. 11	at USCW	13-7
Nov. 18	MontanaW	33-7
Nov. 25	CaliforniaW	7-3
Jan. 1	vs. Columbia ••L	0-7
<ul> <li>Chicago,</li> </ul>	Ill.	

## •• Pasadena, Calif. (Rose Bowl)

# 1934 (9-1-1) Pacific Coast Conference Champions Coach • Claude E. "Tiny" Thornhill Captain • Appointed by game

Sept. 22	San Jose State	W	48-0	
Sept. 29	Santa Clara	T	7-7	
Oct. 6	at Oregon State	W	17-0	
Oct. 13	Northwestern	W	20-0	
Oct. 21	at San Francisco	W	3-0	
Oct. 27	USC	W	16-0	
Nov. 3	at UCLA	W	27-0	
Nov. 10	Washington	W	24-0	
Nov. 17	Olympic Club	W	40-0	
Nov. 24	at California	W	9-7	
Jan. 1	vs. Alabama ••	L	13-29	
<ul> <li>Portland</li> </ul>	l, Ore.			
•• Pasade	•• Pasadena, Calif. (Rose Bowl)			

# 1935 (8-1) Pacific Coast Conference Champions Coach • Claude E. "Tiny" Thornhill Captain • Robert A. "Bones" Hamilton

Sept. 28	San Jose State	W	35-0
Oct. 5	at San Francisco	W	10-0
Oct. 19	UCLA	L	6-7
Oct. 26	at Washington	W	6-0
Nov. 2	Santa Clara	W	9-6
Nov. 9	at USC	W	3-0
Nov. 16	Montana	W	32-0
Nov. 23	California	W	13-0
Jan. 1	vs. SMU •	W	7-0
<ul> <li>Pasader</li> </ul>	a Calif (Rose Bowl)		

- The AP began its college football poll in 1936.
- Stanford's rank appears after the game date.

## 1936 (2-5-2) Coach • Claude E. "Tiny" Thornhill Captain • Earl M. Hoos

Sept. 26	Santa ClaraL	0-13
Oct. 3	at Washington StateL	13-14
Oct. 10	OregonT	7-7
Oct. 24	#6 USCL	7-14
Oct. 31	at UCLAW	19-6
Nov. 7	#6 Washington T	14-14
Nov. 14	at Oregon State •W	20-14
Nov. 21	at CaliforniaL	0-20
Nov. 28	at ColumbiaL	0-7
• Portland	l, Ore.	

## 1937 (4-3-2) Coach • Claude E. "Tiny" Thornhill Captain • Grant B. Stone

Sept. 25	Santa ClaraL	7-13
Oct. 2	at OregonL	6-7
Oct. 9	UCLAW	12-7
Oct. 23	at WashingtonW	13-7
Oct. 30	Oregon StateT	0-0
Nov. 6	at USCW	7-6
Nov. 13	Washington StateW	23-0
Nov. 20 #1	3 #2 CaliforniaL	0-13
Nov. 27	at ColumbiaT	0-0

## 1938 (3-6) Coach • Claude E. "Tiny" Thornhill Captain • Appointed by game

Oct. 1	Santa ClaraL	0-22
Oct. 8	Washington StateW	8-0
Oct. 15	OregonW	27-16
Oct. 22	USCL	2-13
Oct. 29	at UCLAL	0-6
Nov. 5	WashingtonL	7-10
Nov. 12	at Oregon StateL	0-6
Nov. 19	at #9 CaliforniaL	0-6
Nov. 26	#13 DartmouthW	23-13

## 1939 (1-7-1) Coach • Claude E. "Tiny" Thornhill Captain • Stanley Anderson

Sept. 30	Oregon StateL	0-12
Oct. 7	at Oregon •L	0-10
Oct. 14	UCLAT	14-14
Oct. 28	at WashingtonL	5-8
Nov. 4	Santa ClaraL	7-27
Nov. 11	at #4 USCL	0-33
Nov. 18	Washington StateL	0-7
Nov. 25	CaliforniaL	14-32
Dec. 2	vs. Dartmouth ••W	14-3
<ul> <li>Portland</li> </ul>	l, Ore. (Multnomah Stadium)	
•• New Yor	rk, N.Y. (Polo Grounds)	

# 1940 (10-0) Pacific Coast Conference Champions Final AP Ranking • 2nd Coach • Clark Shaughnessy Captain • Appointed by game

Sept. 28		at San Francisco •	.W	27-0
Oct. 5		Oregon	.W	13-0
Oct. 12		Santa Clara	.W	7-6
Oct. 19	#10	at #19 Washington State	.W	26-14
Oct. 26	#9	#17 USC	.W	21-7
Nov. 2	#6	at UCLA	.W	20-14
Nov. 9	#6	#11 Washington	.W	20-10
Nov. 16	#4	#19 Oregon State	.W	28-14
Nov. 30	#3	at California	.W	13-7
Jan. 1	#2	vs. #7 Nebraska ••	.W	21-13
• San Fra	ncisc	o, Calif. (Kezar Stadium)		

•• Pasadena, Calif. (Rose Bowl)

## 1941 (6-3) Coach • Clark Shaughnessy Captains • Appointed by game

## 1942 (6-4) Final AP Ranking • 12th Coach • Marchmont Schwartz Captain • Appointed by game

Sept. 26	Washington StateL	0-6
Oct. 3	vs. Santa Clara •L	6-14
Oct. 10	at Notre DameL	0-27
Oct. 17	IdahoW	54-7
Oct. 24	vs. USC •W	14-6
Oct. 31	#11 UCLAL	7-21
Nov. 7	vs. Washington •W	20-7
Nov. 14	Oregon StateW	49-13
Nov. 28	at CaliforniaW	26-7
#12	Saint Mary's Pre-FlightW	28-13
<ul> <li>San Francisc</li> </ul>	o, Calif. (Kezar Stadium)	

## 1943-44 • World War II

## 1945 (1-1) Unofficial Schedule Coach • Marchmont Schwartz

Nov. 17	Stockton Commandos L	13-19
Dec. 1	San Mateo Merchant MarineW	12-6

## 1946 (6-3-1) Coach • Marchmont Schwartz Captain • Appointed by game

Sept. 28		IdahoW	45-0
Oct. 5		San FranciscoW	33-7
Oct. 12	#17	at #5 UCLAL	6-26
Oct. 19		Santa ClaraW	33-27
Oct. 26		USCL	20-28
Nov. 2		at Oregon StateT	0-0
Nov. 9		WashingtonL	15-21
Nov. 16		Washington StateW	27-26
Nov. 23		at CaliforniaW	25-6
Dec. 23		at HawaiiW	18-7

## 1947 (0-9) Coach • Marchmont Schwartz Captain • George Quist

Sept. 27	IdahoL	16-19
Oct. 4	at MichiganL	13-49
Oct. 11	Santa ClaraL	7-13
Oct. 18	#19 UCLAL	6-39
Oct. 25	at WashingtonL	0-25
Nov. 1	Oregon StateL	7-13
Nov. 8	at #5 USCL	0-14
Nov. 15	Oregon L	6-21
Nov. 22	#9 CaliforniaL	18-21





## 1948 (4-6) Coach • Marchmont Schwartz Captain • Appointed by game

Sept. 18	San Jose StateW	26-20			
Sept. 25	OregonL	12-20			
Oct. 2	at Washington StateL	7-14			
Oct. 9	Santa ClaraL	14-27			
Oct. 16	at UCLAW	34-14			
Oct. 23	USCL	6-7			
Oct. 30	WashingtonW	20-0			
Nov. 6	vs. #4 Army • L	0-43			
Nov. 13	MontanaW	39-7			
Nov. 20	at #4 CaliforniaL	6-7			
<ul> <li>New York, N.Y. (Yankee Stadium)</li> </ul>					

## 1949 (7-3-1) Coach • Marchmont Schwartz Captains • Allan F. Rau, James Castagnoli

Sept. 17		San Jose StateW	49-0
Sept. 24		HarvardW	44-0
Oct. 1		MichiganL	7-27
Oct. 8		#18 UCLAL	7-14
Oct. 15		at WashingtonW	40-0
Oct. 22		Oregon StateW	27-7
Oct. 29		Santa ClaraT	7-7
Nov. 5		at #12 USCW	34-13
Nov. 12	#17	IdahoW	63-0
Nov. 19	#12	#3 CaliforniaL	14-33
Jan. 2		at HawaiiW	74-20

## 1950 (5-3-2) Coach • Marchmont Schwartz Captains • Russell Pomeroy, Gordon W. White

Sept. 23	#7	San Jose StateW	33-16	
Sept. 30	#7	San FranciscoW	55-7	
Oct. 7	#8	at Oregon State •W	21-7	
Oct. 14	#6	Santa ClaraW	23-13	
Oct. 21	#6	at UCLAL	7-21	
Oct. 28		WashingtonL	7-21	
Nov. 4		USCT	7-7	
Nov. 11		Washington StateW	26-17	
Nov. 18		#3 ArmyL	0-7	
Nov. 25		at #4 CaliforniaT	7-7	
Portland, Ore.				

# 1951 (9-2) Pacific Coast Conference Champions Final AP Ranking • 7th Coach • Chuck Taylor Captains • Bill McColl, Gary Kerkorian

Sept. 22		at Oregon •	W	27-20		
Sept. 29		San Jose State	W	26-13		
Oct. 6		at Michigan	W	23-13		
Oct. 13	#19	UCLA	W	21-7		
Oct. 20	#13	Santa Clara	W	21-14		
Oct. 27	#11	at Washington	W	14-7		
Nov. 3	#11	#16 Washington State	W	21-13		
Nov. 10	#7	at #6 USC	W	27-20		
Nov. 17	#4	Oregon State	W	35-14		
Nov. 24	#3	#19 California	L	7-20		
Jan. 1	#7	vs. #4 Illinois ••	L	7-40		
• Portland, Ore.						

## 1952 (5-5) Coach • Chuck Taylor Captains • Alfred Kirkland, James A. Vick

Sept. 20	#13	Santa ClaraW	28-13
Sept. 27	#13	at #15 Washington StateW	14-13
Oct. 4		MichiganW	14-7
Oct. 11		Oregon StateW	41-28
Oct. 18	#13	at #10 UCLAL	14-24
Oct. 25		WashingtonL	14-27
Nov. 1		San Jose StateW	35-13
Nov. 8		#6 USCL	7-54
Nov. 15		OregonL	20-21
Nov. 22		at CaliforniaL	0-26

# 1953 (6-3-1) Final AP Ranking • 19th Coach • Chuck Taylor Captain • Norman Manoogian

Sept. 19		PacificL	20-25
Sept. 26		OregonW	7-0
Oct. 3		at IllinoisL	21-33
Oct. 10		at Oregon State •W	21-0
Oct. 17		#4 UCLAW	21-20
Oct. 24	#20	at WashingtonW	13-7
Oct. 31	#17	Washington StateW	48-19
Nov. 7	#11	at #17 USCL	20-23
Nov. 14	#16	San Jose StateW	54-0
Nov. 21	#16	CaliforniaT	21-21
<ul> <li>Portlan</li> </ul>	d, Ore	2.	

## 1954 (4-6) Coach • Chuck Taylor Captain • Winfred E. Wedge

Sept. 17	at PacificW	13-12
Sept. 25	at #16 Oregon •W	18-13
Oct. 2	IllinoisW	12-2
Oct. 9 #17	#19 Navy L	0-25
Oct. 16	at #3 UCLAL	0-72
Oct. 23	WashingtonW	13-7
Oct. 30	Washington StateL	26-30
Nov. 6	#10 USCL	7-21
Nov. 13	San Jose StateL	14-19
Nov. 20	at CaliforniaL	20-28
<ul> <li>Portland, Or</li> </ul>	e.	

# 1955 (6-3-1) Final AP Ranking • 16th Coach • Chuck Taylor Captains • Robert Marshall, William H. Tarr

Oct. 1 #8 Ohio StateW	
Oct. 1 #8 Ohio StateW	14
	10
Oct 0 #20 at Michigan State I 14	ŝ-0
Oct. 8 #20 at Michigan State L 14-	38
Oct. 15 #9 UCLA L 13-	21
Oct. 22 at WashingtonT	7-7
Oct. 29 San Jose State	18
Nov. 5 at #16 USCW 28-	20
Nov. 12 Oregon	4-7
Nov. 19 #18 California 19	9-0
<ul> <li>Portland, Ore.</li> </ul>	

## 1956 (4-6) Coach • Chuck Taylor Captains • John Brodie, Paul Wiggin

Sept. 22	#14	at Washington State •W	40-26
		#3 Michigan StateL	
Oct. 6		at #4 Ohio StateL	20-32
Oct. 13		San Jose StateW	40-20
Oct. 20		at OregonW	21-7
Oct. 27		#6 USCW	27-19
Nov. 3	#10	at UCLAL	13-14
Nov. 10	#20	#14 Oregon StateL	19-20
Nov. 17		WashingtonL	13-34
Nov. 24		at CaliforniaL	18-20
<ul> <li>Spokan</li> </ul>	e, Wa	sh.	

## 1957 (6-4) Coach • Chuck Taylor Captains • Jon Douglas, Gary Van Gaider

Sept. 21		San Jose StateW	46-7
Sept. 28	#16	NorthwesternW	26-6
Oct. 5	#17	at RiceL	7-34
Oct. 12		Washington StateL	18-21
Oct. 19		at WashingtonW	21-14
Oct. 26		#15 UCLAW	20-6
Nov. 2		#15 Oregon L	26-27
Nov. 9		at USCW	35-7
Nov. 16		at Oregon StateL	14-24
Nov. 23		CaliforniaW	14-12

### 1958 (2-8) Coach • Jack Curtice Captains • Robert Nicolet, Robert Peterson, Eric Protiva

Sept. 20	at Washington StateL	6-40
Sept. 27	RiceL	7-30
Oct. 4	at NorthwesternL	0-28
Oct. 11	WashingtonW	22-12
Oct. 18	Air ForceL	0-16
Oct. 25	at UCLAW	21-19
Nov. 1	USCL	6-29
Nov. 8	at OregonL	0-12
Nov. 15	Oregon StateL	16-24
Nov. 22	at #19 CaliforniaL	15-16

## 1959 (3-7) Coach • Jack Curtice Captain • Chris Burford

Sept. 19	OregonL	27-28
Sept. 26	at #8 WisconsinL	14-16
Oct. 3	PacificW	21-6
Oct. 10	at WashingtonL	0-10
Oct. 17	Washington StateL	19-36
Oct. 24	at #5 USCL	28-30
Oct. 31	San Jose StateW	54-38
Nov. 7	UCLAL	13-55
Nov. 14	at Oregon StateW	39-22
Nov. 21	CaliforniaL	17-20

## 1960 (0-10) Coach • Jack Curtice Captains • Dick Norman, Dean Hinshaw

Sep	t. 17	at Washington State L	14-15
Sep	t. 24	WisconsinL	7-24
Oct.	1	at Air ForceL	9-32
Oct.	8	#12 WashingtonL	10-29
Oct.	15	San Jose StateL	20-34
Oct.	22	at #19 UCLAL	8-26
Oct.	29	USCL	6-21
Nov	. 5	at Oregon ••L	6-27
Nov	. 12	Oregon StateL	21-25
Nov	. 19	at CaliforniaL	10-21
• Sp	okane, Wa	sh.	
•• Po	ortland Or	'e	

## 1961 (4-6) Coach • Jack Curtice Captains • John R. Butler, Christopher Cottle

Sept. 23	TulaneW	9-7
Sept. 30	at Oregon StateW	34-0
Oct. 7	at #6 Michigan StateL	3-31
Oct. 14	San Jose StateW	17-6
Oct. 21	at WashingtonL	0-13
Oct. 28	UCLAL	0-20
Nov. 4	OregonL	7-19
Nov. 11	at USCL	15-30
Nov. 18	Washington StateL	0-30
Nov. 25	CaliforniaW	20-7

## 1962 (5-5) Coach • Jack Curtice Captains • Edward Cummings, Gary Sargent

Sept. 21	TulaneW	6-3		
Sept. 29	#6 Michigan StateW	16-13		
Oct. 6	Oregon StateL	0-27		
Oct. 13	at Washington State • L	6-21		
Oct. 20	#9 WashingtonL	0-14		
Oct. 27	at UCLAW	17-7		
Nov. 3	at Oregon ••L	14-28		
Nov. 10	#2 USCL	14-39		
Nov. 17	San Jose StateW	21-9		
Nov. 24	at CaliforniaW	30-13		
Spokane, Wash.				
•• Portland, O	• Portland, Ore.			

## 1963 (3-7) Coach • John Ralston Captains • Marvin Harris, Clark Weaver

Sept. 21	San Jose StateW	29-13
Sept. 28	Oregon L	7-36
Oct. 5	UCLAL	9-10
Oct. 12	at RiceL	13-23
Oct. 19	at WashingtonL	11-19
Oct. 26	Notre DameW	24-14
Nov. 2	at Oregon StateL	7-10
Nov. 9	at USCL	11-25
Nov. 16	Washington StateL	15-32
Nov. 30	CaliforniaW	28-17

•• Pasadena, Calif. (Rose Bowl)





## 1964 (5-5) Coach • John Ralston Captains • Richard Ragsdale, Guy Rounsaville

Sept. 19	at Washington State L	23-29
Sept. 26	San Jose StateW	10-8
3ept. 20	Sail Juse State	10-0
Oct. 3	at UCLAL	20-27
Oct. 10	RiceW	34-7
Oct. 17	WashingtonL	0-6
Oct. 24	at #2 Notre DameL	6-28
Oct. 31	at #7 OregonW	10-8
Nov. 7	USCL	10-15
Nov. 14	Oregon StateW	16-7
Nov. 21	at CaliforniaW	21-3
• Snokane Wa	ish	

## 1965 (6-3-1) Coach • John Ralston Captains • Robert Handley, Gary Pettigrew, Glenn Myers

Sept. 18	San Jose StateW	26-6
Sept. 25	NavyT	7-7
Oct. 2	at Air ForceW	17-16
Oct. 9	OregonW	17-14
Oct. 16	at #6 USCL	0-14
Oct. 23	ArmyW	31-14
Oct. 30	at WashingtonL	8-41
Nov. 6	at TulaneW	16-0
Nov. 13	#7 UCLAL	13-30
Nov. 20	CaliforniaW	9-7

## 1966 (5-5) Coach • John Ralston Captains • Allan Mohrman, Albert Wilburn

Sept. 17	San Jose StateW	25-21	
Sept. 24	at MinnesotaL	21-35	
Oct. 1	TulaneW	33-14	
Oct. 8	at Oregon •L	3-7	
Oct. 15	#5 USCL	7-21	
Oct. 22	at IllinoisW	6-3	
Oct. 29	WashingtonL	20-22	
Nov. 5	Air ForceW	21-6	
Nov. 12	at #8 UCLAL	0-10	
Nov. 19	at CaliforniaW	13-7	
Portland, Ore.			

## 1967 (5-5) Coach • John Ralston Captains • Marty Brill, John Root

Sept. 16	at Oregon State • L	7-13
Sept. 23	KansasW	21-20
Sept. 30	San Jose StateW	28-14
Oct. 7	at #1 USCL	0-30
Oct. 14	Washington StateW	31-10
Oct. 21	#3 UCLAL	16-21
Oct. 28	at ArmyL	20-24
Nov. 4	at WashingtonW	14-7
Nov. 11	OregonW	17-14
Nov. 18	CaliforniaL	3-26
<ul> <li>Portland, Ore</li> </ul>	1.	

## 1968 (6-3-1) Coach • John Ralston Captains • Malcolm Snider, Stuart Kellner

Sept. 21		San Jose StateW	68-20
Sept. 28		at OregonW	28-12
Oct. 5		Air ForceW	24-13
Oct. 12	#18	#2 USCL	24-27
Oct. 19	#14	at Washington StateT	21-21
Oct. 26		at UCLAL	17-20
Nov. 2		Oregon StateL	7-29
Nov. 9		WashingtonW	35-20
Nov. 16		at PacificW	24-0
Nov. 23		at #18 CaliforniaW	20-0
• Spokan	e, Wa	sh.	

## 1969 (7-2-1) Final AP Ranking • 19th Coach • John Ralston Captains • Don Parish, Patrick Preston

Sept. 20		San Jose StateW	63-21
Sept. 27		OregonW	28-0
Oct. 4	#17	at #8 PurdueL	35-36
Oct. 11	#16	at #4 USCL	24-26
Oct. 18	#18	Washington StateW	49-0
Oct. 25	#19	#6 UCLAT	20-20
Nov. 1	#16	at Oregon StateW	33-0
Nov. 8	#14	at WashingtonW	21-7
Nov. 15	#13	#20 Air ForceW	47-34
Nov. 22	#14	CaliforniaW	29-28

# 1970 (9-3) Pac-8 Conference Champions Final AP Ranking • 8th Coach • John Ralston Captains • Jim Plunkett, Jack Schultz

Sept. 12	#10	at #4 Arkansas •W	34-28		
Sept. 19	#4	San Jose StateW	34-3		
Sept. 26	#3	at OregonW	33-10		
Oct. 3	#3	PurdueL	14-26		
Oct. 10	#12	#4 USCW	24-14		
Oct. 17	#9	at Washington State ••W	63-16		
Oct. 24	#8	at #16 UCLAW	9-7		
Oct. 31	#6	Oregon StateW	48-10		
Nov. 7	#6	WashingtonW	29-22		
Nov. 14	#6	at #13 Air ForceL	14-31		
Nov. 21	#11	at CaliforniaL	14-22		
Jan. 1	#12	vs. #2 Ohio State •••W	27-17		
Little Rock, Ark.					
•• Spokane, Wash.					
D 1 0111 /D D 1)					

••• Pasadena, Calif. (Rose Bowl)

# 1971 (9-3) Pac-8 Conference Champions Final AP Ranking • 10th Coach • John Ralston Captains • Don Bunce, Jackie Brown, Jeff Siemon

Sept. 11	#19	at MissouriW	19-0
Sept. 18	#13	at ArmyW	38-3
Sept. 25	#13	OregonW	38-17
Oct. 2	#10	#19 Duke L	3-9
Oct. 9	#19	at #11 WashingtonW	17-6
Oct. 16	#15	at USCW	33-18
Oct. 23	#10	Washington StateL	23-24
Oct. 30	#17	at Oregon StateW	31-24
Nov. 6	#12	UCLAW	20-9
Nov. 20	#18	CaliforniaW	14-0
Nov. 23	#10	San Jose StateL	12-13
Jan. 1	#16	vs. #4 Michigan •W	13-12
• Pasade	na, Ca	alif. (Rose Bowl)	

## 1972 (6-5) Coach • Jack Christiansen Captains • Younger Klippert, Charles McCloud

Sept. 16		San Jose StateW	44-0
Sept. 23	#19	at DukeW	10-6
Sept. 30	#19	#20 West VirginiaW	41-35
Oct. 7	#15	#1 USCL	21-30
Oct. 14	#17	#12 WashingtonW	24-0
Oct. 21	#13	at OregonL	13-15
Oct. 28		Oregon StateW	17-11
Nov. 4		at #8 UCLAL	23-28
Nov. 11	#20	at Washington StateL	13-27
Nov. 18		at CaliforniaL	21-24
Dec. 2		at HawaiiW	39-7

## 1973 (7-4) Coach • Jack Christiansen Captains • Mike Boryla, Randy Poltl

Sept. 15	#7 Penn StateL	6-20
Sept. 22	at #5 MichiganL	10-47
Sept. 29	San Jose StateW	23-12
Oct. 6	at IllinoisW	24-0
Oct. 13	#15 UCLAL	13-59
Oct. 20	at WashingtonW	23-14
Oct. 27	Washington StateW	45-14
Nov. 3	at Oregon StateW	24-23
Nov. 10	at #8 USCL	26-27
Nov. 17	OregonW	24-7
Nov. 24	CaliforniaW	26-17

## 1974 (5-4-2) Coach • Jack Christiansen Captains • Drew Palin, Scott Laidlaw

Sept. 13 Sept. 21 Sept. 28 Oct. 5 Oct. 12 Oct. 19 Oct. 26 Nov. 2 Nov. 9 Nov. 16	Illinois	20-24 7-41 21-21 16-27 13-13 34-17 20-18 17-13 10-34 17-0
Nov. 16 Nov. 23	at OregonW at #19 CaliforniaW	

## 1975 (6-4-1) Coach • Jack Christiansen Captains • Bill Singler, Geb Church

Sept. 13		at #10 Penn StateL	14-34
Sept. 20		at #2 MichiganT	19-19
Sept. 27	#18	San Jose StateL	34-36
Oct. 4		ArmyW	67-14
Oct. 11		UCLAL	21-31
Oct. 18		at WashingtonW	24-21
Oct. 25		Washington StateW	54-14
Nov. 1		at Oregon StateW	28-22
Nov. 8		at #9 USCW	13-10
Nov. 15		OregonW	33-30
Nov. 22		#13 CaliforniaL	15-48

## 1976 (6-5) Coach • Jack Christiansen Captains • Alex Karakazoff, Jeff Barton

Sept. 11	at #10 Penn StateL	12-15
Sept. 18	at #1 MichiganL	0-51
Sept. 25	San Jose StateW	28-23
Oct. 2	at ArmyL	20-21
Oct. 9	at #5 UCLAL	20-38
Oct. 16	WashingtonW	34-28
Oct. 23	at Washington StateW	22-16
Oct. 30	Oregon StateW	24-3
Nov. 6	#4 USCL	24-48
Nov. 13	at OregonW	28-17
Nov. 20	at CaliforniaW	27-24

# 1977 (9-3) Final AP Ranking • 15th Coach • Bill Walsh Captains • Guy Benjamin, Gordy Ceresino

Sept. 10	at #12 ColoradoL	21-27
Sept. 17	at TulaneW	21-17
Sept. 24	IllinoisW	37-24
Oct. 1	OregonW	20-10
Oct. 8	UCLAW	32-28
Oct. 15	at WashingtonL	21-45
Oct. 22	Washington StateW	31-29
Oct. 29	at Oregon StateW	26-7
Nov. 5	at #16 USCL	0-49
Nov. 12	San Jose StateW	31-26
Nov. 19	CaliforniaW	21-3
Dec. 31	vs. LSU •W	24-14
• El Paso, Texa	is (Sun Bowl)	

## 1978 (8-4) Final AP Ranking • 17th Coach • Bill Walsh Captains • Gordy Ceresino, Steve Dils

Sept. 9		#4 Oklahoma L	29-35
Sept. 16		San Jose StateW	38-9
Sept. 23		at IllinoisW	35-10
Sept. 30	#20	TulaneW	17-14
Oct. 7	#17	at #16 UCLAL	26-27
Oct. 14	#18	WashingtonL	31-34
Oct. 21		at Washington StateW	43-27
Oct. 28		Oregon StateW	24-6
Nov. 4		#6 USCL	7-13
Nov. 11		at Arizona StateW	21-14
Nov. 18		at CaliforniaW	30-10
Dec. 31		vs. #11 Georgia •W	25-22
• Housto	n, Te	cas (Bluebonnet Bowl)	

## 1979 (5-5-1) Coach • Rod Dowhower Captains • Turk Schonert, Chuck Evans

Sept. 8	#13	at TulaneL	10-33
Sept. 15		San Jose StateW	45-29
Sept. 22		ArmyL	13-17
Sept. 29		Boston CollegeW	33-14
Oct. 6		UCLAW	27-24
Oct. 13		at #1 USCT	21-21
Oct. 20		at ArizonaW	30-10
Oct. 27		at Oregon StateL	31-33
Nov. 3		Arizona StateW	28-21
Nov. 10		OregonL	7-16
Nov. 17		CaliforniaL	14-21





## 1980 (6-5) Coach • Paul Wiggin Captains • Appointed by game

Sept. 6	#15	at OregonW	35-25
Sept. 13	#13	TulaneW	19-14
Sept. 20	#11	at Boston CollegeL	13-30
Sept. 27		at #4 OklahomaW	31-14
Oct. 4	#15	San Jose StateW	35-21
Oct. 11	#16	at #5 UCLAL	21-35
Oct. 18	#20	WashingtonL	24-27
Oct. 25		at Washington StateW	48-34
Nov. 1		Oregon StateW	54-13
Nov. 8		#4 USCL	9-34
Nov. 22		at CaliforniaL	23-28

## 1981 (4-7) Coach • Paul Wiggin Captains • Appointed by game

Sept. 12	#19	at PurdueL	19-27
Sept. 19		San Jose StateL	6-28
Sept. 26		#8 Ohio StateL	19-24
Oct. 3		at ArizonaL	13-17
Oct. 10		#17 UCLAW	26-23
Oct. 17		at #7 USCL	17-25
Oct. 24		#17 Arizona StateL	36-62
Oct. 31		at #18 WashingtonL	31-42
Nov. 7		at Oregon StateW	63-9
Nov. 14		OregonW	42-3
Nov. 21		CaliforniaW	42-21

## 1982 (5-6) Coach • Paul Wiggin Captains • Appointed by game

at PurdueW	35-14
San Jose StateL	31-35
at #13 Ohio StateW	23-20
Oregon StateW	45-5
at #11 Arizona StateL	17-21
#14 USCL	21-41
at Washington StateW	31-26
#2 WashingtonW	43-31
ArizonaL	27-41
at #12 UCLAL	35-38
at CaliforniaL	20-25
	San Jose State       L         at #13 Ohio State       W         Oregon State       W         at #11 Arizona State       L         #14 USC       L         at Washington State       W         #2 Washington       W         Arizona       L         at #12 UCLA       L

## 1983 (1-10) Coach • Paul Wiggin Captains • Appointed by game

Sept. 10	#2 OklahomaL	14-27
Sept. 17	at IllinoisL	7-17
Sept. 24	San Jose StateL	10-23
Oct. 1	at #20 Arizona StateL	11-29
Oct. 8	UCLAL	21-39
Oct. 15	at #17 WashingtonL	15-32
Oct. 22	#19 ArizonaW	31-22
Oct. 29	at Oregon StateL	18-31
Nov. 5	at USCL	7-30
Nov. 12	OregonL	7-16
Nov. 19	CaliforniaL	18-27

## 1984 (5-6) Coach • Jack Elway Captains • Appointed by game

Sept. 8	at #16 OklahomaL	7-19
Sept. 15	IllinoisW	34-19
Sept. 22	San Jose StateW	28-27
Sept. 29	Arizona StateL	10-28
Oct. 6	at #17 UCLAW	23-21
Oct. 13	#2 WashingtonL	15-37
Oct. 20	Washington StateL	42-49
Oct. 27	at Oregon StateW	28-21
Nov. 3	#18 USCL	11-20
Nov. 10	at ArizonaL	14-28
Nov. 17	at CaliforniaW	27-10

## 1985 (4-7) Coach • Jack Elway Captains • Appointed by game

Sept. 14	San Jose StateW	41-7
Sept. 21	at OregonL	28-45
Sept. 28	TexasL	34-38
Oct. 5	at San Diego StateL	22-41
Oct. 12	UCLAL	9-34
Oct. 19	at USCL	6-30
Oct. 26	ArizonaW	28-17
Nov. 2	at WashingtonL	0-34
Nov. 9	Oregon StateW	39-24
Nov. 16	at Arizona StateL	14-21
Nov. 23	CaliforniaW	24-22

## 1986 (8-4) Coach • Jack Elway Captains • Appointed by game

Sept. 13		at TexasW	31-20		
Sept. 20		San Jose StateW	28-10		
Sept. 27		at Oregon StateW	17-7		
Oct. 4		San Diego StateW	17-10		
Oct. 11	#18	#12 WashingtonL	14-24		
Oct. 18		at OregonW	41-7		
Oct. 25	#19	USCL	0-10		
Nov. 1		Washington StateW	42-12		
Nov. 8		at #12 UCLAW	28-23		
Nov. 22	#16	at CaliforniaL	11-17		
Nov. 29		vs. #12 Arizona •W	29-24		
Dec. 27	#20	vs. Clemson ••L	21-27		
Tokyo, Japan					
. Jacksonville Fla (Gator Rowl)					

## •• Jacksonville, Fla. (Gator Bowl)

## 1987 (5-6) Coach • Jack Elway Captains • Appointed by game

Sept. 5	at #13 WashingtonL	21-31
Sept. 19	at ColoradoL	17-31
Sept. 26	San Jose StateL	17-24
Oct. 3	#11 UCLAL	0-49
Oct. 10	at Washington StateW	44-7
Oct. 17	at San Diego StateW	44-40
Oct. 24	OregonW	13-10
Oct. 31	ArizonaL	13-23
Nov. 7	at USCL	24-39
Nov. 14	at Oregon StateW	38-7
Nov. 21	CaliforniaW	31-7

## 1988 (3-6-2) Coach • Jack Elway Captains • Appointed by game

Sept. 10	#6 USCL	20-24
Sept. 17	San Diego StateW	31-10
Sept. 24	at OregonL	3-7
Oct. 1	at #5 Notre DameL	14-42
Oct. 8	San Jose StateW	44-12
Oct. 15	Arizona StateW	24-3
Oct. 22	Oregon StateT	20-20
Oct. 29	at WashingtonL	25-28
Nov. 5	Washington StateL	21-24
Nov. 12	at #6 UCLAL	17-27
Nov. 19	at CaliforniaT	19-19

## 1989 (3-8) Coach • Dennis Green Captains • Appointed by game

Sept. 2	at #18 ArizonaL	3-19
Sept. 9	at #22 Oregon StateL	16-20
Sept. 23	OregonW	18-17
Sept. 30	San Jose StateL	33-40
Oct. 7	#1 Notre DameL	17-27
Oct. 14	at #17 Washington State L	13-31
Oct. 21	UtahL	24-27
Oct. 28	at #10 USCL	0-19
Nov. 4	UCLAW	17-14
Nov. 11	at Arizona StateL	22-30
Nov. 18	CaliforniaW	24-14

### 1990 (5-6) Coach • Dennis Green Captains • Dave Garnett, Tommy Vardell, John Hopkins

Sept. 6 Sept. 15 Sept. 22 Sept. 29	at #6 Colorado L at UCLA L Oregon State W San Jose State L	17-21 31-32 37-3 23-29
Oct. 6	at #1 Notre DameW	36-31
Oct. 13	#16 USCL	22-37
Oct. 20	#13 WashingtonL	16-52
Oct. 27	at #25 OregonL	0-31
Nov. 3	Washington StateW	31-13
Nov. 10	at ArizonaW	23-10
Nov. 17	at CaliforniaW	27-25

### 1991 (8-4) Final AP Ranking • 22nd Coach • Dennis Green Captains • Dave Garnett, Tommy Vardell

Sept. 7		#4 Washington	. L	7-42
Sept. 14		at Arizona	.L	23-28
Sept. 28		#17 Colorado	.W	28-21
Oct. 5		#8 Notre Dame	.L	26-42
Oct. 12		Cornell	.W	56-6
Oct. 19		at USC	.W	24-21
Oct. 26		Oregon State	.W	40-10
Nov. 2		at Oregon	.W	33-13
Nov. 9		#22 UCLA	.W	27-10
Nov. 16	#22	at Washington State	.W	49-14
Nov. 23	#21	#6 California	.W	38-21
Dec. 25	#17	vs. Georgia Tech •	.L	17-18
<ul> <li>Honolu</li> </ul>	lu. Ha	waii (Aloha Bowl)		

## 1992 (10-3) Pac-10 Conference Champions Final AP Ranking • 9th Coach • Bill Walsh Captains • Appointed by game

Aug. 26	#17	vs. #7 Texas A&M • L	7-10			
Sept. 12	#21	OregonW	21-7			
Sept. 19	#18	NorthwesternW	35-24			
Sept. 26	#19	San Jose StateW	37-13			
Oct. 3	#18	at #6 Notre DameW	33-16			
Oct. 10	#11	at #19 UCLAW	19-7			
Oct. 17	#8	ArizonaL	6-21			
Oct. 24	#16	at Oregon StateW	27-21			
Oct. 31	#15	at #2 WashingtonL	7-41			
Nov. 7	#21	#11 USCW	23-9			
Nov. 14	#15	#21 Washington StateW	40-3			
Nov. 21	#14	at CaliforniaW	41-21			
Jan. 1	#13	vs. #21 Penn State ••W	24-3			
<ul> <li>Anaheir</li> </ul>	n Ca	lif. (Pigskin Classic)				
Miami, Fla. (Blockbuster Bowl)						
•• Milami,	•• Milalii, Fla. (Diockbustel DOWI)					

## 1993 (4-7) Coach • Bill Walsh Captains • Appointed by game

Sept. 4	#15	at #12 WashingtonL	14-31
Sept. 11	#23	San Jose StateW	31-28
Sept. 18	#20	#7 ColoradoW	41-37
Sept. 25	#17	UCLAL	25-28
Oct. 2		#4 Notre DameL	20-48
Oct. 16		at #11 ArizonaL	24-27
Oct. 23		Arizona StateL	30-38
Oct. 30		Oregon StateW	31-27
Nov. 6		at USCL	20-45
Nov. 13		at OregonW	38-34
Nov. 20		CaliforniaL	17-46

## 1994 (3-7-1) Coach • Bill Walsh Captains • Appointed by game

Sept. 10	#24	at NorthwesternT	41-41
Sept. 17		San Jose StateW	51-20
Sept. 24		#8 Arizona L	10-34
Oct. 1		at #8 Notre DameL	15-34
Oct. 8		at Arizona StateL	35-36
Oct. 15		USCL	20-27
Oct. 22		at Oregon StateW	35-29
Oct. 29		at UCLAL	30-31
Nov. 5		#12 WashingtonW	46-28
Nov. 12		#15 OregonL	21-55
Nov. 19		at CaliforniaL	23-24

## 1995 (7-4-1) Coach • Tyrone Willingham Captains • Mark Butterfield, Mike Hall

Sept. 2		at San Jose StateW	47-33
Sept. 9		at UtahW	27-20
Sept. 16		WisconsinT	24-24
Sept. 23		at #12 OregonW	28-21
Oct. 7	#19	at Arizona StateW	30-28
Oct. 14	#16	#24 WashingtonL	28-38
Oct. 21	#23	UCLAL	28-42
Oct. 28		Oregon StateW	24-3
Nov. 4		at #14 USCL	30-31
Nov. 11		at Washington StateW	36-24
Nov. 18		CaliforniaW	29-24
Dec. 30		vs. East Carolina • L	13-19

• Memphis, Tenn. (Liberty Bowl)





## 1996 (7-5) Coach • Tyrone Willingham Captains • Brad Badger, Pete Swanson

Sept. 7	UtahL	10-17	
Sept. 14	San Jose StateW	25-2	
Sept. 21	at WisconsinL	0-14	
Oct. 5	at #18 WashingtonL	6-27	
Oct. 12	Oregon (OT)W	27-24	
Oct. 19	at Oregon StateL	12-26	
Oct. 26	#4 Arizona StateL	9-41	
Nov. 2	at UCLAW	21-20	
Nov. 9	USCW	24-20	
Nov. 16	Washington StateW	33-17	
Nov. 23	at CaliforniaW	42-21	
Dec. 31	vs. Michigan State •W	38-0	
• El Paso, Texas (Sun Bowl)			

### 1997 (5-6) Coach • Tyrone Willingham Captains • Chris Draft, Kailee Wong

Sept. 6	#17	San Jose StateW	28-12
Sept. 13	#17	at #7 North CarolinaL	17-28
Sept. 20	#21	at Oregon StateW	27-24
Sept. 27	#20	OregonW	58-49
Oct. 4	#19	Notre DameW	33-15
Oct. 11	#16	at ArizonaL	22-28
Oct. 18	#25	Arizona StateL	14-31
Nov. 1		#12 UCLAL	7-27
Nov. 8		at USCL	21-45
Nov. 15		at #14 Washington State L	28-38
Nov. 22		CaliforniaW	21-20

## 1998 (3-8) Coach • Tyrone Willingham Captains • Donnie Spragan, Willie Howard

Sept. 5	San Jose StateL	23-35
Sept. 12	#21 ArizonaL	14-31
Sept. 19	North CarolinaW	37-34
Sept. 26	at #20 Oregon L	28-63
Oct. 3	at #23 Notre DameL	17-35
Oct. 10	Oregon StateL	23-30
Oct. 22	at Arizona State (OT)L	38-44
Oct. 31	at #2 UCLAL	24-28
Nov. 7	USCL	9-34
Nov. 14	Washington StateW	38-28
Nov. 22	at CaliforniaW	10-3

# 1999 (8-4) Pac-10 Conference Champions Coach • Tyrone Willingham Captains • Andrew Currie, Willie Howard, Todd Husak, Troy Walters

Sept. 4		at TexasL	17-69		
Sept. 11		Washington StateW	54-17		
Sept. 18		at #19 ArizonaW	50-22		
Sept. 25		#18 UCLAW	42-32		
Oct. 2		San Jose StateL	39-44		
Oct. 16		Oregon StateW	21-17		
Oct. 23		at USCW	35-31		
Oct. 30		at WashingtonL	30-35		
Nov. 13		at Arizona StateW	50-30		
Nov. 20		CaliforniaW	31-13		
Nov. 27		Notre DameW	40-37		
Jan. 1	#22	vs. #4 Wisconsin L	9-17		
Pasadena, Calif. (Rose Bowl)					

## 2000 (5-6) Coach • Tyrone Willingham Captains • Willie Howard, Riall Johnson, DeRonnie Pitts, Russell Stewart

Sept. 2	at Washington StateW	24-10
Sept. 9	San Jose StateL	27-40
Sept. 16	#5 TexasW	27-24
Sept. 30	ArizonaL	3-27
Oct. 7	at #25 Notre DameL	14-20
Oct. 14	at #23 Oregon StateL	6-38
Oct. 21	USCW	32-30
Oct. 28	#9 WashingtonL	28-31
Nov. 4	at UCLAL	35-37
Nov. 11	Arizona StateW	29-7
Nov. 18	at California (OT)W	36-30

# 2001 (9-3) Final AP Ranking • 16th Coach • Tyrone Willingham Captains • Randy Fasani, Marcus Hoover, Tank Williams, Coy Wire

Sept. 8		Boston CollegeW	38-22
Sept. 22		Arizona StateW	51-28
Sept. 29		at USCW	21-16
Oct. 13	#23	Washington StateL	39-45
Oct. 20		at #5 OregonW	49-42
Oct. 27	#20	#4 UCLAW	38-28
Nov. 3	#10	at #11 WashingtonL	28-42
Nov. 10	#16	at ArizonaW	51-37
Nov. 17	#13	CaliforniaW	35-28
Nov. 24	#13	Notre DameW	17-13
Dec. 1	#12	at San Jose StateW	41-14
Dec. 27	#11	vs. Georgia Tech •L	14-24
• Seattle,	Wasł	n. (Seattle Bowl)	

## 2002 (2-9) Coach • Buddy Teevens Captains • Colin Branch, Casey Moore, Ryan Wells

Sept. 7	at Boston CollegeL	27-34
Sept. 14	San Jose StateW	63-26
Sept. 28	at Arizona StateL	24-65
Oct. 5	at #9 Notre DameL	7-31
Oct. 12	#12 Washington State L	11-36
Oct. 19	ArizonaW	16-6
Oct. 26	at UCLAL	18-28
Nov. 2	at #19 Oregon L	14-41
Nov. 9	#10 USCL	17-49
Nov. 16	Oregon StateL	21-31
Nov. 23	at CaliforniaL	7-30

## 2003 (4-7) Coach • Buddy Teevens Captains • Brett Pierce, Luke Powell, Kirk Chambers

Sept. 6	San Jose StateW	31-10
Sept. 20	at Brigham YoungW	18-14
Sept. 27	at #18 WashingtonL	17-28
Oct. 11	at #9 USCL	21-44
Oct. 18	#6 Washington StateL	14-24
Oct. 25	at OregonL	0-35
Nov. 1	UCLAW	21-14
Nov. 8	Arizona StateW	38-27
Nov. 15	at Oregon StateL	3-43
Nov. 22	CaliforniaL	16-28
Nov. 29	Notre DameL	7-57

## 2004 (4-7) Coach • Buddy Teevens Captains • Jared Newberry, Oshiomogho Atogwe

Sept. 4	San Jose StateW	43-3
Sept. 11	Brigham YoungW	37-10
Sept. 25	#1 USCL	28-31
Oct. 2	WashingtonW	27-13
Oct. 9	at Notre DameL	15-23
Oct. 16	at Washington StateW	23-17
Oct. 23	OregonL	13-16
Oct. 30	at UCLAL	0-21
Nov. 6	at #23 Arizona State L	31-34
Nov. 13	Oregon StateL	19-24
Nov. 20	at #4 CaliforniaL	6-41

## 2005 (5-6) Coach • Walt Harris Captains • Trent Edwards, Kevin Schimmelmann, Timi Wusu

Sept. 10	at NavyW	41-38
Sept. 17	UC DavisL	17-20
Oct. 1	OregonL	20-44
Oct. 8	at Washington StateW	24-21
Oct. 15	at ArizonaW	20-16
Oct. 22	Arizona StateW	45-35
Oct. 29	#8 UCLA (OT)L	27-30
Nov. 5	at #1 USCL	21-51
Nov. 12	at Oregon StateW	20-17
Nov. 19	CaliforniaL	3-27
Nov. 26	Notre DameL	31-38

### 2006 (1-11) Coach • Walt Harris Captains • Brandon Harrison, Trevor Hooper, Wopamo Osaisai, T.C. Ostrander

Sept. 2	at #21 OregonL	10-48
Sept. 9	at San Jose StateL	34-35
Sept. 16	NavyL	9-37
Sept. 23	Washington StateL	10-36
Sept. 30	at UCLAL	0-31
Oct. 7	at #12 Notre DameL	10-31
Oct. 14	ArizonaL	7-20
Oct. 21	at Arizona StateL	3-38
Nov. 4	#9 USCL	0-42
Nov. 11	at WashingtonW	20-3
Nov. 18	Oregon StateL	7-30
Dec. 2	at #21 CaliforniaL	17-26

#### 2007 (4-8) Coach • Jim Harbaugh Captains • T.C. Ostrander, Chris Horn

Sept. 1	#14 UCLAL	17-45
Sept. 15	San Jose StateW	37-0
Sept. 22	#13 OregonL	31-55
Sept. 29	#23 Arizona StateL	3-41
Oct. 6	at #2 USCW	24-23
Oct. 13	TCUL	36-38
Oct. 20	at ArizonaW	21-20
Oct. 27	at Oregon StateL	6-23
Nov. 3	WashingtonL	9-27
Nov. 10	at Washington StateL	17-33
Nov. 24	Notre DameL	14-21
Dec. 1	CaliforniaW	20-13

## 2008 (5-7) Coach • Jim Harbaugh Captains • Alex Fletcher, Bo McNally

Aug. 28	Oregon StateW	36-28
Aug. 20		30-20
Sept. 6	at #15 Arizona StateL	17-41
Sept. 13	at TCUL	14-31
Sept. 20	San Jose StateW	23-10
Sept. 27	at WashingtonW	35-28
Oct. 4	at Notre DameL	21-28
Oct. 11	ArizonaW	24-23
Oct. 18	at UCLAL	20-23
Nov. 1	Washington StateW	58-0
Nov. 8	at OregonL	28-35
Nov. 15	#6 USCL	23-45
Nov. 22	at CaliforniaL	16-37

## 2009 (8-5) Coach • Jim Harbaugh Captains • Bo McNally, Toby Gerhart, Erik Lorig

Sept. 5	at Washington StateW	39-13
Sept. 12	at Wake ForestL	17-24
Sept. 19	San Jose StateW	42-17
Sept. 26	#24 WashingtonW	34-14
Oct. 3	UCLAW	24-16
Oct. 10	at Oregon StateL	28-38
Oct. 17	at ArizonaL	38-43
Oct. 24	Arizona StateW	33-14
Nov. 7	#7 OregonW	51-42
Nov. 14 #25	at #11 USCW	55-21
Nov. 21 #14	CaliforniaL	28-34
Nov. 28	Notre DameW	45-38
Dec. 31 #19	vs. Oklahoma •L	27-31
• El Paso, Texa	as (Sun Bowl)	

## 2010 (12-1) Final AP Ranking • 4th Coach • Jim Harbaugh

Sept. 4		Sacramento StateW	52-17	
Sept. 11	#25	at UCLAW	35-0	
Sept. 18	#19	Wake ForestW	68-24	
Sept. 25	#16	at Notre DameW	37-14	
Oct. 2	#9	at #4 OregonL	31-52	
Oct. 9	#16	USCW	37-35	
Oct. 23	#12	Washington StateW	38-28	
Oct. 30	#13	at WashingtonW	41-0	
Nov. 6	#10	#13 ArizonaW	42-17	
Nov. 13	#7	at Arizona StateW	17-13	
Nov. 20	#7	at CaliforniaW	48-14	
Nov. 27	#7	Oregon StateW	38-0	
Jan. 3	#5	vs. #12 Virginia Tech •W	40-12	
Miami, Fla. (Orange Bowl)				

# 2011 (11-2) Final AP Ranking • 7th Coach • David Shaw Captains • Andrew Luck, Michael Thomas

Sept. 3	#7	San Jose StateW	57-3
Sept. 10	#6	at DukeW	44-14
Sept. 17	#6	at ArizonaW	37-10
Oct. 1	#6	UCLAW	45-19
Oct. 8	#7	ColoradoW	48-7
Oct. 15	#7	at Washington StateW	44-14
Oct. 22	#7	#22 WashingtonW	65-21
Oct. 29	#4	at #20 USC (30T)W	56-48
Nov. 5		at Oregon StateW	38-13
Nov. 12	#3	#6 Oregon L	30-53
Nov. 19	#8	CaliforniaW	31-28
Nov. 26	#4	#22 Notre DameW	28-14
Jan. 2	#4	vs. #3 Oklahoma State (OT) • L	38-41
• Glendale	, Ari	z. (Fiesta Bowl)	





# 2012 (12-2) Pac-12 Conference Champions Final AP Ranking • 7th Coach • David Shaw Captains • Sam Schwartzstein, Stepfan Taylor, Chase Thomas

Aug. 31	#21	San Jose StateW	20-17	
Sept. 8	#25	DukeW	50-13	
Sept. 15	#21	#2 USCW	21-14	
Sept. 27	#8	at Washington •L	13-17	
Oct. 6	#18	Arizona (OT)W	54-48	
Oct. 13	#17	at #7 Notre Dame (OT) L	13-20	
Oct. 20	#22	at CaliforniaW	21-3	
Oct. 27	#19	Washington StateW	24-17	
Nov. 3	#15	at ColoradoW	48-0	
Nov. 10	#16	#13 Oregon StateW	27-23	
Nov. 17	#14	at #1 Oregon (OT)W	17-14	
Nov. 24	#11	at #15 UCLAW	35-17	
Nov. 30	#8	#17 UCLA ••W	27-24	
Jan. 1	#8	vs. Wisconsin •••W	20-14	
Seattle, Wash. (CenturyLink Field)				
•• Stanford, Calif. (Pac-12 Championship Game)				
••• Pasadena, Calif. (Rose Bowl)				

# 2013 (11-3) Pac-12 Conference Champions Final AP Ranking • 11th Coach • David Shaw Captains • Shayne Skov, Ben Gardner, Trent Murphy, David Yankey

Sept. 7	#5	San Jose StateW	34-13	
Sept. 14	#5	at ArmyW	34-20	
Sept. 21	#5	#23 Arizona StateW	42-28	
Sept. 28	#5	at Washington State •W	55-17	
Oct. 5	#5	#15 WashingtonW	31-28	
Oct. 12	#5	at UtahL	21-27	
Oct. 19	#13	#9 UCLAW	24-10	
Oct. 26	#8	at Oregon StateW	20-12	
Nov. 7	#6	#2 OregonW	26-20	
Nov. 16	#5	at USCL	17-20	
Nov. 23	#10	CaliforniaW	63-13	
Nov. 30	#8	#25 Notre DameW	27-20	
Dec. 7	#7	at #11 Arizona State ••W	38-14	
Jan. 1	#5	vs. #4 Michigan State ••• L	20-24	
Seattle, Wash. (CenturyLink Field)				
•• Tempe, Ariz. (Pac-12 Championship Game)				
••• Pasadena, Calif. (Rose Bowl)				

#### 2014 (8-5) Coach • David Shaw Captains • Kevin Hogan, Jordan Richards, Lee Ward, A.J. Tarpley

Aug. 30	#11	UC DavisW	45-0	
Sept. 6	#13	#14 USCL	10-13	
Sept. 13	#15	ArmyW	35-0	
Sept. 27	#16	at WashingtonW	20-13	
Oct. 4	#14	at #9 Notre DameL	14-17	
Oct. 10	#25	Washington StateW	34-17	
Oct. 18	#23	at #17 Arizona StateL	10-26	
Oct. 25		Oregon StateW	38-14	
Nov. 1		at #5 OregonL	16-45	
Nov. 15		#25 Utah (20T)L	17-20	
Nov. 22		at CaliforniaW	38-17	
Nov. 28		at #9 UCLAW	31-10	
Dec. 30		vs. Maryland •W	45-21	
Santa Clara, Calif. (Foster Farms Bowl)				

# 2015 (12-2) Pac-12 Conference Champions Final AP Ranking • 3rd Coach • David Shaw Captains • Kevin Hogan, Joshua Garnett, Kyle Murphy, Blake Martinez, Kevin Anderson, Ronnie Harris

Sept. 5	#21	at Northwestern	L	6-16
Sept. 12		UCF	W	31-7
Sept. 19		at #6 USC	W	41-31
Sept. 25	#21	at Oregon State	W	42-24
Oct. 3	#18	Arizona	W	55-17
Oct. 15	#15	#18 UCLA	W	56-35
Oct. 24	#10	Washington	W	31-14
Oct. 31	#8	at Washington State	W	30-28
Nov. 7	#9	at Colorado	W	42-10
Nov. 14	#7	Oregon	L	36-38
Nov. 21	#15	California	W	35-22
Nov. 28	#13	#4 Notre Dame	W	38-36
Dec. 5		vs. #24 USC •		41-22
Jan. 1	#5	vs. #6 lowa ••	W	45-16
• Santa C	lara,	Calif. (Pac-12 Champior	iship Ga	me)
Pacado	na C	alif (Rose Rowl)		

# 2016 (10-3) Final AP Ranking • 12th Coach • David Shaw Captains • Christian McCaffrey, Johnny Caspers, Peter Kalambayi, Solomon Thomas, Dallas Lloyd

Sept. 2	#8	Kansas StateW	26-13
Sept. 17	#7	USCW	27-10
Sept. 24	#7	at UCLAW	22-13
Sept. 30	#7	at #10 WashingtonL	6-44
Oct. 8	#15	Washington StateL	16-42
Oct. 15		at Notre DameW	17-10
Oct. 22		ColoradoL	5-10
Oct. 29		at ArizonaW	34-10
Nov. 5		Oregon StateW	26-15
Nov. 12		at OregonW	52-27
Nov. 19		at CaliforniaW	45-31
Nov. 26		RiceW	41-17
Dec. 30	#16	vs. North Carolina •W	25-23
• El Paso,	, Теха	s (Sun Bowl)	

# 2017 (9-5) Final AP Ranking • 20th Coach • David Shaw Captains • David Bright, Peter Kalambayi, Alameen Murphy, Harrison Phillips, Brandon Simmons, Dalton Schultz, Keller Chryst

Aug. 26	#14	vs. Rice •W	62-7	
0				
Sept. 9	#14	at #6 USCL	24-42	
Sept. 16	#19	at San Diego StateL	17-20	
Sept. 23		UCLAW	58-34	
Sept. 30		Arizona StateW	34-24	
Oct. 7		at #20 UtahW	23-20	
Oct. 14	#23	OregonW	49-7	
Oct. 26	#20	at Oregon StateW	15-14	
Nov. 4	#18	at #25 Washington State L	21-24	
Nov. 10		#9 WashingtonW	30-22	
Nov. 18	#20	CaliforniaW	17-14	
Nov. 25	#20	#9 Notre DameW	38-20	
Dec. 1	#14	#11 USC ••L	28-31	
Dec. 28	#15	#13 TCU •••L	37-39	
Sydney, Australia (Sydney Cup)				
•• Santa Clara, Calif. (Pac-12 Championship Game)				

••• San Antonio, Texas (Alamo Bowl)

## 2018 (9-4) Coach • David Shaw Captains • JJ Arcega-Whiteside, K.J. Costello, Bryce Love, Alameen Murphy, Bobby Okereke, Brandon Simmons

Aug. 31	#13	San Diego StateW	31-10		
Sept. 8	#10	#17 USCW	17-3		
Sept. 15	#9	UC DavisW	30-10		
Sept. 22	#7	at #20 Oregon (OT)W	38-31		
Sept. 29	#7	at #8 Notre DameL	17-38		
Oct. 6	#14	UtahL	21-40		
Oct. 18		at Arizona StateW	20-13		
Oct. 27	#24	#14 Washington State L	38-41		
Nov. 3		at WashingtonL	23-27		
Nov. 10		Oregon StateW	48-17		
Nov. 24		at UCLAW	49-42		
Dec. 1		at CalW	23-13		
Dec. 31		vs. Pitt •W	14-13		
• El Paso, Texas (Sun Bowl)					

## 2019 (4-8) Coach • David Shaw Captains • Malik Antoine, K. J. Costello, Colby Parkinson, Cameron Scarlett, Casey Toohill

Aug. 31 Sept. 7 Sept. 14 Sept. 21 Sept. 28 Oct. 5 Oct. 17 Oct. 26 Nov. 9 Nov. 16	#25 #23	at USC	17-7 20-45 27-45 6-21 31-28 23-13 16-34 41-31 13-16 22-49 20-24
Nov. 23 Nov. 30		#15 Notre DameL	20-24 24-45

#### 2020 (4-2) Coach - David Shaw Captains • Malik Antoine, Thomas Booker, Drew Dalman, Davis Mills, Curtis Robinson, Connor Wedington

Nov. 7	at #12 OregonL	14-35
Nov. 14	ColoradoL	32-35
Nov. 27	at CalW	24-23
Dec. 5	at #23 WashingtonW	31-26
Dec. 12	at Oregon StateW	27-24
Dec. 19	at UCLA (20T)W	48-47

## 2021 (3-9) Coach • David Shaw

Captains • Thomas Booker, Jordan Fox, Houston Heimuli, Michael Wilson

Sept. 4	vs. Kansas State •L	7-24
Sept. 11	at #14 USCW	42-28
Sept. 18	at VanderbiltW	41-23
Sept. 25	#24 UCLAL	24-35
Oct. 2	#3 Oregon (OT)W	31-24
Oct. 8	at #22 Arizona StateL	10-28
Oct. 16	at Washington StateL	31-34
Oct. 30	WashingtonL	13-20
Nov. 5	UtahL	7-52
Nov. 13	at Oregon StateL	14-35
Nov. 20	CalL	11-41
Nov. 27	#5 Notre DameL	14-45

· Arlington, Texas (AT&T Kickoff Classic)





24-3

#### All-Time Bowl Appearances (30) • Bowl Record (15-14-1)

		\ · -/							
1901	Rose Bowl Game (Jan. 1, 1902)	Michigan	L	0-49	1995	Liberty Bowl (Dec. 30, 1995)	East Carolina	L	13-19
1924	Rose Bowl Game (Jan. 1, 1925)	Notre Dame	L	10-27	1996	Sun Bowl (Dec. 31, 1996)	Michigan State	W	38-0
1926	Rose Bowl Game (Jan. 1, 1927)	Alabama	T	7-7	1999	Rose Bowl Game (Jan. 1, 2000)	Wisconsin	L	9-17
1927	Rose Bowl Game (Jan. 2, 1928)	Pitt	W	7-6	2001	Seattle Bowl (Dec. 27, 2001)	Georgia Tech	L	14-24
1933	Rose Bowl Game (Jan. 1, 1934)	Columbia	L	0-7	2009	Sun Bowl (Dec. 31, 2009)	Oklahoma	L	27-31
1934	Rose Bowl Game (Jan. 1, 1935)	Alabama	L	13-29	2010	Orange Bowl (Jan. 3, 2011)	Virginia Tech	W	40-12
1935	Rose Bowl Game (Jan. 1, 1936)	SMU	W	7-0	2011	Fiesta Bowl (Jan. 2, 2012)	Oklahoma State	L	38-41 (OT)
1940	Rose Bowl Game (Jan. 1, 1941)	Nebraska	W	21-13	2012	Rose Bowl Game (Jan. 1, 2013)	Wisconsin	W	20-14
1951	Rose Bowl Game (Jan. 1, 1952)	Illinois	L	7-40	2013	Rose Bowl Game (Jan. 1, 2014)	Michigan State	L	24-20
1970	Rose Bowl Game (Jan. 1, 1971)	Ohio State	W	27-17	2014	Foster Farms Bowl (Dec. 30, 2014)	Maryland	W	45-21
1971	Rose Bowl Game (Jan. 1, 1972)	Michigan	W	13-12	2015	Rose Bowl Game (Jan. 1, 2016)	lowa	W	45-16
1977	Sun Bowl (Dec. 31, 1977)	LSU	W	24-14	2016	Sun Bowl (Dec. 30, 2016)	North Carolina	W	25-23
1978	Bluebonnet Bowl (Dec. 31, 1978)	Georgia	W	25-22	2017	Alamo Bowl (Dec. 28, 2017)	TCU	L	37-39
1986	Gator Bowl (Dec. 27, 1986)	Clemson	L	21-27	2018	Sun Bowl (Dec. 31, 2018)	Pitt	W	14-13
1991	Aloha Bowl (Dec. 25, 1991)	Georgia Tech	L	17-18					

1992

Blockbuster Bowl (Jan. 1, 1993)

## 1902 Rose Bowl Game Michigan 49, Stanford 0 January 1, 1902 • Pasadena, Calif.

	1	2	Fina
Michigan	17	32	49
Stanford	0	0	0

Approximately 8,500 people crowded into Tournament Park on the California Institute of Technology campus to witness the first Rose Bowl Game. The best in the West versus the best in the East had been brought together by tournament officials to attract more national attention to their pageant.

What spectators got was a flat-out massacre by the "point-aminute" Michigan Wolverines, who had outscored opponents 501-0 during the regular season.

Coached by Fielding H. Yost, an assistant at Stanford the year before, Michigan outplayed Stanford in every aspect of the game. For the Wolverines, fullback Neil Snow rushed for five touchdowns and Ev Sweeley punted for almost 900 yards and kicked four field goals.

In a violent game, Stanford guard William Roosevelt, a second cousin of President Teddy Roosevelt, played an astonishing 15 minutes with a broken leg before having to leave the game with fractured ribs in addition to the leg injury.

The game ended with eight minutes remaining on the clock after the two team captains agreed to finally halt the Michigan onslaught.

Following the contest, the Rose Bowl Game was discontinued until the first day of 1916, when Washington State defeated Brown, 14-3.

## 1925 Rose Bowl Game Notre Dame 27, Stanford 10 January 1, 1925 • Pasadena, Calif.

	1	2	3	4	Final
Notre Dame	0	13	7	7	27
Stanford	3	0	7	0	10

One of the most classic Rose Bowl Game matchups occurred in 1925 when Stanford coach Pop Warner and star player Ernie Nevers went up against Knute Rockne and "The Four Horsemen" of Notre Dame.

When it was over, the Fighting Irish had a 27-10 victory, a 10-0 season and a national championship, while Stanford finished 7-1-1. Turnovers proved to be Stanford's undoing in the game as three Irish touchdowns were scored on Stanford giveaways.

Nevers, Stanford's All-American two-way star, turned in one of the greatest performances in the school's history. Not only did he play all 60 minutes in the game, but he rushed for 114 yards, more yardage than all the Four Horsemen combined, despite having his ankles bandaged so tightly that the circulation was almost completely shut off. Both ankle bones had been broken earlier in the season and the casts had been taken off just 10 days before the Rose Bowl Game. Nevers could barely walk.

Elmer Layden was the star Horseman on this day by scoring three touchdowns for Notre Dame, two on interception returns. His 76-yard return in the second quarter moved the Irish to a 13-3 lead, and his 70-yard touchdown return in the fourth quarter provided Notre Dame with its final score.

Murray Cuddeback kicked a 17-yard field goal in the first quarter to give Stanford an early 3-0 lead. Notre Dame then scored 20 unanswered points before Stanford managed to score and cut the lead to 20-10.

## 1927 Rose Bowl Game Stanford 7, Alabama 7 January 1, 1927 • Pasadena, Calif.

	1	2	3	4	Final
Alabama	0	0	0	7	7
Stanford	7	0	0	0	7

Penn State

In a game that pitted two unbeaten teams, Stanford and Alabama played to a 7-7 tie in a game that set a Rose Bowl Game attendance record of 57.417.

Pop Warner's Stanford team entered the game with a 10-0 record while the Crimson Tide brought a 9-0 record to Pasadena. The Tide averted its first loss of the season by scoring the tying touchdown in the last minute of the game.

Stanford's only score came in the first quarter when quarterback George Bogue connected with Ed Walker for a 20-yard touchdown.

With Stanford nursing a 7-0 lead late in the fourth quarter, Alabama's Clark Pearce blocked a Stanford punt on the 47-yard line, which was ultimately recovered on Stanford's 14-yard line.

Five plays later, Alabama scored a touchdown and kicked the extra point to preserve its unbeaten season.

Stanford outgained the Tide 311-92 in total offense.





## 1928 Rose Bowl Game Stanford 7, Pitt 6 January 2, 1928 • Pasadena, Calif.

	1	2	3	4	Final
Pitt	0	0	6	0	6
Stanford	0	0	7	0	7

For the third time in four years, Stanford was selected to play in the Rose Bowl Game and for the first time, came away with a victory, beating Pittsburgh, 7-6.

Pitt's Jimmy Hagen broke a scoreless tie when he returned a fumble recovery 20 yards for a touchdown in the third quarter. Stanford quickly answered as quarterback Spud Lewis hit Biff Hoffman on a screen pass but fumbled after receiving a hard hit just before the end zone. Stanford's Frankie Wilton recovered the fumble and streaked into the end zone for the tying score.

Hoffman added the extra point to give Stanford its first Rose Bowl Game victory.

## 1934 Rose Bowl Game Columbia 7, Stanford 0 January 1, 1934 • Pasadena, Calif.

	1	2	3	4	Final
Columbia	0	7	0	0	7
Stanford	0	0	0	0	0

The "Vow Boys" made their first of three straight Rose Bowl Game appearances but were shut out by the Columbia Lions, 7-0.

Columbia scored the game's only touchdown in the second quarter on a skillfully executed hidden ball trick which worked to perfection. The play, known as "KF-79", began on Stanford's 17-yard line. Columbia quarterback Cliff Montgomery handed the ball off to halfback Al Barabas, who hid the ball on his hit and waited patiently. When the entire Stanford team had been either faked or blocked, Barabas ran virtually untouched into the enzone for the game's only score.

The fact the game was even played was remarkable. The Pasadena Fire Department had to pump 12 inches of water off the field after heavy rains pounded Southern California in the days leading up to the game.

## 1935 Rose Bowl Game Alabama 29, Stanford 13 January 1, 1935 • Pasadena, Calif.

	1	2	3	4	Final
Stanford	7	0	6	0	13
Alabama	0	22	0	7	29

Alabama's passing game led by quarterback Dixie Howell and wide receiver Don Hutson proved too much for Stanford, as the Crimson Tide handed the Indians their second straight Rose Bowl Game defeat, 29-13.

Howell completed nine of 12 passes for 160 yards while Hutson caught six passes for 164 yards and two touchdowns as the Tide completed an undefeated season.

Stanford took an early 7-0 lead in the first quarter, as Bobby Grayson carried over from a yard out for a touchdown which was set up by a Tide turnover.

However, Alabama scored 22 consecutive points in the final 13 minutes of the first half to take a 22-7 lead into the locker room at intermission

Stanford cut the lead to 22-13 in the third quarter, but the Howell-Hutson combination struck again in the fourth quarter, connecting on a 59-yard touchdown pass on a third-and-23 play from its own 41-yard line.

## 1936 Rose Bowl Game Stanford 7, SMU 0 January 1, 1936 • Pasadena, Calif.

	1	2	3	4	Final
Stanford	7	0	0	0	7
SMU	0	0	0	0	0

The third time proved to be the charm for the "Vow Boys" who went to Pasadena with another vow: to win the Rose Bowl Game.

Stanford quarterback Bill Paulman scored the game's only touchdown on a one-yard bootleg play in the first quarter.

SMU made its only serious scoring threat in the second quarter when it drove down to the Stanford five-yard line. Stanford's Wes Muller then forced and recovered a fumble inside the five-yard line, ending the threat.

The game was a defensive battle throughout.

Stanford's Bobby Grayson gained just 28 yards in 17 attempts while Bones Hamilton netted 23 yards on 15 carries.

## 1941 Rose Bowl Game Stanford 21, Nebraska 13 January 1, 1941 • Pasadena, Calif.

	1	2	3	4	Final
Stanford	7	7	7	0	21
Nebraska	7	6	0	0	13

In 1940, Stanford got a new football coach in Clark Shaughnessy and the rest of the football world got a revolutionary style of football that would forever change the game.

Shaughnessy and his "T" Formation proved to be an offense filled with innovative tricks that left fans astonished and opponents flat-footed. The Indians bowled over all nine of its regular season opponents and came into the Rose Bowl Game with a perfect 9-0 record. The Cornhuskers (8-1) were ranked seventh in the nation and had lost just once all season to topranked Minnesota.

But, the game belonged to Shaughnessy and the "Wow Boys." The "T" Formation featured a completely new offensive set with the quarterback taking the snap from right behind the center. It is this game that is generally considered the clincher that convinced football pundits that the "T" was the offense of the future.

Of course, Shaughnessy's new offense was not without its stars. In quarterback Frankie Albert, halfbacks Pete Kmetovic and Hugh Gallarneau and fullback Norm Standlee, the Indians had the right tools to run the "T." Shaughnessy would later call this backfield one of the greatest of all-time in American football history.

## 1952 Rose Bowl Game Illinois 40, Stanford 7 January 1, 1952 • Pasadena, Calif.

	1	2	3	4	Final
Illinois	6	0	7	27	40
Stanford	7	0	0	0	7

In the first nationwide telecast of the Rose Bowl Game, Illinois pounded Stanford, 40-7.

The Indians held an early 7-6 lead in the first quarter, only to see the Illini score 34 unanswered points to secure the sixth straight victory for the Big Ten in the New Year's Day game.

Stanford, which had won nine consecutive games during the regular season, finished the year ranked seventh in the nation in the final wire service polls.





## 1971 Rose Bowl Game Stanford 27, Ohio State 17 January 1, 1971 • Pasadena, Calif.

	1	2	3	4	Final
Stanford	10	0	3	14	27
Ohio State	7	7	3	0	17

Making its first Rose Bowl Game appearance in 19 years, Stanford stunned the college football world with a convincing 27-17 upset over previously unbeaten Ohio State.

Heisman Trophy winner Jim Plunkett completed 20 of 30 passes for 265 yards and one touchdown, while the Stanford defense, led by tackle Dave Tipton and linebacker Jeff Siemon, limited the Buckeyes to just three points in the second half as the Indians erased a 14-10 halftime deficit.

Stanford trailed 17-13 after three quarters, but Plunkett engineered an 80-yard, 13-play scoring drive early in the fourth period, culminated by a one-yard touchdown run by Jackie

On the Buckeyes next possession, Stanford's Jack Schultz intercepted a Rex Kern pass, giving the Indians the ball on the Ohio State 25-yard line. Four plays later, Plunkett connected with Randy Vataha for a 10-yard touchdown to give Stanford a 27-17 lead with just over eight minutes left to play.

## 1972 Rose Bowl Game Stanford 13, Michigan 12 January 1, 1972 • Pasadena, Calif.

	1	2	3	4	Final
Stanford	0	0	3	10	13
Michigan	0	3	0	9	12

Quarterback Don Bunce and the "Thunderchickens" defense gave Stanford head coach John Ralston his second consecutive Rose Bowl Game victory in a thrilling, come-from-behind victory over previously unbeaten Michigan.

A 31-yard field goal by Rod Garcia with 0:12 remaining capped off a wild fourth quarter, as the underdog Indians scored their second straight upset victory before 103,154 at the famed stadium.

A safety gave Michigan a 12-10 lead with 3:18 remaining. After regaining possession on its own 22-yard line with 1:48 remaining, Bunce completed five consecutive passes, moving the Indians down to the Michigan 17-yard line with 22 seconds remaining.

Two plays, three yards gained and two timeouts later, on came Garcia to attempt a game-winning 31-yard field goal. His kick split the uprights, handing Stanford an improbable, come-frombehind victory.

Bunce, who completed 24 of 44 passes for 290 yards, was named the game's MVP.

## 1977 Sun Bowl Stanford 24, LSU 14 December 31, 1977 • El Paso, Texas

	1	2	3	4	Final
LSU	7	7	0	0	14
Stanford	0	10	7	7	24

Playing in its first post-season bowl game other than the Rose Bowl Game, Stanford notched a 24-14 victory over favored LSU in the Sun Bowl.

Under the direction of first-year head coach Bill Walsh, Stanford ended the season with a 9-3 record and a No. 15 ranking in both wire service polls.

The game was billed as an offensive showdown with the passing of Stanford quarterback Guy Benjamin and the running of LSU All-American Charles Alexander.

Benjamin completed 23 of 36 passes for a Sun Bowl-record 269 yards while Alexander finished the game with 197 yards on the ground, also a record.

But the game was decided by Stanford's defense, which shutout the Tigers in the second half. Linebacker Gordy Ceresino led both teams with 22 tackles and was awarded the Chuck Hughes Memorial Trophy for his outstanding defensive play.

## 1978 Bluebonnet Bowl Stanford 25, Georgia 22 December 31, 1978 • Houston, Texas

	1	2	3	4	Final
Stanford	0	0	22	3	25
Georgia	3	12	7	0	22

Stanford won its fourth bowl game in four appearances in the 1970s as Bill Walsh led his Cardinal to a spectacular come-frombehind victory over heavily favored Georgia.

The Cardinal entered the game with a 7-4 overall mark, 4-3 in the Pac-10 and unranked. Georgia, on the other hand, was 9-1-1 and ranked seventh and 11th by the two wire service polls.

The Bulldogs jumped out to a 15-0 lead at the half and led 22-0 early in the third quarter before Stanford got its wake-up call. The Cardinal proceeded to scored 25 unanswered points in a six-and-a-half minute span to take the lead. Stanford's 25-22 lead early in the fourth quarter held up as the Cardinal defense, led by Gordy Ceresino, shut out the powerful Bulldog offense to preserve the win.

Ceresino was named the game's Defensive MVP as he accounted for 20 tackles. Cardinal quarterback Steve Dils was the Offensive MVP after leading the remarkable comeback. He completed 17 of 28 passes for 210 yards and three touchdowns.

## 1986 Gator Bowl Clemson 27, Stanford 21 December 27, 1986 • Jacksonville, Fla.

	1	2	3	4	Final
Stanford	0	0	7	14	21
Clemson	7	20	0	0	27

There were two different games played on this day in Jacksonville, Florida. The first belonged to Clemson in the first half and the second belonged to the Cardinal in the final half.

The difference, however, was that Clemson won the first half 27-0 and Stanford won the second half 21-0 – giving the Tigers a 27-21 victory in the Cardinal's first post-season bowl appearance since the 1978 Bluebonnet Bowl.

Clemson gained 291 yards and had 15 first downs in the first half while the Cardinal gained just 57 yards and recorded three first downs. The Tigers' 27-0 first half lead was largely due to the running of Terrence Flagler and Kenny Flowers and the passing of quarterback Rod Williams, who completed 8-of-11 for 101 yards.

Stanford's starting quarterback – John Paye – could not play due to injury and seldom-used backup Greg Ennis was called to action. Ennis completed 20-of-40 for 168 yards for the game, but was just 6-of-13 for 18 yards in the first half. Brad Muster, the 1986 Pac-10 Offensive Player of the Year, earned co-MVP honors with Clemson's Williams after rushing for 70 yards on 17 carries and catching four passes for 53 yards and two touchdowns.

## 1991 Aloha Bowl Georgia Tech 18, Stanford 17 December 25, 1991 • Honolulu, Hawaii

	1	2	3	4	Final
Georgia Tech	10	0	0	8	18
Stanford	7	10	0	0	17

Stanford's "Now Boys" entered the Aloha Bowl with a sevengame winning streak - the program's longest since 1951 - as the Cardinal was making its first bowl appearance since 1986.

The Cardinal jumped out to first-half leads of 7-0 and 17-10, but Georgia Tech scored a touchdown and two-point conversion in the last 14 seconds of the game to secure an 18-17 victory. Stanford led 17-10 with 1:41 remaining in the game when its drive stalled on the Georgia Tech 45.

Tommy Vardell finished the game with 104 yards and accounted for both of Stanford's touchdowns, but was knocked out of the game in the second half after breaking his collarbone. Quarterback Steve Stenstrom finished the game completing 16 of 32 passes for 170 yards.





## 1993 Blockbuster Bowl Stanford 24, Penn State 3 January 1, 1993 • Miami, Fla.

	1	2	3	4	Final
Stanford	7	7	10	0	24
Penn State	3	0	0	0	3

The culmination of one of the greatest football seasons in Stanford history came on a warm and cloudy day in Miami.

The Cardinal, Pac-10 Co-Champions for the first time since 1971 and playing in its first New Year's Day Bowl Game since the 1972 Rose Bowl Game, beat traditional power Penn State, 24-3, in the Blockbuster Bowl in a game that clearly showed why Stanford was a top-10 team.

Stanford used a familiar formula: a dominating defense and an effective offense.

After Stanford took a 14-3 lead into the locker room at halftime, Penn State could muster just 29 rushing yards, 53 via the pass and only 82 total yards the entire second half.

Senior cornerback Darrien Gordon was named the game's Most Outstanding Player after holding Penn State All-American wide receiver O.J. McDuffie intact. Gordon recorded seven tackles and was credited with six pass breakups.

Steve Stenstrom completed 17 of 28 passes for 210 yards and two touchdowns while fullback Ellery Roberts added 98 yards on the ground.

## 1995 Liberty Bowl East Carolina 19, Stanford 13 December 30, 1995 • Memphis, Tenn.

	1	2	3	4	Final
Stanford	0	7	6	0	13
East Carolina	7	9	0	3	19

Stanford was picked to finish last in the Pac-10 by many of the preseason prognosticators but the Cardinal under first-year head coach Tyrone Willingham had different ideas. Stanford found itself unbeaten after its first five games, with only a tie against Wisconsin blemishing an otherwise perfect ledger.

The Cardinal picked up three more wins late in the season against Oregon State, Washington State and Cal to finish the regular season with a 7-3-1 mark and gain an invitation to the St. Jude Liberty Bowl, where it would face East Carolina.

Stanford could not get on track offensively and managed just 11 first downs and 211 yards in total offense in a 19-13 loss to the Pirates. The Cardinal faced a third-and-one from the Pirate 20 with less than a minute left to play, but Mark Butterfield's last two passes fell incomplete and ECU took over on downs with 11 seconds left in the game.

## 1996 Sun Bowl Stanford 38, Michigan State 0 December 31, 1996 • El Paso, Texas

	1	2	3	4	Final
Stanford	7	14	10	7	38
Michigan State	0	0	0	0	0

In the most lopsided bowl game victory in school history, Stanford completely took apart Michigan State en route to a 38-0 Sun Bowl win, the first shutout by a Cardinal team since 1974.

Stanford advanced to the 18th bowl game in school history and the second straight under Tyrone Willingham. The Cardinal's win gave Stanford a 7-5 final record and five consecutive wins to end the season.

The game was as one-sided as the score indicated. Stanford scored touchdowns on offense, defense and special teams, led 21-0 at the half and never allowed the Spartans to mount any semblance of a comeback in the second half.

Chad Hutchinson was named the game's offensive MVP after completing 22 of 28 passes for 226 yards and one touchdown. Anthony Bookman ran wild in El Paso, finishing the contest with 103 yards on 11 carries.

Defensive end Kailee Wong recorded 10 tackles, three tackles for loss and two sacks and was named the game's defensive MVP.

## 2000 Rose Bowl Game Wisconsin 17, Stanford 9 January 1, 2000 • Pasadena, Calif.

	1	2	3	4	Final
Stanford	0	9	0	0	9
Wisconsin	0	3	7	7	17

Stanford returned to Pasadena for the first time since 1972 after finishing the regular season 8-4 overall, including a sparkling 7-1 Pac-10 Conference record. Stanford was a heavy underdog to Big Ten champion Wisconsin, but gave the fourth-ranked Badgers all they could handle in a 17-9 defeat.

Stanford's effort was even more impressive considering the Cardinal suffered crucial injuries to key players — notably wide receiver Troy Walters and defensive end Willie Howard — leading up to the game. Walters played in the game with a heavily wrapped wrist and caught three passes for 52 yards and Howard defied the odds and made a start at defensive end and recorded five tackles.

Stanford, which had yielded an average of 452.8 yards per game in the regular season, limited the Badgers to just 331 yards in total offense. However, 200 of those yards came on the efforts of Heisman Trophy-winner Ron Dayne. Todd Husak finished the game with 258 passing yards, but Stanford was held to minusfive yards in rushing offense.

## 2001 Seattle Bowl Georgia Tech 24, Stanford 14 December 27, 2001 • Seattle, Wash.

	1	2	3	4	Final
Georgia Tech	7	10	0	7	24
Stanford	0	3	3	8	14

Coming off one of the best regular season performances In the 106-year history of the program, Stanford rode into postseason play with momentum, boasting a spectacular 9-2 record.

The nine victories marked the first time since 1992 that the Cardinal accomplished this feat, and was only the second time in 50 years that the program had attained this mark. The 11th-ranked Cardinal aimed for its 10th victory in the Pacific Northwest against Georgia Tech in the inaugural Seattle Bowl.

Despite a fourth-quarter surge that pulled the Cardinal within a field goal with 11:39 left in the contest, unranked Georgia Tech surprised Stanford 24-14.

Stanford finished the year with a 9-3 record and was ranked 16th in the nation by the Associated Press. Lewis, who replaced starter Randy Fasani at the end of the third quarter, was named Stanford's Player of the Game after completing 6 of 13 passes for 110 yards and one touchdown.

## 2009 Sun Bowl Oklahoma 31, Stanford 27 December 31, 2009 • El Paso, Texas

	1	2	3	4	Final
Oklahoma	10	7	14	0	31
Stanford	7	17	0	3	27

Playing in its first bowl game since 2001, Stanford fell to Oklahoma, 31-27, before a sellout crowd of 53,713.

Oklahoma's Landry Jones completed 30 of 51 passes for 418 yards and three touchdowns to earn game MVP honors. The 418 yards tied for the ninth-highest passing total ever by a Stanford opponent.

The 19th-ranked Cardinal was without the services of quarterback Andrew Luck, who was sidelined with a broken right index finger suffered a month earlier.

Tavita Pritchard made his first start of the season and completed 8 of 19 passes for 117 yards. Toby Gerhart ended his Stanford career by rushing for 135 yards on 32 carries to go along with two touchdowns.

Stanford enjoyed a 24-17 halftime lead. The Cardinal managed just 79 yards in total offense and four first downs in the second half.

A 21-yard field goal by Whitaker cut the lead to 31-27 in the fourth quarter. Stanford regained possession at its own 15-yard line with 3:21 remaining, but saw its season come to an end after going four-and-out.





## 2011 Orange Bowl Stanford 40, Virginia Tech 12 January 3, 2011 • Miami Gardens, Fla.

	1	2	3	4	Final
Stanford	7	6	13	14	40
Virginia Tech	2	10	0	0	12

Stanford added an exclamation point to its historic 2010 season with a 40-12 victory over Virginia Tech in the Discover Orange Bowl in Miami Gardens, Fla.

Behind four touchdown passes by quarterback Andrew Luck, Stanford pulled away from the ACC-champion Hokies in the second half en route to its school record 12th victory of the season. Three of Luck's four touchdown strikes went to tight end Coby Fleener, who finished the game with six receptions for 173 yards, both career highs.

Luck, who was named the game's Most Outstanding Player, completed 18 of 23 passes for 287 yards and four touchdowns. After completing 9 of 13 passes in the first half, Luck was nearly perfect following intermission, completing 9 of 10 attempts for 201 yards and three touchdowns – all to Fleener.

Stanford led just 13-12 at halftime, as the Hokies thwarted a fake punt and blocked an extra point try.

Running back Jeremy Stewart, who had been hampered all year with injuries, broke loose for a 60-yard touchdown run at the 6:16 mark of the first quarter to give the Cardinal a 7-0 lead.

After Virginia Tech took a 13-9 lead, Luck connected with tight end Zach Ertz for a 25-yard touchdown pass that capped an eight-play, 79-yard scoring drive. A field goal by Virginia Tech's Chris Hazley just before halftime cut Stanford's lead to 13-12 at the break.

The second half belonged to the Cardinal, as Stanford scored on its first four possessions on its way to its eighth consecutive victory. Owen Marecic opened the second half scoring spree with a one-yard run at the 8:47 mark of the third quarter to give Stanford a 19-12 lead.

Luck then hit Fleener for touchdowns of 41, 58 and 38 yards, securing Stanford's first bowl victory since 1996.

Stanford's defense, behind a 12-tackle effort from linebacker Shayne Skov, limited a strong Hokies running game to just 66 yards.

It was the final game for Stanford head coach Jim Harbaugh, who compiled a 29-21 in four seasons at the helm of the Cardinal program. With the win, Stanford became the first FBS team to win 12 games four years after losing 11 contests.

## 2012 Fiesta Bowl Oklahoma State 41, Stanford 38 (OT) January 3, 2012 • Glendale, Ariz.

	1	2	3	4	OT	Final
Stanford	7	14	7	10	0	38
Oklahoma State	0	21	3	14	3	41

In the most anticipated postseason game outside of the BCS National Championship Game, third-ranked Oklahoma State dealt fourth-ranked Stanford a heartbreaking 41-38 overtime loss in a wildly entertaining Tostitos Fiesta Bowl in Glendale, Ariz.

Quinn Sharp's 22-yard field goal in overtime gave the Cowboys its first BCS title, only after Stanford kicker Jordan Williamson misfired on two critical field goal attempts, one at the end of regulation and the other in overtime.

Quarterbacks Andrew Luck and Brandon Weeden each threw for over 300 yards while Stanford running back Stepfan Taylor ran for a career -high 177 yards on 35 carries.

Two-time Biletnikoff Award winner Justin Blackman caught eight passes for 186 yards, including touchdowns of 43, 67 and 17 yards.

Luck was especially brilliant in his final game in a Stanford uniform, completing 27 of 31 passes for 347 yards and two touchdowns, including a 53-yard bomb to Ty Montgomery that accounted for the game's first touchdown.

Stanford compiled 590 yards in total offense, compared to 412 for Oklahoma State, and held the Cowboys to just 13 yards rushing.

The Cardinal never trailed in the game until Sharp made the game-winning field goal that left Stanford crestfallen.

The two teams combined for 24 points in a wild fourth quarter.

Taylor's one-yard touchdown run with 4:34 left capped a 13play, 69-yard scoring drive that gave the Cardinal a short-lived 38-31 lead.

Weeden and the Cowboys marched 67-yards in nine plays and tied the game when Joseph Randall carried over from four yards out with 2:35 left.

Luck then drove the Cardinal down to the Cowboys 23-yard line, setting up a potential game-winning field goal with :03 remaining.

However, Williamson's attempt missed badly, sending the game into overtime. Stanford had the first crack in overtime, but Williamson misfired on a 43-yard attempt.

## 2013 Rose Bowl Game Stanford 20, Wisconsin 14 January 1, 2013 • Pasadena, Calif.

	1	2	3	4	Final
Wisconsin	0	14	0	0	14
Stanford	14	3	0	3	20

Stanford finished a 12-2 campaign with a 20-14 victory over Wisconsin in the 99th Rose Bowl Game. In a defense-dominated second half, Usua Amanam stopped Wisconsin's final drive with an interception near midfield with 2:30 to play to seal the program's first Rose Bowl victory in 40 years.

Stepfan Taylor rushed for 89 yards and an early touchdown, while Kevin Hogan passed for 123 yards, but Stanford won the game with a shutdown effort by its defense, which held Wisconsin scoreless with just 82 yards after halftime.

Kelsey Young took his only carry 16 yards for a score on Stanford's opening possession, and Taylor scored on the second drive after a big catch by Zach Ertz. Wisconsin kept the Cardinal out of the end zone for the final 51 minutes, but Stanford's defense didn't need any more help in the Cardinal's eighth straight victory to end the campaign.

Following Taylor's 3-yard touchdown run just eight and a half minutes in to give the Cardinal a 14-0 lead, Wisconsin briefly got going only to be turned back by Stanford's defense with a goal line stand from its 1-yard line.

Montee Ball had an 11-yard touchdown run midway through the second quarter and, following a Stanford field goal, the Badgers cut the deficit to 17-14 on Jordan Fredrick's short touchdown catch just 19 seconds before the break.

Wisconsin would get no closer as Stanford celebrated in front of 93,359 fans.





## 2014 Rose Bowl Game Michigan State 24, Stanford 20 January 1, 2014 • Pasadena, Calif.

	1	2	3	4	Final
Michigan State	0	14	3	7	24
Stanford	10	7	0	3	20

Stanford took a 10-0 lead after the first quarter, but could not hold on as Michigan State came back for a 24-20 victory in the 100th Rose Bowl Game.

Tyler Gaffney ran for 91 yards and an early touchdown for Stanford, and linebacker Kevin Anderson returned an interception 40 yards for a score late in the first half.

Kevin Hogan threw for 143 yards on 10 of 18 passing, including a 51-yard connection to Devon Cajuste in the third quarter and a 43-yard strike to Michael Rector in the first.

Ed Reynolds led the defense with 10 tackles and Shayne Skov had a sack and three tackles for loss. But Michigan State's Connor Cook passed for a career-high 332 yards on 22 of 36 passing.

Cook's connection with Tony Lippett in the fourth quarter proved to be the difference.

The tie-breaking pass came from 25-yards out and Stanford could not muster a comeback of its own, despite a late field goal from Jordan Williamson.

The Spartan's defense ended it by stopping the Pac-12 champion Cardinal on fourth-and-1 with 1:46 to play, stuffing a run play up the middle.

A mere 112 years after the game considered the first Rose Bowl was played in a park elsewhere in Pasadena, Stanford and Michigan State engaged in an old-fashioned slugfest in the venerable stadium that later hosted the BCS title game.

Stanford fell to 54-13 over the last five seasons, including four straight appearances in BCS bowl games.

## 2014 Foster Farms Bowl Stanford 45, Maryland 21 December 30, 2014 • Santa Clara, Calif.

	1	2	3	4	Final
Maryland	0	7	0	14	21
Stanford	7	21	7	10	45

Kevin Hogan threw for 189 yards and two touchdowns, Remound Wright ran for three short scores, and Stanford overwhelmed Maryland, 45-21, in the Foster Farms Bowl.

On a chilly, windy night in Silicon Valley, Stanford blew past the Terrapins with a complete performance. They outgained Maryland 414 to 222 yards and looked right at home at Levi's Stadium, about 11 miles from campus.

It was the most points scored in a bowl game in Stanford history. Stanford denied Maryland its first postseason win since 2010.

Hogan, named the game's most valuable offensive player, completed 14 of 20 passes. Wright tied the bowl record for touchdowns rushing, and Stanford's smothering defense did the rest.

Ten receivers caught passes, with Devon Cajuste (four receptions for 47 yards and two touchdowns) and tight end Austin Hooper (five receptions for 71 yards) leading the way.

Christian McCaffrey had 138 all-purpose yards and Ricky Seale ran for his first career touchdown -- a 1-yard plunge that put Stanford up 42-7 early in the fourth.

Maryland quarterback C.J. Brown moved the offense early, although he was sacked six times. Brown finished 15-for-27 passing for 205 yards and one interception and ran for a late touchdown.

Diggs caught 10 passes for 138 yards, Wes Brown ran for a short touchdown early in the second quarter and William Likely returned a kickoff 100 yards for a score in the fourth after the game had become a rout.

James Vaughters had five tackles, three of which were quarterback sacks, to earn defensive MVP honors.

## 2016 Rose Bowl Game Stanford 45, Iowa 16 January 1, 2016 • Pasadena, Calif.

	1	2	3	4	Final
Stanford	21	14	3	7	45
lowa	0	0	3	13	16

The first time Christian McCaffrey touched the ball in the 102nd Rose Bowl, he took it 75 yards for a spectacular touchdown. A few hundred yards later, Stanford's star had smashed the oldest bowl game's record for all-purpose yards while leading the Cardinal to a blowout win over Iowa.

McCaffrey caught a touchdown pass on the opening snap and returned a punt 63 yards for another score while racking up 368 all-purpose yards, propelling No. 5 Stanford to a 45-16 victory over the sixth-ranked Hawkeyes.

McCaffrey was sublime in his Rose Bowl debut, breaking the all-purpose yards record set by Wisconsin's Jared Abbrederis in 2012. The speedy running back turned in one of the most dynamic performances in the Rose Bowl's lengthy history.

The world was wide awake to see McCaffrey in Pasadena -- and he scored 11 seconds in. Hogan's throw to McCaffrey was the second-longest touchdown pass in Rose Bowl history and the longest play given up all season by the stingy Iowa defense.

McCaffrey finished with 172 yards rushing, 105 yards receiving and 91 on kick returns, putting an appropriate cap on the season in which he set the NCAA record for all-purpose yards. He also became the first player ever to rack up more than 100 yards rushing and 100 yards receiving in a Rose Bowl — and he even became the single-season rushing leader in Stanford history with 2,109 yards on the ground.

With a powerful offensive line and a sturdy defense, Stanford ruined the first Rose Bowl in 25 years for the Hawkeyes, who followed up their remarkable 12-0 regular season with two postseason losses.

C.J. Beathard passed for 239 yards and two fourth-quarter touchdowns for the Hawkeyes, whose thousands of fans proudly filled the venerable stadium with old gold and black. The faithful had painfully little to cheer after Iowa fell behind on the first snap, putting a daylong damper on Kirk Ferentz's first Rose Bowl after 17 years as a head coach.

The Cardinal had the highest-scoring first quarter and first half in the Rose Bowl's lengthy history. After McCaffrey's opening touchdown, Hogan rushed for an 8-yard score and Quenton Meeks returned an interception 66 yards for another touchdown in the first 11 minutes.

lowa had never trailed by more than seven points at any point in its magical season, which included the first 12-0 start in school history before a narrow loss to Michigan State in the Big Ten title game. But the rout was really on after McCaffrey made his 63-yard touchdown return in the opening minute of the second, juking lowa linebacker Josey Jewell on the way.

Stanford even got creative -- or cruel, depending on your perspective. Hogan appeared to fake a fumbled handoff to McCaffrey in the second quarter before popping up and throwing to an untouched Michael Rector for a 31-yard score, making it 35-0 at halftime.





## 2016 Sun Bowl Stanford 25, North Carolina 23 December 30, 2016 • El Paso, Texas

	1	2	3	4	Final
Stanford	7	6	3	9	25
North Carolina	7	0	10	6	23

Stanford got its usual dual-threat, standout performance from its running back, but this time it wasn't Christian McCaffrey.

Bryce Love took over for the absent McCaffrey in the backfield, running for 119 yards and catching a 49-yard touchdown pass to help No. 16 Stanford beat North Carolina, 25-23, in the Sun Bowl.

Stanford held on after North Carolina pulled within two with 25 seconds left on Mitch Trubisky's two-yard pass to Bug Howard, sacking Trubisky on the two-point conversion try.

Stanford took a 25-17 lead on Conrad Ukropina's 27-yard field goal with 3:23 left. North Carolina was forced to punt on its next series, but used two timeouts to get the ball back.

After taking over at their own 3, the Tar Heels drove 97 yards in 10 plays. Completing passes of 44 and 27 yards, Trubisky capped the 1:11 drive with the two-yard touchdown pass to Howard.

Stanford then sacked Trubisky on the two-point try, a rush led by Solomon Thomas forcing the quarterback to retreat before being taken down. Thomas was selected the game's MVP.

Stanford safety Dallas Lloyd intercepted two of Trubisky's passes, returning the second 19 yards for a touchdown to give Stanford a 22-17 lead early in the fourth quarter.

Starting quarterback Keller Chryst left with a knee injury in the second quarter, forcing backup Ryan Burns into the game. At that point, they were without their top two backfield weapons.

Ukropina kicked four field goals to tie a Sun Bowl record and was named the game's Most Valuable Special Teams Player. He also set a Stanford record for field goals in a season with 22. He set the record with his second-quarter kick, then added two more.

## 2017 Alamo Bowl TCU 39, Stanford 37 December 28, 2017 • San Antonio, Texas

	1	2	3	4	Final
Stanford	14	7	10	6	37
TCU	3	7	13	16	39

TCU rallied from 21-3 down to beat Stanford, 39-37, behind Kenny Hill, who passed for two touchdowns, ran for another, and even caught one. Cole Bunce kicked the winning 33-yard field goal with just over three minutes left after Stanford had retaken the lead.

Bryce Love rushed for 145 yards for Stanford, including a 69-yard touchdown run in the third quarter. K.J. Costello threw three touchdown passes to JJ Arcega-Whiteside, the last one giving Stanford a 37-36 lead.

Love finished with the season with 2,118 yards rushing, setting a Stanford single-season record.

Hill scored the Horned Frogs' first touchdown on a 6-yard scramble. His 27-yard touchdown catch on a throw from receiver Desmon White capped TCU's first drive of the second half.

Hill added a 93-yard touchdown pass to Jalen Reagor in the fourth quarter.

Hill completed three passes on TCU's winning drive. The Horned Frogs sealed the victory with an interception by Innis Gaines with 2:01 left.

After pinning TCU deep, Hill found Reagor for the long touchdown pass early in the fourth quarter. White, who earlier had a costly fumble, then gave TCU its first lead with a punt return touchdown.

## 2018 Sun Bowl Stanford 14, Pitt 13 December 31, 2018 • El Paso, Texas

	1	2	3	4	Final
Stanford	0	7	0	7	14
Pitt	0	10	3	0	13

Cameron Scarlett scored on a 1-yard run and recovered a fumble in the end zone for a second score to lead Stanford to a 14-13 victory against Pittsburgh in the Sun Bowl.

The Cardinal finished on a four-game winning streak, much the same way it did two years ago when Stanford won the Sun Bowl for a season-ending six-game streak. Making a school-record 10th straight postseason appearance, Stanford has won four of its last five bowl games, with two of those victories coming in the Sun Bowl.

Stanford struggled offensively throughout the game but was playing without five starters: tailback Bryce Love, receiver Trenton Irwin, tight end Kaden Smith, left tackle Walker Little and right guard Nate Herbig.

In fact, the Cardinal did not score in the first quarter, representing its first scoreless quarter of play in a bowl game since being shut out in the third quarter of the 2014 Rose Bowl Game against Michigan State.

Scarlet finished with 91 yards on 21 carries while filling in for Love, who missed the game due to injury. Scarlett was honored as the C.M. Hendricks Most Valuable Player, while on the defensive side, Thomas Booker was recognized as the Jimmy Rogers, Jr. Most Valuable Lineman.

The Cardinal was 0 for 8 on third downs before K.J. Costello hit JJ Arcega-Whiteside for a 12-yard completion. A 49-yard pass to Arcega-Whiteside followed, and Scarlett recovered Costello's fumble for the go-ahead score on the next play with 11:28 left.

Pitt, which had a 10-7 halftime lead and was up 13-7 early in the fourth quarter, was led by tailback Darrin Hall, who had 16 carries for 123 yards and a score.



## **STANFORD** VS. AP TOP 25



Season	Opponent (Rank)	Date	Result	Score
1936	USC (6)		L	7-14
	Washington (6)		T	14-14
	California (2)		L	0-13
1938	at California (9)		L	0-6
1020	Dartmouth (13)		W	23-13
1939	at USC (4) at Washington State (19)		L W	<u>0-33</u> 26-14
1940	USC (17)		W	21-17
	Washington (11)		W	20-10
	Oregon State (19)		W	28-14
	vs. Nebraska (7) [Rose Bowl]		W	21-13
1942	UCLA (11)		L	7-21
1946	at UCLA (5)		L	6-26
1947	UCLA (19)		L	6-39
	at USC (5)		L	0-14
	California (9)		_ <u>L</u>	18-21
1948	vs. Army (4)		L	0-43
1949	at California (4) UCLA (18)		L	6-7 7-14
1343	at USC (12)		W	34-13
	California (3)		Ľ	14-33
1950	Army (3)		L	0-7
	at California (4)		T	7-7
1951	Washington State (16)		W	21-13
	at USC (6)		W	27-20
	California (19)		L	7-20
	vs. Illinois (4)		L	7-40
1952	at Washington State (15)		W	14-13
	at UCLA (10)		L	14-24
1052	USC (6)		L	7-54
1953	UCLA (4) at USC (17)		W	21-20 20-23
1954	at Oregon (16)		W	18-13
1334	Navy (19)		Ľ	0-25
	at UCLA (3)		Ĺ	0-72
	USC (10)		L	7-21
1955	Ohio State (8)		W	6-0
	UCLA (9)		L	13-21
	at USC (16)		W	28-20
1956	Michigan State (3)		L	7-21
	at Ohio State (4)		L	20-32
	USC (6) Oregon State (14)		W L	27-19 19-20
1957	UCLA (15)		W	20-6
1331	Oregon (15)		Ľ	26-27
1958	at California (19)		L	15-16
1959	at Wisconsin (8)		L	14-16
	at USC (5)		L	28-30
1960	Washington (12)		L	10-29
	at UCLA (19)		L	8-26
1961	at Michigan State (6)		L_	3-31
1962	Michigan State (6)		W	16-13
	Washington (9) USC (2)		L L	0-14
1964	at Notre Dame (2)		Ŀ	14-39 6-28
1304	at Oregon (7)		W	10-8
1965	at USC (6)		L	0-14
	UCLA (7)		L	13-30
1966	USC (5)		L	7-21
	at UCLA (8)		L	0-10
1967	at USC (1)		L	0-30
	UCLA (3)		L	16-21
1968	USC (2)		L	24-27
1000	California (18)		W L	20-0
1969	at Purdue (8) at USC (4)		L	35-36 24-26
	UCLA (6)		T	20-20
	Air Force (20)		W	47-34
1970	at Arkansas (4)		W	34-28
	USC (4)		W	24-14
	at UCLA (16)		W	9-7
	at Air Force (13)		L	14-31
	vs. Ohio State (2)		W	27-17

1971	Duke (19)		L	3-9
1311	at Washington (11)		W	17-6
	vs. Michigan (4)		W	13-12
1972	West Virginia (20)		W	41-35
	USC (1)		L	21-30
	Washington (12)		W	24-0
1070	at UCLA (8)		<u>L</u>	23-28
1973	Penn State (7)	Sept. 15	L L	6-20 10-47
	at Michigan (5) UCLA (15)	Sept. 22 Oct. 13	L	13-59
	at USC (8)	Nov. 10	Ĺ	26-27
1974	at Penn State (8)	Sept. 13	L	20-24
	Michigan (4)	Oct. 5	L	16-27
	USC (11)	Nov. 9	L	10-34
	at California (19)	Nov. 23	W	22-20
1975	at Penn State (10)	Sept. 13	L	14-34
	at Michigan (2)	Sept. 20	T W	19-19 13-10
	at USC (9) California (13)	Nov. 8 Nov. 22	L	15-48
1976	at Penn State (10)	Sept. 11	Ĺ	12-15
	at Michigan (1)	Sept. 18	L	0-51
	at UCLA (5)	Oct. 9	L	20-38
	USC (4)	Nov. 6	L	24-48
1977	at Colorado (12)	Sept. 10	L	21-27
1070	at USC (16)	Nov. 5	<u> </u>	0-49
1978	Oklahoma (4)	Sept. 9	L	29-35
	at UCLA (16) USC (6)	Oct. 7 Nov. 4	L L	26-27 7-13
	vs. Georgia (11)	Dec. 31	W	25-22
1979	at USC (1)	Oct. 13	T	21-21
1980	at Oklahoma (4)	Sept. 27	W	31-14
	at UCLA (5)	Oct. 11	L	21-35
	USC (4)	Nov. 8	L	9-34
1981	Ohio State (8)	Sept. 26	L	19-24
	UCLA (17)	Oct. 10	W	26-23
	at USC (7) Arizona State (17)	Oct. 17 Oct. 24	L L	17-25 36-62
	at Washington (18)	Oct. 24 Oct. 31	Ĺ	31-42
1982	at Ohio State (13)	Sept. 25	W	23-20
	at Arizona State (11)	Oct. 9	L	17-21
	USC (14)	Oct. 16	L	21-41
	Washington (2)	Oct. 30	W	43-31
	at UCLA (12)	Nov. 13	_L_	35-38
1983	Oklahoma (2)	Sept. 10	L	14-27
	at Arizona State (20) at Washington (17)	Oct. 1 Oct. 15	L L	11-29 15-32
	Arizona (19)	Oct. 22	W	31-22
1984	at Oklahoma (16)	Sept. 8	L	7-19
	at UCLA (17)	Oct. 6	W	23-21
	Washington (2)	Oct. 13	L	15-37
	USC (18)	Nov. 3	L	11-20
1986	Washington (12)	Oct. 11	L	14-24
	at UCLA (12) Arizona (12) [Tokyo, Japan]	Nov. 8 Nov. 29	W	28-23 29-24
1987	at Washington (13)	Sept. 5	L	21-31
1301	UCLA (11)	Oct. 3	Ĺ	0-49
1988	USC (6)	Sept. 10	L	20-24
	at Notre Dame (5)	Oct. 1	L	14-42
	at UCLA (6)	Nov. 12	L	17-27
1989	at Arizona (18)	Sept. 2	L	3-19
	Oregon (22)	Sept. 23	W	18-17
	Notre Dame (1)	Oct. 7	L	17-27
	at Washington State at USC (10)	Oct. 14 Oct. 28	L L	13-31 <u>0-19</u>
1990	at Colorado (6)	Sept. 6	Ĺ	17-21
2000	at Notre Dame (1)	Oct. 6	W	36-31
	USC (16)	Oct. 13	L	22-37
	Washington (13)	Oct. 20	L	16-52
	at Oregon (25)	Oct. 27	L	0-31
1991	Washington (4)	Sept. 7	L	7-42
	Colorado (17)	Sept. 28	W	28-21
	Notre Dame (8)	Oct. 5	L	26-42
	UCLA (22) California (6)	Nov. 9 Nov. 23	W	27-10 38-21
	Camornia (0)	1107. 23	V V	38-21

1002	vs. Toyos ARM /7\ [Digskin Classis]	Aug 20		7 10
1992	vs. Texas A&M (7) [Pigskin Classic] at Notre Dame (6)	Aug. 26 Oct. 3	L W	7-10 33-16
	at UCLA (19)	Oct. 10	W	19-7
	at Washington (2)	Oct. 31	L	7-41
	USC (11)	Nov. 7	W	23-9
	Washington State (21)	Nov. 14	W	40-3
	vs. Penn State (21)	Jan. 1	W	24-3
1993	at Washington (12)	Sept. 4	L W	14-31
	Colorado (7) Notre Dame (4)	Sept. 18 Oct. 2	VV L	41-37 20-48
	at Arizona (11)	Oct. 16	Ĺ	24-27
1994	Arizona (8)	Sept. 24	L	10-34
	at Notre Dame (8)	Oct. 1	L	15-34
	Washington (12)	Nov. 5	W	46-28
	Oregon (15)	Nov. 12	L_	21-55
1995	at Oregon (12)	Sept. 23	W	28-21
	Washington (24) at USC (14)	Oct. 14 Nov. 4	L L	28-38 30-31
1996	at Washington (18)	Oct. 6	Ĺ	6-27
2000	Arizona State (4)	Oct. 26	L	9-41
1997	at North Carolina (7)	Sept. 13	L	17-28
	UCLA (12)	Nov. 1	L	7-27
	at Washington State (14)	Nov. 15	_ <u>L</u>	28-38
1998	Arizona (21)	Sept. 12	L	14-31
	at Oregon (20) at Notre Dame (23)	Sept. 26 Oct. 3	L L	28-63 17-35
	at UCLA (2)	Oct. 31	L	24-28
1999	at Arizona (19)	Sept. 18	W	50-22
2000	UCLA (18)	Sept. 25	W	42-32
	vs. Wisconsin (4) [Rose Bowl]	Jan. 1	L	9-17
2000	Texas (5)	Sept. 16	W	27-24
	at Notre Dame (25)	Oct. 7	L	14-20
	at Oregon State (23)	Oct. 14	L L	6-38 28-31
2001	Washington (9) at Oregon (5)	Oct. 28 Oct. 20	W	49-42
2001	UCLA (4)	Oct. 27	W	38-28
	at Washington (11)	Nov. 3	L	28-42
2002	at Notre Dame (9)	Oct. 5	L	7-31
	Washington State (12)	Oct. 12	L	11-36
	at Oregon (19)	Nov. 2	L	14-41
2003	USC (10) at Washington (18)	Nov. 9 Sept. 27	_ <u>L</u>	17-49 17-28
2003	at USC (9)	Oct. 11	Ĺ	21-44
	Washington State (6)	Oct. 18	Ĺ	14-24
2004	USC (1)	Sept. 25	L	28-31
	at Arizona State (23)	Nov. 6	L	31-34
	at California (4)	Nov. 20	_ <u>L</u>	6-41
2005	UCLA (8) [OT]	Oct. 29	L	27-30
2006	at USC (1) at Oregon (21)	Nov. 5 Sept. 2	<u>L</u> L	21-51 10-48
2000	at Notre Dame (12)	Oct. 7	L	10-48
	USC (9)	Nov. 4	Ĺ	0-42
	at California (21)	Dec. 2	L	17-26
2007	UCLA (14)	Sept. 1	L	17-45
	Oregon (13)	Sept. 22	L	31-55
	Arizona State (23)	Sept. 29	L	3-41
2000	at USC (2) at Arizona State (15)	Oct. 6	W_ L	24-23
2008	USC (6)	Sept. 6 Nov. 15	L	17-41 23-45
2009	Washington (24)	Sept. 26	W	34-14
	Oregon (7)	Nov. 7	W	52-41
	USC (11)	Nov. 14	W	55-21
2010	at Oregon (4)	Oct. 2	L	31-52
	Arizona (13)	Nov. 6	W	42-17
2011	vs. Virginia Tech (12) [Orange Bowl]		W	40-12
2011	Washington (22) at USC (20)	Oct. 22 Oct. 29	W	65-21 56-48
	Oregon (6)	Nov. 12	L	56-48 30-53
	Notre Dame (22)	Nov. 12	W	28-14
	vs. Ok-State (3) [Fiesta Bowl] [OT]		L	38-41



## **STANFORD** VS. AP TOP 25



2012	USC (2)	Sept. 15	W	21-14
	at Notre Dame (7)	Oct. 13	L	13-20
	Oregon State (13)	Nov. 10	W	27-23
	at Oregon (1) [OT]	Nov. 17	W	17-14
	at UCLA (15)	Nov. 24	W	35-17
	UCLA (17) [Pac-12]	Nov. 30	W	27-24
2013	Arizona State (23)	Sept. 21	W	42-28
	Washington (15)	Oct. 5	W	31-28
	UCLA (9)	Oct. 19	W	24-10
	Oregon (2)	Nov. 7	W	26-20
	Notre Dame (25)	Nov. 30	W	27-20
	at Arizona State (11) [Pac-12]	Dec. 7	W	38-14
	vs. Michigan State (4) [Rose Bowl]	Jan. 1	L	20-24
2014	USC (14)	Sept. 6	L	10-13
	at Notre Dame (9)	Oct. 4	L	14-17
	at Arizona State (17)	Oct. 18	L	10-26
	at Oregon (4)	Nov. 1	L	16-45
	Utah (25) [OT]	Nov. 15	Ĺ	17-20
	at UCLA (9)	Nov. 28	W	31-10
2015	at USC (6)	Sept. 12	W	41-31
2010	UCLA (18)	Oct. 15	W	56-35
	Notre Dame (4)	Nov. 28	W	38-36
	vs. USC (24) [Pac-12]	Dec. 5	W	41-22
	vs. Iowa (6) [Rose Bowl]	Jan. 1	W	45-16
2016	at Washington (10)	Sept. 30	Ĺ	6-44
2017	at USC (6)	Sept. 9	ī	24-42
2011	at Utah (20)	Oct. 8	W	23-20
	at Washington State (25)	Nov. 4	Ľ	21-24
	Washington (9)	Nov. 10	W	30-22
	Notre Dame (9)	Nov. 25	W	38-20
	vs. USC (11) [Pac-12]	Dec. 1	Ľ	28-31
	vs. TCU (13) [Alamo Bowl]	Dec. 28	Ĺ	37-39
2018	USC (17)	Sept. 8	W	17-3
2010	at Oregon (20) [OT]	Sept. 22	W	38-31
	at Notre Dame (8)	Sept. 22	L	17-38
	Washington State (14)	Oct. 27	Ĺ	38-41
2019	at UCF (17)	Sept. 14	ī	27-45
2013	Oregon (16)	Sept. 14 Sept. 21	Ĺ	6-21
	Washington (15)	Oct. 5	W	23-13
	Notre Dame (15)	Nov. 30	L	24-45
2020	at Oregon (12)	Nov. 7	Ĺ	14-35
2020	at Washington (23)	Dec. 5	W	31-26
2021	at USC (14)	Sept. 11	W	42-28
2021	UCLA (24)	Sept. 11	L	24-35
	Oregon (3) [OT]	Oct. 2	W	31-24
	at Arizona State (22)	Oct. 2	L	10-28
	Notre Dame (5)	Nov. 27	L	14-45

## STANFORD VS. RANKED OPPONENTS

Overall record	92-167-5 (.358)
Home	50-75-2 (.402)
Away	33-84-3 (.288)
Neutral (includes bowls)	

## **Bowl Game Records**

Rushing Attempts	35 • Stepfan Taylor vs. Oklahoma State • 2012 Fiesta Bowl
Rushing Yards	vs. Okianoma State • 2012 Fiesta Bowl177 • Stepfan Taylor
-	vs. Oklahoma State • 2012 Fiesta Bowl
-	3 • Remound Wright vs. Maryland • 2014 Foster Farms Bowl
Longest Rush	69 • Bryce Love vs. TCU • 2017 Alamo Bowl
Pass Attempts	44 • Don Bunce
Pace Completions	vs. Michigan • 1972 Rose Bowl 27 • Andrew Luck
	vs. Oklahoma State • 2012 Fiesta Bowl
Consecutive Pass Comp	oletions
Passing Yards	vs. Oklahoma State • 2012 Fiesta Bowl 347 • Andrew Luck
Passes Intercented	vs. Oklahoma State • 2012 Fiesta Bowl
	vs. TCU • 2017 Alamo Bowl 4 • Andrew Luck
	vs. Virginia Tech • 2011 Orange Rowl
Completion Percentage	
	vs. Oklahoma State • 2012 Fiesta Rowl
Longest Pass	75 • Kevin Hogan to Christian McCaffrey
Pocontions	vs. Iowa • 2016 Rose Bowl 8 (112 yards) • John Winesberry
кесерионз	vs. Michigan • 1972 Rose Bowl
Receiving Yards	173 • Coby Fleener
· ·	vs. Virginia Tech • 2011 Orange Bowl
Touchdown Receptions	3 (2) • last by JJ Arcega-Whiteside
Langest Decention	vs. TCU • 2017 Alamo Bowl 75 • Kevin Hogan to Christian McCaffrey
Longest Reception	vs. Iowa • 2016 Rose Bowl
All-Purpose Yards	
·	vs. Iowa • 2016 Rose Bowl
	[fourth-most ever in NCAA bowl game]
Points	18 (4) • last by JJ Arcega-Whiteside vs. TCU • 2017 Alamo Bowl
Touchdowns	
	vs. TCU • 2017 Alamo Bowl
Kicking Points	13 • Conrad Ukropina
	vs. North Carolina • 2016 Sun Bowl
Extra Points	6 (2) • last Conrad Ukropina vs. lowa • 2016 Rose Bowl
Field Goals	vs. Iowa • 2016 Rose Bowl
ricia doalo	vs. North Carolina • 2016 Sun Bowl
Longest Field Goal	48 • Steve Horowitz
	vs. Ohio State • 1971 Rose Bowl
Tackles	22 • Gordy Ceresino
[tied	vs. LSU • 1977 Sun Bowl for third-most ever in NCAA bowl game]
Solo Tackles	
	vs. LSU • 1977 Sun Bowl
Sacks	4 • Shayne Skov
F	vs. Virginia Tech • 2010 Orange Bowl
	for sixth-most ever in NCAA bowl game] 7 • vs. Oklahoma State • 2012 Fiesta Bowl
	0 • vs. Oklahoma State • 2012 Fiesta Bowl
Rushing Yards	. 257 • vs. Michigan State • 1996 Sun Bowl
Rushing Touchdowns	4 • vs. Maryland • 2014 Foster Farms Bowl
Pass Attempts	
	7 • vs. Oklahoma State • 2012 Fiesta Bowl (27-31) • vs. Oklahoma State • 2012 Fiesta Bowl
	7 • vs. Oklahoma State • 2012 Fiesta Bowl
	5 • vs. Notre Dame • 1925 Rose Bowl
Touchdown Passes	4 • vs. Virginia Tech • 2011 Orange Bowl
Total Yards Gained 59	0 • vs. Oklahoma State • 2012 Fiesta Bowl
	45 (2) • last vs. Iowa • 2016 Rose Bowl
rewest Points Allowed.	.0 (2) • last vs. Michigan State • 1996 Sun Bowl



## **STANFORD NATIONAL AWARDS**



## Heisman Trophy (1)

1970 Jim Plunkett • QB

## Heisman Trophy Finalists (10)

1940	Frankie Albert • QB	4th
1941	Frankie Albert • QB	3rd
1951	Bill McColl • E	4th
1970	Jim Plunkett • QB	1st
1982	John Elway • QB	2nd
2009	Toby Gerhart • RB	2nd
2010	Andrew Luck • QB	2nd
2011	Andrew Luck • QB	2nd
2015	Christian McCaffrey • RB	2nd
2017	Bryce Love • RB	2nd

#### AFCA Coach of the Year (2)

1940 Clark Shaughnessy 1951 Chuck Taylor

## Bobby Dodd Coach of the Year (1)

2017 David Shaw

## AP Player of the Year (1)

2015 Christian McCaffrey • RB

## Walter Camp Award (2)

1970 Jim Plunkett • QB 2011 Andrew Luck • QB

## Maxwell Award (2)

1970 Jim Plunkett • QB 2011 Andrew Luck • QB

## Lombardi Award (1)

2017 Bryce Love • RB

## Outland Trophy (1)

2015 Joshua Garnett • OG

## Johnny Unitas Golden Arm Award (1)

2011 Andrew Luck • QB

## Manning Award (1)

2011 Andrew Luck • QB

## Doak Walker Award (2)

2009 Toby Gerhart • RB 2017 Bryce Love • RB

## Biletnikoff Award (1)

.999 Troy Walters • WR

## Paul Hornung Award (2)

2010 Owen Marecic • FB/LB 2015 Christian McCaffrey • RB

## Pop Warner National College Football Award (1)

2014 Jordan Richards

## Pop Warner Trophy (13)

. •p	
1950	Russ Pomeroy
1953	Bobby Garrett
1959	Chris Burford
1969	Don Parish
1970	Jim Plunkett
1971	Jeff Siemon
1977	Guy Benjamin
1980	Ken Margerum
1982	John Elway
1986	David Wyman
1991	Tommy Vardell
1992	Glyn Milburn
1994	Steve Stenstrom

## Wuerffel Trophy (1)

2021 Isaiah Sanders

## Rose Bowl Hall of Fame (6)

	Rose Bowl	Inducted
Jim Plunkett • QB	1970	1989
Bob Reynolds • T	1933-35	1990
Ernie Nevers • RB	1925	1991
Frankie Albert • QB	1941	1992
Ted Shipkey • End	1925, 1927	1995
John Ralston • Coach	1970-71	1996

## National Football Foundation Scholar-Athletes (14)

1967	John Root
1970	John Sande III
1976	Duncan McColl
1980	Milt McColl
1981	Darrin Nelson
1983	John Bergren
1992	Glyn Milburn
1994	Justin Armour
1995	David Walker
1997	Damon Dunn
2010	Owen Marecic
2014	Jordan Richards
2019	Casey Toohill
2021	Thomas Booker

## NCAA Postgraduate Scholarship (22)

1900	Jue Meal
1966	Terry DeSylvia
1968	John Root
1971	John Sande III
1972	Jackie Brown
1974	Randall Poltl
1975	Keith Rowen
1976	Gerald Wilson
1977	Duncan McColl
1981	Milton McColl
1984	John Bergren
1985	Scott Carpenter
1986	Matthew Soderlund
1987	Brian Morris
1988	Douglas Robison
1994	Stephen Stenstrom
1995	David Walker
1996	Eric Abrams
	David Walker
1997	Marlon Evans
	Damon Dunn
2010	Chase Beeler

## Rhodes Scholar (1)

1992 Cory Booker • TE

## CoSIDA Academic All-American of the Year (3)

1991	Tommy Vardell • RB
2011	Andrew Luck • QB
2016	Christian McCaffrey • RE

## CoSIDA Academic All-America First Team (27)

1970	John Sande • C
	Terry Ewing • DB
1975	Don Stevenson • RB
1976	Don Stevenson • RB
1977	Guy Benjamin • QB
1978	Vince Mulroy • WR
	Jim Stephens • OG
1979	Pat Bowe • TE
	Milt McColl • LB
	Joe St. Geme • DB
1981	John Bergren • DL
	Darrin Nelson • RB
1982	John Bergren • DL
1983	John Bergren • DL
1985	Matt Soderlund • LB
1987	Brad Muster • RB
1990	Ed McCaffrey • WR
1991	Tommy Vardell • RB
1994	Justin Armour • WR
1999	Troy Walters • WR
2010	Chase Beeler • OL
2011	Andrew Luck • QB
2015	Christian McCaffrey • RB
2016	Christian McCaffrey • RB
2020	Thomas Booker • DE
2021	Thomas Booker • DE
	Noah Williams • S

## CoSIDA Academic All-America Second Team (29)

1966	Jack Root • FB
1970	Jackie R. Brown • RB
	Randy Vataha • WR
1973	Bruce Blackstone • OL
1974	Gordon Riegel • LB
	Keith Rowen • OL
1975	Ted Pappas • TE
1977	James Lofton • WR
1980	Duker Dapper • DL
	Milt McColl • LB
	Ken Margerum • WR
1982	Mike Dotterer • RB
1983	Eric Mullins • WR
	Rob Moore • RB
1984	Scott Carpenter • OL
	Emile Harry • WR
	Kevin Scott • DB
	Matt Soderlund • LB
1985	Craig Landis • DB
1990	Jon Volpe • RB
1994	Justin Armour • WR
2009	Ryan Whalen • WR
2010	Owen Marecic • FB/LB
2013	Jordan Richards • SS
2014	Henry Anderson • DE
2017	Jesse Burkett • C
	Harrison Phillips • DT
2020	Drew Dalman • C
	Jet Toner • K
	Noah Williams • DB

## CoSIDA Academic All-America Third Team (1)

1958 Joel Freis • E

• Academic All-American records unavailable before 1964.



## **STANFORD HONORS & AWARDS**



ι	Unanimous All-America (10)		
1	.935	Bobby Grayson • B	
1	.951	Bill McColl • E	
1	.980	Ken Margerum • WR	
1	.982	John Elway • QB	
2	2009	Toby Gerhart • RB	
2	2011	David DeCastro • OL	
2	2012	Zach Ertz • TE	
2	2013	David Yankey • OL	
2	2015	Joshua Garnett • OL	
-	017	Bryco Lovo - PR	

2015	Joshua Garnett • OL
2017	Bryce Love • RB
Consensus All	-America (37)
1924	Jim Lawson • E
1925	Ernie Nevers • B
1928	Seraphim Post • G
	Don Robesky • G
1932	Bill Corbus • G
1933	Bill Corbus • G
1934	Bobby Grayson • B
	Bob Reynolds • T
1935	Bobby Grayson • B
	James Moscrip • E
1940	Frank Albert • B
1941	Frank Albert • B
1942	Chuck Taylor • G
1950	Bill McColl • E
1951	Bill McColl • E
1956	John Brodie • QB
1970	Jim Plunkett • QB
1971	Jeff Siemon • LB
1974	Pat Donovan • DL
1977	Guy Benjamin • QB
1979	Ken Margerum • WR
1980	Ken Margerum • WR
1982	John Elway • QB
1986	Brad Muster • RB
1991	Bob Whitfield • OL
1999	Troy Walters • WR
2009	Toby Gerhart • RB
2010	Chase Beeler • C

## Stanford Athletics Hall of Fame

2011

2012

2013

2015

2017

David DeCastro • OL

Zach Ertz • TE

David Yankey • OL

Trent Murphy • LB

David Yankey • OL

Bryce Love • RB

Joshua Garnett • OL

Christian McCaffrey • AP

Ty Montgomery • KR/AP

Frank Albert '42 Frank Alustiza '36 Bruno Banducci '43 Benny Barnes '72 Guy Benjamin '78 John Brodie '57 Jackie Brown '72 George Buehler '69 Don Bunce '71 Chris Burford '60 Ernie Caddel '33 Gordy Ceresino '79 Jack Chapple '64 Toi Cook '87 Bill Corbus '34 Murray Cuddeback '25 Ed Cummings '62

Dud DeGroot '23

Steve Dils '78 Pat Donovan '75 John Elway '83 Chuck Evans '79 Skip Face '61 Hugh Gallarneau '41 Bob Garrett '54 Ron George '92 Bob Grayson '36 Bones Hamilton '36 Ray Handley '66 Walt Heinecke '30 Tony Hill '77 Biff Hoffman '29 Brian Holloway '81 Dick Horn '52 Dick Hyland '28 Alex Karakozoff '77 Gary Kerkorian '52 Gordon King '78 Pete Kmetovic '42 Jim Lawson '25 Pete Lazetich '72 Vic Lindskog '42 James Lofton '78 John Lvnch '93 Norm Manoogian '53 Ken Margerum '81 Ed McCaffrey '90 Bill McColl '52 Duncan McColl '77 Hal McCreery '28 Glyn Milburn '92 Phil Moffatt '32 Bob Moore '71 Sam Morley '53 Monk Moscrip '36 Wes Muller '36 Brad Muster '88 Darrin Nelson '82 Ernie Nevers '26 Dick Norman '60 Blaine Nye '68 Don Parish '70 John Paye '87 Jim Plunkett '71 Seraphim Post '29 John Ralston (head coach • 1963-71) Bob Reynolds '36 Don Robesky '29 Ken Rose '49

Harlow Rothert '31 John Sandee III '71

Clark Shaughnessy (head coach • 1940-41)

Harry Shipkey '25 Ted Shipkey '27 Jeff Siemon '72 Bob Sims '29 Malcolm Snider '69 Norm Standlee '41 Steve Stenstrom '95 Roger Stillwell '74

Chuck Taylor '43 (head coach • 1951-57)

Dink Templeton '21 Keith Topping '36 Tommy Vardell '92 Randy Vataha '71 Garin Veris '85

Bill Walsh (head coach • 1977-78, 1992-94) Glenn "Pop" Warner (head coach • 1924-32) Gene Washington '69 Bob Whitfield '93 Paul Wiggin '57 Kailee Wong '97 Dave Wyman '87

## College Football Hall of Fame

Inducted	Name	Record	Seasons
1951	Walter Camp	11-3-3	1892, 1894-95
1951	Fielding Yost	7-4-2	1900
1951	Andy Kerr	11-7-0	1922-23
1951	Pop Warner	71-17-8	1924-32
1968	Clark Shaughnessy	16-3-0	1940-41
1984	Chuck Taylor	40-29-2	1951-57
1992	John Ralston	55-36-3	1963-71
1951	Ernie Nevers	FB	1923-25
1955	Bobby Grayson	FB	1933-35
1956	Frank Albert	QB	1939-41
1957	Bill Corbus	G	1931-33
1961	Bob Reynolds	T	1933-35
1972	Bones Hamilton	HB	1933-35
1973	Bill McColl	Е	1949-51
1982	Hugh Gallarneau	FB	1938-40
1984	Chuck Taylor	G	1940-42
1985	Monk Moscrip	RB	1933-35
1986	John Brodie	QB	1954-56
1990	Jim Plunkett	QB	1968-70
1995	Chris Burford	E	1956-59
2000	John Elway	QB	1979-82
2005	Paul Wiggin	DT	1953-55
2006	Jeff Siemon	LB	1969-71
2009	Ken Margerum	WR	1977-80
2014	Darrin Nelson	HB	1977-78, 1980-81
2022	Andrew Luck	QB	2009-11

## Conference Player of the Year (3)

1977	Guy Benjamin • QB
1980	John Elway • QB
1982	John Elway • QB

## Conference Offensive Player of the Year (7)

1986	Brad Muster • FB
1999	Troy Walters • FL
2009	Toby Gerhart • RB
2010	Andrew Luck • QB
2011	Andrew Luck • QB
2015	Christian McCaffrey • RB
2017	Bryce Love • RB

## Conference Freshman Player of the Year (2)

2001	Teyo Johnson • WR
2017	Walker Little • OT

## Conference Coach of the Year (7)

	nee eouem or the re
1977	Bill Walsh
1995	Tyrone Willingham
1999	Tyrone Willingham
2011	David Shaw
2012	David Shaw
2015	David Shaw
2017	David Shaw

## Morris Trophy (6)

1999	Willie Howard • DT
2002	Kwame Harris • OT
2012	David Yankey • OT
2014	Andrus Peat • OT
2015	Joshua Garnett • OG
2016	Solomon Thomas • DE



# **STANFORD** ALL-CONFERENCE FIRST TEAM



1952 (1)		
1953 (3)		
	Sam Morley • E	
1054 (1)	John Steinberg • E	
1954 (1)	John Stewart • E	
1955 (2)	Bill Tarr • Back	
1050 (0)	Paul Wiggin • T	
1956 (2)	John Brodie • B	
1057 (1)	Paul Wiggin • T	
1957 (1)	Troy Barbee • T Chris Burford • E	
1958 (1)		
1959 (1) 1960 (1)	Skip Face • FB	
	George Honor • E	
	Ed Cummings • RS	
1302 (2)	Mary Harris • G	
1963 (2)	Mary Harris • C	
1000 (2)	Frank Patitucci • E	
1964 (4)	Jack Chapple • LB	
,	Ray Handley • FB	
	Gary Pettigrew • DT	
	Dick Ragsdale • DB	
1965 (2)	Marty Brill • LB	
	Blaine Nye • DT	
1967 (2)	Mike Hibler • DT	
	Gene Washington • WR	
1968 (3)	Don Parish • LB	
	Malcolm Snider • OT	
	Gene Washington • WR	
1969 (5)	Rick Keller • DB	
	Bob Moore • WR	
	Don Parish • LB	
	Jim Plunkett • QB	
1070 (6)	John Sande III • C	
1970 (6)	Steve Jubb • OT	
	Bob Moore • WR	
	Jim Plunkett • QB Jeff Siemon • LB	
	Dave Tipton • DT	
	Randy Vataha • FL	
1971 (4)	Don Bunce • QB	
1311 (1)	Larry Butler • DT	
	Pete Lazetich • DT	
	Jeff Siemon • LB	
1972 (3)	Rod Garcia • PK	
	Jim Merlo • LB	
	Randy Poltl • DB	
1973 (5)	Mike Boryla • QB	
	Rod Garcia • PK	
	Randy Poltl • DB	
	Bill Singler • WR	
	Roger Stillwell • DE	
1974 (2)	Pat Donovan • DE	
	Gordon Riegel • LB	
1975 (6)	Geb Church • LB	
	Tony Hill • WR	
	Alex Karakazoff • OG	
	Mike Langford • PK	
	Duncan McColl • DE	
1976 (2)	Ted Pappas • TE	
1976 (3)	Tony Hill • WR Alex Karakazoff • OG	
	Duncan McColl • DE	
1977 (5)	Guy Benjamin • QB	
13.1 (3)	Gordy Ceresino • LB	
	Gordon King • OT	
	lames Lofton • WR	

James Lofton • WR Darrin Nelson • RB

1978 (3)	Gordy Ceresino • LB
1310 (3)	Ken Margerum • WR
(2)	Darrin Nelson • RB
1979 (2)	Ken Margerum • WR Ken Naber • PK/P
1980 (6)	John Elway • QB
	Brian Holloway • OT
	John Macaulay • C Ken Margerum • WR
	Darrin Nelson • RB
	Andre Tyler • WR
1981 (2)	Darrin Nelson • RB
1982 (4)	Vaughn Williams • DB Chris Dressel • TE
	John Elway • QB
	Vaughn Williams - DR
1984 (2)	Vaughn Williams • DB Brent Martin • OT
	Garin Veris • DE
1985 (3)	John Barns • OT Greg Baty • TE
	Brad Muster • RB
1986 (4)	Thomas Henley • RS
	Brad Muster • RB
	Tony Leiker • DT Dave Wyman • LB
1987 (2)	Alan Grant • RS
1000 (2)	Brad Humphreys • DB Rob Hinckley • OLB
1988 (2)	Jon Volpe • RB
1990 (4)	Ed McCaffrey • WR
	Glyn Milburn • RB Kevin Scott • CB
	Bob Whitfield • OT
1991 (3)	Ron George • OLB
	Tommy Vardell • FB Bob Whitfield • OT
1992 (3)	Ron George • OLB
	John Lynch • FS
1994 (1)	Glyn Milburn • RB Justin Armour • WR
1995 (3)	Eric Abrams • PK
	Jeff Buckey • OT
1996 (1)	Damon Dunn • RS Kailee Wong • DE
1997 (2)	Troy Walters • RS
	Kailee Wong • DE
1999 (7)	Mike Biselli • PK Emory Brock • RS
	Jeff Cronshagen • OT
	Willie Howard • DT
	Todd Husak • QB Mike McLaughlin • C
	Troy Walters • FL
2000 (3)	Willie Howard • DT
	Riall Johnson • OLB DeRonnie Pitts • WR
2001 (4)	Brian Allen • KR
	Eric Heitmann • OG
	Tank Williams • FS Coy Wire • ILB
2002 (1)	Kwame Harris • OT
2004 (3)	Michael Okwo • RS
	T.J. Rushing • KR Alex Smith • TE
2005 (1)	Timi Wusu • RS
2006 (2)	Michael Okwo • LB Wonamo Osaisai • RS
	WILLIAM UNITED A SAISAL® KY

2008 (1)	Ben Muth • OT
2009 (3)	Toby Gerhart • RB Chris Marinelli • OT
	Chris Owusu • KR
2010 (7)	Chike Amajoyi • ST
	Chase Beeler • C
	David DeCastro • RG Andrew Luck • QB
	Owen Marecic • RB
	Jonathan Martin • LT
2011 (6)	Nate Whitaker • K
2011 (6)	David DeCastro • OL Delano Howell • DB
	Coby Fleener • TE
	Andrew Luck • QB
	Jonathan Martin • OL
2012 (5)	Chase Thomas • LB Zach Ertz • TE
2012 (0)	Trent Murphy • LB
	Ed Reynolds • DB
	Chase Thomas • LB David Yankey • OL
2013 (6)	Ben Gardner • DT
(-)	Ty Montgomery • KR
	Trent Murphy • OLB
	Ed Reynolds • FS Shayne Skov • ILB
	David Yankey • OT
2014 (3)	Henry Anderson • DE
	Andrus Peat • OT
2015 (7)	Jordan Richards • SS Christian McCaffrey • RB/RS
2013 (1)	Austin Hooper • TE
	Joshua Garnett • OG
	Kyle Murphy • OT Aziz Shittu • DE
	Blake Martinez • ILB
2016 (2)	Christian McCaffrey • RB
2017 (5)	Solomon Thomas • DL
2017 (5)	Nate Herbig • OG Bryce Love • RB
	Harrison Phillips • DT
	Justin Reid • DB
2010 (2)	Dalton Schultz • TE Walker Little • OT
2018 (2)	Paulson Adebo • DB
2019 (1)	Paulson Adebo • DB
2020 (3)	Thomas Booker • ST
	Drew Dalman • C Simi Fehoko • WR
	Simil renoko v WK

2022 RECORD BOOK — 141

Wopamo Osaisai • RS



## **STANFORD** LETTERWINNERS



Abena, Tim D	
	1966, 67, 68
Abendschein, Jon	1999
Abraham, Richard P	1945 50 51
Abrams, Eric19	
Adama, C.C.	
Adams, Doug	1971, 72
Adams, Frederic L	1917, 19, 20
Adams, P.A	
Adams, Woodrow G	
Adebo, Paulson	
Afflerbaugh, Jack K	1931, 32, 33
Aimonetti, Steve	1980. 82. 83
Albert, Frankie	
Albert, Seyon	
Albertson, Kendall	1928, 30, 31
Albertson, Macellus O	1929, 30, 32
Albrecht, Craig	
Alexander, Terrence20	
Alexander, William F	
Alfieri, Joey20	015, 16, 17, 18
Allen, Brian1998	3, 99, 2000, 01
Allen, Ethan	
*	, ,
Allen, Harold K	
Allen, Jeff19	995, 96, 97, 98
Allen, Rau F19	946, 47, 48, 49
Alston, Jon20	
Alustiza, Alfonso	102, 03, 04, 03
Alustiza, Frank	, ,
Alustiza, John	1969
Alverado, Donald R	1971. 72
Amajoyi, Chike20	
Amanam, Usua 20	
Anderson, E. Martin Jr	1946, 47, 48
Anderson, Gary A19	73, 74, 75, 76
Anderson, Henry20	
Anderson, Kevin20	
Anderson, Ray	
Anderson, Robert W	1946, 47
Anderson, Stanley	
Anderson, Stanley	
Anderson, Todd M	, ,
Anderson, Troy	
Anderson, William E	1988
	1976, 77, 78
Andrew, Mark S	1976, 77, 78
Andrews, Mark S	1976, 77, 78 1984, 85 1948, 49
Andrews, Robert B. Jr	1976, 77, 78 1984, 85 1948, 49 1942
Andrews, Robert B. Jr	1976, 77, 78 1984, 85 1948, 49 1942
Andrews, Robert B. Jr	1976, 77, 78 1984, 85 1948, 49 1942 1955, 56
Andrew, Mark S	1976, 77, 78 1984, 85 1948, 49 1955, 56 1989, 90
Andrew, Mark S	1976, 77, 78 1984, 85 1948, 49 1955, 56 1989, 90 017, 18, 19, 20
Andrew, Mark S	1976, 77, 78 1984, 85 1948, 49 1955, 56 1989, 90 017, 18, 19, 20 2016, 17, 18
Andrew, Mark S	1976, 77, 78 1984, 85 1948, 49 1955, 56 1989, 90 017, 18, 19, 20 2016, 17, 18
Andrew, Mark S	1976, 77, 78 1984, 85 1948, 49 1955, 56 1989, 90 017, 18, 19, 20 2016, 17, 18
Andrew, Mark S	1976, 77, 78 1984, 85 1948, 49 1955, 56 1989, 90 017, 18, 19, 20 2016, 17, 18
Andrew, Mark S	1976, 77, 78 1984, 85 1948, 49 1955, 56 1989, 90 017, 18, 19, 20 2016, 17, 18 1966 086, 87, 88, 89 2019, 20, 21
Andrew, Mark S	1976, 77, 78 1984, 85 1948, 49 1955, 56 1989, 90 017, 18, 19, 20 2016, 17, 18 1966 086, 87, 88, 89 2019, 20, 21
Andrew, Mark S	1976, 77, 78 1984, 85 1948, 49 1955, 56 1989, 90 017, 18, 19, 20 2016, 17, 18 1966 086, 87, 88, 89 2019, 20, 21
Andrew, Mark S	1976, 77, 781984, 851948, 491955, 561989, 90 017, 18, 19, 202016, 17, 181966 086, 87, 88, 892019, 20, 21
Andrew, Mark S	1976, 77, 781984, 851948, 491955, 561989, 90 017, 18, 19, 202016, 17, 181966 086, 87, 88, 892019, 20, 2119871987
Andrew, Mark S	1976, 77, 781984, 851948, 491945, 561989, 90 017, 18, 19, 202016, 17, 181966 086, 87, 88, 892019, 20, 21198719871987
Andrew, Mark S	1976, 77, 781984, 851948, 491955, 561989, 90 017, 18, 19, 202016, 17, 181986, 87, 88, 892019, 20, 21198720211952, 53, 54 091, 92, 93, 94
Andrew, Mark S	1976, 77, 781984, 851948, 491955, 561989, 90 017, 18, 19, 202016, 17, 181986, 87, 88, 892019, 20, 21198720211952, 53, 54 091, 92, 93, 9419252003, 04, 05
Andrew, Mark S	1976, 77, 781984, 851948, 491955, 561989, 90 017, 18, 19, 202016, 17, 181986, 87, 88, 892019, 20, 21198720211952, 53, 54 091, 92, 93, 9419252003, 04, 05
Andrew, Mark S	1976, 77, 781984, 851948, 491955, 561989, 90 017, 18, 19, 202016, 17, 181966 086, 87, 88, 892019, 20, 21198720211952, 53, 54 091, 92, 93, 9419252003, 04, 051940, 41
Andrew, Mark S	1976, 77, 781984, 851948, 491955, 561989, 90 017, 18, 19, 202016, 17, 181986 086, 87, 88, 892019, 20, 21198720211952, 53, 54 091, 92, 93, 9419252003, 04, 051940, 41
Andrew, Mark S	1976, 77, 781984, 851948, 491955, 561989, 90 017, 18, 19, 202016, 17, 181966 086, 87, 88, 892019, 20, 21198720211952, 53, 54 191, 92, 93, 9419252003, 04, 051940, 41
Andrew, Mark S	1976, 77, 781984, 851948, 491955, 561989, 90 017, 18, 19, 202016, 17, 181986, 87, 88, 892019, 20, 211952, 53, 54 191, 92, 93, 9419252003, 04, 051940, 41192019201940, 4119201920
Andrew, Mark S	1976, 77, 781984, 851948, 491955, 561989, 90 017, 18, 19, 202016, 17, 181966 086, 87, 88, 892019, 20, 21198720211952, 53, 54 191, 92, 93, 9419252003, 04, 051940, 411920191019201920
Andrew, Mark S	1976, 77, 781984, 851948, 491955, 561989, 90 017, 18, 19, 202016, 17, 181966 086, 87, 88, 892019, 20, 21198720211952, 53, 54 191, 92, 93, 9419252003, 04, 051940, 411920191019201920
Andrew, Mark S	1976, 77, 781984, 851948, 491955, 561989, 90 017, 18, 19, 202016, 17, 181966 086, 87, 88, 892019, 20, 211987
Andrew, Mark S	1976, 77, 781984, 851948, 491955, 561989, 90 017, 18, 19, 202016, 17, 181966 086, 87, 88, 892019, 20, 211952, 53, 541952, 53, 5419201940, 41192019201928, 291979, 821971, 722000, 01, 02
Andrew, Mark S	1976, 77, 781984, 851948, 491955, 561989, 90 017, 18, 19, 202016, 17, 181966 086, 87, 88, 892019, 20, 211952, 53, 54 091, 92, 93, 9419201940, 41192019201928, 291979, 821971, 722000, 10, 02

Atkinson, Herbert D	1054
Atkinson, Lacy B	
Atogwe, Oshiomogho	
August, Peter	
Austin, Brendon	
Austin, Charles A	
Avant, Shaun R	
Avila, Estevan	
Awbrey, John C. (Craig)	1070 00 01
Awbrey, John C. (Craig) Awofadeju, Emmanuel	1979, 60, 61
Aybar, Wilfredo Babajian, Kenneth A	2021
Backer, Phillip T	
Bademosi, Johnson	
Badger, Brad	
Bailey, Jake	
Bailey, Jeff	
Bailey, Parker	
Baird, Darran	
Baird, Kevin M	
Baker, George H	
Baker, Phil H	
Baldwin, Doug	.2007, 08, 09, 10
Ballinger, Steven G	1979
Banducci, Bruno	
Banks, Gordon G	
Bansbach, Louis P	
Barbee, Troy W. Jr	1956, 57, 58
Bardin, William J	
Barker, Bruce C	
Barnes, Benny J	
Barnes, John D	
Barnes, Michael E	
Barneson, Harold J	
Barnhisel, Arthur H	
Barnhisel, Walter B	
Barns, John W	
Barrow, Brendan	
Bartell, Max J	
Barton, Jeffrey S	
Barton, Sean	
Bart-Plange, Emmanuel	
Bates, Kevin M	
Bates, William F	
Batson, Brian	
Batson, Tyler	.1989, 90, 91, 92
Batson, Walter	
Baty, Gregory J	
Baumgartner, Edward C	1910
Baumgartner, Joe	1974, 75
Baur, Turner	1988, 89, 91
Beall, Charlie	2018
Beale, Gregory A	1968
Beall, David	2003
Beatie, Jerome C	
Beck, Braden W	1955, 56
	1963, 64
Bedford, Charles B	1963, 64
	1963, 64 1977, 78, 79 .2016, 17, 18, 19
Bedford, Charles B Beecher, Ryan Beedle, Dale D	1963, 64 1977, 78, 79 .2016, 17, 18, 19 1935
Bedford, Charles B Beecher, Ryan Beedle, Dale D Beeler, Chase	1963, 64 1977, 78, 79 .2016, 17, 18, 19 1935 2008, 09, 10
Bedford, Charles B	1963, 64 1977, 78, 79 .2016, 17, 18, 19 1935 2008, 09, 10 2006, 07
Bedford, Charles B	1963, 64 1977, 78, 79 .2016, 17, 18, 19 1935 2008, 09, 10 2006, 07 1946, 47
Bedford, Charles B	1963, 64 1977, 78, 79 .2016, 17, 18, 19 2008, 09, 10 2006, 07 1946, 47 .1974, 75, 76, 77
Bedford, Charles B	1963, 64 1977, 78, 79 .2016, 17, 18, 19 2008, 09, 10 2006, 07 1946, 47 .1974, 75, 76, 77 1998, 99, 2000
Bedford, Charles B	1963, 64 1977, 78, 79 .2016, 17, 18, 19 2008, 09, 10 2006, 07 1946, 47 .1974, 75, 76, 77 1998, 99, 2000 1986
Bedford, Charles BBeecher, Ryan	1963, 641977, 78, 79 .2016, 17, 18, 192008, 09, 102006, 071946, 47 .1974, 75, 76, 771998, 99, 200019861948, 49, 50
Bedford, Charles B	1963, 641977, 78, 79 .2016, 17, 18, 192008, 09, 102006, 071946, 47 .1974, 75, 76, 771998, 99, 200019861948, 49, 502010, 11

Berg, Chris	
Berg, Richard L	
Bergen, Max	
Bergeron, David	
Bergren, John D	
Bergthold, Rudy G	1973, 74
Bernard, Harold	
Bernharad, Harvey H	
Berry, Herbie	
Berry, Robert M	
Berryman, Robert P	
Bessey, John D	
Betts, Forrest A	1917, 19, 21
Bickel, John H	
Bickenbach, Lee P	
Bigelow, Windsor D	
Bigloe, David C Bihlman, George H	
Biselli, Mike	
Bittner, Robert B	
Black, Robert H	
Blackburn, J. Ramsey	
Blackhurst, Cooper	
Blackstone, Bruce G	1972 73
Blaisdell, Jeff	
Blanchard, John G. (Doc)	
Blanchard, Marcus	
Blanche, Robert N	
Blase, Roland R	
Blunt, Robert L	
Boden, Roger	
Boensch, Fred M	
Bogue, George R	
Bogue, Harris D.	
Boles, Dylan	
Bolin, David M	
Bond, John E	
Bonetti, John E	
Bonifas, Kris	
Bonnell, Dillon	
Bonner, Ethan	
Bonney, Fred L	
Booker, Cory	
Booker, Thomas	2018, 19, 20, 21
Bookman, Anthony	
Borchard, Joe	
Borda, Richard J	
Boren, Frank H	
Borkowski, Matt	
Boruck, Holbrook M	
Boryla, Michael J	
Boughton, Robert S	
Boulware, George L	
Bowe, Patrick E	1977, 78, 79
Bowe, Patrick	
Bowers, Richard L	1958, 59
Bowman, Caleb	
Bowman, Colby	2020, 21
Boxold, James D. (Bo)	1977, 78
Braden, Joseph R.,	
Bradford, Mark200	
Bragonier, Dennis S	1971, 72
Bragg, Branson	
Braheny, J. William	
Branch, Colin19	
Branch, Mustafa	2015, 16, 17, 18
Brandin, Alf E	
Brandt-Sims, Isaiah	2015, 16, 17, 19

Donald Charles W	
Brazel, Charles W	1952
Breen, Paul	1972, 73
Brenner, John M	
Brewer, Mikal	.2004, 05, 06, 07
Briehl, Tom M	
Briggs, Stewart D	
Brigham, Samuel T.J	
Bright, David	.2014, 15, 16, 17
Brill, John Marty	
Brock, Emory19	
Brockberg, John	1993
Broderick, John R	1950, 51, 52
Brodie, John R	1954, 55, 56
Bronstein, Howard S	1933
Brooks, Irving L	192
Broome, Richard D	1949, 50
Broughton, Gregory J	1966, 67, 68
Brown, David E	1942, 46
Brown, Delos E	1962, 64, 65
Brown, Floyd C	.1907, 09, 10, 13
Brown, Hartwell	
Brown, Isaiah (Bubba)	1968, 69
Brown, Jackie R	
Brown, James A	1978, 79, 80
Brown, Mark W	
Brown, Robert L	
Brown, Steven L	
Brown, Terrence	2010, 11, 12
Browning, Barry	.2010, 11, 12, 13
Brownson, Lynn J	1946
Brubaker, E. William	
Bryan, Robert E	
Bryant, Vaughn	
Buckey, Jeff	
Buckley, Frederick O	
Buckley, Mike	1992
Buckley, Mike Budge, Hamilton W Budinger, Stephen M	1947, 48
Budge, Hamilton W Budinger, Stephen M	1947, 48 1977, 78
Budge, Hamilton W Budinger, Stephen M Buehler, Charles E	1947, 48 1977, 78 1960, 61, 62
Budge, Hamilton WBudinger, Stephen M Buehler, Charles E Buehler, George S	1947, 48 1977, 78 1960, 61, 62 1966, 67, 68
Budge, Hamilton W Budinger, Stephen M Buehler, Charles E Buehler, George S Bulcke, Brian	
Budge, Hamilton W	1947, 481977, 781960, 61, 621966, 67, 68 .2007, 08, 09, 101969, 70, 7
Budge, Hamilton W	



## **STANFORD** LETTERWINNERS



Butterfield, Mark	1992, 93, 94, 95
Buzzell, Cameron	2018
Byers, Dan	
Byrd, Jeff	
Byrer, James W	
Caddel, Ernest W. Jr	1930, 31, 32
Cadwalder, Theodore R	1907 08
Caffall, Mark	1042
Caglieri, Guido G	
Cain, Joseph	1983, 84
Cairns, Walter S	
Cajuste, Devon	2012 12 14 15
Calfee, Tsar N. Jr	
Callihan, Lance	2012. 13. 14
Callaway, Claude P	
Calomese, David	
Calvelli, Anthony	
Camarillo, Greg	2002, 03, 04
Camera, Paul C	
Campbell, Don L	
Campbell, Don L	1341,40
Campbell, Floyd P	
Campbell, Fred	2006, 07
Campbell, Gordon	1931, 32, 33
Campbell, Howard F	
Campbell, John D	
Campbell, William E	
Carder, David	1992, 93, 94, 95
Cardinalli, Ray A	
Carle, Nathaniel A	
Carlson, Harry J. Jr	
Carpenter, John	1988, 89, 90
Carpenter, Scott	1984
Carr, Stephen	
Carrigan, Andrew J	
Carrington, Devon	
Carroll, Casey	2002, 03, 04
Carroll, Daniel B19	12, 13, 14, 15, 16
Carroll, Jon P	
Carswell, Donn A	
Carter, Alex	
Carter, Harley R	1921
Carter, Kerry1	999, 2000, 01, 02
Carter, Ruben1	
Casey, John R	
Caspers, Johnny	
Cass, Bruce C	1968
Cass, Louis	1909. 11. 12
Cassidy, Brian	
Castagnoli, James D	
Castellucci, Davis L	
Catron, Josh	2006, 07, 08, 09
Caughey, Edgar R	1919
Cavanaugh, Glen	
Caylor, Drew	
Ceresino, Gordon J	1975, 76, 77, 78
Chaffin, Brian	
Chalmers, Alexander J	
Chambers, Kirk	
Chandler, Calvin	
Chandler, Lore R	1917
Chapman, Chris P	1985
Chapman, Robert S	
Chapple, John L	
Chase, Thaddeus	
Cheda, Gilbert E	1906, 08, 09, 10
Childs, Robert D	1947
Chryst, Keller	
Church, Gerald B	
Citation, Octata D	

Clark, George H	1001 02 02 04
Clark, Greg,	1995, 96
Clark, John B	
Clark, John E	
Clark, John V	
Clark, Philip L	
Clark, William N	
Clay, Roger A	1965
Cleaveland, Norman	
Clemans, Carl L	
Cline, Tony	
Clinton, Edgar M	
Clover, Philip P	
Clover, Preston	
Clymer, James J	
Cobb, Garry	
Cochran, Jon	2003, 04, 05, 06
Cochrane, Guy H	
Code, Thomas K	
Coffin, Robbie L	1985, 86, 87, 88
Coffis, James T	1935, 36, 37
Coker, Charles M	1947
Colberg, Kent S	
Coldiron, Gene D	1937, 38, 39
Cole, Alfred W	1940, 41
Colehower, Kurt H	1984, 85, 86, 87
Coleman, Richard R	
Collins, Charles D	
Colvin, Donald L	
Combs, Evan	
Comella, Greg	
Commissiong, Gerald	
Conaway, Carlton D	
Cone, Jesse A	1949, 50, 51
Conklin, Roch M	
Connelly, Michael O	
Connor, Michael D	
Conrad, Robert L	
Cook, Alex J	
Cook, Archibald B	1906 07 08 09
Cook, Brad	1987 88
Cook, Hart N. III	
Cook, Mike	
Cook, Ronald M	
Cook, Toi	
Cooper, Kenneth F	
Corbus, William	
Cordes, William (Chuck)	
Cordova, Michael P	
Costello, K.J	
Cottle, Christenhau C	
Cottle, Christopher C	
Cotton, Eric	
Cotton, S.W.	1894, 95, 96, 97
Cottrell, Stephen G	1981, 82, 83
Coughlin, Steve	
Covault, Jake	
Cowan, Roger D	
Cox, James E	
Crahan, Jack L	
Craig, Gary H	
Crane, Conner	2014, 15
Crane, Robert L	1938, 39, 40, 41
Crary, Sherman L	
Craven, Michael	
Cravens, Robert I	
Crawford, David P	1005 07 00 00
Crepeau, Richard A. Jr	

Crist, Frank L. (Skip) Jr	1950,	51, 52
Crochet, Gerren20	002, 03	04, 05
Cromer, Barry	19	982, 83
Cronshagen, Jeff19		
Crooks, George A		
Cross, Eric C.		
Cross, James K	19	967, 69
Crower, Evan		
Cuddeback, Murray W		
Culin, Edward L		
Culver, Capp		
Cummings, Edward A		
Cummings, Irving Jr		
Cummings, Jackson		
Cunz, Ken S		
Curr, Allan M		
Currie, Andrew19		
Curtice, Aubrey A		
Daka, Robert E		
Dalman, Chris19		
Dalman, Drew		
Daly, John S.		
Damuni, Levani	2010	20 21
Dana, I. Ross		
Danahy, Patrick20		
Daniels, David		
Danser, Kevin		
Dapper, Samuel M. (Duker)		
Darsie, William P		
Davidson, E.E.		
Davidson, Harry D		
Davidson, Horace H		
Davidson, Nick		
Davis, Branyon	1	993, 94
Davis, David		
Davis, Noor20		
Dawson, Donald D Dawson, Raymond E		
De la Forest, John M		
De Sylvia, Terry		
De Young, E. William		
Dean, Charley		1999
Deaton, Jeffrey S19		
Debniak, Alex20 Deems, Howard E		
DeCastro, David		
DeForest, Joseph G	1893	2, 1900
DeGroot, Dudley S		
DeLellis, Anthony R		
Delmare, John D		
Dembesky, Joe		
Dennis, Guy H		
Derby, Richard		
DeSwarte, David		
Devine, Aubrey A. Jr		
DeWeese, Armand J		
deWitt, Wallace W		
Dick, Douglas W		
DiCosmo, Aeneas		
Dillard, Marshall B19		
Dils, Stephen W		
Dispalatro, Frank		
Ditlevsen, Robert F		
Dittman, Seth		
Doc Charles W		
Doe, Charles W Dole, Alfred R		
DUIC. AUICU IV		1711/

Dole, Charles S	1895, 98
Dole, George E	1905
Dole, Kenneth L	
Dole, Norman D	1922, 23
Dole, Wilfred H	
Donahue, Neil A	
Donahue, William F	1959
Donester, Don	1994
Donoghue, Brian Donovan, Pat B	1996, 97, 1996 1972, 72, 74
Dorn, Ernest F. III	1952, 73, 74
Doster, Guy L	1952 53
Dotterer, Michael J	
Doub, William K	
Doughty, R.M.	
Douglas, Joe G	
Douglas, Jon A. (Jack)	1955, 56, 57
Dowd, Bernard G. Jr	
Downing, Claud S	
Downing, Paul M	
Doyle, Morris	
Draft, Chris	
Dray, Jim	
Dressel, Chris Dreyer, Jack	1980, 81, 82
Driscoll, Thomas A	1020 20
Drown, Jack A	
Dubofsky, Frank N	1961 62
Dudchock, Davis	
DuFault, Scott G	
Dunn, Damon	1994, 95, 96, 97
Durket, Michael	
Dwight, Herbert M	1923
Dykstra, James C	
Eadie, Ronald E	
Eagle, Walter E	
Easter, C.J	2008
Eboh, Obi	
Edwards, Ben	
Edwards, Jeff	2003, 04, 05, 06
Edwards, LeRoy M Edwards, Trent	
Egboh, Pannel	
Ehrhorn, Charles S	
Eide, Jon	
Eklund, Ryan	
Eldredge, David P	
Eller, Jack R	
Elliott, Richard C	
Ellis, Caleb	
Ellis, Kwame	1992, 93, 94, 95
Elway, John A	
Enberg, Donald M	1948, 49, 50
Engel, Dennis L	
Engel, Eugene A	1977, 78, 79
Englehardt, Robert N	
Ennis, Greg C	
Erb, Arthur LErb, Benjamin E	1313, 14, 15 1908 10 11 13
Erb, William M	
Erickson, Wayne C	
Ertz, Zach	
Eschelman, Scott	
Essegian, Charles A. Jr	1950, 51, 52
Etiz, Brent	2010, 11, 12
Evans, Charles A	1976, 77, 78, 79
Evans, Charles B	
Evans, Jason	2005. 06. 07





Evans, Kris	
Evans, Marlon	1994, 95, 96
Evans, Quinn	
Ewing, Terry M	
Face, William H. Jr	
Fair, Lee P	
Fairchild, Joe	
Falk, Oliver S	1917
Fanaika, Brandon	2015, 16, 17, 18
Fasani, Randy	
Farrell, Bryce	
Faulkner, George C	
Faust, Justin	
Faville, Richard W	
Fawcett, Randall (Buck)	
Fay, Peter	1937, 38
Fehoko, Simi	2018. 19. 20
Feldman, Martin	
Fenton, K.L.	,
Ferguson, James J	
Ferguson, John	
Ferko, Leo M	
Fernandes, Ronald A	1958, 59, 60
Fernandez, Ryan	1998, 99, 2000, 01
Ferris, Harold H	
Fiander, William B	
Fickert, Charles18	
Field, Julian D.	
Filkins, Casey	
Finley, John A	
Fisher, Ernest L	
Fisher, Forrest S	
Fisher, Ralph S	1899, 1900
Fisk, Jason	1991, 92, 93, 94
Fisk, Tucker	2018, 19, 20, 21
Fitting, John W	
Fitzmorris, Tyce M	
Fix, Donald R	
Flacco, John	
Flanagan, Thomas F	
Flatland, Richmond Jr	1046 47
Fleener, Coby	2008, 09, 10, 11
	1007.00.00
	1927, 28, 29
Fleming, Cameron	2011, 12, 13
Fletcher, Alex	2011, 12, 13 2005, 06, 07, 08
•	2011, 12, 13 2005, 06, 07, 08
Fletcher, Alex	2011, 12, 13 2005, 06, 07, 08 1918, 19
Fletcher, AlexFlood, Randolph G	2011, 12, 13 2005, 06, 07, 08 1918, 19 1924
Fletcher, Alex	2011, 12, 13 2005, 06, 07, 08 1918, 19 1924 1919
Fletcher, Alex	2011, 12, 132005, 06, 07, 081918, 19192419191977, 78, 79
Fletcher, Alex	2011, 12, 132005, 06, 07, 081918, 19192419191977, 78, 791998, 99, 2000
Fletcher, Alex	2011, 12, 13 2005, 06, 07, 08 1918, 19 1924 1919 1977, 78, 79 1998, 99, 2000 1978
Fletcher, Alex	2011, 12, 132005, 06, 07, 081918, 19192419191977, 78, 791998, 99, 200019781978
Fletcher, Alex	2011, 12, 132005, 06, 07, 081918, 19192419191977, 78, 791998, 99, 200019782003, 04, 05
Fletcher, Alex	2011, 12, 132005, 06, 07, 081918, 19192419191977, 78, 791998, 99, 200019782003, 04, 051946
Fletcher, Alex	2011, 12, 132005, 06, 07, 081918, 19192419191977, 78, 791998, 99, 200019782003, 04, 0519462008
Fletcher, Alex	2011, 12, 132005, 06, 07, 081918, 1919241917, 78, 791998, 99, 200019782003, 04, 05194620081989
Fletcher, Alex	2011, 12, 132005, 06, 07, 081918, 1919241917, 78, 791998, 99, 2000194620081946200819892016
Fletcher, Alex	2011, 12, 132005, 06, 07, 081918, 1919241917, 78, 791998, 99, 2000194620081946200819892016
Fletcher, Alex	2011, 12, 132005, 06, 07, 081918, 19192419191977, 78, 791998, 99, 200019462008, 04, 05200819462008
Fletcher, Alex	2011, 12, 132005, 06, 07, 081918, 19192419191977, 78, 791998, 99, 200019462003, 04, 051946200820082010, 112018, 19, 20, 21
Fletcher, Alex	2011, 12, 132005, 06, 07, 081918, 19192419191977, 78, 791998, 99, 200019482003, 04, 051946200819462010, 112018, 19, 20, 211977, 78
Fletcher, Alex	2011, 12, 132005, 06, 07, 081918, 19192419191977, 78, 791998, 99, 200019462003, 04, 051946200819462016, 112018, 19, 20, 211977, 78
Fletcher, Alex	2011, 12, 132005, 06, 07, 081918, 1919241998, 99, 20001998, 99, 2003, 04, 05200819462018, 19, 20, 211977, 78 017, 18, 19, 20, 211977, 78
Fletcher, Alex	2011, 12, 132005, 06, 07, 081918, 19192419191977, 78, 791998, 99, 200019462003, 04, 0519462018, 19, 20, 211977, 78 017, 18, 19, 20, 211973, 74, 751940, 411976, 77, 78
Fletcher, Alex	2011, 12, 132005, 06, 07, 081918, 19192419191977, 78, 791998, 99, 200019462003, 04, 0519402016, 112018, 19, 20, 211977, 781973, 74, 751940, 411976, 77, 781976, 77, 78
Fletcher, Alex	2011, 12, 132005, 06, 07, 081918, 19192419191977, 78, 791998, 99, 200019462003, 04, 05201620161977, 781977, 781977, 781977, 78
Fletcher, Alex	2011, 12, 132005, 06, 07, 081918, 19192419191977, 78, 791998, 99, 200019462003, 04, 05201620162018, 19, 20, 211977, 781977, 781977, 781973, 74, 751976, 77, 781976, 77, 781976, 77, 781970, 112003, 04, 05, 061892, 93, 94, 95
Fletcher, Alex	2011, 12, 132005, 06, 07, 081918, 1919241977, 78, 791998, 99, 200019782003, 04, 051946201820162018, 19, 20, 211977, 781977, 781977, 781977, 781976, 77, 781976, 77, 781976, 77, 781910, 112003, 04, 05, 061892, 93, 94, 95

Fusamen Charles C	1000
Freeman, Charles G	
Freeman, Christopher	
Freeman, Lewis R	
Freeman, Trey	2000, 01, 02
Freis, Joel H	1956, 57, 58
Frentrup, Lud	1927, 28, 29
Friedrichs, Matt	
Frisbee, Robert D	
Frizell, Porter T	
Frost, Scott	
Frost, Steve	
Fua, Sione	
Fuentes, Martin K	
Fujikawa, Ronald K	
Furlanic, Richard A	1954, 55
Gabriel, Anthony	.1998, 99, 2000, 01
Gaedtke, Richard J	1949, 50
Gaertner, Chris	
Gaertner, Ryan	
Gaffney, Brian	
Gaffney, Tyler	
Gallarneau, Hugh	1938, 39, 40
Ganong, Carl F	1907, 08
Gant, Richard A	
Gant, Vernon F	
Garber, Sidney J	1957, 58, 59
Garcia, Rodrigo F	1971, 72, 73
Gard, F.J	1911, 12, 13, 14
Gardener, Greg C	1982
Gardner, Ben	2010 11 12 13
Garner, Rodney G	
Garnett, David	
,	
Garnett, Joshua	
Garnett, Kevin	
Garnier, Edward P	
Garrett, Robert D	, ,
Garrison, Ben	1999, 2000
Gatewood, Corey	2007, 08, 09, 10,11
Gayles, Eddie	
Gaynor, T.J	
Gebert, Robert R	
Geddes, Donald	
Geissler, E.D.	
,	
George, Ron	
Gerald, Gregory M	
Gergen, Robert R	
Gerhart, Toby	2006, 07, 08, 09
Gervais, Richard P	1977, 78, 79, 80
Ghilotti, Robert V	1947, 48
Giallonardo, Thomas M	1967
Gibbs, Coy	
Giles, Scott	
Gill, Stan P	
Gillingham, Chuck	
Gilman, Alaka'i	
Gilman, Charles E	
Gilmete, Joaquin A	1983, 84, 85
Gilmore, Rodney C	1979, 80, 82
Glaspie, Byron	
Goldberg, Jerome L	
Goldstein, Max H	
Golia, Travis	
Gordon, Amon	
Gordon, Darrien	
Gordon, Jack S	
Gottfried, Brandon	
Gowan, Jacob	
Grable, Dave	1991, 92, 93, 94

Gracey, Alex	
Graff, Stanley R	
Grant, Alan	
Grant, John E	
Graves, Jonathan (Jody)	
Grayson, Robert H	
Green, David	
Green, Henry E	
Greer, Roger P	
Greer, William L	
•	
Grey, George C Gribbin, Franklin P	1021 22 22
Griffin, Levirt	
Griffin, Peter	
Griffin, Robert R. Jr	1949 50 51
Grimm, Trevor A	
Grissum, Darrell W	
Grosh, M.D	
Groves, James L	
Guillory, John L	
Gunder, Austin	
Gustafson, Jerry F	
Hachten, William A	1946
Haile, Jeffrey A	1980, 81
Halamandaris, George	2010
Haley, Samuel M	1911
Hall, A.T.	2015, 16, 17, 18
Hall, Derek	
Hall, Efton Jr	
Hall, Elwin B	
Hall, Mike	
Hall, Robert P	,
Hall, Thomas Z	
Hallick, Brad	
Halstead, Samuel T	
Hamilton, Devery	
Hamilton, Dwain	
Hamilton, Glenn H Hamilton, Kadar	1936, 38
Hamilton, Robert A	
Hammett, Raymond M	
Hancock, Ronald C	1971 72
Hand, Milton N	
Handley, Ray R	
Hanner, Allen F	
Hansel, Peter A	
Hansel, Tim	
Hansen, Carl	
Hansen, Jeff	
Hanson, Mark	
Hanson, Tommy	1994, 95, 96, 97
Harder, Theodore	1926, 27, 28
Hardin, Tripp	1982, 83
Hardy, Arthur C	1931
Harmon, Mark R	
Harper, Matt	
Harrell, Chris	
Harrelson, William H	
Harrigan, P.F.	
Harrington, A. Tauasu	
Harrington, Scooter	
Harris, John P	
Harris, Kwame	
Harris, Loo A	
Harris, Leo A Harris, Mark	
Harris, Mark	

Harris, Ronnie	2012, 13, 14, 15
Harris, Walter L	
Harrison, Brandon	
Harry, Emile M	
Hartranft, S. Glenn	
Hartvickson, Leon M	
Hartwig, Charles M Hashimoto, Mark	1004 00
Haskins, Jon	
Hattis, Henry	2017 18 10
Hatzenbuhler, Mark	1990 91 92 93
Hauser, Henry P	
Hauverman, Cornelius D	1901. 02. 03
Hawkins, Chris	
Hayes, Anthony	2013, 14
Haygood, John T	
Hazelrigg, Thomas R	1965, 66, 67
Hazzard, William C	1894
Head, Brian	2002, 03, 04
Head, Gordon E	1934
Head, Stuart	
Hearney, Richard D	
Hebert, John	
Heffernan, Robert E	
Heimuli, Houston	
Heinecke, Walter	
Heinly, Donald	
Heiser, Peter E	
Heitmann, Eric	
Helser, Charles W. Jr	
Hemschoot, Joe	
Henley, Thomas H. III	1983, 84, 85, 86
Henry, Wilbur A Henton, John	
Herbig, Nate	
Heron, Ivar C	
Herring, Ed	
Herron, Stephen	
Hewitt, Ryan	
Hey, Clifford L	
Hibler, Michael K	
Hibler, Paul J	1977, 78, 79
Higgins, Elijah	
Higgins, John M	1946
Hildebrand, Alfred P	1961, 62, 63
Hill, Corey	
Hill, Donald K	
Hill, Harrison W	1898, 1900, 01
Hill, L. Anthony	
Hill, Mark NHillman, Harry H. Jr	
Hillman, John N Hinckley, Beckett	1991, 32, 33
Hinckley, Robert W	
Hinds, Lucas	
Hines, Andre P	
Hinshaw, Chester J	
Hinshaw, Dean S	1958, 59, 60
Hinton, Myles	
Hoaglin, Mark K	
Hobbs, Chris	
Hobson, Louis	2001, 02, 03
Hodari, Simba	1998, 99, 2000, 01
Hoegh, Robert L	1951, 52
Hoffman, Clifford P	
Hoffpauir, Zach	
Hogan, Kevin	
Hogg Charles H	1893





Hoisch, Alan M	1942
Hokanson, Charles R	
Holdridge, Jay F	
Holloway, Brian D	
Holder, Alijah	
Holman, John R	
Holman, Mike	2000
Holt, Preston	
Holwerda, Jacob J	
Honore, George L	
Hooper, Austin	
Hooper, Gregory F	
Hooper, Trevor	
Hoos, Earl M	
Hoover, Marcus19	
Hopkins, Charlie	2013, 14
Hopkins, John	.1987, 88, 89, 90
Horgan, Michael	
Horn, Chris	
Horn, Richard H	
Hornibrook, Jake	2019, 20, 21
Horowitz, Steven C	
Horton, Larry L	,
Houck, George M	
Howard, Robert P	
Howard, Willie19	
Howe, John M	,
Howe, Stephen J	
Howell, Delano	
Hoyem, Steve	
Hubbard, C. William	1975, 76
Hubbard, Derek	1995, 97
Huckestein, Ray C	.1985, 86, 87, 88
Hugasian, Harry	1949, 50, 51
Hulen, Ray J	
Humphreys, Brad T	1985, 86, 87
Humphreys, John	
Humphreys, Philip M	1965
Hunt, Albert B	
Hunt, Robert W	
Husak, Todd	
Huss, Jon D	
Hutchings, Charles H. Jr	
Hutchinson, Chad	
Hyde, Clarence E	
Hyland, Richard F	
Inge, Ron E	1973 74 75 76
Ingham, George W	1959
Irwin, Trent	
Isaacs, Carl E	
Ishman, Reginald E	
Jackson, Bill H.	
Jackson, David	
Jackson, Dylan	
Jackson, Evan	
,	
Jackson, Jerome	
Jackson, Terence	
Jacob, Joseph C	
Jacobs, George C	
Jacobs, Quincy	
James, Edwin W	
James, Jeffrey D	
Janssen, Clayton R	
Jeffs, A.S	
Jena, Douglas K	
Jenke, James A	1974, 75
Jenkins, Julian	
Jerich, Mike	1992, 93, 94

Jessen, Christopher F	1961, 62
Johannessen, Edward L.H	
Johnson, Blaise	
Johnson, Brian	
Johnson, Chris	
Johnson, Eric	
Johnson, Jim	
Johnson, Jimmie	
Johnson, Lance	1987, 88
Johnson, Landon	2004, 06, 07
Johnson, Riall1	997, 98, 99, 2000
Johnson, Ryan	
Johnson, Teyo	
Johnston, Charles F	
Johnston, Charles F	1022
Johnston, Philip F	
Jones, Austin	
Jones, Brandon	2021
Jones, Brock	2019
Jones, Craig	.2013, 14, 15, 16
Jones, Lawrence C	1970, 71
Jones, Ray	
Jones, Richard V. Jr	1954 55
Jones, Winford M	
Jordan, Dontonio	
Jorgensen, Spencer	
Josephson, Kurt H	1984, 85, 86
Jubb, Stephen W	1969, 70
Kadziel, Ronald D	
Kaffen, James P	
Kalambayi, Peter	
Karakozoff, Alex L	
Karty, Joshua	
Kass, Dorean	
Kauffman, James H	1968, 69, 70
Kaufusi, Tangaloa	
Kaufusi, Tangaloa	2018, 19, 21
Kaufusi, Tangaloa Kaul, Jason	2018, 19, 21
Kaufusi, Tangaloa Kaul, Jason Kaumatule, Luke	2018, 19, 21 2020, 21 2012, 13, 14, 16
Kaufusi, Tangaloa Kaul, Jason Kaumatule, Luke Kazanjian, John C	2018, 19, 21 2020, 21 2012, 13, 14, 16 1927
Kaufusi, Tangaloa Kaul, Jason Kaumatule, Luke Kazanjian, John C Keblusek, Edward R	2018, 19, 21 2020, 21 2012, 13, 14, 16 1927 1946
Kaufusi, Tangaloa	2018, 19, 21 2020, 21 2012, 13, 14, 16 1927 1946 2018, 19, 20, 21
Kaufusi, Tangaloa Kaul, Jason Kaumatule, Luke Kazanjian, John C Keblusek, Edward R	2018, 19, 21 2020, 21 2012, 13, 14, 16 1927 1946 2018, 19, 20, 21
Kaufusi, Tangaloa	2018, 19, 21 2020, 21 .2012, 13, 14, 16 1927 1946 .2018, 19, 20, 21 1917
Kaufusi, Tangaloa	2018, 19, 21 2020, 21 .2012, 13, 14, 16 1927 1946 .2018, 19, 20, 21 1917
Kaufusi, Tangaloa	2018, 19, 21 2020, 21 .2012, 13, 14, 16 1927 1946 .2018, 19, 20, 21 1970, 71 1963, 64, 65
Kaufusi, Tangaloa	2018, 19, 21 2020, 21 .2012, 13, 14, 16 1927 1946 .2018, 19, 20, 21 1970, 71 1963, 64, 65 2008, 09, 10
Kaufusi, Tangaloa	2018, 19, 212020, 21 .2012, 13, 14, 1619271946 .2018, 19, 20, 211970, 711963, 64, 652008, 09, 10 .1974, 75, 76, 77
Kaufusi, Tangaloa	2018, 19, 212020, 21 .2012, 13, 14, 1619271946 .2018, 19, 20, 211970, 711963, 64, 652008, 09, 10 .1974, 75, 76, 772014, 15, 16
Kaufusi, Tangaloa	2018, 19, 212020, 21 .2012, 13, 14, 1619271946 .2018, 19, 20, 211970, 711963, 64, 652008, 09, 10 .1974, 75, 76, 772014, 15, 16
Kaufusi, Tangaloa	2018, 19, 212020, 21 .2012, 13, 14, 1619271946 .2018, 19, 20, 211970, 711963, 64, 652008, 09, 10 .1974, 75, 76, 772014, 15, 161968, 691966, 67, 68
Kaufusi, Tangaloa	2018, 19, 212020, 21 .2012, 13, 14, 1619271946 .2018, 19, 20, 211970, 711963, 64, 652008, 09, 10 .1974, 75, 76, 772014, 15, 161968, 691966, 67, 68
Kaufusi, Tangaloa	2018, 19, 212020, 21 .2012, 13, 14, 1619271946 .2018, 19, 20, 211970, 711963, 64, 652008, 09, 10 .1974, 75, 76, 772014, 15, 161968, 691966, 67, 68
Kaufusi, Tangaloa	2018, 19, 212020, 21 .2012, 13, 14, 1619271946 .2018, 19, 20, 211970, 711963, 64, 64, 67, 682014, 15, 161966, 67, 6819242019, 20, 21
Kaufusi, Tangaloa	2018, 19, 212020, 21 .2012, 13, 14, 1619271946 .2018, 19, 20, 211963, 64, 692008, 09, 10 .1974, 75, 76, 772014, 15, 161968, 691966, 67, 681968, 691924
Kaufusi, Tangaloa	2018, 19, 212020, 21 .2012, 13, 14, 1619271946 .2018, 19, 20, 211970, 711963, 64, 69, 10 .1974, 75, 76, 772014, 15, 161968, 691966, 67, 681968, 6919242019, 20, 211985, 861973, 74
Kaufusi, Tangaloa	2018, 19, 212020, 21 .2012, 13, 14, 1619271946 .2018, 19, 20, 211970, 711963, 64, 652008, 09, 10 .1974, 75, 76, 772014, 15, 161966, 67, 681966, 67, 6819242019, 20, 211985, 861973, 74
Kaufusi, Tangaloa	2018, 19, 212020, 21 .2012, 13, 14, 1619271946 .2018, 19, 20, 211970, 711963, 64, 652008, 09, 10 .1974, 75, 76, 772014, 15, 161966, 67, 681966, 67, 6819242019, 20, 211985, 861973, 7420211973, 74
Kaufusi, Tangaloa	2018, 19, 212020, 21 .2012, 13, 14, 1619271946 .2018, 19, 20, 211970, 711963, 64, 652008, 09, 10 .1974, 75, 76, 772014, 15, 161966, 67, 681966, 67, 682019, 20, 211985, 862019, 20, 211985, 862019, 20, 211985, 862019, 20, 211985, 862019, 39, 942021
Kaufusi, Tangaloa	2018, 19, 212020, 21 .2012, 13, 14, 1619271946 .2018, 19, 20, 211970, 711963, 64, 652008, 09, 10 .1974, 75, 76, 772014, 15, 161966, 67, 681966, 67, 682019, 20, 211985, 861973, 7420211987, 93, 9420211976, 77, 78
Kaufusi, Tangaloa	2018, 19, 212020, 21 .2012, 13, 14, 1619271946 .2018, 19, 20, 211970, 711963, 64, 652008, 09, 10 .1974, 75, 76, 772014, 15, 161966, 67, 681966, 67, 681973, 742019, 20, 211985, 861985, 861985, 861973, 7420211985, 861973, 7420211976, 77, 78
Kaufusi, Tangaloa	2018, 19, 212020, 21 .2012, 13, 14, 1619271946 .2018, 19, 20, 211970, 711963, 64, 652008, 09, 10 .1974, 75, 76, 772014, 15, 161966, 67, 681966, 67, 681973, 742019, 20, 211985, 861985, 861985, 861973, 7420211985, 861973, 7420211976, 77, 78
Kaufusi, Tangaloa	2018, 19, 212020, 21 .2012, 13, 14, 1619271946 .2018, 19, 20, 211970, 711963, 64, 652008, 09, 10 .1974, 75, 76, 772014, 15, 161966, 67, 681966, 67, 682019, 20, 211985, 862019, 20, 211985, 862019, 20, 211985, 861973, 7420211985, 93, 9420211976, 77, 781949, 50, 511939, 40
Kaufusi, Tangaloa	2018, 19, 212020, 21 .2012, 13, 14, 1619271946 .2018, 19, 20, 211970, 711963, 64, 652008, 09, 10 .1974, 75, 76, 772014, 15, 161966, 67, 6819242019, 20, 211985, 861973, 7420211892, 93, 9420211976, 77, 781949, 50, 511939, 40
Kaufusi, Tangaloa	2018, 19, 212020, 21 .2012, 13, 14, 1619271946 .2018, 19, 20, 211970, 711963, 64, 652008, 09, 10 .1974, 75, 76, 772014, 15, 161966, 67, 6819242019, 20, 211985, 861973, 7420211892, 93, 9420211976, 77, 781949, 50, 511939, 401911, 12
Kaufusi, Tangaloa	2018, 19, 212020, 21 .2012, 13, 14, 1619271946 .2018, 19, 20, 211963, 64, 65
Kaufusi, Tangaloa	2018, 19, 212020, 21 .2012, 13, 14, 1619271946 .2018, 19, 20, 211963, 64, 692014, 15, 161966, 67, 681966, 67, 681973, 742011, 1973, 742011, 1974, 75, 75, 771965, 671965, 861973, 742011, 1973, 74
Kaufusi, Tangaloa	2018, 19, 212020, 21 .2012, 13, 14, 1619271946 .2018, 19, 20, 211963, 64, 692014, 15, 162014, 75, 76, 772014, 15, 161968, 691968, 691973, 7420111892, 93, 9420211892, 93, 94
Kaufusi, Tangaloa	2018, 19, 212020, 21 .2012, 13, 14, 1619271946 .2018, 19, 20, 211963, 64, 692014, 15, 162014, 75, 76, 772014, 15, 161968, 691968, 691973, 7420211892, 93, 9420211976, 77, 781949, 50, 511939, 401911, 1219161938, 391938, 391956, 57 .1974, 75, 76, 77
Kaufusi, Tangaloa	2018, 19, 212020, 21 .2012, 13, 14, 1619271946 .2018, 19, 20, 211963, 64, 692014, 15, 162014, 75, 76, 772014, 15, 161968, 691968, 67, 681968, 691973, 7420211892, 93, 9420211976, 77, 781949, 50, 511939, 401911, 1219161938, 391956, 57 .1974, 75, 76, 771969 .2005, 06, 07, 08
Kaufusi, Tangaloa	2018, 19, 212020, 21 .2012, 13, 14, 1619271946 .2018, 19, 20, 211963, 64, 692014, 15, 162014, 75, 76, 772014, 15, 161968, 691968, 67, 681968, 691973, 7420211892, 93, 9420211976, 77, 781949, 50, 511939, 401911, 1219161938, 391956, 57 .1974, 75, 76, 771969 .2005, 06, 07, 08
Kaufusi, Tangaloa	2018, 19, 212020, 21 .2012, 13, 14, 1619271946 .2018, 19, 20, 211963, 64, 692014, 15, 162014, 75, 76, 772014, 15, 161968, 691968, 691973, 7420211892, 93, 9420211976, 77, 781949, 50, 511939, 401911, 1219161938, 391956, 57 .1974, 75, 76, 771969 .2005, 06, 07, 081946
Kaufusi, Tangaloa	2018, 19, 212020, 21 .2012, 13, 14, 1619271946 .2018, 19, 20, 211977, 711963, 64, 692014, 15, 162014, 15, 162014, 15, 162019, 20, 211968, 691968, 692019, 20, 211985, 861973, 7420211892, 93, 9420211976, 77, 781949, 50, 511939, 401911, 1219161938, 391956, 571974, 75, 76, 771969 .2005, 06, 07, 08194619461975, 76, 77

Kinney, Paul B	
Kirkland, Alfred D	
Kirsch, William B	
Kirtman, Nathaniel	
Kirwan, Andre	
Kite, Walter E	
Klabau, Theodore A	
Klafter, Derron	1991, 92
Klein, Bud D	
Klein, Jimmy	
Klipper, L. Younger	
Kloos, Michael A	
Kmetovic, Peter G	
Knapp, Sam	
Knecht, Tommy	
Knight, Courtland W	
Knight, Robert B	
Koehn, John P	
Koerner, William	1905, 06, 07, 08
Kohlmoos, Michael	
Kolesnikow, Andy M	
Kolich, Tom	
Kopa, Matt	
Kraft, Warren H	
Krickeberg, Roy W	
Krishnamurthi, Gautam	
Krishnamurthi, Sidhart	2016, 17, 18
Kroeker, Andrew	
Kynes, Cason	2011
La Combe, Emile A	1931
La Prade, Loren H	1941, 42
Laakso, Albert M	
Laborde, Henri J	
LaBounty, Trey	
Lacey, Juan Carlos	
Lacey, Laurcene A	
Lachmund, Otto G	
Ladner, Ben	2006, 07
Laidlaw, Scott R	1972, 73, 74
Lamanuzzi, Victor	
Lamar, Kevin T	
Lambert, Thomas B	
Lancaster, Jarek	2010, 11, 12, 13
Landis, Craig S	1985, 86
Lang, Bruce	
Lange, Scott	
Langford, J. Michael	
Laord, William H	
Larsen, Neils T	
Lasater, Richard W. II	
Lasley, J.J	
Latham, Robert M	
Laubscher, Wesley F	
Laumeister, Clarence F	
Laverty, Roger M	
Lawson, James W	
Lazetich, Peter G	
Le, TaeVeon	
Le, Tuan Van	
Leahy, John G	
Ledeboer, Frederick B	
Lee, Austin	
Lee, Howard S	
Leeuwenburg, Richard P	1962, 63, 64
Liegber, Mitch	
Leiker, Tony W	
Lemon, J.R	
Lemon, Steven R	1980. 81. 83

Leonard, Matt Lettinich, Edward B		
Levy, David N		
Lewis, Chris		
Lewis, David R		
Lewis, John K		
Lewis, Laurence D		
Lightfoot, Dan R	1968, 69	70
Liljenwall, Theodore J		
Lilly, John K		
Lindskog, Stanley V		
Lindskog, Victor J	1940	), 41
Little, Walker		
Lloyd, Dallas	2013, 14, 15	), It
Lodato, Jack D Logan, Donjae		
Lohn, Nate	2013, 20	), ZI 1 1 1
Lofton, David	2004 0	, 1. . 06
Lofton, James D		
Loncar, Ken	1994	1, 95
Long, David		
Long, Joe E		
Long, Robert W		
Longinotti, John F		
Lonsinger, Donald B		
Loomis, Frederick C		
Lorig, Erik		
Lorimer, Delmar B		
Lortie, Joe E	1985, 86	5, 81
Lough, Charles		
Loukas, Alex Love, Bryce		
Lovelady, Michael	2013, 10, 11	) ) ) )
Lucas, Richard M		
Luck, Andrew		
Luckett, William E		
Ludeke, Frederick S		
Ludeke, John M		
Lueders, Blake		
Lynch, Jake	2019, 20	), 21
Lynch, John		
Lynn, Gary	1975, 76	5, 77
Lynn, Kelton	2006	5, 07
Lynn, Tom M		
Lyons, Wayne Lyons, Willard E		
Mabry, Tyler		
MacAlpine, Archibald B		
Macaluso, Nick		
Macaulay, John D		
Macaulay, Rob M	1	983
MacDonald, John W	1	1956
Macellari, Michael		
Machtolf, Mark A	1983	3, 84
MacMillan, Kevin B	1979, 80	), 81
Maddox, Dorian		
Madigan, Richard B		1946
Madsen, Josh		
Maentz, Robert C		
Mahoney, John V Mahoney, Philip A		
Maihen, Austin		
Mangan, Robert T		
Mangum-Farrar, Jacob	2018. 19	3, 21
Manley, Zahran		
Manning, Brian		
Mannon, William H		
Manoogian Norman V		





Manoukian, Donald J	
	1954, 55, 57
Marchin, Jeff T	
Marcus, Lenard	
Marecic, Owen	
Margala, Kenneth J	1971
Margerum, Kenneth	1977, 78, 79, 80
Marinelli, Chris	
Marks, William P	
Marohnic, David J	1981, 82, 83, 84
Marquess, Mark E	1966, 67, 68
Marrero, David	
Marriott, Joseph S	
Marshall, Robert G. II	105/ 55
Martin, Brent J	
Martin, Folrest S	1972, 73, 74
Martin, Jonathan	2009, 10, 11
Martin, Joseph C	1972 73
Martin, Lugene B	
, 0	, ,
Martinez, Blake	
Martinez, Martin J	1981
Marx, Daniel	2014, 15, 16, 17
Masifilo, Matt	
Mason, Grant	
Mason, John F	
Massey, Thomas J	1967, 68
Mastin, Robert H	1941
Mathias, Robert B	
Matter, Kyle	
Matthews, Robert E	
Mattran, Tim	
Mattson, Robert M. (Bo)	1980
Mauro, Josh	
Maxfield, Blaine	1007
Mayers, Frank B	
Maynor, Pat	2005, 06, 07, 08
Mayrhofer, Leonard F	
	1952
McAndrew, Tom	1952 2006, 07, 08, 09
McAndrew, Tom McBride, Bert	1952 2006, 07, 08, 09 2007, 08, 09
McAndrew, Tom McBride, Bert McCaffrey, Christian	1952 2006, 07, 08, 09 2007, 08, 09 2014, 15, 16
McAndrew, Tom McBride, Bert McCaffrey, Christian McCaffrey, Edward T	1952 2006, 07, 08, 09 2007, 08, 09 2014, 15, 16 1986, 87, 89, 90
McAndrew, Tom McBride, Bert McCaffrey, Christian McCaffrey, Edward T	1952 2006, 07, 08, 09 2007, 08, 09 2014, 15, 16 1986, 87, 89, 90
McAndrew, Tom	1952 2006, 07, 08, 09 2007, 08, 09 2014, 15, 16 1986, 87, 89, 90 1940, 41
McAndrew, Tom	1952 2006, 07, 08, 09 2007, 08, 09 2014, 15, 16 1986, 87, 89, 90 1940, 41
McAndrew, Tom	1952 2006, 07, 08, 09 2007, 08, 09 2014, 15, 16 1986, 87, 89, 90 1940, 41 1954 1976, 77
McAndrew, Tom	
McAndrew, Tom	1952 2006, 07, 08, 09 2007, 08, 09 2014, 15, 16 1986, 87, 89, 90 1940, 41 1976, 77 2004, 05, 06
McAndrew, Tom	
McAndrew, Tom	
McAndrew, Tom	1952 2006, 07, 08, 092007, 08, 092014, 15, 16 1986, 87, 89, 901940, 4119541976, 772004, 05, 0619391970, 71, 721968, 69, 70
McAndrew, Tom	

McGovern, Larry D	
	1974, 76
McGraw, Tyrone	
McGillicuddy, James	
McGregor, Robert A	1079
McKay, Charles W	1051
McKee, Tanner	
McKeever, Barry J	1985, 86, 87, 88
McKenna, John F	
McKenna, Thomas J	
McKenzie, Douglas B	1967, 68
McKittrick, Jack W	1947, 48
McLaughlin, Connor	
McLaughlin, Mike	
McMillan, Donald C	
McMillan, Frank L	
McMillan, George	
McMillen, Roderick E. Jr	
McMillin, Jeri L	
McNally, Bo	2006, 07, 08, 09
McNitzky, Richard	2016, 17, 18, 19
Medved, Anton J	1942
Meeks, Quenton	2015, 16, 17
Meiners, Arnold W.J	1939, 40, 42
Meinken, Geoff	
Melloway, Marvin L	10/10
Mennie, Carl	
Merlo, James L	
Merlo, Richard M	
Merrill, James A	
Merrill, Than	
Merriman, Lloyd A	1946
Mertz, Laurence L	1921, 22
Mervin, Daniel D	1947, 48, 49
Mescher, Kevin	
Messer, Phillip H	1966, 67, 68
Messer, Phillip H Metcalf, Drake	1966, 67, 68
Messer, Phillip H Metcalf, Drake Meyer, Frederick D	1966, 67, 68 2021 1939, 40, 41
Messer, Phillip H	1966, 67, 68 2021 1939, 40, 41 1950, 51
Messer, Phillip H	1966, 67, 68 2021 1939, 40, 41 1950, 51 1971, 72
Messer, Phillip H	1966, 67, 68 2021 1939, 40, 41 1950, 51 1971, 72
Messer, Phillip H	1966, 67, 68 2021 1939, 40, 41 1950, 51 1971, 72 1988, 89 1975, 76
Messer, Phillip H	1966, 67, 68 2021 1939, 40, 41 1950, 51 1971, 72 1988, 89 1975, 76
Messer, Phillip H	1966, 67, 68 2021 1939, 40, 41 1950, 51 1971, 72 1988, 89 1975, 76
Messer, Phillip H	1966, 67, 68 2021 1939, 40, 41 1950, 51 1971, 72 1988, 89 1975, 76 1964 1923, 24, 25
Messer, Phillip H	1966, 67, 68 2021 1939, 40, 41 1950, 51 1971, 72 1988, 89 1975, 76 1964 1923, 24, 25 .2018, 19, 20, 21
Messer, Phillip H	1966, 67, 68 2021 1939, 40, 41 1950, 51 1971, 72 1988, 89 1975, 76 1964 1923, 24, 25 2018, 19, 20, 21 1990, 91, 92
Messer, Phillip H	1966, 67, 6820211939, 40, 411950, 511971, 721988, 891975, 7619641923, 24, 25 2018, 19, 20, 211990, 91, 92
Messer, Phillip H	1966, 67, 6820211939, 40, 411950, 511971, 721988, 891975, 7619641923, 24, 25 2018, 19, 20, 211990, 91, 9219262019, 20, 21
Messer, Phillip H	1966, 67, 6820211939, 40, 411950, 511971, 721988, 891975, 7619641923, 24, 25 2018, 19, 20, 211990, 91, 9219262019, 20, 211907, 08
Messer, Phillip H	1966, 67, 6820211939, 40, 411950, 511971, 721988, 891975, 761964, 25 2018, 19, 20, 211990, 91, 9219262019, 20, 212019, 20, 211907, 08
Messer, Phillip H	1966, 67, 6820211939, 40, 411950, 511971, 721988, 891975, 7619641923, 24, 25 2018, 19, 20, 211990, 91, 9219262019, 20, 21197, 08 1995, 96, 97, 98
Messer, Phillip H	1966, 67, 6820211939, 40, 411950, 511971, 721988, 891975, 761923, 24, 25 2018, 19, 20, 211990, 91, 9219262019, 20, 211907, 08 1995, 96, 97, 9819671967
Messer, Phillip H	1966, 67, 6820211939, 40, 411950, 511971, 721988, 891975, 7619641923, 24, 25 2018, 19, 20, 211990, 91, 9219262019, 20, 211907, 08 1995, 96, 97, 9819672006, 07 2012, 13, 14, 15
Messer, Phillip H	1966, 67, 6820211939, 40, 411950, 511971, 721988, 891975, 7619641923, 24, 25 2018, 19, 20, 211990, 91, 9219262019, 20, 211907, 08 1995, 96, 97, 9819672006, 07 2012, 13, 14, 15
Messer, Phillip H	1966, 67, 6820211939, 40, 411950, 511971, 721988, 891975, 7619641923, 24, 25 2018, 19, 20, 211990, 91, 9219262019, 20, 211907, 08 1995, 96, 97, 9819672006, 07 2012, 13, 14, 15
Messer, Phillip H	1966, 67, 6820211939, 40, 411950, 511971, 721988, 891975, 7619641923, 24, 25 2018, 19, 20, 211990, 91, 9219662019, 20, 211907, 08 1995, 96, 97, 9819672006, 07 2012, 13, 14, 151931
Messer, Phillip H	1966, 67, 6820211939, 40, 411950, 511971, 721988, 891975, 7619641923, 24, 25 2018, 19, 20, 211990, 91, 921907, 08 1995, 96, 97, 9819672006, 07 2012, 13, 14, 151931 1991, 92, 93, 942018, 19, 20
Messer, Phillip H	1966, 67, 6820211939, 40, 411950, 511971, 721988, 891975, 7619641923, 24, 25 2018, 19, 20, 211990, 91, 921907, 08197, 08197, 08197, 08197, 08197, 08197, 08197, 08197, 08197, 08197, 081967, 681967, 981967, 981967, 981967, 66
Messer, Phillip H	1966, 67, 6820211939, 40, 411950, 511971, 721988, 891975, 761923, 24, 251990, 91, 921990, 91, 922019, 20, 211997, 9819672006, 072006, 071991, 92, 93, 942018, 19, 201995, 661995, 661995, 661995, 661995, 66
Messer, Phillip H	1966, 67, 6820211939, 40, 411950, 511971, 721988, 891975, 761923, 24, 251990, 91, 921990, 91, 922019, 20, 211997, 981967206, 07206, 071991, 13, 14, 15193119311991, 92, 93, 942018, 19, 201965, 661965, 661966, 07, 09, 10
Messer, Phillip H.  Metcalf, Drake	1966, 67, 6820211939, 40, 411950, 511971, 721988, 891975, 7619641923, 24, 25 2018, 19, 20, 211990, 91, 922019, 20, 211907, 08 1995, 96, 97, 9819672006, 07 2012, 13, 14, 151931 1991, 92, 93, 942018, 19, 201965, 66 1906, 07, 09, 101948, 491948, 49
Messer, Phillip H.  Metcalf, Drake	1966, 67, 6820211939, 40, 411950, 511971, 721988, 891975, 7619641923, 24, 25 2018, 19, 20, 211990, 91, 922019, 20, 211907, 08 1995, 96, 97, 9819672006, 07 2012, 13, 14, 151931 1991, 92, 93, 942018, 19, 201965, 66 1906, 07, 09, 101948, 491948, 491923, 24, 25 1993, 95, 96, 97
Messer, Phillip H.  Metcalf, Drake	1966, 67, 6820211939, 40, 411950, 511971, 721988, 891975, 761923, 24, 25 2018, 19, 20, 211990, 91, 921907, 08 1995, 96, 97, 9819672006, 07 2012, 13, 14, 151931 1991, 92, 93, 942018, 19, 20, 201965, 661965, 661965, 661965, 661965, 661948, 491948, 491948, 491948, 491948, 491948, 491948, 901948, 491948, 90197, 08, 09
Messer, Phillip H.  Metcalf, Drake	1966, 67, 6820211939, 40, 411950, 511971, 721988, 891975, 7619641923, 24, 25 2018, 19, 20, 211990, 91, 922019, 20, 211907, 081967206, 07 2012, 13, 14, 15193119311967, 98, 942018, 19, 20, 39, 942018, 19, 20, 39, 942018, 19, 20, 39, 942018, 19, 20, 39, 942018, 19, 20, 39, 942018, 19, 20, 39, 942018, 19, 20, 39, 942018, 19, 20, 39, 942018, 19, 20, 39, 942018, 19, 20, 39, 942018, 19, 20, 39, 942018, 19, 20, 30, 912018, 19, 20, 30, 912018, 19, 20, 30, 912018, 19, 20, 30, 912018, 19, 20, 30, 91
Messer, Phillip H.  Metcalf, Drake	1966, 67, 6820211939, 40, 411950, 511971, 721988, 891975, 761964, 25 2018, 19, 20, 211990, 91, 922019, 20, 211907, 0819672006, 07 2012, 13, 14, 1519311991, 92, 93, 942018, 19, 20196719671968, 97, 9819671991, 92, 93, 941965, 07, 09, 101948, 491923, 24, 251993, 95, 96, 971907, 08, 091970, 08, 091970, 08, 091970, 08, 091970, 08, 091970, 08, 09
Messer, Phillip H.  Metcalf, Drake	1966, 67, 6820211939, 40, 411950, 511971, 721988, 891975, 7619641923, 24, 25 2018, 19, 20, 211990, 91, 922019, 20, 211907, 0819672006, 07 2012, 13, 14, 1519311991, 92, 93, 942018, 19, 20196719671968, 97, 9819671968, 97, 981969, 97, 981991, 92, 93, 942018, 19, 201968, 97, 981969, 97, 981969, 97, 981969, 97, 981969, 97, 981969, 97, 981969, 97, 981969, 97, 981968, 98, 98, 99, 99197, 08, 091981, 82, 83, 8419411909, 10
Messer, Phillip H.  Metcalf, Drake	1966, 67, 6820211939, 40, 411950, 511971, 721988, 891975, 7619641923, 24, 25 2018, 19, 20, 211990, 91, 921907, 08 1995, 96, 97, 9819672006, 07 2012, 13, 14, 151931 1991, 92, 93, 942018, 19, 201965, 66 1906, 07, 09, 101948, 49 1993, 95, 96, 971977, 08, 09 1981, 82, 83, 8419411990, 101909, 10
Messer, Phillip H.  Metcalf, Drake	1966, 67, 6820211939, 40, 411950, 511971, 721988, 891975, 7619641923, 24, 25 2018, 19, 20, 211990, 91, 921907, 08 1995, 96, 97, 9819672006, 07 2012, 13, 14, 151931 1991, 92, 93, 942018, 19, 201965, 66 1906, 07, 09, 101948, 491923, 24, 25 1993, 95, 96, 971907, 08, 09 1981, 82, 83, 8419411909, 101977, 781929, 30, 31
Messer, Phillip H.  Metcalf, Drake	1966, 67, 6820211939, 40, 411950, 511971, 721988, 891975, 7619641923, 24, 25 2018, 19, 20, 211990, 91, 921907, 08 1995, 96, 97, 9819672006, 07 2012, 13, 14, 151931 1991, 92, 93, 942018, 19, 201965, 66 1906, 07, 09, 101948, 491923, 24, 25 1993, 95, 96, 971907, 08, 09 1981, 82, 83, 8419411909, 101977, 781929, 30, 31

Molfino, Albert A	1905, 06
Moller, John M. (Jack)	1976
Molsalve, Carlos A	1934
Monmouth, Reuben L. Jr	1972
Monson, Chris S	1980, 81, 82
Monteeth, Richard J	1952, 53
Montgomery, Ty	
Moore, Casey19	99, 2000, 01, 02
Moore, Dennis J	1968, 69, 70
Moore, Evan	
Moore, Francis J	
Moore, Miles N	
Moore, Patrick S	
Moore, Rob G	1980, 81, 82, 83
Moore, Robert R	
Morabito, Justin	
Moran, Matthew R	1981, 82, 83, 84
Morehouse, Charles J	
Morley, Samuel R	
Morley, Vivirn A	
Morris, Allyn E	1947
Morris, Brian M	
Morris, Carl G Morrison, Benjamin F	
Morze, David S	1942
Moscrip, James H	
Mosich, Anthony J	
Motherway, Matt	
Muagututia, Myles	
Mueller, Mark	
Muller, Donald F	1927 28 29
Muller, Wes C	
Mullin, Jack W	
Mullins, Eric D	
Mulroy, Vincent D	1976. 77. 78
Munger, John R	
Munroe, Richard P	
Murphy, Alameen	2015, 16, 17, 18
Murphy, Chester G	
Murphy, Kyle	
Murphy, Michael	1925, 26, 27
Murphy, Trent	
Murray, Gary S	
Murray, Paul C	
Muster, Brad W	1984, 85, 86, 87
Muth, Ben	
Myers, Glenn C	1963, 64, 65
Naatjes, Darin	
Naber, Kenneth E	
Nafzinger, James	
Nagel, Otto A	
Nash, Dan	
Natcher, Stanlus Z	
Neal, Joe F	
Neal, Ronald B	1910
Neff, John R	
Neill, Michael R	
Neill, Philip S.	
Neill, William C. Jr	
Nelson, Darrin M	
Nelson, David E	
Nelson, Keanu	
Nevers, Ernest A	
Newberry, Jared	
Newhouse, Brent	
Newton, Michael E	
Nichols, Blaik	
	170/ 03 6/

Nichalaan William H	
Nicholson, William H	1967, 68
Nickel, Paul19	989, 90, 91, 93
Nicolet, Robert A	
Nikolai, Irvin	
Nnoli, Emeka	
Noble, Michael F19	
Nolan, Zach	
Norberg, Henry F. Jr	
Norgard, Alvar A	
Norman, Richard M	
Norris, George D	
Norwood, Toby19	
Nottingham, Brett	
Nugent, Drake	
Nunes, Josh	2010, 11, 12
Nye, Blaine F	1965, 66, 67
Nye, Tom A	
O'Connor, Robert C	
O'Neal, Edmond	
Ogle, William A	
Okereke, Bobby20	
Okwo, Michael20	
Olenchalk, John H	
Oliver, Richard E	
Olmsted, Clarence E	1910
Olsen, Nathan	
Olson, David	2013
Olugbode, Kyle20	
Orme, Charles H. Jr	1938, 39, 40
Orvick, Kenneth E	
Osaisai, Wopamo20	005, 06, 07, 08
Oser, Thomas	2014
Oshinowo, Babatunde Jr20	
Ostrander, Dale H	1960
Ostrander, T.C20	04, 05, 06, 07
Ostrander, William R	004, 05, 06, 07 1965
Ostrander, William R Ostrom, Sig R	004, 05, 06, 07 1965 1973, 74, 75
Ostrander, William R Ostrom, Sig R Otoupal, Vince19	004, 05, 06, 07 1965 1973, 74, 75
Ostrander, William R Ostrom, Sig R Otoupal, Vince19 Ottmar, David A	004, 05, 06, 07 1965 1973, 74, 75 089, 90, 91, 92 1972, 73
Ostrander, William R	004, 05, 06, 07 1965 1973, 74, 75 089, 90, 91, 92 1972, 73
Ostrander, William R	004, 05, 06, 07 1965 1973, 74, 75 089, 90, 91, 92 1972, 73 004, 05, 06, 07 1906, 07
Ostrander, William R	004, 05, 06, 07 1965 1973, 74, 75 889, 90, 91, 92 1972, 73 004, 05, 06, 07 1906, 07
Ostrander, William R	004, 05, 06, 07 1965 1973, 74, 75 889, 90, 91, 92 1972, 73 004, 05, 06, 07 1906, 07 008, 09, 10, 11 013, 14, 15, 16
Ostrander, William R	004, 05, 06, 07 
Ostrander, William R	004, 05, 06, 0719681973, 74, 75 089, 90, 91, 921972, 73 004, 05, 06, 071906, 07 008, 09, 10, 11 013, 14, 15, 161933
Ostrander, William R	004, 05, 06, 0719681973, 74, 75 089, 90, 91, 921972, 73 004, 05, 06, 071906, 07 008, 09, 10, 11 013, 14, 15, 1619332019, 201932, 33
Ostrander, William R	004, 05, 06, 07 
Ostrander, William R	004, 05, 06, 07 
Ostrander, William R	004, 05, 06, 07 
Ostrander, William R	004, 05, 06, 07
Ostrander, William R	004, 05, 06, 07
Ostrander, William R	004, 05, 06, 07
Ostrander, William R	004, 05, 06, 07
Ostrander, William R	004, 05, 06, 07
Ostrander, William R	004, 05, 06, 07
Ostrander, William R	004, 05, 06, 07
Ostrander, William R	004, 05, 06, 07
Ostrander, William R	004, 05, 06, 07
Ostrander, William R	004, 05, 06, 07
Ostrander, William R	004, 05, 06, 07
Ostrander, William R	004, 05, 06, 07
Ostrander, William R	004, 05, 06, 07
Ostrander, William R	004, 05, 06, 07
Ostrander, William R	004, 05, 06, 07
Ostrander, William R	004, 05, 06, 07
Ostrander, William R	004, 05, 06, 07
Ostrander, William R	004, 05, 06, 07





Patchett, Ernest L	
	1925, 26
Patitucci, Frank M	
Patrick, John C.	
Pattersen, David E	
Patterson, Jamal-Rashad2	1333, 42
Patton, Chester G	
Patu, Ari	
Paulman, William H	1935, 36, 38
Pavko, Michael R	1965, 66
Pavlic, John W	
Paye, John A	,
Paye, John P	
Payne, Kevin N	
Pease, Grant	
Peat, Andrus	
Peat, Nathaniel	2019, 20, 21
Peck, Edward L	1913
Peck, Kendall	1947 49
Peek, Bo	
Pelluer, Arnold	
Pelouze, Robert F	
Pemberton, John R	1906, 07, 09
Perez, Jordan	2015, 16, 17, 18
Perreault, Pierre E	1970, 71, 72
Pershing, Richard S	1919 20 21
Peter, Donald G	
Peterson, Dennis W	,
Peterson, Robert L	
Peterson, Thor J	
Petrucci, Kyle	2020, 21
Pettigrew, Gary L	1963, 64, 65
Pettingill, Henry S. Jr	
Pfeifer, Travis	
Phelps, Robert C	, ,
Pheney, William D	
Phillips, Andrew2	
Phillips, Caleb	
Phillips, Damon	
Phillips, Harrison2	2014, 15, 16, 17
Phillips, Ralph L	
Phillips, Tobin	, ,
Phleger, Atherton M	
	1946 47 48
Dicazo Dobbio	
Picazo, Robbie	2010, 11, 12
Pierce, Brett	2010, 11, 12
Pierce, Eric	2010, 11, 12 2000, 01, 03 1988, 89, 90
Pierce, Brett	2010, 11, 12 2000, 01, 03 1988, 89, 90
Pierce, Brett Pierce, Eric Pigott, John S.	2010, 11, 12 2000, 01, 03 1988, 89, 90 1976, 77, 78
Pierce, Brett Pierce, Eric Pigott, John S Pike, Gary E	2010, 11, 12 2000, 01, 03 1988, 89, 90 1976, 77, 78 1958, 59
Pierce, Brett	2010, 11, 12 2000, 01, 03 1988, 89, 90 1976, 77, 78 1958, 59 1983
Pierce, Brett	2010, 11, 12 2000, 01, 03 1988, 89, 90 1976, 77, 78 1958, 59 1983 .988, 89, 90, 91
Pierce, Brett	2010, 11, 12 2000, 01, 03 1988, 89, 90 1976, 77, 78 1958, 59 1983 .988, 89, 90, 91 2012, 13, 14, 15
Pierce, Brett	2010, 11, 12 2000, 01, 03 1988, 89, 90 1976, 77, 78 1958, 59 1983 .988, 89, 90, 91 2012, 13, 14, 15 27, 98, 99, 2000
Pierce, Brett	2010, 11, 122000, 01, 031988, 89, 901976, 77, 781958, 591983 .988, 89, 90, 91 .2012, 13, 14, 152013, 14
Pierce, Brett	2010, 11, 122000, 01, 031988, 89, 901976, 77, 781958, 591983 .988, 89, 90, 91 .2012, 13, 14, 152013, 14
Pierce, Brett	2010, 11, 122000, 01, 031988, 89, 901976, 77, 781958, 591983 .988, 89, 90, 91 .2012, 13, 14, 152013, 142013, 14
Pierce, Brett	2010, 11, 122000, 01, 031988, 89, 901976, 77, 781958, 591983 .988, 89, 90, 91 .2012, 13, 14, 152013, 142013, 141956, 581898
Pierce, Brett	2010, 11, 122000, 01, 031988, 89, 901976, 77, 781958, 591983 .988, 89, 90, 91 2012, 13, 14, 15 17, 98, 99, 20002013, 141956, 5818982018, 21
Pierce, Brett	2010, 11, 122000, 01, 031988, 89, 901976, 77, 781958, 591983, 988, 89, 90, 91 2012, 13, 14, 15 2012, 13, 14, 152013, 141956, 582013, 141956, 58
Pierce, Brett. Pierce, Eric. Pigott, John S. Pike, Gary E. Pimental, William E. Pinckney, Jon. Pippens, Ra'Chard Pitts, DeRonnie. Plantaric, Eddie Plain, Louis C. III. Plate, Horatio R. Player, Stephen W. Pleis, Mitchell F.	2010, 11, 122000, 01, 031988, 89, 901976, 77, 781958, 591983, 99, 90, 91 2012, 13, 14, 15 2017, 98, 99, 20002013, 141956, 582018, 211960, 611977, 78
Pierce, Brett	2010, 11, 122000, 01, 031988, 89, 901976, 77, 781958, 591988, 89, 90, 91 2012, 13, 14, 15 2017, 98, 99, 20002013, 141956, 582018, 211960, 611977, 781968, 69, 70
Pierce, Brett. Pierce, Eric. Pigott, John S. Pike, Gary E. Pimental, William E. Pinckney, Jon. Pippens, Ra'Chard Pitts, DeRonnie. Plantaric, Eddie. Plain, Louis C. III. Plate, Horatio R. Player, Stephen W. Pleis, Mitchell F. Plunkett, James W. Pogorelc, James	2010, 11, 122000, 01, 031988, 89, 901976, 77, 781958, 591988, 89, 90, 91 2012, 13, 14, 15 37, 98, 99, 20002013, 141956, 582018, 211960, 611977, 781968, 69, 70
Pierce, Brett	2010, 11, 122000, 01, 031988, 89, 901976, 77, 781958, 591988, 89, 90, 91 2012, 13, 14, 15 207, 98, 99, 20002013, 141956, 582018, 211960, 611977, 781968, 69, 702021
Pierce, Brett	2010, 11, 122000, 01, 031988, 89, 901976, 77, 781958, 591988, 89, 90, 91 2012, 13, 14, 15 307, 98, 99, 20002013, 141956, 581956, 581960, 611977, 781968, 69, 70202119561977, 78
Pierce, Brett	2010, 11, 122000, 01, 031988, 89, 901976, 77, 781958, 591988, 89, 90, 91 2012, 13, 14, 15 307, 98, 99, 20002013, 141956, 581956, 581960, 611977, 781968, 69, 70
Pierce, Brett	2010, 11, 122000, 01, 031988, 89, 901976, 77, 781958, 591988, 89, 90, 91 2012, 13, 14, 15 307, 98, 99, 20002013, 141956, 582018, 211960, 611977, 781968, 69, 70202119561977, 781958
Pierce, Brett	2010, 11, 122000, 01, 031988, 89, 901976, 77, 781958, 591988, 89, 90, 91 2012, 13, 14, 15 207, 98, 99, 20002013, 141956, 582018, 211960, 611977, 781968, 69, 70202119561971, 72, 731949, 501938, 39
Pierce, Brett	2010, 11, 122000, 01, 031988, 89, 901976, 77, 781958, 591988, 89, 90, 91 2012, 13, 14, 15 207, 98, 99, 20002013, 141956, 582018, 211960, 611977, 781968, 69, 70202119561971, 72, 731949, 501938, 392008
Pierce, Brett	2010, 11, 122000, 01, 031988, 89, 901976, 77, 781958, 591958, 89, 90, 91 2012, 13, 14, 15 207, 98, 99, 20002013, 141956, 581960, 611977, 781968, 69, 702021195619561971, 72, 731949, 501938, 39200820082000, 21
Pierce, Brett	2010, 11, 122000, 01, 031988, 89, 901976, 77, 781958, 591983, 89, 90, 91 2012, 13, 14, 15 207, 98, 99, 20002013, 141956, 582018, 211960, 611977, 781968, 69, 702021195619561971, 72, 731949, 501949, 501938, 3920082002, 211926
Pierce, Brett	2010, 11, 122000, 01, 031988, 89, 901976, 77, 781958, 591983, 99, 90, 91 2012, 13, 14, 15 207, 98, 99, 20002013, 141956, 582018, 211960, 611977, 781968, 69, 7019561971, 72, 731949, 501938, 3920082008, 211926, 211926, 2200, 211926

Poulson, Ward E	1924, 25, 26
Powell, Dylan	
Powell, Luke	2000, 01, 02, 03
Powell, Owen M	
Powers, Will	2006, 07, 08, 09
Pratt, Jordan	2012, 13, 14
Prelsnik, Charles J	1931
Presley, George J	
Preston, John B	1927, 28, 29
Preston, Patrick P	1967, 68, 69
Price, Eric E	1981, 82, 83, 84
Price, Fred V	1925
Price, James	1986, 87, 88, 89
Price, Robert L	
Primus, Frank	
Pritchard, Tavita	
Protiva, Eric V	
Pruitt, Leroy	
Prukop, Tom A	
Pryts, Andrew	
Ptacek, Edward D	
Puk, Kevin	
Purkitt, Claude H	
Pursell, Frank D	
Pursell, Stephen W	1960, 61, 62
Pyle, H. Carter Jr	
Pyle, John F	1976
Quaccia, Zack	
Quigley, Brett	
Quist, George	
Raffetto, Estral J	
Raftery, Michael R	1955, 56
Ragsdale, Richard A	
Raines, Jayson	2021
Raitt, C.B	1899, 1900, 01
Raitt, C.B	1899, 1900, 01
Raitt, C.B Rance, Marcus Rannells, Roland J	1899, 1900, 01 2007 1957
Raitt, C.BRance, MarcusRannells, Roland JRasmussen, Neil Jr	1899, 1900, 01 2007 1957 1936, 37
Raitt, C.B	1899, 1900, 01 2007 1957 1936, 37 1964, 65
Raitt, C.B	1899, 1900, 01 2007 1957 1936, 37 1964, 65 1946, 47, 48, 49
Raitt, C.B	1899, 1900, 01 2007 1957 1936, 37 1964, 65 1946, 47, 48, 49 1964, 65, 66
Raitt, C.B	1899, 1900, 01 2007 1957 1936, 37 1964, 65 1946, 47, 48, 49 1964, 65, 66 2013, 14, 15, 16
Raitt, C.B	1899, 1900, 01 2007 1957 1936, 37 1964, 65 1946, 47, 48, 49 1964, 65, 66 2013, 14, 15, 16 1989, 90, 91, 92
Raitt, C.B	1899, 1900, 01 2007 1936, 37 1964, 65 1946, 47, 48, 49 1964, 65, 66 2013, 14, 15, 16 1989, 90, 91, 92
Raitt, C.B	1899, 1900, 0120071936, 371964, 651964, 47, 48, 491964, 65, 662013, 14, 15, 161989, 90, 91, 921982
Raitt, C.B	1899, 1900, 01200719571936, 371964, 651946, 47, 48, 491964, 65, 662013, 14, 15, 161989, 90, 91, 9219821997
Raitt, C.B	1899, 1900, 01200719571936, 371964, 651964, 65, 662013, 14, 15, 161989, 90, 91, 9219901910, 13, 14
Raitt, C.B	1899, 1900, 01200719571936, 371964, 651964, 65, 662013, 14, 15, 161989, 90, 91, 92199219921910, 13, 141914, 152018, 19, 20, 21
Raitt, C.B	1899, 1900, 01200719571936, 371964, 651946, 47, 48, 492013, 14, 15, 161989, 90, 91, 9219901910, 13, 141914, 152018, 19, 20, 212018, 19, 20, 21
Raitt, C.B	1899, 1900, 01200719571936, 371964, 651946, 47, 48, 491964, 65, 662013, 14, 15, 161989, 90, 91, 92199219071910, 13, 141914, 152018, 19, 20, 212015, 16, 17
Raitt, C.B	1899, 1900, 01200719571936, 371964, 651946, 47, 48, 491964, 65, 662013, 14, 15, 161989, 90, 91, 9219971910, 13, 141914, 152018, 19, 20, 212015, 16, 171972, 731967, 68, 69
Raitt, C.B	1899, 1900, 01200719571936, 371964, 651946, 47, 48, 491964, 65, 662013, 14, 15, 161989, 90, 91, 92199219971914, 152018, 19, 20, 212015, 16, 171972, 731967, 68, 692012, 13, 14
Raitt, C.B	1899, 1900, 01
Raitt, C.B	1899, 1900, 01
Raitt, C.B	1899, 1900, 0120071936, 371946, 451946, 47, 48, 491946, 65, 662013, 14, 15, 161989, 90, 91, 921910, 13, 141914, 152018, 19, 20, 212015, 16, 171972, 731967, 68, 692012, 13, 141933, 341989, 90, 91, 92
Raitt, C.B	1899, 1900, 01
Raitt, C.B	1899, 1900, 01
Raitt, C.B	1899, 1900, 0120071936, 371946, 451946, 47, 48, 491946, 65, 662013, 14, 15, 161989, 90, 91, 921910, 13, 141914, 152018, 19, 20, 212015, 16, 171972, 731967, 68, 692012, 13, 141933, 341989, 90, 91, 921977, 78, 791965, 66, 671918, 19
Raitt, C.B	1899, 1900, 01200719571936, 371964, 651964, 65, 662013, 14, 15, 161989, 90, 91, 921910, 13, 141914, 152018, 19, 20, 212015, 16, 171972, 731972, 731972, 731973, 341933, 341989, 90, 91, 921977, 78, 791965, 66, 671918, 19
Raitt, C.B	1899, 1900, 01200719571936, 371964, 651964, 65, 662013, 14, 15, 161989, 90, 91, 921910, 13, 141914, 152018, 19, 20, 212015, 16, 171972, 731967, 68, 692012, 13, 141933, 341989, 90, 91, 921977, 78, 791965, 66, 671918, 192009, 102008
Raitt, C.B	1899, 1900, 01200719571936, 371964, 651964, 65, 662013, 14, 15, 161989, 90, 91, 921910, 13, 141911, 152018, 19, 20, 212015, 16, 171972, 731967, 68, 691918, 191933, 341933, 341989, 90, 91, 921977, 78, 791965, 66, 671918, 192009, 102008195219521952
Raitt, C.B	1899, 1900, 01200719571936, 371964, 651964, 65, 662013, 14, 15, 161989, 90, 91, 921910, 13, 141914, 152018, 19, 20, 212015, 16, 171972, 731967, 68, 692012, 13, 141914, 151972, 731967, 68, 691972, 731989, 90, 91, 921977, 78, 791965, 66, 671918, 192009, 10200819521971, 72
Raitt, C.B	1899, 1900, 01
Raitt, C.B	1899, 1900, 01200719571936, 371946, 651946, 47, 48, 491946, 65, 662013, 14, 15, 161989, 90, 91, 9219921914, 152018, 19, 20, 212015, 16, 171972, 731967, 68, 692012, 13, 141913, 341989, 90, 91, 921977, 78, 791965, 66, 671918, 192009, 10200819521971, 722010, 12, 131894, 951975, 76, 77, 78
Raitt, C.B	1899, 1900, 0120071936, 371946, 651946, 47, 48, 491964, 65, 662013, 14, 15, 161989, 90, 91, 9219911914, 152018, 19, 20, 212015, 16, 171972, 731967, 68, 692012, 13, 141933, 341989, 90, 91, 921977, 78, 791965, 66, 671918, 19200819521971, 721894, 951975, 76, 77, 781975, 76, 77, 781975, 76, 77, 781973, 33, 34, 35
Raitt, C.B	1899, 1900, 01200719571936, 371964, 651946, 47, 48, 491964, 65, 662013, 14, 15, 161989, 90, 91, 921914, 152018, 19, 20, 212015, 16, 172018, 19, 20, 212015, 16, 171972, 731967, 68, 692012, 13, 141933, 341989, 90, 91, 921977, 78, 791965, 66, 671918, 192009, 1019521971, 721972, 731984, 95
Raitt, C.B	1899, 1900, 0120071936, 371946, 651946, 47, 48, 491946, 65, 662013, 14, 15, 161989, 90, 91, 9219921914, 152018, 19, 20, 212015, 16, 171972, 731967, 68, 692012, 13, 141933, 341989, 90, 91, 921977, 78, 791965, 66, 671918, 19200819521971, 721972, 731973, 341989, 90, 91, 921975, 76, 77, 781975, 76, 77, 781975, 76, 77, 781933, 34, 352011, 12, 13, 141907

Rice, Arthur H	1898, 99
Rice, Gordon	1949, 51
Rice, J. Bermingham	
Rich, Ellsworth L	
Richards, Jordan	
Richardson, Albert	
Richardson, Bruce G	
Richardson, Jack	
Richardson, Kevin M Riegel, Gordon S	
Righter, Cornelius E	1917 19 20
Rinker, Robert L	
Rintala, Rudolph A	
Risser, Randy	
Ritchey, Craig S	
Ritchie, Jon	
Roberts, Ellery	1990, 92, 93
Robesky, Donald A	
Roberts, Jemari	
Robesky, Kenneth L	
Robinson, Alex	
Robinson, Benjamin B	
Robinson, Caleb	
Robinson, Chuck201	1988, 89
Robison, Noel J Robison, Doug C	
Robnett, Timothy L	
Rodgers, Kit	
Rodolph, Frank E. Jr	1899
Rogers, Charles O	
Rogers, Douglas K	
Rogers, Levi	
Rogers, William B. Jr	
Roggeman, Timothy (Buck)	
	1986, 87, 88, 89
Roggeman, Timothy (Buck)	1986, 87, 88, 89 1947, 48
Roggeman, Timothy (Buck) Rohrer, Robert L Rominger, Joseph C Roosevelt, William K	1986, 87, 88, 89 1947, 48 1978 1901, 04
Roggeman, Timothy (Buck) Rohrer, Robert L Rominger, Joseph C Roosevelt, William K Root, John P	1986, 87, 88, 89 1947, 48 1978 1901, 04 1965, 66, 67
Roggeman, Timothy (Buck) Rohrer, Robert L Rominger, Joseph C Roosevelt, William K Root, John P	1986, 87, 88, 89 1947, 48 1978 1901, 04 1965, 66, 67 1979, 80, 81, 82
Roggeman, Timothy (Buck) Rohrer, Robert L Rominger, Joseph C Roosevelt, William K Root, John P Rose, Christopher C	1986, 87, 88, 891947, 4819781901, 041965, 66, 67 1979, 80, 81, 821948, 49
Roggeman, Timothy (Buck) Rohrer, Robert L Rominger, Joseph C Roosevelt, William K Root, John P Rose, Christopher C Rose, Kenneth C	1986, 87, 88, 891947, 4819781901, 041965, 66, 67 1979, 80, 81, 821948, 491948
Roggeman, Timothy (Buck) Rohrer, Robert L Rominger, Joseph C Roosevelt, William K Root, John P Rose, Christopher C Rose, Kenneth C Rosekrans, John N	1986, 87, 88, 89 1947, 48 1901, 04 1965, 66, 67 1979, 80, 81, 82 1948, 49 1963, 64, 65
Roggeman, Timothy (Buck) Rohrer, Robert L Rominger, Joseph C Roosevelt, William K Root, John P Rose, Christopher C Rose, Kenneth C Rosekrans, John N Ross, Thomas L	1986, 87, 88, 891947, 481901, 041965, 66, 67 1979, 80, 81, 821948, 491963, 64, 65
Roggeman, Timothy (Buck) Rohrer, Robert L Rominger, Joseph C Roosevelt, William K Root, John P Rose, Christopher C Rose, Kenneth C Rosekrans, John N Ross, Thomas L Roth, Almon E Rothert, Harlow P	1986, 87, 88, 891947, 481901, 041965, 66, 67 1979, 80, 81, 821948, 491963, 64, 6519091928, 29, 30
Roggeman, Timothy (Buck) Rohrer, Robert L Rominger, Joseph C Roosevelt, William K Root, John P Rose, Christopher C Rose, Kenneth C Rosekrans, John N Ross, Thomas L Roth, Almon E Rothert, Harlow P	1986, 87, 88, 891947, 481901, 041965, 66, 67 1979, 80, 81, 821948, 491963, 64, 6519091928, 29, 30 2012, 13, 14, 15
Roggeman, Timothy (Buck) Rohrer, Robert L Rominger, Joseph C Roosevelt, William K. Root, John P. Rose, Christopher C Rose, Kenneth C Rosekrans, John N. Ross, Thomas L. Roth, Almon E. Rothert, Harlow P.	1986, 87, 88, 891947, 4819781965, 66, 67 1979, 80, 81, 821948, 491948, 491928, 29, 30 2012, 13, 14, 151933, 34, 35
Roggeman, Timothy (Buck) Rohrer, Robert L Rominger, Joseph C Roosevelt, William K. Root, John P. Rose, Christopher C Rose, Kenneth C Rosekrans, John N. Ross, Thomas L Roth, Almon E Rothert, Harlow P. Rotto, Torsten Rouble, Lawrence E Rounds, George S.	1986, 87, 88, 891947, 4819781901, 041965, 66, 67 1979, 80, 81, 821948, 491963, 64, 6519091928, 29, 30 2012, 13, 14, 151933, 34, 35
Roggeman, Timothy (Buck) Rohrer, Robert L Rominger, Joseph C Roosevelt, William K. Root, John P. Rose, Christopher C Rosekrans, John N. Ross, Thomas L. Roth, Almon E. Rothert, Harlow P. Rotto, Torsten Rouble, Lawrence E. Rounds, George S. Rounsaville, Guy Jr.	1986, 87, 88, 891947, 4819781901, 041965, 66, 67 1979, 80, 81, 821948, 491963, 64, 6519081928, 29, 30 2012, 13, 14, 151933, 34, 3519601962, 63, 64
Roggeman, Timothy (Buck) Rohrer, Robert L Rominger, Joseph C Roosevelt, William K. Root, John P. Rose, Christopher C Rose, Kenneth C Rosekrans, John N. Ross, Thomas L Roth, Almon E Rothert, Harlow P. Rotto, Torsten Rouble, Lawrence E Rounds, George S.	1986, 87, 88, 891947, 4819781901, 041965, 66, 67 1979, 80, 81, 821948, 491963, 64, 6519091933, 34, 351933, 34, 3519601962, 63, 642019, 20, 21
Roggeman, Timothy (Buck) Rohrer, Robert L Rominger, Joseph C Roosevelt, William K Root, John P Rose, Christopher C Rose, Kenneth C Rosekrans, John N Rosh, Thomas L Roth, Almon E Rothert, Harlow P Rotto, Torsten Rouble, Lawrence E Rounds, George S Rounsaville, Guy Jr Rouse, Walter Rowen, Keith L	1986, 87, 88, 891947, 4819781965, 66, 67 1979, 80, 81, 821948, 491968, 29, 30 2012, 13, 14, 151960, 33, 34, 3519601962, 63, 642019, 20, 21
Roggeman, Timothy (Buck) Rohrer, Robert L Rominger, Joseph C Roosevelt, William K Root, John P Rose, Christopher C Rose, Kenneth C Rosekrans, John N Ross, Thomas L Roth, Almon E Roth, Harlow P Rotto, Torsten Rouble, Lawrence E Rounds, George S Rounsaville, Guy Jr Rouse, Walter	1986, 87, 88, 891947, 4819781901, 041965, 66, 67 1979, 80, 81, 821948, 491968, 64, 651933, 34, 351960, 611962, 63, 64
Roggeman, Timothy (Buck) Rohrer, Robert L Rominger, Joseph C Roosevelt, William K Root, John P Rose, Christopher C Rose, Kenneth C Rose, Kenneth C Rosh, Thomas L Roth, Almon E Rothert, Harlow P Rotto, Torsten Rouble, Lawrence E Rounds, George S Rounsaville, Guy Jr Rouse, Walter Rowen, Keith L Royse, Larry L	1986, 87, 88, 891947, 4819781901, 041965, 66, 67 1979, 80, 81, 821948, 491963, 64, 651933, 34, 351960, 611962, 63, 641960, 611972, 73, 741960, 61
Roggeman, Timothy (Buck) Rohrer, Robert L Rominger, Joseph C Roosevelt, William K Root, John P Rose, Christopher C Rose, Kenneth C Rosekrans, John N Rosh, Thomas L Roth, Almon E Rothert, Harlow P Rouble, Lawrence E Rounds, George S Rounasville, Guy Jr Rouse, Walter Rowen, Keith L Royse, Larry L Royster, Brandon Ruth, Nick	1986, 87, 88, 891947, 481901, 041965, 66, 67 1979, 80, 81, 821948, 491963, 64, 651933, 34, 351960, 612019, 20, 211972, 73, 741960, 612010, 03
Roggeman, Timothy (Buck) Rohrer, Robert L Rominger, Joseph C Roosevelt, William K. Root, John P. Rose, Christopher C. Rose, Kenneth C. Rosekrans, John N. Ross, Thomas L. Roth, Almon E. Rothert, Harlow P. Rotto, Torsten Rouble, Lawrence E. Rounds, George S. Rounsaville, Guy Jr. Rouse, Walter Rowen, Keith L. Royse, Larry L. Royster, Brandon Rubin, Dale F.	1986, 87, 88, 891947, 481901, 041965, 66, 67 1979, 80, 81, 821948, 491963, 64, 651933, 34, 351960, 612019, 20, 211972, 73, 741960, 612010, 03
Roggeman, Timothy (Buck) Rohrer, Robert L Rominger, Joseph C Roosevelt, William K Root, John P Rose, Christopher C Rose, Kenneth C Rosekrans, John N Ross, Thomas L Roth, Almon E Rothert, Harlow P Routle, Lawrence E Rounds, George S Rounds, George S Rouse, Walter Rowen, Keith L Royse, Larry L Royster, Brandon Rubin, Dale F Ruhl, Nick Rush, John P Rushing, T.J	1986, 87, 88, 891947, 481901, 041965, 66, 67 1979, 80, 81, 821948, 491963, 64, 651993, 34, 351966, 63, 6419091922, 73, 741960, 612019, 20, 211972, 73, 741966, 612010, 031988 2002, 03, 04, 05
Roggeman, Timothy (Buck) Rohrer, Robert L Rominger, Joseph C Roosevelt, William K Root, John P Rose, Christopher C Rosekrans, John N. Ross, Thomas L Roth, Almon E Rothert, Harlow P Rotto, Torsten Rouble, Lawrence E Rounds, George S Rounsaville, Guy Jr. Rouse, Walter Rowen, Keith L Royse, Larry L. Royster, Brandon Rubin, Dale F Ruhl, Nick Rush, John P Rushing, T.J. Rydstedt, Gustav	1986, 87, 88, 891947, 481901, 041965, 66, 67 1979, 80, 81, 821948, 491963, 64, 6519091928, 29, 30 2012, 13, 14, 151933, 34, 351960, 612019, 20, 211972, 73, 742010, 031960
Roggeman, Timothy (Buck) Rohrer, Robert L Rominger, Joseph C Roosevelt, William K Root, John P Rose, Christopher C Rose, Kenneth C Rosekrans, John N Ross, Thomas L Roth, Almon E Rothert, Harlow P Rothert, Harlow P Rounday, George S Rounday, George S Rounsaville, Guy Jr Rouse, Walter Royse, Larry L Royster, Brandon Rubin, Dale F Ruhl, Nick Rush, John P Rushing, T.J Rydstedt, Gustav Rye, John G	1986, 87, 88, 891947, 481901, 041965, 66, 67 1979, 80, 81, 821948, 491963, 64, 6519091928, 29, 30 2012, 13, 14, 151933, 34, 351966, 63, 6419091967, 63, 641967, 63, 641968, 63, 641969, 63, 641969, 63, 641969, 63, 641969, 63, 641969, 63, 641969, 63, 641969, 63, 641898, 63, 64, 651898, 64, 651898, 64, 651998,
Roggeman, Timothy (Buck) Rohrer, Robert L Rominger, Joseph C Roosevelt, William K. Root, John P. Rose, Christopher C Rosekrans, John N. Ross, Thomas L. Roth, Almon E. Rothert, Harlow P. Rotto, Torsten Rouble, Lawrence E. Rounds, George S. Rounsaville, Guy Jr. Rouse, Walter Rowen, Keith L. Royse, Larry L. Royster, Brandon Rubin, Dale F. Ruhl, Nick Rush, John P. Rushing, T.J. Rydstedt, Gustav Rye, John G. Ryska, Tom A.	1986, 87, 88, 891947, 4819781901, 041965, 66, 67 1979, 80, 81, 821948, 491963, 64, 6519031928, 29, 30 2012, 13, 14, 151933, 34, 3519601962, 63, 642019, 20, 211972, 73, 741960, 612001, 03196520081898 2002, 03, 04, 052005, 06, 071949, 50, 51
Roggeman, Timothy (Buck) Rohrer, Robert L Rominger, Joseph C Roosevelt, William K. Root, John P. Rose, Christopher C Rosekrans, John N. Rosekrans, John N. Rosh, Thomas L. Roth, Almon E. Rothert, Harlow P. Rotto, Torsten Rouble, Lawrence E. Rounds, George S. Rounsaville, Guy Jr. Rouse, Walter Royse, Larry L. Royse, Larry L. Royse, Larry L. Rubin, Dale F. Ruhl, Nick Rush, John P. Rushing, T.J. Rydstedt, Gustav Rye, John G. Ryska, Tom A. Sadler, James D.	1986, 87, 88, 891947, 4819781965, 66, 67 1979, 80, 81, 821948, 491968, 64, 6519081928, 29, 30 2012, 13, 14, 151933, 34, 35196019621972, 73, 741960, 612001, 0319652008, 03, 04, 052005, 06, 071949, 50, 511974, 751938
Roggeman, Timothy (Buck) Rohrer, Robert L Rominger, Joseph C Roosevelt, William K. Root, John P. Rose, Christopher C Rosekrans, John N. Rosekrans, John N. Rosth, Thomas L. Roth, Harlow P. Rotto, Torsten Rouble, Lawrence E. Rounds, George S. Rounsaville, Guy Jr. Rouse, Walter Rowen, Keith L. Royse, Larry L. Royster, Brandon Rubin, Dale F. Ruhl, Nick Rushin, John P. Rushing, T.J. Rydstedt, Gustav Rye, John G. Ryska, Tom A. Sadler, James D. Saibel, Charles M.	1986, 87, 88, 891947, 4819781901, 041965, 66, 67 1979, 80, 81, 821948, 491963, 64, 6519091933, 34, 3519601962, 63, 642019, 20, 211972, 73, 741960, 612001, 0319652008, 202008, 202008, 202008, 201948, 492019, 20, 211972, 73, 741960, 612001, 0319652008, 202008, 202008, 202008, 202008, 202009, 50, 511974, 751938
Roggeman, Timothy (Buck) Rohrer, Robert L Rominger, Joseph C Roosevelt, William K. Root, John P. Rose, Christopher C Rosekrans, John N. Rosekrans, John N. Rosekrans, John N. Roth, Almon E. Roth, Harlow P. Rotto, Torsten Rouble, Lawrence E. Rounds, George S. Rounsaville, Guy Jr. Rouse, Walter Rowen, Keith L. Royse, Larry L. Royster, Brandon Rubin, Dale F. Ruhl, Nick Rushin, John P. Rushing, T.J. Rydstedt, Gustav Rye, John G. Ryska, Tom A. Sadler, James D. Saibel, Charles M. Salem, J.B.	1986, 87, 88, 891947, 4819781965, 66, 67 1979, 80, 81, 821948, 491948, 491933, 34, 3519601962, 63, 642019, 20, 211972, 73, 741960, 612001, 03196520081898 2002, 03, 04, 052008, 06, 071974, 751934, 50, 511948, 50, 511948, 50, 511948, 50, 511948, 50, 511948, 50, 511948, 50, 511948, 50, 511948, 50, 511948, 50, 511948, 50, 511948, 50, 511948, 50, 51
Roggeman, Timothy (Buck) Rohrer, Robert L Rominger, Joseph C Roosevelt, William K. Root, John P. Rose, Christopher C Rosekrans, John N. Rosekrans, John N. Rost, Thomas L. Roth, Almon E. Rothert, Harlow P. Rotto, Torsten Rouble, Lawrence E. Rounds, George S. Rounsaville, Guy Jr. Rouse, Walter Royse, Larry L. Royster, Brandon Rubin, Dale F. Ruhl, Nick Rush, John P. Rushing, T.J. Rydstedt, Gustav Rye, John G. Ryska, Tom A. Sadler, James D. Saibel, Charles M. Salem, J.B. Salina, Adam	1986, 87, 88, 891947, 4819781901, 041965, 66, 67 1979, 80, 81, 821948, 491965, 64, 6519091933, 34, 3519601962, 63, 642019, 20, 211972, 73, 741960, 612001, 0319652008, 2009, 20, 2009, 2
Roggeman, Timothy (Buck) Rohrer, Robert L Rominger, Joseph C Roosevelt, William K. Root, John P. Rose, Christopher C. Rose, Kenneth C. Rosekrans, John N. Ross, Thomas L. Roth, Harlow P. Rotto, Torsten Rouble, Lawrence E. Rounds, George S. Rounsaville, Guy Jr. Rouse, Walter Royse, Larry L. Royser, Brandon Rubin, Dale F. Ruhl, Nick. Rush, John P. Rushing, T.J. Rydstedt, Gustav Rye, John G. Ryska, Tom A. Sadler, James D. Saibel, Charles M. Salmn, J.B. Salina, Adam. Sampson, Ralph G.	1986, 87, 88, 89
Roggeman, Timothy (Buck) Rohrer, Robert L Rominger, Joseph C Roosevelt, William K. Root, John P. Rose, Christopher C Rosekrans, John N. Rosekrans, John N. Rost, Thomas L. Roth, Almon E. Rothert, Harlow P. Rotto, Torsten Rouble, Lawrence E. Rounds, George S. Rounsaville, Guy Jr. Rouse, Walter Royse, Larry L. Royster, Brandon Rubin, Dale F. Ruhl, Nick Rush, John P. Rushing, T.J. Rydstedt, Gustav Rye, John G. Ryska, Tom A. Sadler, James D. Saibel, Charles M. Salem, J.B. Salina, Adam	1986, 87, 88, 89

Sande, John III	1968, 69, 70
Sande, John P. IV	.1997, 98, 99, 2000
Sanderman, Fred A	1942
Sanders, Barry J	2013, 14, 15
Sanders, Donald L	1951
Sanders, Isaiah	2020, 21
Sanders, Mark	1999
Sanderson, Reginald J	
Sappenfield, Joel W	1954, 55
Sargent, Gary A	1960, 61, 62
Sarell, Foster	
Satre, Philip G	1969, 70, 71
Saylor, Brent E	
Scarlett, Brennan	
Scarlett, Cameron	
Schaffer, Thomas	2017, 18, 19, 20
Schaklich, Timothy R	1970, 71
Scharff, Scott	
Schaupp, Karl L	1911, 12
Scheidecker, William R	
Scheller, Robert Sean	
Schimmelmann, Kevin	2002, 03, 04, 05
Schimpf, Kerry A	
Schindler, Greg	1050, 2000, 01, 02
Schmitt, Lawrence E Schneider, Philip D	
Scholfield, William R Scholze, Adam	1000
Schonert, Turk L	1077 70 70
Schott, Carl V	1934 35 36
Schrader, Carl F	1962 63 64
Schultz, Bryan	
Schultz, Dalton	2015 16 17
Schultz, Jack G	
Schwartz, Harry	
Schwartzstein, Sam	
Schwarzenbek, Francis	1917
Scott, Errol G	
Scott, Joseph K	
Scott, Kevin B	
Scott, Kevin T	1987, 88, 89, 90
Scott, Leland S	
Scott, Robert E	
Scott, William D	1970, 71, 72
Scribner, Frederick F	1931
Seabright, Benjamin F	1896
Seals, Brent	
Seale, Ricky	
Sears, Roger G	
Sebes, Nick	2001, 02, 03
Seeley, Carrol C	
Sellman, Roland	1926, 27, 28
Seymour, Peter M	1967, 68, 69
Seymour, Robert J	
Sgroi, Michael	
Shane, Mario	
Sharp, David B	
Shaw, David	
Shaw, Thomas L	
Shea, Charles A. III	
Shea, Ryan	
Sheehan, Dennis J	1969, 70, 71
Sheehan, Timothy G	
Sheldon, Willard H	
Sheller, Willard N Shelswell, Ian	
Sherman, Richard	
Shields. Harvey H	





Shinnefield, Patrick	1998
Shipkey, Arthur H	
Shipkey, Harry H19	
Shipkey, Theodore E19	
Shittu, Aziz2012,	
Shlaudeman, Karl W	
Shlaudeman, Robert19	
Shober, Sam20	113, 14, 15
Shockley, Hillary E	969, 70, 71
Shoemaker, William B19	
Shore, Robert A19	966, 67, 68
Shroyer, James L19	
Shuler, Graham20	
Shull, Rod J	
Sickmeier, Andrew C	1977, 78
Siemens, Jeffrey S19	74, 75, 76
Siemon, Jeffrey G19	69, 70, 71
Silva, Mike2003,	
Silvas, Nick	
Sim, William C	
Simkins, William J19	
Simmons, Brandon2015,	16 17 10
Simone, Michael A	1070 71
Simons, Carlton B	
Simpson, Ismail2003,	
Sims, John	
Sims, Robert F19	
Sims, Tim20	
Sinclair, Andy L1985,	
Sinclair, Tristan	
Single, Douglas W	1971, 72
Singler, William D19	73, 74, 75
Sinnerud, James A	1958
Sivara, Dean L	
Skaufel, Taylor2007,	08, 09, 10
Skrabo, Paul M19	
Slaker, Frank L.	
Skov, Patrick20	
Skov, Shayne2009,	
Slocum, Jaden2009,	
Slusher, Dale	
Smalling, Charles O	
Smiley, Arthur C.	
Smith, Aaron	
Smith, Alex2001,	
Smith, Allen20	05, 06, 07
Smith, Barrett C19	51, 52, 53
Smith, Edward A1899, 19	900, 01, 02
Smith, EJ	2020. 21
Smith, G.W	1903
Smith, James Z	
Smith, Kaden	
Smith, Lyle W	
Smith, Martin E19	
Smith, Rea E18	
Smith, S.P.	
Smith, Sidney B.	
Smith, Steve	
Smith, Terrell W	
Smith, Tim	
Smith, Warren L19	
Smitherum, Edgar	
Smythe, James J	
Snelson, Eric W1984,	85, 86, 87
Snider, John E19	72, 73, 74
Snider, Malcolm P19	
Snyder, Ben20	
Snyder, Clinton2006,	

Soderlund, Matt D1982, 83, 84, 85
Solomon, Fred F
Sones, Thomas H1970, 71
Soper, Harold C1914, 15
Sorensen, Loren R1953
South, Glenn E1939, 40
Southwood, Eric J1949, 51
Spanos, Michael2011
Spaulding, Alfred B1894, 95
Speights, Trevor2017, 18, 19
Spence, Daniel H1961, 62
Spragan, Donnie1996, 97, 98
Sprott, Walter K1902, 03, 04
Sproull, Henry F1921
St. Brown, Osiris2018, 19, 20
St. Geme, Edmond F1981, 82, 83, 84
St. Geme, Joseph W. III1977, 78, 79
St. Geme, Joseph W. Jr1950, 51, 52
St. Geme, Peter E1980, 81
Stahl, W. Fred1985, 86, 87
Stahle, Douglas C1939, 40, 41
Stallworth, Rollins2013, 14, 15
Stalwick, David K. (Kent)1978
Stamm, Edward A
Standlee, Norman S1938, 39, 40
Stanford, J.N
Stanton, John G
Starr, Silas
Steen, Sharcus1996, 97, 98, 99
Stein, Richard B
Steinberg, John C. Jr1951, 52, 53
Stenstrom, Steve
Stephen, Roy A1951, 52, 53, 54
Stephens, James D1977, 78
Stephens, Terrence2009, 10, 11, 12
Steuber, Harold A1959, 60, 61
Stevenson, Don V1974, 75, 76
Stevenson, Maxwell1998
Stewart, Donald2016, 17, 18, 19
Stewart, James R1952
Stewart, Jeremy2007, 08, 10, 11
Stewart, John K. Jr953, 54, 55
Stewart, Russell1997, 98, 99, 2000
Stice, Robert H1919, 20, 21
Stillwell, Roger H1972, 73, 74
Stimson, Dustin2002
Stockbauer, Marc1996, 97, 98, 99
Stojkovich, Andrew1938, 39
Stone, Glen J1971, 72, 73
Stone, Grant B1936, 37
Stonehouse, Paul1989, 90, 91, 92
Storum, William A1950, 51, 52
Stott, Edmund P1904, 05, 06
Straight, Herbert R1896
Strand, Justin1993
Strong, V. David1975, 76
Stubblefield, Don P1981, 82, 83
Stundell, Alfred L
Sturgeon, John B
Stutz, Andrew2010, 11
Sullens, Stephen
Sullivan, Mike
Summers, Alan
Summers, John J. (Jay)1978, 79, 80, 81 Summers, Jon1987, 88
30000000 1987 88
Sundheim, George M. (Duf)1973, 74 Supple, Frederick E. Jr1946

Sutherland, Sam	
Sutton, Richard X	
Svitek, Will	
Svitenko, Paul LSwan, Frederick H	1905, 80, 81 1924 25 26
Swann, Jovan	
Swanson, Pete	
Swanson, Peter L	1957, 58
Swarts, Clifton R	
Swartz, Donald E	
Sweeney, David F	
Swigart, Theodore E	
Swinton, Eliel	
Symonds, JaySymonds, Nathaniel M	
Taboada, Greg	
Tandy, Ray E	
Tanner, Edwin S. (Ted)	1951, 52, 53
Targhetta, Paul	
Tarpey, Paul A	1901, 02
Tarpley, A.J	
Tarr, William H	
Taylor, Albert W	
Taylor, Brian19 Taylor, Charles A	98, 99, 2000, 01
Taylor, Charles A Taylor, Edwin D	
Taylor, Gary	
Taylor, Jack R	
Taylor, Michael S	
Taylor, Perry N	
Taylor, Shield	2021
Taylor, Stepfan	
Taylor, Wilbur R	
Teeuws, John L	
Teeuws, Michael L	
Telesmanich, Jim191 Templeton, Robert L191	
Templeton, Robert M191	
TenBruggencate, Al J	
Tenn, David T	
Tennefoss, Marvin	
Terriell, Chester C	1908
Terrell, Drew	
Test, Eric B	
Theder, Richard R	
Thoburn, James H Thomas, Arthur B	
Thomas, Benjamin A	
Thomas, Chase	
Thomas, Eric	
Thomas, John M	
Thomas, Michael	
Thomas, Rooney	
Thomas, Solomon	
Thomas, Taijuan	
Thompson, James G	
Thompson, John M Thompson, Robert A	
Thompson, Robert N	
Thompson, Savann J	
Thorpe, Charles A	
Thurlow, Stephen C	
Tilton, Lloyd I	1913
Tinsley, Damion	
Tipton, David L	
Tipton, Thomas	
Titus, Michael G Tobin, Donald J	

Tod, Jay K	
Todd, Raymond W	
Toilolo, Levine	
Tolliver, Michael T	
Tolon, Kenneth	
Tolpinrud, Sean	
Tomerlin, Clemens	
Tomlinson, Daniel J	1971
Toner, Brian	
Toner, Eric	
Toner, Jet	
Toohill, Casey	
Toomer, Nicolas	
Toorvald, Philip S	
Topp, Gregory A	
Topping, William K	
Torrence, Leigh	
Traeger, William J	1899, 1900, 01
Traverso, Matt	
Tremayne, Brycen	
Trinh, Anthony	
Trojan, Jeff	
Trombetta, Julius C	
Trompas, Alexander G	
Trousset, Tony	
Trout, William W. Jr	1939
Tsoutsouvas, Louis S	
Tubbs, Austin	
Tucker, Casey	
Tunney, Jono	
Turner, Marcus	
Turner-Muhammad, Salim	
Turriziani, Alfred L	
Tyler, Andre M	1070 70 00 01
Tyler, Jay	2016, 17
Tyler, Jay Tyler, Mike	2016, 17 2014, 15, 16, 17
Tyler, Jay Tyler, Mike Udofia, Ekom	2016, 17 2014, 15, 16, 17 2006, 07, 08, 09
Tyler, Jay Tyler, Mike Udofia, Ekom Udofia, Udeme200	2016, 17 2014, 15, 16, 17 2006, 07, 08, 09 04, 05, 06, 07, 08
Tyler, Jay Tyler, MikeUdofia, Ekom Udofia, Udeme200 Ukropina, Conrad	2016, 17 .2014, 15, 16, 17 .2006, 07, 08, 09 04, 05, 06, 07, 08 .2013, 14, 15, 16
Tyler, Jay	2016, 17 .2014, 15, 16, 17 .2006, 07, 08, 09 04, 05, 06, 07, 08 .2013, 14, 15, 16 1957, 58
Tyler, Jay	2016, 17 .2014, 15, 16, 17 .2006, 07, 08, 09 04, 05, 06, 07, 08 .2013, 14, 15, 16 1957, 58 2018, 19
Tyler, Jay	2016, 17 .2014, 15, 16, 17 .2006, 07, 08, 09 .04, 05, 06, 07, 08 .2013, 14, 15, 16 1957, 58 2018, 19 2020, 21
Tyler, Jay	2016, 17 .2014, 15, 16, 17 .2006, 07, 08, 09 04, 05, 06, 07, 08 .2013, 14, 15, 161957, 582018, 192020, 21
Tyler, Jay	2016, 17 .2014, 15, 16, 17 .2006, 07, 08, 09 04, 05, 06, 07, 08 .2013, 14, 15, 161957, 582018, 192020, 21
Tyler, Jay	
Tyler, Jay	
Tyler, Jay	2016, 17 .2014, 15, 16, 17 .2006, 07, 08, 09 .04, 05, 06, 07, 08 .2013, 14, 15, 162018, 152020, 212011, 13 .1912, 13, 14, 151998, 951960, 61, 62
Tyler, Jay	





Vinson, Josiah	
	2003, 04, 05, 06
Volmert, Lawrence E	1964, 65, 66
Volpe, Jon	
Volta, Eric L	
Vucinich, Milton C	1940, 41, 42
Wade-Perry, Dalyn	
Wagner, Evan	
Wakefield, Charles	1942, 46
Waldo, John H	1918
Waldvogel, Jerry A	
watuvoget, Jerry A	1914, 15
Walker, David B	1972, 73, 74
Walker, David	1992. 93. 94. 95
Walker, Edgar L	
, ,	
Walker, Frank F	
Walker, Harold L	1947
Walker, Kelly J	1973. 74
Walsh, Chris	
Walsh, Thomas J	1959, 60, 61
Walters, Troy	1996, 97, 98, 99
Walton, H.A	
watton, n.A	1032, 1033
Walton, Jackson	
Ward, Lee	2011, 12, 13, 14
Wark, Thomas L	
,	, ,
Warnecke, John C	
Warwick, Gregory	
Washington, Demea G	1968, 69, 70
Washington, Gene A	
Wasik, Todd R	
Waters, Rich A	1974, 75, 76
Waters, Ryan	
Watkins, Frederick B	, ,
Watkins, Jordan	2013, 14, 15, 16
Watson, Donald R	1957, 58
Watson, Jarvis P	
Watts, Frank A	
Watts, Nicodemus	1993, 94, 95, 96
Weaver, Clark E	1962. 63
Weaver, Clark E	
Webb, Jami	1993, 94
Webb, Jami Weber, Chris E	1993, 94
Webb, Jami Weber, Chris E	1993, 94
Webbr, Jami Weber, Chris E Weber, Stephen	1993, 94 1983, 84, 85, 86 1987, 88
Webb, Jami	

White, Stephen F	1972, 73
White, Vincent D	
Whitehouse, Louis M	
Whitfield, Bob	
Whitfield, Kodi	
Whitt, Scott	
Whittemore, John R	1892
Whittle, Derek W	
Wiggin, Paul D	
Wilbur, John L	
Wilburn, Albert T	
Wilcox, Chester A	
Wilcox-Fogel, Nate	
Wiley, William M	
Wilkerson, Anthony	
Wilkes, Khalil	
Wilkin, John S	
Wilkins, Earl B	
Wilkinson, Michael P	
Willard, Michael R	
Willard, William C	
Williams, Bradley B	
Williams, Charles R	1966, 67
Williams, Fred L	
Williams, Howard L	
Williams, Ken R	
Williams, Lewis I	
Williams, Michael	2017. 18. 19
Williams, Noah	
Williams, Reagan	
Williams, Tank	
Williams, Thomas M	
Williams, Thomas N	1958
Williams, Tom	
Williams, Vaughn	1980. 81. 82. 83
Williams, Vaughn Williams, Vincent M Williamson Jordan	1978, 81
Williams, Vincent M Williamson, Jordan	2011, 12, 13, 14
Williams, Vincent M Williamson, Jordan Williamson, Kendall	2011, 12, 13, 14 2018, 19, 20, 21
Williams, Vincent M Williamson, Jordan Williamson, Kendall Willis, Anthony	2011, 12, 13, 14 2018, 19, 20, 21 1995, 96, 97
Williams, Vincent M Williamson, Jordan Williamson, Kendall Willis, Anthony Willock, Jason	1978, 81 2011, 12, 13, 14 2018, 19, 20, 21 1995, 96, 97 1999
Williams, Vincent M Williamson, Jordan Williamson, Kendall Willis, Anthony Willock, Jason Wilson, Dean R	
Williams, Vincent M Williamson, Jordan Williamson, Kendall Willis, Anthony Willock, Jason Wilson, Dean R Wilson, Elwood J	
Williams, Vincent M Williamson, Jordan Williamson, Kendall Willis, Anthony Willock, Jason Wilson, Dean R Wilson, Elwood J Wilson, Geoff	
Williams, Vincent M Williamson, Jordan Williamson, Kendall Willis, Anthony Willock, Jason Wilson, Dean R Wilson, Elwood J Wilson, Geoff Wilson, Gerald E	
Williams, Vincent M Williamson, Jordan Williamson, Kendall Willis, Anthony Willock, Jason Wilson, Dean R Wilson, Elwood J Wilson, Geoff Wilson, Gerald E	
Williams, Vincent M Williamson, Jordan Williamson, Kendall Willis, Anthony Willock, Jason Wilson, Dean R Wilson, Elwood J Wilson, Geoff Wilson, Gerald E Wilson, John H	
Williams, Vincent M Williamson, Jordan Williamson, Kendall Willis, Anthony Willock, Jason Wilson, Dean R Wilson, Elwood J Wilson, Geoff Wilson, Gerald E Wilson, John H Wilson, Michael Wilson, Nick	
Williams, Vincent M Williamson, Jordan Williamson, Kendall Willis, Anthony Willock, Jason Wilson, Dean R Wilson, Elwood J Wilson, Geoff Wilson, Gerald E Wilson, John H Wilson, Michael Wilson, Nick	
Williams, Vincent M Williamson, Jordan Williamson, Kendall Willis, Anthony Willock, Jason Wilson, Dean R Wilson, Elwood J Wilson, Geoff Wilson, Gerfd E Wilson, John H Wilson, Nichael Wilson, Nick Wilson, Philip C	
Williams, Vincent M Williamson, Jordan Williamson, Kendall Willis, Anthony Willock, Jason Wilson, Dean R Wilson, Elwood J Wilson, Geoff Wilson, Gerald E Wilson, John H Wilson, Michael Wilson, Nick Wilson, Philip C Wilson, Philip L. Jr	
Williams, Vincent M Williamson, Jordan Williamson, Kendall Willis, Anthony Willock, Jason Wilson, Dean R Wilson, Elwood J Wilson, Geoff Wilson, Gerald E Wilson, John H Wilson, Nick Wilson, Nick Wilson, Philip C Wilson, Philip L. Jr Wilson, Philip L	
Williams, Vincent M Williamson, Jordan Williamson, Kendall Willis, Anthony Willock, Jason Wilson, Dean R Wilson, Elwood J Wilson, Geoff Wilson, Gerald E Wilson, John H Wilson, Nick Wilson, Nick Wilson, Philip C Wilson, Philip L. Jr Wilson, Philip L Wilson, Philip L Wilson, Philip E Wilson, Philip E	
Williams, Vincent M Williamson, Jordan Williamson, Kendall Willis, Anthony Willock, Jason Wilson, Dean R Wilson, Elwood J Wilson, Gerdf Wilson, Gerdd E Wilson, Michael Wilson, Nick Wilson, Philip C Wilson, Philip L. Jr Wilson, Philip L. Jr Wilson, Philip L. Wilson, Philip L Wilson, Philip E Wilson, Stanley Wilson, William A	
Williams, Vincent M Williamson, Jordan Williamson, Kendall Willis, Anthony Willock, Jason Wilson, Dean R Wilson, Elwood J Wilson, Gerdle E Wilson, Gerald E Wilson, Michael Wilson, Nick Wilson, Philip C Wilson, Philip L. Jr Wilson, Philip L. Jr Wilson, Philip E Wilson, Stanley Wilson, William A Wilton, Frank S. Jr	
Williams, Vincent M Williamson, Jordan Williamson, Kendall Willis, Anthony Willock, Jason Wilson, Dean R Wilson, Geoff Wilson, Gerald E Wilson, Hillip C Wilson, Philip L. Jr Wilson, Philip L. Wilson, Philip L. Wilson, Philip L. Wilson, Stanley Wilson, Stanley Wilson, William A Wilton, Frank S. Jr Wimmer, Gary E	
Williams, Vincent M Williamson, Jordan Williamson, Kendall Willis, Anthony Willock, Jason Wilson, Dean R Wilson, Geoff Wilson, Gerald E Wilson, John H Wilson, Michael Wilson, Nick Wilson, Philip C Wilson, Philip L. Jr Wilson, Philip L. Jr Wilson, Stanley Wilson, William A Wilton, Frank S. Jr Wimmer, Gary E Wines, Blaine L	
Williams, Vincent M Williamson, Jordan Williamson, Kendall Willis, Anthony Willock, Jason Wilson, Dean R Wilson, Geoff Wilson, Gerald E Wilson, John H Wilson, Michael Wilson, Nick Wilson, Philip C Wilson, Philip L. Jr Wilson, Philip L. Wilson, Philip E Wilson, Philip E Wilson, Stanley Wilson, Stanley Wilson, Trank S. Jr Wilmer, Gary E Wines, Blaine L Winesberry, John C	
Williams, Vincent M Williamson, Jordan Williamson, Kendall Willis, Anthony Willock, Jason Wilson, Dean R Wilson, Geoff Wilson, Gerald E Wilson, John H Wilson, Michael Wilson, Nick Wilson, Philip C Wilson, Philip L. Jr Wilson, Philip L. Jr Wilson, Philip E Wilson, William A Wilton, Frank S. Jr Wilmer, Gary E Wines, Blaine L Winesberry, John C Winham, William P	
Williams, Vincent M Williamson, Jordan Williamson, Kendall Willis, Anthony Willock, Jason Wilson, Dean R Wilson, Geoff Wilson, Gerald E Wilson, John H Wilson, Michael Wilson, Philip C Wilson, Philip L. Jr Wilson, Philip L. Jr Wilson, Philip E Wilson, Wilson, Philip E Wilson, Stanley Wilson, Stanley Wilson, Trank S. Jr Wilmer, Gary E Wines, Blaine L Winesberry, John C Winham, William P Winnek, Phil S	
Williams, Vincent M Williamson, Jordan Williamson, Kendall Willis, Anthony Willock, Jason Wilson, Dean R Wilson, Geoff Wilson, Gerald E Wilson, John H Wilson, Michael Wilson, Nick Wilson, Philip C Wilson, Philip L. Jr Wilson, Philip L. Jr Wilson, Stanley Wilson, William A Wilson, William A Wilson, William A Wilson, William A Wilson, William P Winesberry, John C Winham, William P Winnek, Phil S Winters, Jerry E	
Williams, Vincent M Williamson, Jordan Williamson, Kendall Willis, Anthony Willock, Jason Wilson, Dean R Wilson, Geoff Wilson, Gerald E Wilson, Michael Wilson, Michael Wilson, Philip C Wilson, Philip L. Jr Wilson, Philip L. Jr Wilson, William A Wilson, William A Wilson, Stanley Wilson, Stanley Wilson, William A Wilson, William P Winesberry, John C Winham, William P Winnek, Phil S Winters, Jerry E	
Williams, Vincent M Williamson, Jordan Williamson, Kendall Willis, Anthony. Willock, Jason Wilson, Dean R Wilson, Elwood J Wilson, Geoff Wilson, Geoff Wilson, John H Wilson, Michael Wilson, Philip C Wilson, Philip L. Jr Wilson, Philip L. Jr Wilson, Philip L Wilson, Philip E Wilson, Stanley. Wilson, William A Wilton, Frank S. Jr Wilmer, Gay E Winesberry, John C Winsham, William P Winnek, Phil S Winters, Jerry E Wiser, Sean Wire, Coy	
Williams, Vincent M Williamson, Jordan Williamson, Kendall Willis, Anthony. Willock, Jason Wilson, Dean R Wilson, Elwood J Wilson, Geoff Wilson, Geoff Wilson, Michael Wilson, Michael Wilson, Philip C Wilson, Philip L. Jr Wilson, Philip L. Jr Wilson, Philip L Wilson, William A Wilton, Frank S. Jr Wilmer, Gary E Winesberry, John C Winsham, William P Winnek, Phil S Winters, Jerry E Wiser, Sean Wire, Coy Wittenau, Carl	
Williams, Vincent M Williamson, Jordan Williamson, Kendall Willis, Anthony. Willock, Jason Wilson, Dean R. Wilson, Geoff Wilson, Geoff Wilson, Gerald E Wilson, Michael Wilson, Michael Wilson, Philip C Wilson, Philip L. Jr Wilson, Philip L. Jr Wilson, Philip L. Wilson, Stanley Wilson, Stanley Wilson, William A Wilton, Frank S. Jr Wilmmer, Gary E Winesberry, John C Winham, William P Winham, William P Winnek, Phil S Winters, Jerry E Wire, Coy Wittenau, Carl Wittenau, Carl Wittman, Billy	
Williams, Vincent M Williamson, Jordan Williamson, Kendall Willis, Anthony Willock, Jason Wilson, Dean R Wilson, Elwood J Wilson, Geoff Wilson, Gerald E Wilson, Michael Wilson, Nick Wilson, Philip C Wilson, Philip L. Jr Wilson, Philip L. Jr Wilson, Philip L. Wilson, Stanley Wilson, Stanley Wilson, William A Wilton, Frank S. Jr Winmer, Gary E Wines, Blaine L Winham, William P Winham, William P Winnek, Phil S Winters, Jerry E Wiser, Sean Wire, Coy Wittman, Billy Wong, Kailee	
Williams, Vincent M Williamson, Jordan Williamson, Kendall Willis, Anthony Willock, Jason Wilson, Dean R Wilson, Elwood J Wilson, Geoff Wilson, Gerald E Wilson, Michael Wilson, Nick Wilson, Philip C Wilson, Philip L. Jr Wilson, Philip L. Jr Wilson, Philip L. Wilson, Wilson, Stanley Wilson, William A Wilson, William A Wilton, Frank S. Jr Winmer, Gary E Wines, Blaine L Wines, Blaine L Winham, William P Winham, William P Winters, Jerry E Winters, Jerry E Wire, Coy Wittman, Billy Wong, Kailee Woodcock, Elbert C	
Williams, Vincent M Williamson, Jordan Williamson, Kendall Willis, Anthony Willock, Jason Wilson, Dean R Wilson, Elwood J Wilson, Geoff Wilson, Gerald E	

Woollomes, James P	1920
Worden, Richard C	1927, 28
Worley, Davie E	1951
Wright, Josh	1990, 91, 92, 93
Wright, Matt	
Wright, Remound	
Wusu, Timi	
Wylie, James T	
Wylie, Robert M	
Wyman, David M	
Wyman, Michael E	
Wyrick, Jimmy	
Yancy, Austin	
Yankey, David	
Yazdi, Alex	
Young, Charles	
Young, Charlie	
Young, Chris M	
Young, Gordon A	
Young, Kelsey	2012. 13. 14
Young, William B	
Yules, Sam	
Yurosek, Benjamin	
Zager, Peter G	
Zagory, Aaron	
Zaltosky, Craig R	
Zappettini, Donald M	
Zellmer, Craig A	
Zentner, John R	
Zychlinski, Daniel	, , ,
•	



### **STANFORD** ASSISTANT COACHES



Alamar, Pete	2011-present	Special Teams Coordinator Defensive Backs
		Running Backs
Anderson Lance	1901-03 2007-present	Defensive Tackles
Allucison, Lance	2001-present	Outside Linebackers
		Recruiting Coordinator
		Willie Shaw Director of Defense
Axman, Steve	1986	Willie Shaw Director of DefenseOffensive Line
Baer, Kent	1995-2001	Inside • Outside Linebackers (1995-01)
		Defensive Coordinator (1999-01)Tight Ends (1984)
Baldwin, Dave	1984-88	Tight Ends (1984)
		Wide Receivers (1985-88)
Banker, Mark	2002	
Daniel Dhil	1040 41 1046 50	Secondary Line
Bengtson, Phil	1940-41, 1946-50	Line
Bible, Dana	1995-97	Offensive Coordinator Ouarterbacks
Billick Brian	1000 01	Wide Receivers
•		Tight Ends
Bloomgren Mike	2011-17	Tigrit Erius Offensive Line
		Andrew Luck Director of Offense
Borbely, Dave	1995-97	Offensive Line (Centers and Guards)
Boulware, Jay	2004	Running Backs
Brattan, Tom	1999-2000	Offensive Line (Centers and Guards)
Buh, Andy	2007-09	Linebackers
		Co-Defensive Coordinator (2008-09)
Carberry, Kevin	2018-20	Offensive Line
Charles, Russell	1977-79	Linebackers • Junior Varsity Coach (1977)
		Tight Ends (1978)
Christoff A I "Andy"	1002 2002 04 2000	Offensive Line (1979) Defensive Coordinator (1983, 2004, 2006)
Cillistoli, A.J. Alluy	1963, 2003-04, 2006	Co. Defensive Coordinator (1985, 2004, 2006)
Christianson Jack	1968-71	Co-Defensive Coordinator • Secondary (2003)
Cilistiansen, Jack	1300-11	Offensive Backfield (1969-70)
		Defensive Backs (1971)
Clark Monte	1993-94	Offensive Line
Cosbie. Doug	1993-94	Offensive Line
Cox, James E	1950	Assistant
Crook, Ron	2011-12	Tight Ends
Cross, Jack	1961-62	Ässistant
Cubit, Bill	2003-04	Quarterbacks (2003-04)
		Offensive Coordinator (2004) Freshmen Head Coach • Assistant (1973)
Cunningham, Gunther	1973-76	Freshmen Head Coach • Assistant (1973)
Common Devild W	1071 70	Defensive Line (1974-76)Offensive Backs
Currey, David W	19/1-/6	Uffensive Backs
Dalifiali, Ciffs		Offensive Line (Tackles and Tight Ends)
DoSylvia Torny G	1067 60	Freshmen Head Coach • Assistant (1967)
Desyttia, Terry G	1301-03	Defense (1968)
		Accietant (1969)
Detwiler, Chuck	1980-82	Defensive Backs
Dickey, William J	1971	Offensive Line
Diedrick, Bill	1998-2001	Offensive Coordinator
		Quarterbacks
		Receivers
Drevno, Tim	2007-10	Tight Ends
		Offensive Line
טurkin, ט.J	2007-09	
Dutton Pill	1070	Special TeamsDefensive Line
Dutton, Bill	1979	Assistant
		Defensive Coordinator
1 45500, 01111 1111111111111111111111111111		Quarterbacks • Receivers (1980)
		Offensive Coordinator (1981-83)
Fehring, Dutch	1949-66	Assistant
Foerster, Chris	1988-91	Assistant • Offensive Line (1988-90)
		Special Teams (1991)
Frease, Don	1076	Assistant
Freeman Tem	13/0	
rreeman, rom	2005-06	Offensive Line
·	2005-06	Run Game Coordinator
·	2005-06	Run Game Coordinator Tight Ends • Offensive Line (1987)
Gagnon, Gary	1987-88	Run Game CoordinatorTight Ends • Offensive Line (1987)
Gagnon, Gary	1987-88	Run Game CoordinatorTight Ends • Offensive Line (1987) Running Backs (1988)Assistant (1963-67)
Gagnon, Gary	1987-88	Run Game Coordinator Tight Ends • Offensive Line (1987) Running Backs (1988) Assistant (1963-67) Defense (1968-69)
Gagnon, Gary	1987-88	Run Game Coordinator Tight Ends • Offensive Line (1987) Running Backs (1988) Assistant (1963-67) Defense (1968-69) Defensive Backs (1970)
Gagnon, Gary	1987-88	Run Game Coordinator Tight Ends • Offensive Line (1987) Running Backs (1988) Assistant (1963-67) Defense (1968-69) Defensive Coordinator • Linebackers (1971)
Gambold, Bob		Run Game Coordinator Tight Ends • Offensive Line (1987) Running Backs (1988) Assistant (1963-67) Defense (1968-69) Defensive Backs (1970) Defensive Coordinator • Linebackers (1971) Assistant
Gambold, Bob		Run Game Coordinator Tight Ends • Offensive Line (1987) Running Backs (1988)
Gambold, Bob		Run Game Coordinator Tight Ends • Offensive Line (1987) Running Backs (1988) Assistant (1963-67) Defense (1968-69) Defensive Backs (1970) Defensive Coordinator • Linebackers (1971) Assistant

Gould, Ron	2016-present	Running Backs
Green, Denny	1977-78, 1980	Running Backs (1977-78)
		Offensive Coordinator (1980)
Hackett, Nathaniel	2005	Specialists • Recruiting Coordinator
Hamilton, Bones	1940-41	Backfield
Hamilton, Pep	2010-12	Wide Receivers • Quarterbacks
		Offensive Coordinator
		Andrew Luck Director of Offense
Hammerschmidt, Jeff	2006	Andrew Luck Director of OffenseOutside Linebackers
		Special Teams
Hammett, Ray	1946-49	Special reams Assistant
Hampton, Russell E	1966-67	Assistant
Handley, Ray	1972-73, 1979-83.	Linebackers (1972-73, 1979-80)
		Outside Linebackers (1981)
		Associate Head Coach (1982-83)
Hansen, Peter	2014-19	Inside Linebackers
Harbaugh, Jack	1980-81	Defensive Coordinator
Hart, Randy	2010-2015	Defensive Line
Harris, Bill	1995-98	Defensive Coordinator
	2005	SecondaryDefensive Coordinator
Hayes, Iom	2005	Defensive Coordinator
Harden Markant F	1070 70	Secondary
Hecker, Norbert E	1912-181	Defensive Coordinator • Defensive Line (1972-73)
		Defensive Coordinator • Linebackers (1974-76)
Haffarran Tarri	2020	Linebackers (1977-78)
Hellernan, Terry	2020-present	Offensive Line Secondary
Holmoe, Iom	1992-93	Secondary
Houck, Huason	1972-75	Freshmen Head Coach • Assistant (1972)
	1010	Offensive Line (1973-75)
Hunt, E. P. (Husky)	1940	
James, Dick	1980-82	
Jones, Robert A	1963, 1972	Freshmen Head Coach • Assistant (1963)
Kalla Basid	2002.02	Offensive Coordinator • Offensive Line (1972)
Kelly, David	2002-03	ASSOCIATE HEAD COACH
		Offensive Coordinator
Kananadu Babbu	2010 massant	Wide Receivers
Kennedy, Bobby	2018-present	Wide Receivers
Kerr, Larry	1984-88	Inside Linebackers (1984-85)
		Linebackers (1986)
Kettala Deter D	1072.76	Inside Linebackers (1987-88)Receivers
Kmatavia Datar C	1050.62	
Koflar Otto	1005 00	
Koner, Otto	1903-00	Offensive Line • Tight Ends (1986-87)
		Outside Linebackers (1988)
Katulski David	2012 12	Inside Linebackers (1988)
Krauso Harry G (Mooso)	1040	
Lavan Al	1070	Running Backs
Lawson lim	1940-41	Ends
Lindskog Vic	1942	Assistant
		Offensive Line
		Outside Linebackers (1985)
		Secondary (1986-88)
Lynn George M	1951-57	Assistant
Lynn Ron	2008-09	Co-Defensive Coordinator
Lynn, 1011		Assistant Head Coach
MacDuff, Larry	1980-83	Defensive Line (1980-81)
·, ,		Defensive Coordinator (1982)
		Defensive Line (1983)
Mannini. Dick	1984-89	Defensive Coordinator • Secondary (1984-85)
,		Defensive Coordinator • Defensive Line (1986-88)
		Inside Linehackers (1989)
Margerum, Ken	2004	Wide Receivers
Mason, Derek	2010-2013	Defensive Backs
,		Associate Head Coach
		Defensive Coordinator
		Willie Shaw Director of Defense
McCartney, Max	1969-71	Assistant (1969)
**		Defensive Line (1970-71)
McCarty, Peter	2002-03	Defensive Ends
McDonald, George	2004	Tight Ends
McDonell, John	2001, 2005	Offensive Line • Centers and Guards (2001)
		Offensive Line • Tackles and Tight Ends (2005)
McKenna, Jack	1958	Assistant
McLaughlin, Leon	1959-65	Assistant
		Outside Linebackers
Meister, Herman A	1957-58	Assistant
		Wide Receivers
		Offensive Line
		Assistant
		Offensive Line



### **STANFORD** ASSISTANT COACHES



Moses, Wayne	2002-03, 2005	Running Backs
Mosley, Earle	1997-98	Running Backs
Moultrie, Bill	1968-73	Defensive Backs (1968)
,		Frosh Head Coach • Assistant (1969-71)
		Special Teams (1972-73)
Morris Patrick	1995-96	Offensive Line • Tackles and Tight Ends
Nolson Miko	1000 01	Defensive Line
Nolon Nata	2006	Docruiting Coordinator Coordinator
Nelson, Nate		Recruiting Coordinator • Specialists
Nolan, Mike	1983	Inside Linebackers
Ottmar, Dave	1980-83	Tight Ends (1980-81)
		Running Backs • Tight Ends (1982)
		Wide Receivers (1983)
Patterson, Darrell	2005-06	Inside Linebackers
Peasley Edward	1966-70	Assistant (1966-67)
		Defensive Line (1968-69)
		Linebackers (1970)
Dolian Brian	2010 11	Special Teams Coordinator
Polidii, Diidii	2010-11	special realis coordinator
Preston, Buzz	1999-2001, 2006	Running Backs
Pritchard, Favita	2013-present	Running Backs
		Quarterbacks • Wide Receivers
		Kevin M. Hogan Quarterbacks Coach
		Andrew Luck Director of Offense (2018-present)
Ouinn. Tom	2002-05	
<b>C</b> , ·		Tight Ends • Special Teams Coordinator
		Recruiting Coordinator
		Outside Linebackers • Special Teams
Daymalda Dirrir	2015	Outside Linebackers • Special reams
keynolas, Diron	2015-present	Defensive Line
Ring, Bill	1992	Running Backs
		Wide Receivers
Roman, Greg	2009-10	Tight Ends
		Offensive Tackles
		Running Game CoordinatorAssistant
Ruetz, Joseph H	1951-56	Assistant
Rust, Rod	1963-66	Assistant
Samuel, Tony	1984-85	Defensive Line
Sams, Doug	2006	Offensive Line
		Inside Linebackers
Sanford Sr. Mike	2002	Offensive Coordinator • Quarterbacks
Sanford Ir Mike	2011-13	Running Backs
ournord or s, mile		Quarterbacks
		Wide Receivers
		Recruiting Coordinator
Schuhmann Scott	1000 02	Offensive Line
Schular Donny	1989-92	Öffensive Line
Schuler, Denny	1999-2001	Öffensive Line Defensive Backs
Schuler, Denny Schwartz, Marchmont	1999-2001	Öffensive Line
Schuler, Denny Schwartz, Marchmont Seifert, George E	1999-2001 1940-41 1972-74, 1977-79	Öffensive LineDefensive BacksBackfieldDefensive Backs
Schuler, Denny Schwartz, Marchmont Seifert, George E	1999-2001 1940-41 1972-74, 1977-79	Öffensive Line Defensive Backs Backfield Defensive Backs Defensive Coordinator
Schuler, Denny Schwartz, Marchmont Seifert, George E Shafer, Scott	1999-2001 1940-41 1972-74, 1977-79 2007	
Schuler, Denny Schwartz, Marchmont Seifert, George E. Shafer, Scott	1999-2001 1940-41 1972-74, 1977-79 2007	
Schuler, Denny Schwartz, Marchmont Seifert, George E. Shafer, Scott	1999-2001 1940-41 1972-74, 1977-79 2007	
Schuler, Denny Schwartz, Marchmont Seifert, George E. Shafer, Scott	1999-2001 1940-41 1972-74, 1977-79 2007	Öffensive Line Defensive Backs Backfield Defensive Backs Defensive Coordinator Assistant Head Coach Tight Ends Offensive Coordinator Wide Receivers
Schuler, Denny		
Schuler, Denny		Öffensive Line Defensive Backs Backfield Defensive Backs Defensive Coordinator Assistant Head Coach Tight Ends Offensive Coordinator Wide Receivers
Schuler, Denny		
Schuler, Denny		
Schuler, Denny		
Schuler, Denny Schwartz, Marchmont Seifert, George E. Shafer, Scott Shaw, Bryan Shaw, David Shaw, Willie		
Schuler, Denny Schwartz, Marchmont Seifert, George E. Shafer, Scott Shaw, Bryan Shaw, David Shaw, Willie Shea, Terry		
Schuler, Denny Schwartz, Marchmont Seifert, George E. Shafer, Scott Shaw, Bryan Shaw, David Shaw, Willie Shea, Terry		
Schuler, Denny Schwartz, Marchmont Seifert, George E. Shafer, Scott Shaw, Bryan Shaw, David Shaw, Willie Shea, Terry		
Schuler, Denny Schwartz, Marchmont Seifert, George E. Shafer, Scott Shaw, Bryan Shaw, David Shaw, Willie Shea, Terry Shipkey, Harry		
Schuler, Denny Schwartz, Marchmont Seifert, George E. Shafer, Scott Shaw, Bryan Shaw, David Shaw, Willie Shea, Terry Shipkey, Harry		
Schuler, Denny Schwartz, Marchmont Seifert, George E. Shafer, Scott Shaw, Bryan Shaw, David Shaw, Willie Shea, Terry Shipkey, Harry Shurmur, Patrick		
Schuler, Denny Schwartz, Marchmont Seifert, George E. Shafer, Scott Shaw, Bryan Shaw, David Shaw, Willie Shea, Terry Shipkey, Harry Shurmur, Patrick Single, Doug		
Schuler, Denny Schwartz, Marchmont Seifert, George E. Shafer, Scott Shaw, Bryan Shaw, David Shaw, Willie Shea, Terry Shipkey, Harry Shurmur, Patrick Single, Doug Singler, Bill		
Schuler, Denny Schwartz, Marchmont Seifert, George E. Shafer, Scott Shaw, Bryan Shaw, David Shaw, Willie Shea, Terry Shipkey, Harry Shurmur, Patrick Single, Doug Singler, Bill		
Schuler, Denny Schwartz, Marchmont Seifert, George E. Shafer, Scott Shaw, Bryan Shaw, David Shaw, Willie Shea, Terry Shipkey, Harry Shurmur, Patrick Single, Doug Singler, Bill		
Schuler, Denny Schwartz, Marchmont Seifert, George E. Shafer, Scott Shaw, Bryan Shaw, David Shaw, Willie Shea, Terry Shipkey, Harry Shurmur, Patrick Single, Doug Singler, Bill Smith, Homer		
Schuler, Denny Schwartz, Marchmont Seifert, George E. Shafer, Scott Shaw, Bryan Shaw, David Shaw, Willie Shea, Terry Shipkey, Harry Shurmur, Patrick Single, Doug Singler, Bill Smith, Homer Stamm, Ed		
Schuler, Denny Schwartz, Marchmont Seifert, George E. Shafer, Scott Shaw, Bryan Shaw, David Shaw, Willie Shea, Terry Shipkey, Harry Shurmur, Patrick Single, Doug Singler, Bill Smith, Homer Stamm, Ed		
Schuler, Denny Schwartz, Marchmont Seifert, George E. Shafer, Scott Shaw, Bryan Shaw, David Shaw, Willie Shea, Terry Shipkey, Harry Shurmur, Patrick Single, Doug Singler, Bill Smith, Homer Stamm, Ed Stavely, Dan		
Schuler, Denny Schwartz, Marchmont Seifert, George E. Shafer, Scott Shaw, Bryan Shaw, David Shaw, Willie Shea, Terry Shipkey, Harry Shurmur, Patrick Single, Doug Singler, Bill Smith, Homer Stamm, Ed Stavely, Dan Taggart, Willie		
Schuler, Denny Schwartz, Marchmont Seifert, George E. Shafer, Scott Shaw, Bryan Shaw, David Shaw, Willie Shea, Terry Shipkey, Harry Shurmur, Patrick Single, Doug Singler, Bill Smith, Homer Stamm, Ed Stavely, Dan Taggart, Willie		
Schuler, Denny Schwartz, Marchmont Seifert, George E. Shafer, Scott Shaw, Bryan Shaw, David Shaw, Willie Shea, Terry Shipkey, Harry Shurmur, Patrick Single, Doug Singler, Bill Smith, Homer Stamm, Ed Stavely, Dan Taggart, Willie Tarver, Jason		
Schuler, Denny Schwartz, Marchmont Seifert, George E. Shafer, Scott Shaw, Bryan Shaw, David Shaw, Willie Shea, Terry Shipkey, Harry Shipkey, Harry Shurmur, Patrick Single, Doug Singler, Bill Smith, Homer Stamm, Ed Stavely, Dan Taggart, Willie Tarver, Jason Taylor, Chuck		
Schuler, Denny Schwartz, Marchmont Seifert, George E. Shafer, Scott Shaw, Bryan Shaw, David Shaw, Willie Shea, Terry Shipkey, Harry Shipkey, Harry Shurmur, Patrick Single, Doug Singler, Bill Smith, Homer Stamm, Ed Stavely, Dan Taggart, Willie Tarver, Jason Taylor, Chuck Taylor, Chuck Taylor, Chuck Taylor, Lance		
Schuler, Denny Schwartz, Marchmont Seifert, George E. Shafer, Scott Shaw, Bryan Shaw, David Shaw, Willie Shea, Terry Shipkey, Harry Shipkey, Harry Shurmur, Patrick Single, Doug Singler, Bill Smith, Homer Stamm, Ed Stavely, Dan Taggart, Willie Tarver, Jason Taylor, Chuck Taylor, Chuck Taylor, Chuck Taylor, Lance		
Schuler, Denny Schwartz, Marchmont Seifert, George E. Shafer, Scott Shaw, Bryan Shaw, David Shaw, Willie Shea, Terry Shipkey, Harry Shipkey, Harry Shurmur, Patrick Single, Doug Singler, Bill Smith, Homer Stamm, Ed Stavely, Dan Taggart, Willie Tarver, Jason Taylor, Chuck Taylor, Chuck Taylor, Chuck Taylor, Lance		
Schuler, Denny Schwartz, Marchmont Seifert, George E. Shafer, Scott Shaw, Bryan Shaw, David Shaw, Willie Shea, Terry Shipkey, Harry Shipkey, Harry Shurmur, Patrick Single, Doug Singler, Bill Smith, Homer Stamm, Ed Stavely, Dan Taggart, Willie Tarver, Jason Taylor, Chuck Taylor, Chuck Taylor, Chuck Taylor, Lance Theder, Roger		
Schuler, Denny Schwartz, Marchmont Seifert, George E. Shafer, Scott Shaw, Bryan Shaw, David Shaw, Willie Shea, Terry Shipkey, Harry Shipkey, Harry Shurmur, Patrick Single, Doug Singler, Bill Smith, Homer Stamm, Ed Stavely, Dan Taggart, Willie Tarver, Jason Taylor, Chuck Taylor, Chuck Taylor, Chuck Taylor, Lance Theder, Roger		
Schuler, Denny Schwartz, Marchmont Seifert, George E. Shafer, Scott Shaw, Bryan Shaw, David Shaw, Willie Shea, Terry Shipkey, Harry Shipkey, Harry Shurmur, Patrick Single, Doug Singler, Bill Smith, Homer Stamm, Ed Stavely, Dan Taggart, Willie Tarver, Jason Taylor, Chuck Taylor, Chuck Taylor, Lance Theder, Roger		
Schuler, Denny Schwartz, Marchmont Seifert, George E. Shafer, Scott Shaw, Bryan Shaw, David Shaw, Willie Shea, Terry Shipkey, Harry Shipkey, Harry Shurmur, Patrick Single, Doug Singler, Bill Smith, Homer Stamm, Ed Stavely, Dan Taggart, Willie Tarver, Jason Taylor, Chuck Taylor, Chuck Taylor, Lance Theder, Roger		
Schuler, Denny Schwartz, Marchmont Seifert, George E. Shafer, Scott Shaw, Bryan Shaw, David Shaw, Willie Shea, Terry Shipkey, Harry Shipkey, Harry Shurmur, Patrick Single, Doug Singler, Bill Smith, Homer Stamm, Ed Stavely, Dan Taggart, Willie Tarver, Jason Taylor, Chuck Taylor, Chuck Taylor, Lance Theder, Roger		
Schuler, Denny Schwartz, Marchmont Seifert, George E. Shafer, Scott Shaw, Bryan Shaw, David Shaw, Willie Shea, Terry Shipkey, Harry Shipkey, Harry Shurmur, Patrick Single, Doug Singler, Bill Smith, Homer Stamm, Ed Stavely, Dan Taggart, Willie Tarver, Jason Taylor, Chuck Taylor, Chuck Taylor, Lance Theder, Roger		

	Def	fensive Tackles • Recruiting Coordinator (2002)
	Assis	stant Head Coach • Defensive Tackles (2003-04)
Tolleson, Mike	1989-91	Inside Linebackers
Treadwell, Don	1995-96	Running Backs
Troppman, Jim	1968	Frosh Head Coach/Assistant
Turner, Keena	1992-94	Outside Linebackers
Turner, Morgan	2013-present	Tight Ends
Turner, Ron	1989-91	Tight EndsOffensive Coordinator
		Ouarterbacks
Vermeil, Richard A	1965-68	Frosh Head Coach • Assistant (1965)
Territory menandra mini		Assistant (1966-67)
		Backfield (1968)
vonAnnen Fred	1977-78 1982 1989 1992	-94Defensive Line (1977-78, 1982)
voin ppen, rrea	1311 10, 1302, 1303, 1332	Defensive Coordinator • Defensive Line (1989)
	Defens	sive Coordinator • Inside Linebackers (1992-94)
Walch Rill		Assistant
Walch limmy	1984-87	Running Backs
Waters, Dob	2005.06	Wido Pocoivors
White Clayton	2007-00	Wide Receivers Defensive Backs
White Mike	1064 71	Assistant (1964-67)
wille, Mike	1304-71	Offensive Line (1968-70)
		Offensive Coordinator • Offensive Line (1908-70)
Wilson Francis	1042	Frosh Head Coach • Assistant
Williams Fronk	1062	Assistant
Williams Tom	2002.04 Co	Defensive Coordinator • Linebackers (2002-03)
WILLIAIIIS, 10111	2002-04C0-	Inside Linebackers (2002-05)
Williams Vaughn	1004	Defensive Backs
Williams, vaugnn	1000.01	
willingnam, Tyrone	1989-91	Running Backs Wide Receivers
wilson, Mike	1992-94	Wide Receivers
Valendala Tanan	1004.05	Tight Ends
relovich, I ony	1984-85	Offensive Line
Zacharias, Phil	1995-2001	Defensive Ends
C 1(	11111 ( 1010	Special Teams
Complete information	unavailable before 1940.	

#### **Stanford Coaches Who Became NFL Coaches**

Phil Bengtson Dana Bible Brian Billick Wayne Moses Earle Mosley Mike Nolan Monte Clark Tom Quinn Jack Christiansen John Ralston Gunther Cunningham Mose Rison Rob Dowhower **Greg Roman** Tim Drevno Rod Rust Willie Shaw Vic Fangio Jim Fassel Terry Shea Bob Gambold Pat Shurmur Denny Green George Seifert Nathaiel Hackett Jason Tarver Pep Hamilton Lance Taylor Ray Handley Roger Theder Jim Harbaugh Ron Turner Tom Hayes Dick Vermeil Norb Hecker Fred vonAppen **Hudson Houck** Bill Walsh Al Lavan Mike White Tom Lovat Paul Wiggin Larry MacDuff Greg McMakin Tom Williams Tyrone Willingham Jim Mora Mike Wilson Pat Morris Phil Zacharias

#### Stanford Assistant Coaches Who Became Division I Head Coaches

Scott Shafer Terry Shea Homer Smith Steve Axman Dave Baldwin Mike Bloomgren Bill Cubit D.J. Durkin Willie Taggart Roger Theder Jack Harbaugh Don Treadwell Tom Holmoe Ron Turner Al Lavan Dick Vermeil Sonny Lubick Fred vonAppen Derek Mason Greg McMackin Trent Miles Bob Waters Mike White Tom Williams Tyrone Willingham Brian Polian Tony Samuel Mike Sanford, Sr.

2022 RECORD BOOK — 151

Mike Sanford, Jr.



### **STANFORD** QB LEGACY



#### **Quarterback Legacy**

Beginning with Frankie Albert, who earned All-America honors in 1940 and '41, and continuing with the likes of Bobby Garrett, John Brodie, Jim Plunkett, Mike Boryla, Guy Benjamin, John Elway, John Paye, Steve Stenstrom, Kevin Hogan, Todd Husak, Trent Edwards and Andrew Luck, Stanford has enjoyed a long tradition of excellence at the quarterback position for eight decades.

Plunkett won the 1970 Heisman Trophy and finished his career with a school and NCAA record 7,887 yards in total offense. After engineering Stanford's 27-17 upset victory over Ohio State in the 1971 Rose Bowl, Plunkett was the No. 1 pick in the 1971 NFL Draft by the New England Patriots. Luck presided over the three most prolific offenses in school history from 2009-11, leading the Cardinal to three straight bowl appearances and a top-10 ranking.

Four former quarterbacks – Garrett, Plunkett, Elway and Luck – were No. 1 picks in the NFL Draft while Brodie was a first-round draft pick by the San Francisco 49ers in 1956.

Four quarterbacks – Plunkett (XV, XVIII), Elway (XXI, XXI, XXIV, XXXII, XXXIII), Turk Schonert (XVI, XXII) and Guy Benjamin (XVI) have combined to play in 10 Super Bowls, winning five rings and earning two Super Bowl MVP awards.

Stanford quarterbacks have left an indelible mark in the evolution of the game. Albert was part of Clark Shaughnessy's T-formation scheme that revolutionized college football in the early 1940s. Under Albert's direction, Stanford was recognized as national champions by several polls following its undefeated season in 1940, which culminated with a 21-3 victory over Nebraska in the Rose Rowl

#### **NFL Ouarterbacks**

	Round	Team
Frankie Albert	1st	San Francisco 49ers (1946-52)
Guy Benjamin	2nd	Miami Dolphins (1978-79) • New Orleans Saints (1980)
		San Francisco 49ers (1981-84)
Mike Boryla	4th	Philadelphia Eagles (1974-76) • Tampa Bay Buccaneers (1978)
John Brodie	1st	San Francisco 49ers (1957-73)
Steve Dils	4th	Minnesota Vikings (1979-83)
		Los Angeles Rams (1984-87; 89) • Atlanta Falcons (1988)
Trent Edwards	3rd	Buffalo Bills (2007)
John Elway	1st	Denver Broncos (1983-98)
Randy Fasani	5th	Carolina Panthers (2002)
Bob Garrett	1st	Green Bay Packers (1954)
Kevin Hogan	5th	Kansas City Chiefs (2016) • Cleveland Browns (2016-17)
		Washington Redskins (2018) • Denver Broncos (2018)
Todd Husak	6th	Washington Redskins (2000) • Denver Broncos (2001)
		New York Jets (2002-03) • Cleveland Browns (2004)
Chad Hutchinson		Dallas Cowboys (2002-03) • Chicago Bears (2004)
Chris Lewis		Arizona Cardinals (2004)
Dave Lewis	5th	Cincinnati Bengals (1970-73)
Andrew Luck	1st	Indianapolis Colts (2012-present)
Dick Norman	5th	Chicago Bears (1961)
John Paye	10th	San Francisco 49ers (1987-88)
Hampton Pool	7th	Chicago Bears (1940-43)
Jim Plunkett	1st	New England Patriots (1971-75)
		San Francisco 49ers (1976-77) • Oakland Raiders (1978-81)
		Los Angeles Raiders (1982-86)
Turk Schonert	9th	Cincinnati Bengals (1980-85; 87-89) • Atlanta Falcons (1986)
Steve Stenstrom	4th	Chicago Bears (1995-98) • San Francisco 49ers (1999)

#### **Super Bowl Quarterbacks**

 Guy Benjamin
 San Francisco 49ers (XVI)

 John Elway
 Denver Broncos (XXI, XXII, XXIV, XXXII, XXXIII)

 Jim Plunkett
 Oakland Raiders (XV, XVIII)

 Turk Schonert
 Cincinnati Bengals (XVI, XXIII)

### Super Bowl MVP

John Elway (XXXIII) Jim Plunkett (XV)

#### 1970 Heisman Trophy Winner Jim Plunkett

In 1970, Jim Plunkett became Stanford's first and only player to win the Heisman Trophy as the best player in college football. Plunkett led the Indians to the Pacific-8 Conference title with a 9-3 record, including a 27-17 upset victory over previously undefeated Ohio State in the Rose Bowl.

He was the runaway winner for the trophy, garnering 510 of 1,059 first place ballots cast. He compiled 2,299 points to 1,401 for runner-up Joe Theismann of Notre Dame. In addition to the Heisman, Plunkett won the Maxwell Award, was a consensus first-team All-America, and was named Player of the Year by United Press International, Sporting News, Sport Magazine, the Walter Camp Association, and the American College Football Coaches Association.

He completed 191 of 358 passes for 2,715 yards, and he ran for another 183 yards, giving him 2,898 yards of total offense that season (a school and Pac-8 record). Highlights of the season include his 275 passing yards in a 24-14 drubbing of USC, 22-of-36 passing for 268 yards and four touchdowns in a 29-22 win against Washington, and a phenomenal 20-of-30 for 265 yards in the 1971 Rose Bowl, Plunkett's final game at Stanford.

After finishing eighth in the Heisman balloting as a junior in 1969, Plunkett turned down an opportunity to turn pro and returned to Stanford for his senior season. "Coach (John) Ralston, all of our coaches, and my teammates have been building something at Stanford for the past couple of years," Plunkett explained. "If I were to leave now, I would always have the feeling that I let them down before our goals were reached. Besides, we are always telling kids today not to drop out, to finish school, to set targets and to work towards them. What would they think if I were to drop out now for professional football?"

Plunkett returned to Stanford for the 1970 season and wound up having a storybook year he would never forget. He led the Indians to their first Rose Bowl appearance in 19 years and their first Rose Bowl victory in 30 seasons. His performance in the Rose Bowl earned him Most Valuable Player honors. He finished his career with 7,887 yards in total offense, which not only set a Stanford record but also established a new NCAA record.

He went on to become the number-one draft pick in the NFL by the New England Patriots. He played 16 seasons in the NFL with the Patriots, San Francisco 49ers and Oakland and Los Angeles Raiders. He was named NFL Rookie of the Year in 1971 and won two Super Bowl championships with the Raiders. He was the MVP of Super Bowl XV following the 1981 season when he led the Oakland Raiders over the Philadelphia Eagles. Three years later, Plunkett led the Los Angeles Raiders to a victory in Super Bowl XVIII over the Washington Redskins.

In November 1991, Plunkett's jersey number 16 became the second number retired in Stanford history (the first was Ernie Never's number 1). He is a member of the National Football Foundation College Football Hall of Fame and the Stanford Athletic Hall of Fame.

#### Plunkett's 1970 Game-by-Game Statistics

Opponent	Attempts	Completions	Percentage	Interceptions	Yards	TD
at Arkansas	39	22	.564	3	262	2
San Jose State	29	17	.586	0	302	1
at Oregon	38	18	.474	1	250	3
Purdue	36	15	.417	5	200	1
USC	31	19	.613	1	275	1
at Washington State	14	10	.714	0	224	2
at UCLA	37	18	.486	2	262	0
Oregon State	26	13	.500	2	210	3
Washington	36	22	.611	2	268	4
at Air Force	35	17	.486	0	182	0
at California	37	20	.541	2	280	2
Ohio State (Rose Bow	l) 30	20	.667	1	265	1

#### Plunkett's Career Passing Statistics

Season	Attempts	Completions	Percentage	Interceptions	Yards	TD
1968	268	142	.529	14	2,156	14
1969	336	197	.586	15	2,673	20
1970	388	211	.544	19	2,980	19
Totals	992	550	.544	48	7,809	53

2022 RECORD BOOK — 152





	New Orleans Saints	
Frankie Albert Brian Allen	San Francisco 49ers Indianapolis Colts	1946-52 2002-04
Jon Alston	St. Louis Rams	2002 04
	Oakland Raiders	
	Tampa Bay BuccaneersDetroit Lions	
	New Orleans Saints	
	Washington Redskins	
	Indianapolis Colts	
	New York Jets New England Patriots	2018-20
Stan Anderson	Cleveland Rams	2021
	Detroit Lions	1941
JJ Arcega-Whiteside.	Philadelphia Eagles	2019-present
Lester Archambeau	Green Bay Packers Atlanta Falcons	1990-92
	Denver Broncos	
	Buffalo Bills	
	San Francisco 49ers	
	Denver Broncos	
	Baltimore Ravens New York Giants	
	Pittsburgh Steelers	
Mike Askea	Denver Broncos	1973
	Pittsburgh Steelers	
	Denver Broncos St. Louis Rams	
	Washington Redskins	
	Minnesota Vikings	2000-01
	Oakland Raiders	
	Cleveland Browns Detroit Lions	
	New England Patriots	
	Houston Texans	
	Miami Dolphins	
	New Orleans Saints	2019-20
Jake Bailey		
Doug Baldwin	Seattle Seahawks	2011-18
Doug Baldwin Bruno Banducci		2011-18 1944-45
Bruno Banducci Gordon Banks	Seattle Seahawks Philadelphia Eagles San Francisco 49ers New Orleans Saints	
Doug Baldwin Bruno Banducci Gordon Banks	Seattle Seahawks Philadelphia Eagles San Francisco 49ers New Orleans Saints Dallas Cowboys	
Bruno Banducci	Seattle Seahawks	
Doug Baldwin	Seattle SeahawksPhiladelphia EaglesSan Francisco 49ersNew Orleans SaintsDallas CowboysDallas CowboysNew England PatriotsLos Angeles RamsPhoenix CardinalsMiami DolphinsHouston OilersMiami DolphinsNew Orleans SaintsSan Francisco 49ersWashington RedskinsChicago CardinalsNewark TornadoesPhiladelphia EaglesPhiladelphia Eagles	
Doug Baldwin	Seattle SeahawksPhiladelphia EaglesSan Francisco 49ersNew Orleans SaintsDallas CowboysDallas CowboysNew England PatriotsLos Angeles RamsPhoenix CardinalsMiami DolphinsHouston OilersMiami DolphinsNew Orleans SaintsSan Francisco 49ersWashington RedskinsChicago CardinalsNewark TornadoesPhiladelphia EaglesPhiladelphia EaglesTampa Bay BuccaneersSan Francisco 49ers	
Doug Baldwin	Seattle SeahawksPhiladelphia EaglesSan Francisco 49ersNew Orleans SaintsDallas CowboysDallas CowboysNew England PatriotsLos Angeles RamsPhoenix CardinalsMiami DolphinsHouston OilersMiami DolphinsNew Orleans SaintsSan Francisco 49ersWashington RedskinsChicago CardinalsNewark TornadoesPhiladelphia EaglesPhiladelphia EaglesPhiladelphia FaglesSan Francisco 49ersSan Francisco 49ers	
Doug Baldwin	Seattle SeahawksPhiladelphia EaglesSan Francisco 49ersNew Orleans SaintsDallas CowboysDallas CowboysNew England PatriotsLos Angeles RamsPhoenix CardinalsMiami DolphinsHouston OilersMiami DolphinsNew Orleans SaintsSan Francisco 49ersWashington RedskinsChicago CardinalsNewark TornadoesPhiladelphia EaglesPhiladelphia EaglesTampa Bay BuccaneersSan Francisco 49ers	
Doug Baldwin	Seattle SeahawksPhiladelphia EaglesSan Francisco 49ersNew Orleans SaintsDallas CowboysDallas CowboysLos Angeles RamsPhoenix CardinalsMiami DolphinsHouston OilersMiami DolphinsNew Orleans SaintsSan Francisco 49ersWashington RedskinsChicago CardinalsNewark TornadoesPhiladelphia EaglesTampa Bay BuccaneersCarolina PanthersCarolina PanthersHouston OilersSan Francisco 49ersCarolina PanthersHouston OilersSan Francisco 49ersCarolina PanthersHouston OilersSan Francisco 49ersMiami Dolphins	
Doug Baldwin	Seattle SeahawksPhiladelphia EaglesSan Francisco 49ersDallas CowboysDallas CowboysDallas CowboysPhoenix CardinalsPhoenix CardinalsMiami DolphinsHouston OilersWashington RedskinsCardinalsWashington RedskinsChicago CardinalsWashington RedskinsChicago CardinalsPhiladelphia EaglesTampa Bay BuccaneersSan Francisco 49ersCarolina PanthersCarolina PanthersHouston OilersSan Francisco 49ersHouston OilersSan Francisco 49ersHouston OilersSan Francisco 49ersHouston OilersSan Francisco 49ersMiami DolphinsMiami DolphinsSan Francisco 49ers	
Doug Baldwin	Seattle SeahawksPhiladelphia EaglesSan Francisco 49ersNew Orleans SaintsDallas CowboysDallas CowboysNew England PatriotsLos Angeles RamsPhoenix CardinalsMiami DolphinsHouston OilersWashington RedskinsCarolina Parncisco 49ersWashington RedskinsChicago CardinalsNew Orleans SaintsSan Francisco 49ersWashington RedskinsChicago CardinalsChicago CardinalsPhiladelphia EaglesTampa Bay BuccaneersCarolina PanthersCarolina PanthersHouston OilersSan Francisco 49ersMiami DolphinsSan Francisco 49ersMiami DolphinsSan Francisco 49ersMiami DolphinsSan Francisco 49ers	
Doug Baldwin	Seattle SeahawksPhiladelphia EaglesSan Francisco 49ersDallas CowboysDallas CowboysDallas CowboysPhoenix CardinalsPhoenix CardinalsMiami DolphinsHouston OilersWashington RedskinsCardinalsWashington RedskinsChicago CardinalsWashington RedskinsChicago CardinalsPhiladelphia EaglesTampa Bay BuccaneersSan Francisco 49ersCarolina PanthersCarolina PanthersHouston OilersSan Francisco 49ersHouston OilersSan Francisco 49ersHouston OilersSan Francisco 49ersHouston OilersSan Francisco 49ersMiami DolphinsMiami DolphinsSan Francisco 49ers	
Doug Baldwin	Seattle SeahawksPhiladelphia EaglesSan Francisco 49ersNew Orleans SaintsDallas CowboysDallas CowboysNew England PatriotsLos Angeles RamsPhoenix CardinalsMiami DolphinsHouston OilersMiami DolphinsNew Orleans SaintsSan Francisco 49ersWashington RedskinsChicago CardinalsPhiladelphia EaglesPhiladelphia EaglesTampa Bay BuccaneersSan Francisco 49ersCarolina PanthersHouston OilersSan Francisco 49ersMami DolphinsSan Francisco 49ersCarolina PanthersCarolina Panthers	
Doug Baldwin	Seattle Seahawks	

	Minnesota Vikings 2010-11	
Alex Carter	Detroit Lions2016	
	Washington Redskins2018	
	Seattle Seahawks2003-04	
	San Francisco 49ers1979	
	Cleveland Browns2004-06	
	Buffalo Bills 2007-09	
	Cincinnati Bengals2010	
	Atlanta Falcons2011	
Jack Chapple	San Francisco 49ers1965	
Greg Clark	San Francisco 49ers 1997-01	
Tony Cline	Buffalo Bills1995-97	
	Pittsburgh Steelers1999	
Greg Comella	New York Giants1998-01	
	Tennessee Titans2002	
	Houston Texans2003	
	Tampa Bay Buccaneers2004	
	New Orleans Saints 1987-93	
	San Francisco 49ers 1994-95	
	Denver Broncos	
	Carolina Panthers1997	
	Philadelphia Eagles1997	
	Philadelphia Eagles1977 San Francisco 49ers1948	
	New York Jets1964	
	Denver Broncos1965	
	San Francisco 49ers 1993-00	
	Atlanta Falcons2021-present	
	Pittsburgh Steelers 2012-20	
	Minnesota Vikings1979-83	
	Los Angeles Rams1984-87, 89	
	Atlanta Falcons1988	
Seth Dittman	Indianapolis Colts 1995-96	
Pat Donovan	Dallas Cowboys 1975-83	
Mike Dotterer	Los Angeles Raiders 1983-84	
	Chicago Bears1998	
	San Francisco 49ers1999	
	Atlanta Falcons 2000-04	
	Carolina Panthers	
	St. Louis Rams	
	Buffalo Bills2009	
	Arizona Cardinals2010-13, 17	
	Cleveland Browns2010-15, 17	
	Buffalo Bills2016	
	San Francisco 49ers2016	
	Houston Oilers	
	San Francisco 49ers1987	
	Cleveland Browns	
	Kansas City Chiefs1989	
	New York Jets 1989-91	
	Jacksonville Jaguars1998	
	Cleveland Browns1999	
	Buffalo Bills2007-09	
	Jacksonville Jaguars2010	
	Philadelphia Eagles2012	
	Tennessee Titans 2010-11	
	New York Jets1996	
	Minnesota Vikings1996	
John Elway	Denver Broncos 1983-98	
Zach Ertz	Philadelphia Eagles 2013-21	
	Arizona Cardinals2021-present	
Chuck Evans	New Orleans Saints	
Randy Fasani	Carolina Panthers2002	
	Dallas Cowboys2021-present	
Jason Fisk	Minnesota Vikings1995-98	
	Tennessee Titans	
	San Diego Chargers2002-04	
	Cleveland Browns2005	
	Indianapolis Colts2012-15	
	New Orleans Saints	
	New England Patriots 2014-17	
•••••	Dallas Cowboys	
	New York Giants2020 Denver Broncos2021	

	The Y	
Dhil Francis	San Francisco 49ers	1070.00
	Carolina Panthers Denver Broncos	
	Cleveland Browns	
Harab Callana and	Cleveland Browns	2014
Hugh Gallarneau	Chicago Bears	1941-42, 45-47
David Garnett	Minnesota Vikings	1993-94, 96
	Carolina Panthers	
	Denver Broncos	
	San Francisco 49ers	
	Washington Football Te	
Bob Garrett	Green Bay Packers	1954
	Atlanta Falcons	
	Minnesota Vikings	
	Kansas City Chiefs	1998-99
	Minnesota Vikings	
	Jacksonville Jaguars	2014-15
Rick Gervais	San Francisco 49ers	1981-83
Amon Gordon	Cleveland Browns	2004-05
	Denver Broncos	
	Baltimore Ravens	2007
	Tennessee Titans	
	Seattle Seahawks	
	Kansas City Chiefs	2010
	San Diego Chargers	
	Denver Broncos	
	Oakland Raiders	
	Atlanta Falcons	
	Indianapolis Colts	
	San Francisco 49ers	
	Cincinnati Bengals	1994
John Guillory	Cincinnati Bengals	1969-70
	New York Giants	
Carl Hansen	New York Jets	1998-99
Kwame Harris	San Francisco 49ers	2003-07
	Oakland Raiders	2008
Mark Harris	San Francisco 49ers	1996-99
Marv Harris	Los Angeles Rams	1964
Walt Harris	San Diego Chargers	1987
	Houston Texans	
	Kansas City Chiefs	
Ion Haskins	San Diego Chargers	1998-99
3011110310113	Philadelphia Eagles	1998
	San Francisco 49ers	
	San Francisco 49ers	
Nate nervig	Philadelphia Eagles	2019-21
куап немии	Cincinnati Bengals	2014-17
	Indianapolis Colts	
	Cincinnati Bengals	
	Green Bay Packers	
	Chicago Cardinals	1929
	Dallas Cowboys	
	Seattle Seahawks	
Kevin Hogan	Cleveland Browns	2016-17
	Denver Broncos	
	Cincinnati Bengals	2020
	Tennessee Titans	2021
Alijah Holder	Denver Broncos	2019-20
Brian Holloway	New England Patriots	1981-86
	Los Angeles Raiders	1987-88
Austin Hooper	Atlanta Falcons	2016-19
	Cleveland Browns	
	Tennessee Titans	
	Baltimore Colts	
	Minnesota Vikings	
	Buffalo Bills	
	Indianapolis Colts	
	Buffalo Bills	
Harry Hugasian	Chicago Bears	1955
- 110	Baltimore Colts	1955
	Washington Redskins	
	Denver Broncos	
	New York Jets	
	Cleveland Browns	2004





Charl Hartalian	Delles Coode ou	2002 02
	Dallas Cowboys	
	Chicago Bears	
Irenton Irwin	Cincinnati Bengals2019	-present
Julian Jenkins	Tampa Bay Buccaneers	2006
Riall Johnson	Cincinnati Bengals	. 2001-03
	Denver Broncos	
leyo Johnson	Oakland Raiders	. 2003-04
	Arizona Cardinals	
	New England Patriots	
	Houston Texans	
	Denver Broncos	
	Carolina Panthers	
	San Diego Chargers	2013
	Arizona Cardinals	
Bill Kellar	Kansas City Chiefs	1978
Gary Kerkorian	Pittsburgh Steelers	1952
	Baltimore Colts	
Gordon King	New York Giants	. 1978-85
	New York Jets	
Pete Kmetovic	Philadelphia Eagles	1946
	Detroit Lions	1947
Matt Kopa	Miami Dolphins	. 2010-11
Scott Laidlaw	Dallas Cowboys	. 1957-79
	New York Giants	1980
	Buffalo Bills	
Pete Lazetich	San Diego Chargers	. 1972-74
	Philadelphia Eagles	. 1976-77
Dick Leeuwenburg	Chicago Bears	1965
	Green Bay Packers	
Chris Lewis	Arizona Ćardinals	2004
Dave Lewis	Cincinnati Bengals	. 1970-73
	Jacksonville Jaguars	
Vic Lindskog	Philadelphia Eagles	. 1944-51
	Jacksonville Jaguars202	
James Lofton	Green Bay Packers	1978-86
0400 20.00	Los Angeles Raiders	1987-88
	Buffalo Bills	
	Philadelphia Eagles	1993
Erik Lorig	Tampa Bay Buccaneers	. 2010-13
Erik Lorig	Tampa Bay Buccaneers New Orleans Saints	. 2010-13 2014
Erik Lorig Bryce Love	Tampa Bay Buccaneers New Orleans Saints Washington Football Team	. 2010-13 2014 . 2019-20
Erik Lorig Bryce Love Andrew Luck	Tampa Bay Buccaneers	. 2010-13 2014 . 2019-20 012-2018
Bryce LoveAndrew Luck	Tampa Bay Buccaneers	2010-13 2014 2019-20 012-2018 1993-03
Erik LorigBryce LoveAndrew LuckJohn Lynch	Tampa Bay Buccaneers	2010-13 2014 2019-20 012-2018 1993-03 2004-07
Erik Lorig	Tampa Bay Buccaneers	. 2010-13 2014 . 2019-20 012-2018 . 1993-03 . 2004-07 1984
Bryce Love	Tampa Bay Buccaneers	. 2010-13 2014 . 2019-20 012-2018 . 1993-03 . 2004-07 1984 1997
Bryce Love	Tampa Bay Buccaneers	. 2010-13 2014 . 2019-20 012-2018 . 1993-03 . 2004-07 1984 1997
Erik Lorig	Tampa Bay Buccaneers	. 2010-13 2014 . 2019-20 012-2018 . 1993-03 . 2004-07 1984 1997 1960
Erik Lorig	Tampa Bay Buccaneers	. 2010-13 2014 . 2019-20 012-2018 . 1993-03 . 2004-07 1984 1997 1960 2011
Erik Lorig	Tampa Bay Buccaneers	. 2010-13 2014 . 2019-20 012-2018 . 1993-03 . 2004-07 1984 1997 1960 2011 . 1981-86
Erik Lorig	Tampa Bay Buccaneers	. 2010-13 2014 . 2019-20 012-2018 . 1993-03 . 2004-07 1984 1997 1960 2011 . 1981-86 . 1986-87
Bryce Love	Tampa Bay Buccaneers	. 2010-13 2014 . 2019-20 012-2018 . 1993-03 . 2004-07 1984 1997 1960 2011 . 1981-86 . 1986-87
Erik Lorig	Tampa Bay Buccaneers	. 2010-13 2014 . 2019-20 012-2018 . 1993-03 . 2004-07 1997 1998 1960 2011 . 1981-86 . 1986-87 . 2012-13
Erik Lorig	Tampa Bay Buccaneers	. 2010-13 2014 . 2019-20 012-2018 . 1993-03 . 2004-07 1984 1997 1960 2011 . 1981-86 . 1986-87 . 2012-13 2014 . 2016-19
Erik Lorig	Tampa Bay Buccaneers	. 2010-13 2014 . 2019-20 012-2018 . 1993-03 . 2004-07 1984 1997 1960 2011 . 1981-86 . 1986-87 . 2012-13 2014 . 2016-19 D-present
Erik Lorig	Tampa Bay Buccaneers	. 2010-13 2014 . 2019-20 012-2018 . 1993-03 . 2004-07 1997 1998 1960 2011 . 1981-86 . 1986-87 . 2012-13 2014 . 2016-19 D-present , 2014-15
Erik Lorig	Tampa Bay Buccaneers	. 2010-13 2014 . 2019-20 012-2018 . 1993-03 . 2004-07 1984 1997 1998 2011 . 1981-86 . 1986-87 . 2012-13 2014 . 2016-19 D-present , 2014-15
Erik Lorig	Tampa Bay Buccaneers	. 2010-13 2014 . 2019-20 012-2018 . 1993-03 . 2004-07 1984 1997 2011 . 1981-86 . 1986-87 . 2012-13 2014 . 2016-19 D-present , 2014-15 2009
Erik Lorig	Tampa Bay Buccaneers	. 2010-13 2014 . 2019-20 012-2018 . 1993-03 . 2004-07 1984 1997 1960 2011 . 1981-86 . 1986-87 . 2012-13 2014 . 2016-19 D-present , 2014-15 , 2014-15
Erik Lorig	Tampa Bay Buccaneers	. 2010-13 2014 . 2019-20 012-2018 . 1993-03 . 2004-07 1984 1997 1960 2011 . 1981-86 . 1986-87 . 2012-13 2014 . 2016-19 )-present , 2014-15 2004 . 2014-17
Erik Lorig	Tampa Bay Buccaneers	. 2010-13 2014 . 2019-20 012-2018 . 1993-03 . 2004-07 1984 1997 1960 2011 . 1981-86 2014 . 2016-19 D-present , 2014-15 
Erik Lorig	Tampa Bay Buccaneers	. 2010-13 2014 . 2019-20 012-2018 . 1993-03 . 2004-07 1984 1997 1996 2011 . 1981-86 . 1986-87 . 2012-13 2014 . 2016-19 D-present , 2014-15 2009 2014 . 2014-17 
Erik Lorig	Tampa Bay Buccaneers	. 2010-132014 . 2019-20 012-2018 . 1993-03 . 2004-071984199719602011 . 1981-86 . 1986-87 . 2012-13 . 2014-152014 . 2016-19 D-present , 2014-152018201820142018
Erik Lorig	Tampa Bay Buccaneers	. 2010-132014 . 2019-20 012-2018 . 1993-03 . 2004-071984199719602011 . 1981-86 . 1986-87 . 2012-13 . 2014 . 2016-19 0-present , 2014-152018 . 2014-1720182014 . 2016-19
Erik Lorig	Tampa Bay Buccaneers	. 2010-132014 . 2019-20 012-2018 . 1993-03 . 2004-071984199719602011 . 1981-86 . 1986-87 . 2012-132014 . 2016-19 D-present , 2014-1520092014 . 2014-172018201920192020 . 2020-21 7-present . 1991-93
Erik Lorig	Tampa Bay Buccaneers New Orleans Saints Washington Football Team Indianapolis Colts Tampa Bay Buccaneers Denver Broncos San Francisco 49ers Miami Dolphins Green Bay Packers Oakland Raiders Cleveland Browns Chicago Bears San Francisco 49ers Miami Dolphins San Francisco 49ers Miami Dolphins San Francisco 49ers Mew York Giants 2012 . Tampa Bay Buccaneers 2012 . St. Louis Rams Pittsburgh Steelers Arizona Cardinals New York Giants Oakland Raiders Jacksonville Jaguars Arizona Cardinals Arizona Cardinals Arizona Cardinals Carolina Panthers 201 New York Giants Carolina Panthers 201 New York Giants San Francisco 49ers	. 2010-132014 . 2019-20 012-2018 . 1993-03 . 2004-071984199719962011 . 1981-82014 . 2016-192014 . 2016-192014 . 2014-172018201920192020 . 2020-21 7-present . 1994
Erik Lorig	Tampa Bay Buccaneers New Orleans Saints Washington Football Team Indianapolis Colts Tampa Bay Buccaneers Denver Broncos San Francisco 49ers Miami Dolphins Green Bay Packers Oakland Raiders Cleveland Browns Chicago Bears San Francisco 49ers Miami Dolphins San Francisco 49ers Miami Dolphins San Francisco 49ers Miami Dolphins San Francisco 49ers Mew York Giants 2021 Tampa Bay Buccaneers 2012 St. Louis Rams Pittsburgh Steelers Arizona Cardinals New York Giants Oakland Raiders Jacksonville Jaguars Arizona Cardinals Carolina Panthers 2011 New York Giants Carolina Panthers 2011 New York Giants San Francisco 49ers Denver Broncos	. 2010-132014 . 2019-20 012-2018 . 1993-03 . 1994-071984199719602011 . 1981-86 . 2012-132014 . 2016-19 D-present , 2014-152019201820192019201920192019
Erik Lorig	Tampa Bay Buccaneers	. 2010-132014 . 2019-20 012-2018 . 1993-03 . 2004-0719841997199819602011 . 1981-86 . 2016-19 . 2016-19 . 2014-152019201920192014 . 2016-19201920192019201920192019201920192019201920192018201920192019201920202020-21 7-present19941995-03
Erik Lorig	Tampa Bay Buccaneers	. 2010-132014 . 2019-20 012-2018 . 1993-03 . 2004-0719841997199819602011 . 1981-86 . 1986-87 . 2012-132014 . 2016-19 D-present , 2014-1520092014 . 2014-1720182019
Erik Lorig	Tampa Bay Buccaneers	. 2010-132014 . 2019-20 012-2018 . 1993-03 . 2004-0719841997199819602011 . 1981-86 . 1986-87 . 2012-132014 . 2016-19 D-present , 2014-152019
Erik Lorig	Tampa Bay Buccaneers	. 2010-132014 . 2019-20 012-2018 . 1993-03 . 2004-071984199719602011 . 1981-86 . 1986-87 . 2012-132014 . 2016-19 D-present , 2014-1520192018 . 20192014 . 2019-192018 . 2019
Erik Lorig	Tampa Bay Buccaneers	. 2010-132014 . 2019-20 012-2018 . 1993-03 . 2004-071984199719602011 . 1981-86 . 1986-87 . 2012-132014 . 2016-19 D-present , 2014-152019201820192014 . 2019-192018201920192019201920192019201920192019201920192019201920192020 . 2020-21 7-present .1991-931994 .1995-03 .1952-59 .1981-87 .1981-87 .1981-87

- 111	51.11.11.5	
Fred Meyers	. Philadelphia Eagles	1942, 45
Mike Michel	Miami Dolphins	1977
	. Philadelphia Eagles	1978
	. Denver Broncos	
	. Detroit Lions	
		1998-01
	San Diego Chargers	2001
	.Houston Texans	
	Bay Packers	
	.Baltimore Ravens	
	New York Jets	
	.New Orleans Saints	2020-21
	New England Patriots	
B. I. M.	La : I	2022-present
	.Oakland Raiders	
	Tampa Bay Buccaneers	1976-77
	.Denver Broncos	1978
	.Green Bay Packers	
	Cleveland Browns	2009-11
	. Seattle Seahawks	2012
	. Kansas City Chiefs	
	Washington Redskins	
	.Detroit Lions	
	. Green Bay Packers	
Tront Murphy	.Washington Redskins	2014 17
Trefit Murphy		2010-20
	.Buffalo Bills	
	. New York Jets	2021
Brad Muster	Chicago Bears	1988-92
	New Orleans Saints	
Darrin Nolcon	.Minnesota Vikings	1002 00 01 02
	.Dallas Cowboys	
	San Diego Chargers	1989-90
Ernie Nevers	.Duluth Eskimos	1926-27
		1929-31
	Pittsburgh Steelers	
	.Los Angeles Rams	1966-67
Mike Noble	Los Angeles Raiders	1987
	Los Angeles Raiders San Francisco 49ers	1987
Hank Norberg	.San Francisco 49ers	1987 1946-47
Hank Norberg	San Francisco 49ers Chicago Bears	1987 1946-47 1948
Hank NorbergAl Norgard	.San Francisco 49ers .Chicago Bears .Green Bay Packers	1987 1946-47 1948 1934
Hank NorbergAl NorgardDick Norman	.San Francisco 49ers .Chicago Bears .Green Bay Packers .Chicago Bears	1987 1946-47 1948 1934 1961
Hank Norberg	.San Francisco 49ers	1987 1946-47 1948 1961 1968-76
Hank Norberg	.San Francisco 49ers	1987 1946-47 1948 1961 1968-76
Al Norgard	.San Francisco 49ers	
Hank Norberg	.San Francisco 49ersChicago BearsGreen Bay PackersChicago BearsDallas CowboysGreen Bay PackersIndianapolis Colts	
Hank Norberg	.San Francisco 49ersChicago BearsChicago BearsDallas CowboysGreen Bay PackersIndianapolis ColtsChicago Bears	
Hank Norberg	.San Francisco 49ersChicago BearsChicago BearsDallas CowboysGreen Bay PackersIndianapolis ColtsChicago BearsKansas City Chiefs	
Hank Norberg	.San Francisco 49ersChicago BearsChicago BearsDallas CowboysGreen Bay PackersIndianapolis ColtsChicago BearsKansas City Chiefs	
Hank Norberg	.San Francisco 49ersChicago BearsChicago BearsDallas CowboysGreen Bay PackersIndianapolis ColtsChicago Bears	
Hank Norberg	.San Francisco 49ersChicago BearsChicago BearsDallas CowboysGreen Bay PackersIndianapolis ColtsChicago BearsChicago BearsChicago BearsTampa Bay Buccaneers	
Hank Norberg	.San Francisco 49ersChicago BearsGreen Bay PackersDallas CowboysGreen Bay PackersIndianapolis ColtsChicago BearsKansas City ChiefsTampa Bay BuccaneersNew York JetsCleveland Browns	
Hank Norberg	.San Francisco 49ersChicago BearsChicago BearsChicago BearsDallas CowboysGreen Bay PackersIndianapolis ColtsChicago BearsKansas City ChiefsTampa Bay BuccaneersNew York JetsCleveland BrownsChicago Bears	
Hank Norberg	.San Francisco 49ersChicago BearsGreen Bay PackersDallas CowboysGreen Bay PackersIndianapolis ColtsChicago BearsKansas City ChiefsTampa Bay BuccaneersNew York JetsCleveland BrownsChicago BearsChicago BearsChicago BearsSt. Louis Cardinals	
Hank Norberg	.San Francisco 49ersChicago BearsChicago BearsChicago BearsDallas CowboysGreen Bay PackersIndianapolis ColtsChicago BearsKansas City ChiefsTampa Bay BuccaneersNew York JetsCleveland BrownsChicago Bears	
Hank Norberg	.San Francisco 49ersChicago BearsChicago BearsChicago BearsChicago BearsDallas CowboysGreen Bay PackersIndianapolis ColtsChicago BearsKansas City ChiefsTampa Bay BuccaneersNew York JetsCleveland BrownsChicago BearsChicago BearsChicago BearsChicago BearsChicago BearsChicago BearsChicago BearsSt. Louis CardinalsLos Angeles Rams	
Hank Norberg	.San Francisco 49ersChicago BearsChicago BearsDallas CowboysGreen Bay PackersIndianapolis ColtsChicago BearsKansas City ChiefsTampa Bay BuccaneersNew York JetsCleveland BrownsChicago BearsSt. Louis CardinalsSt. Louis CardinalsLos Angeles RamsDenver Broncos	
Hank Norberg	.San Francisco 49ersChicago BearsChicago BearsDallas CowboysGreen Bay PackersIndianapolis ColtsChicago BearsKansas City ChiefsTampa Bay BuccaneersNew York JetsCleveland BrownsChicago BearsSt. Louis CardinalsLos Angeles RamsDenver BroncosKansas City Chiefs	
Hank Norberg	.San Francisco 49ersChicago BearsChicago BearsDallas CowboysGreen Bay PackersIndianapolis ColtsChicago BearsIndianapolis ColtsChicago BearsKansas City ChiefsTampa Bay BuccaneersNew York JetsCleveland BrownsChicago BearsSt. Louis CardinalsLos Angeles RamsDenver BroncosKansas City ChiefsOakland Raiders	
Hank Norberg	.San Francisco 49ersChicago BearsChicago BearsDallas CowboysGreen Bay PackersIndianapolis ColtsChicago BearsIndianapolis ColtsChicago BearsKansas City ChiefsTampa Bay BuccaneersNew York JetsCleveland BrownsChicago BearsSt. Louis CardinalsLos Angeles RamsDenver BroncosKansas City ChiefsCansas City ChiefsChicago BearsSt. Louis CardinalsCo Angeles RamsDenver BroncosKansas City ChiefsOakland RaidersSeattle Seahawks	
Hank Norberg	.San Francisco 49ersChicago BearsChicago BearsDallas CowboysGreen Bay PackersIndianapolis ColtsChicago BearsIndianapolis ColtsChicago BearsKansas City ChiefsTampa Bay BuccaneersNew York JetsCleveland BrownsChicago BearsSt. Louis CardinalsLos Angeles RamsDenver BroncosKansas City ChiefsCansas City ChiefsChicago BearsSt. Louis CardinalsCo Angeles RamsDenver BroncosKansas City ChiefsOakland RaidersSeattle Seahawks	
Hank Norberg	.San Francisco 49ersChicago BearsChicago BearsDallas CowboysGreen Bay PackersIndianapolis ColtsChicago BearsIndianapolis ColtsChicago BearsKansas City ChiefsTampa Bay BuccaneersNew York JetsCleveland BrownsChicago BearsSt. Louis CardinalsLos Angeles RamsDenver BroncosKansas City ChiefsOakland RaidersSeattle SeahawksIndianapolis Colts	
Hank Norberg	.San Francisco 49ersChicago BearsChicago BearsChicago BearsDallas CowboysGreen Bay PackersIndianapolis ColtsChicago BearsChicago BearsChicago BearsChicago BearsKansas City ChiefsTampa Bay BuccaneersNew York JetsCleveland BrownsChicago BearsSt. Louis CardinalsLos Angeles RamsDenver BroncosKansas City ChiefsCakland RaidersSeattle SeahawksIndianapolis ColtsNew Orleans Saints	
Hank Norberg	.San Francisco 49ersChicago BearsChicago BearsChicago BearsChicago BearsDallas CowboysGreen Bay PackersIndianapolis ColtsChicago BearsKansas City ChiefsTampa Bay BuccaneersNew York JetsCleveland BrownsChicago BearsChicago BearsSt. Louis CardinalsLos Angeles RamsDenver BroncosKansas City ChiefsOakland RaidersSeattle SeahawksIndianapolis ColtsNew Orleans SaintsMinnesota Vikings	
Hank Norberg	.San Francisco 49ersChicago BearsChicago BearsDallas CowboysGreen Bay PackersIndianapolis ColtsChicago BearsIndianapolis ColtsChicago BearsKansas City ChiefsTampa Bay BuccaneersNew York JetsCleveland BrownsChicago BearsSt. Louis CardinalsLos Angeles RamsDenver BroncosKansas City ChiefsOakland RaidersSeatle SeahawksIndianapolis ColtsNew Orleans SaintsMew Orleans SaintsMinnesota VikingsSan Francisco 49ers	
Hank Norberg	.San Francisco 49ersChicago BearsChicago BearsDallas CowboysGreen Bay PackersIndianapolis ColtsChicago BearsIndianapolis ColtsChicago BearsKansas City ChiefsTampa Bay BuccaneersNew York JetsCleveland BrownsChicago BearsSt. Louis CardinalsLos Angeles RamsDenver BroncosKansas City ChiefsOakland RaidersSeatle SeahawksIndianapolis ColtsNew Orleans SaintsMew Orleans SaintsMinnesota VikingsSan Francisco 49ers	
Hank Norberg	.San Francisco 49ersChicago BearsChicago BearsDallas CowboysGreen Bay PackersIndianapolis ColtsChicago BearsIndianapolis ColtsChicago BearsKansas City ChiefsTampa Bay BuccaneersNew York JetsCleveland BrownsChicago BearsSt. Louis CardinalsLos Angeles RamsDenver BroncosKansas City ChiefsOakland RaidersSeatle SeahawksIndianapolis ColtsNew Orleans SaintsMew Orleans SaintsMinnesota VikingsSan Francisco 49ersNew Orleans Saints	
Hank Norberg	.San Francisco 49ersChicago BearsChicago BearsDallas CowboysGreen Bay PackersDallas CowboysGreen Bay PackersIndianapolis ColtsChicago BearsKansas City ChiefsTampa Bay BuccaneersNew York JetsCleveland BrownsChicago BearsSt. Louis CardinalsLos Angeles RamsDenver BroncosKansas City ChiefsOakland RaidersSeattle SeahawksIndianapolis ColtsNew Orleans SaintsNew Orleans SaintsMinnesota VikingsSan Francisco 49ersPhiladelphia Eagles	
Hank Norberg	.San Francisco 49ersChicago BearsChicago BearsDallas CowboysGreen Bay PackersIndianapolis ColtsChicago BearsIndianapolis ColtsChicago BearsKansas City ChiefsTampa Bay BuccaneersNew York JetsCleveland BrownsChicago BearsSt. Louis CardinalsLos Angeles RamsDenver BroncosKansas City ChiefsOakland RaidersSeattle SeahawksIndianapolis ColtsNew Orleans SaintsMinnesota VikingsSan Francisco 49ersNew Orleans SaintsPhiladelphia EaglesNew York Giants	
Hank Norberg	.San Francisco 49ersChicago BearsChicago BearsChicago BearsDallas CowboysGreen Bay PackersIndianapolis ColtsChicago BearsIndianapolis ColtsChicago BearsKansas City ChiefsTampa Bay BuccaneersNew York JetsCleveland BrownsChicago BearsSt. Louis CardinalsLos Angeles RamsDenver BroncosKansas City ChiefsOakland RaidersSeattle SeahawksIndianapolis ColtsNew Orleans SaintsMinnesota VikingsSan Francisco 49ersNew Orleans SaintsPhiladelphia EaglesNew York GiantsBuffalo Bills	
Hank Norberg	.San Francisco 49ersChicago BearsChicago BearsDallas CowboysGreen Bay PackersIndianapolis ColtsChicago BearsIndianapolis ColtsChicago BearsKansas City ChiefsTampa Bay BuccaneersNew York JetsCleveland BrownsChicago BearsSt. Louis CardinalsLos Angeles RamsDenver BroncosKansas City ChiefsOakland RaidersSeattle SeahawksIndianapolis ColtsNew Orleans SaintsMinnesota VikingsSan Francisco 49ersNew Orleans SaintsPhiladelphia EaglesNew York Giants	
Hank Norberg	.San Francisco 49ersChicago BearsChicago BearsChicago BearsDallas CowboysGreen Bay PackersIndianapolis ColtsIndianapolis ColtsChicago BearsIndianapolis ColtsChicago BearsKansas City ChiefsTampa Bay BuccaneersNew York JetsCleveland BrownsChicago BearsSt. Louis CardinalsLos Angeles RamsDenver BroncosKansas City ChiefsOakland RaidersSeattle SeahawksIndianapolis ColtsNew Orleans SaintsMinnesota VikingsSan Francisco AyersNew Orleans SaintsNew York GiantsBuffalo BillsMinnesota Vikings	
Hank Norberg	.San Francisco 49ersChicago BearsChicago BearsChicago BearsChicago BearsChicago BearsDallas CowboysGreen Bay PackersIndianapolis ColtsChicago BearsKansas City ChiefsTampa Bay BuccaneersNew York JetsCleveland BrownsChicago BearsChicago BearsSt. Louis CardinalsLos Angeles RamsDenver BroncosKansas City ChiefsOakland RaidersSeattle SeahawksIndianapolis ColtsNew Orleans Saints Minnesota VikingsSan Francisco 49ersNew Orleans SaintsPhiladelphia EaglesNew York GiantsBuffalo BillsBuflalo BillsDallas Cowboys	
Hank Norberg	.San Francisco 49ersChicago BearsChicago BearsDallas CowboysGreen Bay PackersIndianapolis ColtsChicago BearsIndianapolis ColtsChicago BearsKansas City ChiefsTampa Bay BuccaneersNew York JetsCleveland BrownsChicago BearsSt. Louis CardinalsLos Angeles RamsDenver BroncosKansas City ChiefsOakland RaidersSeattle SeahawksIndianapolis ColtsNew Orleans Saints Minnesota VikingsSan Francisco 49ersNew Orleans SaintsPhiladelphia EaglesNew York GiantsBuffalo BillsMinnesota VikingsDallas CowboysNew England Patriots	
Hank Norberg	.San Francisco 49ersChicago BearsChicago BearsDallas CowboysGreen Bay PackersIndianapolis ColtsChicago BearsIndianapolis ColtsChicago BearsKansas City ChiefsTampa Bay BuccaneersNew York JetsCleveland BrownsChicago BearsSt. Louis CardinalsLos Angeles RamsDenver BroncosKansas City ChiefsDakland RaidersSeattle SeahawksIndianapolis ColtsNew Orleans SaintsMew Orleans SaintsMen Orleans SaintsPhiladelphia EaglesNew Orleans SaintsPhiladelphia EaglesNew Ork GiantsBuffalo BillsMinnesota VikingsDallas CowboysNew England PatriotsSan Francisco 49ersNew England PatriotsSan Francisco 49ers	
Hank Norberg	.San Francisco 49ersChicago BearsChicago BearsDallas CowboysGreen Bay PackersIndianapolis ColtsChicago BearsIndianapolis ColtsChicago BearsKansas City ChiefsTampa Bay BuccaneersNew York JetsCleveland BrownsChicago BearsSt. Louis CardinalsLos Angeles RamsDenver BroncosKansas City ChiefsOakland RaidersSeattle SeahawksIndianapolis ColtsNew Orleans SaintsNew Orleans SaintsPhiladelphia EaglesNew Orleans SaintsPhiladelphia EaglesNew York GiantsBuffalo BillsMinnesota VikingsDallas CowboysNew England PatriotsSan Francisco 49ersDallas CowboysNew England PatriotsSan Francisco 49ersOakland Raiders	
Hank Norberg	.San Francisco 49ersChicago BearsChicago BearsDallas CowboysGreen Bay PackersIndianapolis ColtsChicago BearsIndianapolis ColtsChicago BearsKansas City ChiefsTampa Bay BuccaneersNew York JetsCleveland BrownsChicago BearsSt. Louis CardinalsLos Angeles RamsDenver BroncosKansas City ChiefsOakland RaidersSeattle SeahawksIndianapolis ColtsNew Orleans SaintsNew Orleans SaintsPhiladelphia EaglesNew Orleans SaintsPhiladelphia EaglesNew York GiantsBuffalo BillsMinnesota VikingsDallas CowboysNew England PatriotsSan Francisco 49ersDallas CowboysNew England PatriotsSan Francisco 49ersOakland Raiders	
Hank Norberg	.San Francisco 49ersChicago BearsChicago BearsDallas CowboysGreen Bay PackersIndianapolis ColtsChicago BearsIndianapolis ColtsChicago BearsKansas City ChiefsTampa Bay BuccaneersNew York JetsCleveland BrownsChicago BearsSt. Louis CardinalsLos Angeles RamsDenver BroncosKansas City ChiefsOakland RaidersSeattle SeahawksIndianapolis ColtsNew Orleans SaintsNew Orleans SaintsPhiladelphia EaglesNew Orleans SaintsPhiladelphia EaglesNew York GiantsBuffalo BillsMinnesota VikingsDallas CowboysNew England PatriotsSan Francisco 49ersDallas CowboysNew England PatriotsSan Francisco 49ersOakland RaidersOakland RaidersDallas CowboysNew England PatriotsSan Francisco 49ersOakland RaidersOakland RaidersOakland RaidersOakland RaidersOakland RaidersOakland RaidersOakland RaidersOakland RaidersCo Angeles Raiders	
Hank Norberg	.San Francisco 49ersChicago BearsChicago BearsDallas CowboysGreen Bay PackersIndianapolis ColtsChicago BearsIndianapolis ColtsChicago BearsKansas City ChiefsTampa Bay BuccaneersNew York JetsCleveland BrownsChicago BearsSt. Louis CardinalsLos Angeles RamsDenver BroncosKansas City ChiefsOakland RaidersSeattle SeahawksIndianapolis ColtsNew Orleans SaintsNew Orleans SaintsPhiladelphia EaglesNew Orleans SaintsPhiladelphia EaglesNew York GiantsBuffalo BillsMinnesota VikingsDallas CowboysNew England PatriotsSan Francisco 49ersDallas CowboysNew England PatriotsSan Francisco 49ersOakland Raiders	

Hampton Pool	Chicago Bears	1040 43
	Miami Seahawks	
	Los Angeles Rams	
	Dallas Cowboys	
	San Francisco 49ers	
	Houston Texans	
	Kansas City Chiefs	
Terry Rennaker	Seattle Seahawks	1980
	San Francisco 49ers	
	New York Jets	
	Indianapolis Colts	
	Baltimore Ravens	
	Detroit Lions	
Ed Reynolds	Philadelphia Eagles	2014-15
	Cleveland Browns	
	New England Patriots	
	Atlanta Falcons	
	Baltimore Ravens	2019-21
	Oakland Raiders	
	Philadelphia Eagles	
Curtis Robinson	San Francisco 49ers	2021
	Atlanta Falcons	
	New England Patriots	1983-84
	Indianapolis Colts	
	Houston Oilers	
Reggie Sanderson	Chicago Bears	1973
	Houston Texans	
	Miami Dolphins	
	Cincinnati Bengals	
Turk ochonere	Atlanta Falcons	1986
Dalton Schultz	Dallas Cowboys	2018-present
	San Diego Chargers	
	Dallas Cowboys	
	Detroit Lions	
	Seattle Seahawks	
	San Francisco 49ers	
	Tampa Bay Buccaneers	
leff Siemon	Minnesota Vikings	1972-82
	Denver Broncos	
Shayne Skov		
	San Francisco 49ers	2015-16
Alex Smith	Tampa Bay Buccaneers	2005-08
Alex Smith	Tampa Bay Buccaneers Philadelphia Eagles	2005-08
Alex Smith	Tampa Bay Buccaneers Philadelphia Eagles Cleveland Browns	2005-08 2009 2010-12
Alex Smith	Tampa Bay Buccaneers Philadelphia Eagles Cleveland Browns Cincinnati Bengals	
Alex Smith	Tampa Bay Buccaneers Philadelphia Eagles Cleveland Browns Cincinnati Bengals Washington Redskins	
Alex Smith	Tampa Bay Buccaneers Philadelphia Eagles Cleveland Browns Cincinnati Bengals Washington Redskins Philadelphia Eagles	
Alex Smith	Tampa Bay Buccaneers Philadelphia Eagles Cleveland Browns Cincinnati Bengals Washington Redskins Philadelphia Eagles Washington Redskins	2005-08 2009 2010-12 2013-14 2015 1942
Alex Smith	Tampa Bay Buccaneers Philadelphia Eagles Cleveland Browns Cincinnati Bengals Washington Redskins Philadelphia Eagles	2005-08 2009 2010-12 2015 2015 1942 2019-present
Alex Smith	Tampa Bay Buccaneers Philadelphia Eagles Cleveland Browns Cincinnati Bengals Washington Redskins Philadelphia Eagles Washington Redskins New York Giants Atlanta Falcons	2005-08 2019-12 2013-14 2015 1942 2019-present 2019-71
Alex Smith	Tampa Bay Buccaneers Philadelphia Eagles Cleveland Browns Cincinnati Bengals Washington Redskins Philadelphia Eagles Washington Redskins New York Giants Atlanta Falcons Green Bay Packers	
Jack Smith	Tampa Bay Buccaneers Philadelphia Eagles Cleveland Browns Cincinnati Bengals Washington Redskins Philadelphia Eagles Washington Redskins New York Giants Atlanta Falcons Green Bay Packers New Orleans Saints	
Jack Smith	Tampa Bay Buccaneers Philadelphia Eagles Cleveland Browns Cincinnati Bengals Washington Redskins Philadelphia Eagles Washington Redskins New York Giants Atlanta Falcons Green Bay Packers New Orleans Saints Denver Broncos	
Jack Smith	Tampa Bay Buccaneers Philadelphia Eagles Cleveland Browns Cincinnati Bengals Washington Redskins Philadelphia Eagles Washington Redskins New York Giants Atlanta Falcons Green Bay Packers New Orleans Saints Denver Broncos Denver Broncos Miami Dolphins	
Jack Smith	Tampa Bay Buccaneers Philadelphia Eagles Cleveland Browns Cincinnati Bengals Washington Redskins Philadelphia Eagles Washington Redskins New York Giants Atlanta Falcons Green Bay Packers New Orleans Saints Denver Broncos Miami Dolphins Chicago Bears	
Jack Smith	Tampa Bay Buccaneers Philadelphia Eagles Cleveland Browns Cincinnati Bengals Washington Redskins Philadelphia Eagles Washington Redskins New York Giants Atlanta Falcons Green Bay Packers New Orleans Saints Denver Broncos Denver Broncos Miami Dolphins Chicago Bears San Francisco 49ers	
Jack Smith	Tampa Bay Buccaneers Philadelphia Eagles Cleveland Browns Cincinnati Bengals Washington Redskins Philadelphia Eagles Washington Redskins New York Giants Atlanta Falcons Green Bay Packers New Orleans Saints Denver Broncos Miami Dolphins Chicago Bears San Francisco 49ers	
Alex Smith	Tampa Bay Buccaneers Philadelphia Eagles Cleveland Browns Cincinnati Bengals Washington Redskins Philadelphia Eagles Washington Redskins New York Giants Atlanta Falcons Green Bay Packers New Orleans Saints Denver Broncos Miami Dolphins Chicago Bears San Francisco 49ers Chicago Bears Chicago Bears Chicago Bears San Francisco 49ers	
Alex Smith	Tampa Bay Buccaneers Philadelphia Eagles Cleveland Browns Cincinnati Bengals Washington Redskins Philadelphia Eagles Washington Redskins New York Giants Atlanta Falcons Green Bay Packers New Orleans Saints Denver Broncos Miami Dolphins Chicago Bears San Francisco 49ers San Francisco 49ers Oakland Raiders	
Alex Smith	Tampa Bay Buccaneers Philadelphia Eagles Cleveland Browns Cincinnati Bengals Washington Redskins Philadelphia Eagles Washington Redskins New York Giants Atlanta Falcons Green Bay Packers New Orleans Saints Denver Broncos Miami Dolphins Chicago Bears San Francisco 49ers San Francisco 49ers Oakland Raiders Seattle Seahawks	
Alex Smith	Tampa Bay Buccaneers Philadelphia Eagles Cleveland Browns Cincinnati Bengals Washington Redskins Philadelphia Eagles Washington Redskins Chew York Giants Atlanta Falcons Green Bay Packers New Orleans Saints Denver Broncos Miami Dolphins Chicago Bears San Francisco 49ers San Francisco 49ers Oakland Raiders Seattle Seahawks Seattle Seahawks Chicago Bears	
Alex Smith	Tampa Bay Buccaneers Philadelphia Eagles Cleveland Browns Cincinnati Bengals Washington Redskins Philadelphia Eagles Washington Redskins New York Giants Atlanta Falcons Green Bay Packers New Orleans Saints Denver Broncos Miami Dolphins Chicago Bears San Francisco 49ers Chicago Bears Cakland Raiders Oakland Raiders Seattle Seahawks Chicago Bears Seattle Seahawks Chicago Bears Chicago Bears Chicago Bears Chicago Bears Chicago Bears Chicago Bears Seattle Seahawks Chicago Bears Kansas City Chiefs	
Alex Smith	Tampa Bay Buccaneers Philadelphia Eagles Cleveland Browns Cincinnati Bengals Washington Redskins Philadelphia Eagles Washington Redskins Philadelphia Eagles Washington Redskins New York Giants Atlanta Falcons Green Bay Packers New Orleans Saints Denver Broncos Miami Dolphins Chicago Bears San Francisco 49ers Chicago Bears Chicago Bears San Francisco 49ers Cakland Raiders Seattle Seahawks Chicago Bears Chicago Bears Cakland Raiders Seattle Seahawks Chicago Bears Kansas City Chiefs Atlanta Falcons	
Alex Smith	Tampa Bay Buccaneers Philadelphia Eagles Cleveland Browns Cincinnati Bengals Washington Redskins Philadelphia Eagles Washington Redskins Philadelphia Eagles Washington Redskins New York Giants Atlanta Falcons Green Bay Packers New Orleans Saints Denver Broncos Miami Dolphins Chicago Bears San Francisco 49ers Chicago Bears Calkand Raiders Saa Francisco 49ers Cakland Raiders Seattle Seahawks Chicago Bears Chicago Bears Chicago Bears Cakland Raiders Seattle Seahawks Lansas City Chiefs Atlanta Falcons New England Patriots	
Alex Smith	Tampa Bay Buccaneers Philadelphia Eagles Cleveland Browns Cincinnati Bengals Washington Redskins Philadelphia Eagles Washington Redskins Philadelphia Eagles Washington Redskins New York Giants Atlanta Falcons Green Bay Packers New Orleans Saints Denver Broncos Miami Dolphins Chicago Bears San Francisco 49ers Chicago Bears Oakland Raiders San Francisco 49ers Cakland Raiders Seattle Seahawks Chicago Bears Kansas City Chiefs Atlanta Falcons Atlanta Falcons New England Patriots Tennessee Titans	
Alex Smith	Tampa Bay Buccaneers Philadelphia Eagles Cleveland Browns Cincinnati Bengals Washington Redskins Philadelphia Eagles Washington Redskins New York Giants Atlanta Falcons Green Bay Packers New Orleans Saints Denver Broncos Miami Dolphins Chicago Bears San Francisco 49ers Cahicago Bears San Francisco 49ers Oakland Raiders Seattle Seahawks Chicago Bears Kansas City Chiefs New England Patriots Tennessee Titans Kansas City Chiefs	
Alex Smith	Tampa Bay Buccaneers Philadelphia Eagles Cleveland Browns Clicinnati Bengals Washington Redskins Philadelphia Eagles Washington Redskins New York Giants Atlanta Falcons Green Bay Packers New Orleans Saints Denver Broncos Miami Dolphins Chicago Bears San Francisco 49ers Oakland Raiders San Francisco 49ers Chicago Bears San Francisco 49ers New Eagland Patriots Kansas City Chiefs New England Patriots Tennessee Titans Kansas City Chiefs Kansas City Chiefs San Francisco 49ers	
Alex Smith	Tampa Bay Buccaneers Philadelphia Eagles Chiceland Browns Cincinnati Bengals Washington Redskins Philadelphia Eagles Washington Redskins Washington Redskins Atlanta Falcons Green Bay Packers New Orleans Saints Denver Broncos Miami Dolphins Chicago Bears San Francisco 49ers San Francisco 49ers Seattle Seahawks Chicago Bears Seattle Seahawks Chicago Bears New Green Bay Backers Seattle Seahawks Chicago Bears Kansas City Chiefs Atlanta Falcons New England Patriots Tennessee Titans Kansas City Chiefs San Francisco 49ers San Francisco 49ers San Francisco 49ers San Francisco 49ers St. Louis Rams	
Alex Smith	Tampa Bay Buccaneers Philadelphia Eagles Cleveland Browns Cincinnati Bengals Washington Redskins Philadelphia Eagles Washington Redskins Philadelphia Eagles Washington Redskins New York Giants Atlanta Falcons Green Bay Packers New Orleans Saints Denver Broncos Miami Dolphins Chicago Bears San Francisco 49ers Chicago Bears Chicago Bears San Francisco 49ers Oakland Raiders Seattle Seahawks Chicago Bears Kansas City Chiefs Kansas City Chiefs New England Patriots Tennessee Titans Kansas City Chiefs San Francisco 49ers San Francisco 49ers San Francisco Giefes San Francisco 49ers San Francisco 49ers Kansas City Chiefs San Francisco 49ers San Francisco 49ers San Francisco 49ers Kansas City Chiefs San Francisco 49ers Kansas City Chiefs San Francisco 49ers	
Alex Smith	Tampa Bay Buccaneers Philadelphia Eagles Cleveland Browns Cincinnati Bengals Washington Redskins Philadelphia Eagles Washington Redskins Philadelphia Eagles Washington Redskins New York Giants Atlanta Falcons Green Bay Packers New Orleans Saints Denver Broncos Miami Dolphins Chicago Bears San Francisco 49ers Chicago Bears Chicago Bears Chicago Bears San Francisco 49ers Oakland Raiders Seattle Seahawks Kansas City Chiefs Kansas City Chiefs New England Patriots Tennessee Titans Kansas City Chiefs San Francisco 49ers San Francisco 49ers San Francisco 49ers San Francisco San Francisco San Francisco 49ers	
Alex Smith	Tampa Bay Buccaneers Philadelphia Eagles Cleveland Browns Cincinnati Bengals Washington Redskins Philadelphia Eagles Washington Redskins Philadelphia Eagles Washington Redskins Philadelphia Eagles Washington Redskins New York Giants Atlanta Falcons Green Bay Packers New Orleans Saints Denver Broncos Miami Dolphins Chicago Bears San Francisco 49ers Chicago Bears Chicago Bears San Francisco 49ers Chicago Bears San Francisco 49ers Chicago Bears San Francisco 49ers New Eagland Patriots Fennessee Titans New England Patriots Tennessee Titans Kansas City Chiefs San Francisco 49ers San Francisco 49ers St. Louis Rams San Francisco 49ers San F	
Alex Smith	Tampa Bay Buccaneers Philadelphia Eagles Cleveland Browns Cincinnati Bengals Washington Redskins Philadelphia Eagles Washington Redskins Philadelphia Eagles Washington Redskins New York Giants Atlanta Falcons Green Bay Packers New Orleans Saints Denver Broncos Miami Dolphins Chicago Bears San Francisco 49ers Chicago Bears Chicago Bears Chicago Bears San Francisco 49ers Oakland Raiders Seattle Seahawks Kansas City Chiefs Kansas City Chiefs New England Patriots Tennessee Titans Kansas City Chiefs San Francisco 49ers San Francisco 49ers San Francisco 49ers San Francisco San Francisco San Francisco 49ers	





Cincinnati Bengals   .2021-present		Houston Texans	2020-21
Solomon Thomas         San Francisco 49ers         2017-2020           Las Vegas Raiders         2021           New York Jets         2022-present           Steve Thurlow         New York Giants         1964-66           Washington Redskins         1966-68           Dave Tipton         New York Giants         1971-73           San Diego Chargers         1974-75           Levine Toilolo         Atlanta Falcons         2013-17           Levine Toilolo         Atlanta Falcons         2018           San Francisco 49ers         2019           New York Giants         2020-21           Casey Toohill         Philadelphia Eagles         2020           Washington Commanders         2005-200           Washington Commanders         2005-200           Washington Redskins         2006-07           New Orleans Saints         2008-11           Lou Tsoutsouvas         Prittsburgh Steelers         1938           Andre Tyler         Tampa Bay Buccaneers         1982-83           Tommy Vardell         Cleveland Browns         1992-95           San Francisco 49ers         1996, 99           Detroit Lions         1997-98           Randy Vataha         New England Patriots         1971-76			
Las Vegas Raiders	Solomon Thomas	San Francisco 49ers	2017-2020
New York Jets			
Steve Thurlow.         New York Giants         1964-66           Washington Redskins         1966-68           Dave Tipton         New York Giants         1971-73           San Diego Chargers         1974-75           Seattle Seahawks         1976           Levine Toilolo         Atlanta Falcons         2013-17           Detroit Lions         2018           San Francisco 49ers         2019           New York Giants         2020-21           Casey Toohill         Philadelphia Eagles         2020           Washington Commanders. 2020- present         Leigh Torrence         Atlanta Falcons         2005           Washington Redskins         2006-07         New Orleans Saints         2008-01           Washington Redskins         2006-07         New Orleans Saints         2008-11           Lou Tsoutsouvas         Prittsburgh Steelers         1938           Andre Tyler         Tampa Bay Buccaneers         1982-83           Tommy Vardell         Cleveland Browns         1992-95           San Francisco 49ers         1996, 99           Detroit Lions         1997-98           Randy Vataha         New England Patriots         1971-76           Green Bay Packers         1977           James			
Washington Redskins			
Dave Tipton         New York Giants         1971-73           San Diego Chargers         1974-75           Seattle Seahawks         1976           Levine Toilolo         Atlanta Falcons         2013-17           Detroit Lions         2018           San Francisco 49ers         2019           New York Giants         2020-21           Casey Toohill         Philadelphia Eagles         2000           Washington Commanders         2005-07           Washington Redskins         2006-07           New Orleans Saints         2008-11           Leigh Torrence         Atlanta Falcons         2008-11           Lou Tsoutsouvas         Pittsburgh Steelers         1938           Andre Tyler         Tampa Bay Buccaneers         1982-83           Tommy Vardell         Cleveland Browns         1992-95           San Francisco 49ers         1996, 99           Detroit Lions         1997-98           Randy Vataha         New England Patriots         1971-76           Green Bay Packers         1977           James Vaughters         Chicago Bears         2019-20           Atlanta Falcons         2021           Garin Veris         New England Patriots         1985-92			
Seattle Seahawks   1976			
Seattle Seahawks   1976			
Detroit Lions			
San Francisco 49ers   2019	Levine Toilolo	Atlanta Falcons	2013-17
New York Giants   2020-21		Detroit Lions	2018
Casey Toohill         Philadelphia Eagles         2020           Washington Commanders         2020-present           Leigh Torrence         Atlanta Falcons         2006-07           Washington Redskins         2006-07           New Orleans Saints         2008-11           Lou Tsoutsouvas         Pittsburgh Steelers         1938           Andre Tyler         Tampa Bay Buccaneers         1982-83           Tommy Vardell         Cleveland Browns         1992-95           San Francisco 49ers         1997-98           Randy Vataha         New England Patriots         1971-76           Green Bay Packers         1977           James Vaughters         Chicago Bears         2019-20           Atlanta Falcons         2021           Garin Veris         New England Patriots         1985-92           San Francisco 49ers         1993           Milt Vucinich         Chicago Bears         1945           Chris Walsh         Buffalo Bills         1992-93           Minnesota Vikings         1994-02           Troy Walters         Minnesota Vikings         2000-01           Indianapolis Colts         2002-05           Arizona Cardinals         2006           Detroit Lions         190		San Francisco 49ers	2019
Washington Commanders2020-present Leigh Torrence Atlanta Falcons			
Leigh Torrence         Atlanta Falcons         2005           Washington Redskins         2006-07           New Orleans Saints         2008-11           Lou Tsoutsouvas         Pittsburgh Steelers         1938           Andre Tyler         Tampa Bay Buccaneers         1982-83           Tommy Vardell         Cleveland Browns         1992-95           San Francisco 49ers         1996, 99           Detroit Lions         1997-98           Randy Vataha         New England Patriots         1971-76           Green Bay Packers         1977           James Vaughters         Chicago Bears         2019-20           Atlanta Falcons         2021           Garin Veris         New England Patriots         1985-92           Atlanta Falcons         2021           Garin Veris         New England Patriots         1985-92           Milt Vucinich         Chicago Bears         1993           Milt Vucinich         Chicago Bears         1993           Milt Vucinich         Chicago Bears         1994-02           Troy Walters         Minnesota Vikings         1900-01           Indianapolis Colts         2000-01           Indianapolis Colts         2000-05           Arizona Cardinals <td>Casey Toohill</td> <td>Philadelphia Eagles</td> <td>2020</td>	Casey Toohill	Philadelphia Eagles	2020
New Orleans Saints 2008-11 Lou Tsoutsouvas Pittsburgh Steelers			
Lou Tsoutsouvas.         Pittsburgh Steelers         1938           Andre Tyler         Tampa Bay Buccaneers         1982-83           Tommy Vardell.         Cleveland Browns         1992-95           San Francisco 49ers         1996, 99           Detroit Lions.         1997-98           Randy Vataha         New England Patriots         1971-76           Green Bay Packers         1977           James Vaughters         Chicago Bears         2019-20           Atlanta Falcons.         2021           Garin Veris.         New England Patriots         1985-92           San Francisco 49ers         11933           Milt Vucinich         Chicago Bears         11945           Chris Walsh         Buffalo Bills         1992-93           Minnesota Vikings         1994-02           Troy Walters         Minnesota Vikings         1994-02           Troy Walters         Minnesota Vikings         2000-01           Indianapolis Colts         2002-05           Arizona Cardinals         2006           Detroit Lions         2007           Gene Washington         San Francisco 49ers         1969-77           Ryan Wetnight         Chicago Bears         1993-99           Green Bay Packers			
Andre Tyler         Tampa Bay Buccaneers         1982-83           Tommy Vardell         Cleveland Browns         1992-95           San Francisco 49ers         1996, 99           Detroit Lions         1997-98           Randy Vataha         New England Patriots         1971-76           Green Bay Packers         1977           James Vaughters         Chicago Bears         2019-20           Atlanta Falcons         2021           Garin Veris         New England Patriots         1985-92           San Francisco 49ers         1993           Milt Vucinich         Chicago Bears         1994-02           Chris Walsh         Buffalo Bills         1992-93           Minnesota Vikings         1994-02           Troy Walters         Minnesota Vikings         2000-01           Indianapolis Colts         2002-05           Arizona Cardinals         2006           Detroit Lions         2007           Gene Washington         San Francisco 49ers         1969-77           Detroit Lions         1978-79           Ryan Wetnight         Chicago Bears         1993-99           Green Bay Packers         2000           Griff Whalen         Indianapolis Colts         2012-15			
Tommy Vardell.         Cleveland Browns         1996, 99           San Francisco 49ers         1996, 99           Detroit Lions.         1997-98           Randy Vataha         New England Patriots         1971-76           Green Bay Packers         1977           James Vaughters         Chicago Bears         2019-20           Atlanta Falcons.         2021           Garin Veris.         New England Patriots         1985-92           San Francisco 49ers         1993           Milt Vucinich         Chicago Bears         1945           Chris Walsh         Buffalo Bills         1992-93           Minnesota Vikings         1994-02           Troy Walters         Minnesota Vikings         2000-01           Indianapolis Colts         2002-05           Arizona Cardinals         2006           Detroit Lions         2007           Gene Washington         San Francisco 49ers         1969-77           Detroit Lions         1978-79           Ryan Wetnight         Chicago Bears         1993-99           Green Bay Packers         2000           Griff Whalen         Indianapolis Colts         2012-15           San Diego Chargers         2016           Baltimore Ra			
San Francisco 49ers   1996, 99	Andre Tyler	Tampa Bay Buccaneers	1982-83
Detroit Lions			
Randy Vataha         New England Patriots         1971-76			
Green Bay Packers			
James Vaughters         Chicago Bears         2019-20           Atlanta Falcons         2021           Garin Veris         New England Patriots         1985-92           Milt Vucinich         Chicago Bears         1945           Chris Walsh         Buffalo Bills         1992-93           Minnesota Vikings         1994-02           Troy Walters         Minnesota Vikings         2000-01           Indianapolis Colts         2002-05           Arizona Cardinals         2006           Detroit Lions         2007           Gene Washington         San Francisco 49ers         1969-77           Ryan Wetnight         Chicago Bears         1993-99           Green Bay Packers         2000           Griff Whalen         Indianapolis Colts         2012-15           San Diego Chargers         2016           Baltimore Ravens         2017           Ryan Whalen         Cincinnati Bengals         2011-13           Bob White         San Francisco 49ers         1951-52           Cleveland Browns         1955           Baltimore Colts         1955           Bob Whitfield         Atlanta Falcons         1992-03           Mew York Giants         2005-06 <t< td=""><td></td><td></td><td></td></t<>			
Garin Veris         New England Patriots         1985-92           San Francisco 49ers         1993           Milt Vucinich         Chicago Bears         1945           Chris Walsh         Buffalo Bills         1992-93           Minnesota Vikings         1994-02           Troy Walters         Minnesota Vikings         2000-01           Indianapolis Colts         2002-05           Arizona Cardinals         2006           Detroit Lions         2007           Gene Washington         San Francisco 49ers         1969-77           Detroit Lions         1978-79           Ryan Wetnight         Chicago Bears         1993-99           Green Bay Packers         2000           Griff Whalen         Indianapolis Colts         2012-15           San Diego Chargers         2016           Baltimore Ravens         2017           Ryan Whalen         Cincinnati Bengals         2011-13           Bob White         San Francisco 49ers         1951-52           Cleveland Browns         1955           Bob Whitfield         Atlanta Falcons         1992-03           Jacksonville Jaguars         2004           New York Giants         2005-06           Paul Wiggin			
San Francisco 49ers   1993			
Milt Vucinich         Chicago Bears         1945           Chris Walsh         Buffalo Bills         1992-93           Minnesota Vikings         1994-02           Troy Walters         Minnesota Vikings         2000-01           Indianapolis Colts         2002-05           Arizona Cardinals         2006           Detroit Lions         2007           Gene Washington         San Francisco 49ers         1969-77           Detroit Lions         1978-79           Ryan Wetnight         Chicago Bears         1993-99           Green Bay Packers         2000           Griff Whalen         Indianapolis Colts         2012-15           San Diego Chargers         2016           Baltimore Ravens         2017           Ryan Whalen         Cincinnati Bengals         2011-13           Bob White         San Francisco 49ers         1951-52           Cleveland Browns         1955           Bob Whitfield         Atlanta Falcons         1992-03           Jacksonville Jaguars         2004           New York Giants         2005-06           Paul Wiggin         Cleveland Browns         1957-67           John Wilbur         Dallas Cowboys         1966-69 <td< td=""><td></td><td></td><td></td></td<>			
Chris Walsh         Buffalo Bills         1992-93			
Minnesota Vikings			
Troy Walters         Minnesota Vikings         2000-01			
Indianapolis Colts			
Arizona Cardinals			
Detroit Lions			
Gene Washington         .San Francisco 49ers         .1969-77			
Detroit Lions			
Ryan Wetnight         Chicago Bears         1993-99			
Green Bay Packers   2000			
Griff Whalen         Indianapolis Colts         2012-15			
Baltimore Ravens		San Diego Chargers	2016
Bob White         .San Francisco 49ers         .1951-52		Baltimore Ravens	2017
Bob White         .San Francisco 49ers         .1951-52	Ryan Whalen	Cincinnati Bengals	2011-13
Baltimore Colts			
Bob Whitfield         Atlanta Falcons         1992-03			
		Baltimore Colts	1955
Paul Wiggin         Cleveland Browns         1957-67           John Wilbur         Dallas Cowboys         1966-69           Los Angeles Rams         1970           Washington Redskins         1971-73           Tank Williams         Tennessee Titans         2002-05           Minnesota Vikings         2006-07           Vaughn Williams         Indianapolis Colts         1984           Stanley Wilson         Detroit Lions         2005-07           Gary Wimmer         Seattle Seahawks         1983           Coy Wire         Buffalo Bills         2002-07           Atlanta Falcons         2008-10           Kailee Wong         Minnesota Vikings         1998-01           Houston Texans         2002-06           Dave Wyman         Seattle Seahawks         1987-92           Denver Broncos         1993-96           David Yankey         Minnesota Vikings         2014-15			
John Wilbur         Dallas Cowboys         1966-69           Los Angeles Rams         1970           Washington Redskins         1971-73           Tank Williams         Tennessee Titans         2002-05           Minnesota Vikings         2006-07           Vaughn Williams         Indianapolis Colts         1984           Stanley Wilson         Detroit Lions         2005-07           Gary Wimmer         Seattle Seahawks         1983           Coy Wire         Buffalo Bills         2002-07           Atlanta Falcons         2008-10           Kailee Wong         Minnesota Vikings         1998-01           Houston Texans         2002-06           Dave Wyman         Seattle Seahawks         1987-92           Denver Broncos         1993-96           David Yankey         Minnesota Vikings         2014-15		New York Giants	2005-06
Tank Williams         Tennessee Titans         2002-05			
Vaughn Williams         Indianapolis Colts         1984           Stanley Wilson         Detroit Lions         2005-07           Gary Wimmer         Seattle Seahawks         1983           Coy Wire         Buffalo Bills         2002-07            Atlanta Falcons         2008-10           Kailee Wong         Minnesota Vikings         1998-01            Houston Texans         2002-06           Dave Wyman         Seattle Seahawks         1987-92            Denver Broncos         1993-96           David Yankey         Minnesota Vikings         2014-15			
Stanley Wilson         Detroit Lions         2005-07           Gary Wimmer         Seattle Seahawks         1983           Coy Wire         Buffalo Bills         2002-07            Atlanta Falcons         2008-10           Kailee Wong         Minnesota Vikings         1998-01            Houston Texans         2002-06           Dave Wyman         Seattle Seahawks         1987-92            Denver Broncos         1993-96           David Yankey         Minnesota Vikings         2014-15			
Gary Wimmer       Seattle Seahawks       1983         Coy Wire       Buffalo Bills       2002-07			
Coy Wire       Buffalo Bills       2002-07	Stanley Wilson	Detroit Lions	2005-07
	Gary Wimmer	Seattle Seahawks	1983
Kailee Wong       Minnesota Vikings       1998-01	Coy Wire	Buffalo Bills	2002-07
Dave Wyman       Seattle Seahawks       1987-92			
David Yankey Minnesota Vikings 2014-15	,		
		Carolina Panthers	2016-17

NFL Draft Picks			2010		
2022			Toby Gerhart • RB	Minnocota Vilvings	2nd
Thomas Booker • DE	Houston Texans	5th	Jim Dray • TE	Minnesota Vikings Arizona Cardinals	7th
IIIOIIIas Dookei • DE	Houston rexains	501	Erik Lorig • DE	Tampa Bay Buccaneers	7th
2021			LIIK LOIIG • DL	rampa day duccaneers	7111
Walker Little • OT	Jacksonville Jaguars	2nd	2007		
Davis Mills • QB	Houston Texans	3rd	Trent Edwards • QB	Buffalo Bills	3rd
Paulson Adebo • CB	New Orleans Saints	3rd	Michael Okwo • LB	Chicago Bears	3rd
Drew Dalman • C	Atlanta Falcons	4th	Brandon Harrison • S	Houston Texans	5th
Simi Fehoko • WR	Dallas Cowboys	5th			
	,		2006		
2020			Jon Alston • OLB	St. Louis Rams	3rd
Colby Parkinson • TE	Philadelphia Eagles	4th	Julian Jenkins • DE	Tampa Bay Buccaneers	5th
Casey Toohill • LB	Philadelphia Eagles	7th	Babatunde Oshinowo •		6th
			T.J. Rushing • CB	Indianapolis Colts	7th
2019					
JJ Arcega-Whiteside • WR	, ,	2nd	2005		
Bobby Okereke • LB	Indianapolis Colts	3rd	Oshiomogho Atogwe • F		3rd
Bryce Love • RB	Washington Redskins	4th	Alex Smith • TE	Tampa Bay Buccaneers	3rd
Jake Bailey • P	New England Patriots	5th	Stanley Wilson • CB	Detroit Lions	3rd
Kaden Smith • TE	San Francisco 49ers	6th	Jared Newberry • OLB	Washington Redskins	6th
2012			Will Svitek • DE	Kansas City Chiefs	6th
2018	Hawatan Tayana	24	David Bergeron • ILB	Philadelphia Eagles	6th
Justin Reid • S	Houston Texans	3rd	2004		
Harrison Phillips • DT Dalton Schultz • TE	Buffalo Bills Dallas Cowboys	3rd 4th	2004 Amon Gordon • DT	Cleveland Browns	5th
	Houston Texans	4tii 6th	Kirk Chambers • OT	Cleveland Browns	6th
Peter Kalambayi • LB	Houston rexails	OUI	Drew Caylor • C	Pittsburgh Steelers	6th
2017			Diew Caylor • C	i ittsburgii steeters	Otti
Solomon Thomas • DE	San Francisco 49ers	1st	2003		
Christian McCaffrey • RB	Carolina Panthers	1st	Kwame Harris • OT	San Francisco 49ers	1st
omodan modanicy no		200	Teyo Johnson • WR	Oakland Raiders	2nd
2016			Colin Branch • S	Carolina Panthers	4th
Joshua Garnett • OG	San Francisco 49ers	1st	Casey Moore • FB	Carolina Panthers	7th
Austin Hooper • TE	Atlanta Falcons	3rd			
Blake Martinez • ILB	Green Bay Packers	4th	2002		
Kevin Hogan • QB	Kansas City Chiefs	5th	Tank Williams • S	Tennessee Titans	2nd
Kyle Murphy • OT	Green Bay Packers	6th	Coy Wire • S	Buffalo Bills	3rd
			Randy Fasani • QB	Carolina Panthers	5th
2015			Brian Allen • RB	Indianapolis Colts	6th
Andrus Peat • OT	New Orleans Saints	1st	Eric Heitmann • OG	San Francisco 49ers	7th
Jordan Richards • SS	New England Patriots	2nd	Zack Quaccia • C	Tampa Bay Buccaneers	7th
Alex Carter • CB	Detroit Lions	3rd			
Henry Anderson • DE	Indianapolis Colts	3rd	2001	14' 1 10'1.	2 1
Ty Montgomery • WR	Green Bay Packers	3rd	Willie Howard • DT	Minnesota Vikings	2nd
David Parry • DT	Indianapolis Colts	5th	Riall Johnson • OLB	Cincinnati Bengals	6th
2014			2000		
2014 Trent Murphy • OLB	Washington Redskins	2nd	2000 Troy Walters • FL	Minnesota Vikings	5th
Cameron Fleming • OT	New England Patriots	4th	Todd Husak • QB	Washington Redskins	6th
David Yankey • OG	Minnesota Vikings	5th	Todd Hasak - QB	washington reaskins	Otti
Ed Reynolds • FS	Philadelphia Eagles	5th	1998		
Tyler Gaffney • RB	Carolina Panthers	6th	Kailee Wong • DE	Minnesota Vikings	2nd
Ben Gardner • DE	Dallas Cowboys	7th	Jon Ritchie • FB	Oakland Raiders	3rd
	,		Chris Draft • ILB	Chicago Bears	6th
2013			Carl Hansen • DT	Seattle Seahawks	6th
Zach Ertz • TE	Philadelphia Eagles	2nd	Jon Haskins • ILB	San Diego Chargers	7th
Levine Toilolo • TE	Atlanta Falcons	4th			
Stepfan Taylor • RB	Arizona Cardinals	5th	1997		
			Greg Clark • TE	San Francisco 49ers	3rd
2012			Brad Badger • OG	Washington Redskins	5th
Andrew Luck • QB	Indianapolis Colts	1st	Brian Manning • FL	Miami Dolphins	6th
David DeCastro • OG	Pittsburgh Steelers	1st	Nathan Parks • OT	Kansas City Chiefs	7th
Coby Fleener • TE	Indianapolis Colts	2nd	1005		
Jonathan Martin • OT	Miami Dolphins	2nd	1996	Minus D. J. J.	7.1
2011			Jeff Buckey • OT	Miami Dolphins	7th
2011 Signa Fue DT	Caralina Danthan	31	1005		
Sione Fua • DT	Carolina Panthers	3rd 4+b	1995	Duffala Dilla	444
Owen Marecic • FB Richard Sherman • DB	Cleveland Browns Seattle Seahawks	4th	Justin Armour • WR	Buffalo Bills Buffalo Bills	4th
Ryan Whalen • WR	Cincinnati Bengals	5th 6th	Tony Cline • TE Steve Stenstrom • QB	Kansas City Chiefs	4th 4th
Nyan whaten • WK	Cincinnati Deligats	סנוו	Jason Fisk • NT	Minnesota Vikings	7th
			543011 13K - IVI	minicoota vikiligo	rui





1994			1980			1968		
Vaughn Bryant • CB	Dotroit Lions	4th	Andre Hines • OT	Coattle Coahaules	and	Blaine Nye • OL	Dallas Combons	E+b
vaugiiii bryant • Cb	Detroit Lions	4(1)		Seattle Seahawks	2nd	blaine nye • OL	Dallas Cowboys	5th
			Chuck Evans • DT	New Orleans Saints	8th			
1993			Turk Schonert • QB	Chicago Bears	9th	1967		
Darrien Gordon • CB	San Diego Chargers	1st				Dave Lewis • QB	New York Giants	5th
Glyn Milburn • RB	Denver Broncos	2nd	1979			Mike Hibler • T	Oakland Raiders	5th
· ·	Tampa Bay Buccaneers	3rd	Steve Dils • QB	Minnesota Vikings	4th	Tim Sheehan • C	Houston Oilers	10th
John Lynch • DB	' '					Tilli Sileeliaii • C	nousion Offers	1001
Ron George • OLB	Atlanta Falcons	5th	Phil Francis • FB	San Francisco 49ers	7th			
Chris Dalman • C	San Francisco 49ers	6th				1966 (NFL)		
			1978			Gary Pettigrew • E	Philadelphia Eagles	2nd
1992			James Lofton • WR	Green Bay Packers	1st			
Bob Whitfield • OT	Atlanta Falsana	1.4				1000 (AFL)		
	Atlanta Falcons	1st	Gordon King • OT	New York Giants	1st	1966 (AFL)	0 5: 0!	a.1
Tommy Vardell • FB	Cleveland Browns	1st	Guy Benjamin • QB	Miami Dolphins	2nd	Gary Pettigrew • E	San Diego Chargers	6th
Chris Walsh • WR	Buffalo Bills	9th	Bill Kellar • WR	Kansas City Chiefs	7th	Craig Ritchey • HB	Oakland Raiders	16th
Turner Baur • TE	New England Patriots	10th		•				
			1977			1966 (AFL Redshirt)		
1001				Dallas Cambaus	244		Denver Broncos	7+h
1991			Tony Hill • WR	Dallas Cowboys	3rd	John Mason • E		7th
Ed McCaffrey • WR	New York Giants	3rd	Duncan McColl • DE	Washington Redskins	4th	Bill Ogle • T	Kansas City Chiefs	7th
Kevin T. Scott • CB	Detroit Lions	4th	Mike Michel • K	Miami Dolphins	5th			
			Gary Anderson • OT	Detroit Lions	10th	1965 (NFL)		
1990			Mike Cordova • QB	Philadelphia Eagles	11th	Jack Chapple • G	San Francisco 49ers	3rd
		411	MIKE COI dova • QB	Filitadetpilia Eagles	11(11			
Alan Grant • CB/PR	Indianapolis Colts	4th				Bob Howard • E	Pittsburgh Steelers	17th
Rob Hinckley • LB	New York Giants	4th	1976					
Lester Archambeau • DT	Green Bay Packers	7th	Geb Church • LB	Los Angeles Rams	9th	1965 (AFL)		
			Todd Anderson • OL	New England Patriots	17th	Jack Chapple • G	Kansas City Chiefs	2nd
1989			TOUG THIUCISOIT OL	HEN ENGIANA PARIOUS	71(11		,	
						Bob Howard • E	Kansas City Chiefs	10th
Andy Sinclair • OL	San Francisco 49ers	10th	1975			Braden Beck • E	San Diego Chargers	19th
			Pat Donovan • DE	Dallas Cowboys	4th			
1988			Roger Stillwell • DE	Chicago Bears	9th	1965 (AFL Redshirt)		
Brad Muster • RB	Chicago Bears	1st	Gordy Riegel • LB	Los Angeles Rams	10th	John Wilbur • G	Kansas City Chiefs	6th
			, ,	U		John Wilbur • G	Railsas City Cilleis	OUI
Jeff James • WR	Detroit Lions	7th	Keith Rowen • OT	Philadelphia Eagles	11th			
			John Snider • LB	Kansas City Chiefs	13th	1964 (NFL)		
1987			Scott Laidlaw • FB	Dallas Cowboys	14th	Steve Thurlow • H/QB	New York Giants	2nd
Dave Wyman • LB	Seattle Seahawks	2nd		,.		Bob Nichols • T	Pittsburgh Steelers	9th
,			1074					
Thomas Henley • WR	New Orleans Saints	6th	1974			Dick Leeuwenburg • T	Chicago Bears	11th
Tony Leiker • DT	Green Bay Packers	7th	Mike Boryla • QB	Cincinnati Bengals	4th	Marvin Harris • C	Los Angeles Rams	13th
Toi Cook • CB	New Orleans Saints	8th	James Ferguson • DB	Minnesota Vikings	5th			
John Paye • QB	San Francisco 49ers	10th	John Winesberry • RB	Denver Broncos	6th	1964 (AFL)		
John Taye QD	Sull Full Cisco 15015	10011	Rod Garcia • PK	Oakland Raiders	7th	, ,	Houston Oilers	17th
						Dick Leeuwenburg • T		
1986			Randy Poltl • SS	Minnesota Vikings	12th	Bob Nichols • T	Houston Oilers	18th
Greg Baty • TE	New England Patriots	8th	Dave Ottmar • QB/P	Los Angeles Rams	16th			
				· ·		1963 (NFL)		
1985			1973			Carlton Simons • C	Green Bay Packers	4th
Garin Veris • DE	Now England Datriots	and	Jim Merlo • LB	New Orleans Saints	4th	Frank Atkinson • T	Pittsburgh Steelers	8th
	New England Patriots	2nd					U	
Tom Briehl • LB	Houston Oilers	4th	Mike Askea • OT	Denver Broncos	7th	Al Hildebrand • T	Los Angeles Rams	13th
Emile Harry • WR	Atlanta Falcons	4th	Roger Cowan • DE	Pittsburgh Steelers	14th			
Jeff Deaton • OL	New York Jets	6th		· ·		1963 (AFL)		
Matt Moran • OL	Dallas Cowboys	6th	1972			Carlton Simons • C	Denver Broncos	24th
				Harratan Ollana	1.4			
Brent Martin • C	Atlanta Falcons	10th	Greg Sampson • DT	Houston Oilers	1st	Al Hildebrand • T	Houston Oilers	27th
			Jeff Siemon • LB	Minnesota Vikings	1st			
1984			Pete Lazetich • DG	San Diego Chargers	2nd	1961 (AFL)		
Eric Mullins • WR	Houston Oilers	6th	Jackie Brown • RB	Oakland Raiders	8th	Dick Norman • QB	Oakland Raiders	5th
		0011	Don Bunce • QB	Washington Redskins	12th	Dean Hinshaw • T	Oakland Raiders	26th
1002				•		Bill Face • F		
1983	D. Iri		Larry Butler • DG	Atlanta Falcons	16th	DIII race • r	Oakland Raiders	30th
John Elway • QB	Baltimore Colts	1st						
Chris Dressel • TE	Houston Oilers	3rd	1971			1960 (NFL)		
Vincent White • RB	New York Jets	6th	Jim Plunkett • QB	New England Patriots	1st	Dick Norman • QB	Chicago Bears	5th
Mike Dotterer • RB	Los Angeles Raiders	8th	Dave Tipton • DT	New York Giants	4th	Chris Burford • E	Cleveland Browns	9th
	•		'					
Chris Rose • OT	Baltimore Colts	9th	Bob Moore • TE	Oakland Raiders	5th	Dean Hinshaw • T	San Francisco 49ers	13th
			Ron Kadziel • OLB	Dallas Cowboys	5th			
1982			Randy Vataha • FL	Los Angeles Rams	17th	1959		
Darrin Nelson • HB	Minnesota Vikings	1st		•		Chris Plain • T	Chicago Bears	19th
Doug Rogers • DT	Atlanta Falcons	2nd	1970				2000 20010	2011
				Chilanda Camilla I	4.1	1057		
Andre Tyler • SE	Tampa Bay Buccaneers	6th	Don Parish • LB	St. Louis Cardinals	4th	1957		
John Macaulay • C	Green Bay Packers	11th	Bob Reinhard • OG	Green Bay Packers	9th	John Brodie • QB	San Francisco 49ers	1st
			Bubba Brown • HB	Pittsburgh Steelers	10th	Paul Camera • HB	Cleveland Browns	4th
1981			Dave Sharp • OT	Houston Oilers	15th			
Brian Holloway • OT	New England Patriots	1st	24vc ondip - O1	TIOUSCOTI OTICIS	1501	1956		
			1000				Clauder d D.	611
Ken Margerum • WR	Chicago Bears	3rd	1969			Paul Wiggin • T	Cleveland Browns	6th
Ken Naber • K	New England Patriots	8th	Gene Washington • WR	San Francisco 49ers	1st	Jerry Gustafson • QB	San Francisco 49ers	27th
	-		George Buehler • TE	Oakland Raiders	2nd	_		
			Malcolm Snider • T	Atlanta Falcons	3rd			
			Bill Nicholson • T	Chicago Bears	6th			
			Bill Shoemaker • HB/PK	Cincinnati Bengals	15th			

2022 RECORD BOOK — 156





1955			1940			
Oon Sanders • QB	San Francisco 49ers	28th	Hampton Pool • QB/G	Chicago Be	ars	7th
-			Stan Anderson • T	Chicago Card		12th
1954						
Bobby Garrett • QB	Cleveland Browns	1st	1939			
John Steinberg • E	New York Giants	10th	Pete Zagar • T/G	New York Gi		6th
Sam Morley • E	Washington Redskins	20th	Tony Calvelli • C	Detroit Lio		9th
Marv Tennefoss • E	Green Bay Packers	24th	Bill Paulman • QB	New York Gi	ants	17th
1953			1936			
Bob Mathias • F	Washington Redskins	30th	Keith Topping • E	Boston Reds		2nd
			Wes Muller • C	Philadelphia E	0	3rd
1952	01.		Bobby Grayson • FB	Pittsburgh Ste		3rd
Bill McColl • E	Chicago Bears	3rd	Bob Reynolds • T	Green Bay Pa		6th
Bob Meyers • F	San Francisco 49ers	16th	Bones Hamilton • HB	Brooklyn Doo	U	8th
Dick Horn • QB	Dallas Texans	17th	Monk Moscrip • E	Brooklyn Doo		9th
Harry Hugasian • HB	Dallas Texans	22nd	Neils Larsen • T	Chicago Card	imais	9th
.951						
Bruce Van Alstyne • E	San Francisco 49ers	9th	First-Round Draft Picks			
nuce van Aistyne • L	Jan Francisco 43ers	3(11	Norm Standlee • FB	1941	3rd	Bears
1950			Pete Kmetovic • RB	1941	3rd	Eagles
Robert Andrews • QB	Chicago Bears	18th	Frankie Albert • QB	1942	10th	
Bill De Young • F	New York Bulldogs	24th	Bobby Garrett • QB	1954	1st ••	
om pe roung - 1	THE TOTAL DURINGES	27UI	John Brodie • QB	1957	2nd	49ers
1948 (NFL)			Gene Washington • WR	1969	16th	
George Quist • HB	Detroit Lions	2nd	Jim Plunkett • QB	1971	1st ••	
Robert Andrews • QB	Washington Redskins	7th	Greg Sampson • DT	1972	6th	Oilers
	0		Jeff Siemon • LB	1972	10th	
1947 (AAFC)			James Lofton • WR	1978	6th	Packers
Lloyd Merriman • F	Los Angeles Dons	3rd	Gordon King • OT	1978	10th	
•	0		Brian Holloway • OT	1981	19th	
1947 (NFL)			Darrin Nelson • RB	1982	7th	Vikings
Lloyd Merriman • F	Chicago Bears	3rd	John Elway • QB	1983	1st ••	
Bill Hachten • G	New York Giants	11th	Brad Muster • FB	1988	23rd	Bears
Charley Wakefield • T	Philadelphia Eagles	26th	Bob Whitfield • OT	1992	8th	Falcons
Lynn Brownson • QB	Washington Redskins	27th	Tommy Vardell • FB	1992	9th	Browns
-	=		Darrien Gordon • CB	1993	22nd	Chargers Chargers
1946			Kwame Harris • OT	2003	26th	49ers
Al Hoisch • HB	Chicago Bears	23rd	Andrew Luck • QB	2012	1st ••	Colts
			David DeCastro • OG	2012	24th	
1945			Andrus Peat • OT	2015	13th	
Bill Shipkey • F	Washington Redskins	18th	Joshua Garnett • OG	2016	28th	
Bob Hall • E	Philadelphia Eagles	23rd	Solomon Thomas • DE	2017	3rd	49ers
Doug Graham • T	New York Giants	24th	Christian McCaffrey • RB	2017	8th	Panthers
044			•• First overall pick			
1944	Distribution 5	2 /				
oren La Prade • G	Philadelphia Eagles	2nd	Diamana ! sl a	l		
Buck Fawcett • E	Chicago Bears	6th	Players in the Super Boy		one	WWI
Fred Boensch • T	Cleveland Browns	7th	Lester Archambeau • DE	Atlanta Falc		XXXIII
Bill Joslyn • B	Washington Redskins	10th	Johnson Bademosi • CB	New England P		LII
lim Cox • T	Green Bay Packers	19th	Brad Badger • OT	Oakland Rai		XXXVII VLVIII - VLIV
Bob Frisbee • HB	Philadelphia Eagles	23rd	Doug Baldwin • WR	Seattle Seah		XLVIII • XLIX
013			Benny Barnes • CB	Dallas Cowb	,	X • XII • XIII
.943 Ed Stamm • T	Chicago Poars	كدم	Guy Benjamin • QB	San Francisco Oakland Rai		XVI
	Chicago Bears	3rd	George Buehler • G Chris Burford • TE			XI
Chuck Taylor • G Milt Vucinich • FB	Chicago Boars	4th	Greg Comella • FB	Kansas City C New York Gi		XXXV
Bruno Banducci • T	Chicago Bears Philadelphia Fagles	5th 6th	Toi Cook • CB	San Francisco		
	Philadelphia Eagles	6th 9th	Chris Dalman • C/G	San Francisco San Francisco		XXIX XXIX
Ray Hammett • RB	Chicago Bears	9th 16th	Pat Donovan • DT			X • XII • XIII
Henry Norberg • E	Chicago Bears	TOUI		Dallas Cowb Denver Bron	-	X • XII • XIII
.942			John Elway • QB	Deliver D(0)	1005	
Pete Kmetovic • HB	Philadelphia Eagles	1st	Zach Ertz • TE	Philadelphia E	- عمامه	XXXII • XXXIII LII
Frankie Albert • QB	Chicago Bears	1st	Jason Fisk • OT	Tennessee Ti	-	XXXIV
/ic Lindskog • C	Philadelphia Eagles	2nd	Cameron Fleming • OT	New England P		XLIX • LI • LII
Fred Meyer • E	Philadelphia Eagles	12th	Tyler Gaffney • RB	New England P		XLIX • LI • LII
Arnold Meiners • E	Philadelphia Eagles	17th	Darrien Gordon • CB	San Diego Cha		XXIX
	i intaacipina Lagies	11111	Darrier Gordon CD	Denver Bron	-	XXXII • XXXIII
AITIOIU MEITIEIS • L						
				Oakland Pai	ders	X X X \/ / / I
1941	Chicago Bears	1st	Tony Hill • WR	Oakland Rai Dallas Cowb		XXXVII XII•XIII
1941 Norm Standlee • FB Hugh Gallarneau • HB	Chicago Bears Chicago Bears	1st 4th	Tony Hill • WR Brian Holloway • OT	Oakland Rai Dallas Cowb New England P	ooys	XXXVII XII • XIII XX

Scott Laidlaw • RB	Dallas Cowboys	XII • XIII
James Lofton • WR	Buffalo Bills	XXV • XXVI • XXVII
John Lynch • S	Tampa Bay Buccaneer	s XXXVII
Ken Margerum • WR	Chicago Bears	XX
Ed McCaffrey • WR	San Francisco 49ers	XXIX
	Denver Broncos	XXXII • XXXIII
Milt McColl • LB	San Francisco 49ers	XVI • XIX
Blaine Nye • OG	Dallas Cowboys	V • VI • X
Jim Plunkett • QB	Oakland Raiders	XV
	Los Angeles Raiders	XVIII
Randy Poltl • S	Minnesota Vikings	IX
	Denver Broncos	XII
Jordan Richards • S	New England Patriots	LI•LII
Jon Ritchie • FB	Oakland Raiders	XXXVII
	Philadelphia Eagles	XXXIX
T.J. Rushing • DB	Indianapolis Colts	XLI • XLIV
Turk Schonert • QB	Cincinnati Bengals	XVI • XXIII
Richard Sherman • CB	Seattle Seahawks	XLVIII • XLIX
	San Francisco 49ers	LIV
Aziz Shittu • DE	Philadelphia Eagles	LII
Jeff Siemon • LB	Minnesota Vikings	VIII • IX • XI
Solomon Thomas • DT	San Francisco 49ers	LIV
Levine Toilolo • TE	Atlanta Falcons	LI
	San Francisco 49ers	LIV
Leigh Torrence • DB	New Orleans Saints	XLIV
Garin Veris • DE	New England Patriots	XX
Chris Walsh • WR	Buffalo Bills	XXVIII
Bob Whitfield • OT	Atlanta Falcons	XXXIII
John Wilbur • OG	Washington Redskins	VII

#### aches in the Super Bowl

DOWL	
Green Bay Packers	1•11
Baltimore Ravens	XXXV*
Miami Dolphins	VI • VII • VIII
Washington Redskins	XXVI
San Francisco 49ers	XLVII
San Francisco 49ers	XLVII
New York Giants	XXXV*
Denver Broncos	XII
San Francisco 49ers	XXIII
San Francisco 49ers	XLVII*
San Francisco 49ers	XVI • XIX
San Francisco 49ers	XXIX
San Francisco 49ers	XLVII
New England Patriots	XX
San Francisco 49ers	XVI • XIX • XXIII
	XXIV* • XXIX*
San Diego Chargers	XXIX
Philadelphia Eagles	XV*
St. Louis Rams	XXXIV*
San Francisco 49ers	XIX • XXIII
San Francisco 49ers X	VI* • XIX* • XXIII*
St. Louis Rams	XXXIV
	Green Bay Packers Baltimore Ravens Miami Dolphins Washington Redskins San Francisco 49ers San Francisco 49ers New York Giants Denver Broncos San Francisco 49ers New England Patriots San Francisco 49ers San Diego Chargers Philadelphia Eagles St. Louis Rams San Francisco 49ers San Francisco 49ers San Francisco 49ers San Francisco 49ers

79 • Super Bowl appearances by Stanford student-athletes 44 • Former student-athletes who played in the Super Bowl 20 • Former coaches in the Super Bowl (six head coaches) 19 • Former student-athletes in at least two Super Bowls

2022 RECORD BOOK -

<sup>5 •</sup> Super Bowl appearances by John Elway

<sup>4 •</sup> Former quarterbacks on Super Bowl rosters 2 • Super Bowl MVPs (Jim Plunkett, John Elway)