



AMORIA NEAL-TYSDR SOPHOMORE // GUARD





JORDAN MCLAUGHLIN FRESHMAN // GUARD



CIERRA SCOTT SOPHOMORE // GUARD/FORWARD



EMILY STRADLING SOPHOMORE // GUARD









TIA BENVENUTI SOPHOMORE // GUARD





KIANA BARKHOFF REDSHIRT SOPHOMORE // FORWARD

2019-2020 MEDIA GUIDE















JARDN DOUGHERTY SOPHOMORE // FORWARD

#DEFINEYOUR MOMENT

TABLE OF CONTENTS // MERCER WOMEN'S BASKETBALL

Mercer Women's Basketball Quick Facts1 Media Information......2 Schedule 3 Roster......4 Radio/TV Spotter's Chart5 Personnel Assistant Coach Ben Wierzba......8 Assistant Coach Sydni Means10 Director of Player Personnel Drew Landers11 History Record Book31-32 History.......33-38 All-Time Results39 Year-by-Year Results40-48 Record vs. All Opponents.......49-57 All-Time Numerical Roster......58-59 All-Time Awards.......60 All-Time Alphabetical Roster61-62

Follow the Bears



www.facebook.com/MercerWBB



@Mercer WBB



@MercerWBB

Media Supplement Credits

The 2019-20 Mercer women's basketball media guide was written, designed and edited by Jesika Moore. Cover design by Marcus Thompkins. Editorial assistance provided by Jace Sanders. Photography courtesy of Mercer University Media Relations and SoCon Photos. Special thanks to members of the Mercer University Media Relations Department and women's basketball offices.

Mercer University

Mercer oniversity	
Location	Macon, Ga.
Enrollment	
Founded	1833
Nickname	Bears
Colors	Orange and Black
Affilliation	NCAA Division I
Conference	Southern Conference
Arena (Capacity)	Hawkins Arena (3,200)
President	Dr. William D. Underwood
Alma Mater	Oklahoma Baptist (1982)
Athletics Director	Jim Cole
Alma Mater	Mercer (1993)
Athletics Phone	(478) 301-2994
Athletics Fax	(478) 301-2061
Deputy AD - Academic Affairs / SWA	Sybil Blalock
Senior Associate AD	
Assistant AD - Sports Medicine	Amos Mansfield
Director - Media Relations (Interim)	Jace Sanders
Assistant AD - Marketing	Daniel Tate
Assistant AD - Compliance	John Peach
Faculty Athletic Rep	
Website	

Mercer Women's Basketball

Head Coach	Susie Gardner
Alma Mater	Georgia (1986)
Career Record/Seasons	345-265/20
Record at Mercer/Seasons	169-118/9
E-mail	gardner_sl@mercer.edu
Assistant Coach	Ben Wierzba
E-mail	wierzba_bt@mercer.edu
Assistant Coach	Kaitlyn Cresencia
E-mail	cresencia_kn@mercer.edu
Assistant Coach	Sydni Means
E-mail	means_saldmercer.edu
Director of Player Personnel	Drew Landers
E-mail	landers_aj@mercer.edu
WBB Phone	(478) 301-2059
WBB Fax	(478) 301-2061

Mercer Media Relations

Assistant Director/WBB Contact	Stephen Waldman
E-mail	waldman_sr@mercer.edu
Phone	(478) 301-5218
Assistant Director	Travis Rae
E-mail	rae_tj@mercer.edu
Phone	(478) 301-5219
Graduate Assistant	Jesika Moore
E-mail	jesika.moore@live.mercer.edu
Website	www.MercerBears.com

TO THE MEDIA

The 2019-20 Mercer University Women's Basketball Media Guide is intended to provide you with general information about the Mercer women's basketball team. This information should assist you in your coverage of the team throughout the season.

Should you need additional information or assistance, please contact Media Relations women's basketball contact Stephen Waldman at (478) 301-5219 or waldman sr@mercer.edu with any requests.

CREDENTIAL REQUESTS

The Media Relations Office will issue credentials to working press only. All credential requests should be made in writing at least 24 hours in advance of the scheduled game.

PRACTICES

As a general rule, all practices are open to the media and the public. There may be instances, however, when all or part of a practice session is closed. Please contact the Media Relations Office in advance if you plan on attending a practice session so an escort can be made available.

INTERVIEW POLICY

Media interviews of players and coaches are encouraged, and every effort will be made to accommodate media requests. In-person interviews are preferred, but telephone interviews can be arranged through the Mercer Media Relations Office. Under no circumstances will student-athletes' residence numbers be supplied to the media.

INTERVIEWS

All interviews with Mercer student-athletes should be coordinated through the Media Relations Office. Players are generally available for interviews up to 30 minutes prior to the start of practice and directly afterward. Head coach Susie Gardner is generally available in the morning.

POST-GAME INTERVIEWS

Following a 10-minute "cooling-off" period, coaches and players from both teams will be made available to media members in a post-game press conference. The Media Relations Office will poll the media prior to the end of the game to determine any player requests.

FAX & EMAIL SERVICE

Media outlets may request to be included on the broadcast fax and email lists to receieve updates regarding Mercer women's basketball. The Mercer Media Relations Office fax number is (478) 301-5350. To be added, submit a request to waldman_sr@mercer.edu.

MEDIA RELATIONS OFFICE

The Mercer Media Relations Office is located in Suite 135 on the first floor of the University Center.

ON THE INTERNET

Additional information on the Mercer athletics program can be found online. News releases, player and coach biographies, historical data, live audio streaming, results and statistics on all 17 athletic programs can be found online at www.mercerbears.com.



2019-20 SCHEDULE


Date	Opponent	Location	Time
November 5	LaGrange	Macon, Ga.	7 p.m.
November 8	Western Kentucky	Macon, Ga.	4:30 p.m.
November 13	Kennesaw State	Kennesaw, Ga.	7 p.m.
November 17	Alabama	Tuscaloosa, Ala.	3 p.m.
November 21	Georgia	Athens, Ga.	7 p.m.
November 24	Eastern Kentucky	Macon, Ga.	2 p.m.
November 29	Appalachian State	Boone, N.C.	6:30 p.m.
December 1	South Carolina State	Orangeburg, S.C.	2 p.m.
December 7	Georgia Southern	Macon, Ga.	2 p.m.
December 15	Clemson	Macon, Ga.	2 p.m.
December 17	Florida	Gainesville, Fla.	7 p.m.
December 20	Gardner-Webb	Macon, Ga.	5 p.m.
December 29	Jacksonville	Macon, Ga.	2 p.m.
January 2	Yale	New Haven, CT.	7 p.m.
January 4	Columbia	New York, N.Y.	2 p.m.
January 9	Furman*	Greenville, S.C.	7 p.m.
January 11	Wofford*	Spartanburg, S.C.	2 p.m.
January 18	Samford*	Birmingham, Ala.	4:30 p.m.
January 23	ETSU*	Macon, Ga.	7 p.m.
January 25	Chatanooga*	Macon, Ga.	2 p.m.
January 30	UNCG*	Greensboro, N.C.	7 p.m.
February 1	Western Carolina*	Cullowhee, N.C.	2 p.m.
February 6	Wofford*	Macon, Ga.	7 p.m.
February 8	Furman*	Macon, Ga.	2 p.m.
February 15	Samford*	Macon, Ga.	2 p.m.
February 20	Chattanooga*	Chattanooga, Tenn.	7 p.m.
February 22	ETSU*	Johnson City, Tenn.	2 p.m.
February 27	Western Carolina*	Macon, Ga.	7 p.m.
February 29	UNCG*	Macon, Ga.	2 p.m.
March 5-8	SoCon Tournament#	Asheville, N.C.	TBA

^{*} Southern Conference Game

Home Games in **Bold**.

All dates and times (ET) are subject to change.

[#] Southern Conference Tournament



NUMERICAL ROSTER

No.	Name	Pos.	Ht.	Cl.	Hometown / Previous School
0	Jill Harris	G	5-9	Fr.	Navarre, Fla. / Crestview HS
1	Amoria Neal-Tysor	G	5-6	So.	Sanford, N.C. / Lee Senior HS
2	Jordan Mclaughlin	G	5-6	Fr.	Charlotte, N.C. / Phillip O. Berry Academy
4	Cierra Scott	G/F	5-9	So.	Louisville, Ky. / Sacred Heart Academy
5	Emily Stradling	G	5-10	So.	Wales, UK / St. David's Catholic
11	Kiana Barkhoff	F	6-3	R-So.	Kitzingen, Germany / Palm Harbor HS / Arizona
12	Tia Benvenuti	G	5-9	So.	Reston, Va. / South Lakes HS
13	PJ Wintermyer	F	6-1	Fr.	Vero Beach, Fla. / Vero Beach HS
20	Sierra Votow	F	6-2	R-So.	Harrell N.C. / Virginia Tech / Eastern Florida State
21	Shannon Titus	G/F	5-11	Jr.	Johns Creek, Ga. / Northview HS
23	Summer Pahl	G	5-10	So.	Kitchener, Ontario / St. Mary's HS
32	Jaron Dougherty	F	6-0	So.	Buford, Ga. / Collins Hill HS

ALPHABETICAL ROSTER

No.	Name	Pos.	Ht.	Cl.
11	Kiana Barkhoff	F	6-3	R-So.
12	Tia Benvenuti	G	5-9	So.
32	Jaron Dougherty	F	6-0	So.
0	Jill Harris	G	5-9	Fr.
2	Jordan Mclaughlin	G	5-6	Fr.
1	Amoria Neal-Tysor	G	5-6	So.
23	Summer Pahl	G	5-10	So.
4	Cierra Scott	G/F	5-9	So.
5	Emily Stradling	G	5-10	So.
21	Shannon Titus	G/F	5-11	Jr.
20	Sierra Votow	F	6-2	R-So.
13	PJ Wintermyer	F	6-1	Fr.
	•			

STAFF

Head Coach	Susie Gardner
Assistant Coaches	Ben Wierzba,
	Kaitlyn Cresencia,
	Sydni Means
Dir. of Player Personnel	Drew Landers
Athletic Trainer	
Graduate Managers	Cy Lippold
•	Ali Trani

PRONUNCIATION GUIDE

Tia Benvenuti	Ben-Vin-New-Tee
Summer Pahl	Paul
Jaron Dougherty	Jair-rin Door-it-tee
Ben Wierzba	WEERZ-buh
Kaitlyn Cresencia	Cruh-zin-see-uh

Roster Breakdown **By Class:**

by class:		
		1
Shannon Titu		
Sophomores		8
Kiana Barkhi	off, Iia Bei	nvenuti, Jaron
Dougherty, A Pahl, Ceirra S Sierra Votow	Scott, Emi	al-Tysor, Summer ly Stradling,
Freshmen		3
Jill Harris, Jo Wintermyer	rdan Mcla	ughlin,PJ
-	21	Shannon
By Position	n:	
Guard		8
Tia Benvenut		
Mclaughlin,	Amoria Ne	al-Tysor,
Summer Pah	ıl, Ceirr <u>a</u> S	cott, Emily
Stradling, Sh		
Foward		3
		Daugherty, Sierra
Votow, PJ Wi	ntermyer	
Dy Ctata		
By State:		2
Florida	•••••	2
		1
North Caroli	na	3
		1
ე		

Canada
Germany
United Kingdom

RADIO/TV SPOTTER'S CHART // MERCER WOMEN'S BASKETBALL



0 Jill Harris 5-9 • Fr. • G Navarre, Fla.



1 Amoria Neal-Tysor 5-6 • So. • G Sanford, N.C.



2 Jordan Mclaughlin 5-6 • Fr. • G Charlotte, N.C.



4 Cierra Scott 5-9 • So. • G/F Louisville, Ky.



5 Emily Stradling 5-10 • So. • G Wales, UK



11 Kiana Barkhoff 6-3 • R-So. • F Kitzingen, Germany



12 Tia Benvenuti 5-9 • So. • G Reston, Va.



13 PJ Wintermyer 6-1 • Fr. • F Vero Beach, Fla.



20 Sierra Votaw 6-2 • R-So. • F Harrells, N.C.



21 Shannon Titus 5-11 • Jr. • G/F Johns Creek, Ga.



Summer Pahl 5-10 • So. • G Kitchener, Ontario



32 Jaron Dougherty 6-0 • So. • F Buford, Ga.



Susie Gardner Head Coach 10th Season



Ben Wierzba Assistant Coach 5th Season



Kaitlyn Cresencia Assistant Coach 2nd Season



Sydni Means Assistant Coach 2nd Season



HAWKINS ARENA

Hawkins Arena was originally opened in 2005 as The University Center and immediately vaulted Mercer to a position among not only the best, but most efficient facilities for any university of its size. The arena facility not only provides a premiere venue for athletics competition -- basketball and volleyball -- but as serves as a centerpiece for Mercer's vibrant campus life.

The 3,200-seat main arena was renamed Hawkins Arena in the spring of 2012 in response to a \$1 million donation by Macon cardiologist, Dr. Chuck Hawkins, and his wife, Kathy. Hawkins Arena is home to Mercer's men's basketball, women's basketball and women's volleyball teams.

Hawkins Arena served as host to the 2010, 2011, 2012 and 2013 Atlantic Sun Men's and Women's Basketball Tournaments.

The facility is comprised of three main floor levels. The bottom level is home to Mercer's Athletics Department offices and conference rooms. The lower level (arena floor level) houses team/locker rooms for each of Mercer's varsity programs, visiting team and officials locker areas, sports medicine offices and athletics training facilities, as well as an aquatics area. The upper level includes Mercer's ticket office, Board of Trustees meeting room, the President's Dining Room, Bear Market and Heritage Hall.

Adjacent to the arena via the upper level of the facility is a food court and solarium-style eating and congregation area, floor-to-ceiling windows overlooking the pool, weight room and exercise rooms, a fitness center, offices for University Center employees and offices for Recreation Sports and Wellness.





Susie Gardner

Head Coach ♦ 21st Season Overall ♦ 10th Season at Mercer ♦ Georgia '86, '88

Mercer University named veteran NCAA Division I coach Susie Gardner as the school's 10th women's basketball head coach on June 24, 2010.

With over 300 Division I wins on her resume, Coach Gardner has transformed Mercer into one of the top mid-major programs in the NCAA, let alone the Southeast.

Gardner has accumulated 144 total wins at Mercer, making her the all-time winningest coach in program history. Gardner's teams have amassed 20-plus wins in five of the last six seasons, including

four consecutive 20-or-more win seasons.

Mercer continued its winning ways once again in the 2018–19 campaign, winning its second-straight Southern Conference Tournament title and advancing to the NCAA Tournament where the Bears fell just short of pulling off the upset of second-seed lowa in lowa City. The Bears won at least 25 games for the third straight season after going 25–7 overall and 14–0 in conference play while extending a streak of 34 consecutive SoCon regular season victories. Following the season, Gardner was named the SoCon Women's Basketball Coach of the Year and the Georgia Women's Coach of the Year. KeKe Calloway and Amanda Thompson shared SoCon Player of the Year honors (media and coaches, respectively) and Thompson was later named the SoCon Female Athlete of the Year.

The 2017-18 season was one for the record books as Mercer registered its first 30-win season in program history. The Bears concluded the season with a 30-3 overall record, claiming both the Southern Conference Regular Season and Tournament Titles. Mercer earned its first-ever nod in the NCAA Division I Tournament after snatching the SoCon's automatic berth. Mercer's SoCon Regular Season Title was the third consecutive season that the Bears claimed the top slot. Mercer has now competed in the postseason in four consecutive seasons following the NCAA Tournament berth.

During the 2017-18 season, Mercer led the conference in 12 categories, including but not limited to: scoring offense (70.7), scoring defense (54.9), total assists (538), assists per game (16.3), assist-to-turnover ratio (1.78) and field-goal percentage (43.7). The Bears also finished first in the NCAA in fewest turnovers (303) and turnovers per game (9.2).

Prior to the start of the 2016-17 season, Gardner authored a children's book to help promote children's literacy titled "1, 2, 3 Team!". The book, which touches on teamwork and how to be a good teammate, is geared towards readers ages four to eight. Gardner was named a finalist for the Georgia Author of the Year Award in the Children's Book category.

In her time at Mercer, Gardner has coached four SoCon Players of the Year, including Kahlia Lawrence who has thrice garnered the award. In addition, Gardner has coached three Freshman of the Year winners, one Defensive Player of the Year, nine First Team All-Conference honorees and three Second Team All-Conference winners. Five freshmen have been awarded a spot on the conference All-Freshmen team under Gardner's tutelage. Gardner has been twice named SoCon Coach of the Year (2018, 2016). Gardner's teams also excel in the classroom as 31 student-athletes have been named to the Academic Honor Roll/All-Academic Team under her guidance.



HEAD COACH SUSIE GARDNER // MERCER WOMEN'S BASKETBALL



Gardner has taken the Bears to five postseason tournaments in eight seasons. Prior to Gardner's arrival, Mercer had not competed in postseason play since 1985. Under Gardner's guidance, Mercer has taken part in one NCAA Women's Basketball Tournament, AUSTIN PEAY: 112-93 (.546) two Women's National Invitation Tournaments and two Women's Basketball Invitational Season Tournaments.

Before arriving at Mercer, Gardner spent three seasons (2007-10) as an assistant coach at the University of Florida. She joined the Gators after four seasons (2003-07) as the head coach at the University of Arkansas, giving her seven seasons as a coach in the Southeastern Conference.

While at Florida, the 2009 Gators advanced to the second round of the NCAA tournament with Gardner on staff. Florida sandwiched the NCAA Tournament appearance with WNIT appearances in 2008 and 2010 (advancing to the round of 16 during Gardner's first year and ARKANSAS: 64-54 (.542) to the second round in 2010).

With Gardner at the Razorbacks' helm in 2004–05, Arkansas earned a trip to the WNIT tournament. Prior to that, she had the SEC Player of the Year in 2003–04. Arkansas was a combined 64–54 during Gardner's tenure and her 2005–06 team raced out to the best SEC start in the Lady 'Hogs program history.

Gardner cut her teeth as a Division I head coach at Austin Peav State University in Clarksville, Tenn., where she had a highly successful seven-season run (1996-2003) and was 112–93. The Lady Govs accomplishments during that period included three Ohio Valley Conference tournament championships (2001, 2002 & 2003), and OVC regular season title (2003) and three NCAA post-season berths (2001, 2002 & 2003). Gardner was tabbed as the OVC "Coach of the Year" in 2003. She also produced the OVC Player of the Year in both 2003 and 2004, with her players also garnering the league's Freshman of the Year awards twice (2000 and 2001).

From 1992-95, Gardner was the assistant coach at Western Athletic Conference power San Diego State University. In her three seasons with the Aztecs, she was a part of a program that won three-consecutive WAC tournament championships and, subsequently, also made three NCAA tourney appearances. SDSU was 69-20 with Gardner on staff and garnered two WAC regular season crowns in 1994 and 1995.

1996-9717-11 1997-9811-16 1998-99 6-21 1999-0015-15 2000-0117-14 2001-0219-12 Season 2003-0416-12 2004-0517-14 2005-0613-15 2006-0718-13 MERCER: 169-118 (.589) 2010-11 2-27 2011-12 6-23 2012-1320-12 2013-1417-14 2014-1520-15 2015-16 24-9 2016-17 25-7

2017-18 30-3

2018-19 25-8

OVERALL: 345-265 (.566)

Season-by-Season

Gardner is no stranger to middle Georgia or the Southeast region, having spent two seasons as a graduate assistant at the University of Georgia (1986-88) following a highly-successful four-year career for the Bulldogs under legendary head coach Andy Landers. UGA made the NCAA Final Four in 1983 and 1985 with Gardner on the squad – including a national runner-up finish in 1985 - and reached the NCAA tournament both of her years as a graduate assistant, as well. The Bulldogs won the SEC title in 1983, 1984 and 1986 as Gardner played alongside other noteworthy Georgia players like Teresa Edwards, Janet Harris and Katrina McClain.

Gardner was a member of the 1983 Sports Festival South Team which earned a gold medal. She was also a member of the USA's Select Team which competed in Canada.

Gardner earned her Bachelor of Science degree from Georgia in 1986, followed by a Master of Education degree in 1988.



Ben Wierzba

Assistant Coach ♦ 5th Season at Mercer ♦ SIU Edwardsville '99

- Responsibilities include recruiting, working with Mercer's offense and scheduling.
 - 2018-19 Assistant Women's Basketball Coach
 - Helped lead Mercer to its second-straight NCAA Division I Tournament berth after clinching the SoCon Tournament title
 - Guided the Bears to another perfect, 14-0 SoCon season extending the streak to 34 straight regular season conference wins and winning their fourth straight regular season league title
 - Assisted KeKe Calloway and Amanda Thompson to SoCon Player of the Year honors as selected by the media and coaches associations, respectively
 - Coached a Mercer team that had the second-fewest turnovers and the second-lowest turnover per game average in the country
 - Oversaw Calloway as she led the league in points scored (593) and field goals made (224)




- Aided coaching the Bears to a program-record 30 wins, guiding Mercer to the program's first-ever NCAA Division I Tournament berth
- Helped Mercer to a perfect 14-0 conference record, claiming the regular season SoCon title for the third consecutive season while also collecting the program's first SoCon Tournament Title
- Watched the Bears' offense lead the conference in assists (538), assists per game (16.3), assist-to-turnover ratio (1.78), fewest turnovers (303), field-goal percentage (43.7), scoring offense (70.7) and scoring margin (15.8)
- Coached SoCon Player of the Year and WNBA Draftee in Kahlia Lawrence
- Oversaw Lawrence, Sydni Means and KeKe Calloway on being named to the SoCon First Team All-Conference
- Under Wierzba's guidance, Lawrence ranked first in the conference in field goal attempts (566), field goals made (253), total points (636) and points per game (19.3)
- Oversaw Means in leading the nation in assist-to-turnover ratio (4.80), while ranking first in the conference in assists (264), and assists per game (8.0)
- Guided Calloway as she led the conference in three pointers made (99) and threes made per game (3.0)



- Helped coach the Bears to a 25-7 record, setting a program record for the most wins in the NCAA DI era.
- Aided Mercer to a WNIT berth, competing in the postseason for the third consecutive season
- Helped lead the Bears to a 12–2 conference record, claiming the regular season SoCon title for the second consecutive season.
- Wierzba's tutelage of the offense helped Mercer to finish first in the conference in scoring offense (65.8), assists per game (14.3) and scoring margin (9.1).
- Coached SoCon Player of the Year in Kahlia Lawrence as well as SoCon All-Conference First Team member, Sydni Means.
- Lawrence finished second in the conference in scoring (18.0), while Means led the league in assists (216), assists per game (6.8), assist-to-turnover ratio (3.5).
- 2015-16 Assistant Women's Basketball Coach
- Helped coach the Bears to a 24-9 record, including a 12-2 SoCon mark.
- Mercer finished the season second in the conference in scoring with 64.5 points per game and third in field goal percentage (.401).
- Coached the SoCon Player of the Year in Kahlia Lawrence as well as the SoCon Freshman of the Year in Linnea Rosendal.
- Lawrence finished the season second in the conference in points per game (18.0), while Rosendal finished second in three-point field goals made per game (1.97).







Kaitlyn Cresencia

Assistant Coach ♦ 2nd Season at Mercer ♦ Connecticut College '15, Mercer '16

• Responsibilities include recruiting and working with Mercer's post players

2018-19 - Assistant Women's Basketball Coach

- Helped lead Mercer to its second-straight NCAA Division I Tournament berth after clinching the SoCon Tournament title
- Guided the Bears to another perfect, 14-0 SoCon season extending the streak to 34 straight regular season conference wins and winning their fourth straight regular season league title
- Assisted KeKe Calloway and Amanda Thompson to SoCon Player of the Year honors as selected by the media and coaches associations, respectively
- Coached a Mercer team that had the second-fewest turnovers and the second-lowest turnover per game average in the country
- The Bears led the SoCon in nine statistical categories as a team including assistturnover ratio, assists, assists per game, fewest turnovers, field-goal percentage, fieldgoal percentage defense, turnovers per game and won-lost percentage.
- Oversaw Thompson as she ranked in the top 20 nationally in double doubles, rebounds and offensive rebounds per game



- Coached six Ivy League Rookie of the Week winners and one Player of the Week honor
- Spent time scouting upcoming opponents, working with social media graphics and tracking recruiting operations

2015-2017 - Mercer University - Graduate Assistant

- Worked team's social media accounts along with scouting reports
- Assisted with post and guard workouts and tracked play call and lineup efficiencies

Playing Experience:

- Connecticut College 2011-15
- Four-year letterwinner and team captain

Organizations/Extracurricular Activities

 Created "The Coaching Assist" blog; a resource to help prepare and assist other coaches in growing the gameInvolved in the Women's Basketball Coaches Association (WBCA)







Sydni Means

<u> Assistant Coach ♦ 2nd Season at Mercer ♦ Mercer †17</u>

• Responsibilities include recruiting and working with Mercer's point guards

2018-19 - Assistant Women's Basketball Coach

- Helped lead Mercer to its second-straight NCAA Division I Tournament berth after clinching the SoCon Tournament title
- Guided the Bears to another perfect, 14-0 SoCon season extending the streak to 34 straight regular season conference wins and winning their fourth straight regular season league title
- Assisted KeKe Calloway and Amanda Thompson to SoCon Player of the Year honors as selected by the media and coaches associations, respectively
- Coached a Mercer team that had the second-fewest turnovers and the second-lowest turnover per game average in the country
- The Bears led the SoCon in nine statistical categories as a team including assist-turnover ratio, assists, assists per game, fewest turnovers, field-goal percentage, field-goal percentage defense, turnovers per game and won-lost percentage



Mercer University - 2014-18

- Ranked second in career assists (686) and career steals (246)
- Collected 264 assists as a senior, ranking second most in a single season in program history
- Shot .779 from the charity stripe, good enough to rank fifth in Mercer history
- Led the NCAA in assist-to-turnover ratio (4.80) as a senior
- Guided the Bears to 99 wins, three SoCon Regular Season Titles, one SoCon Tournament Title and four postseason berths







Drew Landers

Director of Player Personnel ♦ 2nd Season ♦ Mississippi '13

 Responsibilities include coordinating the team's travel, the Bear Cub program and community service efforts

Collegiate Coaching Experience:

2017-18 - University of Mississippi

- Director of Basketball Operations
- Planned team travel, lodging and meals
- Recruit practice players and track time log, complete practice times and participation minutes
- Managed team budget



- Video Coordinator
- Managed basketball support staff; video interns, graduate assistant manager and student managers
- Provided coaching staff with opponent video, while also capturing video of practices, games and special projects
- Created graphics and video production for social media platforms and recruiting studentathletes

2015-16 - Orange Bowl Committee

- Orange Bowl Ambassador Program Assistant
- Managed recruitment, training, assignment of duties/events and record-keeping
- Provided operational team of Ambassadors for each annual event and teaching them their role

2014-15 - University of Georgia

- Men's & Women's Basketball Internship
- Edited film, created opponent playbooks and conducted scouting reports
- Prepared scout team and taught tendencies of upcoming opponents
- Organizations/Extracurricular Activities
- Volunteered for two years at the men and women's Southeastern Conference Tournaments
- Worked with the Southeastern Conference football media days





Evan Cherone

Assistant Director of Sports Medicine



Lane Trudo

Assistant Director of Strength & Conditioning



Cy Lippold

Graduate Assistant ♦ 1st Season at Mercer ♦ Dartmouth 19



Ali Trani

Graduate Assistant ♦ 1st Season at Mercer ♦ UNC Asheville '19





Jill Harris

5-9 ♦ Freshman ♦ Guard ♦ Navarre, Fla. ♦ Crestview H

Before Mercer: Played senior season at Crestview HS in Florida...Named the Fort Walton Beach Daily News Co-Player of the Year after averaging 12.4 points, 2.6 rebounds, 2.6 assists and 3.2 steals per game...Averaged 16.9 points per game, 5.3 boards, 7.8 assists and 2.6 steals as a junior...Played for the Xpress for one season under head coach Jackie Robinson in Washington...Named to both the Honors Society and the Dean's List.



CAREER BESTS

Points	13 vs. Columbia (1/6/19)
FG Made	5 vs. Columbia (1/6/19)
FG Att	9 vs. Columbia (1/6/19)
3-Point FGs	2, 2x, last vs. Columbia (1/6/19)
3-Point FGA	2, 2x, last vs. Columbia (1/6/19)
FT Made	3 vs. Howard (12/18/18)
FT Att	4, 2x, last vs. Howard (12/18/18)
Rebounds	4 vs. Florida State (12/5/18)
Assists	4 vs. Columbia (1/6/19)
Blocks	NA
Steals	2 vs. Western Carolina (1/17/19)
Minutes	

Amoria Neal-Tysor

2018-19: Played 237 minutes in 29 games...Scored 57 points on 21 made baskets (nine made threes) for an average of 2.0 points per game...Recorded 19 assists and swiped seven steals...Dropped six points in her first career game in the season-opener at Wake Forest...Had a career-high 13 points and four assists against Columbia.

Before Mercer: Four-year letterwinner and starting point guard at Lee Senior High School for head coach Jenee' Peace...Named to the Academic All-Conference team as well as being named MVP, 2017 All-Tournament, 2017 All-Conference, 2017 All-District and 2017 All-Region...Played combo guard for two years for the Carolina Allstars under head coaches Ty Cox and Brian Norwood.

CAREER	RSTATS									Reb	ounds-							
	GP-GS	MinAvg.	FG-FGA	Pct.	3FG-FGA	Pct.	FT-FTA	Pct.	Off	Def.	Tot.	Avg.	Α	TO	Blk.	Stl.	Pts.	Avg.
2018-19	28-0	236-8.4	21-55	.382	9-23	.391	6-11	.545	2	10	12	0.4	19	29	0	7	57	2.0
Totals	28-0	236-8.4	21-55	.382	9-23	.391	6-11	.545	2	10	12	0.4	19	29	0	7	57	2.0



Jordan Mclaughlin

5-6 \leftral{Preshman} \leftral{Quard} \leftra

Before Mercer: Played four years at Phillip O Berry located in Charlotte, N.C. at point guard for head coach Kelvin Brim...Named two-time team MVP and eclipsed 1,000 points in just three seasons and was a three-time All-Conference player...Named to First Team All-State, First Team All-Region and First Team All-Mecklenburg County....As a junior, she averaged 19.2 points per game, 6.0 rebounds, 3.2 assists and 3.7 steals en route to being named SoMeck Conference Player of the Year...Played club basketball with CBC Elite to 1Dream, spending six years as the point guard for Wayne Hinton...Won the state championship, ATL Summer Slam Championship, Battle of the Boro Championship and the Deep South title with the club



Cierra Scott

5-9 ♦ Sophomore ♦ Guard ♦ Louisville, Ky. ♦ Sacred Heart Academy

2018-19: Played in seven games with 12 minutes on the floor...Was 1-for-2 from the charity stripe

Before Mercer: Four-year letterwinner for Sacred Heart Academy, playing the guard position under head coach Donna Moir...Guided her team to the Sweet 16 in the 2016 State Tournament and has been named First Team Academic All-State each of her four seasons...Played volleyball and competed in track & field, earning fifth in state for high jump and led her volleyball squad to the 2016 state championships...Played two seasons with Sky Diggs Elite under head coaches Shawn Sullivan and Keith Phillips... Led the Elite to a first-place finish in the MYT Best of the Midwest Tournament...Claimed Windy City Classic Tournament MVP honors.

CAREER BESTS

Points	1 vs. Charlotte (12/8/18)
FG Made	N/A
FG Att	1, 3x, last vs. Western Carolina (3/7/19)
3-Point FGs	N/A
3-Point FGA	1, 2x, last vs. Western Carolina (1/17/19)
FT Made	1 vs. Charlotte (12/8/18)
FT Att	2 vs. Charlotte (12/8/18)
Rebounds	
Assists	1 vs. Samford (1/12/19)
Blocks	N/A
Steals	N/A
Minutes	3, 2x, last vs. Samford (1/12/19)

CAREER	STATS									Reb	ounds-							
	GP-GS	MinAvg.	FG-FGA	Pct.	3FG-FGA	Pct.	FT-FTA	Pct.	Off	Def.	Tot.	Avg.	Α	TO	Blk.	Stl.	Pts.	Avg.
2018-19	7-0	12-1.7	0-3	.000	0-2	.000	1-2	.500	1	1	2	0.3	1	0	0	0	1	0.1
Totals	7-0	12-1.7	0-3	.000	0-2	.000	1-2	.500	1	1	2	0.3	1	0	0	0	1	0.1



CAREER BESTS

Points	2, 2x, last vs. Western Carolina (2/16/19)
FG Made	1, 2x, last vs. Western Carolina (2/16/19)
FG Att	3 vs. Memphis (11/23/18)
3-Point FGs	N/A
3-Point FGA	N/A
FT Made	N/A
FT Att	N/A
Rebounds	1, 2x, last vs. Samford (1/12/19)
Assists	1 vs. Memphis (11/23/18)
Blocks	NA
Steals	N/A
Minutes	

5


Emily Stradling

5-10 ♦ Sophomore ♦ Guard ♦ Wales, UK ♦ St. David's Catholic Sixth Form College

2018-19: Appeared in 11 contests and played 43 minutes off the bench...Finished the season 2-for-7 from the field with four rebounds...Recorded the first points of her career against Memphis

Before Mercer: Played five seasons at Porthcrawl Comprehensive School in Wales under head coach Andrew Stradling...As a team, Porthcrawl claimed the 2012 U14 Mixed Cardiff and Vale Playoff Championship, 2013 U14 Girls Welsh Schools Championship, 2014 U15 Mixed Cardiff and Vale Playoff Championship and the 2015 U16 Girls South Wales Schools Championship...Played for the U16/U18 Welsh National Teams, playing in six FIBA Europe DivC tournaments...Also named the captain of the U18 team in 2016, following a bronze-medal finish in 2015...Stradling also played for head coach Stef Collins of the Cardiff Met Archers AAU team...With the Archers, Stradling led her team to the 2015 Women's National Cup Championship and 2015 U16 Southwest League title.

CAREER	RSTATS									Reb	ounds-							
	GP-GS	MinAvg.	FG-FGA	Pct.	3FG-FGA	Pct.	FT-FTA	Pct.	Off	Def.	Tot.	Avg.	Α	TO	Blk.	Stl.	Pts.	Avg.
2018-19	11-0	43-3.9	2-7	.286	0-0	.000	0-0	.000	0	2	2	0.2	1	3	0	0	4	0.4
Totals	11-0	43-3.9	2-7	.286	0-0	.000	0-0	.000	0	2	2	0.2	1	3	0	0	4	0.4





CAREER BESTS (ARIZONA)

Points	5 at Oregon State (1/14/18)
FG Made	2 vs. Oregon (2/16/18)
FG Att	4 vs. New Mexico State (12/14/17)
3-Point FGs	N/A
3-Point FGA	N/A
FT Made	3 at Oregon State (1/14/18)
FT Att	4 at Oregon State (1/14/18)
Rebounds	6 vs. New Mexico State (12/14/17)
Assists	N/A
Blocks	2 vs. Oregon (2/25/18)
Steals	1 vs. Oregon (2/25/18)
Minutes	17 vs. Oregon (2/25/18)

11

Kiana Barkhoff

6-3 ♦ R-Sophomore ♦ Forward ♦ Kitzingen, Germany ♦ Arizona

2018-19: Mid-season transfer from Arizona...Was ineligible to play as a sophomore

2017-18 (Arizona): Made 22 appearances as a true freshman...Scored 16 points and grabbed 27 rebounds on the year...Averaged just under one block per game in 5.9 minutes per game...Blocked two shots on four occasions

Before Mercer: Letterwinner at Palm Harbor High School in Palm Harbor, Fla., helping her team achieve a 24-8 record in her final season...Rated as a three-star forward by ESPN.com out of Kitzingen, Germany and was rated as the 59th-best forward in the country...Ranked in the top 20 nationally for most blocks throughout the season and holds the record for most blocks in a game (15), most blocks in a season (198), most career blocks (374), rebounding average (10.2) and double-doubles in a season (15)...Barkhoff played club ball for DJK Würzburg, where future NBA Hall of Famer Dirk Nowitzki played...Earned a runner-up finish at the Nike National Championship with her most recent club team (Nike Elite Essence Purple)

CAREER	RSTATS									Ret	ounds-							
	GP-GS	MinAvg.	FG-FGA	Pct.	3FG-FGA	Pct.	FT-FTA	Pct.	Off	Def.	Tot.	Avg.	Α	T0	Blk.	Stl.	Pts.	Avg.
2017-18	22-0	130-5.9	6-19	.316	0-0	.000	4-8	.500	12	15	27	1.2	0	5	15	2	16	0.7
Totals	22-0	130-5.9	6-19	.316	0-0	.000	4-8	.500	12	15	27	1.2	0	5	15	2	16	0.7





Tia Benvenuti

5-9 ♦ Sophomore ♦ Guard ♦ Reston, Va. ♦ South Lakes HS

2018-19: Averaged 14.4 minutes in 22 games played as a true freshman...Overcame early-season injury to serve as team's back up point guard...Averaged 1.2 points, 1.9 assists & 1.4 rebounds per game...Shot 10-of-22 from the field (.455)...Dished out nine assists over a season-high 27 minutes in a win over UNCG (Feb. 14)...Played in 13 of 14 SoCon games en route to the Bears winning their fourth straight regular season title... Saw 22 minutes of action in Mercer's NCAA Tournament contest at lowa (March 22)...Added seven steals & one block

Before Mercer: Played guard for head coach Christy Winter Scott at South Lakes High School, averaging 12 points per game, 3.1 assists, 2.4 steals and 3.0 boards per game...During her career, Benvenuti totaled nearly 1,000 career points, knocking down 360 career field goals, 148 of which came from beyond the arc...Tallied 280 career boards, 246 career assists and successfully swiped 195 career steals...During her time at South Lakes High School, she was named 2017 Second Team All-Liberty District...Achieved numerous honors as a senior, including First Team All-Liberty District, First Team All-Northern Region and Second Team All-State...Led her squad to a 19-6 overall record and a Liberty District Regular Season Championship.

CAREER BESTS

Points	4, 2x, last vs. UNCG (1/19/19)
FG Made	2 vs. Jacksonville (1/2/19)
FG Att.	4 vs. Furman (2/28/19)
3-Point FGs	1 vs. Furman (2/28/19)
3-Point FGA	1, 3x, last vs. Furman (2/28/19)
FT Made	2, 2x, last vs. UNCG (2/14/19)
FT Att	2, 3x, last vs. Wofford (3/2/19)
Rebounds	4 vs. Furman (2/28/19)
Assists	9 vs. UNCG (2/14/19)
Blocks	1 vs. Furman (3/10/19
Steals	3 vs. Chattanooga (2/23/19)
Minutes	27 vs. UNCG (2/14/19)

CAREER	RSTATS									Ret	ounds-							
	GP-GS	MinAvg.	FG-FGA	Pct.	3FG-FGA	Pct.	FT-FTA	Pct.	Off	Def.	Tot.	Avg.	Α	TO	Blk.	Stl.	Pts.	Avg.
2018-19	21-0	294-14.0	10-22	.455	1-3	.333	5-6	.833	1	28	29	1.4	39	18	1	7	26	1.2
Totals	10-0	32-3.2	0-1	.000	0-0	.000	2-2	1.000	4	4	8	0.8	1	1	0	2	2	0.2





13

PJ Wintermeyer

6-1 ♦ Freshman ♦ Forward ♦ Vero Beach, Fla. ♦ Vero Beach HS

Before Mercer: Played forward for Vero Beach High School and head coach Rahshard Morgan...Led her squad to a state championship, regional championship and three district titles...Two-time leading scorer for Vero Beach and was named All-City TC Palm First Team...Played club for DME Sports Academy, spending one year on the team playing the stretch forward for Michael Pannagio...She averaged 18.6 points per game as a junior and 12.0 rebounds per contest.



20

Sierra Votaw

6-2 ♦ R-Sophomore ♦ Forward ♦ Harrells, N.C. ♦ Harrells Christian HS ♦ Virginia Tech ♦ Eastern Florida St

2018-19 (Eastern Flordia State): Averaged 12.5 points and 7.1 rebounds per game in 28 games for the Titans...Earned All-Suncoast Conference First Team honors...Shot 51.6 percent from the field and 75 percent from the free-throw line.

2017-18 (Virginia Tech): Did not play; redshirted

Before Mercer: Ranked a three-star recruit by ESPN HoopGurlz...Earned four letters at Burke South Central HS for coach Ron Determan and was a two-time all-conference player...Played one year at Harrells Christian under Wayne Cannady and was named Conference Player of the Year, all-state and all-conference...Played club ball for Dorian Williams and Hoop Dreams



HONORS

- 2019 SoCon All-Tournament First Team
- 2018-19 All-SoCon Second Team (Coaches & Media)
- 2018-19 SoCon All-Defensive Team
- 2018-19 SoCon Player of the Week (Jan. 29)
- 2018 SoCon Academic All-Conference

CAREER BESTS

Points	29 vs. Wofford (3/8/19)
FG Made	13 vs. Wofford (3/8/19)
FG Att	23 vs. Wofford (3/8/19)
3-Point FGs	1 vs. Memphis (11/23/18)
3-Point FGA	2 vs. vs. Memphis (11/23/18)
FT Made	6, 2x, last vs. Chattanooga (1/24/19)
FT Att	6, 4x, last vs. Chattanooga (1/24/19)
Rebounds	12 vs. ETSU (1/26/19)
Assists	6, 2x, last vs. Charlotte (12/8/18)
Blocks	5 vs. Wofford (3/8/19)
Steals	4, 3x, last vs. Columbia (1/6/19)
Minutes	42 vs. ETSU (2/21/19)

21

Shannon Titus

5-11 ♦ Junior ♦ Guard/Forward ♦ Johns Creek, Ga. ♦ Northview HS

2018-19: Emerged as one of the SoCon's top young players during her sophomore season...Started 32 of 33 games played & averaged 30.5 minutes per game...Earned all-conference & all-defensive team accolades at end of regular season...Shot 47.6 percent from the field while averaging 12.0 points, 5.0 rebounds, 2.2 assists per game...Led Mercer with 47 blocks & added 62 steals... Stepped up in SoCon play by averaging 15.0 points & 6.1 boards in 14 league contests...Scored a season-high 29 points & added a career-best five blocks vs. Wofford in SoCon Tournament semifinals (March 8)...Tallied at least two blocks in each of the final six games of the season... Recorded pair of double-doubles, including a 12-point, 10-rebound effort vs. Furman in SoCon Tournament title game (March 10)...Scored 27 points, including all of Mercer's eight points in overtime, to help Bears defeat ETSU (Feb. 21)

2017-18: Appeared in 15 games as a true freshman for the Bears, logging 4.3 minutes per contest...Averaged 1.1 points and 1.0 rebounds per game...Concluded the season with five steals, four assists and three blocks...Tallied a season-high five points against Howard (Dec. 21).

Before Mercer: Four-year letterwinner for Northview, playing for coach Chris Yarbrough...Two-time All-Region honoree as well as a Region 7 Class 6A First Team selection...Played for the Lady Pistols and Innerman club teams with head coach Steve Jacobs...Member of the track & field team, SADD and Black History Club at Northview, in addition to being on the Honor Roll all four years.

CAREE	R STATS									Reb	ounds-							
	GP-GS	MinAvg.	FG-FGA	Pct.	3FG-FGA	Pct.	FT-FTA	Pct.	0ff	Def.	Tot.	Avg.	Α	TO	Blk.	Stl.	Pts.	Avg.
2017-18	15-0	64-4.3	7-23	.304	0-1	.000	2-3	.667	4	11	15	1.0	4	3	3	5	16	1.1
2018-19	32-31	986-30.8	162-336	.482	1-4	.250	63-86	.733	66	98	164	5.1	73	53	45	59	388	12.1
Totals	47-31	1050-22.3	169-359	.471	1-5	.200	65-89	.730	70	109	179	3.8	77	56	48	64	404	8.6





CAREER BESTS

Points	2 vs. Western Carolina (3/7/19)
FG Made	N/A
FG Att	1 vs. Ga. Southern (11/12/18)
3-Point FGs	N/A
3-Point FGA	N/A
FT Made	2 vs. Western Carolina (3/7/19)
FT Att	2 vs. Western Carolina (3/7/19)
Rebounds	3 vs. ETSU (12/5/18)
Assists	1 vs. UCF (11/18/18)
Blocks	NA
Steals	2 vs. Wake Forest (11/9/18)
Minutes	6 vs. Wake Forest (11/9/18)

23

Summer Pahl

5-10 ♦ Sophomore ♦ Guard ♦ Kitchener, Ontario ♦ St. Mary's HS

2018-19: Made 10 appearances on the season for a total of 32 minutes...Was a perfect 2-for-2 from the free throw line...Pulled down eight rebounds (four offensive and four defensive)

Before Mercer: Spent four seasons playing the combo guard position for St. Mary's High School under coaches Roth and Mijic...Guided her team to a runner-up finish in District 8 in 2015 and is a four-time District 8 First Team All-Star honoree...Named team MVP three times in her career as well as twice being named Junior Girls Athlete of the Year...Played four seasons for the Tri-County Thunder and head coach Allan Bush, guiding the Thunder to three third-place finishes in Juel Prep...Named to the 2016 First Team All-Star squad, in addition to claiming a spot on teh 2017 All-Star Second Team... Named to the Honor Roll in 2014, 2015 & 2016.

CAREER	CAREER STATSRebounds																	
	GP-GS	MinAvg.	FG-FGA	Pct.	3FG-FGA	Pct.	FT-FTA	Pct.	0ff	Def.	Tot.	Avg.	Α	TO	Blk.	Stl.	Pts.	Avg.
2018-19	10-0	32-3.2	0-1	.000	0-0	.000	2-2	1.000	4	4	8	0.8	1	1	0	2	2	0.2
Totals	10-0	32-3.2	0-1	.000	0-0	.000	2-2	1.000	4	4	8	0.8	1	1	0	2	2	0.2





32

Jaron Dougherty

6-0 ♦ Sophomore ♦ Forward ♦ Buford, Ga. ♦ Collins Hi<u>ll</u> HS

2018-19: Played in 25 games and 229 minutes...Scored 53 points on 23 made field goals and seven free throws...Pulled down 42 rebounds (16 offensive and 26 defensive) for an average of 1.7 per game...Blocked 12 shots, had six steals and recorded seven assists...Made her first career shot in the win over in-state foe Georgia Southern... Recorded a career-high seven points against both UCF and Wofford

Before Mercer: Played two years at Collins Hill High School following a two-year stint at Mountain View...Played for head coach Brian Harmon, leading her squad to the Final Four...While at Mountain View, Dougherty saw tremendous success after taking her team to the Sweet 16 and Elite Eight as a freshman and sophomore...Played for the GA Redstorm for five years under head coach Kelly Dougherty...Claimed the 2016 PSB May Day Championship with the Redstorm...Played two seasons for FBC, winning the 2017 Lake Point Showcase Championship and 2017 ASGR Deep South Classic Championship.

CAREER BESTS

Points	7, 2x, last vs. Wofford (1/31/19)
FG Made	3 vs. UCF (11/18/18)
FG Att	11 vs. UCF (11/18/18)
3-Point FGs	N/A
3-Point FGA	N/A
FT Made	1, 7x, last vs. Western Carolina (3/7/19)
FT Att	3, 2x, last vs. Columbia (1/6/19)
Rebounds	6 vs. UNC Asheville (12/30/18)
Assists	2 vs. UNC Asheville (12/30/18)
Blocks	2, 4x, last vs. Jacksonville (1/2/19)
Steals	2 vs. Charlotte (12/8/2018)
Minutes	20 vs. UCF (11/18/18)

CAREER	CAREER STATSRebounds																	
	GP-GS	MinAvg.	FG-FGA	Pct.	3FG-FGA	Pct.	FT-FTA	Pct.	Off	Def.	Tot.	Avg.	Α	TO	Blk.	Stl.	Pts.	Avg.
2018-19	25-0	230-9.2	23-57	.404	0-0	.000	7-15	.467	16	26	42	1.7	7	4	12	6	53	2.1
Totals	25-0	230-9.2	23-57	.404	0-0	.000	7-15	.467	16	26	42	1.7	7	4	12	6	53	2.1







2019 Mercer Women's Basketball Mercer Combined Team Statistics (as of Mar 10, 2019) All games



	RECO					/ERA	LL		OME			WAY	•		NEU		\L	_				
	ALL G		_			25-7			11-3			10-3				-1						
		ERENC		·-		14-0			7-0			7-0				-0						
	NON-C	CONFE	KENC	· E		11-7			4-3			3-3			4	-1						
					Total		3-Poir	nt	F-Thro	W		Rebou	ınds									
##	Player	gp-gs	min	avg	fg-fga	fg%	3fg-fga	3fg%	ft-fta	ft%	off	def	tot	avg	pf	dq	а	to	blk	stl	pts	avg
00	KeKe Calloway	32-32	1102	34.4	216-549	.393	74-237	.312	66-99	.667	12	133	145	4.5	59	0	119	66	4	46	572	17.9
02	Amanda Thompson	32-32	1089	34.0	178-370	.481	0-3	.000	64-91	.703	127	215	342	10.7	92	2	91	70	15	71	420	13.1
21	Shannon Titus	32-31	986	30.8	162-336	.482	1-4	.250	63-86	.733	66	98	164	5.1	78	2	73	53	45	59	388	12.1
11	Linnea Rosendal	32-32	952	29.8	106-269	.394	65-170	.382	12-16	.750	5	53	58	1.8	39	0	75	36	12	14	289	9.0
34	Rachel Selph	32-32	855	26.7	117-229	.511	0-0	.000	45-59	.763	55	107	162	5.1	99	6	21	30	27	18	279	8.7
01	Amoria Neal-Tysor	28-0	236	8.4	21-55	.382	9-23	.391	6-11	.545	2	10	12	0.4	30	0	19	29	0	7	57	2.0
15	Ally Welch	32-1	492	15.4	25-75	.333	0-4	.000	5-10	.500	19	31	50	1.6	58	1	26	34	3	5	55	1.7
32	Jaron Dougherty	25-0	230	9.2	23-57	.404	0-0	.000	7-15	.467	16	26	42	1.7	20	0	7	4	12	6	53	2.1
12	Tia Benvenuti	21-0	294	14.0	10-22	.455	1-3	.333	5-6	.833	1	28	29	1.4	18	0	39	18	1	7	26	1.2
22	LaKaitlin Wright	17-0	122	7.2	8-13	.615	0-0	.000	3-4	.750	13	32	45	2.6	23	0	3	8	11	4	19	1.1
05	Emily Stradling	11-0	43	3.9	2-7	.286	0-0	.000	0-0	.000	0	2	2	0.2	4	0	1	3	0	0	4	0.4
23	Summer Pahl	10-0	32		0-1	.000	0-0	.000	2-2	1.000	4	4	8	0.8	3	0	1	1	0	2	2	0.2
04	Cierra Scott	7-0	12		0-3	.000	0-2	.000	1-2	.500	1	1	2	0.3	0	0	1	0	0	0	1	0.1
	Team										41	61	102					11				
	Total	32	6445		868-1986	.437	150-446	.336	279-401	.696	362	801	1163	36.3	523	11	476	363	130	239	2165	67.7
	Opponents	32	6444		697-1819	.383	154-525	.293	409-583	.702	392	792	1184	37.0	480	-	328	485	68	185	1957	61.2
	''																					
TE	AM STATISTICS		Ν	1ER	OF	P			Date	0	nogg	ent							Scor	е		Att.
	ORING		2	165	19				11/09/18	at	Wake	Fore	st				L		54-6	9		312
	oints per game			37.7	61	.2			11/12/18	at	Ga. S	Southe	rn				W		79-7			252
	coring margin			-6.5	007.40	-			11/15/18		LORIE	PΑ					W		92-8			038
	ELD GOALS-ATT		868-1		697-18				11/18/18		CF						L		42-7			446
	ield goal pct POINT FG-ATT		150-	437 446	.38 154-52				11/23/18		Mem						L		53-5			247
	-point FG pct			336		93			11/25/18 11/28/18		Geor	ing Gr	een				W L		76-6 60-6			106 117
	pt FG made per game			4.7		.8			12/1/18			SAW	STATI	F			W		64-4			565
	EE THROWS-ATT		279-		409-58				12/5/18			DA ST		_			L		56-5			072
	ree throw pct			696	.70				12/8/18	С	HARL	OTTE					W		57-4			827
	-Throws made per game)		8.7	12				12/18/18	at	Howa	ard					W		85-7			576
	BOUNDS			163	118				12/21/18			ge Wa		ton			W		61-5			714
	ebounds per game ebounding margin			36.3 -0.7	37	.0			12/30/18			SHEVI					W		61-4°			478
	SISTS			476	33	28			01/02/19 01/06/19		OLUM	sonvill IRIA	Э				L L		66-7 68-7:	_		445 565
	ssists per game			4.9	10			*	01/00/13		AMFC						Wo		76-6			277
	RNOVERŠ			363	48	35			01/17/19		WCU						W		69-6			741
	urnovers per game			1.3	15	.2		*	01/19/19	at	UNC	G					W		71-5	8		529
	urnover margin			-3.8	•	-			1/24/19			ANOC)GA				W		65-5			891
	ssist/turnover ratio			1.3		.7			01/26/19		TSU						W		64-4			027
	EALS teals per game			239 7.5		35 .8			01/31/19		Woff	ord					W		81-7			412
	OCKS			130		.0 68		*	02/02/19 2/9/19		FUR Samf	ord					W W		75-6 68-5			407 278
	locks per game			4.1		.1		*	2/14/19		NCG	oiu					W		85-7			073
ΑT	TENDANCE			716	1064	47			2/16/19		/CU						W		71-5			876
	ome games-Avg/Game		14-1	194	13-69			*	2/21/19	at	ETSU						Wo	ot	83-7	7		703
N	eutral site-Avg/Game			-	5-32	27			02/23/19			anoog	ja				W		62-5			528
C~:	ara by Dariada (1	1c+ 2∽	d 2~.	۱۱ ا	h OT	Total	_		2/28/19		UR	. D. C.					W		66-6			234
		1st 2n 5 46 50				Total: 216		*	03/02/19		OFFC						W		65-5		1	347
		39 45				195			03/07/19 03/08/19		WCL Woff						W W		55-3 69-5			0 0
٦٢	: · - · · · · · · · · · · · · · · ·			_ 00	•	.00	-		03/00/19		FUR						W		09-5 66-6		1	280
									20, .0, 10	,,							• • •			-		

^{* -} Conference game



SINGLE-SEASON RECORDS // MERCER WOMEN'S BASKETBALL

_								
	Points		I	Three-Point Field Goals Attempted		I	Rebounds Per Game	
No.	Player	Season	No.	Player .	Season	Avg.	Player	Season
925	Andrea Congreaves	1991-92	255	KeKe Calloway	2017-18		Linda Callahan	1971-72
902	Cindy Brogdon	1975-76	239	KeKe Calloway	2016-17	13.6	Linda Callahan	1973-74
844	Cindy Brogdon	1976-77	237	KeKe Calloway	2018-19	13.4	Linda Callahan	1974-75
805	Andrea Congreaves	1992-93	220	LaToya Jackson	2009-10	13.0	Charlotte Nicholson	1975-76
718	Precious Bridges	2014-15	211	Briana Williams	2010-11	12.7	Emma Mumphrey	1982-83
667	Vivian Humphrey	1980-81	201	Jessica Miller	2004-05	11.8	Emma Mumphrey	1979-80
662	Andrea Congreaves	1990-91	194	LaToya Jackson	2008-09	11.8	Emma Mumphrey	1980-81
636	Kahlia Lawrence	2017-18	185	Andrea Congreaves	1991-92	11.6	Laura Shamp	1984-85
631	Vivian Humphrey	1978-77	177	Linnea Rosendal	2015-16	11.6	Andrea Congreaves	1991-92
	' '	1979-80	170		2013-10			
613	Kathy Singletary	17/7-00	1/0	Linnea Rosendal	2010-19	11.1	Kerstin Skagius	1988-89
	Scoring Average			Three-Point Field Goal Percentage			Blocked Shots	
Avg.	Player	Season	Pct.	Player	Season	No.	Player	Season
*33.0	Andrea Congreaves	1991-92	.417	Christie Agee	1991-92	114	Teanna Robinson	2013-14
*31.0	Andrea Congreaves Andrea Congreaves	1992-93	.416	Andrea Congreaves	1991-92	86	Teanna Robinson	2013-14
30.1	Cindy Brogdon	1976-77	.415	Gloria Richardson	1990-91	66	Tanya Kessenich	2014-13
30.1	Cindy Brogdon	1975-76	.400	Jo Shaw	2002-03	55	Teanna Robinson	2004-03
						45		
24.7	Vivian Humphrey	1980-81	.393	Jaana Sintonen	1990-91		Shannon Titus	2018-19
24.5	Andrea Congreaves	1990-91	.388	KeKe Calloway	2017-18	44	Kerstin Skagius	1988-89
22.0	Dawn Jackson	1987-88	.382	Linnea Rosendal	2018-19	43	Rachel Selph	2015-16
21.9	Sybil Blalock	1972-73	.381	Sheryl Layman	1993-94	43	Alex Phillips	2010-11
21.8	Emma Mumphrey	1982-83	.377	LaToya Jackson	2007-08	42	Jessica Miller	2004-05
21.2	Kerstin Skagius	1988-89	.373	Kendra Grant	2010-11	41	Tanya Kessenich	2002-03
	* National So	coring Leader				41	Brittnee Hazel	2010-11
	F		l	Free Throws Made	_			
	Field Goals Made		No.	Player	Season	۱	Assists	
No.	Player	Season	206	Cindy Brogdon	1975-76	No.	Player	Season
353	Andrea Congreaves	1991-92	174	Cindy Brogdon	1976-77	366	Rhonda Griffin	1986-87
348	Cindy Brogdon	1975-76	167	Precious Bridges	2014-15	264	Sydni Means	2017-18
335	Cindy Brogdon	1976-77	150	Andrea Congreaves	1992-93	250	Stephany Raines	1988-89
302	Andrea Congreaves	1992-93	143	Caroline Nicholson	1985-86	236	Sharnea Boykin	2012-13
281	Andrea Congreaves	1990-91	142	Andrea Congreaves	1991-92	223	Stephany Raines	1991-92
272	Myrel Huskey	1974-75	130	Kerstin Skagius	1988-89	216	Sydni Means	2016-17
271	Vivian Humphrey	1980-81	130	Emma Mumphrey	1982-83	212	Stephany Raines	1990-91
270	Kathy Singletary	1979-80	125	Vivian Humphrey	1980-81	203	Caroline Nicholson	1985-86
267	Vivian Humphrey	1978-79	113	Precious Bridges	2012-13	189	Sydni Means	2015-16
263	Precious Bridges	2014-15				189	Sharnea Boykin	2013-14
				Free Throws Attempted		,		
	Field Goals Attempted		No.	Free Throws Attempted Player	Season		Steals	
No.	Field Goals Attempted Player	Season	No. 247			No.	Steals Player	Season
No. 704		Season 1975-76		Player Cindy Brogdon	Season 1975-76 1976-77		Player	Season 2009-10
	Player Cindy Brogdon		247	Player Cindy Brogdon Cindy Brogdon	1975-76	No.		
704	Player Cindy Brogdon Cindy Brogdon	1975-76	247 216	Player Cindy Brogdon Cindy Brogdon Precious Bridges	1975-76 1976-77	No. 98	Player Courtney Ford Jessica Miller	2009-10
704 690 661	Player Cindy Brogdon Cindy Brogdon Myrel Huskey	1975-76 1976-77 1974-75	247 216 207	Player Cindy Brogdon Cindy Brogdon Precious Bridges Caroline Nicholson	1975-76 1976-77 2014-15 1985-86	No. 98 83	Player Courtney Ford Jessica Miller Christy Cogley	2009-10 2004-05 1996-97
704 690 661 658	Player Cindy Brogdon Cindy Brogdon Myrel Huskey Precious Bridges	1975-76 1976-77 1974-75 2014-15	247 216 207 205 198	Player Cindy Brogdon Cindy Brogdon Precious Bridges Caroline Nicholson Andrea Congreaves	1975-76 1976-77 2014-15 1985-86 1991-92	No. 98 83 81 80	Player Courtney Ford Jessica Miller Christy Cogley Sydni Means	2009-10 2004-05 1996-97 2015-16
704 690 661 658 627	Player Cindy Brogdon Cindy Brogdon Myrel Huskey Precious Bridges Vivian Humphrey	1975-76 1976-77 1974-75 2014-15 1978-79	247 216 207 205 198 194	Player Cindy Brogdon Cindy Brogdon Precious Bridges Caroline Nicholson Andrea Congreaves Kerstin Skagius	1975-76 1976-77 2014-15 1985-86 1991-92 1988-89	No. 98 83 81 80	Player Courtney Ford Jessica Miller Christy Cogley Sydni Means Sydni Means	2009-10 2004-05 1996-97 2015-16 2016-17
704 690 661 658 627 606	Player Cindy Brogdon Cindy Brogdon Myrel Huskey Precious Bridges Vivian Humphrey Andrea Congreaves	1975-76 1976-77 1974-75 2014-15 1978-79 1991-92	247 216 207 205 198 194 188	Player Cindy Brogdon Cindy Brogdon Precious Bridges Caroline Nicholson Andrea Congreaves Kerstin Skagius Laura Shamp	1975-76 1976-77 2014-15 1985-86 1991-92 1988-89 1984-85	No. 98 83 81 80 80	Player Courtney Ford Jessica Miller Christy Cogley Sydni Means Sydni Means Rhonda Owens	2009-10 2004-05 1996-97 2015-16 2016-17 2006-07
704 690 661 658 627 606 598	Player Cindy Brogdon Cindy Brogdon Myrel Huskey Precious Bridges Vivian Humphrey Andrea Congreaves Vivian Humphrey	1975-76 1976-77 1974-75 2014-15 1978-79 1991-92 1980-81	247 216 207 205 198 194 188 186	Player Cindy Brogdon Cindy Brogdon Precious Bridges Caroline Nicholson Andrea Congreaves Kerstin Skagius Laura Shamp Emma Mumphrey	1975-76 1976-77 2014-15 1985-86 1991-92 1988-89 1984-85 1982-83	No. 98 83 81 80 80 78	Player Courtney Ford Jessica Miller Christy Cogley Sydni Means Sydni Means Rhonda Owens Sydni Means	2009-10 2004-05 1996-97 2015-16 2016-17 2006-07 2017-18
704 690 661 658 627 606 598	Player Cindy Brogdon Cindy Brogdon Myrel Huskey Precious Bridges Vivian Humphrey Andrea Congreaves Vivian Humphrey Precious Bridges	1975-76 1976-77 1974-75 2014-15 1978-79 1991-92 1980-81 2012-13	247 216 207 205 198 194 188 186 180	Player Cindy Brogdon Cindy Brogdon Precious Bridges Caroline Nicholson Andrea Congreaves Kerstin Skagius Laura Shamp Emma Mumphrey Andrea Congreaves	1975-76 1976-77 2014-15 1985-86 1991-92 1988-89 1984-85 1982-83 1992-93	No. 98 83 81 80 80 78 79	Player Courtney Ford Jessica Miller Christy Cogley Sydni Means Sydni Means Rhonda Owens Sydni Means Tracy Henry	2009-10 2004-05 1996-97 2015-16 2016-17 2006-07 2017-18 1999-00
704 690 661 658 627 606 598 597 582	Player Cindy Brogdon Cindy Brogdon Myrel Huskey Precious Bridges Vivian Humphrey Andrea Congreaves Vivian Humphrey Precious Bridges Kahlia Lawrence	1975-76 1976-77 1974-75 2014-15 1978-79 1991-92 1980-81 2012-13 2015-16	247 216 207 205 198 194 188 186	Player Cindy Brogdon Cindy Brogdon Precious Bridges Caroline Nicholson Andrea Congreaves Kerstin Skagius Laura Shamp Emma Mumphrey	1975-76 1976-77 2014-15 1985-86 1991-92 1988-89 1984-85 1982-83	No. 98 83 81 80 80 78 79 74 71	Player Courtney Ford Jessica Miller Christy Cogley Sydni Means Sydni Means Rhonda Owens Sydni Means Tracy Henry Amanda Thompson	2009-10 2004-05 1996-97 2015-16 2016-17 2006-07 2017-18 1999-00 2018-19
704 690 661 658 627 606 598	Player Cindy Brogdon Cindy Brogdon Myrel Huskey Precious Bridges Vivian Humphrey Andrea Congreaves Vivian Humphrey Precious Bridges	1975-76 1976-77 1974-75 2014-15 1978-79 1991-92 1980-81 2012-13	247 216 207 205 198 194 188 186 180	Player Cindy Brogdon Cindy Brogdon Precious Bridges Caroline Nicholson Andrea Congreaves Kerstin Skagius Laura Shamp Emma Mumphrey Andrea Congreaves Linda Callahan	1975-76 1976-77 2014-15 1985-86 1991-92 1988-89 1984-85 1982-83 1992-93	No. 98 83 81 80 80 78 79 74 71	Player Courtney Ford Jessica Miller Christy Cogley Sydni Means Sydni Means Rhonda Owens Sydni Means Tracy Henry Amanda Thompson Tracy Henry	2009-10 2004-05 1996-97 2015-16 2016-17 2006-07 2017-18 1999-00 2018-19 2000-01
704 690 661 658 627 606 598 597 582	Player Cindy Brogdon Cindy Brogdon Myrel Huskey Precious Bridges Vivian Humphrey Andrea Congreaves Vivian Humphrey Precious Bridges Kahlia Lawrence Kahlia Lawrence	1975-76 1976-77 1974-75 2014-15 1978-79 1991-92 1980-81 2012-13 2015-16	247 216 207 205 198 194 188 186 180	Player Cindy Brogdon Cindy Brogdon Precious Bridges Caroline Nicholson Andrea Congreaves Kerstin Skagius Laura Shamp Emma Mumphrey Andrea Congreaves Linda Callahan Free Throw Percentage	1975-76 1976-77 2014-15 1985-86 1991-92 1988-89 1984-85 1982-83 1992-93 1973-74	No. 98 83 81 80 80 78 79 74 71	Player Courtney Ford Jessica Miller Christy Cogley Sydni Means Sydni Means Rhonda Owens Sydni Means Tracy Henry Amanda Thompson	2009-10 2004-05 1996-97 2015-16 2016-17 2006-07 2017-18 1999-00 2018-19 2000-01
704 690 661 658 627 606 598 597 582 566	Player Cindy Brogdon Cindy Brogdon Myrel Huskey Precious Bridges Vivian Humphrey Andrea Congreaves Vivian Humphrey Precious Bridges Kahlia Lawrence Kahlia Lawrence	1975-76 1976-77 1974-75 2014-15 1978-79 1991-92 1980-81 2012-13 2015-16 2017-18	247 216 207 205 198 194 188 186 180 172	Player Cindy Brogdon Cindy Brogdon Precious Bridges Caroline Nicholson Andrea Congreaves Kerstin Skagius Laura Shamp Emma Mumphrey Andrea Congreaves Linda Callahan Free Throw Percentage Player	1975-76 1976-77 2014-15 1985-86 1991-92 1988-89 1984-85 1982-83 1992-93 1973-74	No. 98 83 81 80 80 78 79 74 71	Player Courtney Ford Jessica Miller Christy Cogley Sydni Means Sydni Means Rhonda Owens Sydni Means Tracy Henry Amanda Thompson Tracy Henry Sally Skeldon	2009-10 2004-05 1996-97 2015-16 2016-17 2006-07 2017-18 1999-00 2018-19 2000-01
704 690 661 658 627 606 598 597 582 566	Player Cindy Brogdon Cindy Brogdon Myrel Huskey Precious Bridges Vivian Humphrey Andrea Congreaves Vivian Humphrey Precious Bridges Kahlia Lawrence Kahlia Lawrence Field Goal Percentage Player	1975-76 1976-77 1974-75 2014-15 1978-79 1991-92 1980-81 2012-13 2015-16 2017-18	247 216 207 205 198 194 188 186 180 172 Pct. .902	Player Cindy Brogdon Cindy Brogdon Precious Bridges Caroline Nicholson Andrea Congreaves Kerstin Skagius Laura Shamp Emma Mumphrey Andrea Congreaves Linda Callahan Free Throw Percentage Player Amanda Parker	1975-76 1976-77 2014-15 1985-86 1991-92 1988-89 1984-85 1982-83 1992-93 1973-74	No. 98 83 81 80 80 78 79 74 71	Player Courtney Ford Jessica Miller Christy Cogley Sydni Means Sydni Means Rhonda Owens Sydni Means Tracy Henry Amanda Thompson Tracy Henry Sally Skeldon	2009-10 2004-05 1996-97 2015-16 2016-17 2006-07 2017-18 1999-00 2018-19 2000-01
704 690 661 658 627 606 598 597 582 566	Player Cindy Brogdon Cindy Brogdon Myrel Huskey Precious Bridges Vivian Humphrey Andrea Congreaves Vivian Humphrey Precious Bridges Kahlia Lawrence Kahlia Lawrence Field Goal Percentage Player Dee Hazel	1975-76 1976-77 1974-75 2014-15 1978-79 1991-92 1980-81 2012-13 2015-16 2017-18 Season 1976-77	247 216 207 205 198 194 188 186 180 172 Pct. .902 .848	Player Cindy Brogdon Cindy Brogdon Precious Bridges Caroline Nicholson Andrea Congreaves Kerstin Skagius Laura Shamp Emma Mumphrey Andrea Congreaves Linda Callahan Free Throw Percentage Player Amanda Parker LaToya Jackson	1975-76 1976-77 2014-15 1985-86 1991-92 1988-89 1984-85 1982-83 1992-93 1973-74 Season 2002-03 2008-09	No. 98 83 81 80 80 78 79 74 71	Player Courtney Ford Jessica Miller Christy Cogley Sydni Means Sydni Means Rhonda Owens Sydni Means Tracy Henry Amanda Thompson Tracy Henry Sally Skeldon	2009-10 2004-05 1996-97 2015-16 2016-17 2006-07 2017-18 1999-00 2018-19 2000-01
704 690 661 658 627 606 598 597 582 566 Pct. .670	Player Cindy Brogdon Cindy Brogdon Myrel Huskey Precious Bridges Vivian Humphrey Andrea Congreaves Vivian Humphrey Precious Bridges Kahlia Lawrence Kahlia Lawrence Field Goal Percentage Player Dee Hazel Andrea Congreaves	1975-76 1976-77 1974-75 2014-15 1978-79 1991-92 1980-81 2012-13 2015-16 2017-18 Season 1976-77 1990-91	247 216 207 205 198 194 188 186 180 172 Pct. .902 .848 .834	Player Cindy Brogdon Cindy Brogdon Precious Bridges Caroline Nicholson Andrea Congreaves Kerstin Skagius Laura Shamp Emma Mumphrey Andrea Congreaves Linda Callahan Free Throw Percentage Player Amanda Parker LaToya Jackson Cindy Brogdon	1975-76 1976-77 2014-15 1985-86 1991-92 1988-89 1984-85 1982-83 1992-93 1973-74 Season 2002-03 2008-09 1975-76	No. 98 83 81 80 78 79 74 71 71	Player Courtney Ford Jessica Miller Christy Cogley Sydni Means Sydni Means Rhonda Owens Sydni Means Tracy Henry Amanda Thompson Tracy Henry Sally Skeldon TEAM RECORDS Points	2009-10 2004-05 1996-97 2015-16 2016-17 2006-07 2017-18 1999-00 2018-19 2000-01 2005-06
704 690 661 658 627 606 598 597 582 566 Pct. .670 .633	Player Cindy Brogdon Cindy Brogdon Myrel Huskey Precious Bridges Vivian Humphrey Andrea Congreaves Vivian Humphrey Precious Bridges Kahlia Lawrence Kahlia Lawrence Field Goal Percentage Player Dee Hazel Andrea Congreaves Emma Mumphrey	1975-76 1976-77 1974-75 2014-15 1978-79 1991-92 1980-81 2012-13 2015-16 2017-18 Season 1976-77 1990-91 1979-80	247 216 207 205 198 194 188 186 180 172 Pct. .902 .848 .834	Player Cindy Brogdon Cindy Brogdon Precious Bridges Caroline Nicholson Andrea Congreaves Kerstin Skagius Laura Shamp Emma Mumphrey Andrea Congreaves Linda Callahan Free Throw Percentage Player Amanda Parker LaToya Jackson Cindy Brogdon Andrea Congreaves	1975-76 1976-77 2014-15 1985-86 1991-92 1988-89 1984-85 1982-83 1992-93 1973-74 Season 2002-03 2008-09 1975-76 1992-93	No. 98 83 81 80 80 78 79 74 71 71	Player Courtney Ford Jessica Miller Christy Cogley Sydni Means Sydni Means Rhonda Owens Sydni Means Tracy Henry Amanda Thompson Tracy Henry Sally Skeldon TEAM RECORDS Points Games I	2009-10 2004-05 1996-97 2015-16 2016-17 2006-07 2017-18 1999-00 2018-19 2000-01 2005-06
704 690 661 658 627 606 598 597 582 566 Pct. .670 .633 .625	Player Cindy Brogdon Cindy Brogdon Myrel Huskey Precious Bridges Vivian Humphrey Andrea Congreaves Vivian Humphrey Precious Bridges Kahlia Lawrence Kahlia Lawrence Field Goal Percentage Player Dee Hazel Andrea Congreaves Emma Mumphrey Sybil Blalock	1975-76 1976-77 1974-75 2014-15 1978-79 1991-92 1980-81 2012-13 2015-16 2017-18 Season 1976-77 1990-91 1979-80 1972-73	247 216 207 205 198 194 188 186 180 172 Pct. .902 .848 .834 .833	Player Cindy Brogdon Cindy Brogdon Precious Bridges Caroline Nicholson Andrea Congreaves Kerstin Skagius Laura Shamp Emma Mumphrey Andrea Congreaves Linda Callahan Free Throw Percentage Player Amanda Parker LaToya Jackson Cindy Brogdon Andrea Congreaves Kahlia Lawrence	1975-76 1976-77 2014-15 1985-86 1991-92 1988-89 1984-85 1982-83 1992-93 1973-74 Season 2002-03 2008-09 1975-76 1992-93 2017-18	No. 98 83 81 80 80 78 79 74 71 71	Player Courtney Ford Jessica Miller Christy Cogley Sydni Means Sydni Means Rhonda Owens Sydni Means Tracy Henry Amanda Thompson Tracy Henry Sally Skeldon TEAM RECORDS Points	2009-10 2004-05 1996-97 2015-16 2016-17 2006-07 2017-18 1999-00 2018-19 2000-01 2005-06
704 690 661 658 627 606 598 597 582 566 Pct. .670 .633 .625 .618	Player Cindy Brogdon Cindy Brogdon Myrel Huskey Precious Bridges Vivian Humphrey Precious Bridges Kahlia Lawrence Kahlia Lawrence Field Goal Percentage Player Dee Hazel Andrea Congreaves Emma Mumphrey Sybil Blalock Andrea Congreaves	1975-76 1976-77 1974-75 2014-15 1978-79 1991-92 1980-81 2012-13 2015-16 2017-18 Season 1976-77 1990-91 1979-80 1972-73 1991-92	247 216 207 205 198 194 188 186 180 172 Pct. .902 .848 .833 .833 .820	Player Cindy Brogdon Cindy Brogdon Precious Bridges Caroline Nicholson Andrea Congreaves Kerstin Skagius Laura Shamp Emma Mumphrey Andrea Congreaves Linda Callahan Free Throw Percentage Player Amanda Parker LaToya Jackson Cindy Brogdon Andrea Congreaves Kahlia Lawrence LaToya Jackson	1975-76 1976-77 2014-15 1985-86 1991-92 1988-89 1984-85 1982-83 1972-93 1973-74 Season 2002-03 2008-09 1975-76 1992-93 2017-18 2007-08	No. 98 83 81 80 80 78 79 74 71 71	Player Courtney Ford Jessica Miller Christy Cogley Sydni Means Sydni Means Rhonda Owens Sydni Means Tracy Henry Amanda Thompson Tracy Henry Sally Skeldon TEAM RECORDS Points Games) 35]	2009-10 2004-05 1996-97 2015-16 2016-17 2006-07 2017-18 1999-00 2018-19 2000-01 2005-06
704 690 661 658 627 606 598 597 582 566 Pct. .670 .633 .625 .618 .583	Player Cindy Brogdon Cindy Brogdon Myrel Huskey Precious Bridges Vivian Humphrey Precious Bridges Kahlia Lawrence Kahlia Lawrence Field Goal Percentage Player Dee Hazel Andrea Congreaves Emma Mumphrey Sybil Blalock Andrea Congreaves Sybil Blalock	1975-76 1976-77 1974-75 2014-15 1978-79 1991-92 1980-81 2012-13 2015-16 2017-18 Season 1976-77 1990-91 1979-80 1972-73 1991-92 1973-74	247 216 207 205 198 194 188 186 180 172 Pct. .902 .848 .833 .820 .813	Player Cindy Brogdon Cindy Brogdon Precious Bridges Caroline Nicholson Andrea Congreaves Kerstin Skagius Laura Shamp Emma Mumphrey Andrea Congreaves Linda Callahan Free Throw Percentage Player Amanda Parker LaToya Jackson Cindy Brogdon Andrea Congreaves Kahlia Lawrence LaToya Jackson Vivian Humphrey	1975-76 1976-77 2014-15 1985-86 1991-92 1988-89 1984-85 1982-83 1992-93 1973-74 Season 2002-03 2008-09 1975-76 1992-93 2017-18 2007-08 1979-80	No. 98 83 81 80 80 78 79 74 71 71 71 71 4 4 4 4 4 4 4 4 4 4 4 4	Player Courtney Ford Jessica Miller Christy Cogley Sydni Means Sydni Means Rhonda Owens Sydni Means Tracy Henry Amanda Thompson Tracy Henry Sally Skeldon TEAM RECORDS Points Games 35)	2009-10 2004-05 1996-97 2015-16 2016-17 2006-07 2017-18 1999-00 2018-19 2000-01 2005-06
704 690 661 658 627 606 598 597 582 566 Pct. .670 .633 .625 .618 .583 .573	Player Cindy Brogdon Cindy Brogdon Myrel Huskey Precious Bridges Vivian Humphrey Andrea Congreaves Vivian Humphrey Precious Bridges Kahlia Lawrence Kahlia Lawrence Kahlia Lawrence Field Goal Percentage Player Dee Hazel Andrea Congreaves Emma Mumphrey Sybil Blalock Andrea Congreaves Sybil Blalock Sharmesia Smith	1975-76 1976-77 1974-75 2014-15 1978-79 1991-92 1980-81 2012-13 2015-16 2017-18 Season 1976-77 1990-91 1979-80 1972-73 1991-92 1973-74 2009-10	247 216 207 205 198 194 188 186 180 172 Pct. .902 .848 .834 .833 .833 .820 .813	Player Cindy Brogdon Cindy Brogdon Precious Bridges Caroline Nicholson Andrea Congreaves Kerstin Skagius Laura Shamp Emma Mumphrey Andrea Congreaves Linda Callahan Free Throw Percentage Player Amanda Parker LaToya Jackson Cindy Brogdon Andrea Congreaves Kahlia Lawrence LaToya Jackson Vivian Humphrey Precious Bridges	1975-76 1976-77 2014-15 1985-86 1991-92 1988-89 1982-83 1992-93 1973-74 Season 2002-03 2008-09 1975-76 1992-93 2017-18 2007-08 1979-80 2014-15	No. 98 83 81 80 80 78 79 74 71 71 71 71 4 4 4 4 4 4 4 4 4 4 4 4	Player Courtney Ford Jessica Miller Christy Cogley Sydni Means Sydni Means Rhonda Owens Sydni Means Tracy Henry Amanda Thompson Tracy Henry Sally Skeldon TEAM RECORDS Points Games) 35)	2009-10 2004-05 1996-97 2015-16 2016-17 2006-07 2017-18 1999-00 2018-19 2000-01 2005-06
704 690 661 658 627 606 598 597 582 566 Pct. .670 .633 .625 .618 .583 .573 .565	Player Cindy Brogdon Cindy Brogdon Myrel Huskey Precious Bridges Vivian Humphrey Andrea Congreaves Vivian Humphrey Precious Bridges Kahlia Lawrence Kahlia Lawrence Kahlia Lawrence Brield Goal Percentage Player Dee Hazel Andrea Congreaves Emma Mumphrey Sybil Blalock Andrea Congreaves Sybil Blalock Sharmesia Smith Kerstin Skagius	1975-76 1976-77 1974-75 2014-15 1978-79 1991-92 1980-81 2012-13 2015-16 2017-18 Season 1976-77 1990-91 1979-80 1972-73 1991-92 1973-74 2009-10 1988-89	247 216 207 205 198 194 188 186 180 172 Pct. .902 .848 .834 .833 .833 .820 .813 .807 .806	Player Cindy Brogdon Cindy Brogdon Precious Bridges Caroline Nicholson Andrea Congreaves Kerstin Skagius Laura Shamp Emma Mumphrey Andrea Congreaves Linda Callahan Free Throw Percentage Player Amanda Parker LaToya Jackson Cindy Brogdon Andrea Congreaves Kahlia Lawrence LaToya Jackson Vivian Humphrey Precious Bridges Cindy Brogdon	1975-76 1976-77 2014-15 1985-86 1991-92 1988-89 1982-83 1992-93 1973-74 Season 2002-03 2008-09 1975-76 1992-93 2017-18 2007-08 1979-80 2014-15 1976-77	No. 98 83 81 80 80 78 79 74 71 71 71 71 4 4 4 4 4 4 4 4 4 4 4 4	Player Courtney Ford Jessica Miller Christy Cogley Sydni Means Sydni Means Rhonda Owens Sydni Means Tracy Henry Amanda Thompson Tracy Henry Sally Skeldon TEAM RECORDS Points Games) 35) Points Per Game 16 (Games) 5]	2009-10 2004-05 1996-97 2015-16 2016-17 2006-07 2017-18 1999-00 2018-19 2000-01 2005-06
704 690 661 658 627 606 598 597 582 566 Pct. .670 .633 .625 .618 .583 .573 .565	Player Cindy Brogdon Cindy Brogdon Myrel Huskey Precious Bridges Vivian Humphrey Andrea Congreaves Vivian Humphrey Precious Bridges Kahlia Lawrence Kahlia Lawrence Field Goal Percentage Player Dee Hazel Andrea Congreaves Emma Mumphrey Sybil Blalock Andrea Congreaves Sybil Blalock Sharmesia Smith Kerstin Skagius Kathy Singletary	1975-76 1976-77 1974-75 2014-15 1978-79 1991-92 1980-81 2012-13 2015-16 2017-18 Season 1976-77 1990-91 1979-80 1972-73 1991-92 1973-74 2009-10 1988-89 1979-80	247 216 207 205 198 194 188 186 180 172 Pct. .902 .848 .834 .833 .833 .820 .813	Player Cindy Brogdon Cindy Brogdon Precious Bridges Caroline Nicholson Andrea Congreaves Kerstin Skagius Laura Shamp Emma Mumphrey Andrea Congreaves Linda Callahan Free Throw Percentage Player Amanda Parker LaToya Jackson Cindy Brogdon Andrea Congreaves Kahlia Lawrence LaToya Jackson Vivian Humphrey Precious Bridges	1975-76 1976-77 2014-15 1985-86 1991-92 1988-89 1982-83 1992-93 1973-74 Season 2002-03 2008-09 1975-76 1992-93 2017-18 2007-08 1979-80 2014-15	No. 98 83 81 80 80 78 79 74 71 71 71 Averag 89.5 (3)	Player Courtney Ford Jessica Miller Christy Cogley Sydni Means Sydni Means Sydni Means Sydni Means Tracy Henry Amanda Thompson Tracy Henry Sally Skeldon TEAM RECORDS Points Games) 35)	2009-10 2004-05 1996-97 2015-16 2016-17 2006-07 2017-18 1999-00 2018-19 2000-01 2005-06 Season 1979-80
704 690 661 658 627 606 598 597 582 566 Pct. .670 .633 .625 .618 .583 .573 .565	Player Cindy Brogdon Cindy Brogdon Myrel Huskey Precious Bridges Vivian Humphrey Andrea Congreaves Vivian Humphrey Precious Bridges Kahlia Lawrence Kahlia Lawrence Kahlia Lawrence Brield Goal Percentage Player Dee Hazel Andrea Congreaves Emma Mumphrey Sybil Blalock Andrea Congreaves Sybil Blalock Sharmesia Smith Kerstin Skagius	1975-76 1976-77 1974-75 2014-15 1978-79 1991-92 1980-81 2012-13 2015-16 2017-18 Season 1976-77 1990-91 1979-80 1972-73 1991-92 1973-74 2009-10 1988-89	247 216 207 205 198 194 188 186 180 172 Pct. .902 .848 .834 .833 .833 .820 .813 .807 .806	Player Cindy Brogdon Cindy Brogdon Precious Bridges Caroline Nicholson Andrea Congreaves Kerstin Skagius Laura Shamp Emma Mumphrey Andrea Congreaves Linda Callahan Free Throw Percentage Player Amanda Parker LaToya Jackson Cindy Brogdon Andrea Congreaves Kahlia Lawrence LaToya Jackson Vivian Humphrey Precious Bridges Cindy Brogdon Briana Williams	1975-76 1976-77 2014-15 1985-86 1991-92 1988-89 1982-83 1992-93 1973-74 Season 2002-03 2008-09 1975-76 1992-93 2017-18 2007-08 1979-80 2014-15 1976-77	No. 98 83 81 80 80 78 79 74 71 71 71 Total ((3,139) (3	Player Courtney Ford Jessica Miller Christy Cogley Sydni Means Sydni Means Rhonda Owens Sydni Means Tracy Henry Amanda Thompson Tracy Henry Sally Skeldon TEAM RECORDS Points Games) 35)	2009-10 2004-05 1996-97 2015-16 2016-17 2006-07 2017-18 1999-00 2018-19 2000-01 2005-06 Season 1979-80
704 690 661 658 627 606 598 597 582 566 Pct. .670 .633 .625 .618 .583 .573 .565	Player Cindy Brogdon Cindy Brogdon Myrel Huskey Precious Bridges Vivian Humphrey Andrea Congreaves Vivian Humphrey Precious Bridges Kahlia Lawrence Kahlia Lawrence Field Goal Percentage Player Dee Hazel Andrea Congreaves Emma Mumphrey Sybil Blalock Andrea Congreaves Sybil Blalock Sharmesia Smith Kerstin Skagius Kathy Singletary Andrea Congreaves	1975-76 1976-77 1974-75 2014-15 1978-79 1991-92 1980-81 2012-13 2015-16 2017-18 Season 1976-77 1990-91 1979-80 1972-73 1991-92 1973-74 2009-10 1988-89 1979-80	247 216 207 205 198 194 188 186 180 172 Pct. .902 .848 .833 .820 .813 .807 .806	Player Cindy Brogdon Cindy Brogdon Precious Bridges Caroline Nicholson Andrea Congreaves Kerstin Skagius Laura Shamp Emma Mumphrey Andrea Congreaves Linda Callahan Free Throw Percentage Player Amanda Parker LaToya Jackson Cindy Brogdon Andrea Congreaves Kahlia Lawrence LaToya Jackson Vivian Humphrey Precious Bridges Cindy Brogdon Briana Williams	1975-76 1976-77 2014-15 1985-86 1991-92 1988-89 1984-85 1982-83 1992-93 1973-74 Season 2002-03 2008-09 1975-76 1992-93 2017-18 2007-08 1979-80 2014-15 1976-77 2013-14	No. 98 83 81 80 80 78 79 74 71 71 71 Total ((3,139) (3	Player Courtney Ford Jessica Miller Christy Cogley Sydni Means Sydni Means Sydni Means Sydni Means Tracy Henry Amanda Thompson Tracy Henry Sally Skeldon TEAM RECORDS Points Games) 35)	2009-10 2004-05 1996-97 2015-16 2016-17 2006-07 2017-18 1999-00 2018-19 2000-01 2005-06 Season 1979-80
704 690 661 658 627 606 598 597 582 566 Pct. .670 .633 .625 .618 .583 .573 .565 .563	Player Cindy Brogdon Cindy Brogdon Myrel Huskey Precious Bridges Vivian Humphrey Andrea Congreaves Vivian Humphrey Precious Bridges Kahlia Lawrence Kahlia Lawrence Kahlia Lawrence Field Goal Percentage Player Dee Hazel Andrea Congreaves Emma Mumphrey Sybil Blalock Andrea Congreaves Sybil Blalock Sharmesia Smith Kerstin Skagius Kathy Singletary Andrea Congreaves Three-Point Field Goals Made	1975-76 1976-77 1974-75 2014-15 1978-79 1991-92 1980-81 2012-13 2015-16 2017-18 Season 1976-77 1990-91 1979-80 1972-73 1991-92 1973-74 2009-10 1988-89 1979-80 1989-90	247 216 207 205 198 194 188 186 180 172 Pct. .902 .848 .833 .820 .813 .807 .806	Player Cindy Brogdon Cindy Brogdon Precious Bridges Caroline Nicholson Andrea Congreaves Kerstin Skagius Laura Shamp Emma Mumphrey Andrea Congreaves Linda Callahan Free Throw Percentage Player Amanda Parker LaToya Jackson Cindy Brogdon Andrea Congreaves Kahlia Lawrence LaToya Jackson Vivian Humphrey Precious Bridges Cindy Brogdon Briana Williams Rebounds Player	1975-76 1976-77 2014-15 1985-86 1991-92 1988-89 1984-85 1982-83 1992-93 1973-74 Season 2002-03 2008-09 1975-76 1992-93 2017-18 2007-08 1979-80 2014-15 1976-77 2013-14	No. 98 83 81 80 80 78 79 74 71 71 71 Total ((3,139) (3	Player Courtney Ford Jessica Miller Christy Cogley Sydni Means Sydni Means Rhonda Owens Sydni Means Tracy Henry Amanda Thompson Tracy Henry Sally Skeldon TEAM RECORDS Points Games) 35) Points Per Game (e (Games) 5] Field Goals Made Games) 35)	2009-10 2004-05 1996-97 2015-16 2016-17 2006-07 2017-18 1999-00 2018-19 2000-01 2005-06 Season 1979-80
704 690 661 658 627 606 598 597 582 566 Pct. .670 .633 .625 .618 .583 .573 .565 .563	Player Cindy Brogdon Cindy Brogdon Myrel Huskey Precious Bridges Vivian Humphrey Andrea Congreaves Vivian Humphrey Precious Bridges Kahlia Lawrence Kahlia Lawrence Kahlia Lawrence Field Goal Percentage Player Dee Hazel Andrea Congreaves Emma Mumphrey Sybil Blalock Andrea Congreaves Sybil Blalock Sharmesia Smith Kerstin Skagius Kathy Singletary Andrea Congreaves Three-Point Field Goals Made Player	1975-76 1976-77 1974-75 2014-15 1978-79 1991-92 1980-81 2012-13 2015-16 2017-18 Season 1976-77 1990-91 1972-73 1991-92 1973-74 2009-10 1988-89 1979-80 1989-90	247 216 207 205 198 194 188 186 180 172 Pct. .902 .848 .833 .833 .820 .813 .807 .806 .803	Player Cindy Brogdon Cindy Brogdon Precious Bridges Caroline Nicholson Andrea Congreaves Kerstin Skagius Laura Shamp Emma Mumphrey Andrea Congreaves Linda Callahan Free Throw Percentage Player Amanda Parker LaToya Jackson Cindy Brogdon Andrea Congreaves Kahlia Lawrence LaToya Jackson Vivian Humphrey Precious Bridges Cindy Brogdon Briana Williams Rebounds Player Emma Mumphrey	1975-76 1976-77 2014-15 1985-86 1991-92 1988-89 1984-85 1982-83 1992-93 1973-74 Season 2002-03 2008-09 1975-76 1992-93 2017-18 2007-08 1979-80 2014-15 1976-77 2013-14	No. 98 83 81 80 80 78 79 74 71 71 71 71 Total (1 3,139 (1 1,309 (1	Player Courtney Ford Jessica Miller Christy Cogley Sydni Means Sydni Means Rhonda Owens Sydni Means Tracy Henry Amanda Thompson Tracy Henry Sally Skeldon TEAM RECORDS Points Games) 35) Points Per Game Je (Games) Field Goals Made Games) Je (Games) Free Throws Made	2009-10 2004-05 1996-97 2015-16 2016-17 2006-07 2017-18 1999-00 2018-19 2000-01 2005-06 Season 1979-80 Season 1979-80
704 690 661 658 627 606 598 597 582 566 Pct. .670 .633 .525 .618 .583 .573 .565 .563 .558	Player Cindy Brogdon Cindy Brogdon Myrel Huskey Precious Bridges Vivian Humphrey Andrea Congreaves Vivian Humphrey Precious Bridges Kahlia Lawrence Kahlia Lawrence Kahlia Lawrence Field Goal Percentage Player Dee Hazel Andrea Congreaves Emma Mumphrey Sybil Blalock Andrea Congreaves Sybil Blalock Sharmesia Smith Kerstin Skagius Kathy Singletary Andrea Congreaves Three-Point Field Goals Made Player KeKe Calloway	1975-76 1976-77 1974-75 2014-15 1978-79 1991-92 1980-81 2012-13 2015-16 2017-18 Season 1976-77 1990-91 1979-80 1972-73 1991-92 1973-74 2009-10 1988-89 1979-80 1989-90	247 216 207 205 198 194 188 186 180 172 Pct. .902 .848 .833 .820 .813 .807 .806 .803	Player Cindy Brogdon Cindy Brogdon Precious Bridges Caroline Nicholson Andrea Congreaves Kerstin Skagius Laura Shamp Emma Mumphrey Andrea Congreaves Linda Callahan Free Throw Percentage Player Amanda Parker LaToya Jackson Cindy Brogdon Andrea Congreaves Kahlia Lawrence LaToya Jackson Vivian Humphrey Precious Bridges Cindy Brogdon Briana Williams Rebounds Player Emma Mumphrey Charlotte Nicholson	1975-76 1976-77 2014-15 1985-86 1991-92 1988-89 1984-85 1982-83 1992-93 1973-74 Season 2002-03 2008-09 1975-76 1992-93 2017-18 2007-08 1979-80 2014-15 1976-77 2013-14 Season 1979-80 1975-76	No. 98 83 81 80 80 78 79 74 71 71 71 71 Total (1 3,139 (1 1,309 (1	Player Courtney Ford Jessica Miller Christy Cogley Sydni Means Sydni Means Rhonda Owens Sydni Means Tracy Henry Amanda Thompson Tracy Henry Sally Skeldon TEAM RECORDS Points Games) 35) Points Per Game Je (Games) Field Goals Made Games) Je (Games) Free Throws Made	2009-10 2004-05 1996-97 2015-16 2016-17 2006-07 2017-18 1999-00 2018-19 2000-01 2005-06 Season 1979-80 Season 1979-80
704 690 661 658 627 606 598 597 582 566 Pct. .670 .633 .525 .518 .553 .558 .552	Player Cindy Brogdon Cindy Brogdon Myrel Huskey Precious Bridges Vivian Humphrey Andrea Congreaves Vivian Humphrey Precious Bridges Kahlia Lawrence Kahlia Lawrence Kahlia Lawrence Field Goal Percentage Player Dee Hazel Andrea Congreaves Emma Mumphrey Sybil Blalock Andrea Congreaves Sybil Blalock Sharmesia Smith Kerstin Skagius Kathy Singletary Andrea Congreaves Three-Point Field Goals Made Player KeKe Calloway Andrea Congreaves	1975-76 1976-77 1974-75 2014-15 1978-79 1991-92 1980-81 2012-13 2015-16 2017-18 Season 1976-77 1990-91 1979-80 1972-73 1991-92 1973-74 2009-10 1988-89 1979-80 1989-90	247 216 207 205 198 194 188 186 180 172 Pct902 .848 .833 .820 .813 .807 .806 .803	Player Cindy Brogdon Cindy Brogdon Precious Bridges Caroline Nicholson Andrea Congreaves Kerstin Skagius Laura Shamp Emma Mumphrey Andrea Congreaves Linda Callahan Free Throw Percentage Player Amanda Parker LaToya Jackson Cindy Brogdon Andrea Congreaves Kahlia Lawrence LaToya Jackson Vivian Humphrey Precious Bridges Cindy Brogdon Briana Williams Rebounds Player Emma Mumphrey Charlotte Nicholson Laura Shamp	1975-76 1976-77 2014-15 1985-86 1991-92 1988-89 1984-85 1982-83 1992-93 1973-74 Season 2002-03 2008-09 1975-76 1992-93 2017-18 2007-08 1979-80 2014-15 1976-77 2013-14 Season 1979-80 1975-76 1984-85	No. 98 83 81 80 80 78 79 74 71 71 71 71 Total (1 3,139 (1 1,309 (1	Player Courtney Ford Jessica Miller Christy Cogley Sydni Means Sydni Means Rhonda Owens Sydni Means Tracy Henry Amanda Thompson Tracy Henry Sally Skeldon TEAM RECORDS Points Games) 35) Points Per Game (e (Games) 5) Field Goals Made Games) 35) Free Throws Made	2009-10 2004-05 1996-97 2015-16 2016-17 2006-07 2017-18 1999-00 2018-19 2000-01 2005-06 Season 1979-80 Season 1979-80
704 690 661 658 627 606 598 597 582 566 Pct. .670 .633 .625 .618 .583 .573 .565 .563 .558	Player Cindy Brogdon Cindy Brogdon Myrel Huskey Precious Bridges Vivian Humphrey Andrea Congreaves Vivian Humphrey Precious Bridges Kahlia Lawrence Kahlia Lawrence Kahlia Lawrence Field Goal Percentage Player Dee Hazel Andrea Congreaves Emma Mumphrey Sybil Blalock Andrea Congreaves Sybil Blalock Sharmesia Smith Kerstin Skagius Kathy Singletary Andrea Congreaves Three-Point Field Goals Made Player KeKe Calloway Andrea Congreaves KeKe Calloway	1975-76 1976-77 1974-75 2014-15 1978-79 1991-92 1980-81 2012-13 2015-16 2017-18 Season 1976-77 1990-91 1979-80 1972-73 1991-92 1973-74 2009-10 1988-89 1979-80 1989-90	247 216 207 205 198 194 188 186 180 172 Pct. .902 .848 .834 .833 .820 .813 .807 .806 .803	Player Cindy Brogdon Cindy Brogdon Precious Bridges Caroline Nicholson Andrea Congreaves Kerstin Skagius Laura Shamp Emma Mumphrey Andrea Congreaves Linda Callahan Free Throw Percentage Player Amanda Parker LaToya Jackson Cindy Brogdon Andrea Congreaves Kahlia Lawrence LaToya Jackson Vivian Humphrey Precious Bridges Cindy Brogdon Briana Williams Rebounds Player Emma Mumphrey Charlotte Nicholson Laura Shamp Linda Callahan	1975-76 1976-77 2014-15 1985-86 1991-92 1988-89 1982-83 1992-93 1973-74 Season 2002-03 2008-09 1975-76 1992-93 2017-18 2007-08 1979-80 2014-15 1976-77 2013-14	No. 98 83 81 80 80 78 79 74 71 71 71 Total (1 3,139 (1 1,309 (1 1,	Player Courtney Ford Jessica Miller Christy Cogley Sydni Means Sydni Means Sydni Means Sydni Means Tracy Henry Amanda Thompson Tracy Henry Sally Skeldon TEAM RECORDS Points Foints Per Game (a (Games) 5) Free Throws Made (b (Games) 5) Rebounds	2009-10 2004-05 1996-97 2015-16 2016-17 2006-07 2017-18 1999-00 2018-19 2000-01 2005-06 Season 1979-80 Season 1979-80
704 690 661 658 627 606 598 597 582 566 Pct. .670 .633 .625 .618 .583 .573 .565 .563 .558 .552	Player Cindy Brogdon Cindy Brogdon Myrel Huskey Precious Bridges Vivian Humphrey Andrea Congreaves Vivian Lawrence Kahlia Lawrence Kahlia Lawrence Field Goal Percentage Player Dee Hazel Andrea Congreaves Emma Mumphrey Sybit Blalock Andrea Congreaves Sybil Blalock Sharmesia Smith Kerstin Skagius Kathy Singletary Andrea Congreaves Three-Point Field Goals Made Player KeKe Calloway Andrea Congreaves KeKe Calloway Jessica Miller	1975-76 1976-77 1974-75 2014-15 1978-79 1991-92 1980-81 2012-13 2015-16 2017-18 Season 1976-77 1990-91 1979-80 1972-73 1991-92 1973-74 2009-10 1988-89 1979-80 1989-90 Season 2017-18 1991-92 2018-19 2004-05	247 216 207 205 198 194 188 186 180 172 Pct. .902 .848 .834 .833 .820 .813 .807 .806 .803	Player Cindy Brogdon Cindy Brogdon Precious Bridges Caroline Nicholson Andrea Congreaves Kerstin Skagius Laura Shamp Emma Mumphrey Andrea Congreaves Linda Callahan Free Throw Percentage Player Amanda Parker LaToya Jackson Cindy Brogdon Andrea Congreaves Kahlia Lawrence LaToya Jackson Vivian Humphrey Precious Bridges Cindy Brogdon Briana Williams Rebounds Player Emma Mumphrey Charlotte Nicholson Laura Shamp Linda Callahan Kathy Singletary	1975-76 1976-77 2014-15 1985-86 1991-92 1988-89 1982-83 1992-93 1973-74 Season 2002-03 2008-09 1975-76 1992-93 2017-18 2007-08 1979-80 2014-15 1976-77 2013-14	No. 98 83 81 80 80 78 79 74 71 71 71 71 71 71 71 71 71 71 71 71 71	Player Courtney Ford Jessica Miller Christy Cogley Sydni Means Sydni Means Rhonda Owens Sydni Means Tracy Henry Amanda Thompson Tracy Henry Sally Skeldon TEAM RECORDS Points Games) 35)	2009-10 2004-05 1996-97 2015-16 2016-17 2006-07 2017-18 1999-00 2018-19 2000-01 2005-06 Season 1979-80 Season 1979-80 Season 1979-80
704 690 661 658 627 606 598 597 582 566 Pct. .670 .633 .625 .618 .583 .573 .563 .558 .552	Player Cindy Brogdon Cindy Brogdon Myrel Huskey Precious Bridges Vivian Humphrey Andrea Congreaves Vivian Humphrey Precious Bridges Kahlia Lawrence Kahlia Lawrence Field Goal Percentage Player Dee Hazel Andrea Congreaves Emma Mumphrey Sybil Blalock Andrea Congreaves Sybil Blalock Andrea Congreaves Sybil Blalock Sharmesia Smith Kerstin Skagius Kathy Singletary Andrea Congreaves Three-Point Field Goals Made Player KeKe Calloway Andrea Congreaves KeKe Calloway Jessica Miller LaToya Jackson	1975-76 1976-77 1974-75 2014-15 1978-79 1991-92 1980-81 2012-13 2015-16 2017-18 Season 1976-77 1990-91 1972-73 1991-92 1973-74 2009-10 1988-89 1979-80 1989-90 Season 2017-18 1991-92 2018-19 2004-05 2009-10	247 216 207 205 198 194 188 186 180 172 Pct. .902 .848 .833 .820 .813 .806 .803 No. 413 391 359 348 347 342	Player Cindy Brogdon Cindy Brogdon Precious Bridges Caroline Nicholson Andrea Congreaves Kerstin Skagius Laura Shamp Emma Mumphrey Andrea Congreaves Linda Callahan Free Throw Percentage Player Amanda Parker LaToya Jackson Cindy Brogdon Andrea Congreaves Kahlia Lawrence LaToya Jackson Vivian Humphrey Precious Bridges Cindy Brogdon Briana Williams Rebounds Player Emma Mumphrey Charlotte Nicholson Laura Shamp Linda Callahan Kathy Singletary Amanda Thompson	1975-76 1976-77 2014-15 1985-86 1991-92 1988-89 1984-85 1982-83 1992-93 1973-74 Season 2002-03 2008-09 1975-76 1992-93 2017-18 2007-08 1979-80 2014-15 1976-77 2013-14 Season 1979-80 1975-76 1984-85 1974-75 1978-79 2018-19	No. 98 83 81 80 80 78 79 74 71 71 71 71 71 71 71 71 71 71 71 71 71	Player Courtney Ford Jessica Miller Christy Cogley Sydni Means Sydni Means Sydni Means Sydni Means Tracy Henry Amanda Thompson Tracy Henry Sally Skeldon TEAM RECORDS Points Foints Per Game (a (Games) 5) Free Throws Made (b (Games) 5) Rebounds	2009-10 2004-05 1996-97 2015-16 2016-17 2006-07 2017-18 1999-00 2018-19 2000-01 2005-06 Season 1979-80 Season 1979-80 Season 1979-80
704 690 661 658 627 606 598 597 582 566 -670 .633 .625 .618 .583 .573 .565 .563 .558 .552	Player Cindy Brogdon Cindy Brogdon Myrel Huskey Precious Bridges Vivian Humphrey Andrea Congreaves Vivian Lawrence Kahlia Lawrence Kahlia Lawrence Field Goal Percentage Player Dee Hazel Andrea Congreaves Emma Mumphrey Sybit Blalock Andrea Congreaves Sybil Blalock Sharmesia Smith Kerstin Skagius Kathy Singletary Andrea Congreaves Three-Point Field Goals Made Player KeKe Calloway Andrea Congreaves KeKe Calloway Jessica Miller	1975-76 1976-77 1974-75 2014-15 1978-79 1991-92 1980-81 2012-13 2015-16 2017-18 Season 1976-77 1990-91 1979-80 1972-73 1991-92 1973-74 2009-10 1988-89 1979-80 1989-90 Season 2017-18 1991-92 2018-19 2004-05	247 216 207 205 198 194 188 186 180 172 Pct. .902 .848 .834 .833 .820 .813 .807 .806 .803	Player Cindy Brogdon Cindy Brogdon Precious Bridges Caroline Nicholson Andrea Congreaves Kerstin Skagius Laura Shamp Emma Mumphrey Andrea Congreaves Linda Callahan Free Throw Percentage Player Amanda Parker LaToya Jackson Cindy Brogdon Andrea Congreaves Kahlia Lawrence LaToya Jackson Vivian Humphrey Precious Bridges Cindy Brogdon Briana Williams Rebounds Player Emma Mumphrey Charlotte Nicholson Laura Shamp Linda Callahan Kathy Singletary Amanda Thompson Linda Callahan	1975-76 1976-77 2014-15 1985-86 1991-92 1988-89 1984-85 1982-83 1992-93 1973-74 Season 2002-03 2008-09 1975-76 1992-93 2017-18 2007-08 1979-80 1976-77 2013-14 Season 1979-80 1975-76 1984-85 1974-75 1978-79 2018-19 1973-74	No. 98 83 81 80 80 78 79 74 71 71 71 71 71 71 71 71 71 71 71 71 71	Player Courtney Ford Jessica Miller Christy Cogley Sydni Means Sydni Means Rhonda Owens Sydni Means Tracy Henry Amanda Thompson Tracy Henry Sally Skeldon TEAM RECORDS Points Games) 35) Points Per Game Je (Games) 5] Free Throws Made Je (Games) 5] Rebounds Games) 35) Rebounds	2009-10 2004-05 1996-97 2015-16 2016-17 2006-07 2017-18 1999-00 2018-19 2000-01 2005-06 Season 1979-80 Season 1979-80 Season 1979-80
704 690 661 658 627 606 598 597 582 566 Pct. .670 .633 .625 .618 .583 .573 .563 .558 .552	Player Cindy Brogdon Cindy Brogdon Myrel Huskey Precious Bridges Vivian Humphrey Andrea Congreaves Vivian Humphrey Precious Bridges Kahlia Lawrence Kahlia Lawrence Field Goal Percentage Player Dee Hazel Andrea Congreaves Emma Mumphrey Sybil Blalock Andrea Congreaves Sybil Blalock Andrea Congreaves Sybil Blalock Sharmesia Smith Kerstin Skagius Kathy Singletary Andrea Congreaves Three-Point Field Goals Made Player KeKe Calloway Andrea Congreaves KeKe Calloway Jessica Miller LaToya Jackson	1975-76 1976-77 1974-75 2014-15 1978-79 1991-92 1980-81 2012-13 2015-16 2017-18 Season 1976-77 1990-91 1972-73 1991-92 1973-74 2009-10 1988-89 1979-80 1989-90 Season 2017-18 1991-92 2018-19 2004-05 2009-10	247 216 207 205 198 194 188 186 180 172 Pct. .902 .848 .833 .820 .813 .806 .803 No. 413 391 359 348 347 342	Player Cindy Brogdon Cindy Brogdon Precious Bridges Caroline Nicholson Andrea Congreaves Kerstin Skagius Laura Shamp Emma Mumphrey Andrea Congreaves Linda Callahan Free Throw Percentage Player Amanda Parker LaToya Jackson Cindy Brogdon Andrea Congreaves Kahlia Lawrence LaToya Jackson Vivian Humphrey Precious Bridges Cindy Brogdon Briana Williams Rebounds Player Emma Mumphrey Charlotte Nicholson Laura Shamp Linda Callahan Kathy Singletary Amanda Thompson	1975-76 1976-77 2014-15 1985-86 1991-92 1988-89 1984-85 1982-83 1992-93 1973-74 Season 2002-03 2008-09 1975-76 1992-93 2017-18 2007-08 1979-80 1976-77 2013-14 Season 1979-80 1975-76 1984-85 1974-75 1978-79 2018-19 1973-74 1979-80	No. 98 83 81 80 80 78 79 74 71 71 71 71 71 71 71 71 71 71 71 71 71	Player Courtney Ford Jessica Miller Christy Cogley Sydni Means Sydni Means Rhonda Owens Sydni Means Tracy Henry Amanda Thompson Tracy Henry Sally Skeldon TEAM RECORDS Points Games) 35) Points Per Game (e (Games) 5) Free Throws Made (e (Games) 35) Rebounds Games) 35)	2009-10 2004-05 1996-97 2015-16 2016-17 2006-07 2017-18 1999-00 2018-19 2000-01 2005-06 Season 1979-80 Season 1979-80 Season 1979-80 Season 1979-80
704 690 661 658 627 606 598 597 582 566 -670 .633 .625 .618 .583 .573 .565 .563 .558 .552	Player Cindy Brogdon Cindy Brogdon Myrel Huskey Precious Bridges Vivian Humphrey Andrea Congreaves Vivian Humphrey Precious Bridges Kahlia Lawrence Kahlia Lawrence Field Goal Percentage Player Dee Hazel Andrea Congreaves Emma Mumphrey Sybil Blalock Andrea Congreaves Sybil Blalock Sharmesia Smith Kerstin Skagius Kathy Singletary Andrea Congreaves Three-Point Field Goals Made Player KeKe Calloway Andrea Congreaves KeKe Calloway Jessica Miller LaToya Jackson KeKe Calloway	1975-76 1976-77 1974-75 2014-15 1978-79 1991-92 1980-81 2012-13 2015-16 2017-18 Season 1976-77 1990-91 1972-73 1991-92 1973-74 2009-10 1988-89 1979-80 1988-99 Season 2017-18	247 216 207 205 198 194 188 186 180 172 Pct. .902 .848 .833 .820 .813 .807 .806 .803	Player Cindy Brogdon Cindy Brogdon Precious Bridges Caroline Nicholson Andrea Congreaves Kerstin Skagius Laura Shamp Emma Mumphrey Andrea Congreaves Linda Callahan Free Throw Percentage Player Amanda Parker LaToya Jackson Cindy Brogdon Andrea Congreaves Kahlia Lawrence LaToya Jackson Vivian Humphrey Precious Bridges Cindy Brogdon Briana Williams Rebounds Player Emma Mumphrey Charlotte Nicholson Laura Shamp Linda Callahan Kathy Singletary Amanda Thompson Linda Callahan	1975-76 1976-77 2014-15 1985-86 1991-92 1988-89 1984-85 1982-83 1992-93 1973-74 Season 2002-03 2008-09 1975-76 1992-93 2017-18 2007-08 1979-80 1976-77 2013-14 Season 1979-80 1975-76 1984-85 1974-75 1978-79 2018-19 1973-74	No. 98 83 81 80 80 78 79 74 71 71 71 71 71 71 71 71 71 71 71 71 71	Player Courtney Ford Jessica Miller Christy Cogley Sydni Means Sydni Means Rhonda Owens Sydni Means Tracy Henry Amanda Thompson Tracy Henry Sally Skeldon TEAM RECORDS Points Games) 35) Points Per Game (e (Games) 5) Free Throws Made (e (Games) 35) Rebounds Games) 35)	2009-10 2004-05 1996-97 2015-16 2016-17 2006-07 2017-18 1999-00 2018-19 2000-01 2005-06 Season 1979-80 Season 1979-80 Season 1979-80 Season 1979-80
704 690 661 658 627 606 598 597 582 566 Pct. .670 .633 .525 .618 .583 .573 .565 .563 .558 .552	Player Cindy Brogdon Cindy Brogdon Myrel Huskey Precious Bridges Vivian Humphrey Andrea Congreaves Vivian Humphrey Precious Bridges Kahlia Lawrence Kahlia Lawrence Field Goal Percentage Player Dee Hazel Andrea Congreaves Emma Mumphrey Sybil Blalock Andrea Congreaves Sybil Blalock Sharmesia Smith Kerstin Skagius Kathy Singletary Andrea Congreaves Three-Point Field Goals Made Player KeKe Calloway Andrea Congreaves KeKe Calloway Jessica Miller LaToya Jackson KeKe Calloway Linnea Rosendal	1975-76 1976-77 1974-75 2014-15 1978-79 1991-92 1980-81 2012-13 2015-16 2017-18 Season 1976-77 1990-91 1979-80 1972-73 1991-92 1973-74 2009-10 1988-89 1979-80 1989-90 Season 2017-18 1991-92 2018-19 2004-05 2009-10 2016-17 2018-19	247 216 207 205 198 194 188 186 180 172 Pct902 .848 .833 .820 .813 .807 .806 .803 No. 413 391 359 348 347 342 339 338	Player Cindy Brogdon Cindy Brogdon Precious Bridges Caroline Nicholson Andrea Congreaves Kerstin Skagius Laura Shamp Emma Mumphrey Andrea Congreaves Linda Callahan Free Throw Percentage Player Amanda Parker LaToya Jackson Cindy Brogdon Andrea Congreaves Kahlia Lawrence LaToya Jackson Vivian Humphrey Precious Bridges Cindy Brogdon Briana Williams Rebounds Player Emma Mumphrey Charlotte Nicholson Laura Shamp Linda Callahan Kathy Singletary Amanda Thompson Linda Callahan Kathy Singletary	1975-76 1976-77 2014-15 1985-86 1991-92 1988-89 1984-85 1982-83 1992-93 1973-74 Season 2002-03 2008-09 1975-76 1992-93 2017-18 2007-08 1979-80 1976-77 2013-14 Season 1979-80 1975-76 1984-85 1974-75 1978-79 2018-19 1973-74 1979-80	No. 98 83 81 80 80 78 79 74 71 71 71 71 71 71 71 71 71 71 71 71 71	Player Courtney Ford Jessica Miller Christy Cogley Sydni Means Sydni Means Rhonda Owens Sydni Means Tracy Henry Amanda Thompson Tracy Henry Sally Skeldon TEAM RECORDS Points Games) 35) Points Per Game Je (Games) 5] Free Throws Made Je (Games) 5] Rebounds Games) 35) Rebounds	2009-10 2004-05 1996-97 2015-16 2016-17 2006-07 2017-18 1999-00 2018-19 2000-01 2005-06 Season 1979-80 Season 1979-80 Season 1979-80 Season 1979-80
704 690 661 658 627 606 598 597 582 566 Pct. .670 .633 .573 .565 .563 .558 .552	Player Cindy Brogdon Cindy Brogdon Myrel Huskey Precious Bridges Vivian Humphrey Andrea Congreaves Vivian Humphrey Precious Bridges Kahlia Lawrence Kahlia Lawrence Kahlia Lawrence Field Goal Percentage Player Dee Hazel Andrea Congreaves Emma Mumphrey Sybil Blalock Andrea Congreaves Sybil Blalock Sharmesia Smith Kerstin Skagius Kathy Singletary Andrea Congreaves Three-Point Field Goals Made Player KeKe Calloway Andrea Congreaves KeKe Calloway Jessica Miller LaToya Jackson KeKe Calloway Linnea Rosendal Linnea Rosendal	1975-76 1976-77 1974-75 2014-15 1978-79 1991-92 1980-81 2012-13 2015-16 2017-18 Season 1976-77 1990-91 1972-73 1991-92 1973-74 2009-10 1988-89 1979-80 1989-90 Season 2017-18 1991-92 2018-19 2004-05 2009-10 2016-17 2018-19 2015-16	247 216 207 205 198 194 188 186 180 172 Pct902 .848 .833 .833 .820 .813 .807 .806 .803 No. 413 391 359 348 347 342 339 338 338	Player Cindy Brogdon Cindy Brogdon Precious Bridges Caroline Nicholson Andrea Congreaves Kerstin Skagius Laura Shamp Emma Mumphrey Andrea Congreaves Linda Callahan Free Throw Percentage Player Amanda Parker LaToya Jackson Cindy Brogdon Andrea Congreaves Kahlia Lawrence LaToya Jackson Vivian Humphrey Precious Bridges Cindy Brogdon Briana Williams Rebounds Player Emma Mumphrey Charlotte Nicholson Laura Shamp Linda Callahan Kathy Singletary Amanda Thompson Linda Callahan Kathy Singletary Sandra Andrews	1975-76 1976-77 2014-15 1985-86 1991-92 1988-89 1984-85 1982-83 1992-93 1973-74 Season 2002-03 2008-09 1975-76 1992-93 2017-18 2007-08 1979-80 2014-15 1976-77 2013-14 Season 1979-80 1975-76 1984-85 1974-75 1978-79 2018-19 1973-74 1979-80 1984-85	No. 98 83 81 80 80 78 79 74 71 71 71 71 71 71 71 71 71 71 71 71 71	Player Courtney Ford Jessica Miller Christy Cogley Sydni Means Sydni Means Rhonda Owens Sydni Means Tracy Henry Amanda Thompson Tracy Henry Sally Skeldon TEAM RECORDS Points Games) 35) Points Per Game (e (Games) 5) Free Throws Made (e (Games) 35) Rebounds Games) 35)	2009-10 2004-05 1996-97 2015-16 2016-17 2006-07 2017-18 1999-00 2018-19 2000-01 2005-06 Season 1979-80 Season 1979-80 Season 1979-80
704 690 661 658 627 606 598 597 582 566 Pct. .670 .633 .525 .518 .553 .558 .552 No. 99 77 74 72 69 68 65 65 63	Player Cindy Brogdon Cindy Brogdon Myrel Huskey Precious Bridges Vivian Humphrey Andrea Congreaves Vivian Humphrey Precious Bridges Kahlia Lawrence Kahlia Lawrence Kahlia Lawrence Field Goal Percentage Player Dee Hazel Andrea Congreaves Emma Mumphrey Sybil Blalock Andrea Congreaves Sybil Blalock Sharmesia Smith Kerstin Skagius Kathy Singletary Andrea Congreaves Three-Point Field Goals Made Player KeKe Calloway Andrea Congreaves KeKe Calloway Jessica Miller LaToya Jackson KeKe Calloway Linnea Rosendal Linnea Rosendal Briana Williams	1975-76 1976-77 1974-75 2014-15 1978-79 1991-92 1980-81 2012-13 2015-16 2017-18 Season 1976-77 1990-91 1979-80 1972-73 1991-92 1973-74 2009-10 1988-89 1979-80 1989-90 Season 2017-18 1991-92 2018-19 2004-05 2009-10 2016-17 2018-19 2015-16 2010-11	247 216 207 205 198 194 188 186 180 172 Pct902 .848 .833 .833 .820 .813 .807 .806 .803 No. 413 391 359 348 347 342 339 338 338	Player Cindy Brogdon Cindy Brogdon Precious Bridges Caroline Nicholson Andrea Congreaves Kerstin Skagius Laura Shamp Emma Mumphrey Andrea Congreaves Linda Callahan Free Throw Percentage Player Amanda Parker LaToya Jackson Cindy Brogdon Andrea Congreaves Kahlia Lawrence LaToya Jackson Vivian Humphrey Precious Bridges Cindy Brogdon Briana Williams Rebounds Player Emma Mumphrey Charlotte Nicholson Laura Shamp Linda Callahan Kathy Singletary Amanda Thompson Linda Callahan Kathy Singletary Sandra Andrews	1975-76 1976-77 2014-15 1985-86 1991-92 1988-89 1984-85 1982-83 1992-93 1973-74 Season 2002-03 2008-09 1975-76 1992-93 2017-18 2007-08 1979-80 2014-15 1976-77 2013-14 Season 1979-80 1975-76 1984-85 1974-75 1978-79 2018-19 1973-74 1979-80 1984-85	No. 98 83 81 80 80 78 79 74 71 71 71 71 71 71 71 71 71 71 71 71 71	Player Courtney Ford Jessica Miller Christy Cogley Sydni Means Sydni Means Rhonda Owens Sydni Means Tracy Henry Amanda Thompson Tracy Henry Sally Skeldon TEAM RECORDS Points Games) 35) Points Per Game (e (Games) 5) Free Throws Made (e (Games) 35) Rebounds Games) 35)	2009-10 2004-05 1996-97 2015-16 2016-17 2006-07 2017-18 1999-00 2018-19 2000-01 2005-06 Season 1979-80 Season 1979-80 Season 1979-80
704 690 661 658 627 606 598 597 582 566 Pct. .670 .633 .573 .565 .563 .552 No. 99 77 74 72 69 68 65 65 65 63	Player Cindy Brogdon Cindy Brogdon Myrel Huskey Precious Bridges Vivian Humphrey Andrea Congreaves Vivian Humphrey Precious Bridges Kahlia Lawrence Kahlia Lawrence Kahlia Lawrence Field Goal Percentage Player Dee Hazel Andrea Congreaves Emma Mumphrey Sybil Blalock Andrea Congreaves Sybil Blalock Sharmesia Smith Kerstin Skagius Kathy Singletary Andrea Congreaves Three-Point Field Goals Made Player KeKe Calloway Andrea Congreaves KeKe Calloway Jessica Miller LaToya Jackson KeKe Calloway Linnea Rosendal Linnea Rosendal Briana Williams	1975-76 1976-77 1974-75 2014-15 1978-79 1991-92 1980-81 2012-13 2015-16 2017-18 Season 1976-77 1990-91 1979-80 1972-73 1991-92 1973-74 2009-10 1988-89 1979-80 1989-90 Season 2017-18 1991-92 2018-19 2004-05 2009-10 2016-17 2018-19 2015-16 2010-11	247 216 207 205 198 194 188 186 180 172 Pct902 .848 .833 .833 .820 .813 .807 .806 .803 No. 413 391 359 348 347 342 339 338 338	Player Cindy Brogdon Cindy Brogdon Precious Bridges Caroline Nicholson Andrea Congreaves Kerstin Skagius Laura Shamp Emma Mumphrey Andrea Congreaves Linda Callahan Free Throw Percentage Player Amanda Parker LaToya Jackson Cindy Brogdon Andrea Congreaves Kahlia Lawrence LaToya Jackson Vivian Humphrey Precious Bridges Cindy Brogdon Briana Williams Rebounds Player Emma Mumphrey Charlotte Nicholson Laura Shamp Linda Callahan Kathy Singletary Amanda Thompson Linda Callahan Kathy Singletary Sandra Andrews	1975-76 1976-77 2014-15 1985-86 1991-92 1988-89 1984-85 1982-83 1992-93 1973-74 Season 2002-03 2008-09 1975-76 1992-93 2017-18 2007-08 1979-80 2014-15 1976-77 2013-14 Season 1979-80 1975-76 1984-85 1974-75 1978-79 2018-19 1973-74 1979-80 1984-85	No. 98 83 81 80 80 78 79 74 71 71 71 71 71 71 71 71 71 71 71 71 71	Player Courtney Ford Jessica Miller Christy Cogley Sydni Means Sydni Means Rhonda Owens Sydni Means Tracy Henry Amanda Thompson Tracy Henry Sally Skeldon TEAM RECORDS Points Games) 35) Points Per Game (e (Games) 5) Free Throws Made (e (Games) 35) Rebounds Games) 35)	2009-10 2004-05 1996-97 2015-16 2016-17 2006-07 2017-18 1999-00 2018-19 2000-01 2005-06 Season 1979-80 Season 1979-80 Season 1979-80

SINGLE-GAME AND CAREER RECORDS // MERCER WOMEN'S BASKETBALL

_								
	SINGLE-GAME RECORDS		1,926	Precious Bridges	2011-15	460	Lashon Brown	1992-96
	Points		1,910	Andrea Congreaves	1989-93	447	Linda Callahan	1971-75
No.	Player, Opponent		1,780	Myrel Huskey	1971-75	426	Briana Williams	2010-15
54	Briana Williams, vs. USC Upstate, 2/4/2012		1,747	KeKe Calloway	2015-19	424	Kahlia Lawrence	2014-18
04	briana ***********************************		1,731	Briana Williams	2010-15			
	Field Goals Made		1,524	Emma Mumphrey	1979-83	١	Free Throw Percentage	•
No.	Player, Date		1,510	Sybil Blalock	1971-75	Pct.	Player	Seasons
22	Myrel Huskey, Jan. 11, 1975		1,394	Cindy Brogdon	1975-77	.821 .820	Cindy Brogdon	1975-77 2007-10
				Field Goal Percentage		.783	LaToya Jackson Kahlia Lawrence	2007-10
	Assists		Pct.	Player	Seasons	.779	Sydni Means	2014-18
No.	Player, Date		.580	Andrea Congreaves	1989-93	.770	Christen Edwards	1995-99
18	Stephany Raines, Jan. 18, 1989		.564	Emma Mumphrey	1979-83	.759	Vivian Humphrey	1977-81
	Dahaunda		.538	Kathy Singletary	1978-81	.758	Precious Bridges	2011-15
No.	Rebounds Player, Opponent		.534	Sybil Blalock	1971-75	.753	Andrea Congreaves	1989-93
NO. 31	Linda Callahan, vs. Georgia Southern, 2/19/1975		.514	Laura Shamp	1981-85	.733	KeKe Calloway	2015-19
JI	Liliua Cattaliali, vs. dedigia Southerli, 2/17/1775		.496	Caroline Nicholson	1983-87	.732	Briana Williams	2010-15
	Free Throws Made		.490	Cindy Brogdon	1975-77		Dahaunda	
No.	Player, Opponent		.469 .463	Christy Cogley April Dyer	1993-97 1999-03	No.	Rebounds Player	Seasons
17	Briana Williams, vs. USC Upstate, 2/4/2012		.461	Alex Williams	2014-18	1,355	Emma Mumphrey	1979-83
	CAREER RECORDS		1 .401	ACK WICIAMS	2014 10	1,228	Linda Callahan	1971-75
				Three-Point Field Goals Made		1,141	Andrea Congreaves	1989-93
N.	1,000 Point Scorers	C	No.	Player	Seasons	1,068	Charlotte Nicholson	1975-79
No. 2,796	Player Andrea Congreaves	Seasons 1989-93	293	KeKe Calloway	2015-19	908	Teanna Robinson	2011-15
2,790	Vivian Humphrey	1907-93	216	LaToya Jackson	2007-10	899	Kathy Singletary	1978-81
2,204	Kahlia Lawrence	2014-18	181	Linnea Rosendal	2015-19	779	Tracy Henry	1998-02
2,273	Emma Mumphrey	1979-83	169	Briana Williams	2010-15	736	Kate Bosma	1993-97
1,886	Precious Bridges	2011-15	159	Jessica Miller	2001-05	705	Vivian Humphrey	1977-81
1,867	Myrel Huskey	1971-75	158	Christen Edwards	1995-99	696	Kahlia Lawrence	2014-18
1,856	Sybil Blalock	1971-75	153 118	Andrea Congreaves Karen Hickman	1989-93 2002-06		Rebounds Per Game	
1,790	KeKe Calloway	2015-19	116	Jenny Sessor	1996-00	Avg.	Player	Seasons
1,746	Cindy Brogdon	1975-77	104	Jo Shaw	1999-03	12.9	Linda Callahan	1971-75
1,743	Briana Williams	2010-15	102	Sheryl Layman	1991-95	11.8	Emma Mumphrey	1979-83
1,402	Lashon Brown	1992-96 1978-81		, ,		10.6	Andrea Congreaves	1989-93
1,389 1,373	Kathy Singletary Caroline Nicholson	1983-87		Three-Point Field Goals Attempted		10.4	Cindy Brogdon	1975-77
1,287	Christen Edwards	1995-99	No.	Player	Seasons	10.0	Kathy Singletary	1978-81
1,256	Charlotte Nicholson	1975-79	885	KeKe Calloway	2015-19	9.5	Charlotte Nicholson	1975-79
1,208	LaToya Jackson	2007-10	621 577	LaToya Jackson Briana Williams	2007-10 2010-15	7.8 7.2	Teanna Robinson	2011-15 1993-97
1,146	Stephany Raines	1988-92	515	Linnea Rosendal	2010-15	7.2	Kate Bosma Tracy Henry	1993-97
1,135	Christy Cogley	1993-97	471	Jessica Miller	2013-17	7.1	Sandra Andrews	1982-85
1,120	Dawn Jackson	1985-89	452	Christen Edwards	1995-99	6.9	Courtney Ford	2008-10
1,088	Anita Meadows	1981-85	418	Andrea Congreaves	1989-93	""	3321.11.5) 13.12	2000 .0
1,079 1,060	Alicia Williams Carrie Harper	2011-15 1995-99	349	Jo Shaw	1999-03		Blocked Shots	
1,049	Tracy Henry	1998-02	347	Jenny Sessor	1996-00	No.	Player	Seasons
1,016	Sarah Russell	2003-08	332	Sheryl Layman	1991-95	258	Teanna Robinson	2011-15
1,002	April Dyer	1999-03		Three Daint Field Coal Daycontons		184	Tanya Kessenich	2002-06
1,000	Laura Śhamp	1981-85	Pct.	Three-Point Field Goal Percentage Player	Seasons	123 101	Rachel Selph Alex Phillips	2015-19 2009-13
			.417	Christie Agee	1991-92	89	Jessica Miller	2007-13
	Scoring Average	•	.393	Jaana Sintonen	1990-91	83	Andrea Congreaves	1989-93
Avg. 30.1	Player Cindy Brogdon	Seasons 1975-77	.385	Gloria Richardson	1989-91	68	Christy Cogley	1993-97
25.9	Andrea Congreaves	1973-77	.366	Andrea Congreaves	1989-93	61	Alex Williams	2014-18
19.7	Vivian Humphrey	1977-81	.360	Karen Hickman	2002-06	55	Zsaquez Flucker	2004-06
18.9	Sybil Blalock	1971-75	.351	Linnea Rosendal	2015-19	49	Carmen Robinson	1996-00
18.9	Myrel Huskey	1971-75	.350	Christen Edwards	1995-99	1	Assists	
18.2	Emma Mumphrey	1979-83	.350 .338	LaToya Jackson Jessica Miller	2007-10 2001-05	No.	Assists Player	Seasons
17.1	Kahlia Lawrence	2014-18	.331	KeKe Calloway	2001-03	851	Stephany Raines	1988-92
15.5	Precious Bridges	2011-15			2310 17	686	Sydni Means	2014-18
15.4 17.1	Kathy Singletary	1978-81		Free Throws Made		614	Rhonda Griffin	1985-89
14.1 14.1	Briana Williams Courtney Ford	2010-15 2008-10	No.	Player	Seasons	542	Sally Skeldon	2003-07
14.1	oour chey I olu	2000-10	434	Vivian Humphrey	1977-81	444	Sharnea Boykin	2010-14
	Field Goals Made		433	Precious Bridges	2011-15	422	Caroline Nicholson	1983-87
No.	Player	Seasons	429	Andrea Congreaves	1989-93	311	Tiffany Howard	1996-00
1,107	Andrea Congreaves	1989-93	380 380	Cindy Brogdon Emma Mumphrey	1975-77 1979-83	310 308	Edna Massey Precious Bridges	1978-82 2011-15
931	Kahlia Lawrence	2014-18	333	Caroline Nicholson	1983-87	307	Lashon Brown	1992-96
925	Vivian Humphrey	1977-81	332	Kahlia Lawrence	2014-18	""		1,,,,,,,,,,,,,,,,,,,,,,,,,,,,,,,,,,,,,,
859 809	Emma Mumphrey	1979-83	315	Lashon Brown	1992-96	1	Steals	
809 806	Myrel Huskey Sybil Blalock	1971-75 1971-75	312	Briana Williams	2010-15	No.	Player	Seasons
702	Precious Bridges	2011-15	280	LaToya Jackson	2007-10	252	Stephany Raines	1988-92
683	Cindy Brogdon	1975-77		From Therenes Addressed of		246	Sydni Means	2014-18
662	KeKe Calloway	2015-19	No.	Free Throws Attempted	Cocces	230	Tracy Henry	1998-02
631	Briana Williams	2010-15	No. 581	Player Emma Mumphrey	Seasons 1979-83	218 217	Sally Skeldon Christy Cogley	2003-07 1993-97
	F110 1 40 1 1		572	Vivian Humphrey	1979-63	206	Andrea Congreaves	1989-93
М-	Field Goals Attempted	C	571	Precious Bridges	2011-15	188	Kahlia Lawrence	2014-18
No.	Player	Seasons	570	Andrea Congreaves	1989-93	168	Jo Jo Carter	2000-04
2,182 2,125	Kahlia Lawrence Vivian Humphrey	2014-18 1977-81	511	Caroline Nicholson	1983-87	161	Tiffany Howard	1996-00
4,140	Tivian nampiney	1///-01	463	Cindy Brogdon	1975-77	159	Rhonda Owens	2003-07

UNIVERSITY CENTER HISTORY // MERCER WOMEN'S BASKETBALL

First Practice	at 7:00 p.m. on Jan. 26, 2004
First Tipoff	at 2:01 p.m. on Jan. 31, 2004
First Field Goal Made	Tanya Kessenich, Mercer, 18:49, 1st
First 3-Point Field Goal	Jessica Miller, Mercer, 3:20, 2nd
First Free Throw Attempted.	Nyisha Taylor, Mercer, 14:07, 1st
First Free Throw Made	Nyisha Taylor, Mercer, 14:07, 1st
First Rebound	Sally Skeldon, Mercer, 19:33, 1st
First Assist	Sally Skeldon, Mercer, 18:49, 1st
First Block	Jessica Miller, Mercer, 17:13, 1st
First Steal	Kerri Fiehrer, Troy State, 19:47, 1st
First Mercer Steal	Jessica Miller, Mercer, 13:20, 2nd
First Foul	Sally Skeldon, Mercer, 16:56, 1st
First Win	vs. Troy State, 43-40, Feb. 1, 2004
First Double-Double	Jessica Miller, Mercer
	26 points/11 rebounds vs. Jacksonville, Feb. 12, 2004
First 20-Point Scorer	Patechia Hartman, Georgia State
First Televised Game	vs. Campbell, Jan. 29, 2005

Top 15 Attendance Marks								
Date	Opponent	Attendance						
12/21/16	Florida State	3,227						
12/4/14	Georgia	2,816						
11/19/17	Georgia	2,731						
11/11/11	Auburn	2,728						
11/11/16	Emmanuel	2,590						
12/30/11	Notre Dame	2,387						
2/3/18	Wofford	2,327						
1/12/19	Samford	2,277						
2/24/18	ETSU	2,259						
2/28/15	Samford	2,127						
11/15/18	Florida	2,038						
1/26/19	ETSU	2,027						
1/28/17	Samford	1,859						
2/9/13	North Florida	1,825						
2/25/12	Belmont	1,653						

RECORD AT THE UNIVERSITY CENTER

The Bears have tallied a 124-85 record at the University Center, including a 82-49 mark under Susie Gardner.

Mercer Individual Records at the Univers	
	889 (8-9), Tanya Kessenich, vs. Kennesaw State, 1/26/
	7, 3x, last by KeKe Calloway vs. South Carolina St., 12/19/
3-point field goals attempted	
	000, 2x, last by Ry'van Buchanan (4-4), vs. Winthrop, 12/28/
	17, Briana Williams, vs. USC Upstate, 2/4/
	21, Briana Williams, vs. USC Upstate, 2/4/
•	1.000, Kahlia Lawrence (8-8) vs ETSU, 1/26/
	15, Sharnea Boykin, vs. ETSU, 1/21/
Floor stouts	
Mercer Team Records at the University C	
	94, vs. McNeese State, 3/21,
	30 vs. South Carolina State, 12/19/
	36, vs. Florida Atlantic, 1/2
	46, vs. Florida Atlantic, 1/2
1 0 .	955 (21-22) vs. Furman, 2/1/
	56 vs. UNCG, 2/6/
Most steals	18 vs. Wofford, 2/25/
Opponent Individual Records at the Univ	rersity Center
••	•
Most points	
Nost points Field goals made Field goals attempted	
Nost points Field goals made Field goals attempted	
Most points Field goals made Field goals attempted Field goal percent. (10 made)	
Most points	
Most points	38, Caitlyn Baggett, McNeese State, 3/21,
Most points	38, Caitlyn Baggett, McNeese State, 3/21,
Most points	38, Caitlyn Baggett, McNeese State, 3/21,
Most points	38, Caitlyn Baggett, McNeese State, 3/21,
Most points	38, Caitlyn Baggett, McNeese State, 3/21/
Most points	38, Caitlyn Baggett, McNeese State, 3/21/
Most points Field goals made Field goals attempted Field goal percent. (10 made) 3-point field goals made 3-point field goals attempted 3-point FG percent. (4 made) Free throws made Free throws attempted Free throw percent. (8 made) Most rebounds Most assists	38, Caitlyn Baggett, McNeese State, 3/21,
Most points	38, Caitlyn Baggett, McNeese State, 3/21/ 12, 2x last by Cheyenne Parker, High Point, 12/21/ 26, TaRonda, Wiles, ETSU, 12/5/ 769 (10-13), Jasmine Joyner, Chattanooga, 1/7/ 8, 3x, last by Nakol Franks, Georgia Southern, 11/29/ 14, 4x last by Chandler Cooper, Lipscomb, 2/8/ 833, (5-6),Tara Davis, ETSU, 1/9/ 17, Caitlyn Baggett, McNeese State, 3/21/ 17, 2x, last by Caitlyn Baggett, McNeese State, 3/21/ 1000, (10-10), Kristina Wells, Kennesaw State, 12/16/ 20, 3x last by Ije Ajemba, UNCG, 1/18/ 10, Victoria McGowan, Stetson, 1/4/
Most points Field goals made Field goals attempted Field goal percent. (10 made) 3-point field goals made 3-point F6 percent. (4 made) Free throws made Free throws attempted Free throw percent. (8 made) Most rebounds Most steals Most steals	38, Caitlyn Baggett, McNeese State, 3/21, 12, 2x last by Cheyenne Parker, High Point, 12/21, 26, TaRonda, Wiles, ETSU, 12/5, 769 (10-13), Jasmine Joyner, Chattanooga, 1/7, 8, 3x, last by Nakol Franks, Georgia Southern, 11/29, 14, 4x last by Chandler Cooper, Lipscomb, 2/8, 833, (5-6),Tara Davis, ETSU, 1/9, 17, Caitlyn Baggett, McNeese State, 3/21, 17, 2x, last by Caitlyn Baggett, McNeese State, 3/21, 10, 000, (10-10), Kristina Wells, Kennesaw State, 12/16, 20, 3x last by Ije Ajemba, UNCG, 1/18, 10, Victoria McGowan, Stetson, 1/4, 5 (3x), Cheyenne Parker, High Point, 12/21, 6, 4x, last by Shacobia Barbee, Georgia, 12/4,
Most points Field goals made Field goals made Field goals attempted 3-point field goals made 3-point field goals made 3-point F6 percent. (4 made) Free throws made Free throws attempted Free throw percent. (8 made) Most rebounds Most steals Most steals Opponent Team Records at the Universit	
Most points	
Most points Field goals made Field goals made Field goal percent. (10 made) 3-point field goals made 3-point field goals attempted 3-point F6 percent. (4 made) Free throws made Free throws attempted Free throw percent. (8 made) Most rebounds Most assists Most blocked shots Most steals Opponent Team Records at the Universit Most points Margin of victory	
Most points Field goals made Field goals made Field goal percent. (10 made) 3-point field goals made 3-point field goals attempted 3-point F6 percent. (4 made) Free throws made Free throws attempted Free throw percent. (8 made) Most rebounds Most steals Most steals Opponent Team Records at the Universit Most points Margin of victory Field goals made	
Most points Field goals made Field goals made Field goals attempted 3-point field goals made 3-point F6 percent. (4 made) Free throws made Free throws attempted Free throw percent. (8 made) Most rebounds Most steals Most steals Most points Margin of victory Field goals made Freel goals made	38, Caitlyn Baggett, McNeese State, 3/21,
Most points	38, Caitlyn Baggett, McNeese State, 3/21,
Most points	38, Caitlyn Baggett, McNeese State, 3/21,
Most points	38, Caitlyn Baggett, McNeese State, 3/21,
Most points	38, Caitlyn Baggett, McNeese State, 3/21,
Most points	38, Caitlyn Baggett, McNeese State, 3/21, 22, 2x last by Cheyenne Parker, High Point, 12/21, 26, TaRonda, Wiles, ETSU, 12/5, 27, 17/6 (10-13), Jasmine Joyner, Chattanooga, 1/7, 28, 3x, last by Nakol Franks, Georgia Southern, 11/29, 3833, (5-6),Tara Davis, ETSU, 1/9, 17, Caitlyn Baggett, McNeese State, 3/21, 17, 2x, last by Caitlyn Baggett, McNeese State, 3/21, 10, 20, 3x last by Ije Ajemba, UNCG, 1/18, 20, 3x last by Ije Ajemba, UNCG, 1/18, 10, Victoria McGowan, Stetson, 1/4, 55 (3x), Cheyenne Parker, High Point, 12/21, 6, 4x, last by Shacobia Barbee, Georgia, 12/4, y Center 128, Notre Dame, 12/30, 40, Notre Dame, 12/30, 40, Notre Dame, 12/30, 14, 4x, last by Northern Kentucky, 2/6, 37, Charleston Southern, 12/20, 643 (9-14), Belmont, 12/19, 43, Notre Dame, 12/30,
Most points	38, Caitlyn Baggett, McNeese State, 3/21, 22, 2x last by Cheyenne Parker, High Point, 12/21, 26, TaRonda, Wiles, ETSU, 12/5, 26, TaRonda, Wiles, ETSU, 1/2, 27, 17/2 (Sast by Nakol Franks, Georgia Southern, 11/29, 2833, (5-6),Tara Davis, ETSU, 1/9, 17, Caitlyn Baggett, McNeese State, 3/21, 17, 2x, last by Caitlyn Baggett, McNeese State, 3/21, 10, 20, 3x last by Ije Ajemba, UNCG, 1/18, 20, 3x last by Ije Ajemba, UNCG, 1/18, 10, Victoria McGowan, Stetson, 1/4, 55 (3x), Cheyenne Parker, High Point, 12/21, 6, 4x, last by Shacobia Barbee, Georgia, 12/4, y Center 128, Notre Dame, 12/30, 40, Notre Dame, 12/30, 40, Notre Dame, 12/30, 41, 4x, last by Northern Kentucky, 2/6, 37, Charleston Southern, 12/20, 643 (9-14), Belmont, 12/21, 43 Notre Dame, 12/30, 52, Notre Dame, 12/30,
Most points	38, Caitlyn Baggett, McNeese State, 3/21, 22, 2x last by Cheyenne Parker, High Point, 12/21, 26, TaRonda, Wiles, ETSU, 12/5, 27, 60, Tara Davis, ETSU, 1/9, 2833, (5-6), Tara Davis, ETSU, 1/9, 17, Caitlyn Baggett, McNeese State, 3/21, 17, 2x, last by Caitlyn Baggett, McNeese State, 3/21, 10, 00, (10-10), Kristina Wells, Kennesaw State, 12/16, 20, 3x last by Ije Ajemba, UNCG, 1/18, 10, Victoria McGowan, Stetson, 1/4, 55 (3x), Cheyenne Parker, High Point, 12/21, 6, 4x, last by Shacobia Barbee, Georgia, 12/4, y Center 128, Notre Dame, 12/30, 40, Notre Dame, 12/30, 40, Notre Dame, 12/30, 40, Notre Dame, 12/30, 41, 4x, last by Northern Kentucky, 2/6, 37, Charleston Southern, 12/20, 43, Notre Dame, 12/30, 52, Notre Dame, 12/30, 52, Notre Dame, 12/30, 52, Notre Dame, 12/30,
Most points	38, Caitlyn Baggett, McNeese State, 3/21/ 22, 2x last by Cheyenne Parker, High Point, 12/21/ 26, TaRonda, Wiles, ETSU, 12/5/ 27, 17/2 [19/2] 28, 3x, last by Nakol Franks, Georgia Southern, 11/29/ 28, 333, [5-6], Tara Davis, ETSU, 1/9/ 27, Caitlyn Baggett, McNeese State, 3/21/ 27, 2x, last by Caitlyn Baggett, McNeese State, 3/21/ 20, 3x last by Ije Ajemba, UNCG, 1/18/ 20, 3x last by Ije Ajemba, UNCG, 1/18/ 20, 3x last by Je Ajemba, UNCG, 1/18/ 20, 3x last by Shacobia Barbee, Georgia, 12/4/ 27/21, 48, Notre Dame, 12/30/ 28, Notre Dame, 12/30/ 28, Notre Dame, 12/30/ 29, 14, 4x, last by Northern Kentucky, 2/6/ 37, Charleston Southern, 12/20/ 29, 43, Notre Dame, 12/30/ 20, 43, Notre Dame, 12/30/ 20, 2x last by Kennesaw State, 2/10/ 20, 2x last by Kennesaw State, 2/10/ 20, 2x last by Kennesaw State, 2/10/
Most points	38, Caitlyn Baggett, McNeese State, 3/21/ 12, 2x last by Cheyenne Parker, High Point, 12/21/ 26, TaRonda, Wiles, ETSU, 12/5/ 769 (10-13), Jasmine Joyner, Chattanooga, 1/7/ 8, 3x, last by Nakol Franks, Georgia Southern, 11/29/ 833, (5-6),Tara Davis, ETSU, 1/9/ 17, Caitlyn Baggett, McNeese State, 3/21/ 17, 2x, last by Caitlyn Baggett, McNeese State, 3/21/ 10, 000, (10-10), Kristina Wells, Kennesaw State, 12/16/ 20, 3x last by Ije Ajemba, UNCG, 1/18/ 10, Victoria McGowan, Stetson, 1/4/ 5 (3x), Cheyenne Parker, High Point, 12/21/ 6, 4x, last by Shacobia Barbee, Georgia, 12/4/

HISTORY // MERCER WOMEN'S BASKETBALL

COACHING RECORDS

WINS		WINNING PERCENTAGE	GE	SEASONS		GAMES		
1. Susie Gardner	169	1. Peggy Collins	.801	1. Ed Nixon	10	1. Susie Gardner	287	
2. Peggy Collins	133	2. Jane Fontaine	.633	2. Susie Gardner	9	2. Ed Nixon	281	
3. Ed Nixon	115	3. Susie Gardner	.589	3. Peggy Collins	7	3. Billy Holmes	194	
4. Billy Holmes	76	4. Sharon Baldwin	.552	Billy Holmes	7	4. Peggy Collins	166	
5. Jane Fontaine	57	5. Lea Henry	.500	5. Lea Henry	4	5. Brenda Welch-Nichols	113	
6. Lea Henry	55	6. Brenda Welch-Nichols	.451	Brenda Welch-Nichols	4	6. Lea Henry	110	
7. Brenda Welch-Nichols	51	7. Ed Nixon	.409	7. Jane Fontaine	3	7. Janell Jones	91	
8. Janell Jones	35	8. Billy Holmes	.392	Janell Jones	3	8. Jane Fontaine	90	
9. Sharon Baldwin	16	9. Janell Jones	.380	9. Sharon Baldwin	1	9. Sybil Blalock	30	
10. Sybil Blalock	5	10. Sybil Blalock	.167	Sybil Blalock	1	10. Sharon Baldwin	29	

<u>Year</u>	Overall	Conf.	Coach	<u>Year</u>	Overall	Conf.	Coach	<u>Year</u>	Overall	Conf.	Coach
1970-71	3-5	N/A	Peggy Collins	1990-91	18-9	10-2	Lea Henry	2010-11	2-27	2-18	Susie Gardner
1971-72	21-1	7-1	Peggy Collins	1991-92	20-8	10-2	Lea Henry	2011-12	6-23	4-14	Susie Gardner
1972-73	19-4	N/A	Peggy Collins	1992-93	11-18	4-8	Lea Henry	2012-13	20-12	13-5	Susie Gardner
1973-74	24-2	N/A	Peggy Collins	1993-94	6-20	1-11	Lea Henry	2013-14	17-14	9-9	Susie Gardner
1974-75	23-6	N/A	Peggy Collins	1994-95	6-20	2-14	Billy Holmes	2014-15	20-15	9-9	Susie Gardner
1975-76	24-6	N/A	Peggy Collins	1995-96	16-11	9-7	Billy Holmes	2015-16	24-9	12-2	Susie Gardner
1976-77	19-9	N/A	Peggy Collins	1996-97	16-14	8-8	Billy Holmes	2016-17	25-7	12-2	Susie Gardner
1977-78	6-17	N/A	Jane Fontaine	1997-98	9-18	7-9	Billy Holmes	2017-18	30-3	14-0	Susie Gardner
1978-79	22-10	3-3	Jane Fontaine	1998-99	9-18	5-11	Billy Holmes	2018-19	25-8	14-0	Susie Gardner
1979-80	29-6	13-1	Jane Fontaine	1999-00	14-14	9-9	Billy Holmes				
1980-81	15-12	5-7	Ed Nixon	2000-01	6-23	2-16	Billy Holmes				
1981-82	16-13	2-2	Ed Nixon	2001-02	16-13	12-8	Sharon Baldwin				
1982-83	15-12	N/A	Ed Nixon	2002-03	12-16	10-6	Brenda Nichols				
1983-84	14-17	N/A	Ed Nixon	2003-04	13-15	11-9	Brenda Nichols				
1984-85	24-7	N/A	Ed Nixon	2004-05	12-16	10-10	Brenda Nichols				
1985-86	7-21	3-7	Ed Nixon	2005-06	14-15	10-10	Brenda Nichols				
1986-87	3-24	1-9	Ed Nixon	2006-07	5-25	4-14	Sybil Blalock				
1987-88	4-22	2-10	Ed Nixon	2007-08	4-26	1-15	Janell Jones				
1988-89	13-15	7-5	Ed Nixon	2008-09	17-14	12-8	Janell Jones				
1989-90	5-23	2-10	Ed Nixon	2009-10	14-16	11-9	Janell Jones				

100-POINT GAMES

Mercer has tallied a 31-3 record in games in which the Bears score 100 or more points. This includes nine wins during the 1979-80 season.


12/2/71	W	vs. Wesleyan	108-26	2/13/80	W	vs. Georgia	113-74
3/9/74	Ĺ	vs. Mississippi College	102-103	11/29/80	W	vs. Furman	133-42
2/1/75	W	vs. Auburn	105-68	12/3/80	W	vs. Troy	101-89
3/12/76	W	vs. Mississippi	101-97 OT	12/11/80	W	vs. Carson-Newman	100-73
12/17/76	L	vs. Pittsburgh	100-108	12/7/82	W	vs. Georgia State	103-85
12/18/76	W	vs. Eastern Kentucky	108-88	12/15/82	W	vs. Carson-Newman	101-84
2/14/77	W	vs. Georgia	104-77	12/3/84	W	vs. Shorter	113-81
1/7/78	W	vs. Georgia	101-73	12/8/84	W	vs. UNC Asheville	114-96
11/25/78	W	vs. Montevallo	102-50	12/14/84	W	vs. Winthrop	103-90
11/14/79	W	vs. Montevallo	101-59	1/9/85	W	vs. Jacksonville State	102-61
11/26/79	W	vs. Shorter	105-83	2/11/85	W	vs. Chattanooga	113-84
12/1/79	W	vs. Albany State	114-86	2/25/85	W	vs. Stetson	104-75
12/6/79	W	vs. Troy	103-86	1/10/87	W	vs. Charleston Southern	109-83
1/14/80	W	vs. Valdosta State	107-93	12/8/88	W	vs. Charleston Southern	118-78
1/22/80	W	vs. Furman	122-54	1/18/89	L	vs. Chattanooga	104-105
1/30/80	W	vs. Florida State	100-86	1/19/91	W	vs. Stetson	102-64
2/7/80	W	vs. Valdosta State	104-90	2/23/91	W	vs. East Tennessee State	100-69

HISTORY // MERCER WOMEN'S BASKETBALL

Mercer Women's Basketball has a rich, successful history filled with star-studded players. Two of the more notable student-athletes in program history are Andrea Congreaves and Kahlia Lawrence.

Andrea Congreaves

Congreaves re-wrote the Mercer record book during her stellar four-year career. She was a three-time Atlantic Sun Conference Player of the Year and a member of the 1993 Kodak All-America team. Congreaves remains the all-time leader in points (2,796), field goals (1,107) and field goal percentage (.580). She also currently ranks third in free throws made (429), rebounds (1,141) and sixth in blocked shots (83) and three pointers made (153).



Congreaves led the Bears to back-to-back conference championships in 1990-91 and 1991-92. She led the nation in scoring in 1991-92 (33.0) and 1992-93 (31.0).

three times. She also earned a spot on all-conference team each of her four years

at Mercer.

Congreaves incredible season also included a field goal percentage of .633, 11.6 boards per game and 77 three-point field goals made.

She was drafted by the Charlotte Sting in 1997 and went on to play four seasons in the WNBA. She is also one of only three former Bears to have their jersey retired in the rafters of Hawkins Arena, honored with a ceremony in 1993.

Kahlia Lawrence

Lawrence's legacy began as a freshman, earning SoCon Freshman of the Year honors after scoring 13.4 points per game and pulling down 5.5 rebounds. Her stamp on Mercer continued throughout her career, becoming the SoCon's first-ever threetime Conference Player of the Year. Lawrence joins Congreaves as one of only seven players to ever claim Georgia Women's College Player of the Year honors in back-to-back seasons.

Lawrence finished her career third all-time in Mercer history for career points (2,275), second in career field goals made (931) and seventh in points per game (17.1) and steals (188). Lawrence also finished her career 10th in rebounds with 696.


In her four seasons with the Bears, Lawrence led Mercer to four consecutive postseason appearances, including the program's first-ever NCAA DI Tournament appearance in 2018. The Bears claimed at least a share of the SoCon Regular Season title three consecutive years with Lawrence, before winning outright in 2018 en route to the 2018 SoCon Championship Title.

Lawrence was joined by Sydni Means for four seasons as the duo compiled to be one of the most effective backcourts in program history. Means finished her career just shy of 1,000 career points. However, the point guard had a keen eye in finding her teammates, ranking second in program history in career assists with 686. Means also finished second in career steals with 246, seven steals shy of becoming the all-time leader in program history. Means led the NCAA as a senior in assist-to-turnover ratio [4.8].

Lawrence went on to be selected in the second round with the 24th overall pick in the WNBA Draft by the Minnesota Lynx. Lawrence became the highest player drafted from the Southern Conference. Means remains at Mercer, taking over the helm of Assistant Coach for the Mercer Bears.

Success in the Seventies

You don't have to look too far in the 1970s to see the success. From 1971-1975, the Bears were led by the first "Dynamic Duo" in Myrel Huskey and Sybil Blalock. The duo combined for one of



Lawrence is the only player to garner Southern Conference Player of the Year three times. She also finished third in Mercer scoring with 2,275 career points.


HISTORY // MERCER WOMEN'S BASKETBALL

the most dominant four-year runs in program history.

Huskey (1,867) and Blalock (1,856) rank sixth and seventh, respectively, on the all-time scoring list at Mercer. Huskey and Blalock were the first players to record 1,000 points in their Mercer careers.

Myrel Huskey held the top spot on Mercer's all-time scoring list for nearly a decade, when surpassed by Vivian Humphrey. Huskey's name still remains near the top in every major offensive category in Bears' history.

Blalock, former Mercer head coach and current SWA, has achieved many accolades that are still remembered throughout the Mercer record books. She was honored as a member of



the WNIT All-America Team in 1975 and was recently named "Trailblazer of the Game" on June 19, 2018 by the Women's Basketball Hall of Fame.

The next big impact in the 70s came from Cindy Brogdon. Though she only played for Mercer for two seasons, Brogdon dominated the floor for the Orange & Black. She averaged 30.1 points per game for each season, the third highest total in school history, only sitting behind Congreaves (33.0 & 31.0).

Brogdon finished with 1,746 points in just two years, placing her eighth on the scoring list. Her two seasons of 902 points in 75-76 and 844 points in 76-77 stood as the best single-season marks until Congreaves remarkable 1991-92 season.

Following her Mercer career, Brogdon played for the 1976 U.S. Olympic women's basketball team in Montreal. She aided the American squad in bringing home the silver medal.

Peggy Collins was at the helm of the Mercer team during the 70s, guiding the Bears to a 21-1 overall record in 1971-72, claiming both the regular season and tournament titles in the Southern Women's Athletic Conference. The Bears went on a run of six-straight winning seasons under Collins, who is second all-time in career wins at Mercer (133) and first in career winning percentage (.801).

Jane Fontaine took over for Collins in 1977-78 and guided Mercer to back-to-back GAIAW State Championships in 1978-79 and 1979-80. Fontaine led Mercer to 51 wins in those two seasons, thanks in large part to another Mercer legend, Vivian Humphrey.

Humphrey is Mercer's second all-time leading scorer with 2,284 points and is one of only three numbers to be retired in Mercer Women's Basketball history. Humphrey ranks third all-time in field goals made (925), second in field goals attempted (2,125) and first in free throws made with 434.

Humphrey led the Bears during one of the most successful periods in the program's history. During the 78-79 season, the Bears won 22 games en route to winning the GAIAW State Title. The next season the Bears came back strong to defend their title, winning a then program-record 29 wins. The Bears rolled through the GAIAW Tournament, into the Region III Tournament. The Bears hosted Texas in the AIAW National Tournament, falling 81-80.

Playing alongside Humphrey was Charlotte Nicholson and Kathy Singletary. Nicholson concluded her career 14th all-time in Mercer scoring with 1,256 points, while Singletary finished 11th with 1,389. The trio led Mercer to notable wins over: Georgia, Florida, Florida State, Ole Miss, Auburn and Clemson.

Enjoying the Eighties

The 80s began with a promising start as Emma Mumphrey was entering her sophomore season after an elite freshman campaign alongside Humphrey, Nicholson and Singletary. Mumphrey became the third player in Mercer history to eclipse 2,000 career points, finishing her career fourth on the all-time list with 2,098 points. Mumphrey is second in field-goal percentage, finishing her career with 859 made on 1,524 attempts, a .564 shooting percentage.

Mercer went through some rebuilding after the magical 1979-80 season, but the success returned to Porter Gym for the 1984-85 season. The Bears were led by the senior leadership of Anita Meadows. She finished her career with a total of 1,088 points, which is 20th all-time for the Bears. Throw on top of that the strong play of freshman and eventual 1,000-point club member Dawn Jackson (1,120 points, 19th all-time). Their 24 wins equaled the second-highest total in school history. They

compiled a 14-game win streak, a mark only to be topped by the remarkable 19-0 start in the 1971-72 season.

The 1984-85 team found national success on a level the program had never seen before, reaching the NCAA Division II Tournament and continuing their run of great play. A victory over North Alabama clinched the NCAA South Championship, followed by a victory over Quinnipiac in Hamden, Conn., in the NCAA Quarterfinals put the Bears in the Final Four in Springfield, Mass. Mercer took its 14-game winning streak to Springfield, squaring off against Central Missouri. The Bears fought tooth-and-nail before falling to Central Missouri, 82-79.

Never Forget the Nineties

The late 80s and early 90s brought in a dynamic pair of players



The 1985 team that reached the Division II Final Four gave Mercer is first appearance in a national tournament since the 1980 squad played int he AIAW National Tournament.

for Mercer. Andrea Congreaves and Stephany Raines formed a valuable 1-2 punch, bringing home two banners for the Bears. Congreaves patrolled the hardwood of Porter Gym from 1989-1993, filling up the stat sheets with 2,796 points, 1,107 field goals made, 153 three pointers, 429 free throws and coralling 1,141 rebounds. She was supported by Raines during the two championship seasons for Mercer. Raines proved to be an elite threat on the offensive end, becoming Mercer's all-time leader in career assists with 851.

During the 1990-91 season, the duo opened the season against perennial powerhouse Old Dominion, on the road, under the guidance of first year head coach Lea Henry. The Bears went into Norfolk, Va., walking out victorious after a 74-71 win. The Bears carried the momentum to a 4-0 start.

The Bears finished 18-9 overall with a 10-2 conference record. Congreaves led the nation in scoring with 33 points per contest.

The Bears dropped an 85-74 contest to Florida A&M to end the season, but not before the first New South Women's Athletic Conference (NSWAC) banner in program history adorned the rafters of Porter Gym.

The 1991-92 Bears started slowly by dropping the first two games to Tennessee State and South Florida. After drawing back to .500 with wins over Marist and UCF, Mercer fell to 2-4 after consecutive losses to Georgia and College of Charleston. Things then started clicking as the Bears ran off nine straight victories. Following a loss to Southeastern Louisiana, the Bears reeled off eight more wins.

Mercer clinched a share of the regular season title yet again, this time sharing with Florida International as both finished 10-2 in league play. The Bears finished the season 20-8 and Congreaves led the NCAA in scoring once again after averaging 31.0 points. She won her second Conference Player of the Year award and set the stage for her selection to the Kodak All-America Team in 1993.

Mercer only posted two more winning seasons in the 90s, both under the direction of Billy Holmes. Holmes coached six different 1,000-point club members, including Lashon Brown who ranks 10th all-time with 1,402 career points.

A New Century

The 2000s featured some ups and downs for the program as well as five different coaches in a span of 10 seasons. Holmes' era concluded following the 2000-01 season, making way for Sharon Baldwin. Baldwin guided Mercer to a 16-13 mark in her only season at the helm of the program.

Brenda Welch-Nichols took over following Baldwin's leave, coaching Mercer for four seasons. The Bears held a record of 51-62 in the four-year span before Mercer alum, Sybil Blalock, took a shot at coaching for one season. Janell Jones rang in the conclusion of the 10-year span to jump start the 2000s, leading Mercer to a 17-14 record in 2008-09. Jones coached a Mercer great in Latoya Jackson.

Jackson concluded her Mercer career with 1,208 points, ranking 16th all-time in program history. Jackson was a deadeye shooter for the Bears, concluding her career with 216 three pointers made and 621 attempted. Jackson's 216 threes made was a Mercer record for nearly a decade until KeKe Calloway broke the record in 2017-18. Her .350 career three-point percentage ranks seventh in program history, while her .820 career free-throw percentage sits in second. Jackson trails only Cindy Brogdon (.821) for the career free-throw percentage in program history.

Susie Gardner Era

The dawn of a new era began in the 2010-11 season when the Bears hired Susie Gardner to take over the reigns.

In fact, Mercer returned to prominance in just her third season (2012-13), posting a 20-12 overall record for the program's first 20-win season since 1991-92. The Orange & Black went 13-5 during ASUN Conference play, setting a program record for most league wins in a single season. The Bears captivated the nation from early January to late February when they went on a 12-game winning streak, the longest for the program since the 1984-85 edition of the Bears won 14 consecutive games as a Division II institution. Mercer capped off the season by earning the No. 1 seed in the 2013 Women's Basketball Invitational for its first appearance in a nationally sponsored postseason tournament since 1985.

The Bears notched their second 20-win season in three years during the 2014-15 campaign. Mercer also registered its second WBI appearance, advancing to the semifinal round. In addition, Mercer recorded a 46-39 win over SEC foe, Alabama, for the Bears' first win over an SEC opponent since Dec. 19, 1981.

Individually, Precious Bridges led Mercer and the Southern Conference with 20.5 points per game, ranking 21st nationally. Bridges was named the 2015 SoCon Player of the Year and earned First Team All-Conference and All-Tournament selections. Bridges concluded her career with 1,886 career points, ranking fifth all-time in program history. Bridges ranks in the top 10 in eight different categories, including second in career free throws made (433) and third in free throws attempted (571).

The 2014-15 season also featured Mercer's next lethal duo, Kahlia Lawrence and Sydni Means. Lawrence was recognized for her efforts as a freshman, leading all SoCon freshmen in scoring with 13.4 ppg and was named 2015 SoCon Freshman of the Year.

The following season, a young Mercer team tallied a 24-9 record. The Bears also notched a SoCon Regular Season Championship, an appearance in the SoCon Tournament Championship game and a WNIT berth. Mercer led the SoCon in several categories, including scoring margin (8.2), assists per game (13.7) and turnovers per game (11.5). Mercer ranked sixth nationally in turnovers per game.

In just its second season in the SoCon, Mercer once again claimed Player of the Year and Freshman of the Year honors as Lawrence and newcomer Linnea Rosendal took home the hardware. Lawrence concluded the season second in the SoCon in points per game (18.0), while Sydni Means led the league in assists (189), assists per game (5.7), assist/turnover ratio (2.91) and steals (80).

The 2016-17 season proved to be another trend in the right direction as the Bears notched 25 wins, setting a new program record for most wins in the NCAA Division I era. Lawrence was named Georgia Women's College Player of the Year to go along with SoCon Player of the Year for the second consecutive season. Means led the Bears in assists (216), assists per game (6.8) and assist/turnover ratio (3.5). Means ranked third nationally in assist/turnover ratio. The duo guided Mercer to its third WNIT berth after claming the SoCon regular season title for the second consecutive year.

The 2017-18 season was the cherry on top for a rising Mercer program. The Bears started off 3-2 before winning a program-record 27 consecutive victories to set a new Mercer record with 30 overall wins. Along the way, the Bears defeated North Carolina, Charlotte and finished 14-0 in league play for the first time in program history. Mercer went on to run the table in the SoCon, winning both the regular season and tournament titles for the first time in program history. The Bears earned the SoCon's automatic bid to the Big Dance, marking the first NCAA Division I appearance in program history. Lawrence was named SoCon Player of the Year for the third consecutive season. Meanwhile, Means capped off an astonishing career, ranking



Calloway is the all-time leader in career three pointers. She also buried 99 triples in 2017-18, setting both a Mercer and SoCon record for threes in a single season.

second in career assists (686) and steals (246). Means led the nation in assist/turnover ratio (4.80) and her 264 assists ranks second most in a single season.

The 2017-18 campaign saw the rise of KeKe Calloway into a perimeter threat for opponents. Calloway grabbed the nation's attention when she buried an NCAA-tying 12 three pointers against Furman on Jan. 6, scoring 40 points for the Bears. Calloway set both a Mercer and SoCon record with 99 threes in a single season, while also taking over the top spot in program history with 219 career threes made. In just three seasons, Calloway has registered 1,218 career points to rank 15th all-time in program history.

ALL-TIME SERIES RECORDS // MERCER WOMEN'S BASKETBALL

Opponent	W-L	<u>Opponent</u>	W-L	<u>Opponent</u>	W-I
Alabama	1-3	Florida State	8-7	Northern Kentucky	1-3
Alabama A&M	0-1	Fort Valley State	14-6	Northwestern State	2-1
Alabama-Birmingham	3-4	Furman	13-4	Notre Dame	0-2
Alabama State	7-2	Gardner-Webb	4-6	Oklahoma Oklahoma Stata	0-2
Alaska-Anchorage	1-0	George Washington	1-0	Oklahoma State	0-1
Albany State	15-7	Georgia	14-23	Old Dominion	1-1
Alcorn State	1-0	Georgia Baptist	2-0	Oregon Pacific	0-1 1-0
American	1-0	Georgia College	4-1	Paine College	1-0
Anderson	0-1	Georgia Southern	36-30	Pittsburgh	1-1
Appalachian State	0-2	Georgia Southwestern	1-0	Princeton	0-1
Arizona	1-0	Georgia State	26-33	Quinnipiac	1-0
Army	0-1	Georgia Tech	6-16	Rice	0-2
Auburn	9-12	High Point	2-2	Rollins College	1-0
Augusta State	7-3	Hiwassee	2-1	Sacramento Štate	1-0
Austin Peay	1-2	Houston	1-0	Saint Francis (Illinois)	1-0
Baylor	0-2	Howard	2-0	Saint Louis	1-1
Belhaven	0-1	Illinois	1-0	Samford	17-5
Belmont	11-15	Illinois-Chicago	1-0	Savannah State	3-4
Berry	10-4	Indiana	1-0	Shorter	10-4 0-1
Bethune-Cookman	1-1	Indiana State	0-1	Siena South Alabama	U-1 5-7
Boston University	1-0	Jackson State	1-0	South Carolina	2-6
Bowling Green	First Meeting	Jacksonville	15-17	South Carolina State	3-0
Brevard	1-0	Jacksonville State	14-9	South Carolina Upstate	9-6
Brewton-Parker	2-0	John F. Kennedy	1-0	South Florida	1-4
California	0-1	Kansas	0-1	Southeastern Louisiana	5-11
Cal Poly	0-1	Kansas State	0-1	Southern	0-1
Campbell	14-26	Kennesaw State	12-10	Southern Connecticut State	0-1
Carron-Newman	2-0	LaGrange	2-0	Southern Illinois	0-3
Catawba	1-0	Liberty	1-0	Southern Methodist	0-1
Central Connecticut State	1-0	Lipscomb	12-11	Southern Miss	2-3
Central Florida	17-26		1-11	St. Francis (III.)	1-0
	0-1	Long Beach State	4-2	Stephen F. Austin Stetson	1-0 29-38
Central Michigan Central Missouri	u-1 1-1	Louisiana-Lafayette Louisiana-Monroe	4-2 1-1	Talladega	29-30 3-0
	1-1 5-5	Louisiana State	1-1 0-5	Temple	1-0
Charleston Southern				Tennessee	1-0
Charlotte	2-3	Louisville	0-1	Tennessee State	1-4
Chattanooga	4-16	Lynn	3-0	Tennessee Tech	3-4
Clark Atlanta	2-0	Maine	0-1	Texas	0-1
Clemson	2-4	Marist	1-0	Texas A&M	0-2
Cleveland State	1-0	Marshall	2-2	Texas A&M-Corpus Christi	0-1
Coastal Carolina	2-0	McNeese State	2-3	Texas Tech	0-1
Coastal Georgia	1-0	Memphis	0-3	<u>T</u> ift	3-0
College of Charleston	8-8	Miami (Fla.)	2-5	Towson	0-1
Columbia	0-1	Michigan State	0-1	Troy	15-10
Columbus State	1-0	Middle Georgia	7-2	Tulane	1-0 0-1
Converse	2-0	Mississippi	3-8	UCLA Valdosta State	14-9
Coppin State	1-0	Mississippi College	2-5	Vanderbilt	0-2
Davidson	3-2	Mississippi State	2-3	Vermont	0-1
Dayton	0-1	Mississippi Univ. for Women	4-1	Virginia	0-1
Delta State	2-1	Mississippi Valley State	0-1	Virginia Commonwealth	1-1
District of Columbia	0-1	Montana State	0-1	Virginia Tech	0-2
East Carolina	1-2	Montevallo	2-0	Wake Forest	1-3
ETSU	19-18	Morehead State	1-0	Weber State	0-1
Eastern Illinois	1-1	Morris Brown	3-0	Wesleyan	4-0
Eastern Kentucky	2-2	Murray State	1-1	West Georgia	13-3
Eastern Michigan	0-1	New Orleans	1-1	West Virginia	0-1
Elon	2-0	North Alabama	1-0	Western Carolina	14-0
Emmanuel College	1-0	North Carolina	1-3	Western Kentucky	0-1 0-1
Faulkner	1-0	UNC Asheville	4-4	Wichita State Winthrop	U-1 9-3
Florida	3-4	UNC Greensboro	10-0	Wisconsin	9-3 0-1
Florida A&M	12-17	North Carolina State	0-1	Wisconsin-Green Bay	0-1 0-1
Florida Atlantic	22-14	North Florida	10-11	Wofford	11-1
Florida Gulf Coast	0-15	North Georgia	10-2	Xavier	0-1
Florida International	3-23	Northeastern Illinois	0-1	Yale	First Meeting
Florida Southern	1-0		V 1	*2019-20 opponents are in bold	i not ricetilly
	. 0			2017 20 oppositions are in bota	

	1970-71 (3-5)	1		3/23	! vs. Southern Conn. St.	L	46-58	3/8 ^ vs. Miss. Univ. for Women W	68-62
	Head Coach: Peggy				ia AIAW State Tournament (Cla	rkston, Ga.)		3/13 ! vs. John F. Kennedy W	60-59 OT
	Wesleyan	W	45-23		/ Region III Tournament (Carr			3/14 ! vs. UCLA L	50-62
	Middle Georgia	W	34-31	! AIAW	National Tournament (Flush	ing, N.Y.)		3/15 ! vs. Belmont L	74-83
4 104	Berry	L	40-57		4070 7 / 10 /	~ 1		\$ Brigade Tournament (Florence, S.C.)	
1/21	at Wesleyan	W	60-44		1973-74 (24			* GAIAW State Tournament (Statesboro, Ga.)	
1/29 2/11	at Fort Valley State at Middle Georgia	L	33-53 26-47		GAIAW Tournament Head Coach: Pegg			^ Region III Tournament (Athens, Ala.) ! WNIT (Amarillo, Texas)	
2/11	at Berry	i i	36-67	11/10	at Georgia Southern	W	62-47	: WINTI (AIIIdTICCO, TEXAS)	
2/18	Fort Valley State	ī	31-56	11/15	at North Georgia	W	73-62		
_,		-	0.00	11/30	at Middle Georgia	W	71-59		
	1971-72 (21-1, 7-1	SWAC)		12/7	at Shorter	W	66-63	1975-76 (24-6)	
	SWAC Regular Season (Champions		1/11	at DeKalb-Central	W	71-37	GAIAW Tournament Champions	
	SWAC Tournament Ch			1/12	at Berry	W	57-50	Head Coach: Peggy Collins	
44/40	Head Coach: Peggy			1/15	at West Georgia	W	67-55	11/14 % vs. Talladega W	87-79
11/18	* at Middle Georgia	W	48-38	1/18	Shorter	W	81-58	11/25 at Auburn W	86-73
12/2 12/10	at Wesleyan * Hiwassee ^p	W W	108-26 47-39	1/19 1/22	Berry et Coorgie	W	64-58 82-44	11/29 Valdosta State W 12/3 Georgia College W	76-60 81-52
1/6	Wesleyan ^P	W	47-39 59-21	1/25	at Georgia West Georgia	W W	02-44 64-44	12/3 Georgia College W 12/5 at Austin Peay W	79-61
1/11	at Georgia Baptist	W	44-16	2/1	Georgia	W	75-44	12/6 at Belmont L	74-83
1/13	at Fort Valley State	W	46-38	2/2	Middle Georgia	W	86-48	12/11 at Albany State W	94-74
1/15	at Auburn	W	66-25	2/6	Georgia Southern	W	62-47	12/19 * vs. Belhaven W	86-65
1/18	* at West Georgia	W	45-42	2/8	* vs. Florida State	W	72-49	12/19 * vs. Stephen F. Austin W	72-69
1/21	* at North Georgia	W	67-42	2/9	* vs. Auburn	W	84-70	12/20 * vs. Tennessee Tech L	67-87
1/28	Georgia Baptist ^P	W	70-18	2/10	* at West Georgia	W	66-57	12/20 * vs. Mississippi College L	59-90
1/29	* Berry P	W	60-27	2/16	DeKalb-Central	W	57-26	1/10 Auburn W	99-66
2/1	at Georgia	W	54-27	2/22	North Georgia	W	56-54	1/13 at Georgia W	78-69
2/2 2/4	Fort Valley State ^P * at Berry	W W	51-50 43-42	3/1 3/2	vs. Georgiavs. Fort Valley State	W W	67-41 80-53	1/16 at Georgia Southern W 1/19 at Berry L	89-54 84-93
2/8	* West Georgia ^P	W	46-29	3/2	^ vs. North Georgia	vv L	53-63	1/23 at West Georgia W	81-73
2/11	Middle Georgia ^P	W	52-29	3/8	! vs. Florida State	W	64-45	1/26 at Shorter W	78-68
2/12	Georgia ^P	W	62-18	3/8	! at Rollins	W	60-37	1/29 at Georgia College W	79-55
2/18	* North Georgia ^P	W	56-30	3/9	! vs. Delta State	W	65-52	2/9 Georgia L	61-72
2/19	Auburn ^c	W	57-27	3/9	! vs. Mississippi College	L	102-103	2/12 Georgia Southern W	64-62
2/26	* at Hiwassee	L	46-57		: Georgia Tournament (Carrol			2/14 West Georgia W	98-66
3/3	^ vs. North Georgia	W	65-34		W State Tournament (Clarks			2/17 Berry W	87-69
3/4	^ vs. Hiwassee	W	52-38	! ! AIAW	Region III Tournament (Winte	r Park, Fla.J		2/19 at Valdosta State W	82-79
	nern Women's Athletic Confere C Tournament (Mount Parry, Co				1974-75 (23	۲)		2/20 Shorter W 2/26 ^ vs. Fort Valley State W	84-66 92-85
SWA	C Tournament (Mount Berry, Ga	l.J			Head Coach: Pegg			2/26 ^ vs. Fort Valley State W 2/27 ^ vs. Shorter W	91-78
	1972-73 (19-4	.)		11/19	at North Georgia	W	89-58	2/28 ^ vs. Valdosta State W	77-74
	Region III Tournament C			11/22	at Georgia Southern	W	70-63	3/12 ! vs. Mississippi W	101-97 OT
	Head Coach: Peggy			11/25	at Valdosta State	W	69-56	3/12 ! vs. Mississippi College L	90-102
11/14	at North Georgia	W	69-41	11/30	Georgia College	W	97-54	3/13 ! vs. Talladega W	94-87
11/30	at Middle Georgia	L	42-48	12/7	at Tennessee	W	84-83	% Atlanta, Ga.	
12/8	at LaGrange	W	87-31	1/4	Valdosta State	W	53-51	* MUW Christmas Invitational (Columbus, Miss.)	
1/12 1/16	at DeKalb-Central at Tift	W W	86-21 83-52	1/11 1/11	\$ vs. Winthrop \$ vs. Catawba	W W	71-41 74-38	^ GAIAW State Tournament (Statesboro, Ga.) ! AIAW Region III Tournament (Cleveland, Miss.)	
1/18	at Fort Valley State	VV I	44-46	1/12	\$ vs. South Carolina	W	81-63	: Alaw Region in Tournament (Clevetand, 19155.)	
1/19	North Georgia	W	67-36	1/12	\$ vs. Anderson	'' L	56-66	1976-77 (19-9)	
1/23	at West Georgia	W	60-51	1/16	North Georgia	W	77-43	Head Coach: Peggy Collins	
1/26	DeKalb-Central	W	65-30	1/17	at Shorter	W	65-59	11/19 at Albany State W	93-79 OT
2/2	Tift	W	91-35	1/18	at Berry	W	86-72	11/22 at Valdosta State L	73-78
2/3	Middle Georgia	W	62-43	1/23	at West Georgia	W	72-65	12/1 Florida State ^c W	96-53
2/9	LaGrange	W(for.)	2-0	1/31	vs. Talladega	W	86-48	12/3 at Mississippi L	53-91
2/13	West Georgia	W	71-53	2/1	at Auburn	W	105-68	12/4 at Mississippi State W	96-79
2/16	Fort Valley State	W	68-52	2/5	West Georgia	\ <i>\\</i>	58-68	12/6 at Delta State L	66-101
2/23 2/24	Georgia Southern at Auburn	W W	74-36 63-28	2/10 2/15	Berry Shorter	W W	69-60 84-52	12/17 * at Miss. Univ. for Women L 12/17 * vs. Pittsburgh L	58-93 100-108
3/2	* vs. North Georgia	W	65-38	2/19	Georgia Southern	W	86-53	12/17 vs. Friciburgii L 12/18 * vs. Indiana W	91-90
3/3	* vs. West Georgia	11	48-58	2/21	* vs. Georgia	W	90-52	12/10 vs. Huldila 12/18 * vs. Eastern Kentucky W	108-88
3/9	^ vs. Florida State	W	70-42	2/22	* vs. Fort Valley State	L	69-74	1/8 Albany State ^c W	89-87 OT
3/9	^ vs. Miss. Univ. for Women	W	60-52	2/22	* at Georgia Southern	W	76-40	1/12 Georgia State ^c W	82-61
3/10	^ at West Georgia	W	59-52	3/7	^ vs. Mississippi College	W	74-72	1/15 at Savannah State W	82-65
3/22	! vs. Long Beach State	W	55-46	3/8	 vs. West Georgia 	L	44-51	1/22 at Shorter L	71-73
				I				I	

1/25	at Georgia State	W	74-61	1/22 at Elon	W	77-59	& AIAW National Tournament (Macon	, Ga.)	
1/28	at Georgia	W	95-85	1/23 at Wake Forest	W	86-47			
1/31	Savannah State ^c	L	78-82	1/25 at UNC Greensboro	W	94-55	1980-81 (15-12, 5-7	GAIAW)	
2/1	at Fort Valley State	W	93-84	2/3 * Georgia State ^c	L	60-70	Head Coach: Ed I		
2/5	Georgia Southern ^c	W	72-58	2/6 * at Fort Valley State	L	83-111	11/29 Furman ^c	W	133-42
2/7	Valdosta State ^P		78-82	2/8 ^ vs. Shorter	ī	67-76	12/3 Troy ^p	W	101-89
2/9	Shorter P	W	88-85	2/9 ^ vs. Georgia Southern	W	78-73	12/8 * Georgia Southern P	W	93-83
2/12	Mississippi ^c	W	77-75	2/14 * Georgia ^C	W	66-58	12/11 at Carson-Newman	W	100-73
					_			VV	
2/14	Georgia ^c	W	104-77	2/17 Valdosta State ^c	L L	75-78	12/13 at ETSU	L	82-90
2/19	Fort Valley State ^c	W	99-84	2/22 ! vs. Georgia Southern	W	77-76	12/15 * at Georgia State	W	95-71
2/21	at Georgia Southern	W	88-75	2/23 ! vs. Fort Valley State	W	88-86	12/18 ! vs. South Alabama	W	75-70
2/24 ^	at ocorgia southern	W	95-92	2/24 ! vs. Valdosta State	W	90-81	12/19 ! vs. Clemson	W	86-83
2/25 ^	vs. Savannah State	L	89-91	3/8 # at Auburn	W	77-69	12/20 ! vs. Central Missouri	W	92-81
2/26 ^	vs. Albany State	W	78-61	3/9 # vs. Delta State	W	71-68	1/5 * Georgia ^c	L	69-75
	ristmas Tournament (Colu			3/10 # vs. Valdosta State	L	73-106	1/15 at South Carolina	W(for.)	54-82
^ GAIAW S	State Tournament (Statesb	oro, Ga.)		* - GAIAW game			1/17 * Georgia State ^c	L	83-84
				^ - UTC Invitational (Chattanooga,	Tenn.)		1/19 * at Georgia Southern	L	73-83
	1977-78 (6-1	7)		! - GAIAW State Tournament (Alban	v. Ga.)		1/21 at Auburn	L	70-82
	Head Coach: Jane	•		# - AIAW Region III Tournament (A			1/24 * at Albany State	W	96-83
11/28	Valdosta State ^c	1	70-73		, ,		1/26 at Florida State	W	80-76
12/3	at Clemson	ī	81-95	1979-80 (29-6, 13-	1 GAIAW)		1/28 * Valdosta State ^c	W	78-76
12/5	at Albany State	i	77-78	GAIAW Regular Seaso		,	1/31 Stetson ^c	W	93-75
12/10	Shorter ^c	i i	61-78	GAIAW Tournament		'	2/4 * at Georgia Tech	W	75-70
12/15	South Carolina ^c		64-74					VV	
		L		Region III Tournamen				L	65-76
12/20 *	vs. Clemson	L	66-109	Head Coach: Jane		101 50	2/7 \$ vs. N.C. State	L	89-90
12/21 *	vs. South Carolina	L	55-76	11/14 at Montevallo	W	101-59	2/11 * at Georgia	L	91-124
1/7	Georgia ^c	W	101-73	11/19 Florida ^P	W	99-65	2/13 * at Valdosta State	L	89-96
1/11	Albany State ^c	L	72-83	11/26 Shorter P	W	105-83	2/16 * Albany State ^c	L	70-74
1/14	Mississippi State ^c	W	77-73	11/28 at USC Upstate	W	94-59	2/19 * Georgia Tech ^c	L	77-79
1/16	at Georgia State	L	51-86	12/1 * at Albany State	W	114-86	2/21 Clemson ^c	W	79-78
1/18	at Memphis	L	65-88	12/6 ! vs. Troy	W	103-86	2/26 # vs. Georgia Southern	L	77-80
1/20	at Mississippi	L	58-88	12/7 ! vs. Southern Miss	W	93-76	* GAIAW game		
1/26	at Fort Valley State	L	84-98	12/8 ! at Mississippi College	L	87-91	! MUW Invitational (Columbus, Miss.	1	
1/28	at Georgia Southern	Ī	68-76	12/15 Auburn ^c	W	77-68	\$ Optimist Classic (Norfolk, Va.)	,	
2/1	at Berry	ī	74-77	12/17 at Stetson	W	84-63	# GAIAW Tournament (Atlanta, Ga.)		
2/4	Fort Valley State ^c	W	89-81	12/20 \$ vs. Pittsburgh	W	90-78	" o'm' fournament (recurre, ou.)		
2/6	at Georgia	W	87-78	12/21 \$ at North Carolina	" ,	79-100	1981-82 (16-13, 2-2	CVIVM)	
2/9	Berry P	W	85-78	12/22 \$ vs. East Carolina	W	81-66	GAIAW Regular Season		
2/13	,	W	88-86	1		79-78	Head Coach: Ed I		
2/13 2/16	at Georgia Southern	VV	65-108		W	85-59			/o /n
	at Valdosta State	L	67-75		W			W W	63-49 80-56
2/18	Georgia State ^c	L		1/10 * Albany State ^c	W .	75-63	12/2 Albany State ^c		
2/23 ^	vo. Acousty ocuco	L L	70-78	1/12 * at Georgia	L	85-87 OT	12/5 at Stetson	W .	80-48
	Christmas Classic (Chape			1/14 * Valdosta State ^c	W	107-93	12/8 at Mississippi		57-64
^ GAIAW S	State Tournament (Valdost	a. Ga.l		1/19 * Georgia Southern P		50 //		-	E / / A
		u, vu.,			W	79-64	12/10 at Miss. Univ. for Women	W .	74-69
				1/22 at Furman	W W	122-54	12/12 at Georgia	W	70-76
	1978-79 (22-10, 3-3 GA	AIAW North)		1/22 at Furman 1/23 at Clemson		122-54 85-88	12/12 at Georgia 12/14 * at Georgia State	-	70-76 63-71
	GAIAW Tournament (AIAW North) Champions		1/22 at Furman 1/23 at Clemson 1/28 at Mississippi	W L L	122-54 85-88 50-83	12/12 at Georgia 12/14 * at Georgia State 12/16 at Tennessee Tech	W L L L	70-76 63-71 77-84
		AIAW North) Champions		1/22 at Furman 1/23 at Clemson 1/28 at Mississippi 1/30 Florida State ^c	W L L	122-54 85-88	12/12 at Georgia 12/14 * at Georgia State 12/16 at Tennessee Tech 12/19 Florida ^p	W	70-76 63-71
11/10	GAIAW Tournament (AIAW North) Champions	78-51	1/22 at Furman 1/23 at Clemson 1/28 at Mississippi 1/30 Florida State ^c 2/2 West Georgia ^c	W L L	122-54 85-88 50-83 100-86 97-81	12/12 at Georgia 12/14 * at Georgia State 12/16 at Tennessee Tech 12/19 Florida ^p 12/29 # vs. West Virginia	W L	70-76 63-71 77-84 87-85 60-61
	GAIAW Tournament (Head Coach: Jane at Tift	AIAW North) Champions Fontaine	78-51 65-56	1/22 at Furman 1/23 at Clemson 1/28 at Mississippi 1/30 Florida State ^c 2/2 West Georgia ^c	W L L	122-54 85-88 50-83 100-86	12/12 at Georgia 12/14 * at Georgia State 12/16 at Tennessee Tech 12/19 Florida P	W L	70-76 63-71 77-84 87-85
11/10 11/13 *	GAIAW Tournament (Head Coach: Jane at Tift at Georgia	AIAW North) Champions Fontaine W	65-56	1/22 at Furman 1/23 at Clemson 1/28 at Mississippi 1/30 Florida State ^c 2/2 West Georgia ^c 2/4 * at Georgia Southern	W L L W W	122-54 85-88 50-83 100-86 97-81	12/12 at Georgia 12/14 * at Georgia State 12/16 at Tennessee Tech 12/19 Florida P 12/29 # vs. West Virginia 12/30 # vs. North Carolina	W L	70-76 63-71 77-84 87-85 60-61
11/10 11/13 * 11/15	GAIAW Tournament (Head Coach: Jane at Tift at Georgia at Georgia Southern	AIAW North) Champions Fontaine W W	65-56 76-64	1/22 at Furman 1/23 at Clemson 1/28 at Mississippi 1/30 Florida State ^c 2/2 West Georgia ^c 2/4 * at Georgia Southern 2/7 * at Valdosta State	W L L W W W	122-54 85-88 50-83 100-86 97-81 83-68 104-90	12/12 at Georgia 12/14 * at Georgia State 12/16 at Tennessee Tech 12/19 Florida P 12/29 # vs. West Virginia 12/30 # vs. North Carolina 12/31 # at Miami (Fla.)	W L	70-76 63-71 77-84 87-85 60-61 2-94 20T 67-68
11/10 11/13 * 11/15 11/17	GAIAW Tournament (Head Coach: Jane at Tift at Georgia at Georgia Southern at Florida State	AIAW North) Champions Fontaine W W	65-56 76-64 83-73	1/22 at Furman 1/23 at Clemson 1/28 at Mississippi 1/30 Florida State ^c 2/2 West Georgia ^c 2/4 at Georgia Southern 2/7 at Valdosta State 2/11 at Georgia Tech	W L L W W W W	122-54 85-88 50-83 100-86 97-81 83-68 104-90 87-73	12/12 at Georgia 12/14 * at Georgia State 12/16 at Tennessee Tech 12/19 Florida P 12/29 # vs. West Virginia 12/30 # vs. North Carolina 12/31 # at Miami (Fla.) 1/5 South Carolina C	W L L V L V L L V L L V L L L L L L L L	70-76 63-71 77-84 87-85 60-61 2-94 20T 67-68 50-56
11/10 11/13 * 11/15 11/17 11/21	GAIAW Tournament (Head Coach: Jane at Tift at Georgia at Georgia Southern at Florida State at Shorter	AIAW North) Champions Fontaine W W W W L	65-56 76-64 83-73 57-61	1/22 at Furman 1/23 at Clemson 1/28 at Mississippi 1/30 Florida State ^c 2/2 West Georgia ^c 2/4 * at Georgia Southern 2/7 * at Valdosta State 2/11 * at Georgia Tech 2/13 * Georgia ^c	W L L W W W W W W W W	122-54 85-88 50-83 100-86 97-81 83-68 104-90 87-73 113-74	12/12 at Georgia 12/14 * at Georgia State 12/16 at Tennessee Tech 12/19 Florida P 12/29 # vs. West Virginia 12/30 # vs. North Carolina 12/31 # at Miami (Fla.) 1/5 South Carolina c 1/8 \$ vs. South Alabama	W L L V L L P2 L P2 L	70-76 63-71 77-84 87-85 60-61 -94 20T 67-68 50-56 72-49
11/10 11/13 * 11/15 11/17 11/21 11/25	GAIAW Tournament (Head Coach: Jane at Tift at Georgia at Georgia Southern at Florida State at Shorter Montevallo ^c	AIAW North) Champions Fontaine W W W W U W U	65-56 76-64 83-73 57-61 102-50	1/22 at Furman 1/23 at Clemson 1/28 at Mississippi 1/30 Florida State ^c 2/2 West Georgia ^c 2/4 at Georgia Southern 2/7 at Valdosta State 2/11 at Georgia Tech 2/13 Georgia ^c 2/16 Georgia State ^c	W L L W W W W W W W W W	122-54 85-88 50-83 100-86 97-81 83-68 104-90 87-73 113-74 82-55	12/12 at Georgia 12/14 * at Georgia State 12/16 at Tennessee Tech 12/19 Florida P 12/29 # vs. West Virginia 12/30 # vs. North Carolina 12/31 # at Miami (Fla.) 1/5 South Carolina C 1/8 \$ vs. South Alabama 1/9 \$ at Mississippi	W L L 92 L W L	70-76 63-71 77-84 87-85 60-61 2-94 20T 67-68 50-56 72-49 50-61
11/10 11/13 * 11/15 11/17 11/21 11/25 11/28	GAIAW Tournament (Head Coach: Jane at Tift at Georgia at Georgia Southern at Florida State at Shorter Montevallo ^c at Florida	AIAW North) Champions Fontaine W W W W L	65-56 76-64 83-73 57-61 102-50 80-66	1/22 at Furman 1/23 at Clemson 1/28 at Mississippi 1/30 Florida State c 2/2 West Georgia c 2/4 * at Georgia Southern 2/7 * at Valdosta State 2/11 * at Georgia Tech 2/13 * Georgia c 2/16 * Georgia State c 2/22 # vs. Valdosta State	W L L W W W W W W W W W W W W W W W W W	122-54 85-88 50-83 100-86 97-81 83-68 104-90 87-73 113-74 82-55 86-68	12/12 at Georgia 12/14 * at Georgia State 12/16 at Tennessee Tech 12/19 Florida P 12/29 # vs. West Virginia 12/30 # vs. North Carolina 12/31 # at Miami (Fla.) 1/5 South Carolina C 1/8 \$ vs. South Alabama 1/9 \$ at Mississippi 1/12 at Georgia 12/10 P 1/11	W L L 92 L W L W L W	70-76 63-71 77-84 87-85 60-61 -94 20T 67-68 50-56 72-49 50-61 59-57
11/10 11/13 * 11/15 11/17 11/21 11/25 11/28 12/2	GAIAW Tournament (Head Coach: Jane at Tift at Georgia at Georgia Southern at Florida State at Shorter Montevallo ^c at Florida Clemson ^c	AIAW North) Champions Fontaine W W W W U U U U U U U U U U U U U U U	65-56 76-64 83-73 57-61 102-50 80-66 81-93	1/22 at Furman 1/23 at Clemson 1/28 at Mississippi 1/30 Florida State c 2/2 West Georgia c 2/4 * at Georgia Southern 2/7 * at Valdosta State 2/11 * at Georgia Tech 2/13 * Georgia c 2/16 * Georgia State c 2/22 # vs. Valdosta State 2/23 # at Georgia Southern	W L L W W W W W W W W W W W W W W W W W	122-54 85-88 50-83 100-86 97-81 83-68 104-90 87-73 113-74 82-55 86-68 89-75	12/12 at Georgia 12/14 * at Georgia State 12/16 at Tennessee Tech 12/19 Florida P 12/29 # vs. West Virginia 12/30 # vs. North Carolina 12/31 # at Miami (Fla.) 5 South Carolina C 1/8 \$ vs. South Alabama 1/9 \$ at Mississippi 1/12 at Valdosta State 1/18 Auburn C	W L L 92 L W L W L W L W L L W	70-76 63-71 77-84 87-85 60-61 1-94 20T 67-68 50-56 72-49 50-61 59-57 47-67
11/10 11/13 * 11/15 11/17 11/21 11/25 11/28 12/2 12/4 *	at Tift at Georgia at Florida State at Shorter Montevallo ^c at Florida Clemson ^c Fort Valley State ^c	AIAW North) Champions Fontaine W W W W W U L W W W	65-56 76-64 83-73 57-61 102-50 80-66 81-93 81-73	1/22 at Furman 1/23 at Clemson 1/28 at Mississippi 1/30 Florida State ^c 2/2 West Georgia ^c 2/4 * at Georgia Southern 2/7 * at Valdosta State 2/11 * at Georgia Tech 2/13 * Georgia C 2/16 * Georgia State ^c 2/22 # vs. Valdosta State 2/23 # at Georgia Southern 3/6 ^ vs. Florida State	W L L W W W W W W W W W W W W W W W W W	122-54 85-88 50-83 100-86 97-81 83-68 104-90 87-73 113-74 82-55 86-68 89-75 84-75	12/12 at Georgia 12/14 * at Georgia State 12/16 at Tennessee Tech 12/19 Florida P 12/29 # vs. West Virginia 12/30 # vs. North Carolina 12/31 # at Miami (Fla.) 5 South Carolina C 1/8 \$ vs. South Alabama 1/9 \$ at Mississippi 1/12 at Valdosta State 1/18 Auburn C 1/21 at Louisiana-Monroe	W L L 92 L W L W L W L W W L W	70-76 63-71 77-84 87-85 60-61 1-94 20T 67-68 50-56 72-49 50-61 59-57 47-67 73-71
11/10 11/13 * 11/15 11/17 11/21 11/25 11/28 12/2 12/4 * 12/8	at Tift at Georgia at Georgia Southern at Florida State at Shorter Montevallo ^c at Florida Clemson ^c Fort Valley State ^c Mississippi ^p	AIAW North) Champions Fontaine W W W U U W U W W W W W W	65-56 76-64 83-73 57-61 102-50 80-66 81-93 81-73 97-92	1/22 at Furman 1/23 at Clemson 1/28 at Mississippi 1/30 Florida State ^c 2/2 West Georgia ^c 2/4 * at Georgia Southern 2/7 * at Valdosta State 2/11 * at Georgia ^c 2/13 * Georgia ^c 2/16 * Georgia State ^c 2/22 # vs. Valdosta State 2/23 # at Georgia Southern 3/6 ^ vs. Florida State 3/7 ^ vs. South Alabama	W L L W W W W W W W W W W W W W W W W W	122-54 85-88 50-83 100-86 97-81 83-68 104-90 87-73 113-74 82-55 86-68 89-75 84-75 80-59	12/12 at Georgia 12/14 * at Georgia State 12/16 at Tennessee Tech 12/19 Florida P 12/29 # vs. West Virginia 12/30 # vs. North Carolina 12/31 # at Miami (Fla.) 5 South Carolina C 1/8 \$ vs. South Alabama 1/9 \$ at Mississippi 1/12 at Valdosta State 1/18 Auburn C 1/21 at Louisiana-Monroe 1/23 at Northwestern State	W L L 92 L W L W L W W 7	70-76 63-71 77-84 87-85 60-61 -94 20T 67-68 50-56 72-49 50-61 59-57 47-67 73-71 '9-77 0T
11/10 11/13 * 11/15 11/17 11/21 11/25 11/28 12/2 12/4 * 12/8 12/9	at Tift at Georgia at Georgia Southern at Florida State at Shorter Montevallo ^c at Florida Clemson ^c Fort Valley State ^c Mississippi ^p USC Upstate ^p	AIAW North) Champions Fontaine W W W W W U L W W W	65-56 76-64 83-73 57-61 102-50 80-66 81-93 81-73 97-92 81-54	1/22 at Furman 1/23 at Clemson 1/28 at Mississippi 1/30 Florida State ^c 2/2 West Georgia ^c 2/4 * at Georgia Southern 2/7 * at Valdosta State 2/11 * at Georgia ^c 2/13 * Georgia ^c 2/16 * Georgia State ^c 2/22 # vs. Valdosta State 2/23 # at Georgia Southern 3/6 ^ vs. Florida State 3/7 ^ vs. South Alabama 3/8 ^ vs. Georgia Southern	W L L W W W W W W W W W W W W W W W W W	122-54 85-88 50-83 100-86 97-81 83-68 104-90 87-73 113-74 82-55 86-68 89-75 84-75 80-59 75-57	12/12 at Georgia 12/14 * at Georgia State 12/16 at Tennessee Tech 12/19 Florida P 12/29 # vs. West Virginia 12/30 # vs. North Carolina 12/31 # at Miami (Fla.) 1/5 South Carolina C 1/8 \$ vs. South Alabama 1/9 \$ at Mississippi 1/12 at Valdosta State 1/18 Auburn C 1/21 at Louisiana-Monroe 1/23 at Northwestern State 1/25 * Georgia State P	W L L 92 L W L W W 7 W	70-76 63-71 77-84 87-85 60-61 -94 20T 67-68 50-56 72-49 50-61 59-57 47-67 73-71 9-77 0T 69-42
11/10 11/13 * 11/15 11/17 11/21 11/25 11/28 12/2 12/4 * 12/8 12/9 12/14	at Tift at Georgia at Tift at Georgia Southern at Florida State at Shorter Montevallo ^c at Florida Clemson ^c Fort Valley State ^c Mississippi ^p USC Upstate ^p Albany State ^p	AIAW North) Champions Fontaine W W W U L W W W U L	65-56 76-64 83-73 57-61 102-50 80-66 81-93 81-73 97-92 81-54 73-84	1/22 at Furman 1/23 at Clemson 1/28 at Mississippi 1/30 Florida State c 2/2 West Georgia c 2/4 * at Georgia Southern 2/7 * at Valdosta State 2/11 * at Georgia Tech 2/13 * Georgia C 2/16 * Georgia State c 2/22 # vs. Valdosta State 2/22 # vs. Valdosta State 2/23 # at Georgia Southern 3/6 ^ vs. Florida State 3/7 ^ vs. South Alabama 3/8 ^ vs. Georgia Southern 3/12 & Texas	W L L W W W W W W W W W W W W W W W W W	122-54 85-88 50-83 100-86 97-81 83-68 104-90 87-73 113-74 82-55 86-68 89-75 84-75 80-59	12/12 at Georgia 12/14 * at Georgia State 12/16 at Tennessee Tech 12/19 Florida P 12/29 # vs. West Virginia 12/30 # vs. North Carolina 12/31 # at Miami (Fla.) 1/5 South Carolina C 1/8 \$ vs. South Alabama 1/9 \$ at Mississippi 1/12 at Valdosta State 1/18 Auburn C 1/21 at Louisiana-Monroe 1/23 at Northwestern State 1/25 * Georgia State P 1/28 * at Georgia Southern	W L L 92 L W L W W T W T W L W T W T W T W T W T	70-76 63-71 77-84 87-85 60-61 1-94 20T 67-68 50-56 72-49 50-61 59-57 47-67 73-71 9-77 0T 69-42 57-60
11/10 11/13 * 11/15 11/17 11/21 11/25 11/28 12/2 12/4 * 12/8 12/9 12/14 1/3	at Tift at Georgia at Georgia Southern at Florida State at Shorter Montevallo ^c at Florida Clemson ^c Fort Valley State ^c Mississippi ^p USC Upstate ^p Albany State ^p at Valdosta State	AIAW North) Champions Fontaine W W W U U W U W W W W W W	65-56 76-64 83-73 57-61 102-50 80-66 81-93 81-73 97-92 81-54 73-84 80-79	1/22 at Furman 1/23 at Clemson 1/28 at Mississippi 1/30 Florida State c 2/2 West Georgia c 2/4 * at Georgia Southern 2/7 * at Valdosta State 2/11 * at Georgia Tech 2/13 * Georgia C 2/16 * Georgia State c 2/12 # vs. Valdosta State 2/22 # vs. Valdosta State 2/23 # at Georgia Southern 3/6 ^ vs. Florida State 3/7 ^ vs. South Alabama 3/8 ^ vs. Georgia Southern 3/12 & Texas * GAIAW game	W L L W W W W W W W W W W W W W W W W W	122-54 85-88 50-83 100-86 97-81 83-68 104-90 87-73 113-74 82-55 86-68 89-75 84-75 80-59 75-57	12/12 at Georgia 12/14 * at Georgia State 12/16 at Tennessee Tech 12/19 Florida P 12/29 # vs. West Virginia 12/30 # vs. North Carolina 12/31 # at Miami (Fla.) South Carolina c 1/8 \$ vs. South Alabama 1/9 \$ at Mississippi at Valdosta State 1/18 Auburn c 1/21 at Louisiana-Monroe at Northwestern State 1/25 * Georgia State P 1/28 * at Georgia Southern 1/30 Miss. Univ. for Women	W L L 92 L W L W W 7 W L W	70-76 63-71 77-84 87-85 60-61 1-94 20T 67-68 50-56 72-49 50-61 59-57 47-67 73-71 '9-77 0T 69-42 57-60 73-42
11/10 11/13 * 11/15 11/17 11/25 11/28 12/2 12/4 * 12/8 12/9 12/14 1/3 1/6	at Tift at Georgia at Georgia Southern at Florida State at Shorter Montevallo ^c at Florida Clemson ^c Fort Valley State ^c Mississippi ^p USC Upstate ^p Albany State ^p at Valdosta State Memphis ^c	AIAW North) Champions Fontaine W W W U L W W W U L	65-56 76-64 83-73 57-61 102-50 80-66 81-93 81-73 97-92 81-54 73-84 80-79 73-85	1/22 at Furman 1/23 at Clemson 1/28 at Mississippi 1/30 Florida State c 2/2 West Georgia c 2/4 * at Georgia Southern 2/7 * at Valdosta State 2/11 * at Georgia Tech 2/13 * Georgia C 2/16 * Georgia State c 2/12 # vs. Valdosta State 2/22 # vs. Valdosta State 2/23 # at Georgia Southern 3/6 ^ vs. Florida State 3/7 ^ vs. South Alabama 3/8 ^ vs. Georgia Southern 3/12 & Texas * GAIAW game ! Lady Chocs Invitational (Clinton, I	W L L W W W W W W W W W W U W U U L	122-54 85-88 50-83 100-86 97-81 83-68 104-90 87-73 113-74 82-55 86-68 89-75 84-75 80-59 75-57	12/12 at Georgia 12/14 * at Georgia State 12/16 at Tennessee Tech 12/19 Florida 12/29 # vs. West Virginia 12/30 # vs. North Carolina 12/31 # at Miami (Fla.) 1/5 South Carolina 1/8 \$ vs. South Alabama 1/9 \$ at Mississippi 1/12 at Valdosta State 1/18 Auburn 1/21 at Louisiana-Monroe 1/23 at Georgia State 1/25 * Georgia State 1/28 * at Georgia Southern 1/30 Miss. Univ. for Women 1/31 at Georgia Tech	W L L 92 L W L W W T W T W L W T W T W T W T W T	70-76 63-71 77-84 87-85 60-61 -94 20T 67-68 50-56 72-49 50-61 59-57 47-67 73-71 '9-77 0T 69-42 57-60 73-42 69-47
11/10 11/13 * 11/15 11/17 11/25 11/28 12/2 12/4 * 12/8 12/9 12/14 1/3 1/6 1/11 *	at Tift at Georgia Southern at Florida State at Shorter Montevallo ^c at Florida Clemson ^c Fort Valley State ^c Mississippi ^p USC Upstate ^p Albany State at Valdosta State Memphis ^c at Georgia State	AIAW North) Champions Fontaine W W W W L W W W W U L W W W U L W W W L W W W W	65-56 76-64 83-73 57-61 102-50 80-66 81-93 81-73 97-92 81-54 73-84 80-79 73-85 70-84	1/22 at Furman 1/23 at Clemson 1/28 at Mississippi 1/30 Florida State ^c 2/2 West Georgia ^c 2/4 * at Georgia Southern 2/7 * at Valdosta State 2/11 * at Georgia Tech 2/13 * Georgia ^c 2/16 * Georgia State ^c 2/22 # vs. Valdosta State 2/23 # at Georgia Southern 3/6 ^ vs. Florida State 3/7 ^ vs. South Alabama 3/8 ^ vs. Georgia Southern 3/12 & Texas * GAIAW game ! Lady Chocs Invitational (Clinton, I) \$ Carolina Christmas Classic (Chap	W L W W W W W W W W W W L	122-54 85-88 50-83 100-86 97-81 83-68 104-90 87-73 113-74 82-55 86-68 89-75 84-75 80-59 75-57	12/12 at Georgia 12/14 * at Georgia State 12/16 at Tennessee Tech 12/19 Florida P 12/29 # vs. West Virginia 12/30 # vs. North Carolina 12/31 # at Miami (Fla.) South Carolina c 1/8 \$ vs. South Alabama 1/9 \$ at Mississippi at Valdosta State 1/18 Auburn c 1/21 at Louisiana-Monroe at Northwestern State 1/25 * Georgia State P 1/28 * at Georgia Southern 1/30 Miss. Univ. for Women 1/30 at Florida	W L L 92 L W L W W 7 W L W W L W W L W W L W W L W W L W W L W W L W W L W W L W W L W W L W W W L W W W L W W W L W W W L W W W W L W W W L W W W W L W W W W L W W W W L W W W W L W	70-76 63-71 77-84 87-85 60-61 1-94 20T 67-68 50-56 72-49 50-61 59-57 47-67 73-71 19-77 0T 69-42 57-60 73-42 69-47 62-75
11/10 11/13 * 11/15 11/17 11/25 11/28 12/2 12/4 * 12/8 12/9 12/14 1/3 1/6 1/11 * 1/13	at Tift at Georgia at Georgia Southern at Florida State at Shorter Montevallo ^c at Florida Clemson ^c Fort Valley State ^c Mississippi ^p USC Upstate ^p Albany State ^p at Valdosta State Memphis ^c at Georgia State Stetson ^c	AIAW North) Champions Fontaine W W W W U W W W W U W W W W W W W W W	65-56 76-64 83-73 57-61 102-50 80-66 81-93 81-73 97-92 81-54 73-84 80-79 73-85 70-84 75-48	1/22 at Furman 1/23 at Clemson 1/28 at Mississippi 1/30 Florida State ^c 2/2 West Georgia ^c 2/4 at Georgia Southern 2/7 at Valdosta State 2/11 at Georgia Tech 2/13 Georgia ^c 2/16 Georgia State ^c 2/16 Georgia State ^c 2/22 ws. Valdosta State 2/23 at Georgia Southern 3/6 vs. Florida State 3/7 vs. South Alabama 3/8 vs. Georgia Southern 3/12 Texas GAIAW game ! Lady Chocs Invitational (Clinton, I) \$ Carolina Christmas Classic (Chap	W L W W W W W W W W W W L	122-54 85-88 50-83 100-86 97-81 83-68 104-90 87-73 113-74 82-55 86-68 89-75 84-75 80-59 75-57	12/12 at Georgia 12/14 * at Georgia State 12/16 at Tennessee Tech 12/19 Florida P 12/29 # vs. West Virginia 12/30 # vs. North Carolina 12/31 # at Miami (Fla.) South Carolina c 1/8 \$ vs. South Alabama 1/9 \$ at Mississippi at Valdosta State 1/18 Auburn c 1/12 at Louisiana-Monroe at Northwestern State 1/25 * Georgia State P 1/28 * at Georgia Southern 1/30 Miss. Univ. for Women 2/3 at Florida 2/10 * Georgia Southern c	W L L 92 L W L W W 7 W L W W W W W W W W W W W W	70-76 63-71 77-84 87-85 60-61 1-94 20T 67-68 50-56 72-49 50-61 59-57 47-67 73-71 19-77 0T 69-42 57-60 73-42 69-47 62-75 69-64
11/10 11/13 * 11/15 11/17 11/25 11/28 12/2 12/4 * 12/8 12/9 12/14 1/3 1/6 1/11 *	at Tift at Georgia Southern at Florida State at Shorter Montevallo ^c at Florida Clemson ^c Fort Valley State ^c Mississippi ^p USC Upstate ^p Albany State at Valdosta State Memphis ^c at Georgia State	AIAW North) Champions Fontaine W W W W L W W W W U L W W W U L W W W L W W W W	65-56 76-64 83-73 57-61 102-50 80-66 81-93 81-73 97-92 81-54 73-84 80-79 73-85 70-84	1/22 at Furman 1/23 at Clemson 1/28 at Mississippi 1/30 Florida State ^c 2/2 West Georgia ^c 2/4 * at Georgia Southern 2/7 * at Valdosta State 2/11 * at Georgia Tech 2/13 * Georgia ^c 2/16 * Georgia State ^c 2/22 # vs. Valdosta State 2/23 # at Georgia Southern 3/6 ^ vs. Florida State 3/7 ^ vs. South Alabama 3/8 ^ vs. Georgia Southern 3/12 & Texas * GAIAW game ! Lady Chocs Invitational (Clinton, I) \$ Carolina Christmas Classic (Chap	W L W W W W W W W W W W L	122-54 85-88 50-83 100-86 97-81 83-68 104-90 87-73 113-74 82-55 86-68 89-75 84-75 80-59 75-57	12/12 at Georgia 12/14 * at Georgia State 12/16 at Tennessee Tech 12/19 Florida P 12/29 # vs. West Virginia 12/30 # vs. North Carolina 12/31 # at Miami (Fla.) South Carolina c 1/8 \$ vs. South Alabama 1/9 \$ at Mississippi at Valdosta State 1/18 Auburn c 1/21 at Louisiana-Monroe at Northwestern State 1/25 * Georgia State P 1/28 * at Georgia Southern 1/30 Miss. Univ. for Women 1/30 at Florida	W L L 92 L W L W W 7 W L W W L W W L W W L W W L W W L W W L W W L W W L W W L W W L W W L W W W L W W W L W W W L W W W L W W W W L W W W L W W W W L W W W W L W W W W L W W W W L W	70-76 63-71 77-84 87-85 60-61 1-94 20T 67-68 50-56 72-49 50-61 59-57 47-67 73-71 19-77 0T 69-42 57-60 73-42 69-47 62-75

								-
2/17 ETSU ^c	W	47-39	1/30 at Georgia	L	57-78	1/4 Alabama State ^p V	V 81	1-75
2/20 Valdosta State ^c	W	68-67	2/3 ^ vs. Berry	W	52-46	1/6 Marshall ^p		1-95
3/10 ! vs. Miss. Valley State	" 1	68-70	2/4 ^ at Chattanooga		50-61	1/8 at Bethune-Cookman		106
* GAIAW game	L	00-70	2/9 UAB	W	96-72	1/9 * at Stetson		114
	I C-LI FI	. 1						
# Hurricane New Year's Classic (C	oral bables, Fla	1.)	2/15 at Georgia State	W	65-61	, ,		2-87
\$ Dial Classic (Oxford, Miss.)			2/18 Cleveland State	W	69-62	1/21 Chattanooga		5-78
! AIAW Region III Tournament (Tall	ahassee, Fla.)		2/20 ETSU	W	78-68	1/27 * Georgia State ^p	L 78-	103
			2/25 South Alabama	L	51-54	1/29 * at Florida A&M	L 64	4-79
1982-83 (15	5-12)		3/1 at Georgia Southern		66-69	2/1 * at Georgia Southern	L 93	3-97
Head Coach: E			# Lady Jaguar Invitational (Mobile,	Δla)	55 57	2/6 * at UCF		1-91
at Fort Valley State	W	81-72	\$ Masonic Classic (Coral Gables, Fl			2/8 * at Georgia State		1-82
	۷۷			u.,				
11/24 at ETSU	L	58-68	% Duval Classic (Tallahassee, Fla.)	,		l '.		7-66
11/29 at Auburn	L	68-86	^ UTC Tournament (Chattanooga, Te	nn.J		2/13 at Georgia		105
12/1 Florida A&M ^c	W	93-78				• • •		4-84
12/3 \$ vs. Mississippi College	e L	95-104 OT	1984-85 (24	-7)			V 75	5-74
12/4 \$ vs. Alcorn State	W	96-65	Division II Fina	l Four		2/20 * Georgia Southern ^p	L 91-	111
12/7 at Georgia State	W	103-85	Head Coach: Ed	Nixon		2/22 at Virginia Tech	L 67	7-98
12/10 # vs. Mississippi College		97-90	11/26 at Stetson	W	85-61	ľ		3-89
12/11 # at Southern Miss	, ,,	90-101	11/28 at UCF	" 1	83-97	2/27 at Alabama State	L 65-	
_	\/\			\/\		I		3-94
	W	72-70		W	95-68			1-94
12/15 Carson-Newman ^c	W	101-84	12/3 at Shorter	W	113-81	* New South Women's Athletic Conference	game	
12/19 at South Alabama	L	73-82	12/5 at ETSU	W	84-69	# Sunshine Classic (Orlando, Fla.)		
1/8 Northwestern State ^c	W	76-75	12/7 \$ vs. Vanderbilt	L	76-97	! NSWAC Tournament (Tallahassee, Fla.)		
1/11 Georgia ^c	L	66-80	12/8 \$ vs. UNC Asheville	W	114-96			
1/15 Georgia Southern ^c	W	71-69	12/11 at Auburn	L	57-86	1986-87 (3-24, 1-9 NSW <i>A</i>	(C)	
1/19 at Valdosta State	1	68-94	12/14 at Winthrop	W	103-90	Head Coach: Ed Nixon		
1/21 ^ at South Carolina	Ī	70-92	12/15 at Charlotte	L	59-77	12/3 at Charleston Southern	L 71	1-78
	L I	67-71		_	81-55			9-70
	L			W				
1/26 Mississippi ^c	L	64-66	1/4 at Fort Valley State	W	90-62	12/11 at Appalachian State		4-69
2/1 at Albany State	W	71-65	1/9 at Jacksonville State	W	102-61	12/13 \$ at Marshall	L 70-	
2/3 Valdosta State ^c	W	79-73	1/14 Georgia ^p	L	78-94	12/14 \$ vs. Towson	L 54	4-78
2/9 at Georgia Southern	L	73-74	1/18 % vs. UCF	W	96-64	12/19 at Chattanooga	L 60)-74
2/12 Georgia Tech ^P	W	71-67	1/19 % at UAB	1	93-94 OT	1/3 Augusta State ^c	1 64	4-66
2/17 Fort Valley State ^c	W	70-62	1/23 at Albany State	W	74-64	1/5 at North Georgia		3-71
2/19 Albany State ^c	W	92-72	1/25 Florida Southern ^p	W	98-76	1/9 * Florida A&M P		5-81
•								
2/21 Georgia State ^c	W .	72-64	1/30 UAB ^c	W	93-74	.,	V 109	
2/26 at Georgia	L	66-78 OT	2/1 ^ vs. Valdosta State	W	86-79	1/17 * Georgia Southern P		5-86
\$ Dial Classic (Oxford, Miss.)			2/2 ^ vs. Berry	W	78-68	1/19 * at Florida A&M		9-94
# Lady Eagle Classic (Hattiesburg	, Miss.)		2/6 Jacksonville State ^p	W	88-58	1/24 at Florida International	L 74	4-99
^ Carolina/Nike Classic (Columbia	, S.C.)		2/7 Fort Valley State ^c	W	85-65	1/26 * Stetson ^c	L 65	5-95
			2/9 at Clark College	W	80-71	1/28 * at Georgia State	L 91-	111
1983-84 (14	(-17)		2/11 Chattanooga P	W	113-84	1/31 Chattanooga ^P		115
Head Coach: E			2/21 Albany State ^c	W	82-63	2/2 at UAB		3-73
_		59-63	2/23 Clark College ^c	W	95-93	2/4 Georgia ^p		1-88
•	L I	60-66	ľ			,		1-00 5-92
	L			W	104-75			
12/3 Louisiana-Monroe	L	82-94	3/12 ! at North Alabama	W	90-86 OT	2/8 * Georgia State [™]		3-95
12/5 at Louisiana State	L	57-88	3/17 \$ at Quinnipiac	W	86-76	2/13 * at UCF		5-89
12/6 # vs. Tulane	W	79-67	3/21 # vs. Central Missouri	L	79-82	2/14 * at Stetson		7-97
12/7 # at South Alabama	L	78-84	\$ Rotary Classic (Jefferson City, Ter	ın.)		2/16 Virginia Tech ^P	L 84-	-117
12/10 at Mississippi	L	39-70	% UAB Diet Coke Classic (Birmingh			2/21 Albany State ^c		J-99
12/12 at UAB	W	71-67	^ UTC/The Leader Classic (Chattano			2/23 Auburn ^p		103
12/14 Auburn	" 1	46-58	! NCAA South Region Championship		la Ì	2/25 * at Georgia Southern		4-94
	L I	60-63			la.)			
	L		\$ NCAA Quarterfinals (Hamden, Con				L 40	5-71
12/17 at Tennessee Tech	L	54-64	# NCAA Division II Final Four (Springf	ield, Mass.J		* NSWAC game		
12/19 at Stetson	W	75-47				\$ Lady Herd Classic (Huntington, W. Va.)		
1/2 \$ vs. Eastern Kentucky	L	41-50	1985-86 (7-21, 3-7	NSWAC)		! NSWAC Tournament (Statesboro, Ga.)		
1/3 \$ vs. Kansas	L	66-72	Head Coach: Ed	Nixon				
1/4 \$ vs. Florida Internation	al L	68-71	11/23 Georgia College ^c	L	83-103	1987-88 (4-22, 2-10 NSW	AC)	
1/5 \$ vs. St. Francis (Ill.)	W	58-38	11/29 # vs. North Carolina	Ī	61-121	Head Coach: Ed Nixon	•	
1/9 Charlotte	W	79-59	11/30 # vs. Virginia	ı	52-93	12/1 UAB ^c	l E0	9-90
	W	78-73	ı	L I	65-85		L 53-	
	۷۷			L				
1/14 % at Florida State	L	57-66	12/11 at Auburn	L	50-101	12/8 at Charleston Southern		2-68
1/18 Stetson	W	72-48	12/13 * Florida A&M ^P	W	75-71	12/10 at Augusta State		3-66
1/26 Georgia Southern	W	65-52	12/17 at Miami (Fla.)	L	57-71	12/17 # at South Florida		5-95
1/28 Georgia State	W	73-67	12/19 at Florida International	L	46-71	12/18 # vs. Wake Forest	L 40)-97
-			I			I		

12/20 * at Florida Internatio	nal L	53-81	12/9 at Austin Peay	L	67-85	11/23	at Tennessee State	L	56-63
12/21 at Miami	L	62-93	12/11 at Augusta State	L	50-59	11/27	at South Florida	L	64-73
1/2 Campbell ^c	L	68-82	12/13 Georgia Tech ^c	L	52-87		vs. Marist	W	79-64
1/4 Appalachian State P	L	65-88	12/21 Central Michigan P	L	64-71		at UCF	W	82-64
1/7 * at UCF	L	58-81	1/2 Campbell P	W	63-53	12/6	at Georgia	L	69-99
1/9 * at Stetson	Ī	48-75	1/6 * at Georgia State	W	71-53	12/14	at College of Charleston	Ī	53-70
1/14 Charleston Southerr	c į	73-76	1/11 Augusta State P	W	54-52	12/31	Marshall P	W	71-56
1/16 * Florida A&M ^c	Ī	51-93	1/13 * at Georgia Southern		64-89	1/3 \$	vs. ETSU	W	92-65
1/20 * Florida International	P I	62-82	1/15 * at Florida A&M	ī	65-72		at Coastal Carolina	W	81-52
1/23 Augusta State ^P	W	62-54	1/20 * Stetson P	ī	70-73	1/6	Campbell P	W	60-51
1/25 at Albany State	" L	48-61	1/22 * UCF P	W	77-73	1/9 *	at Georgia Southern	W	78-73
1/28 Converse ^c	W	90-80	1/29 * Florida International P	VV I	71-80	1/11 *	at Florida A&M	W	78-66
	VV	70-00	1	L	71-60 52-65	1/16 *	Stetson ^C		76-60 76-50
	L	72-00 49-73		L	52-65 71-82	1/10		W W	70-50 73-53
	L W			L			Coppin State P	W	
2/6 * at Georgia State 2/13 * IICE ^C	W	98-94 OT	2/0 0000000	L	68-90	1/20 *	at Southeastern Louisiana	L L	71-82
2/10 001	W	74-72	2/7 at Georgia Tech	L	66-83	1/25 *	Florida International P	W	76-72 OT
2/10 3(6(30))	L	55-74	2/10 * Florida A&M P	L	69-70	1/27 *	at Georgia State	W	65-55
2/27 * at Georgia Southern	L	50-90	2/12 * Georgia Southern P	L.	55-92	2/1 *	Southeastern Louisiana P	W	68-66
2/29 * at Florida A&M	L	(for.) 0-2	2/15 Austin Peay ^c	. L	54-56	2/3	Florida Atlantic P	W	92-55
3/3 ! vs. Florida A&M	L	76-98	2/16 at Florida Internationa	L	74-82	2/6 *	Florida A&M P	W	88-59
* NSWAC game			2/17 at Miami	L	62-84	2/8 *	Georgia Southern ^P	W	93-71
# South Florida Holiday Classic			2/24 Georgia State	L	48-57	2/15 *	at Stetson	W	83-58
! NSWAC Tournament (DeLand, F	la.)		3/1 ! Georgia Southern	. L	75-86	2/17	College of Charleston P	W	80-59
			\$ Orlando Sunshine Classic (Orlan			2/20 *	at Florida International	L	50-71
1988-89 (13-15,			# Ole Miss Tournament (Oxford, M	iss.)		2/22	at Florida Atlantic	L	85-86
Head Coach:	Ed Nixon		*NSWAC Game			2/29 *	Georgia State ^c	W	83-64
11/25 # vs. Mississippi	L	56-97	! NSWAC Tournament (Miami, Fla.)			3/5 !	vs. Florida A&M	W	76-60
11/26 # vs. Princeton	L	71-78				3/6 !	at Georgia Southern	L	77-87
11/29 at Augusta State	W	70-66	1990-91 (18-9, 10	-2 NSWAC)		* Trans Am	erica Athletic Conference ç	jame	
12/1 at Furman	L	74-76	NSWAC Regular Seas	on Champion	IS	# UCF Thar	nksgiving Tournament (Orla	ndo, Fla.)	
12/6 at Campbell	L	58-66	Head Coach: Le	a Henry			arolina Invitational (Conwa		
12/8 at Charleston Southe	n W	118-78	11/23 at Old Dominion	W	74-71		nament (Statesboro, Ga.)		
				V V	/4-/1	. IAAC IUUI			
	W	62-60	11/26 Tennessee State P	W	73-70 OT	. IAAO IOUI			
12/10 at Albany State 12/16 * at Florida Internation		62-60 63-72	11/26 Tennessee State P 12/1 South Alabama P			. IAAO IOUI		TAAC)	
12/10 at Albany State			12/1 South Alabama P	W	73-70 OT	. IAAO IOUI	1992-93 (11-18, 4-8 Head Coach: Lea H		
12/10 at Albany State 12/16 * at Florida Internation 1/7 * at Stetson	al L	63-72 91-88	12/1 South Alabama ^p 12/4 at Augusta State	W W	73-70 OT 95-81		1992-93 (11-18, 4-8		71-53
12/10 at Albany State 12/16 * at Florida Internation 1/7 * at Stetson 1/9 * at UCF	al L W L	63-72 91-88 82-92	12/1 South Alabama ^p 12/4 at Augusta State 12/8 at Chattanooga	W W	73-70 OT 95-81 65-64 61-73	12/4 #	1992-93 (11-18, 4-8 Head Coach: Lea H vs. Boston Univ.	lenry	71-53 59-82
12/10 at Albany State 12/16 * at Florida Internation 1/7 * at Stetson 1/9 * at UCF 1/14 * Florida A&M C	al L W L W	63-72 91-88 82-92 93-92	12/1 South Alabama ^p 12/4 at Augusta State 12/8 at Chattanooga 12/17 at Campbell	W W W	73-70 OT 95-81 65-64 61-73 65-66	12/4 # 12/5 #	1992-93 (11-18, 4-8 Head Coach: Lea H vs. Boston Univ. at Georgia Tech	lenry W	59-82
12/10 at Albany State 12/16 * at Florida Internation 1/7 * at Stetson 1/9 * at UCF 1/14 * Florida A&M ^c 1/16 * Georgia Southern ^p	al L W L	63-72 91-88 82-92 93-92 88-75	12/1 South Alabama P 12/4 at Augusta State 12/8 at Chattanooga 12/17 at Campbell 12/20 \$ at Furman	W W W L L	73-70 OT 95-81 65-64 61-73 65-66 67-60	12/4 # 12/5 # 12/12	1992-93 (11-18, 4-8 Head Coach: Lea H vs. Boston Univ. at Georgia Tech Coastal Carolina ^c	lenry W L	59-82 68-46
12/10 at Albany State 12/16 * at Florida Internation 1/7 * at Stetson 1/9 * at UCF 1/14 * Florida A&M ^c 1/16 * Georgia Southern ^p 1/18 Chattanooga ^p	al L W L W W	63-72 91-88 82-92 93-92 88-75 104-105	12/1 South Alabama P 12/4 at Augusta State 12/8 at Chattanooga 12/17 at Campbell 12/20 \$ at Furman 12/21 \$ vs. Campbell	W W W L	73-70 OT 95-81 65-64 61-73 65-66 67-60 66-63	12/4 # 12/5 # 12/12 12/19 \$	1992-93 (11-18, 4-8 Head Coach: Lea H vs. Boston Univ. at Georgia Tech Coastal Carolina ^c vs. Oklahoma	lenry W L	59-82 68-46 60-69
12/10 at Albany State 12/16 * at Florida Internation 1/7 * at Stetson 1/9 * at UCF 1/14 * Florida A&M ^c 1/16 * Georgia Southern ^p 1/18 Chattanooga ^p 1/21 * UCF ^p	al L W L W	63-72 91-88 82-92 93-92 88-75 104-105 85-70	12/1 South Alabama P 12/4 at Augusta State 12/8 at Chattanooga 12/17 at Campbell 12/20 \$ at Furman 12/21 \$ vs. Campbell 1/3 Kansas State P	W W W L W	73-70 OT 95-81 65-64 61-73 65-66 67-60 66-63 57-60	12/4 # 12/5 # 12/12 12/19 \$ 12/20 \$	1992-93 (11-18, 4-8 Head Coach: Lea H vs. Boston Univ. at Georgia Tech Coastal Carolina ^c vs. Oklahoma vs. Southern	lenry W L	59-82 68-46 60-69 64-72
12/10 at Albany State 12/16 * at Florida Internation 1/7 * at Stetson 1/9 * at UCF 1/14 * Florida A&M ^C 1/16 * Georgia Southern ^P 1/18 Chattanooga ^P 1/21 * UCF 1/23 * Stetson ^P	al L W L W W	63-72 91-88 82-92 93-92 88-75 104-105 85-70 81-91	12/1 South Alabama P 12/4 at Augusta State 12/8 at Chattanooga 12/17 at Campbell 12/20 \$ at Furman 12/21 \$ vs. Campbell 1/3 Kansas State P 1/5 * Georgia State C	W W W L L	73-70 OT 95-81 65-64 61-73 65-66 67-60 66-63 57-60 80-46	12/4 # 12/5 # 12/12 12/19 \$ 12/20 \$ 12/30	1992-93 (11-18, 4-8 Head Coach: Lea H vs. Boston Univ. at Georgia Tech Coastal Carolina ^C vs. Oklahoma vs. Southern Tennessee State ^P	lenry W L	59-82 68-46 60-69 64-72 73-84
12/10 at Albany State 12/16 * at Florida Internation 1/7 * at Stetson 1/9 * at UCF 1/14 * Florida A&M C 1/16 * Georgia Southern P 1/18 Chattanooga P 1/21 * UCF P 1/23 * Stetson P 1/25 at Georgia Tech	al L W L W W L W	63-72 91-88 82-92 93-92 88-75 104-105 85-70 81-91 70-89	12/1 South Alabama P 12/4 at Augusta State 12/8 at Chattanooga 12/17 at Campbell 12/20 \$ at Furman 12/21 \$ vs. Campbell 1/3 Kansas State P 1/5 * Georgia State C 1/10 * Florida A&M P	W W W L W W	73-70 OT 95-81 65-64 61-73 65-66 67-60 66-63 57-60 80-46 70-73	12/4 # 12/5 # 12/12 12/19 \$ 12/20 \$ 12/30 1/2 ^	1992-93 (11-18, 4-8 Head Coach: Lea H vs. Boston Univ. at Georgia Tech Coastal Carolina ^C vs. Oklahoma vs. Southern Tennessee State ^P vs. Charlotte	lenry W L W L L L	59-82 68-46 60-69 64-72 73-84 57-75
12/10 at Albany State 12/16 * at Florida Internation 1/7 * at Stetson 1/9 * at UCF 1/14 * Florida A&M ^C 1/16 * Georgia Southern ^P 1/18 Chattanooga ^P 1/21 * UCF ^P 1/23 * Stetson ^P 1/25 at Georgia Tech 1/30 * Georgia State ^P	al L W L W W	63-72 91-88 82-92 93-92 88-75 104-105 85-70 81-91 70-89 69-44	12/1 South Alabama P 12/4 at Augusta State 12/8 at Chattanooga 12/17 at Campbell 12/20 \$ at Furman 12/21 \$ vs. Campbell 1/3 Kansas State P 1/15 * Georgia State C 1/10 * Florida A&M P 1/12 * Georgia Southern P	W W W L W W L	73-70 OT 95-81 65-64 61-73 65-66 67-60 66-63 57-60 80-46 70-73 83-76	12/4 # 12/5 # 12/12 12/19 \$ 12/20 \$ 12/30 1/2 ^ 1/3 ^	1992-93 (11-18, 4-8 Head Coach: Lea H vs. Boston Univ. at Georgia Tech Coastal Carolina ^c vs. Oklahoma vs. Southern Tennessee State ^p vs. Charlotte vs. Alabama State	lenry W L	59-82 68-46 60-69 64-72 73-84 57-75 77-60
12/10 at Albany State 12/16 * at Florida Internation 1/7 * at Stetson 1/9 * at UCF 1/14 * Florida A&M C 1/16 * Georgia Southern P 1/18 Chattanooga P 1/21 * UCF P 1/23 * Stetson P 1/25 at Georgia Tech 1/30 * Georgia State P 2/2 Miami P	al L W W W L W L W	63-72 91-88 82-92 93-92 88-75 104-105 85-70 81-91 70-89 69-44 47-75	12/1 South Alabama P 12/4 at Augusta State 12/8 at Chattanooga 12/17 at Campbell 12/20 \$ at Furman 12/21 \$ vs. Campbell 1/3 Kansas State P 1/15 * Georgia State C 1/10 * Florida A&M P 1/12 * Georgia Southern P 1/19 * at Stetson	W W W L W W L W	73-70 OT 95-81 65-64 61-73 65-66 67-60 66-63 57-60 80-46 70-73 83-76 102-64	12/4 # 12/5 # 12/12 12/19 \$ 12/20 \$ 12/30 1/2 ^ 1/3 ^ 1/7 *	1992-93 (11-18, 4-8 Head Coach: Lea H vs. Boston Univ. at Georgia Tech Coastal Carolina ^c vs. Oklahoma vs. Southern Tennessee State ^p vs. Charlotte vs. Alabama State Georgia State ^c	lenry W W W L L L W	59-82 68-46 60-69 64-72 73-84 57-75 77-60 53-56
12/10 at Albany State 12/16 * at Florida Internation 1/7 * at Stetson 1/9 * at UCF 1/14 * Florida A&M ^C 1/16 * Georgia Southern ^P 1/18 Chattanooga ^P 1/21 * UCF ^P 1/23 * Stetson ^P 1/25 at Georgia Tech 1/30 * Georgia State ^P 2/2 Miami ^P 2/4 at Converse	al L W L W W L W L W U W U W W	63-72 91-88 82-92 93-92 88-75 104-105 85-70 81-91 70-89 69-44 47-75 74-71	12/1 South Alabama P 12/4 at Augusta State 12/8 at Chattanooga 12/17 at Campbell 12/20 \$ at Furman 12/21 \$ vs. Campbell 1/3 Kansas State P 1/15 * Georgia State C 1/10 * Florida A&M P 1/12 * Georgia Southern P 1/19 * at Stetson 1/22 Augusta State P	W W W L W W L W	73-70 OT 95-81 65-64 61-73 65-66 67-60 80-46 70-73 83-76 102-64 83-64	12/4 # 12/5 # 12/12 12/19 \$ 12/20 \$ 12/30 1/2 ^ 1/3 ^ 1/7 * 1/9 *	1992-93 (11-18, 4-8 Head Coach: Lea H vs. Boston Univ. at Georgia Tech Coastal Carolina ^c vs. Oklahoma vs. Southern Tennessee State ^p vs. Charlotte vs. Alabama State Georgia State ^c College of Charleston ^c	lenry W L W L L L	59-82 68-46 60-69 64-72 73-84 57-75 77-60 53-56 67-65
12/10 at Albany State 12/16 * at Florida Internation 1/7 * at Stetson 1/9 * at UCF 1/14 * Florida A&M ^C 1/16 * Georgia Southern ^P 1/18 Chattanooga ^P 1/21 * UCF ^P 1/23 * Stetson ^P 1/25 at Georgia Tech 1/30 * Georgia State ^P 2/2 Miami ^P 2/4 at Converse 2/6 Augusta State ^C	al L W W W L W L W	63-72 91-88 82-92 93-92 88-75 104-105 85-70 81-91 70-89 69-44 47-75 74-71 73-55	12/1 South Alabama P 12/4 at Augusta State 12/8 at Chattanooga 12/17 at Campbell 12/20 \$ at Furman 12/21 \$ vs. Campbell 1/3 Kansas State P 1/10 * Florida A&M P 1/12 * Georgia Southern P 1/19 * at Stetson 1/22 Augusta State P 1/24 * at Florida Internationa	W W W L W W L W W	73-70 OT 95-81 65-64 61-73 65-66 67-60 80-46 70-73 83-76 102-64 83-64 57-69	12/4 # 12/5 # 12/12 12/19 \$ 12/20 \$ 12/30 1/2 ^ 1/3 ^ 1/7 * 1/9 * 1/14 *	1992-93 (11-18, 4-8 Head Coach: Lea H vs. Boston Univ. at Georgia Tech Coastal Carolina c vs. Oklahoma vs. Southern Tennessee State P vs. Charlotte vs. Alabama State Georgia State c College of Charleston c at Southeastern Louisiana	lenry W L L L L L W L W L W L W L W L W L L W L	59-82 68-46 60-69 64-72 73-84 57-75 77-60 53-56 67-65 61-69
12/10 at Albany State 12/16 * at Florida Internation 1/7 * at Stetson 1/9 * at UCF 1/14 * Florida A&M ^c 1/16 * Georgia Southern ^p 1/18 Chattanooga ^p 1/21 * UCF ^p 1/23 * Stetson ^p 1/25 at Georgia Tech 1/30 * Georgia State ^p 2/2 Miami ^p 2/4 at Converse 2/6 Augusta State ^c 2/11 * at Florida A&M	al L W L W W L W L W L W L W L W L W L W L	63-72 91-88 82-92 93-92 88-75 104-105 85-70 81-91 70-89 69-44 47-75 74-71 73-55 60-83	12/1 South Alabama P 12/4 at Augusta State 12/8 at Chattanooga 12/17 at Campbell 12/20 \$ at Furman 12/21 \$ vs. Campbell 1/3 Kansas State P 1/10 * Florida A&M P 1/12 * Georgia Southern P 1/19 * at Stetson 1/22 Augusta State P 1/24 * at Florida Internationa 1/26 * at Miami	W W W L W W L W W W	73-70 OT 95-81 65-64 61-73 65-66 67-60 80-46 70-73 83-76 102-64 83-64 57-69 86-83 OT	12/4 # 12/5 # 12/12 12/19 \$ 12/20 \$ 12/30 1/2 ^ 1/3 ^ 1/7 * 1/9 * 1/14 * 1/16 *	1992-93 (11-18, 4-8 Head Coach: Lea H vs. Boston Univ. at Georgia Tech Coastal Carolina ^c vs. Oklahoma vs. Southern Tennessee State ^p vs. Charlotte vs. Alabama State Georgia State ^c College of Charleston ^c at Southeastern Louisiana at UCF	lenry W W W L L L W	59-82 68-46 60-69 64-72 73-84 57-75 77-60 53-56 67-65 61-69 61-60
12/10 at Albany State 12/16 * at Florida Internation 1/7 * at Stetson 1/9 * at UCF 1/14 * Florida A&M c 1/16 * Georgia Southern P 1/18 Chattanooga P 1/21 * UCF P 1/23 * Stetson P 1/25 at Georgia Tech 1/30 * Georgia State P 2/2 Miami P 2/4 at Converse 2/6 Augusta State c 2/11 * at Florida A&M 2/13 * at Georgia Southern	al L W L W W L W L W U W U W W	63-72 91-88 82-92 93-92 88-75 104-105 85-70 81-91 70-89 69-44 47-75 74-71 73-55 60-83 73-63	12/1 South Alabama P 12/4 at Augusta State 12/8 at Chattanooga 12/17 at Campbell 12/20 \$ at Furman 12/21 \$ vs. Campbell 1/3 Kansas State P 1/10 * Florida A&M P 1/12 * Georgia Southern P 1/19 * at Stetson 1/22 Augusta State P 1/24 * at Florida Internationa 1/26 * at Miami 1/28 at Florida	W W W L W W L W W W	73-70 OT 95-81 65-64 61-73 65-66 67-60 80-46 70-73 83-76 102-64 83-64 57-69 86-83 OT 61-72	12/4 # 12/5 # 12/12 12/19 \$ 12/20 \$ 12/30 1/2 ^ 1/3 ^ 1/7 * 1/9 * 1/14 * 1/16 *	1992-93 (11-18, 4-8 Head Coach: Lea H vs. Boston Univ. at Georgia Tech Coastal Carolina ^c vs. Oklahoma vs. Southern Tennessee State ^p vs. Charlotte vs. Alabama State Georgia State ^c College of Charleston ^c at Southeastern Louisiana at UCF at Georgia Southern	lenry W L L L L L W L W L W L W L W L W L L W L	59-82 68-46 60-69 64-72 73-84 57-75 77-60 53-56 67-65 61-69 61-60 51-93
12/10 at Albany State 12/16 * at Florida Internation 1/7 * at Stetson 1/9 * at UCF 1/14 * Florida A&M c 1/16 * Georgia Southern P 1/18 Chattanooga P 1/21 * UCF P 1/23 * Stetson P 1/25 at Georgia Tech 1/30 * Georgia State P 1/2 Miami P 2/2 Miami P 2/4 at Converse 2/6 Augusta State C 2/11 * at Florida A&M 2/13 * at Georgia Southern 2/15 at Florida	al L W L W U L W L W L W L W U U U U U U U	63-72 91-88 82-92 93-92 88-75 104-105 85-70 81-91 70-89 69-44 47-75 74-71 73-55 60-83 73-63 68-70	12/1 South Alabama P 12/4 at Augusta State 12/8 at Chattanooga 12/17 at Campbell 12/20 \$ at Furman 12/21 \$ vs. Campbell 1/3 Kansas State P 1/10 * Florida A&M P 1/12 * Georgia Southern P 1/19 * at Stetson 1/22 Augusta State P 1/24 * at Florida Internationa 1/26 * at Miami 1/28 at Florida 1/28 Stetson P	W W W L W W L W W W U U	73-70 OT 95-81 65-64 61-73 65-66 67-60 66-63 57-60 80-46 70-73 83-76 102-64 83-64 57-69 86-83 OT 61-72 77-68	12/4 # 12/5 # 12/12 \$ 12/19 \$ 12/20 \$ 12/30	1992-93 (11-18, 4-8 Head Coach: Lea H vs. Boston Univ. at Georgia Tech Coastal Carolina c vs. Oklahoma vs. Southern Tennessee State P vs. Charlotte vs. Alabama State Georgia State c College of Charleston c at Southeastern Louisiana at UCF at Georgia Southern Alabama P	lenry W L W L U W U U U U U U U U U U U U U U U U U	59-82 68-46 60-69 64-72 73-84 57-75 77-60 53-56 67-65 61-69 61-60 51-93 69-91
12/10 at Albany State 12/16 * at Florida Internation 1/7 * at Stetson 1/9 * at UCF 1/14 * Florida A&M c 1/16 * Georgia Southern P 1/18 Chattanooga P 1/21 * UCF P 1/23 * Stetson P 1/25 at Georgia Tech 1/30 * Georgia State P 2/2 Miami P 2/4 at Converse 2/6 Augusta State c 2/11 * at Florida A&M 2/13 * at Georgia Southern 2/15 at Florida 1nternational	al L W L W U L W L W L W L W U U U U U U U	63-72 91-88 82-92 93-92 88-75 104-105 85-70 81-91 70-89 69-44 47-75 74-71 73-55 60-83 73-63 68-70 67-62	12/1 South Alabama P 12/4 at Augusta State 12/8 at Chattanooga 12/17 at Campbell 12/20 \$ at Furman 12/21 \$ vs. Campbell 1/3 Kansas State P 1/10 * Florida A&M P 1/12 * Georgia Southern P 1/12 * Georgia Southern P 1/12 * at Stetson 1/22 Augusta State P 1/24 * at Florida Internationa 1/26 * at Miami 1/28 at Florida 1/31 * Stetson P 2/2 at South Alabama	W W W L W W W W U U W	73-70 OT 95-81 65-64 61-73 65-66 67-60 66-63 57-60 80-46 70-73 83-76 102-64 83-64 57-69 86-83 OT 61-72 77-68 87-99	12/4 # 12/5 # 12/12 \$ 12/19 \$ 12/20 \$ 12/30	1992-93 (11-18, 4-8 Head Coach: Lea H vs. Boston Univ. at Georgia Tech Coastal Carolina c vs. Oklahoma vs. Southern Tennessee State P vs. Charlotte vs. Alabama State Georgia State c College of Charleston c at Southeastern Louisiana at UCF at Georgia Southern Alabama P Florida Atlantic P	lenry W L L L L L W L W L W L W L W L W L L W L	59-82 68-46 60-69 64-72 73-84 57-75 77-60 53-56 67-65 61-69 61-60 51-93 69-91 73-56
12/10 at Albany State 12/16 * at Florida Internation 1/7 * at Stetson 1/9 * at UCF 1/14 * Florida A&M c 1/16 * Georgia Southern P 1/18 Chattanooga P 1/21 * UCF P 1/23 * Stetson P 1/25 at Georgia Tech 1/30 * Georgia State P 2/2 Miami P 2/4 at Converse 2/6 Augusta State c 2/11 * at Florida A&M 2/13 * at Georgia Southern 2/15 at Florida 2/20 * Florida International 2/23 * at Georgia State	al L W L W U L W L W L W L W U U U U U U U	63-72 91-88 82-92 93-92 88-75 104-105 85-70 81-91 70-89 69-44 47-75 74-71 73-55 60-83 73-63 68-70 67-62 77-83	12/1 South Alabama P 12/4 at Augusta State 12/8 at Chattanooga 12/17 at Campbell 12/20 \$ at Furman 12/21 \$ vs. Campbell 1/3 Kansas State P 1/10 * Florida A&M P 1/12 * Georgia Southern P 1/12 * at Stetson 1/22 Augusta State P 1/24 * at Florida Internationa 1/26 at Miami 1/28 at Florida 1/31 * Stetson P 2/2 at South Alabama 2/7 * at Georgia Southern	W W L W L W L W L W L W L W L W L W L W	73-70 OT 95-81 65-64 61-73 65-66 67-60 66-63 57-60 80-46 70-73 83-76 102-64 83-64 57-69 86-83 OT 61-72 77-68 87-99 89-86	12/4 # 12/5 # 12/12 \$ 12/19 \$ 12/20 \$ 12/30	1992-93 (11-18, 4-8 Head Coach: Lea H vs. Boston Univ. at Georgia Tech Coastal Carolina c vs. Oklahoma vs. Southern Tennessee State P vs. Charlotte vs. Alabama State Georgia State c College of Charleston c at Southeastern Louisiana at UCF at Georgia Southern Alabama P Florida Atlantic P Florida International c	lenry W L W L W U U U U U U U U U U U U U U	59-82 68-46 60-69 64-72 73-84 57-75 77-60 53-56 67-65 61-69 61-60 51-93 69-91 73-56 64-86
12/10 at Albany State 12/16 * at Florida Internation 1/7 * at Stetson 1/9 * at UCF 1/14 * Florida A&M ^C 1/16 * Georgia Southern ^P 1/18 Chattanooga ^P 1/21 * UCF ^P 1/23 * Stetson ^P 1/25 at Georgia Tech 1/30 * Georgia Tech 1/30 * Georgia State ^P 2/2 Miami ^P 2/4 at Converse 2/1 * at Florida A&M 2/13 * at Georgia Southern 2/15 at Florida International 2/20 * Florida International 2/23 * at Georgia State 2/27 South Florida 2/27	al L W L W U L W L W L W L W L W L L W L L L L	63-72 91-88 82-92 93-92 88-75 104-105 85-70 81-91 70-89 69-44 47-75 74-71 73-55 60-83 73-63 68-70 67-62 77-83 72-88	12/1 South Alabama P 12/4 at Augusta State 12/8 at Chattanooga 12/17 at Campbell 12/20 \$ at Furman 12/21 \$ vs. Campbell 1/3 Kansas State P 1/5 * Georgia State C 1/10 * Florida A&M P 1/12 * Georgia Southern P 1/12 * at Stetson 1/22 Augusta State P 1/24 * at Florida Internationa 1/28 at Miami 1/28 at Florida 1/31 * Stetson P 2/2 at South Alabama 2/7 * at Georgia Southern 2/9 * at Florida A&M	W W L W W L W L W L W L W W W W W W W W	73-70 OT 95-81 65-64 61-73 65-66 67-60 66-63 57-60 80-46 70-73 83-76 102-64 83-64 57-69 86-83 OT 61-72 77-68 87-99 89-86 93-87	12/4 # 12/5 # 12/12 12/19 \$ 12/20 \$ 12/30 1/2 ^ 1/3 ^ 1/7 * 1/9 * 1/14 * 1/16 * 1/19 1/21 1/23 1/28 * 1/30 *	1992-93 (11-18, 4-8 Head Coach: Lea H vs. Boston Univ. at Georgia Tech Coastal Carolina c vs. Oklahoma vs. Southern Tennessee State P vs. Charlotte vs. Alabama State Georgia State c College of Charleston c at Southeastern Louisiana at UCF at Georgia Southern Alabama P Florida Atlantic P Florida International c Stetson c	lenry W L W L U W U U U U U U U U U U U U U U U U U	59-82 68-46 60-69 64-72 73-84 57-75 77-60 53-56 61-69 61-60 51-93 69-91 73-56 64-86 75-68
12/10 at Albany State 12/16 * at Florida Internation 1/7 * at Stetson 1/9 * at UCF 1/14 * Florida A&M ^C 1/16 * Georgia Southern ^P 1/18 Chattanooga ^P 1/21 * UCF ^P 1/23 * Stetson ^P 1/25 at Georgia Tech 1/30 * Georgia Tech 1/30 * Georgia State ^P 2/2 Miami ^P 2/4 at Converse 2/6 Augusta State ^C 2/11 * at Florida A&M 2/13 * at Georgia Southern 2/15 at Georgia Southern 2/15 at Georgia Southern 2/16 at Florida 2/20 * Florida International 2/23 * at Georgia State 2/27 South Florida 2/27 south Florida 2/27 ! vs. UCF	al L W L W U L W L W L W L W U U U U U U U	63-72 91-88 82-92 93-92 88-75 104-105 85-70 81-91 70-89 69-44 47-75 74-71 73-55 60-83 73-63 68-70 67-62 77-83 72-88 86-75	12/1 South Alabama P 12/4 at Augusta State 12/8 at Chattanooga 12/17 at Campbell 12/20 \$ at Furman 12/21 \$ vs. Campbell 1/3 Kansas State P 1/5 * Georgia State C 1/10 * Florida A&M P 1/12 * Georgia Southern P 1/12 * at Stetson 1/22 Augusta State P 1/24 * at Florida Internationa 1/26 * at Miami 1/28 at Florida 1/31 * Stetson P 2/2 at South Alabama 2/7 * at Georgia Southern 2/9 * at Florida A&M 2/14 * Miami P	W W L W W L W L W L W W W W W W W W W W	73-70 OT 95-81 65-64 61-73 65-66 67-60 66-63 57-60 80-46 70-73 83-76 102-64 83-64 57-69 86-83 OT 61-72 77-68 87-99 89-86 93-87 80-71	12/4 # 12/5 # 12/12 12/19 \$ 12/20 \$ 12/30 1/2 ^ 1/3 ^ 1/7 * 1/9 * 1/14 * 1/16 * 1/19 1/21 1/23 1/28 * 1/30 * 2/1	1992-93 (11-18, 4-8 Head Coach: Lea H vs. Boston Univ. at Georgia Tech Coastal Carolina ^C vs. Oklahoma vs. Southern Tennessee State ^P vs. Charlotte vs. Alabama State Georgia State ^C College of Charleston ^C at Southeastern Louisiana at UCF at Georgia Southern Alabama ^P Florida Atlantic ^P Florida International ^C Stetson ^C Georgia ^P	lenry W L W L W U U U U U U U U U U U U U U	59-82 68-46 60-69 64-72 73-84 57-75 77-60 53-56 61-69 61-60 51-93 69-91 73-56 64-86 75-68 57-65
12/10 at Albany State 12/16 * at Florida Internation 1/7 * at Stetson 1/9 * at UCF 1/14 * Florida A&M ^C 1/16 * Georgia Southern ^P 1/18 Chattanooga ^P 1/21 * UCF ^P 1/23 * Stetson ^P 1/25 at Georgia Tech 1/30 * Georgia State ^P 2/2 Miami ^P 2/4 at Converse 2/6 Augusta State ^C 2/11 * at Florida A&M 2/13 * at Georgia Southern 2/15 at Georgia Southern 2/15 at Georgia Southern 2/16 at Florida A&M 2/17 at Georgia Southern 2/18 at Georgia Southern 2/19 at Georgia Southern 2/10 * Florida International 2/20 * Florida International 2/23 * at Georgia State 2/27 South Florida 2/27 vs. UCF 3/3 ! vs. Stetson	al L W L W U L W L W L W L W L W L L W L L L L	63-72 91-88 82-92 93-92 88-75 104-105 85-70 81-91 70-89 69-44 47-75 74-71 73-55 60-83 73-63 68-70 67-62 77-83 72-88	12/1 South Alabama P 12/4 at Augusta State 12/8 at Chattanooga 12/17 at Campbell 12/20 \$ at Furman 12/21 \$ vs. Campbell 1/3 Kansas State P 1/10 * Florida A&M P 1/12 * Georgia Southern P 1/19 * at Stetson 1/22 Augusta State P 1/24 * at Florida International 1/26 * at Miami 1/28 at Florida 1/21 * Stetson P 1/22 at South Alabama 1/24 * at Georgia Southern 1/29 * at Florida A&M 1/21 * Miami P 1/21 * Florida International P 1/22 * Augusta State P 1/24 * Augusta State P 1/25 * Augusta State P 1/26 * Augusta State P 1/27 * Augusta State P 1/28 * Augusta State P 1/29 * Augusta State P 1/21 * Augusta State P 1/24 * Augusta State P 1/24 * Augusta State P 1/25 * Augusta State P 1/26 * Augusta State P 1/27 * Augusta State P 1/28 * Augusta State P 1/29 * Augusta State P 1/20 * Augusta State P 1/21 * Augusta State P 1/20 * Augusta State P 1/21 * Augusta State P 1/22 * Augusta State P 1/24 * Augusta State P 1/26 * Augusta State P 1/27 * Augusta State P 1/28 * Augusta State P 1/29 * Augusta State P 1/20 * Augusta State P 1/20 * Augusta State P 1/21 * Augusta State P 1/21 * Augusta State P 1/20 * Augusta State P 1/21 * Augusta State P 1/20 * Augusta State P 1/21 * Augusta State P 1/20 * Augusta State P 1/21 * Augusta State P 1/20 * Augusta State P 1/20 * Augusta State P 1/21 * Augusta State P 1/20 * Augusta State P 1/21 * Augusta State P 1/21 * Augusta State P 1/22 * Augusta State P 1/24 * Augusta State P 1/25 * Augusta State P 1/26 * Augusta State P 1/27 * Augusta State P 1/28 * Augusta State P 1/29 * Augusta State P 1/20 * Augusta State P 1/20 * Augusta State P 1/21 * Augusta State P 1/21 * Augusta State P 1/22 * Augusta State P 1/24 * Augusta State P 1/25 * Augusta State P 1/26 * Augusta State P 1/27 * Augusta State P 1/28 * Augusta State P 1/29 * Augusta State P 1/20 * August	W W L W W L W L W W W W W W W W W W W W	73-70 OT 95-81 65-64 61-73 65-66 67-60 66-63 57-60 80-46 70-73 83-76 102-64 83-64 57-69 86-83 OT 61-72 77-68 87-99 89-86 93-87 80-71 71-59	12/4 # 12/5 # 12/12 12/19 \$ 12/20 \$ 12/30 1/2 ^ 1/3 ^ 1/7 * 1/9 * 1/14 * 1/16 * 1/19 1/21 1/23 1/28 * 1/30 * 2/1 2/4 *	1992-93 (11-18, 4-8 Head Coach: Lea H vs. Boston Univ. at Georgia Tech Coastal Carolina ^C vs. Oklahoma vs. Southern Tennessee State ^P vs. Charlotte vs. Alabama State Georgia State ^C College of Charleston ^C at Southeastern Louisiana at UCF at Georgia Southern Alabama ^P Florida Atlantic ^P Florida International ^C Stetson ^C Georgia ^P at Georgia State	lenry W L W L W U U U U U U U U U U U U U U	59-82 68-46 60-69 64-72 73-84 57-75 77-60 53-56 67-65 61-69 61-60 51-93 69-91 73-56 64-86 75-68 57-65 52-78
12/10 at Albany State 12/16 * at Florida Internation 1/7 * at Stetson 1/9 * at UCF 1/14 * Florida A&M ^C 1/16 * Georgia Southern ^P 1/18 Chattanooga ^P 1/21 * UCF ^P 1/23 * Stetson ^P 1/25 at Georgia Tech 1/30 * Georgia State ^P 2/2 Miami ^P 2/4 at Converse 2/6 Augusta State ^C 2/11 * at Florida A&M 2/13 * at Georgia Southern 2/15 at Georgia Southern 2/15 at Georgia Southern 2/16 Augusta State 2/27 South Florida 1/20 * Florida International 1/23 * at Georgia State 1/27 South Florida 1/27 South Florida 1/28 * vs. UCF 1/37 * vs. Stetson 1/28 * NSWAC game	al L W L W L W L W L W U U U U U U U U U U	63-72 91-88 82-92 93-92 88-75 104-105 85-70 81-91 70-89 69-44 47-75 74-71 73-55 60-83 73-63 68-70 67-62 77-83 72-88 86-75	12/1 South Alabama P 12/4 at Augusta State 12/8 at Chattanooga 12/17 at Campbell 12/20 \$ at Furman 12/21 \$ vs. Campbell 1/3 Kansas State P 1/10 * Florida A&M P 1/12 * Georgia Southern P 1/19 * at Stetson 1/22 Augusta State P 1/24 * at Florida International 1/26 * at Miami 1/28 at Florida 1/28 at Georgia Southern 1/29 at South Alabama 1/27 * at Georgia Southern 1/29 * at Florida A&M 1/21 * Miami P 1/22 Augusta State P 1/24 * at Florida 1/26 * at Miami 1/27 at Georgia Southern 1/29 * at Florida A&M 1/2/16 * Florida International P 1/2/16 * Florida International P 1/2/19 at Georgia Tech	W W L W W L W W L W W W W W W W W W W W	73-70 OT 95-81 65-64 61-73 65-66 67-60 66-63 57-60 80-46 70-73 83-76 102-64 83-64 57-69 86-83 OT 61-72 77-68 87-99 89-86 93-87 80-71 71-59 61-85	12/4 # 12/5 # 12/12 12/19 \$ 12/20 \$ 12/30 1/2 ^ 1/3 ^ 1/7 * 1/9 * 1/14 * 1/16 * 1/19 1/21 1/23 1/28 * 1/30 * 2/1 2/4 * 2/6 *	1992-93 (11-18, 4-8 Head Coach: Lea H vs. Boston Univ. at Georgia Tech Coastal Carolina c vs. Oklahoma vs. Southern Tennessee State P vs. Charlotte vs. Alabama State Georgia State c College of Charleston c at Southeastern Louisiana at UCF at Georgia Southern Alabama P Florida Atlantic P Florida International c Stetson c Georgia P at Georgia State at College of Charleston	lenry W L W L W U U U U U U U U U U U U U U	59-82 68-46 60-69 64-72 73-84 57-75 77-60 53-56 67-65 61-69 61-60 51-93 69-91 73-56 64-86 75-68 57-65 52-78
12/10 at Albany State 12/16 * at Florida Internation 1/7 * at Stetson 1/9 * at UCF 1/14 * Florida A&M ^C 1/16 * Georgia Southern ^P 1/18 Chattanooga ^P 1/21 * UCF ^P 1/23 * Stetson ^P 1/25 at Georgia Tech 1/30 * Georgia State ^P 2/2 Miami ^P 2/4 at Converse 2/6 Augusta State ^C 2/11 * at Florida A&M 2/13 * at Georgia Southern 2/15 at Georgia Southern 2/15 at Georgia State 2/27 South Florida 2/20 * Florida International 2/23 * at Georgia State 2/27 South Florida 3/2 ! vs. UCF 3/3 ! vs. Stetson * NSWAC game # Aruba Sunshine Shootout (Ora	al L W U W U L W U U U U U U U U U U U U U	63-72 91-88 82-92 93-92 88-75 104-105 85-70 81-91 70-89 69-44 47-75 74-71 73-55 60-83 73-63 68-70 67-62 77-83 72-88 86-75	12/1 South Alabama P 12/4 at Augusta State 12/8 at Chattanooga 12/17 at Campbell 12/20 \$ at Furman 12/21 \$ vs. Campbell 1/3 Kansas State P 1/10 * Florida A&M P 1/12 * Georgia Southern P 1/19 * at Stetson 1/22 Augusta State P 1/24 * at Florida International 1/26 * at Miami 1/28 at South Alabama 1/27 * at Georgia Southern 1/29 * at Florida A&M 1/21 * Augusta State P 1/24 * at Florida International 1/28 at Georgia Southern 1/29 * at Florida A&M 1/210 * Florida International 1/29 * at Georgia Southern 1/29 * at Georgia International 1/210 * Florida International 1/210 * Tlorida International 1/210 * Tlorida International 1/210 * Tlorida International 1/211 * Tlorida International 1/212 * Tlorida International 1/213 * Tlorida International 1/214 * Tlorida International 1/215 * Tlorida International 1/216 * Tlorida International 1/217 * Tlorida International 1/218 * Tlorida International 1/22 * Tlorida International 1/23 * Tlorida International 1/24 * Tlorida International 1/25 * Tlorida International 1/26 * Tlorida International 1/27 * Tlorida International 1/28 * Tlorida International 1/29 * Tlorida International 1/29 * Tlorida International 1/20 * Tlorida International	W W L W W L W W W W W W W W W W W W W W	73-70 OT 95-81 65-64 61-73 65-66 67-60 66-63 57-60 80-46 70-73 83-76 102-64 83-64 57-69 86-83 OT 61-72 77-68 87-99 89-86 93-87 80-71 71-59 61-85 100-69	12/4 # 12/5 # 12/12 12/19 \$ 12/20 \$ 12/30 1/2 ^ 1/3 ^ 1/7 * 1/9 * 1/14 * 1/16 * 1/19 1/21 1/23 1/28 * 1/30 * 2/1 2/4 * 2/6 * 2/11 *	1992-93 (11-18, 4-8 Head Coach: Lea H vs. Boston Univ. at Georgia Tech Coastal Carolina c vs. Oklahoma vs. Southern Tennessee State P vs. Charlotte vs. Alabama State Georgia State c College of Charleston c at Southeastern Louisiana at UCF at Georgia Southern Alabama P Florida Atlantic P Florida International c Stetson c Georgia P at Georgia State at College of Charleston Southeastern Louisiana c	lenry W L W L W L W L W L W L L U L L L L L L	59-82 68-46 60-69 64-72 73-84 57-75 77-60 53-56 61-69 61-60 51-93 69-91 73-56 64-86 75-68 57-65 52-78 51-69 41-59
12/10 at Albany State 12/16 * at Florida Internation 1/7 * at Stetson 1/9 * at UCF 1/14 * Florida A&M ^C 1/16 * Georgia Southern ^P 1/18 Chattanooga ^P 1/21 * UCF ^P 1/23 * Stetson ^P 1/25 at Georgia Tech 1/30 * Georgia State ^P 2/2 Miami ^P 2/4 at Converse 2/6 Augusta State ^C 2/11 * at Florida A&M 2/13 * at Georgia Southern 2/15 at Georgia Southern 2/15 at Georgia Southern 2/16 Augusta State 2/27 South Florida 1/20 * Florida International 1/23 * at Georgia State 1/27 South Florida 1/27 South Florida 1/28 * vs. UCF 1/37 * vs. Stetson 1/28 * NSWAC game	al L W U W U L W U U U U U U U U U U U U U	63-72 91-88 82-92 93-92 88-75 104-105 85-70 81-91 70-89 69-44 47-75 74-71 73-55 60-83 73-63 68-70 67-62 77-83 72-88 86-75	12/1 South Alabama P 12/4 at Augusta State 12/8 at Chattanooga 12/17 at Campbell 12/20 \$ at Furman 12/21 \$ vs. Campbell 1/3 Kansas State P 1/10 * Florida A&M P 1/12 * Georgia Southern P 1/12 * at Stetson 1/22 Augusta State P 1/24 * at Florida International 1/26 * at Miami 1/28 at Florida 1/27 at South Alabama 2/7 at Georgia Southern 2/9 * at Florida A&M 2/14 * Miami P 2/16 * Florida International P 2/19 at Georgia Tech 2/19 at Georgia State	W W L W W L W W W W W W W W W W W W W W	73-70 OT 95-81 65-64 61-73 65-66 67-60 66-63 57-60 80-46 70-73 83-76 102-64 83-64 57-69 86-83 OT 61-72 77-68 87-99 89-86 93-87 80-71 71-59 61-85 100-69 64-52	12/4 # 12/5 # 12/12 12/19 \$ 12/20 \$ 12/30 1/2 ^ 1/3 ^ 1/7 * 1/9 * 1/14 * 1/16 * 1/19 1/21 1/23 1/28 * 1/30 * 2/1 2/4 * 2/6 * 2/11 * 2/13 *	1992-93 (11-18, 4-8) Head Coach: Lea H vs. Boston Univ. at Georgia Tech Coastal Carolina c vs. Oklahoma vs. Southern Tennessee State P vs. Charlotte vs. Alabama State Georgia State c College of Charleston c at Southeastern Louisiana at UCF at Georgia Southern Alabama P Florida Atlantic P Florida International c Stetson c Georgia P at Georgia State at College of Charleston Southeastern Louisiana c UCF c	lenry W L W L W L W L W L W L W U W U W U W U	59-82 68-46 60-69 64-72 73-84 57-75 77-60 53-56 67-65 61-69 61-60 51-93 69-91 73-56 64-86 75-65 52-78 51-69 41-59 68-66 OT
12/10 at Albany State 12/16 * at Florida Internation 1/7 * at Stetson 1/9 * at UCF 1/14 * Florida A&M ^C 1/16 * Georgia Southern ^P 1/18 Chattanooga ^P 1/21 * UCF ^P 1/23 * Stetson ^P 1/25 at Georgia Tech 1/30 * Georgia Tech 1/30 * Georgia State ^P 2/2 Miami ^P 2/4 at Converse 2/6 Augusta State ^C 2/11 * at Florida A&M 2/13 * at Georgia Southern 2/15 at Georgia Southern 2/15 at Georgia Southern 2/16 Augusta State ^C 2/11 * at Florida Tech 1/20 * Florida International 1/20 * Florida International 1/21 * vs. UCF 1/22 * South Florida 1/23 * at Georgia State 1/27 South Florida 1/28 * vs. Stetson 1/29 * NSWAC Tournament (Atlanta, Company) 1/29 * NSWAC Tournament (Atlanta, Company) 1/20 * NSWAC Tournament (Atlanta, Company) 1/21 * UCF * NSWAC Tournament (Atlanta, Company) 1/22 * NSWAC Tournament (Atlanta, Company) 1/23 * NSWAC Tournament (Atlanta, Company) 1/24 * NSWAC Tournament (Atlanta, Company) 1/25 * NSWAC Tournament (Atlanta, Company) 1/26 * NSWAC Tournament (Atlanta, Company) 1/27 * NSWAC Tournament (Atlanta, Company) 1/27 * NSWAC Tournament (Atlanta, Company) 1/23 * NSWAC Tournament (Atlanta, Company) 1/24 * NSWAC Tournament (Atlanta, Company) 1/25 * NSWAC Tournament (Atlanta, Company) 1/26 * NSWAC Tournament (Atlanta, Company) 1/27 * NSWAC Tournament (Atlanta, Company)	al L W L W W L W L W U U U U U U U U U U U	63-72 91-88 82-92 93-92 88-75 104-105 85-70 81-91 70-89 69-44 47-75 74-71 73-55 60-83 73-63 68-70 67-62 77-83 72-88 86-75	12/1 South Alabama P 12/4 at Augusta State 12/8 at Chattanooga 12/17 at Campbell 12/20 \$ at Furman 12/21 \$ vs. Campbell 1/3 Kansas State P 1/5 * Georgia State C 1/10 * Florida A&M P 1/12 * Georgia Southern P 1/12 * Augusta State C 1/19 * at Stetson 1/22 Augusta State P 1/24 * at Florida International 1/26 * at Miami 1/28 at Florida 1/31 * Stetson P 2/2 at South Alabama 2/7 * at Georgia Southern 2/9 * at Florida A&M 2/14 * Miami P 2/16 * Florida International P 2/19 at Georgia Tech 2/19 at Georgia State 3/7 ! at Florida A&M	W W L W W L W W W W W W W W W W W W W W	73-70 OT 95-81 65-64 61-73 65-66 67-60 66-63 57-60 80-46 70-73 83-76 102-64 83-64 57-69 86-83 OT 61-72 77-68 87-99 89-86 93-87 80-71 71-59 61-85 100-69	12/4 # 12/5 # 12/12 \$ 12/19 \$ 12/20 \$ 12/30 \$ 1/2	1992-93 (11-18, 4-8) Head Coach: Lea H vs. Boston Univ. at Georgia Tech Coastal Carolina c vs. Oklahoma vs. Southern Tennessee State P vs. Charlotte vs. Alabama State Georgia State c College of Charleston c at Southeastern Louisiana at UCF at Georgia Southern Alabama P Florida Atlantic P Florida International c Stetson c Georgia P at Georgia State at College of Charleston Southeastern Louisiana c UCF c South Florida c	lenry W L W L W L W L W L W L L U L L L L L L	59-82 68-46 60-69 64-72 73-84 57-75 77-60 53-56 67-65 61-69 61-60 51-93 69-91 73-56 64-86 75-65 52-78 51-69 41-59 68-66 OT 73-72 OT
12/10 at Albany State 12/16 * at Florida Internation 1/7 * at Stetson 1/9 * at UCF 1/14 * Florida A&M ^C 1/16 * Georgia Southern ^P 1/18 Chattanooga ^P 1/21 * UCF ^P 1/23 * Stetson ^P 1/25 at Georgia Tech 1/30 * Georgia State ^P 2/2 Miami ^P 2/4 at Converse 2/6 Augusta State ^C 2/11 * at Florida A&M 2/13 * at Georgia Southern 2/15 at Florida Internationa 2/20 * Florida Internationa 2/23 * at Georgia State 2/27 South Florida 2/27 South Florida 2/27 South Florida 3/2 ! vs. UCF 3/3 ! vs. Stetson * NSWAC game # Aruba Sunshine Shootout (Ora ! NSWAC Tournament (Atlanta, O	al L W U W U U U W U U U U U U U U U U U U	63-72 91-88 82-92 93-92 88-75 104-105 85-70 81-91 70-89 69-44 47-75 74-71 73-55 60-83 73-63 68-70 67-62 77-83 72-88 86-75	12/1 South Alabama P 12/4 at Augusta State 12/8 at Chattanooga 12/17 at Campbell 12/20 \$ at Furman 12/21 \$ vs. Campbell 1/3 Kansas State P 1/5 * Georgia State C 1/10 * Florida A&M P 1/12 * Georgia Southern P 1/19 * at Stetson 1/22 Augusta State P 1/24 * at Florida International 1/26 * at Miami 1/28 at Florida 1/31 * Stetson P 2/2 at South Alabama 2/7 * at Georgia Southern 2/9 * at Florida A&M 2/14 * Miami P 2/16 * Florida International P 2/19 at Georgia Tech 2/23 at ETSU 3/2 * at Georgia State 3/7 ! at Florida A&M * NSWAC game	W W L W W L W W W W W W L W W L W W W L W W W L W W W L W W W W L W	73-70 OT 95-81 65-64 61-73 65-66 67-60 66-63 57-60 80-46 70-73 83-76 102-64 83-64 57-69 86-83 OT 61-72 77-68 87-99 89-86 93-87 80-71 71-59 61-85 100-69 64-52	12/4 # 12/5 # 12/12 \$ 12/19 \$ 12/20 \$ 12/30 \$ 1/2	1992-93 (11-18, 4-8) Head Coach: Lea H vs. Boston Univ. at Georgia Tech Coastal Carolina c vs. Oklahoma vs. Southern Tennessee State P vs. Charlotte vs. Alabama State Georgia State c College of Charleston c at Southeastern Louisiana at UCF at Georgia Southern Alabama P Florida Atlantic P Florida International c Stetson c Georgia P at Georgia State at College of Charleston Southeastern Louisiana c UCF c South Florida c at Tennessee State	lenry W L W L W L W L W L W L W U W U W U W U	59-82 68-46 60-69 64-72 73-84 57-75 77-60 53-56 67-65 61-69 61-60 51-93 69-91 73-56 64-86 75-65 52-78 51-69 41-59 68-66 OT 73-72 OT 66-70
12/10 at Albany State 12/16 * at Florida Internation 1/7 * at Stetson 1/9 * at UCF 1/14 * Florida A&M ^C 1/16 * Georgia Southern ^P 1/18 Chattanooga ^P 1/21 * UCF ^P 1/23 * Stetson ^P 1/25 at Georgia Tech 1/30 * Georgia State ^P 2/2 Miami ^P 2/4 at Converse 2/6 Augusta State ^C 2/11 * at Florida A&M 2/13 * at Georgia Southern 2/15 at Florida Internationa 2/20 * Florida Internationa 2/20 * Florida Internationa 2/23 * at Georgia State 2/27 South Florida 2/27 South Florida 3/2 ! vs. UCF 3/3 ! vs. Stetson * NSWAC game # Aruba Sunshine Shootout (Ora ! NSWAC Tournament (Atlanta, O	al L W U W U U U W U U U U U U U U U U U U	63-72 91-88 82-92 93-92 88-75 104-105 85-70 81-91 70-89 69-44 47-75 74-71 73-55 60-83 73-63 68-70 67-62 77-83 72-88 86-75 69-70	12/1 South Alabama P 12/4 at Augusta State 12/8 at Chattanooga 12/17 at Campbell 12/20 \$ at Furman 12/21 \$ vs. Campbell 1/3 Kansas State P 1/5 * Georgia State C 1/10 * Florida A&M P 1/12 * Georgia Southern P 1/19 * at Stetson 1/22 Augusta State P 1/24 * at Florida International 1/26 * at Miami 1/28 at Florida 1/31 * Stetson P 2/2 at South Alabama 2/7 * at Georgia Southern 2/9 * at Florida A&M 2/14 * Miami P 2/16 * Florida International P 2/19 at Georgia Tech 2/23 at ETSU 3/2 * at Georgia State 3/7 ! at Florida A&M * NSWAC game \$ Furman Tournament (Greenville,	W W L W W L W W W W W W W L W W S.C.)	73-70 OT 95-81 65-64 61-73 65-66 67-60 66-63 57-60 80-46 70-73 83-76 102-64 83-64 57-69 86-83 OT 61-72 77-68 87-99 89-86 93-87 80-71 71-59 61-85 100-69 64-52	12/4 # 12/5 # 12/12 \$ 12/19 \$ 12/20 \$ 12/30 \$ 1/2	1992-93 (11-18, 4-8 Head Coach: Lea H vs. Boston Univ. at Georgia Tech Coastal Carolina c vs. Oklahoma vs. Southern Tennessee State P vs. Charlotte vs. Alabama State Georgia State c College of Charleston c at Southeastern Louisiana at UCF at Georgia Southern Alabama P Florida International c Stetson c Georgia P at Georgia State at College of Charleston Southeastern Louisiana c UCF c South Florida c at Tennessee State at Florida International	lenry W L W L W L W L W L W L W U W U W U W U	59-82 68-46 60-69 64-72 73-84 57-75 77-60 53-56 67-65 61-69 61-60 51-93 69-91 73-56 64-86 75-65 52-78 51-69 41-59 68-66 OT 73-72 OT 66-70 53-73
12/10 at Albany State 12/16 * at Florida Internation 1/7 * at Stetson 1/9 * at UCF 1/14 * Florida A&M ^c 1/16 * Georgia Southern ^p 1/18 Chattanooga ^p 1/21 * UCF ^p 1/23 * Stetson ^p 1/25 at Georgia Tech 1/30 * Georgia State ^p 2/2 Miami ^p 2/4 at Converse 2/6 Augusta State ^c 2/11 * at Florida A&M 2/13 * at Georgia Southern 2/15 at Florida International 2/20 * Florida International 2/20 * Florida International 2/23 * at Georgia State 2/27 South Florida ^p 3/2 ! vs. UCF 3/3 ! vs. Stetson * NSWAC game # Aruba Sunshine Shootout (Ora ! NSWAC Tournament (Atlanta, Company) 1/89-90 (5-23, 2) Head Coach: 1/24 \$ vs. Dayton	al L W U W U U U W U U U U U U U U U U U U	63-72 91-88 82-92 93-92 88-75 104-105 85-70 81-91 70-89 69-44 47-75 74-71 73-55 60-83 73-63 68-70 67-62 77-83 72-88 86-75 69-70	12/1 South Alabama P 12/4 at Augusta State 12/8 at Chattanooga 12/17 at Campbell 12/20 \$ at Furman 12/21 \$ vs. Campbell 1/3 Kansas State P 1/5 * Georgia State C 1/10 * Florida A&M P 1/12 * Georgia Southern P 1/19 * at Stetson 1/22 Augusta State P 1/24 * at Florida International 1/26 * at Miami 1/28 at Florida 1/31 * Stetson P 2/2 at South Alabama 2/7 * at Georgia Southern 2/9 * at Florida A&M 2/14 * Miami P 2/16 * Florida International P 2/19 at Georgia Tech 2/23 at ETSU 3/2 * at Georgia State 3/7 ! at Florida A&M * NSWAC game	W W L W W L W W W W W W W L W W S.C.)	73-70 OT 95-81 65-64 61-73 65-66 67-60 66-63 57-60 80-46 70-73 83-76 102-64 83-64 57-69 86-83 OT 61-72 77-68 87-99 89-86 93-87 80-71 71-59 61-85 100-69 64-52	12/4 # 12/5 # 12/12 \$ 12/19 \$ 12/20 \$ 12/30 \$ 1/2	1992-93 (11-18, 4-8 Head Coach: Lea H vs. Boston Univ. at Georgia Tech Coastal Carolina c vs. Oklahoma vs. Southern Tennessee State P vs. Charlotte vs. Alabama State Georgia State c College of Charleston c at Southeastern Louisiana at UCF at Georgia Southern Alabama P Florida Atlantic P Florida International c Stetson c Georgia P at Georgia State at College of Charleston Southeastern Louisiana c UCF c South Florida c at Tennessee State at Florida International at Stetson	lenry	59-82 68-46 60-69 64-72 73-84 57-75 77-60 53-56 67-65 61-69 61-60 51-93 69-91 73-56 64-86 75-65 52-78 51-69 41-59 68-66 OT 73-72 OT 66-70 53-73 80-85
12/10 at Albany State 12/16 * at Florida Internation 1/7 * at Stetson 1/9 * at UCF 1/14 * Florida A&M c 1/16 * Georgia Southern P 1/18 Chattanooga P 1/21 * UCF P 1/23 * Stetson P 1/25 at Georgia Tech 1/30 * Georgia State P 2/2 Miami P 2/4 at Converse 2/6 Augusta State c 2/11 * at Florida A&M 2/13 * at Georgia Southern 2/15 at Georgia Southern 2/15 at Florida International 2/20 * Florida International 2/23 * at Georgia State 2/27 South FloridaP 3/2 ! vs. UCF 3/3 ! vs. Stetson * NSWAC game # Aruba Sunshine Shootout (Ora ! NSWAC Tournament (Atlanta, Offended Coach: 11/24 \$ vs. Dayton 11/25 \$ vs. Indiana State	al L W W W L W L W U U U U U U U U U U U U	63-72 91-88 82-92 93-92 88-75 104-105 85-70 81-91 70-89 69-44 47-75 74-71 73-55 60-83 73-63 68-70 67-62 77-83 72-88 86-75 69-70	12/1 South Alabama P 12/4 at Augusta State 12/8 at Chattanooga 12/17 at Campbell 12/20 \$ at Furman 12/21 \$ vs. Campbell 1/3 Kansas State P 1/10 * Florida A&M P 1/12 * Georgia Southern P 1/19 * at Stetson 1/22 Augusta State P 1/24 * at Florida International 1/26 * at Miami 1/28 at Florida 1/31 * Stetson P 2/2 at South Alabama 2/7 * at Georgia Southern 2/9 * at Florida A&M 2/14 * Miami P 2/16 * Florida International P 2/19 at Georgia Tech 2/23 at ETSU 3/2 * at Georgia State 3/7 ! at Florida A&M * NSWAC game \$ Furman Tournament (Greenville, ! NSWAC Tournament (Tallahassee	W W L W W L W W W W W W W W L W W S.C.)	73-70 OT 95-81 65-64 61-73 65-66 67-60 66-63 57-60 80-46 70-73 83-76 102-64 83-64 57-69 86-83 OT 61-72 77-68 87-99 89-86 93-87 80-71 71-59 61-85 100-69 64-52	12/4 # 12/5 # 12/12 \$ 12/19 \$ 12/20 \$ 12/30 1/2 ^ 1/3 ^ 1/7 * 1/9 * 1/14 * 1/16 * 1/19 1/21 1/23 1/28 * 1/30 * 2/1 2/4 * 2/6 * 2/11 * 2/13 * 2/15 2/18 2/25 * 2/27 * 3/4 !	1992-93 (11-18, 4-8 Head Coach: Lea H vs. Boston Univ. at Georgia Tech Coastal Carolina c vs. Oklahoma vs. Southern Tennessee State P vs. Charlotte vs. Alabama State Georgia State c College of Charleston c at Southeastern Louisiana at UCF at Georgia Southern Alabama P Florida Atlantic P Florida International c Stetson c Georgia P at Georgia State at College of Charleston Southeastern Louisiana c UCF c South Florida c at Tennessee State at Florida International at Stetson vs. Southeastern Louisiana	lenry W L W L W L W L W L W L W L W U W U W	59-82 68-46 60-69 64-72 73-84 57-75 77-60 53-56 67-65 61-69 61-60 51-93 69-91 73-56 64-86 75-68 57-65 52-78 51-69 41-59 68-66 OT 73-72 OT 66-70 53-73 80-85 67-65
12/10 at Albany State 12/16 * at Florida Internation 1/7 * at Stetson 1/9 * at UCF 1/14 * Florida A&M c 1/16 * Georgia Southern P 1/18 Chattanooga P 1/21 * UCF P 1/23 * Stetson P 1/25 at Georgia Tech 1/30 * Georgia State P 2/2 Miami P 2/4 at Converse 2/6 Augusta State c 2/11 * at Florida A&M 2/13 * at Georgia Southern 2/15 at Florida A&M 2/13 * at Georgia Southern 2/20 * Florida Internationa 2/23 * at Georgia State 2/27 South FloridaP 3/2 ! vs. UCF 3/3 ! vs. Stetson * NSWAC game # Aruba Sunshine Shootout (Ora ! NSWAC Tournament (Atlanta, Ora ! NSWAC Tournament (Atlanta, Ora ! NSWAC Tournament (Atlanta, Ora 1/24 \$ vs. Dayton 11/24 \$ vs. Dayton 11/25 \$ vs. Indiana State 11/28 Charleston Southern	al L W W W L W L W U W L W L W L P W L Njestad, Aruba) ia.) -10 NSWAC) Ed Nixon L V W W L	63-72 91-88 82-92 93-92 88-75 104-105 85-70 81-91 70-89 69-44 47-75 74-71 73-55 60-83 73-63 68-70 67-62 77-83 72-88 86-75 69-70	12/1 South Alabama P 12/4 at Augusta State 12/8 at Chattanooga 12/17 at Campbell 12/20 \$ at Furman 12/21 \$ vs. Campbell 1/3 Kansas State P 1/5 * Georgia State C 1/10 * Florida A&M P 1/12 * Georgia Southern P 1/12 * Augusta State P 1/24 * at Florida International 1/26 * at Miami 1/28 at Florida 1/31 * Stetson P 2/2 at South Alabama 2/7 * at Georgia Southern 2/9 * at Florida A&M 2/14 * Miami P 2/16 * Florida International P 2/19 at Georgia Tech 2/23 at ETSU 3/2 * at Georgia State 3/7 ! at Florida A&M * NSWAC game \$ Furman Tournament (Greenville, ! NSWAC Tournament (Tallahassee	W W L W W L W W W W W W W W W W L W	73-70 OT 95-81 65-64 61-73 65-66 67-60 66-63 57-60 80-46 70-73 83-76 102-64 83-64 57-69 86-83 OT 61-72 77-68 87-99 89-86 93-87 80-71 71-59 61-85 100-69 64-52 74-85	12/4 # 12/5 # 12/12 \$ 12/19 \$ 12/20 \$ 12/30	1992-93 (11-18, 4-8 Head Coach: Lea H vs. Boston Univ. at Georgia Tech Coastal Carolina c vs. Oklahoma vs. Southern Tennessee State P vs. Charlotte vs. Alabama State Georgia State c College of Charleston c at Southeastern Louisiana at UCF at Georgia Southern Alabama P Florida Atlantic P Florida International c Stetson c Georgia P at Georgia State at College of Charleston Southeastern Louisiana c UCF c South Florida c at Tennessee State at Florida International at Stetson vs. Southeastern Louisiana vs. Georgia State	lenry	59-82 68-46 60-69 64-72 73-84 57-75 77-60 53-56 67-65 61-69 61-60 51-93 69-91 73-56 64-86 75-68 57-65 52-78 51-69 41-59 68-66 OT 73-72 OT 66-70 53-73 80-85 67-65 64-60
12/10 at Albany State 12/16 * at Florida Internation 1/7 * at Stetson 1/9 * at UCF 1/14 * Florida A&M c 1/16 * Georgia Southern P 1/18 Chattanooga P 1/21 * UCF P 1/23 * Stetson P 1/25 at Georgia Tech 1/30 * Georgia State P 2/2 Miami P 2/4 at Converse 2/6 Augusta State c 2/11 * at Florida A&M 2/13 * at Georgia Southern 2/15 at Florida International 2/20 * Florida International 2/23 * at Georgia State 2/27 South FloridaP 3/2 ! vs. UCF 3/3 ! vs. Stetson * NSWAC game # Aruba Sunshine Shootout (Ora ! NSWAC Tournament (Atlanta, Ora ! NSWAC Tournament (Atlanta, Ora ! NSWAC Tournament (Atlanta, Ora 11/24 \$ vs. Dayton 11/25 \$ vs. Indiana State 11/28 Charleston Southern 12/1 # vs. Northwestern St	al L W W W L W L W U U U U U U U U U U U U	63-72 91-88 82-92 93-92 88-75 104-105 85-70 81-91 70-89 69-44 47-75 74-71 73-55 60-83 73-63 68-70 67-62 77-83 72-88 86-75 69-70	12/1 South Alabama P 12/4 at Augusta State 12/8 at Chattanooga 12/17 at Campbell 12/20 \$ at Furman 12/21 \$ vs. Campbell 1/3 Kansas State P 1/10 * Florida A&M P 1/12 * Georgia Southern P 1/19 * at Stetson 1/22 Augusta State P 1/24 * at Florida International 1/26 * at Miami 1/28 at Florida 1/31 * Stetson P 2/2 at South Alabama 2/7 * at Georgia Southern 2/9 * at Florida A&M 2/14 * Miami P 2/16 * Florida International P 2/19 at Georgia Southern 2/9 * at Florida A&M 2/14 * Miami P 2/16 * Florida International P 2/19 at Georgia State 3/7 ! at Florida A&M * NSWAC game \$ Furman Tournament (Greenville, ! NSWAC Tournament (Tallahassee	W W W L W W L W W U W U W U W U W W U W W W W	73-70 OT 95-81 65-64 61-73 65-66 67-60 66-63 57-60 80-46 70-73 83-76 102-64 83-64 57-69 86-83 OT 61-72 77-68 87-99 89-86 93-87 80-71 71-59 61-85 100-69 64-52 74-85	12/4 # 12/5 # 12/12 \$ 12/19 \$ 12/20 \$ 12/30	1992-93 (11-18, 4-8 Head Coach: Lea H vs. Boston Univ. at Georgia Tech Coastal Carolina c vs. Oklahoma vs. Southern Tennessee State P vs. Charlotte vs. Alabama State Georgia State c College of Charleston c at Southeastern Louisiana at UCF at Georgia Southern Alabama P Florida Atlantic P Florida International c Stetson c Georgia P at Georgia State at College of Charleston Southeastern Louisiana c UCF c South Florida c at Tennessee State at Florida International at Stetson vs. Southeastern Louisiana vs. Georgia State at Florida International	lenry W L W L W L W L W L W L W L W U W U W	59-82 68-46 60-69 64-72 73-84 57-75 77-60 53-56 67-65 61-69 61-60 51-93 69-91 73-56 64-86 75-68 57-65 52-78 51-69 41-59 68-66 OT 73-72 OT 66-70 53-73 80-85 67-65
12/10 at Albany State 12/16 * at Florida Internation 1/7 * at Stetson 1/9 * at UCF 1/14 * Florida A&M c 1/16 * Georgia Southern P 1/18 Chattanooga P 1/21 * UCF P 1/23 * Stetson P 1/25 at Georgia Tech 1/30 * Georgia State P 2/2 Miami P 2/4 at Converse 2/6 Augusta State c 2/11 * at Florida A&M 2/13 * at Georgia Southern 2/15 at Florida A&M 2/13 * at Georgia Southern 2/20 * Florida Internationa 2/23 * at Georgia State 2/27 South FloridaP 3/2 ! vs. UCF 3/3 ! vs. Stetson * NSWAC game # Aruba Sunshine Shootout (Ora ! NSWAC Tournament (Atlanta, Ora ! NSWAC Tournament (Atlanta, Ora ! NSWAC Tournament (Atlanta, Ora 1/24 \$ vs. Dayton 11/24 \$ vs. Dayton 11/25 \$ vs. Indiana State 11/28 Charleston Southern	al L W W W L W L W U U U U U U U U U U U U	63-72 91-88 82-92 93-92 88-75 104-105 85-70 81-91 70-89 69-44 47-75 74-71 73-55 60-83 73-63 68-70 67-62 77-83 72-88 86-75 69-70	12/1 South Alabama P 12/4 at Augusta State 12/8 at Chattanooga 12/17 at Campbell 12/20 \$ at Furman 12/21 \$ vs. Campbell 1/3 Kansas State P 1/5 * Georgia State C 1/10 * Florida A&M P 1/12 * Georgia Southern P 1/12 * Augusta State P 1/24 * at Florida International 1/26 * at Miami 1/28 at Florida 1/31 * Stetson P 2/2 at South Alabama 2/7 * at Georgia Southern 2/9 * at Florida A&M 2/14 * Miami P 2/16 * Florida International P 2/19 at Georgia Tech 2/23 at ETSU 3/2 * at Georgia State 3/7 ! at Florida A&M * NSWAC game \$ Furman Tournament (Greenville, ! NSWAC Tournament (Tallahassee	W W W L W W L W W U W U W U W U W W U W W W W	73-70 OT 95-81 65-64 61-73 65-66 67-60 66-63 57-60 80-46 70-73 83-76 102-64 83-64 57-69 86-83 OT 61-72 77-68 87-99 89-86 93-87 80-71 71-59 61-85 100-69 64-52 74-85	12/4 # 12/5 # 12/12 \$ 12/19 \$ 12/20 \$ 12/30	1992-93 (11-18, 4-8 Head Coach: Lea H vs. Boston Univ. at Georgia Tech Coastal Carolina c vs. Oklahoma vs. Southern Tennessee State P vs. Charlotte vs. Alabama State Georgia State c College of Charleston c at Southeastern Louisiana at UCF at Georgia Southern Alabama P Florida Atlantic P Florida International c Stetson c Georgia P at Georgia State at College of Charleston Southeastern Louisiana c UCF c South Florida c at Tennessee State at Florida International at Stetson vs. Southeastern Louisiana vs. Georgia State at Florida International	lenry W L W L W L W L W L W L W L W U W U W	59-82 68-46 60-69 64-72 73-84 57-75 77-60 53-56 67-65 61-69 61-60 51-93 69-91 73-56 64-86 75-68 57-65 52-78 51-69 41-59 68-66 OT 73-72 OT 66-70 53-73 80-85 67-65 64-60

_										
# Com	fort Inn Downtown Classic (Atla	nta, Ga.)		* TAAC game	}			2/20 * Stetson P	W	55-49
	Pizza Inn Classic (Jonesboro, Ark				rnament (Oreno, Maine)			2/22 * UCF ^p	W	61-45
	Blazer Invitational (Birmingham	ı, Ala.)		\$ UAB Blaze	r Classic (Birmingham, Al	a.)		2/27 * at College of Charleston	L	45-50
! TAAC	Tournament (Miami, Fla.)							3/1 * at Campbell	W	67-56
					1995-96 (16-11, 9-7			3/6 ! vs. Jacksonville State	L	52-64
	1993-94 (6-20, 1-11				Head Coach: Billy H			* TAAC game		
	Head Coach: Lea H	enry			s. Louisiana-Lafayette	W	75-56	# Coors Rocky Mountain Invitational (Ft. C		
12/4	at Florida A&M	W	71-60		nt McNeese State	L	59-64	\$ Northern Lights Invitational (Anchorag	je, Alaska)	
12/11	# vs. Alabama State	L	58-77		nt Alabama State	W	67-57	! TAAC Tournament (DeLand, Fla.)		
12/12	# at Tennessee Tech	L	53-72		Nestern Carolina ^c	W	57-52			
12/15	at South Florida	L	76-86		rs. Liberty	W	58-51	1997-98 (9-18, 7-9		
1/4	Columbus State ^P	W	91-74		nt South Alabama	L	62-68	Head Coach: Billy H	olmes	
1/8	at Troy	L	74-76		nt UNC Asheville	W	71-70	11/18 at Wofford	L	52-60
1/10	at Georgia	L	51-103		nt Campbell	L	57-67	11/24 Georgia Tech ^{cp}	L	65-70 OT
1/13	* at Stetson	L	62-75		nt College of Charleston	W	64-60	11/28 # vs. Northeastern Illinois	L	45-53
1/15	* at UCF	L	54-60		Florida International ^c	L	64-71	11/29 # vs. Jacksonville State	L	57-76
1/18	at Alabama	L	46-101		Florida Atlantic ^c	W	49-47	12/5 \$ at Rice	L	29-65
1/22	 * at College of Charleston 	W	65-62		.ynn ^P	W	55-54	12/6 \$ vs. VCU	L	32-64
1/27	 Southeastern Louisiana ^P 	L	77-90		Georgia Southern ^P	L	69-77	12/9 Georgia Southern ^{CP}	L	51-62
1/29	* Georgia State P	L	65-75		nt Georgia State	W	51-45	12/15 Brewton-Parker ^p	W	77-45
2/3	at Florida Atlantic	W	53-51		nt Jacksonville State	W	63-61	12/18 Winthrop ^p	W	70-57
2/5	* at Florida International	L	52-90		nt Southeastern Louisiana	L	57-59	12/30 at Florida A&M	L	56-66
2/10	* UCF ^c	L	80-84		Stetson ^c	L	45-56	1/3 * at Georgia State	L	53-82
2/12	* Stetson ^c	L	65-68	2/8 * 8	nt Florida Atlantic	L	49-69	1/8 * at Florida International	L	34-81
2/14	Georgia Tech ^P	L	57-62	2/10 * (Georgia State ^P	W	62-54	1/10 * at Florida Atlantic	L	59-64
2/16	Troy ^p	W	79-54	2/15 * 5	Southeastern Louisiana ^p	W	74-64	1/15 * Jacksonville State P	L	70-80 OT
2/19	* College of Charleston P	L	56-72	2/17 * .	Jacksonville State	W	63-54	1/17 * Samford ^P	W	71-59
2/24	* at Georgia State	L	62-74	2/22 * 8	nt Stetson	L	52-60	1/24 * Georgia State ^{cp}	W	67-64
2/26	* at Southeastern Louisiana	L	70-79	2/24 * 8	nt UCF	L	54-74	1/26 * at Samford	W	64-61
3/3	* Florida International P	L	58-90		Georgia Tech	W	64-61	1/31 * at Troy	L	56-57
3/5	Florida Atlantic ^P	W	75-67		College of Charleston P	W	72-63	2/5 * College of Charleston P	W	68-42
3/7	Georgia Southern P	L	52-66		Campbell	W	71-67 OT	2/7 * Campbell P	L	59-71
3/10	! at Southeastern Louisiana	L	60-77	1	s. Florida Atlantic	L	62-63	2/9 * Troy ^p	L	61-63
* TAAC				* TAAC game				2/14 * at Stetson	L	66-83
	tal Holiday Invitational (Cookevi	lle. Tenn.)			State Tournament (Lake C	harles, La.)		2/16 * at UCF	W	76-73
	Tournament (Hammond, La.)				ama Tournament (Mobile			2/19 * Florida International P	L	53-72
	, , , , , , , , , , , , , , , , , , , ,				ament (Hammond, La.)	, ,		2/21 * Florida Atlantic ^p	W	72-66
	1994-95 (6-20, 2-14)	TAAC)			, , , , , , , , ,			2/28 * at Jacksonville State	W	68-63
	Head Coach: Billy Ho				1996-97 (16-14, 8-8	TAAC)		3/5 ! vs. UCF	L	65-69
11/25	# at Maine	L	59-71		Head Coach: Billy H			* TAAC game		
11/26	# vs. Army	Ĺ	72-76	11/22 I	.ynn ^P	W	82-64	# Lady Eagle Classic (Hattiesburg, Mis	ss.)	
11/30	Florida Á&M ^P	L	60-63		lorida A&M ^c	W	61-42	\$ Rice Tournament (Houston, Texas)	•	
12/3	Alabama State ^c	W	75-55	1	nt Georgia Tech	L	79-98	! TAAC Tournament (Miami, Fla.)		
12/10	Georgia Southwestern	W	63-58	I .	s. Davidson	L	50-70	, , , , ,		
12/15	* College of Charleston	L	50-51	1	s. Sacramento State	W	68-60	1998-99 (9-18, 5-11	TAAC)	
12/17	* Campbell	Ī	64-78		nt Western Carolina	W	59-57	Head Coach: Billy H		
12/30	\$ vs. Eastern Kentucky	Ī	49-52		JNC Asheville P	W	55-51	11/15 McNeese State P	W	78-64
12/31	\$ vs. American	W	60-47	1	nt Georgia Southern		58-72	11/20 at Western Carolina	W	78-56
1/7	* at Georgia State	L	50-53		rs. Oregon	Ĺ	52-74	11/24 at Georgia Tech	 L	50-78
1/14	* at Southeastern Louisiana	Ĺ	54-71		nt Alaska-Anchorage	W	58-52	11/28 # vs. Baylor	Ī	53-71
1/19	* Stetson P	Ī	67-72		s. Weber State		50-58	11/29 # vs. Murray State	W	66-61
1/21	* UCF P	Ī	60-71		Campbell ^c	Ī	48-73	12/4 \$ vs. Wisconsin-Green Bay		48-68
1/26	* at Florida International	Ī	50-77		College of Charleston ^c	Ī	44-57	12/5 \$ vs. Montana State	Ī	73-74
1/28	* at Florida Atlantic	Ī	45-50		nt Florida International	į	57-63	12/12 at Louisiana State	Ī	42-71
2/2	* Florida International	Ī	47-67		nt Florida Atlantic	W	59-54	12/19 ^ vs. Morehead State	W	76-51
2/4	* Florida Atlantic	W	66-47	I .	nt Winthrop	W	73-61	12/17 vs. Horeneda State		54-74
2/7	at Georgia Southern		67-75	1	Georgia State ^P	W	78-67	1/2 * Jacksonville State P	i	55-72
		Ī	56-64		Jacksonville State ^c	W	74-67	1/4 * Samford CP	W	78-67
	* at IICF				Southeastern Louisiana ^c	W	55-51	1/7 * at Jacksonville State	vv L	55-68
2/9	ut ooi	i	/.? ₋ 50		manicastern Fampiana	V V	00-01	ון ו מו שטראשטוועוונד שומול	L	
2/9 2/11	* at Stetson	Ĺ	42-59 50-68			۱۸/	44.54	1/0 * at Trov	1	E/ EE
2/9 2/11 2/16	 at Stetson Southeastern Louisiana ^P 	L L W	50-68	1/29 \	Nofford ^P	W	64-56 80-61	1/9 * at Troy	L W	54-55 58-53
2/9 2/11 2/16 2/18	* at Stetson * Southeastern Louisiana P Lynn P	L U	50-68 77-64	1/29 \ 2/1 * a	Nofford ^P at UCF	W W	80-61	1/14 * at Florida Atlantic	W	58-53
2/9 2/11 2/16 2/18 2/22	* at Stetson * Southeastern Louisiana P Lynn P at Georgia Tech	L W L	50-68 77-64 49-82	1/29 \ 2/1 * a 2/6 * I	Nofford ^p at UCF Florida International ^c		80-61 40-58	1/14 * at Florida Atlantic 1/21 * at Georgia State	_	58-53 58-64
2/9 2/11 2/16 2/18 2/22 2/26	* at Stetson * Southeastern Louisiana P Lynn P at Georgia Tech * Georgia State C	L L	50-68 77-64 49-82 66-67 OT	1/29 \ 2/1 * a 2/6 * I 2/8 * a	Nofford ^P at UCF Florida International ^c at Georgia State	W L L	80-61 40-58 49-56	1/14 * at Florida Atlantic 1/21 * at Georgia State 1/23 * Campbell P	W L	58-53 58-64 55-69
2/9 2/11 2/16 2/18 2/22 2/26 3/2	* at Stetson * Southeastern Louisiana P Lynn P at Georgia Tech * Georgia State C * at College of Charleston	L W L L	50-68 77-64 49-82 66-67 OT 46-29	1/29 \\ 2/1 * a 2/6 * 1 2/8 * a 2/13 * a	Nofford ^P at UCF Florida International ^c at Georgia State at Southeastern Louisiana	W L L L	80-61 40-58 49-56 52-60	1/14 * at Florida Atlantic 1/21 * at Georgia State 1/23 * Campbell ^p 1/28 * at UCF	W L L L	58-53 58-64 55-69 49-70
2/9 2/11 2/16 2/18 2/22 2/26	* at Stetson * Southeastern Louisiana P Lynn P at Georgia Tech * Georgia State C	L L	50-68 77-64 49-82 66-67 OT	1/29 \\ 2/1 * a 2/6 * 1 2/8 * a 2/13 * a	Nofford ^P at UCF Florida International ^c at Georgia State	W L L	80-61 40-58 49-56	1/14 * at Florida Atlantic 1/21 * at Georgia State 1/23 * Campbell P	W L	58-53 58-64 55-69

2/4 * UCF P L 49-6	1/20 * Troy ^p L 45-53	1/11 * at Troy L 69-76
2/6 * Stetson P W 61-5	1/25 * Jacksonville P L 64-67 OT	1/14 Morris Brown P W 81-33
2/11 * at Campbell L 64-6'	1/27 * Stetson P L 58-63 OT	1/18 * at Florida Atlantic L 76-77
2/13 * Georgia State CP L 64-8	2/1 * at Jacksonville L 40-47	1/20 * at UCF L 59-78
2/18 * at Samford L 52-5	2/3 * at Stetson L 51-62	1/23 * Jacksonville ^p W 70-54
2/20 * Florida Atlantic P L 62-6	2/10 * at Troy L 74-82	1/25 * Stetson P W 84-69
2/27 * Troy P W 84-6	2/15 * UCF ^P L 55-61	1/30 * Jacksonville State P W 65-43
3/4 ! vs. Campbell L 74-7	2/17 * Florida Atlantic CP W 94-88 OT	2/1 * at Georgia State W 63-59
* TAAC game	2/22 * at Samford L 52-61	2/6 * at Gardner-Webb W 60-59
# USF Thanksgiving Invitational (Tampa, Fla.)	2/24 * at Jacksonville State L 60-62	2/8 * at Campbell W 67-61
\$ Holiday Inn L'eggs Classic (Las Cruces, N.M.)	3/1 * Campbell P L 59-61	2/13 * Samford P W 85-57
^ Lady Blazer Classic (Birmingham, Ala.)	3/3 * Georgia State P L 50-55	2/15 * Belmont ^c W 53-51
! TAAC Tournament (Atlanta, Ga.)	3/8 ! vs. Florida Atlantic W 81-50	2/20 * at Stetson L 46-49
	3/9 ! vs. Georgia State L 52-63	2/22 * at Jacksonville L 59-60
1999-00 (14-14, 9-9 TAAC)	* TAAC game	2/27 * UCF P L 76-80
Head Coach: Billy Holmes	! TAAC Tournament (Orlando, Fla.)	3/1 * Florida Atlantic ^p W 71-68
11/19 Western Carolina P W 76-7		3/8 * Troy ^p W 76-68
11/22 Brewton-Parker P W 68-5	2001-02 (16-13, 12-8 A-Sun)	3/13 ! vs. Georgia State L 50-63
11/23 Charleston Southern P W 58-5	Head Coach: Sharon Baldwin	* Atlantic Sun game
11/26 # at Auburn L 41-8	11/21 at Morris Brown W 86-50	# Lady Tiger Classic (Memphis, Tenn.)
11/27 # vs. Alabama State W 58-3	11/23 # vs. Eastern Illinois W 74-53	\$ Long Beach State Tournament
11/30 Florida State P L 62-7-	11/24 # at Texas A&M-C.C. L 53-70	! Atlantic Sun Tournament (Orlando, Fla.)
12/1 at Georgia Southern W 74-6	11/28 Winthrop P W 67-49	
12/4 * Samford P L 56-5	12/1 * Stetson P L 81-90 OT	2003-04 (13-15, 11-9 A-Sun)
12/6 * Jacksonville State CP W 58-5	12/3 * Jacksonville P W 76-52	Head Coach: Brenda Welch-Nichols
12/18 at McNeese State L 60-6	12/8 at Auburn L 59-97	11/21 ^ vs. Central Conn. St. W 68-56
12/19 at Louisiana State L 46-7	12/18 at Louisiana State L 31-87	11/22 ^ at Eastern Michigan L 40-92
1/6 * at UCF W 50-3	12/20 at Louisiana-Lafayette L 67-70 OT	11/26 at South Carolina L 78-99
1/8 * at Florida Atlantic L 63-7	1/3 * at Belmont L 70-79	12/1 * at Georgia State L 56-63
1/18 * at Troy W 61-5	1/12 * at UCF L 65-69	12/3 Georgia Southern P L 56-59
1/20 * Stetson P L 48-5	1/14 * at Florida Atlantic W 73-70	12/19 at Southern Miss L 44-65
1/22 * Jacksonville P W 62-4	1/19 * Georgia State P W 77-73	12/22 Winthrop P W 64-58
1/29 * at Georgia State L 53-6	1/21 * Campbell P L 58-69	12/30 at Winthrop L 61-71
2/3 * Campbell P L 53-6	1/24 * at Jacksonville State W 73-62	1/3 * Gardner Webb P W 68-63
2/5 * Georgia State P L 53-56 0	1/26 * at Samford W 68-54	1/5 * Campbell P W 60-57 OT
2/10 * at Jacksonville L 53-5	1/30 * Troy P W 64-59	1/8 * at Florida Atlantic W 66-62
2/12 * at Stetson W 57-5	2/2 * Jacksonville State P W 86-78	1/10 * at UCF W 66-60
2/19 * Troy ^{CP} W 56-4	2/4 * Samford P W 73-63	1/15 * Belmont P L 59-72
2/21 * at Campbell L 45-5	2/9 * at Campbell L 68-75 OT	1/17 * Lipscomb P W 67-48
2/24 * Florida Atlantic P W 59-5	2/11 * at Georgia State W 68-63	1/22 * at Stetson L 62-80
2/26 * UCF P W 49-3	2/14 * Florida Atlantic ^c L 84-90	1/24 * at Jacksonville W 64-51
3/2 * at Jacksonville State W 52-4	2/16 * UCF ^c L 56-73	2/1 * Troy U W 43-40
3/4 * at Samford L 58-7:	2/18 * at Troy W 59-56	2/4 * Georgia State U L 41-59
3/9 ! vs. Florida Atlantic L 52-6	2/23 * Belmont P W 78-71	2/9 * at Troy L 45-75
* TAAC game	2/28 * at Jacksonville W 64-59	2/12 * Jacksonville W 66-53
# Auburn Thanksgiving Classic (Auburn, Ala.)	3/2 * at Stetson L 64-66	2/14 * Stetson U L 72-76 30T
! TAAC Tournament (Pelham, Ala.)	3/7 ! vs. Belmont W 69-65	2/19 * at Belmont L 57-72
. Trail Tournament (Forman) Than	3/8 ! vs. Florida Atlantic L 72-76	2/22 * at Lipscomb L 60-85
2000-01 (6-23, 2-16 TAAC)	* Atlantic Sun Conference game	2/26 * UCF ^U L 39-68
Head Coach: Billy Holmes	# Koch Petroleum Classic (Corpus Christi, Texas.)	2/28 * Florida Atlantic W 81-73
11/17 Georgia Southern P L 55-7	! Atlantic Sun Tournament (Troy, Ala.)	3/4 * at Campbell W 58-57
11/20 Savannah State P W 69-4		3/6 * at Gardner Webb W 68-60
11/28 at Charleston Southern L 41-5		3/11 ! vs. UCF L 58-73
11/29 at Winthrop L 56-6		* Atlantic Sun game
12/2 * at Georgia State L 67-6	Head Coach: Brenda Welch-Nichols	^ EMU Lady Eagle Classic (Ypsilanti, Mich.)
12/2 at Georgia State E 67-6 12/4 * at Campbell L 51-7	11/25 Lipscomb P L 70-58	! Atlantic Sun Tournament (Dothan, Ala.)
12/8 at Auburn L 35-7	11/29 # vs. Michigan State L 62-81	
12/10 at Florida State L 43-6	11/30 # vs. Tennessee State L 65-69	2004-05 (12-16, 10-10 A-Sun)
12/10 at Florida State L 43-0 12/12 at Louisiana State L 47-7	12/5 at Georgia Tech L 50-96	Head Coach: Brenda Welch-Nichols
12/19 Louisiana-Lafayette P W 60-5 12/30 Morris Brown P W 69-4	The state of the s	11/19
1/4 * Jacksonville State P L 56-6'	I :	l
	, · •	
1/6 * Samford P L 50-6	12/28 at Baylor L 55-108 1/2 California P L 60-69	1
1/11 * at Florida Atlantic W 74-6 1/13 * at UCF L 53-5		
1/13 dt OCF L 33-3/	1/6 at Savannah State W 58-50	12/15 at Georgia Southern L 50-73

	s. Murray State	L	61-73	11/16	at Texas A&M	L	41-95	3/4 ! vs. ETSU	L	66-83
	🕻 vs. Eastern Illinois	L	59-73	11/24	\$ at South Carolina	L	30-77	* Atlantic Sun game		
1/3	* Georgia State	W	67-56	11/25	\$ vs. Bethune-Cookman	W	48-47	! Atlantic Sun Tournament (Nashville	, Tenn.)	
1/6	* at Jacksonville	W .	65-54	11/27	at Savannah State	L	50-59	0000 00 (47 47 47 40		
1/8	* at Stetson	L L	62-64 OT	11/30	* ETSU	L	29-56	2008-09 (17-14, 12-		
1/13	* Belmont * Linscomh	W	79-77 OT	12/2	* Kennesaw State	L	70-74	Head Coach: Janel	l Jones ,	/E 70
1/10	* Lipscomb * at UCF	L	51-56 45-60	12/9 12/19	Florida A&M at New Orleans	L	55-65 36-47	11/14 at Texas A&M 11/18 at South Carolina State	W	45-73 78-54
	* at Florida Atlantic	L	55-59	12/20	at SE Louisiana	L I	42-60	11/21 at Louisiana-Lafayette	W	71-62
	* Gardner-Webb	W	62-41	12/29	^ Savannah State	L I	44-65	11/24 at South Alabama	VV I	82-96
	* Campbell	W	63-48	12/30	^ UNC Asheville	ĺ	51-64	11/29 High Point	W	79-69
2/2	* at Georgia State		46-64	1/2	Mississippi State	i	37-50	12/3 * USC Upstate	W	79-75
2/5	* at Gardner Webb	Ĺ	58-60	1/6	* Stetson	Ĺ	50-57	12/5 * ETSU	W	77-61
	* at Campbell	W	67-57	1/11	* at Lipscomb	Ĺ	50-79	12/14 at Florida State	L	54-74
2/10	* Florida Atlantic	W	74-71 OT	1/13	* at Belmont	L	38-61	12/18 vs. Florida Atlantic	W	74-68
2/12	* UCF	L	59-64	1/18	* Gardner-Webb	L	28-49	12/19 vs. East Carolina	L	57-61
2/17	* at Lipscomb	L	47-54	1/20	* Campbell	L	41-67	12/29 at Wichita State	L	59-71
2/19	* at Belmont	L	70-74 OT	1/25	at North Florida	L	40-57	1/3 * at Campbell	L	50-56
4 4	* Stetson	W	66-56	1/27	* at Jacksonville	L	47-58	1/8 * at Jacksonville	L	78-60
<i>L</i> / <i>L</i> 0	* Jacksonville	W	60-48	2/4	* at Stetson	W	66-56	1/10 * at North Florida	W .	70-44
J/J	* Troy	W .	71-66	2/8	* Belmont	W	69-65	1/15 * FGCU	L	85-76 OT
0/10	^ vs. UCF	L	59-65 OT	2/10	* Lipscomb	W	58-49	1/17 * Stetson	W	58-44
	c Sun game			2/15	* at Campbell	L	53-58	1/22 * at Belmont	L L	69-71
	ops for the Cure Tournament (Da			2/17 2/22	* at Gardner-Webb * Jacksonville	L	46-58	1/24 * at Lipscomb 1/28 * Kennesaw State	W	68-56
	tate Holiday Classic (Ames, c Sun Tournament (Dothan,			2/24	* Jacksonville * North Florida	Ĺ	57-64 42-43	1/28 * Kennesaw State 2/2 * Campbell	W W	66-56 67-49
Alldiili	t Suil Ivulliallielli (Dutliali,	Ald.)		3/2	* at Kennesaw State	W	55-50	2/5 * North Florida	W	65-61
	2005-06 (14-15, 10-	10 Δ-Sun)		3/4	* at ETSU	VV I	59-81	2/7 * Jacksonville	VV I	61-54
	Head Coach: Brenda W		s	3/8	! vs. Belmont	Ĺ	52-64	2/9 * at Kennesaw State	ī	64-50
11/18	at Wake Forest		56-85		ic Sun game	-	02 01	2/12 * at Stetson	W	71-67
11/21	Cal Poly	Ĺ	66-74		Carolina Classic (Columbia,	S.C.)		2/14 * at FGCU	L	65-58
	s vs. Vermont	L	43-64		r Blade Holiday Classic (Ma			2/19 * Lipscomb	W	68-56
	s vs. Pacific	W	55-52		c Sun Tournament (Dothan, .			2/21 * Belmont	W	70-61
12/3	* at Campbell	L	47-54					2/26 * at USC Upstate	L	71-59
12/5	* at Gardner-Webb	L	49-74		2007-08 (4-26, 1-1			2/28 * at ETSU	W	90-79
12/15	at Southern Miss	W	51-49		Head Coach: Jane			3/5 ! vs. Stetson	W	84-51
12/19	New Orleans	W .	70-62 OT	11/9	South Carolina St.	W	58-55	3/6 ! vs. ETSU	L	82-60
12/29	at Florida A&M * Florida Atlantic	L L	54-66	11/11	Louisiana-Lafayette	W	72-61	* Atlantic Sun game	T)	
1/2	* Florida Atlantic * at Stetson	W	70-60 53-44	11/13	at Florida A&M	L	57-78	! Atlantic Sun Tournament (Nashville	, ienn.j	
1/3	* Lipscomb	W W	50-44 50-46	11/16 11/18	at Southern Miss at Miss. State	L	48-82 51-89	2009-10 (14-16, 11-	0 A_Gun)	
1/14	* Belmont	W	64-62	11/24	at Columbia	L I	51-60	Head Coach: Janel		
	* at Jacksonville	W	66-59	11/27	South Alabama	Ĺ	39-57	11/13 at Oklahoma	()01163	66-108
	* at North Florida	"	61-66	11/30	SE Louisiana	W	64-60	11/20 vs. Coll. of Charleston	ī	71-97
	* Kennesaw State	W	69-55	12/4	at Troy	 L	50-71	11/21 at Charleston Southern	W	87-77
	* ETSU	W	61-57	12/17	at Georgia	Ī	45-102	11/28 at Furman	W	75-62
	* at Belmont	L	55-66	12/21	at UNC Asheville	L	60-66	12/3 * Lipscomb	W	69-59
2/4	* at Lipscomb	L	47-58	12/28	at Louisville	L	74-99	12/5 * Belmont	W	98-69
4/10	* Stetson	W	60-55	12/30	at Xavier	L	54-79	12/11 Georgia Southern	L	45-76
4114	* at Florida Atlantic	L	75-82	1/5	 at Kennesaw State 	L	52-68	12/19 at Oklahoma State	L	68-100
4/10	* Campbell	L	58-68	1/12	* Jacksonville	L	60-74	12/21 at Texas Tech	L	49-60
4/10	* Gardner-Webb	L	74-77	1/14	* UNF	L	52-53	12/28 at High Point	L	71-81
L L0	* at ETSU	L	47-62	1/19	* at Stetson	L	70-74	12/30 at Winthrop	W .	58-49
2/26	* at Kennesaw State	L	65-75	1/21	* at FGCU	L	45-84	1/2 * at Jacksonville	L	57-72
J/ L	* Jacksonville * North Florida	W	76-64	1/26	* Belmont * Linscomh	L	36-54	1/4 al UNI	W	54-48
J/ 4	North Ftoriua	W	49-41	1/28	Libacollin	L	70-73	1/7 * Campbell	W	64-52
3/9 3/10	! vs. ETSU ! vs. Florida Atlantic	W	59-56 OT 65-70	2/2 2/4	* at USC Upstate * at ETSU	W	74-61 57-88	1/9 * ETSU 1/14 * at USC Upstate	W	60-81 57-53
	c Sun game	L	00-70	2/4	* Campbell	L I	57-66 49-53	1/16 * Kennesaw State	W	60-38
	c Sun game Casino Holiday Tournament (Gre	en Rav Wie 1		2/11	* Gardner-Webb	L I	47-33 65-76	1/21 * at Stetson	W	69-57
	: Sun Tournament (Dothan, 1			2/16	* Stetson	Ĺ	65-77	1/23 * at FGCU	vv L	77-84
. Accumul	, san ivamamone (bouldil), i	· ··········		2/18	* FGCU	Ĺ	67-74	1/30 * Stetson	W	65-51
	2006-07 (5-25, 4-1	4 A-Sun1		2/23	* at UNF	Ĺ	55-63	2/1 * FGCU		62-67
	Head Coach: Sybil			2/25	* at Jacksonville	Ĺ	66-84	2/4 * at Kennesaw State	Ĺ	51-52
11/10	at Georgia Tech	L	48-87	3/1	* Kennesaw State	L	70-77	2/8 * USC Upstate	L	78-87
	-			I				•		

2/11 *	at ETSU	L	71-83	1/21 * North Florida	L	39-49	1/9 * at Northern Kentucky	L 61-72
2/13 *	at Campbell	L	60-66	1/26 * at Florida Gulf Coast	L	55-92	1/11 * at Lipscomb	W 79-72
2/18 *	UNF .	W	61-47	1/28 * at Stetson	L	46-68	1/16 * Stetson	L 60-72
2/20 *	Jacksonville	W	63-46	2/2 * ETSU	L	59-75	1/18 * Florida Gulf Coast	L 57-69
2/25 *	at Belmont	L	40-53	2/4 * USC Upstate	W	87-71	1/23 * at USC Upstate	L 62-63
2/27 *	at Lipscomb	W	76-70	2/11 * at Kennesaw State	L	68-70	1/25 * at ETSU	W 57-52
3/3 !		L	40-55	2/16 * at North Florida	Ĺ	49-66	2/1 * Kennesaw State	W 64-59
	Sun game			2/18 * at Jacksonville	L	78-84	2/6 * Northern Kentucky	L 64-72
	Sun Tournament (Macon, (Ga.)		2/23 * Lipscomb	W	67-61	2/8 * Lipscomb	W 76-71
		,		2/25 * Belmont	W	73-66	2/13 * at Florida Gulf Coast	L 57-99
	2010-11 (2-27, 2-1	8 A-Sun)		*Atlantic Sun game			2/15 * at Stetson	L 49-62
	Head Coach: Susie]g			2/20 * USC Upstate	W 79-71
11/12	at Auburn		61-79	2012-13 (20-12, 13	-5 A-Sun1		2/22 * ETSU	W 80-50
11/16	at Ga. Southern	Ī	52-71	Head Coach: Susie			3/1 * at Kennesaw State	W 74-53
11/19	Furman	L	47-63	11/9 Brevard	W	57-50	3/6 * at North Florida	W 71-65
11/27 ^		Ī	39-65	11/14 at Troy	W	96-90	3/8 * at Jacksonville	L 65-67
11/28 ^	vs. Alabama A&M	Ī	59-63	11/17 Jacksonville State	W	63-51	3/11 ^ at Jacksonville	W 59-36
12/2 *	at Belmont	W	69-56	11/20 at Notre Dame	I	36-93	3/15 ^ at Florida Gulf Coast	L 47-64
12/4 *	at Lipscomb		57-67	11/24 at Furman	Ĩ	64-73	+ Nashville, Tenn.	2 17 01
12/7	at Georgia	Ī	45-92	11/28 Davidson	W	46-43	* Atlantic Sun opponent	
12/20	Charleston Southern	Ī	68-71	12/4 at Georgia		38-80	^ Atlantic Sun Tournament	
12/22	UNC Asheville	Ĺ	73-76	12/7 at Georgia Southern	W	48-44	Accounts out Tournament	
12/28	at Georgia Tech	Ī	44-101	12/16 Alabama State	W	65-55	2014-15 (20-15, 9-9	SoCon)
1/3 *		Ī	68-83	12/19 at Florida State	" 1	42-94	Head Coach: Susie (
1/5 *	USC Upstate	Ī	64-70	12/17 High Point	i	57-62	11/14 % at Mississippi State	L 66-97
1/10 *	at Campbell	i	46-68	12/31 * Stetson	ī	41-74	11/21 % Jackson State	W 80-48
1/15 *	at Stetson	i	59-67	1/2 * Florida Gulf Coast	i	41-70	11/22 % Eastern Kentucky	W 69-64
1/17 *		i	52-87	1/5 * at Kennesaw State	W	71-46	11/25 Tennessee Tech	W 73-67
1/22 *	North Florida	i	54-56	1/12 * at Jacksonville	W	72-68	11/28 at Saint Louis	W 80-75 (20T)
1/24 *	Jacksonville	i i	78-80 OT	1/14 * at North Florida	W	56-43	11/30 at Southern Illinois	L 52-67
1/24 *	at Kennesaw State	i	56-79	1/19 * USC-Upstate	W	72-55	12/4 Georgia	L 49-68
1/29 *	at USC Upstate	i	63-74	1/21 * ETSU	W	79-64	12/4 deorgia Southern	W 84-61
1/31 *	at ETSU	L	62-100	1/26 * at Lipscomb	W	74-70	12/14 at Alabama	W 46-39
2/5 *		L I	64-77	1/28 * at N. Kentucky	W	77-67	12/14 at Atabania 12/16 Kennesaw State	L 56-76
2/10 *	Kennesaw State	W	82-76 OT	2/2 * Kennesaw State	W	57-36	12/19 Belmont	L 83-86
2/10 *		VV I	45-76	2/9 * North Florida	W	51-49	12/21 at College of Charleston	L59-72
2/14 *		L	40-70 62-71	2/11 * Jacksonville	W	68-61	12/29 at Jacksonville State	L39-72 L 66-67
2/14 *	at North Florida	L	49-70	2/16 * at ETSU	W	67-58	1/1 at North Florida	L 55-57
2/10 *	at Jacksonville	L	47-70 61-64		W	55-54	1/4 Florida A&M	W 61-47
2/24 *		L	62-67		VV	55-54 60-69	1/6 at Kennesaw State	W 54-44
	Belmont Lipscomb	L	67-70	1	W	53-31	1/10 * at Western Carolina	W 54-44 W 68-51
		L	0/-/U		vv L 62-89	23-31		
	Sun game	+ (Atlanta Ca)		2/28 * at Florida Gulf Coast		/0 7/	1/12 * at UNCG 1/17 * Wofford	W 74-73
Georgia S	tate Thanksgiving Tournament	l (Allania, Ga.)		ן טוב מו טופוטטוו	L W	60-74	1/1/ **********************************	W 80-51
	2011 12 (/ 22 / 1	/ A C)		3/7 \$ Jacksonville	W	65-53	1/19 * Furman	L 55-58
	2011-12 (6-23, 4-1			3/8 \$ Stetson	L	52-67	1/26 * ETSU	L 70-72
11/11	Head Coach: Susie	e Garaner ,	/1 77	3/21 ^ McNeese State	L	70-82	1/31 * at Chattanooga	L 59-71
11/11 11/1/	Auburn at Davidean	L	43-77 40.75	* Atlantic Sun game	Co.)		2/2 * at Samford	W 74-59
11/14 11/17	at Davidson	L	60-75 55-57	\$ Atlantic Sun Tournament (Macon,			2/7 * UNCG 2/9 * Western Carolina	W 80-62 W 82-60
	Georgia Southern	L		^ Women's Basketball Invitational (1st Round	u - Macon, Ga.)			
11/20	at UCF	L	43-72	2012 4/ (47 4/ 2	0 A C)		2/14 * at Furman	W 88-82 (OT)
11/23	at Wake Forest	L L	44-90	2013-14 (17-14, 9-			2/16 * at Wofford 2/21 * at ETSU	W 63-51
11/25	at High Point	W	75-67	Head Coach: Susie		17 //	LILI ULLIOU	L 49-70
12/1 *	at Libacollin	L	70-80	11/8 Western Carolina	W .	67-64	2/23 * Chattanooga	L 51-56
12/3 *	at Detillollt	W .	64-61	11/11 at Belmont	L	62-69	2/28 * Samford	W 70-65
12/6	Georgia	L	43-80	11/14 at Georgia	L W	41-72	3/5 ^ vs Wofford	W 75-54
12/18	Troy	W	69-59 OT	11/19 Troy	W	86-81	3/6 ^ vs ETSU	L 56-66
12/21	at UNC Asheville	Ļ	75-76	11/24 Furman	W .	71-67	3/19 ! Troy	W 83-68
12/28	Winthrop	L	74-88	11/29 + vs. Wisconsin	L	72-77	3/22 ! Marshall	W 73-71
12/30	Notre Dame	L ·	42-128	11/30 + vs. Elon	W .	68-56	3/25 ! at Siena	L 54-65
1/2 *	i turiua uuti cuast	L ·	50-98	12/4 Georgia Southern	L	54-61	* Southern Conference opponent	
1/4 *	Stetson	L	84-89	12/7 at Samford	W	56-52	^ Southern Conference Tournament	
1/7 *	at ETSU	L ·	46-72	12/17 at Jacksonville State	W	60-54	% Preseason WNIT	
1/9 *	at USC Upstate	L ·	56-77	12/20 at Alabama State	W	59-54	! Women's Basketball Invitational	
1/14 *	Kennesaw State	Ĺ	51-75	1/2 * North Florida	W .	62-48		
1/19 *	Jacksonville	L	65-76	1/4 * Jacksonville	L	67-71		
				I			I	

	2015-16 (24-9, 12	-2 SoCon)		2/2	* at Chattanooga	L	50-70	11/23	^ Memphis	L	53-59
	SoCon Regular Seaso		3	2/4	* at ETSU	W	71-56	11/25	^ Bowling Green	W	76-63
	Head Coach: Susi		•	2/9	* Western Carolina	W	84-53	11/28	at Georgia		60-67
11/13	Coastal Georgia	W	87-48	2/11	* UNCG	W	58-47	12/1	Kennesaw State	W	64-48
11/16	at Tennessee Tech	W	63-47	2/16	at vvoiioiu	W	61-46	12/5	Florida State	L	56-57
11/20	Georgia Southern	W	62-50	2/18	* at Furman	W	68-47	12/8	Charlotte	W	57-40
11/22	Saint Louis	L	60-68	2/25	* at Samford	W	76-68	12/18	at Howard	W	85-70
11/28	^ vs. Charlotte	L	62-72	3/2	! Wofford	W	67-42	12/21	at George Washington	W	61-53
11/29	^ vs. Howard	W	70-53	3/3	! Samford	W	63-52	12/30	UNC Asheville	W	61-47
12/2	at Georgia	ı	44-57	3/5	! Chattanooga	I	59-61	1/2	at Jacksonville	1	66-71
12/5	at Kennesaw State	W	72-61	3/16	+ at Alabama	Ī	57-81	1/6	Columbia	ī	68-72
12/13	Faulkner	W	86-33		nern Conference opponent	_	0, 01	1/12	*Samford	W	76-68(OT)
		VV									
12/15	at Florida State	L	36-79		Tournament (Asheville, N.C.)			1/17	*at Western Carolina	W	69-67
12/19	Southern Illinois	L	52-55	+ vvom	en's National Invitation Tournar	nent		1/19	*at UNCG	W	71-58
12/21	Jacksonville State	W	46-39					1/24	*Chattanooga	W	65-58
12/30	College of Charleston	W	66-58		2017-18 (30-3, 14-			1/26	*ETSU	W	64-41
1/2	North Florida	W	68-54		SoCon Regular Season	Champions		1/31	*at Wofford	W	81-79
1/4	at Florida A&M	W	54-50		SoCon Tournament C	hampions		2/2	*at Furman	W	75-60
	* at UNCG	W	86-78 OT		Head Coach: Susie			2/9	*at Samford	W	68-52
1/9	* at Western Carolina	W	92-88 OT	11/10	at Central Florida	W	73-64	2/14	*UNCG	W	85-73
1/16	* at Samford	W	63-60	11/12	at Florida Atlantic	W	66-55	2/16	*Western Carolina	W	71-55
1/41	Gilattaliooga	W .	67-44	11/16	Georgia Southern	W .	72-45	2/21	*at ETSU	W	83-77(OT)
1/20	LIJU	L	53-55	11/19	Georgia	L	54-72	2/23	*at Chattanooga	W	62-56
1/20	* at Wofford	W	70-61	11/24	 vs. Western Kentucky 	L	62-67	2/28	*Furman	W	66-62
1/30	* at Furman	W	61-50	11/26	^ vs. VCU	W	70-54	3/2	*Wofford	W	65-59
2/4	 Western Carolina 	W	63-42	11/30	at Campbell	W	58-57	3/7	! Western Carolina	W	55-32
2/6	* UNCG	W	81-47	12/3	Davidson	W	69-54	3/8	! Wofford	W	69-51
	* Samford	W	63-61	12/6	George Washington	W	61-44	3/10	! Furman	W	66-63
	* at ETSU	W	61-45	12/10	at UNC Asheville	W	67-56	3/22	# No. 2 Iowa		61-66
2/20		**	45-67	12/17	Winthrop	W	93-45) / L L	Coastal Carolina Classic	_	01-00
	* at Chattanooga * Wofford	L W						*			
4140	WOITOIU	W	80-32	12/19	South Carolina State	W	74-53		Southern Conference game		
2/27	* Furman	W	64-62	12/21	Howard	W	70-44	#	NCAA Tournament		
3/3	! UNCG	W	75-53	12/28	at North Carolina	W	97-86				
3/4	! Furman	W	64-50	12/30	at Charlotte	W	90-74	Note: N	Mercer played its home games	s at various v	enues in
3/6	! Chattanooga	L	57-65	1/4	* at Wofford	W	71-46		until the University Center op		
	+ at Georgia Tech	ı	56-73	1/6	* at Furman	W	86-64		n split games between Portei		
	rn Conference opponent	-	00 70	1/13	* at Samford	W	73-59		Coliseum until the late 1990s		
	anksgiving Classic			1/18	* UNCG	W	80-57		to the Macon Centreplex. Be		
	ournament			1/20	* Western Carolina	W	72-50		, the Bears returned to campi		
		mant		1/25		W	85-65				
+ wonner	i's National Invitation Tournai	lielit			dl E130	• • • • • • • • • • • • • • • • • • • •			ames but would face Homeco	Jillilly oppoli	ents at the
				1/27	* at Chattanooga	W	71-50	Macon	Coliseum or Centreplex.		
	2016-17 (25-7, 12			2/1	* Furman	W	65-53				
	SoCon Regular Seaso		6	2/3	* Wofford	W	80-39		Court Abbreviations		
	Head Coach: Susi	e Gardner		2/10	* Samford	W	48-45	C - Ma	con Coliseum		
11/11	Emmanuel	W	84-70	2/15	 * at Western Carolina 	W	53-46	CP - M	acon Centreplex		
11/13	at Georgia	L	64-72	2/17	* at UNCG	W	57-54		ter Gym		
11/16	Campbell	W	76-60	2/22	* Chattanooga	W	65-56		College (Forsyth, Ga.)		
11/18	Florida Atlantic	W	74-57	2/24	* ETSU	W	63-48		versity Center		
11/22	at Illinois	W	51-33	3/1	! Western Carolina	W	75-44	o - uili	voidity delited		
11/25	at Houston		64-60	3/2	! Samford	W	81-44				
		W									
11/29	at Georgia Southern	W	77-56	3/4	! ETSU	W .	68-53				
12/3	Kennesaw State	W	61-46	3/17	# at Georgia	L	63-68				
12/7	at Georgia Tech	L	50-70	* South	nern Conference opponent						
12/10	West Georgia	W	67-36	^ GSU	Thanksgiving Classic						
12/18	at Winthrop	W	71-48		n Tournament						
12/21	No. 7 Florida State	L	40-83		en's NCAA First Round						
12/29	at Davidson	W	67-60								
12/31	Paine College	W	93-50		2018-19 (25-8, 14-	l SoConl					
	* ETSU	W	73-50 72-55		SoCon Regular Season						
		VV									
1/7	* Chattanooga	L	56-74		SoCon Tournament C						
1/12	* at UNCG	W	77-64	44.5	Head Coach: Susie	baraner _.	Ę, , <u>,</u>				
1/14	* at Western Carolina	W	59-57	11/9	at Wake Forest	L	54-69				
1/17	* Furman	W	76-52	11/12	at Georgia Southern	W	79-72				
1/41	* Wofford	W	54-39	11/15	Florida	W	92-82				
1/28	* Samford	W	59-49	11/18	UCF	L	42-76				
				I			I				

Alabama: 1-3	Appalachian State: 0-2	1/13/05 W Macon 79-77 OT
Home: 0-1 ♦ Away: 1-2 ♦ Neutral: 0-0 1/21/93 L Macon 69-91	Home: 0-1 ♦ Away: 0-1 ♦ Neutral: 0-0 12/11/86 L Boone 64-69	2/19/05 L Nashville 70-74 0T 1/14/06 W Macon 64-62
1/18/94 L Tuscaloosa 46-101	12/11/86 L Booné 64-69 1/4/88 L Macon 65-88	2/2/06 L Nashville 55-66
12/14/14 W Tuscaloosa 46-39 3/16/17 L ^ Tuscaloosa 57-81	Arizona: 1-0	2/8/07 W Macon 69-65
	_ Home: 1-0 ♦ Away: 0-0 ♦ Neutral: 0-0	3/8/07 L 5 Dothan, Ala. 52-64
Alabama A&M: 0-1 Home: 0-0 ♦ Away: 0-0 ♦ Neutral: 0-1	1/3/85 W Macon 81-55	1/22/09 L Nashville 69-71
11/28/10 L Atlanta, Ga. 59-63	Army: 0-1	2/21/09 W Macon 70-61
UAB: 3-4	Home: 0-0 ♦ Away: 0-0 ♦ Neutral: 0-1 11/26/94 L Oreno, Maine 72-76	2/25/10 L Nashville 40-53
Home: 2-1 ♦ Away: 1-3 ♦ Neutral: 0-0 12/12/83 W Birmingham 71-67	Auburn: 9-12	12/2/10 W Nashville 69-56 2/24/11 L Macon 62-67
2/9/84 W Macon 96-72	Home: 4-4 ♦ Away: 5-8 ♦ Neutral: 0-0	12/3/11 W Nashville 64-61
1/19/85 L Birmingham 93-94 0T 1/30/85 W Macon 93-74	1/15/72 W Auburn 66-25 2/19/72 W Macon 57-27	2/25/12 W Macon 73-66 11/11/13 L Nashville 62-69
2/2/87 L Birmingham 48-73	2/24/73 W Auburn 63-28	12/19/14 L Macon 83-86
12/1/87 L Macon 59-90 12/20/98 L Birmingham 54-74	2/9/74 W Carrollton, Ga. 84-70 2/1/75 W Auburn 105-68	Berry: 10-4
, , , , , , , , , , , , , , , , , , ,	11/25/75 W Auburn 86-73	Home: 5-1 ♦ Away: 3-3 ♦ Neutral: 2-0
Alabama State: 7-2 Home: 3-0 ♦ Away: 2-1 ♦ Neutral: 2-1	1/10/76 W Macon 99-66 3/8/79 W Auburn 77-69	1970 L Macon 40-57 1971 L Mount Berry 36-67
1/4/86 W Macon 81-75	12/15/79 W Macon 77-68	1/29/72 W Macon 60-27
1/3/93 W Birmingham, Ala. 77-60	1/21/81 L Auburn 70-82 1/18/82 L Macon 47-67	2/4/72 W Mount Berry 43-42 1/12/74 W Mount Berry 57-50
12/11/93 I Cookeville Tenn 58-77	11/29/82 L Auburn 68-86	1/19/74 W Macon 64-58
11/28/95 W Montgomery 67-57	12/11/84 L Auburn 57-86	2/10/75 W Macon 69-60
11/27/99 W Auburn, Ala. 58-39 12/16/12 W Macon 65-55	12/11/85 L Auburn 50-101 2/23/87 L Macon 29-103	1/19/76 L Mount Berry 84-93 2/17/76 W Macon 87-69
12/20/13 W Montgomery 59-54	11/26/99 L Auburn 41-82	2/1/78 L Mount Berry 74-77
Alaska - Anchorage: 1-0	12/8/00 L Auburn 35-79 12/8/01 L Auburn 59-97	2/9/78 W Macon 85-78 2/3/84 W Chattanooga, Tenn. 52-46
Home: 0-0 ♦ Away: 1-0 ♦ Neutral: 0-0	11/12/10 L Auburn 61-79	2/2/85 W Chattanooga, Tenn. 78-68
12/20/96 W Anchórage 58-52	11/11/11 L Macon 43-77	Bethune-Cookman: 1-1
Albany State: 15-7	Augusta State: 7-3	Home: 0-0 ♦ Away: 0-1 ♦ Neutral: 1-0
Home: 5-4 ♦ Away: 9-2 ♦ Neutral: 1-1 12/11/75 W Albany 94-74	Home: 4-1 ◊ Away: 3-2 ◊ Neutral: 0-0 12/10/86 W Augusta 79-70	1/8/86 L Daytóna Beach 58-106 11/25/06 W Columbia, S.C. 48-47
11/19/76 W Albany 93-79 OT	1/3/87 L Macon 64-66	
2/26/77 W 2 Statesboro, Ga. 78-61	1/23/88 W Macon 62-54	Boston University: 1-0 Home: 0-0 ♦ Away: 0-0 ♦ Neutral: 1-0
12/5/77 L Albany 77-78 1/11/77 L Macon 72-83	11/29/88 W Augusta 70-66 2/6/89 W Macon 73-55	12/4/92 W Atlanta, Ga. 71-53
2/23/78 L 2 Valdosta. Ga. 70-78	12/11/89 L Augusta 50-59	Brevard: 1-0
12/14/78 L Macon 73-84 12/1/79 W Albany 114-86	1/11/90 W Macon 54-52 12/4/90 W Augusta 65-64	Home: 1-0 ♦ Away: 0-0 ♦ Neutral: 0-0 11/9/12 W Macon 57-50
1/10/80 W Macon 75-63	1/22/91 W Macon 83-64	
1/24/81 W Albany 96-83 2/16/81 L Macon 70-74	Austin Peay: 1-2	Brewton-Parker: 2-0 Home: 2-0 ♦ Away: 0-0 ♦ Neutral: 0-0
12/2/81 W Macon 80-56	Home: 0-1 ♦ Away: 1-1 ♦ Neutral: 0-0	12/15/97 W Macon 77-45
2/16/81 L Macon 70-74 12/2/81 W Macon 80-56 2/12/82 W Albany 75-68 2/1/83 W Albany 71-65 2/19/83 W Macon 92-72	12/5/75 W Clarksville 79-61 12/9/89 L Clarksville 67-85 2/15/90 L Macon 54-56	11/22/99 W Macon 68-50
2/19/83 W Macon 92-72 1/23/85 W Albany 74-64	2/15/90 L Macon 54-56	Bowling Green: 1-0 Home: 0-0 ♦ Away: 0-0 ♦ Neutral: 1-0
2/21/85 W Macon 82-63	Baylor: 0-2	11/25/18 W Conway 76-63
2/11/86 W Albany 67-66 2/21/87 L Macon 60-99	Home: 0-0 ♦ Away: 0-1 ♦ Neutral: 0-1 11/28/98 L Tampa, Fla. 53-71	Cal Poly: 0-1
1/25/88 L Albany 48-61	12/28/02 L Waco 55-108	Home: 0-1 ♦ Away: 0-0 ♦ Neutral: 0-0
12/10/88 W Albaný 62-60	Belhaven: 1-0	11/21/05 L Macon 66-74
Alcorn State: 1-0	Home: 0-0 ♦ Away: 0-0 ♦ Neutral: 1-0	California: 0-1
Home: 0-0 ♦ Away: 0-0 ♦ Neutral: 1-0 12/4/82 W Oxford, Miss. 96-65	12/19/75 W Columbus, Miss. 86-65	Home: 0-1 ♦ Away: 0-0 ♦ Neutral: 0-0 1/2/03 L Macon 60-69
American: 1-0	Belmont: 11-15 Home: 8-4 ◊ Away: 2-9 ◊ Neutral: 1-2	Campbell: 14-26
Home: 0-0 ♦ Away: 0-0 ♦ Neutral: 1-0	3/15/75 ^ Amarillo Texas 74-83	Home: 8-12 ♦ Away: 5-13 ♦ Neutral: 1-1
12/31/94 W Birmingham, Ala. 60-47	12/6/75 L Nashville 74-83 1/3/02 L Nashville 70-79 2/23/02 W Macon 78-71	1/2/88 L Macon 68-82
Anderson: 0-1	2/23/02 W Macon 78-71	1/2/90 W Macon 63-53
Home: 0-0 ♦ Away: 0-0 ♦ Neutral: 0-1 1/12/75 L Florence, S.C. 56-66	3/7/02 W 5 Troy, Ala. 69-65 2/15/03 W Macon 53-51	12/17/90 L Buies Creek 65-66 12/21/90 W Greenville, S.C. 66-63
.,,,,,,,,,,,,,,,,,,,,,,,,,,,,,,,,,,,	1/15/U4 L Macon 59-72	1/6/92 W Macon 60-51
	2/19/04 L Nashville 57-72	12/17/94 L Macon 64-78

01/105 1 5	. 0 1 50 /5	01/100		/0./0			
1/4/96 L Bu	uies Creek 50-65 uies Creek 57-67	2/4/99 L 1/6/00 W	Macon Orlando	49-60 50-36	Home: 1-0	lark College: 2-0 ◊ Away: 1-0 ◊ Neutral:	0-0
3/2/96 W Ma	acon 71-67 OT acon 48-73	2/26/00 W 1/13/01 L	Macon Orlando	49-33 53-54	2/9/85 W 2/23/85 W	Atlanta	80-71 95-93
3/1/97 W Bi	ies Creek 67-56	2/15/01 L	Macon	55-61	Z/Z3/03 VV	Macon	70-73
2/7/98 L Ma	acon 59-71 acon 55-69	1/12/02 L	Orlando Macon	65-69 56-73	∐omo, 1₋1	Clemson: 2-4 ♦ Away: 0-2 ♦ Neutral:	1_1
2/11/99 L Bu	ies Creek 64-67	2/16/02 L 1/20/03 L	Orlando	59-78	12/3/77 L	Clemson	81-95
3/4/99 L 4 At	lanta, Ga. 74-79 acon 53-64	2/27/03 L 1/10/04 W	Macon Orlando	76-80 66-60	12/20/77 L 12/2/78 L	Chapel Hill, N.C. Macon	66-109 81-93
2/21/00 L Bu	uies Creek 45-59	2/26/04 1	Macon	39-68	1/23/80 L	Clemson	85-88
3/1/01 I M:	uies Creek 51-79 acon 59-61	3/11/04 L 1/20/05 L	5 Dothan, Ala. Orlando	58-73 45-60	12/19/80 W 2/21/81 W	Columbus, Miss. Macon	86-83 79-78
1/21/02 L Ma	acon 58-69	2/12/05 L	Macon	59-64			,,,,
2/9/02 L Bu 2/8/03 W Bu	uies Creek 68-75 OT uies Creek 67-61	3/10/05 L 11/20/11 L	5 Dothan, Ala. Orlando	59-65 OT 43-72	Home: 1-0	eveland State: 1-0 ◇ˌAway: 0-0 ◊ Neutral:	0-0
1/5/04 W Ma	acon 60-57 OT	11/10/17 W 11/18/18 L	Orlando	73-64	2/18/84 W	Macon	69-62
1/29/05 W Ma	acon 63-48		Macon	42-76	Co	astal Carolina: 2-0	
2/7/05 W Bu 12/3/05 L Bu	uies Creek 67-57 uies Creek 47-54	Homa. N.	entral Michigan: 0-1 1 ◇ Away: 0-0 ◇ Neutra	I. N_N	Home: 1-0 1/4/92 W	♦ Away: 1-0 ♦ Neutral: Conway	0-0 81-52
2/16/06 L Ma	acon 58-68	12/21/89 L	Macon	64-71	12/12/92 W	Macon	68-46
1/20/07 L Ma 2/15/07 L Ru	acon 41-67 uies Creek 53-58	C	entral Missouri: 1-1		Co	astal Georgia: 1-0	
2/9/08 L Ma	acon 49-53	Home: 0-	0 ♦ Away: 0-0 ♦ Neutra	l: 1-1	Home: 1-0	♦ Away: 0-0 ♦ Neutral:	0-0
1/3/09 L Bu 2/2/09 W Ma	uies Creek 50-56 acon 67-49	12/20/80 W 3/21/85 L	Columbus, Miss. + Springfield, Mass.	92-81 79-82	11/13/15 W	Macon	87-48
1/7/10 W Ma	acon 64-52		arleston Southern: 5-5		Colle	ge of Charleston: 8-8	0 1
1/10/11 L Bu	ies Creek 46-68	Home: 3-	arteston Southern: 5-5 2 ♦ Away: 1-4 ♦ Neutra	l: 0-0	12/14/91 I		53-70
	acon 64-77 acon 76-60	12/3/86 L 1/10/87 W	Charleston Macon	71-78 109-83	2/17/92 W 1/9/93 W	Macon Macon	80-59 67-65
	uies Creek 58-57	12/8/87 I	Charleston	62-68	2/6/93 L	Charleston	51-69
Carso	n-Newman: 2-0	1/14/88 L 12/8/88 W	Macon Charleston	73-76 118-78	1/22/94 W 2/19/94 L	Charleston Macon	65-62 56-72
Home: 1-0 ♦ A	way: 1-0 ♦ Neutral: 0-0	11/28/89 W 11/23/99 W	Macon	98-69	12/15/94 L	Macon	50-51
	efferson City 100-73 acon 101-84	11/23/99 W 11/28/00 L	Macon Charleston	58-52 41-58	3/2/95 W 1/6/96 W	Charleston Charleston	46-29 64-60
	atawba: 1-0	11/21/09 W 12/20/10 L	Charleston Macon	87-77 68-71	2/29/96 W 1/4/97 L	Macon Macon	72-63 44-57
Home: 0-0 ♦ A	.way: 0-0 ♦ Neutral: 1-0	12/20/10 L		00-71	2/27/97 L	Charleston	45-50
1/11/75 W Fl	orence, S.C. 74-38	Home: 2-	Charlotte: 3-3 N ∧ Away: 1-1 ∧ Neutra	I· N-2	2/5/98 W 11/20/09 L	Macon North Charleston	68-42 71-97
	nnecticut State: 1-0	1/9/84 W	0 ♦ Away: 1-1 ♦ Neutra Macon	79-59	12/21/14 L	Charleston	59-72
Home: U-U ♥ A 11/21/03 W Yp	way: 0-0 \Diamond Neutral: 1-0 silanti, Mich. 68-56	12/15/84 L 1/2/93 L	Charlotte Birmingham, Ala.	59-77 57-75	12/30/15 W	Macon	66-58
-	JCF: 17-27	11/28/15 L 12/30/17 W 12/8/18 W	Atlanta, Ga.	62-72 90-74	Homo, N 1	Columbia: 0-2	0.0
Home: 8-9 ♦ Av	way: 7-15 ♦ Neutral: 2-3	12/30/17 W	Charlotte Macon	57-40	11/24/07 L	♦ Away: 0-1 ♦ Neutral: New York	51-60
11/25/84 L Or	lańdo 83-97 rmingham, Ala. 96-64		Chattanooga: 6-16		1/6/18 L	Macon	68-72
2/6/86 L Or	landŏ 81-91	llama /	6 ♦ Away: 2-8 ♦ Neutra	l: 0- <u>2</u>		lumbus State: 1-0	0.0
2/25/86 W Ma 2/6/87 W Ma	acon 93-89 acon 96-92	2/4/84 L 2/11/85 W	Macon Chattanooga	59-63 50-61	Home: 1-U 1/4/94 W	♦ Away: 0-0 ♦ Neutral: Macon	U-U 91-74
2/13/87 L Or 1/7/88 L Or	lando 86-89	2/11/85 W	Macon	113-84 65-85		Converse: 2-0	
2/13/88 W Ma	acon 74-72	12/5/85 L 1/21/86 L	Chattanooga Macon	76-78	. Home: 1-0	♦ Away: 1-0 ♦ Neutral:	0-0
	·lando 82-92 acon 85-70	12/19/86 L 1/31/87 I	Chattanooga Macon	60-74 96-115	1/28/88 W 2/4/89 W	Macon Spartanburg	90-80 74-71
3/2/89 W 3 At	lanta, Ga. <u>86-75</u>	11/30/83 L 2/4/84 L 2/11/85 W 12/5/85 L 1/21/86 L 1/31/87 L 1/31/87 L 1/18/89 L 1/38/90 L 1/31/15 L 2/23/15	Chattanooga	53-101			74 / 1
	acon 77-73 ·lando 71-82	1/18/89 L 12/8/90 L	Macon Chattanooga	104-105 61-73	Home: 1-0	Coppin State: 1-0 ◊ Away: 0-0 ◊ Neutral:	0-0
11/30/91 W Or	lando 82-64	1/31/15 L	Chattanooga	59-71	1/17/92 W	Macon	73-53
2/13/93 W M	lando 61-60 acon 68-66 OT	2/23/15 L 1/21/16 W	Macon Macon	51-56 67-44		Davidson: 3-2	
1/15/94 L Or	lando 54-60	2/20/16 L	Chattanooga	45-67 57-65	Home: 2-0	♦ Away: 1-1 ♦ Neutral:	0-1 50-70
1/21/95 L Ma	acon 60-71	1/7/17 L	6 Asheville, N.C. Macon	56-74	11/29/96 L 11/14/11 L	Fort Collins, Colo. Davidson	60-75
2/9/95 L Or 2/24/96 I Or	tlando 56-64 tlando 54-74	2/2/17 L 3/5/17 I	Chattanooga 6 Asheville, N.C.	50-70 59-61	11/28/12 W 12/29/16 W	Macon Davidson	46-43 67-60
2/1/97 W Or	lando 80-61	2/23/15 L 1/21/16 W 2/20/16 L 3/6/16 L 1/7/17 L 2/2/17 L 3/5/17 L 1/27/18 W	Chattanooga	71-50	12/3/17 W	Macon	69-54
2/22/9/ W Ma	acon 61-45 ·lando 76-73	2/22/18 W 1/24/19 W	Macon Macon	65-56 65-58		Dayton: 0-1	
3/5/98 L 4 Mi	iami, Fla. 65-69	2/23/19 W	Chattanooga	62-56	Home: 0-0	♦ Away: 0-0 ♦ Neutral:	0-1
1/28/99 L Or	lando 49-70				11/24/89 L	Orlando, Fla.	66-75

DeKalb-Central: 4-0	11/22/14 W Macon 69-64	1/10/98 L Boca Raton 59-64
Home: 2-0 ♦ Away: 2-0 ♦ Neutral: 0-0 1/12/73 W DeKalb 86-21	Eastern Michigan: 0-1	2/21/98 W Macon 72-66 1/14/99 W Boca Raton 58-53
1/26/73 W Macon 65-30	Home: 0-0 ♦ Away: 0-1 ♦ Neutral: 0-0	2/20/99 L Macon 62-67
1/11/74 W DeKalb 71-37 2/16/74 W Macon 57-26	11/22/03 L Ypsilánti 40-92	1/8/00 L Boca Raton 63-70 2/24/00 W Macon 59-56
	Elon: 2-0	3/9/00 L 4 Pelham, Ala. 52-66
Delta State: 2-1 Home: 0-0 ♦ Away: 0-1 ♦ Neutral: 2-0	Home: 0-0 ♦ Away: 1-0 ♦ Neutral: 1-0 1/22/79 W Elon 77-59	1/11/01 W Boca Raton 74-64 2/17/01 W Macon 94-88 OT
3/9/74 W \$ Winter Park, Fla. 65-52	11/30/13 W Nashville, Tenn. 68-56	3/8/01 W 4 Orlando, Fla. 81-50
12/6/76 L Cleveland 66-101 3/9/79 W \$ Auburn, Ala. 71-68	Emannuel: 1-0	1/14/02 W Boca Raton 73-70 2/14/02 L Macon 84-90
	Home: 1-0 ♦ Away: 0-0 ♦ Neutral: 0-0	3/8/02 L 5 Troy, Ala. 72-76
District of Columbua: 0-1	11/11/16 W Macon 84-70	1/18/03 L Boća Raton 76-77 3/1/03 W Macon 71-68
Home: 0-1 ♦ Away: 0-0 ♦ Neutral: 0-0 12/2/83 L Macon 60-66	Faulkner: 1-0	1/8/04 W Boca Raton 66-62
Foot Carolina, 1.2	Home: 1-0 ♦ Away: 0-0 ♦ Neutral: 0-0	2/28/04 W Macon 81-73 1/22/05 L Boca Raton 55-59
East Carolina: 1-2 . Home: 0-0 ♦ Away: 0-0 ♦ Neutral: 1-2	12/13/15 W Macon 86-33	2/10/05 W Macon 74-71 OT
12/22/79 W Chapel Hill, N.C. 81-66	Florida: 4-4	1/2/06 W Macon 70-60
1/22/83 L Colúmbia, S.C. 67-71 12/19/08 L Nassau, Bahamas 57-61	Home: 3-1 ♦ Away: 1-3 ♦ Neutral: 0-0 11/28/78 W Gainesville 80-66	2/12/06 L Boca Raton 75-82 3/10/06 L 5 Dothan, Ala. 65-70
•	11/19/79 W Macon 99-65	12/18/08 W Nassau, Bahamas 74-68
East Tennessee State: 21-18 Home: 9-6 ♦ Away: 9-9 ♦ Neutral: 3-3	12/19/81 W Macon 87-85 2/6/82 L Gainesville 62-75	11/18/16 W Macon 74-57 11/12/17 W Boca Raton 66-55
12/13/80 L Johnson City 82-90	2/15/89 L Gainesville 68-70	
2/17/82 W Macon 47-39 11/24/82 L Johnson City 58-68	1/31/90 L Macon 52-65 1/28/91 L Gainesville 61-72	Florida Gulf Coast: 0-15 Home: 0-7 ♦ Away: 0-8 ♦ Neutral: 0-0
2/20/84 W Macon 78-68	11/15/18 W Macon 92-82	1/21/08 L Fort Myers 45-84
12/5/84 W Johnson City 84-69 2/23/91 W Johnson City 100-69	Florida A&M: 12-17	2/18/08 L Macon 67-74 1/15/09 L Macon 85-76 OT
1/3/92 W Conway, S.C. 92-65	Home: $7-7 \lozenge \text{Away}$: $4-9 \lozenge \text{Neutral}$: $1-1$	2/14/09 L Fort Myers 65-58
1/28/06 W Macon 61-57	12/1/82 W Macon 93-78	1/23/10 L Fort Myers 77-84
3/9/06 W 5 Dothan Ala 59-56 OT	1/29/86 L Tallahassee 64-79	1/17/11 L Fort Myers 52-87
11/30/06 L Macon 29-56	1/9/87 L Macon 76-81	2/12/11 L Macon 45-76
11/30/06 L Macon 29-56 3/4/07 L Johnson City 59-81 2/4/08 L Johnson City 57-88	1/19/87 L Tallahassee 89-94 1/16/88 L Macon 51-93	1/2/12 L Macon 50-98 1/26/12 L Fort Myers 55-92
3/4/U8 L 5 Nashville, Ienn. 66-83	2/29/88 L Tallahassee 0-2 (for.)	1/2/13 L Macon 41-70
12/5/08 W Macon 77-61 2/28/09 W Johnson City 90-79	3/3/88 L 3 DeLand, Fla. 76-98 1/14/89 W Macon 93-92	2/28/13 L Fort Myers 62-89 1/18/14 L Macon 57-69
3/6/09 L 5 Nashville. Tenn. 60-82	0/11/00 I Tallahaaaaa /0.00	0/40/4/
	2/11/89 L Tallahassee 60-83	2/13/14 L Fort Myers 57-99
1/9/10 L Macon 60-81 2/11/10 L Johnson City 71-83	2/11/89 L IAUANASSEE 60-83 1/15/90 L Tallahassee 65-72 2/10/90 I Macon 69-70	2/13/14 L Fort Myers 57-99 3/15/14 L 5 Fort Myers 47-64
2/11/10 L Johnson City 71-83 1/3/11 L Macon 68-83	1/15/90 L Tallahassee 65-72 2/10/90 L Macon 69-70 1/10/91 L Macon 70-73	3/15/14 L 5 Fort Myers 47-64 Florida International: 3-23
2/11/10 L Johnson City 71-83 1/3/11 L Macon 68-83 1/31/11 L Johnson City 62-100	1/10/91 L Macon 70-73 2/9/91 W Tallahassee 93-87	3/15/14 L 5 Fort Myers 47-64 Florida International: 3-23 Home: 4-8 ◊ Away: 0-13 ◊ Neutral: 0-1
2/11/10 L Johnson City 71-83 1/3/11 L Macon 68-83 1/31/11 L Johnson City 62-100 1/7/12 L Johnson City 46-72	1/10/91 L Macon 70-73 2/9/91 W Tallahassee 93-87	3/15/14 L 5 Fort Myers 47-64 Florida International: 3-23 Home: 4-8 ♦ Away: 0-13 ♦ Neutral: 0-1 11/30/83 L Macon 59-63
2/11/10 L Johnson City 71-83 1/3/11 L Macon 68-83 1/31/11 L Johnson City 62-100 1/7/12 L Johnson City 46-72 2/2/12 L Macon 59-75 1/21/13 W Macon 79-64	1/10/91 L Macon 70-73 2/9/91 W Tallahassee 93-87	3/15/14 L 5 Fort Myers 47-64 Florida International: 3-23 Home: 4-8 ♦ Away: 0-13 ♦ Neutral: 0-1 11/30/83 L Macon 59-63 1/4/84 L Coral Gables, Fla. 68-71 12/19/85 L Miami 46-71
2/11/10 L Johnson City 71-83 1/3/11 L Macon 68-83 1/31/11 L Johnson City 62-100 1/7/12 L Johnson City 46-72 2/2/12 L Macon 59-75 1/21/13 W Johnson City 67-58 2/16/13 W Johnson City 67-58 1/25/14 W Johnson City 57-52	1/10/91 L Macon 70-73 2/9/91 W Tallahassee 93-87	3/15/14 L 5 Fort Myers 47-64 Florida International: 3-23 Home: 4-8 ♦ Away: 0-13 ♦ Neutral: 0-1 11/30/83 L Macon 59-63 1/4/84 L Coral Gables, Fla. 68-71 12/19/85 L Miami 46-71 1/24/87 L Miami 74-99 12/20/87 L Miami 53-81
2/11/10 L Johnson City 71-83 1/3/11 L Macon 68-83 1/31/11 L Johnson City 62-100 1/7/12 L Johnson City 46-72 2/2/12 L Macon 59-75 1/21/13 W Johnson City 67-58 2/16/13 W Johnson City 67-58 1/25/14 W Johnson City 57-52	1/10/91 L Macon 70-73 2/9/91 W Tallahassee 93-87	3/15/14 L 5 Fort Myers 47-64 Florida International: 3-23 Home: 4-8 ♦ Away: 0-13 ♦ Neutral: 0-1 11/30/83 L Macon 59-63 1/4/84 L Coral Gables, Fla. 68-71 12/19/85 L Miami 46-71 1/24/87 L Miami 74-99 12/20/87 L Miami 53-81
2/11/10 L Johnson City 71-83 1/3/11 L Macon 68-83 1/31/11 L Johnson City 62-100 1/7/12 L Johnson City 46-72 2/2/12 L Macon 59-75 1/21/13 W Johnson City 67-58 2/16/13 W Johnson City 67-58 1/25/14 W Johnson City 57-52	1/10/91 L Macon 70-73 2/9/91 W Tallahassee 93-87	Solution Solution
2/11/10 L Johnson City 71-83 1/3/11 L Macon 68-83 1/31/11 L Johnson City 62-100 1/7/12 L Johnson City 46-72 2/2/12 L Macon 59-75 1/21/13 W Johnson City 67-58 2/16/13 W Johnson City 67-58 1/25/14 W Johnson City 57-52	1/10/91 L Macon 70-73 2/9/91 W Tallahassee 93-87	Solution Solution
2/11/10 L Johnson City 71-83 1/3/11 L Macon 68-83 1/31/11 L Johnson City 62-100 1/7/12 L Johnson City 46-72 2/2/12 L Macon 59-75 1/21/13 W Macon 79-64 2/16/13 W Johnson City 67-58 1/25/14 W Johnson City 57-52 2/22/14 W Macon 80-50 1/26/15 L Macon 70-72 2/21/15 L Johnson City 49-70 3/6/15 L 6 Asheville, N.C. 56-66 1/23/16 L Macon 53-55 2/18/16 W Johnson City 61-75	1/10/91 L Macon 70-73 2/9/91 W Tallahassee 93-87	Florida International: 3-23 Home: 4-8 ♦ Away: 0-13 ♦ Neutral: 0-1 11/30/83 L Macon 59-63 1/4/84 L Coral Gables, Fla. 68-71 1/24/87 L Miami 46-71 1/24/87 L Miami 53-81 1/20/88 L Macon 62-82 1/216/88 L Miami 63-72 1/216/88 L Miami 63-72 1/29/90 L Macon 67-62 1/29/90 L Macon 71-80 1/216/90 L Miami 74-82 1/26/90
2/11/10 L Johnson City 71-83 1/3/11 L Macon 68-83 1/31/11 L Johnson City 62-100 1/7/12 L Johnson City 46-72 2/2/12 L Macon 59-75 1/21/13 W Macon 79-64 2/16/13 W Johnson City 67-58 1/25/14 W Johnson City 57-52 2/22/14 W Macon 80-50 1/26/15 L Macon 70-72 2/21/15 L Johnson City 49-70 3/6/15 L 6 Asheville, N.C. 56-66 1/23/16 L Macon 53-55 2/18/16 W Johnson City 61-75	1/10/91 L Macon 70-73 2/9/91 W Tallahassee 93-87 3/7/91 L 3 Tallahassee 74-85 1/11/92 W Tallahassee 78-66 2/6/92 W Macon 88-59 3/5/92 W 4 Statesboro, Ga. 76-60 12/4/93 W Tallahassee 71-60 11/30/94 L Macon 60-63 11/23/96 W Macon 61-42 12/30/97 L Tallahassee 56-66 11/23/04 W Macon 59-47 12/29/05 L Tallahassee 54-66 12/9/06 L Macon 55-65 11/13/07 L Tallahassee 57-78	Florida International: 3-23 Home: 4-8 ♦ Away: 0-13 ♦ Neutral: 0-1 11/30/83 L Macon 59-63 1/4/84 L Coral Gables, Fla. 68-71 12/19/85 L Miami 46-71 1/24/87 L Miami 74-99 12/20/87 L Miami 53-81 1/20/88 L Macon 62-82 12/16/88 L Miami 63-72 2/20/89 W Macon 67-62 1/29/90 L Miami 74-80 2/16/90 L Miami 74-82 1/24/91 L Miami 57-69 2/16/91 W Macon 80-71
2/11/10 L Johnson City 71-83 1/3/11 L Macon 68-83 1/31/11 L Johnson City 62-100 1/7/12 L Johnson City 46-72 2/2/12 L Macon 59-75 1/21/13 W Macon 79-64 2/16/13 W Johnson City 67-58 1/25/14 W Johnson City 57-52 2/22/14 W Macon 80-50 1/26/15 L Macon 70-72 2/21/15 L Johnson City 49-70 3/6/15 L 6 Asheville, N.C. 56-66 1/23/16 L Macon 53-55 2/18/16 W Johnson City 61-75	1/10/91 L Macon 70-73 2/9/91 W Tallahassee 93-87 3/7/91 L 3 Tallahassee 74-85 1/11/92 W Tallahassee 78-66 2/6/92 W Macon 88-59 3/5/92 W 4 Statesboro, Ga. 76-60 12/4/93 W Tallahassee 71-60 11/30/94 L Macon 60-63 11/23/96 W Macon 61-42 12/30/97 L Tallahassee 56-66 11/23/04 W Macon 59-47 12/29/05 L Tallahassee 54-66 12/9/06 L Macon 55-65 11/13/07 L Tallahassee 57-78 1/4/15 W Macon 61-47	Florida International: 3-23 Home: 4-8 ♦ Away: 0-13 ♦ Neutral: 0-1 11/30/83 L Macon 59-63 1/4/84 L Coral Gables, Fla. 68-71 12/19/85 L Miami 46-71 1/24/87 L Miami 74-99 12/20/87 L Miami 53-81 1/20/88 L Macon 62-82 12/16/88 L Miami 63-72 2/20/89 W Macon 67-62 1/29/90 L Miami 74-82 1/24/91 L Miami 74-82 1/24/91 L Miami 57-69 1/25/92 W Macon 80-71 1/25/92 W Macon 76-72 OT
2/11/10 L Johnson City 71-83 1/3/11 L Macon 68-83 1/31/11 L Johnson City 62-100 1/7/12 L Johnson City 46-72 2/2/12 L Macon 59-75 1/21/13 W Macon 79-64 2/16/13 W Johnson City 67-58 1/25/14 W Johnson City 57-52 2/22/14 W Macon 80-50 1/26/15 L Macon 70-72 2/21/15 L Johnson City 49-70 3/6/15 L 6 Asheville, N.C. 56-66 1/23/16 L Macon 53-55 2/18/16 W Johnson City 61-75	1/10/91 L Macon 70-73 2/9/91 W Tallahassee 93-87 3/7/91 L 3 Tallahassee 74-85 1/11/92 W Tallahassee 78-66 2/6/92 W Macon 88-59 3/5/92 W 4 Statesboro, Ga. 76-60 12/4/93 W Tallahassee 71-60 11/30/94 L Macon 60-63 11/23/96 W Macon 61-42 12/30/97 L Tallahassee 56-66 11/23/04 W Macon 59-47 12/29/05 L Tallahassee 54-66 12/9/06 L Macon 55-65 11/13/07 L Tallahassee 57-78	Florida International: 3-23 Home: 4-8 ♦ Away: 0-13 ♦ Neutral: 0-1 11/30/83 L Macon 59-63 1/4/84 L Coral Gables, Fla. 68-71 12/19/85 L Miami 46-71 1/24/87 L Miami 74-99 12/20/87 L Miami 53-81 1/20/88 L Macon 62-82 12/16/88 L Miami 63-72 2/20/89 W Macon 67-62 1/29/90 L Miami 74-82 1/24/91 L Miami 74-82 1/24/91 L Miami 57-69 1/25/92 W Macon 80-71 1/25/92 W Macon 76-72 OT
2/11/10 L Johnson City 71-83 1/3/11 L Macon 68-83 1/31/11 L Johnson City 62-100 1/7/12 L Johnson City 46-72 2/2/12 L Macon 59-75 1/21/13 W Macon 79-64 2/16/13 W Johnson City 57-52 2/22/14 W Macon 80-50 1/26/15 L Macon 70-72 2/21/15 L Johnson City 49-70 3/6/15 L 6 Asheville, N.C. 56-66 1/23/16 L Macon 53-55 2/18/16 W Johnson City 61-45 1/5/17 W Macon 72-55 2/4/17 W Johnson City 71-56 1/25/18 W Johnson City 71-56 1/25/18 W Johnson City 71-56 1/26/19 W Asheville, N.C. 68-53 1/26/19 W Macon 64-61	1/10/91 L Macon 70-73 2/9/91 W Tallahassee 93-87 3/7/91 L 3 Tallahassee 74-85 1/11/92 W Tallahassee 78-66 2/6/92 W Macon 88-59 3/5/92 W 4 Statesboro, Ga. 76-60 12/4/93 W Tallahassee 71-60 11/30/94 L Macon 60-63 11/23/96 W Macon 61-42 12/30/97 L Tallahassee 56-66 11/23/04 W Macon 59-47 12/29/05 L Tallahassee 54-66 12/9/06 L Macon 55-65 11/13/07 L Tallahassee 57-78 1/4/15 W Macon 61-47 11/30/99 L Macon 62-74 11/4/16 W Tallahassee 54-50	Florida International: 3-23 Home: 4-8 ♦ Away: 0-13 ♦ Neutral: 0-1 11/30/83
2/11/10 L Johnson City 71-83 1/3/11 L Macon 68-83 1/31/11 L Johnson City 62-100 1/7/12 L Johnson City 46-72 2/2/12 L Macon 59-75 1/21/13 W Macon 79-64 2/16/13 W Johnson City 67-58 1/25/14 W Johnson City 57-52 2/22/14 W Macon 80-50 1/26/15 L Macon 70-72 2/21/15 L Johnson City 49-70 3/6/15 L 6 Asheville, N.C. 56-66 1/23/16 L Macon 53-55 2/18/16 W Johnson City 61-45 1/5/17 W Macon 72-55 2/4/17 W Johnson City 71-56 1/25/18 W Johnson City 85-65 2/24/18 W Macon 63-48	1/10/91 L Macon 70-73 2/9/91 W Tallahassee 93-87 3/7/91 L 3 Tallahassee 74-85 1/11/92 W Tallahassee 78-66 2/6/92 W Macon 88-59 3/5/92 W 4 Statesboro, Ga. 76-60 12/4/93 W Tallahassee 71-60 11/30/94 L Macon 60-63 11/23/96 W Macon 61-42 12/30/97 L Tallahassee 56-66 11/23/04 W Macon 59-47 12/29/05 L Tallahassee 54-66 11/23/04 W Macon 59-47 12/29/06 L Macon 55-65 11/13/07 L Tallahassee 54-66 12/9/06 L Macon 55-65 11/13/07 L Tallahassee 57-78 1/4/15 W Macon 61-47 11/30/99 L Macon 62-74 11/4/16 W Tallahassee 54-50 Florida Atlantic: 22-14 Home: 13-2 ♦ Away: 7-8 ♦ Neutral: 2-4	Florida International: 3-23 Home: 4-8 ♦ Away: 0-13 ♦ Neutral: 0-1 11/30/83
2/11/10 L Johnson City 71-83 1/3/11 L Macon 68-83 1/31/11 L Johnson City 62-100 1/7/12 L Johnson City 46-72 2/2/12 L Macon 59-75 1/21/13 W Macon 79-64 2/16/13 W Johnson City 57-52 2/22/14 W Macon 80-50 1/26/15 L Macon 70-72 2/21/15 L Johnson City 49-70 3/6/15 L 6 Asheville, N.C. 56-66 1/23/16 L Macon 53-55 2/18/16 W Johnson City 61-45 1/5/17 W Macon 72-55 2/4/17 W Johnson City 71-56 1/25/18 W Johnson City 85-65 2/24/18 W Macon 63-48 3/4/18 W 6 Asheville, N.C. 68-53 1/26/19 W Macon 64-41 2/21/19	1/10/91 L Macon 70-73 2/9/91 W Tallahassee 93-87 3/7/91 L 3 Tallahassee 74-85 1/11/92 W Tallahassee 78-66 2/6/92 W Macon 88-59 3/5/92 W 4 Statesboro, Ga. 76-60 12/4/93 W Tallahassee 71-60 11/30/94 L Macon 60-63 11/23/96 W Macon 61-42 12/30/97 L Tallahassee 56-66 11/23/04 W Macon 59-47 12/29/05 L Tallahassee 54-66 11/23/04 W Macon 59-47 12/29/06 L Macon 55-65 11/13/07 L Tallahassee 54-66 12/9/06 L Macon 55-65 11/13/07 L Tallahassee 57-78 1/4/15 W Macon 61-47 11/30/99 L Macon 62-74 11/4/16 W Tallahassee 54-50 Florida Atlantic: 22-14 Home: 13-2 ♦ Away: 7-8 ♦ Neutral: 2-4	Florida International: 3-23 Home: 4-8 ♦ Away: 0-13 ♦ Neutral: 0-1 11/30/83
2/11/10 L Johnson City 71-83 1/3/11 L Macon 68-83 1/31/11 L Johnson City 62-100 1/7/12 L Johnson City 46-72 2/2/12 L Macon 59-75 1/21/13 W Macon 79-64 2/16/13 W Johnson City 67-58 1/25/14 W Johnson City 57-52 2/22/14 W Macon 80-50 1/26/15 L Macon 70-72 2/21/15 L Johnson City 49-70 3/6/15 L 6 Asheville, N.C. 56-66 1/23/16 L Macon 53-55 2/18/16 W Johnson City 61-45 1/5/17 W Macon 53-55 2/18/16 W Johnson City 61-45 1/5/17 W Macon 72-55 2/4/17 W Johnson City 71-56 1/25/18 W Johnson City 71-56 1/25/18 W Johnson City 85-65 2/24/18 W Macon 63-48 3/4/18 W 6 Asheville, N.C. 68-53 1/26/19 W Macon 63-77 Eastern Illinois: 1-1 Home: 0-0 ♦ Away: 0-0 ♦ Neutral: 1-1	1/10/91 L Macon 70-73 2/9/91 W Tallahassee 93-87 3/7/91 L 3 Tallahassee 74-85 1/11/92 W Tallahassee 78-66 2/6/92 W Macon 88-59 3/5/92 W 4 Statesboro, Ga. 76-60 12/4/93 W Tallahassee 71-60 11/30/94 L Macon 60-63 11/23/96 W Macon 61-42 12/30/97 L Tallahassee 56-66 11/23/04 W Macon 59-47 12/29/05 L Tallahassee 54-66 11/23/04 W Macon 59-47 12/29/06 L Macon 55-65 11/13/07 L Tallahassee 54-66 12/9/06 L Macon 55-65 11/13/07 L Tallahassee 57-78 1/4/15 W Macon 61-47 11/30/99 L Macon 62-74 11/4/16 W Tallahassee 54-50 Florida Atlantic: 22-14 Home: 13-2 ♦ Away: 7-8 ♦ Neutral: 2-4	Florida International: 3-23 Home: 4-8 ♦ Away: 0-13 ♦ Neutral: 0-1 11/30/83
2/11/10 L Johnson City 71-83 1/3/11 L Macon 68-83 1/31/11 L Johnson City 62-100 1/7/12 L Johnson City 46-72 2/2/12 L Macon 59-75 1/21/13 W Macon 79-64 2/16/13 W Johnson City 67-58 1/25/14 W Johnson City 57-52 2/22/14 W Macon 80-50 1/26/15 L Macon 70-72 2/21/15 L Johnson City 49-70 3/6/15 L Macon 70-72 2/21/15 L Johnson City 49-70 3/6/15 L 6 Asheville, N.C. 56-66 1/23/16 L Macon 53-55 2/18/16 W Johnson City 61-45 1/5/17 W Macon 72-55 2/4/17 W Johnson City 61-45 1/5/18 W Johnson City 71-56 1/25/18 W Johnson City 85-65 2/24/18 W Macon 72-55 2/4/17 W Johnson City 85-65 1/26/19 W Macon 63-48 3/4/18 W 6 Asheville, N.C. 68-53 1/26/19 W Macon 63-48 3/4/18 W 6 Asheville, N.C. 68-53 1/26/19 W Macon 64-41 2/21/19 W Johnson City 83-77	1/10/91 L Macon 70-73 2/9/91 W Tallahassee 93-87 3/7/91 L 3 Tallahassee 74-85 1/11/92 W Tallahassee 78-66 2/6/92 W Macon 88-59 3/5/92 W 4 Statesboro, Ga. 76-60 12/4/93 W Tallahassee 71-60 11/30/94 L Macon 60-63 11/23/96 W Macon 61-42 12/30/97 L Tallahassee 56-66 11/23/04 W Macon 59-47 12/29/05 L Tallahassee 54-66 11/23/04 W Macon 59-47 12/29/06 L Macon 55-65 11/13/07 L Tallahassee 54-66 12/9/06 L Macon 55-65 11/13/07 L Tallahassee 54-66 11/30/99 L Macon 61-47 11/30/99 L Macon 61-47 11/30/99 L Macon 62-74 11/4/16 W Tallahassee 54-50 Florida Atlantic: 22-14 Home: 13-2 ♦ Away: 7-8 ♦ Neutral: 2-4 2/3/92 W Macon 92-55 2/22/92 L Boca Raton 85-86 1/23/93 W Macon 73-56 1/23/94 W Boca Raton 53-51	Florida International: 3-23 Home: 4-8 ♦ Away: 0-13 ♦ Neutral: 0-1 11/30/83 L Macon 59-63 1/4/84 L Coral Gables, Fla. 68-71 12/19/85 L Miami 46-71 1/20/87 L Miami 53-81 1/20/88 L Macon 62-82 12/16/88 L Macon 67-62 1/29/90 L Macon 67-62 1/29/90 L Miami 74-82 1/24/91 L Miami 57-69 2/16/91 W Macon 71-80 2/16/91 W Macon 80-71 1/25/92 W Macon 76-72 OT 2/20/92 L Miami 50-71 1/28/93 L Macon 76-72 OT 2/20/92 L Miami 50-71 1/28/93 L Macon 64-86 2/25/93 L Miami 52-77 1/28/93 L Miami 52-77 1/28/94 L Miami 52-90 3/3/94 L Macon 58-90 1/26/95 L Miami 50-77 1/26/95 L Miami 50-77 1/21/95 L Macon 47-67 1/11/96 L Macon 47-67
2/11/10 L Johnson City 71-83 1/3/11 L Macon 68-83 1/31/11 L Johnson City 62-100 1/7/12 L Johnson City 46-72 2/2/12 L Macon 59-75 1/21/13 W Macon 79-64 2/16/13 W Johnson City 67-58 1/25/14 W Johnson City 57-52 2/22/14 W Macon 80-50 1/26/15 L Macon 70-72 2/21/15 L Johnson City 49-70 3/6/15 L Macon 70-72 2/21/15 L Johnson City 49-70 3/6/15 L 6 Asheville, N.C. 56-66 1/23/16 L Macon 53-55 2/18/16 W Johnson City 61-45 1/5/17 W Macon 72-55 2/4/17 W Johnson City 71-56 1/25/18 W Johnson City 71-56 1/25/18 W Johnson City 85-65 2/24/18 W Macon 63-48 3/4/18 W 6 Asheville, N.C. 68-53 1/26/19 W Macon 63-48 3/4/18 W 6 Asheville, N.C. 68-53 1/26/19 W Macon 64-41 2/21/19 W Johnson City 83-77 Eastern Illinois: 1-1 Home: 0-0 ♦ Away: 0-0 ♦ Neutral: 1-1 11/23/01 W Corpus Christi, Texas 74-53 12/30/04 L Ames, Iowa 59-73	1/10/91 L Macon 70-73 2/9/91 W Tallahassee 93-87 3/7/91 L 3 Tallahassee 74-85 1/11/92 W Tallahassee 78-66 2/6/92 W Macon 88-59 3/5/92 W 4 Statesboro, Ga. 76-60 12/4/93 W Tallahassee 71-60 11/30/94 L Macon 60-63 11/23/96 W Macon 61-42 12/30/97 L Tallahassee 56-66 11/23/04 W Macon 59-47 12/29/05 L Tallahassee 54-66 11/23/04 W Macon 55-65 11/13/07 L Tallahassee 54-66 12/9/06 L Macon 55-65 11/13/07 L Tallahassee 54-66 12/9/06 L Macon 55-65 11/13/07 L Tallahassee 54-66 11/29/06 L Macon 55-65 11/13/07 L Tallahassee 54-66 12/9/06 L Macon 55-65 11/13/07 L Tallahassee 57-78 1/4/15 W Macon 61-47 11/30/99 L Macon 62-74 11/4/16 W Tallahassee 54-50 Florida Atlantic: 22-14 Home: 13-2 ♦ Away: 7-8 ♦ Neutral: 2-4 2/3/92 W Macon 92-55 2/22/92 L Boca Raton 85-86 1/23/93 W Macon 73-56 1/23/94 W Boca Raton 53-51 3/5/94 W Macon 75-67 1/28/95 L Boca Raton 45-50	Florida International: 3-23 Home: 4-8 ♦ Away: 0-13 ♦ Neutral: 0-1 11/30/83 L Macon 59-63 1/4/84 L Coral Gables, Fla. 68-71 12/19/85 L Miami 46-71 1/20/87 L Miami 53-81 1/20/88 L Macon 62-82 12/16/88 L Macon 67-62 1/29/90 L Macon 67-62 1/29/90 L Miami 74-82 1/24/91 L Miami 57-69 2/16/91 W Macon 71-80 2/16/91 W Macon 80-71 1/25/92 W Macon 76-72 OT 2/20/92 L Miami 50-71 1/28/93 L Macon 76-72 OT 2/20/92 L Miami 50-71 1/28/93 L Macon 64-86 2/25/93 L Miami 52-77 1/28/93 L Miami 52-77 1/28/94 L Miami 52-90 3/3/94 L Macon 58-90 1/26/95 L Miami 50-77 1/26/95 L Miami 50-77 1/21/95 L Macon 47-67 1/11/96 L Macon 47-67
2/11/10 L Johnson City 71-83 1/3/11 L Macon 68-83 1/31/11 L Johnson City 62-100 1/7/12 L Johnson City 46-72 2/2/12 L Macon 59-75 1/21/13 W Macon 79-64 2/16/13 W Johnson City 67-58 1/25/14 W Johnson City 57-52 2/22/14 W Macon 80-50 1/26/15 L Macon 70-72 2/21/15 L Johnson City 49-70 3/6/15 L 6 Asheville, N.C. 56-66 1/23/16 L Macon 53-55 2/18/16 W Johnson City 61-45 1/5/17 W Macon 72-55 2/4/17 W Johnson City 61-45 1/5/17 W Macon 72-55 2/4/17 W Johnson City 71-56 1/25/18 W Johnson City 71-56 1/25/18 W Johnson City 85-65 2/24/18 W Macon 72-55 1/26/19 W Macon 63-48 3/4/18 W 6 Asheville, N.C. 68-53 1/26/19 W Macon 63-48 3/4/18 W 6 Asheville, N.C. 68-53 1/26/19 W Macon 63-48 3/4/18 W 6 Asheville, N.C. 68-53 1/26/19 W Macon 63-48 3/4/18 W 6 Asheville, N.C. 68-53 1/26/19 W Macon 63-48 3/4/18 W 6 Asheville, N.C. 68-53 1/26/19 W Macon 64-41 2/21/19 W Johnson City 83-77 Eastern Illinois: 1-1 Home: 0-0 ♦ Away: 0-0 ♦ Neutral: 1-1 11/23/01 W Corpus Christi, Texas 74-53 12/30/04 L Ames, Iowa 59-73	1/10/91 L Macon 70-73 2/9/91 W Tallahassee 93-87 3/7/91 L 3 Tallahassee 74-85 1/11/92 W Tallahassee 78-66 2/6/92 W Macon 88-59 3/5/92 W 4 Statesboro, Ga. 76-60 12/4/93 W Tallahassee 71-60 11/30/94 L Macon 60-63 11/23/96 W Macon 61-42 12/30/97 L Tallahassee 56-66 11/23/04 W Macon 59-47 12/29/05 L Tallahassee 54-66 12/9/06 L Macon 55-65 11/13/07 L Tallahassee 54-66 12/9/06 L Macon 55-65 11/13/07 L Tallahassee 57-78 1/4/15 W Macon 61-47 11/30/99 L Macon 61-47 11/30/99 L Macon 62-74 11/4/16 W Tallahassee 54-50 Florida Atlantic: 22-14 Home: 13-2 ♦ Away: 7-8 ♦ Neutral: 2-4 2/3/92 W Macon 92-55 2/22/92 L Boca Raton 85-86 1/23/93 W Macon 73-56 2/3/94 W Boca Raton 53-51 3/5/94 W Macon 75-67 1/28/95 W Macon 75-67 1/28/95 W Macon 75-67 1/28/95 W Macon 75-67	Florida International: 3-23 Home: 4-8 ♦ Away: 0-13 ♦ Neutral: 0-1 11/30/83 L Macon 59-63 1/4/84 L Coral Gables, Fla. 68-71 12/19/85 L Miami 46-71 1/20/87 L Miami 53-81 1/20/88 L Macon 62-82 1/216/88 L Macon 67-62 1/216/88 L Miami 63-72 2/20/89 W Macon 67-62 1/29/90 L Macon 71-80 2/16/90 L Miami 74-82 1/24/91 L Miami 57-69 2/16/91 W Macon 80-71 1/25/92 W Macon 76-72 OT 2/20/92 L Miami 50-71 1/25/93 L Miami 50-71 1/28/93 L Macon 64-86 2/25/93 L Miami 52-77 2/5/94 L Miami 52-77 2/5/94 L Miami 52-77 2/2/95 L Macon 58-90 1/26/95 L Miami 50-71 1/19/97 L Miami 57-63 2/6/97 L Macon 40-58 1/8/98 L Miami 57-63
2/11/10 L Johnson City 71-83 1/3/11 L Macon 68-83 1/31/11 L Johnson City 62-100 1/7/12 L Johnson City 46-72 2/2/12 L Macon 59-75 1/21/13 W Macon 79-64 2/16/13 W Johnson City 67-58 1/25/14 W Johnson City 57-52 2/22/14 W Macon 80-50 1/26/15 L Macon 70-72 2/21/15 L Johnson City 49-70 3/6/15 L 6 Asheville, N.C. 56-66 1/23/16 L Macon 53-55 2/18/16 W Johnson City 49-70 3/6/15 L 6 Asheville, N.C. 56-66 1/23/16 L Macon 72-55 2/18/16 W Johnson City 61-45 1/5/17 W Macon 72-55 2/4/17 W Johnson City 71-56 1/25/18 W Johnson City 71-56 1/25/18 W Johnson City 85-65 2/24/18 W Macon 63-48 3/4/18 W 6 Asheville, N.C. 68-53 1/26/19 W Macon 63-48 3/4/18 W 6 Asheville, N.C. 68-53 1/26/19 W Macon 63-48 3/4/18 W 6 Asheville, N.C. 68-53 1/26/19 W Macon 64-41 2/21/19 W Johnson City 83-77 Eastern Illinois: 1-1 Home: 0-0 ♦ Away: 0-0 ♦ Neutral: 1-1 11/23/01 W Corpus Christi, Texas 74-53 12/30/04 L Ames, Iowa 59-73 Eastern Kentucky: 2-2 Home: 1-0 ♦ Away: 0-0 ♦ Neutral: 1-2 12/18/76 W Columbus, Miss. 108-88	1/10/91 L Macon 70-73 2/9/91 W Tallahassee 93-87 3/7/91 L 3 Tallahassee 74-85 1/11/92 W Tallahassee 78-66 2/6/92 W Macon 88-59 3/5/92 W 4 Statesboro, Ga. 76-60 12/4/93 W Tallahassee 71-60 11/30/94 L Macon 60-63 11/23/96 W Macon 61-42 12/30/97 L Tallahassee 56-66 11/23/04 W Macon 59-47 12/29/05 L Tallahassee 54-66 12/9/06 L Macon 55-65 11/13/07 L Tallahassee 54-66 12/9/06 L Macon 55-65 11/13/07 L Tallahassee 57-78 1/4/15 W Macon 61-47 11/30/99 L Macon 61-47 11/30/99 L Macon 62-74 11/4/16 W Tallahassee 54-50 Florida Atlantic: 22-14 Home: 13-2 ♦ Away: 7-8 ♦ Neutral: 2-4 2/3/92 W Macon 92-55 2/22/92 L Boca Raton 85-86 1/23/93 W Macon 73-56 2/3/94 W Boca Raton 53-51 3/5/94 W Macon 75-67 1/28/95 W Macon 75-67 1/28/95 W Macon 75-67 1/28/95 W Macon 75-67	Florida International: 3-23 Home: 4-8 ♦ Away: 0-13 ♦ Neutral: 0-1 11/30/83 L Macon 59-63 1/4/84 L Coral Gables, Fla. 68-71 12/19/85 L Miami 46-71 1/20/87 L Miami 53-81 1/20/88 L Macon 62-82 12/16/88 L Macon 67-62 1/29/90 L Macon 67-62 1/29/90 L Miami 74-82 1/24/91 L Miami 57-69 2/16/91 W Macon 71-80 2/16/91 W Macon 80-71 1/25/92 W Macon 76-72 OT 2/20/92 L Miami 50-71 1/28/93 L Macon 76-72 OT 2/20/92 L Miami 50-71 1/28/93 L Macon 64-86 2/25/93 L Miami 52-77 1/28/93 L Miami 52-77 1/28/94 L Miami 52-90 3/3/94 L Macon 58-90 1/26/95 L Miami 50-77 1/26/95 L Miami 50-77 1/21/95 L Macon 47-67 1/11/96 L Macon 47-67
2/11/10 L Johnson City 71-83 1/3/11 L Macon 68-83 1/31/11 L Johnson City 62-100 1/7/12 L Johnson City 46-72 2/2/12 L Macon 59-75 1/21/13 W Macon 79-64 2/16/13 W Johnson City 67-58 1/25/14 W Johnson City 57-52 2/22/14 W Macon 80-50 1/26/15 L Macon 70-72 2/21/15 L Johnson City 49-70 3/6/15 L 6 Asheville, N.C. 56-66 1/23/16 L Macon 53-55 2/18/16 W Johnson City 61-45 1/5/17 W Macon 72-55 2/4/17 W Johnson City 61-45 1/5/17 W Macon 72-55 2/4/17 W Johnson City 71-56 1/25/18 W Johnson City 71-56 1/25/18 W Johnson City 85-65 2/24/18 W Macon 63-48 3/4/18 W 6 Asheville, N.C. 68-53 1/26/19 W Macon 63-48 3/4/18 W 6 Asheville, N.C. 68-53 1/26/19 W Macon 63-48 3/4/18 W 6 Asheville, N.C. 68-53 1/26/19 W Macon 63-48 3/4/18 W 6 Asheville, N.C. 68-53 1/26/19 W Macon 64-41 2/21/19 W Johnson City 83-77 Eastern Illinois: 1-1 Home: 0-0 ♦ Away: 0-0 ♦ Neutral: 1-1 11/23/01 W Corpus Christi, Texas 74-53 12/30/04 L Ames, Iowa 59-73	1/10/91 L Macon 70-73 2/9/91 W Tallahassee 93-87 3/7/91 L 3 Tallahassee 74-85 1/11/92 W Tallahassee 78-66 2/6/92 W Macon 88-59 3/5/92 W 4 Statesboro, Ga. 76-60 12/4/93 W Tallahassee 71-60 11/30/94 L Macon 60-63 11/23/96 W Macon 61-42 12/30/97 L Tallahassee 56-66 11/23/04 W Macon 59-47 12/29/05 L Tallahassee 54-66 11/23/04 W Macon 55-65 11/13/07 L Tallahassee 54-66 12/9/06 L Macon 55-65 11/13/97 W Macon 62-74 11/30/99 L Macon 62-74 11/30/99 L Macon 73-56 1/23/93 W Macon 73-56 1/23/94 W Boca Raton 85-86 1/23/94 W Macon 75-67 1/28/95 L Boca Raton 45-50 2/4/95 W Macon 66-47 1/13/96 W Macon 66-47 1/13/96 W Macon 49-47	Florida International: 3-23 Home: 4-8 ♦ Away: 0-13 ♦ Neutral: 0-1 11/30/83 L Macon 59-63 1/4/84 L Coral Gables, Fla. 68-71 12/19/85 L Miami 46-71 1/20/87 L Miami 53-81 1/20/88 L Macon 62-82 1/216/88 L Macon 67-62 1/216/88 L Miami 63-72 2/20/89 W Macon 67-62 1/29/90 L Macon 71-80 2/16/90 L Miami 74-82 1/24/91 L Miami 57-69 2/16/91 W Macon 80-71 1/25/92 W Macon 76-72 OT 2/20/92 L Miami 50-71 1/25/93 L Miami 50-71 1/28/93 L Macon 64-86 2/25/93 L Miami 52-77 2/5/94 L Miami 52-77 2/5/94 L Miami 52-77 2/2/95 L Macon 58-90 1/26/95 L Miami 50-71 1/19/97 L Miami 57-63 2/6/97 L Macon 40-58 1/8/98 L Miami 57-63

Florida Southern: 1-0 Home: 1-0 \(\rightarrow \text{Away: 0-0 } \rightarrow \text{Neutral: 0-0} \) 1/25/85 \(\text{W} \) \(\text{Macon} \) 98-76	2/5/05 L Boiling Springs 58-60 12/5/05 L Boiling Springs 49-74 2/18/06 L Macon 74-77 1/18/07 L Macon 28-49	2/12/76 W Macon 64-62 2/5/77 W Macon 72-58 2/21/77 W Statesboro 88-75 2/24/77 W 2 Statesboro 95-92
Florida State: 8-8 Home: 2-3 \(\rightarrow \) Away: 2-5 \(\rightarrow \) Neutral: 4-0 3/9/73 \(\rightarrow \) Carrollton, Ga. 70-42 2/8/74 \(\rightarrow \) Carrollton, Ga. 72-49	2/17/07 L Boiling Springs 46-58 2/11/08 L Macon 65-76	1/28/78 L Statesboro 68-76 2/13/78 W Statesboro 88-86 11/15/78 W Statesboro 76-64 1/15/79 W Macon 84-68
3/8/74 W \$ Winter Park, Fla. 64-45 12/1/76 W Macon 96-53 11/17/78 W Tallahassee 83-73 1/30/80 W Macon 100-86 3/6/80 W \$ Cleveland, Miss. 84-75	George Washington: 2-0 Home: 1-0 ♦ Away: 1-0 ♦ Neutral: 0-0 12/6/17 W Macon 61-44 12/21/18 W Washington, D.C. 61-53 Georgia: 14-24	2/9/79 W Chattanooga, Tenn. 66-58 2/22/79 W 2 Albany, Ga. 77-76 1/19/80 W Macon 79-64 2/4/80 W Statesboro 83-68 2/23/80 W 2 Statesboro 89-75
1/26/81 W Tallahassee 80-76 1/14/84 L Tallahassee 57-66 12/8/99 L Macon 62-74 12/10/00 L Tallahassee 43-69	Home: 6-8 ♦ Away: 6-16 ♦ Neutral: 2-0 2/1/72 W Athens 54-27 2/12/72 W Macon 62-18 1/22/74 W Athens 82-44	3/8/80 W \$ Cleveland, Miss. 75-57 12/8/80 W Macon 93-83 1/19/81 L Statesboro 73-83 2/26/81 L 2 Atlanta, Ga. 77-80
12/14/08 L Tallahassee 54-74 12/19/12 L Tallahassee 42-94 12/15/15 L Tallahassee 36-79 12/21/16 L Macon 40-83	2/1/74 W Macon 75-44 3/1/74 W 2 Clarkston, Ga. 67-41 2/21/75 W 2 Statesboro, Ga. 90-52 1/13/76 W Athens 78-69	1/28/82 L Statesboro 57-60 2/10/82 W Macon 69-64 1/15/82 W Macon 71-69 2/9/83 L Statesboro 73-74
12/5/18 L Macon 56-57 Fort Valley State: 14-6 Home: 7-1 ♦ Away:4-4 ♦ Neutral: 3-1 1/29/71 L Fort Valley 33-53	1/28/77 W Athens 95-85 2/14/77 W Macon 104-77 1/7/78 W Macon 101-73 2/6/78 W Athens 87-78	3/1/84 L Statesboro 66-69 2/1/86 L Statesboro 93-97 2/20/86 L Macon 91-111 3/6/86 L 3 Tallahassee, Fla. 93-94
2/18/71 L Macon 31-56 1/13/72 W Fort Valley 46-38 2/2/72 W Macon 51-50 1/18/73 L Fort Valley 44-46	11/13/78 W Athens 65-56 2/14/79 W Macon 66-58 1/12/80 L Athens 85-87 OT 2/13/80 W Macon 113-74	1/17/87 L Macon 75-86 2/25/87 L Statesboro 54-94 2/4/88 L Macon 49-73 2/27/88 L Statesboro 50-90
2/16/73 W Macon 68-52 3/2/74 W 2 Clarkston, Ga. 80-53 2/22/75 L 2 Statesboro, Ga. 69-74 2/26/76 W 2 Statesboro, Ga. 92-85 2/1/77 W Fort Valley 93-84	1/5/81 L Macon 69-75 2/11/81 L Athens 91-124 12/12/81 L Athens 70-76 2/26/83 L Athens 66-78 OT 1/30/84 L Athens 57-78	1/16/89 W Macon 88-75 2/13/89 W Statesboro 73-63 1/13/90 L Statesboro 64-89 2/12/90 L Macon 55-92 3/1/90 L 3 Miami, Fla. 75-86
2/19/77 W Macon 99-84 1/26/78 L Fort Valley 84-98 2/4/78 W Macon 89-81 12/4/78 W Macon 81-73	1/14/85 L Macon 78-94 2/13/86 L Athens 54-105 2/4/87 L Macon 41-88 12/6/91 L Athens 69-99	1/12/91 W Macon 83-76 2/7/91 W Statesboro 89-86 1/9/92 W Statesboro 78-73 2/8/92 W Macon 93-71
2/23/79 W 2 Albany, Gá. 88-86 11/82 W Fort Valley 81-72 2/17/83 W Macon 70-62 1/4/85 W Fort Valley 90-62	1/10/94 L Athens 51-103 12/17/07 L Athens 45-102 12/7/10 L Athens 45-92 12/6/11 L Macon 43-80	1/19/93 L Statesboro 51-93 3/7/94 L Macon 52-66 2/7/95 L Statesboro 67-75 1/17/96 L Macon 69-77
2/7/85 W Macon 85-65 Furman: 16-4 Home: 6-2 ♦ Away: 8-2 ♦ Neutral: 2-0 1/22/80 W Greenville 122-54	12/4/12 L Athens 38-80 11/14/13 L Athens 41-72 12/4/14 L Macon 49-68 12/2/15 L Athens 44-57 11/13/16 L Athens 64-72 11/19/17 L Macon 54-72 3/17/18 L Athens 63-68 11/19/10 L Athens 63-68 11/19/10 L Athens 64-72	12/16/96 L Statesboro 58-72 12/9/97 L Macon 51-62 12/1/99 W Statesboro 74-67 11/17/00 L Macon 55-74 12/3/03 L Macon 56-59
11/29/80 W Macon 133-42 12/1/88 L Greenville 74-76 12/20/90 W Greenville 67-60 11/28/09 W Greenville 75-62	11/20/10 L AURIS 00-0/	12/15/04 L Statesboro 50-73 12/11/09 L Macon 45-76 11/16/10 L Statesboro 52-71 11/17/11 L Macon 55-57
11/19/10 L Macon 47-63 11/24/12 L Greenville 73-64 11/24/13 W Macon 71-67 1/19/15 L Macon 55-58 2/14/15 W Greenville 88-82 OT	Georgia Baptist: 2-0 Home: 1-0 ◇ Away: 1-0 ◇ Neutral: 0-0 1/11/72 W Atlanta 44-16 1/28/72 W Macon 70-18	12/7/12 W Statesboro 48-44 12/4/13 L Macon 54-61 12/6/14 W Statesboro 84-61 11/20/15 W Macon 62-50 11/29/16 W Statesboro 77-56 11/27/17 W Macon 73-76
1/30/16 W Greenville 61-50 2/27/16 W Macon 64-62 3/6/16 W 6 Asheville, N.C. 64-50 1/19/17 W Macon 76-52	Georgia College: 4-1 Home: 3-1 ♦ Away: 1-0 ♦ Neutral: 0-0 11/30/74 W Macon 97-54 12/3/75 W Macon 81-52	11/17/17 W Macon 72-45 11/12/18 W Statesboro 79-72 Georgia Southwestern: 1-0
2/18/17 W Greenville 68-47 1/6/18 W Greenville 86-64 2/1/18 W Macon 65-53 2/2/19 W Greenville 75-60 2/28/19 W Macon 66-62	11/30/74 W Macon 97-54 12/3/75 W Macon 81-52 1/29/76 W Milledgeville 79-55 12/1/84 W Macon 95-68 11/23/85 L Macon 83-103	Home: 1-0 ♦ Away: 0-0 ♦ Neutral: 0-0 12/10/94 W Macon 63-58 Georgia State: 26-33 Home: 13-14 ♦ Away: 12-16 ♦ Neutral: 1-3
Gardner-Webb: 4-6 Home: 2-3 ♦ Away: 2-3 ♦ Neutral: 0-0	Home: 16-12 ♦ Away: 18-15 ♦ Neutral: 3-3 2/23/73 W Macon 74-36 11/10/73 W Stateshore 62-47	1/12/77 W Macon 82-61 1/25/77 W Atlanta 74-61 1/16/78 L Atlanta 51-86 2/18/78 L Macon 67-75
2/6/03 W Boiling Springs 60-59 1/3/04 W Macon 68-63 3/6/04 W Boiling Springs 68-60 1/27/05 W Macon 62-41	2/6/74	1/11/79 L Atlanta 70-84 2/3/79 L Macon 60-70 1/5/80 W Atlanta 79-78 2/16/80 W Macon 82-55

12/15/80	W	Atlanta	95-71	12/7/16	L	Atlanta	50-70	1/19/12 L	Macon	65-76
1/17/81 12/14/81	Ļ	Macon	83-84			High Doints 2-2	1	2/18/12 L 1/12/13 W	Jacksonville	78-84
	W	Atlanta Macon	63-71 69-42	Hor	ne· 1-1	High Point: 2-2 ♦ Away: 1-1 ♦ I	Veutral· N-N	1/12/13 W 2/11/13 W	Jacksonville Macon	72-68 68-61
12/7/82	W	Atlanta	103-85	11/29/08	W	Macon	79-69	3/7/13 W	5 Macon	65-53
2/21/83	W	Macon	72-64 73-67	12/28/09 11/25/11	Ĺ.	High Point	71-81	1/4/14 L	Macon	67-71
1/28/84 2/15/84	W	Macon	73-67	11/25/11	W	Hiğh Point	75-67	3/8/14 L	Jacksonville	65-67
2/10/04 1/27/86	W	Atlanta Macon	65-61 78-103	12/21/12	L	Macon	57-62	3/11/14 W 1/2/19 L	5 Jacksonville Jacksonville	59-36 66-71
1/27/86 2/8/86	Ĺ	Atlanta	71-82			Hiwassee: 2-1		1/2/1/ L	Jacksonville	00-71
1/28/87	Ē	Atlanta	91-111	Hor	ne: 1-0	♦ Away: 0-1 ♦	Veutral: 1-0		acksonville State	
2/8/87 3/5/87 1/30/88	Ļ	Macon	78-95	12/10/71 2/26/72	W	Macon	47-39	Home: 8	3-3 ♦ Away: 6-4 ♦	Neutral: 0-2
3/5/8/ 1/30/88	L	3 Statesboro, Macon	Ga. 46-71 72-88	2/26/72 3/4/72	W	Madisonville 1 Mount Berry, G	46-57 Sa. 52-38	1/9/85 W 2/6/85 W	Jacksonville Macon	102-61 88-58
2/6/88	W	Atlanta	98-94 OT	3/4//2	VV	i Mount Derry, c	Ja. J2-JU	1/25/96 W	Jacksonville	63-61
1/30/89	Ŵ	Macon	69-44			Houston: 1-0		2/17/96 W	Macon	63-54
2/23/89	L,	Atlanta	77-83	Hor	ne: ,0-0	♦ Away: 1-0 ♦	Veutral: 0-0	1/23/97 W 2/15/97 L	Maçon	74-67
1/6/YU 2/2//00	W L	Atlanta Macon	71-53 48-57	11/25/16	VV	Houston	64-60	Z/15/9/ L 3/4/07 I	Jacksonville DeLand, Fla.	51-64 52-64
1/6/90 2/24/90 1/5/91	W	Macon	80-46			Howard: 3-0		3/6/97 L 11/29/97 L	4 Hattiesburg, N	Miss. 57-76
3/2/91	W	Atlanta	64-52	Hor	ne: 1-0	♦ Away: 1-0 ♦	Neutral: 1-0	1/15/98 L	Macon	70-80 OT
1/27/92	W	Atlanta	65-55	11/29/15	W	Atlanta, Ga.	70-53	2/28/98 W	Jacksonville	68-63
2/29/92	W	Macon	83-64 53-56	12/21/17 12/18/18		Macon Washington D	70-44 .C 85-70	1/2/99 L	Macon	55-72 55-68
1/7/93 2/4/93 3/5/93 1/29/94	Ļ	Macon Atlanta	52-78	12/10/10	VV	Washington, D	.0 00-70	1/7/99 L 12/6/99 W	Jacksonville Macon	58-56
3/5/93	Ē W	4 Miami, Fla.	64-60			Illinois: 1-0		3/2/00 W	Jacksonville	58-56 52-45
1/29/94	Ļ	Macon	65-75	Hor	ne: 0-0	♦ Away: 1-0 ♦	Veutral: 0-0	1/4/01 L	Macon	56-67
2/24/94	L L	Atlanta	62-74 50-53	11/22/16	W	Champaign	51-33	2/24/01 L 1/24/02 W	Jacksonville	60-62 73-62
2/26/95		Atlanta Macon	66-67 OT		Ш	linois-Chicago:	1-0	1/24/02 W 2/2/02 W	Jacksonville Macon	86-78
1/20/96	L W	Atlanta	51-45	Hor	ne: 1-0	♦ Away: 0-0 ♦	Veutral: 0-0	1/30/03 W	Macon	65-43
2/10/96	W	Macon	62-54	1/18/86	W	Macon	92-87	11/17/12 W	Macon	63-51
1/18/97 2/8/97	W	Macon	78-67			Indiana 1 O		12/17/13 W	Jacksonville	60-54
1/3/98	Ĺ	Atlanta Atlanta	49-56 53-82	Hor	ne. N-N	Indiana: 1-0 ♦ Away: 0-0	Veutral - 1-N	12/29/14 L 12/21/15 W	Jacksonville Macon	66-67 46-39
1/24/98	W	Macon	67-64	12/18/76	W	Columbus, Mis	ss. 91-90	12/21/10 **	Mucon	40 07
1/21/99	L	Atlanta	58-64					Joh	n F. Kennedy Coll	ege: 1-0
2/13/99	Ļ	Macon	64-81 53-62	Uor	ا ۱۱ م. م	Indiana State: 0	-] Jautral - 0 1	Home: U	0-0 ♦ Away: 0-0 ♦	Neutral: 1-U
1/29/00 2/5/00	Ĺ	Atlanta Macon	53-56 OT	11/25/89	U-U	♦ Away: 0-0 ♦ Orlando, Fla.	63-78	3/13/75 W	^ Amarillo, Texa	s 60-59 OT
12/2/00	Ĺ	Atlanta	67-69	11/20/07	-	ortanao, rta.	00 70		Kansas: 0-1	
3/3/01	Ļ	Macon	50-55			lowa: 0-1		Home: (0-0 ♦ Away: 0-0 ♦	Neutral: 0-1
3/9/01 1/19/02	L W	4 Orlando, Fla Macon	a. 52-63 77-73	Hor 3/22/19	ne: U-U	♦ Away: 0-1 ♦ lowa City		1/3/84 L	Coral Gables,	Fla. 66-72
	W	Atlanta	68-63	J/ LL/ 17	L	iowa city	01-00		Kansas State: 0)-1
2/1/03	W	Atlanta	63-59		J	lackson State: 1	-0	Home: (0-1 ♦ Away: 0-0 ♦	Neutral: 0-0
3/13/03	Ļ	5 Orlando, Fla	a. <u>5</u> 0-63	Hor	nę: 1-0	♦ Away: 0-0 ♦ I	Veutral: 0-0	1/3/91 L	Macon	57-60
12/1/03	L	Atlanta Macon	56-63 4 <u>1</u> -59	11/21/14	W	Macon	80-48		Kennesaw State: 1	12 10
12/1/03 2/4/04 1/3/05	W	Macon	67-56		J	acksonville: 15-	18	Home: 8	Reillesaw State: 1 B-4 ♦ Away: 5-6 ♦	Neutral: 0-0
2/2/05	Ľ	Atlanta	46-64	Hom	ie: 9-8	♦ Away: 6-10 ♦	Neutral: 0-0	1/26/06 W	Macon	69-55
		0 T h		1/22/00	W	Macon	62-45	2/26/06 L	Kennesaw	65-75
Homo	. 2_/	Georgia Tech:	6-16 ?♦Neutral: 0-0	1/22/00 2/10/00 1/25/01 2/1/01 12/3/01	L	Jacksonville Macon	53-57 64-67 OT	12/2/06 L 3/2/07 W	Macon Kennesaw	70-74 55-50
1/7/80	₩ W	+ ∨ Away: 3-12 Macon	. v Neuclaci 0-0 85-59	2/1/01	L	Jacksonville	04-07 U1 40-47	3/2/07 W 1/5/08 L 3/1/08 L	Kennesaw	52-68
2/11/80	W	Atlanta	85-59 87-73	12/3/01	W	Macon	76-52	3/1/08 L	Macon	70-77
2/4/81	W	Atlanta	75-70	2/28/02 1/23/03 2/22/03	W	Jacksonville	64-59	1/28/U9 W	Macon	66-56
2/19/81 2/3/82	L W	Macon Atlanta	77-79 69-47	1/23/U3 2/22/02	W L	Macon Jacksonville	70-54 59-60	2/9/09 L 1/16/10 W	Kennesaw Macon	64-50 60-38
2/12/83	W	Macon	71-67	1/24/04	W	Jacksonville	64-51	2/4/10 L	Kennesaw	51-52
1/25/89	Ĺ	Atlanta	70-89 52-87	2/12/04	W	Macon	66-53	2/4/10 L 1/26/11 L	Kennesaw	56-79 82- <u>76 OT</u>
12/13/89	1	Macon	52-87	1/24/04 2/12/04 1/6/05 2/26/05	W	Jacksonville	65-54	2/10/11 W	Macon	82- <u>76 OT</u>
<i>ረ </i>	ŀ		LU 44	Z/ Z6/U5	W	Maçon	60-48	1/14/12 L	Macon	51-75
LI 1717 1	Ĺ	Atlanta	66-83 61-85	1/10/04	W	lackeonwille	44_hU	7/11/17 1	Kannacaw	AX_ / II
12/5/92	L L L	Atlanta Atlanta	61-85 59-82	1/19/116	W W	Jacksonville Macon	66-59 76-64	2/11/12 L 1/5/13 W	Kennesaw Kennesaw	68-70 71-46
12/5/92 2/14/94	L L L	Atlanta Atlanta Atlanta Macon	61-85 59-82 57-62	1/19/116	W L L	Macon Macon	76-64 47-58	1/5/13 W 2/2/13 W	Kennesaw Macon	71-46 57-36
12/5/92 2/14/94 2/22/95	L L L L	Atlanta Atlanta Atlanta Macon Atlanta	61-85 59-82 57-62 49-82	1/19/116		Macon Macon Macon	76-64 47-58 57-64	1/5/13 W 2/2/13 W	Kennesaw Macon Macon	71-46 57-36 64-59
12/5/92 2/14/94 2/22/95 2/27/96 11/25/94	L L L L W	Atlanta Atlanta Atlanta Macon Atlanta Macon	61-85 59-82 57-62 49-82 64-61	1/19/06 3/2/06 1/27/07 2/22/07 1/12/08		Macon Macon Macon Macon	76-64 47-58 57-64 60-74	1/5/13 W 2/2/13 W 2/1/14 W 3/1/14 W	Kennesaw Macon Macon Kennesaw	71-46 57-36 64-59 74-53
12/5/92 2/14/94 2/22/95 2/27/96 11/25/96	L L L L W L	Atlanta Atlanta Atlanta Macon Atlanta Macon Atlanta	61-85 59-82 57-62 49-82 64-61 79-98 65-70 0T	1/19/06 3/2/06 1/27/07 2/22/07 1/12/08		Macon Macon Macon Macon Jacksonville	76-64 47-58 57-64 60-74 66-84 78-60	1/5/13 W 2/2/13 W 2/1/14 W 3/1/14 W 12/16/14 L 1/6/15 W	Kennesaw Macon Macon Kennesaw Macon	71-46 57-36 64-59 74-53 56-76 54-44
12/5/92 2/14/94 2/22/95 2/27/96 11/25/96 11/24/97 11/24/98	L L L W L L	Atlanta Atlanta Atlanta Macon Atlanta Macon Atlanta Macon Atlanta	61-85 59-82 57-62 49-82 64-61 79-98 65-70 OT 50-78	1/19/06 3/2/06 1/27/07 2/22/07 1/12/08 2/25/08 1/8/09 2/7/09		Macon Macon Macon Macon Jacksonville Jacksonville Macon	76-64 47-58 57-64 60-74 66-84 78-60 61-54	1/5/13 W 2/2/13 W 2/1/14 W 3/1/14 W 12/16/14 L 1/6/15 W 12/5/15 W	Kennesaw Macon Macon Kennesaw Macon Kennesaw Kennesaw	71-46 57-36 64-59 74-53 56-76 54-44 72-61
12/5/92 2/14/94 2/22/95 2/27/96 11/25/96 11/24/97 11/24/98 12/5/02	L L L W L L	Atlanta Atlanta Atlanta Macon Atlanta Macon Atlanta Macon Atlanta Macon Atlanta Atlanta	61-85 59-82 57-62 49-82 64-61 79-98 65-70 OT 50-78 50-96	1/19/06 3/2/06 1/27/07 2/22/07 1/12/08 2/25/08 1/8/09 2/7/09	W L L L L	Macon Macon Macon Macon Jacksonville Jacksonville Macon Jacksonville	76-64 47-58 57-64 60-74 66-84 78-60 61-54 57-72	1/5/13 W 2/2/13 W 2/1/14 W 3/1/14 W 12/16/14 L 1/6/15 W 12/5/15 W	Kennesaw Macon Macon Kennesaw Macon Kennesaw Kennesaw Macon	71-46 57-36 64-59 74-53 56-76 54-44 72-61 61-46
11/25/96 11/24/97 11/24/98 12/5/02 11/10/06	L L L L L L L	Atlanta Atlanta Atlanta Macon Atlanta Macon Atlanta Macon Atlanta Atlanta Atlanta Atlanta Atlanta	61-85 59-82 57-62 49-82 64-61 79-98 65-70 OT 50-78 50-96 48-87	1/19/06 3/2/06 1/27/07 2/22/07 1/12/08 2/25/08 1/8/09 2/7/09 1/2/10 2/20/10	W L L L L L	Macon Macon Macon Jacksonville Jacksonville Macon Jacksonville Macon	76-64 47-58 57-64 60-74 66-84 78-60 61-54 57-72 63-46	1/5/13 W 2/2/13 W 2/1/14 W 3/1/14 W 12/16/14 L 1/6/15 W 12/5/15 W	Kennesaw Macon Macon Kennesaw Macon Kennesaw Kennesaw	71-46 57-36 64-59 74-53 56-76 54-44 72-61
12/5/92 2/14/94 2/22/95 2/27/96 11/25/96 11/24/97 11/24/98 12/5/02 11/10/06 12/28/10 3/16/16	L L L L L L L L L L L L L L L L L L L	Atlanta Atlanta Atlanta Macon Atlanta Macon Atlanta Macon Atlanta Macon Atlanta Atlanta	61-85 59-82 57-62 49-82 64-61 79-98 65-70 OT 50-78 50-96	1/19/06 3/2/06 1/27/07 2/22/07 1/12/08 2/25/08 1/8/09 2/7/09	W L L L L	Macon Macon Macon Macon Jacksonville Jacksonville Macon Jacksonville	76-64 47-58 57-64 60-74 66-84 78-60 61-54 57-72	1/5/13 W 2/2/13 W 2/1/14 W 3/1/14 W 12/16/14 L 1/6/15 W 12/5/15 W	Kennesaw Macon Macon Kennesaw Macon Kennesaw Kennesaw Macon	71-46 57-36 64-59 74-53 56-76 54-44 72-61 61-46

LaGrange: 2-0 Home: 2-0 ♦ Away: 1-0 ♦ Neutral: 0-0 12/8/72 W LaGrange 87-31 2/9/73 W Macon (for.) 2-0	Marist: 1-0 Home: 0-0 ♦ Away: 0-0 ♦ Neutral: 1-0 11/29/91 W Orlando, Fla. 79-64 Marshall: 2-2	Mississippi State: 2-3 Home: 1-1 ◊ Away: 1-2 ◊ Neutral: 0-0 12/4/76 W Starkville 96-79 1/14/77 W Macon 77-73 1/2/07 L Macon 37-50
Liberty: 1-0 Home: 0-0 ◇ Away: 0-0 ◇ Neutral: 1-0 12/15/95 W Mobile, Ala. 58-51	Home: 2-1 ♦ Away: 0-1 ♦ Neutral: 0-0 1/6/86 L Macon 81-95 12/13/86 L Huntington 70-104	11/18/07 L Starkville 51-89 11/14/14 L Starkville 66-97
Lipscomb: 12-11 Home: 8-4 ♦ Away: 4-7 ♦ Neutral: 0-0 11/25/02 L Macon 70-58 12/10/02 L Nashville 52-79 1/17/04 W Macon 67-48 2/22/04 L Nashville 60-85	12/31/91 W Macon 71-56 3/22/15 W ! Macon 73-71 McNeese State: 2-3 Home: 1-1 ♦ Away: 0-2 ♦ Neutral: 1-0 11/25/95 L Lake Charles 59-64 11/15/98 W Macon 78-64	Mississippi University for Women: 4-1 Home: 1-0 ◊ Away: 1-1 ◊ Neutral: 2-0 3/9/73 W \$ Carrollton, Ga. 60-52 3/8/75 W \$ Athens, Ala. 68-62 12/17/76 L Columbus 58-93 12/10/81 W Columbus 74-69 1/30/82 W Macon 73-42
1/15/05 L Macon 51-56 2/17/05 L Nashville 47-54 1/12/06 W Macon 50-46 2/4/06 L Nashville 47-58 1/11/07 L Nashville 50-79	12/18/99 L Lake Charles 60-65 11/27/04 W Dallas, Texas 73-67 3/21/13 L ! Macon 70-82	Mississippi Valley State: 0-1 Home: 0-0 ♦ Away: 0-0 ♦ Neutral: 0-1 3/10/82 L \$ Tallahassee, Fla. 68-70
2/10/07 W Macon 58-49 1/28/08 L Macon 70-73 1/24/09 W Nashville 68-56 2/19/09 W Macon 68-56	Memphis: 0-4 Home: 0-1 ♦ Away: 0-2 ♦ Neutral: 0-1 1/18/78 L Memphis 65-88 1/6/79 L Macon 73-85 11/19/04 L Memphis 40-54	Montana State: 0-1 Home: 0-0 ♦ Away: 0-0 ♦ Neutral: 0-1 12/5/98 L Las Cruces, N.M. 73-74
12/3/09 W Macon 69-59 2/27/10 W Nashville 76-70 12/4/10 L Nashville 57-67 2/26/11 L Macon 67-70 12/1/11 L Nashville 70-80	11/23/18 L Conway 53-59 Miami (Fla.): 2-5 Home: 1-1 ◊ Away: 1-4 ◊ Neutral: 0-0 12/31/81 L Coral Gables 67-68	Montevallo: 2-0 Home: 1-0 ♦ Away: 1-0 ♦ Neutral: 0-0 11/25/78 W Macon 102-50 11/14/79 W Montevallo 101-59
2/23/12 W Macon 67-61 1/26/13 W Nashville 74-70 2/25/13 W Macon 53-31 1/11/14 W Nashville 79-72	12/17/85 L Coral Gables 57-71 12/21/87 L Coral Gables 62-93 2/2/89 L Macon 47-75 2/17/90 L Coral Gables 62-84	Morehead State: 1-0 Home: 0-0 ♦ Away: 0-0 ♦ Neutral: 1-0 12/19/98 W Birmingham, Ala. 76-51
2/8/14 W Macon 76-71 Long Beach State: 1-1 Home: 0-0 ♦ Away: 0-1 ♦ Neutral: 1-0 3/22/73 W %Flushing, N.Y. 55-46 12/21/02 L Long Beach 68-77	1/26/91 W Coral Gables 86-83 OT 2/14/91 W Macon 80-71 Michigan State: 0-1 Home: 0-0 ♦ Away: 0-0 ♦ Neutral: 0-1 11/29/02 L Memphis, Tenn. 62-81	Morris Brown: 3-0 Home: 1-0 ♦ Away: 0-1 ♦ Neutral: 0-0 12/30/00 W Morris Brown 69-47 11/21/01 W Atlanta 86-50 1/14/03 W Macon 81-33
Louisiana-Lafayette: 4-2 Home: 2-0 ♦ Away: 1-1 ♦ Neutral: 1-1 12/2/89 L Oxford, Miss. 74-94 11/24/95 W Lake Charles, La. 75-56	Middle Georgia: 7-2 Home: 4-0 ♦ Away: 2-2 ♦ Neutral: 1-0 1970 W Macon 34-31 2/11/71 L Cochran 26-47	Murray State: 1-1 Home: 0-0 ♦ Away: 0-0 ♦ Neutral: 1-1 11/29/98 W Tampa, Fla. 66-61 12/29/04 L Ames, Iowa 61-73
12/19/00 W Macon 60-56 12/20/01 L Lafayette 67-70 0T 11/11/07 W Macon 72-61 11/21/08 W Lafayette 71-62	11/18/71 W Cochran 48-38 2/11/72 W Macon 52-29 3/3/72 W 1 Mount Berry, Ga. 65-34 11/30/72 L Cochran 42-48	New Orleans: 1-1 Home: 1-0 ♦ Away: 0-1 ♦ Neutral: 0-0 12/19/05 W Macon 70-62 OT 12/19/06 L New Orleans 36-47
Louisiana-Monroe: 1-1 Home: 0-1 ♦ Away: 1-0 ♦ Neutral: 0-0 1/21/82 W Monroe 73-71 12/3/83 L Macon 82-94	11/30/73 W Cochran 71-59 2/2/74 W Macon 86-48 Mississippi: 3-8	North Alabama: 1-0 Home: 0-0 ♦ Away: 1-0 ♦ Neutral: 0-0 3/12/85 W + Florence 96-86 OT
Louisiana State: 0-5 Home: 0-0 ♦ Away: 0-5 ♦ Neutral: 0-0 12/5/83 L Baton Rouge 57-88 12/12/98 L Baton Rouge 42-71 12/19/99 L Baton Rouge 46-77 12/12/00 L Baton Rouge 47-75 12/18/01 L Baton Rouge 31-87	Home: 2-1 ♦ Away: 0-6 ♦ Neutral: 1-1 3/12/76 W \$ Cleveland, Miss. 101-97 0T 12/3/76 L Oxford 53-91 2/12/77 W Macon 77-75 1/20/78 L Oxford 58-88 12/8/78 W Macon 97-92 1/28/80 L Oxford 50-83	North Carolina: 1-3 Home: 0-0 ♦ Away: 1-1 ♦ Neutral: 0-2 12/21/79 L Chapel Hill 79-100 12/30/81 L Coral Gables, Fla. 92-94 20T 11/29/85 L Orlando, Fla. 61-121 12/28/17 W Chapel Hill 97-86
12/18/01 L Baton Rouğe 31-87 Lousiville: 0-1 Home: 0-0 ♦ Away: 0-1 ♦ Neutral: 0-0 12/28/07 L Louisville 74-99	1/28/80 L Oxford 50-83 12/8/81 L Oxford 57-64 1/9/82 L Oxford 50-61 1/26/83 L Macon 64-66 12/10/83 L Oxford 39-70 11/25/88 L Oranjestad, Aruba 56-97	UNC Asheville: 5-4 Home: 2-2 ♦ Away: 2-2 ♦ Neutral: 1-0 12/8/84 W Jefferson City, Tenn. 114-96 12/30/95 W Asheville 71-70 12/6/96 W Macon 55-51 12/30/06 L Macon 51-64
Lynn: 3-0 Home: 3-0 ♦ Away: 0-0 ♦ Neutral: 0-0 2/18/95 W Macon 77-64 1/15/96 W Macon 55-54 11/22/96 W Macon 82-64	Mississippi College: 2-5 Home: 0-0 ♦ Away: 0-1 ♦ Neutral: 2-4 3/9/74 L \$ Winter Park, Fla. 102-103 3/7/75 W \$ Athens, Ala. 74-72 12/20/75 L Columbus, Miss. 59-90 3/12/76 L \$ Cleveland, Miss. 90-102	12/6/96 W Macon 55-51 12/30/06 L Macon 51-64 12/21/07 L Asheville 60-66 12/22/10 L Macon 73-76 12/21/11 L Asheville 75-76 12/10/17 W Asheville 67-56 12/30/18 W Macon 61-47
Maine: 0-1 Home: 0-0 ◇ Away: 0-1 ◇ Neutral: 0-0 11/25/95 L Oreno 59-71	3/12/76 L \$ Cleveland, Miss. 90-102 12/8/79 L Clinton 87-91 12/3/82 L Oxford, Miss. 95-104 OT 12/10/82 W Hattiesburg, Miss. 97-90	

UNC Greensboro: 12-0 Home: 5-0 ♦ Away: 6-0 ♦ Neutral: 1-0 1/25/79 W Greensboro 94-55 1/12/15 W Greensboro 74-73 2/7/15 W Macon 80-62 1/7/16 W Greensboro 86-78 0T 2/6/16 W Macon 81-47 3/3/16 W 6 Asheville, N.C. 75-53 1/12/17 W Greensboro 77-64 2/11/17 W Macon 58-47 1/18/18 W Macon 80-57 2/17/18 W Greensboro 57-54 1/19/19 W Greensboro 71-58 2/14/19 W Macon 85-73	Notre Dame: 0-2 Home: 0-1 ♦ Away: 0-1 ♦ Neutral: 0-0 12/30/11 L Macon 42-128 11/20/12 L Notre Dame 36-93 Oklahoma: 0-2 Home: 0-0 ♦ Away: 0-1 ♦ Neutral: 0-1 12/19/92 L Jonesboro, Ark. 60-69 11/13/09 L Norman 66-108 Oklahoma State: 0-1 Home: 0-0 ♦ Away: 0-1 ♦ Neutral: 0-0 12/19/09 L Stillwater 68-100	
1/21/06 L Jacksonville 61-66 3/4/06 W Macon 49-41	Old Dominion: 1-1 Home: 0-0 ♦ Away: 1-1 ♦ Neutral: 0-0 2/6/81	Savannah State: 3-4 Home: 1-2 ♦ Away: 2-1 ♦ Neutral: 0-1 1/15/77 W Savannah 82-65 1/31/77 L Macon 78-82 2/25/77 L 2 Statesboro, Ga. 89-91 11/20/00 W Macon 69-41 1/6/03 W Savannah 58-50 11/27/06 L Savannah 50-59 12/29/06 L Macon 44-65
2/24/07 L Macon 42-43 1/14/08 L Macon 52-53 0T 2/23/08 L Jacksonville 70-44 2/5/09 W Jacksonville 70-44 2/5/09 W Macon 65-61 1/4/10 W Jacksonville 54-48 2/18/10 W Macon 61-47 3/3/10 L 5 Macon 40-55 1/22/11 L Macon 54-56 2/18/11 L Jacksonville 49-70 1/21/12 L Jacksonville 49-66 1/14/13 W Jacksonville 56-43 2/9/13 W Macon 51-49 1/2/14 W Macon 62-48 3/6/14 W Jacksonville 71-65	Home: 0-0 ♦ Away: 0-0 ♦ Neutral: 1-0 11/26/05 W Green Bay, Wis. 55-52 Paine: 1-0 Home: 1-0 ♦ Away: 0-0 ♦ Neutral: 0-0 12/31/16 W Macon 93-50 Pittsburgh: 1-1 Home: 0-0 ♦ Away: 0-0 ♦ Neutral: 1-1 12/17/76 L Columbus, Miss. 100-108 12/20/79 W Chapel Hill, N.C. 90-78 Princeton: 0-1 Home: 0-0 ♦ Away: 0-0 ♦ Neutral: 0-1 11/26/88 L Oranjestad, Aruba 71-78	Shorter: 10-4 Home: 5-1 ♦ Away: 4-2 ♦ Neutral: 1-1 12/7/73 W Rome 66-63 1/18/74 W Macon 81-58 1/17/75 W Rome 65-59 2/15/75 W Macon 84-52 1/26/76 W Rome 78-68 2/20/76 W Macon 84-66 2/27/76 W 2 Statesboro, Ga. 91-78 1/22/77 L Rome 71-73 2/9/77 W Macon 88-85 12/10/77 L Macon 61-78 11/21/78 L Rome 57-61 2/8/79 L Chattanooga, Tenn. 67-76 11/26/79 W Macon 105-83 12/3/84 W Rome 113-81
1/1/15 L Jacksonville 55-57 1/2/16 W Macon 68-54 North Georgia: 10-2 Home: 5-0 ♦ Away: 4-1 ♦ Neutral: 1-1 1/21/72 W Dahlonega 67-42 2/18/72 W Macon 56-30 11/14/72 W Dahlonega 69-41 1/19/73 W Macon 67-36 3/2/73 W 2 Clarkston, Ga. 65-38 11/15/73 W Dahlonega 73-62 2/22/74 W Macon 56-54 3/2/74 L 2 Clarkston, Ga. 53-63 11/19/74 W Dahlonega 89-58 1/16/75 W Macon 77-43	Quinnipiac: 1-0 Home: 0-0 ♦ Away: 1-0 ♦ Neutral: 0-0 3/17/85 W + Hamden 86-76 Rice: 0-2 Home: 0-0 ♦ Away: 0-1 ♦ Neutral: 0-1 12/5/97 L Houston 29-65 11/27/10 L Atlanta, Ga. 39-65 Rollins: 1-0 Home: 0-0 ♦ Away: 1-0 ♦ Neutral: 0-0 3/8/74 W \$ Winter Park, Fla. 60-37 Sacramento State: 1-0 Home: 0-0 ♠ Away: 0-0 ♠ Neutral: 1-0	South Alabama: 5-7 Home: 2-2 \(\times \) Away: 0-5 \(\times \) Neutral: 3-0 3/7/80 \(\times \) \$ Cleveland, Miss. 80-59 12/18/80 \(\times \) Columbus, Miss. 75-70 11/30/81 \(\times \) Macon 63-49 1/8/82 \(\times \) Oxford, Miss. 72-49 12/19/82 \(\times \) Mobile 73-82 12/7/83 \(\times \) Mobile 78-84 2/25/84 \(\times \) Macon 51-54
2/19/86 W Macon 75-74 1/5/87 L Dahlonega 68-71 Northeastern Illinois: 0-1 Home: 0-0 ♦ Away: 0-0 ♦ Neutral: 0-1 11/28/97 L Hattiesburg, Miss. 45-53 Northern Kentucky: 1-3 Home: 0-2 ♦ Away: 1-1 ♦ Neutral: 0-0	Home: 0-0 ♦ Away: 0-0 ♦ Neutral: 1-0 11/30/96 W Fort Collins, Colo. 68-60 Saint Louis: 1-1 Home: 0-1 ♦ Away: 1-0 ♦ Neutral: 0-0 11/28/14 W Saint Louis 80-75 20T 11/22/15 L Macon 60-68 Samford: 19-5 Home: 9-2 ♦ Away: 8-3 ♦ Neutral: 2-0	2/2/91 L Mobile 87-99 12/16/95 L Mobile 62-68 11/27/07 L Macon 39-57 11/24/08 L Mobile 82-96 South Carolina: 2-6 Home: 0-2 \(\rightarrow \) Away: 1-3 \(\rightarrow \) Neutral: 1-1 1/12/75 W Florence, S.C. 81-63
1/28/13 W Highland Heights 77-67 2/23/13 L Macon 60-69 1/9/14 L Highland Heights 61-72 2/6/14 L Macon 64-72 Northwestern State: 2-1 Home: 1-0 ♦ Away: 1-0 ♦ Neutral: 0-1 1/23/82 W Natchitoches 79-77 01 1/8/83 W Macon 76-75 12/1/89 L Oxford, Miss. 76-102	1/17/98 W Macon 71-59 1/26/98 W Birmingham 64-61 1/4/99 W Macon 78-67 2/18/99 L Birmingham 52-58 12/4/99 L Macon 56-59 3/4/00 L Birmingham 58-72 1/6/01 L Macon 50-63 2/22/01 L Birmingham 52-61 1/26/02 W Birmingham 68-54 2/4/02 W Macon 73-63 2/13/03 W Macon 85-57	12/15/77 L Macon 64-74 12/21/77 L Chapel Hill, N.C. 55-76 1/15/81 W Columbia (for.) 54-82 1/5/82 L Macon 50-56 1/21/83 L Columbia 70-92 11/26/03 L Columbia 78-99 11/24/06 L Columbia 30-77 South Carolina State: 3-0 Home: 1-0 ♦ Away: 1-0 ♦ Neutral: 0-0 11/9/07 W Macon 58-55 11/18/08 W Orangeburg 78-54

12/19/17 W Macon	74-53	St. Francis (Ill.): 1-0 Home: 0-0 ◊ Away: 0-0 ◊ Neu	tral: 1-0	1/16/14 L 2/15/14 L	Macon DeLand	60-72 49-62
USC Upstate: 9-6 Home: 5-2 ◊ Away: 4-4 ◊ Net	ıtral: 0-0	1/5/84 W Coral Gables, Fla.	58-38	, ,	Talladega: 3-0	
12/9/78 W Macon 11/28/79 W Spartanburg 2/2/08 W Spartanburg 12/3/08 W Macon	81-54 94-59 74-61 79-75	Stephen F. Austin: 1-0 Home: 0-0 \(\Delta \text{Away: 0-0 \(\Delta \text{Neu} \) 12/19/75 W Columbus, Miss.	tr al: 1-0 72-69	Home: 0-0 1/31/75 W 11/14/75 W 3/13/76 W	J ♦ Away: 0-0 ♦ neutral site Atlanta, Ga. \$ Cleveland, Mis	Neutral: 3-0 86-48 87-79
2/26/09 L Spartanburg 1/14/10 W Spartanburg 2/8/10 L Macon 1/5/11 L Macon 1/29/11 L Spartanburg	71-59 57-53 78-87 64-70 63-74	Stetson: 29-38 Home: 14-17 ◊ Away: 14-20 ◊ N 1/13/79 W Macon 12/17/79 W DeLand 1/31/81 W Macon	eutral: 1-1 75-48 84-63 93-75	Home: 0-0 1/13/84 W	Temple: 1-0 0 Away: 0-0 ♦ Tallahassee, F	Neutral: 1-0 ila. 78-73
1/9/12 L Spartanburğ 2/4/12 W Macon 1/19/13 W Macon 2/18/13 W Spartanburg	56-77 87-71 72-55 55-54	12/5/81 W DeLand 12/19/83 W DeLand 1/18/84 W Macon 11/26/84 W DeLand	80-48 75-47 72-48 85-61	12/7/74 W	Tennessee: 1-0 0 ♦ Away: 1-0 ♦ Knoxville	Neutral: 0-0 84-83
1/23/14 L Spartanburg 2/20/14 W Macon South Florida: 1-4	62-63 79-71	2/25/85 W DeLand 1/9/86 L DeLand 2/15/86 W Macon 1/26/87 L Macon	104-75 75-114 94-84 65-95	Home: 1-1	ennessee State: \langle Away: 0-2 \langle Macon Nashville	Neutral: 0-1 73-70 OT 56-63
Home: 1-1 ♦ Away: 0-3 ♦ Net 12/17/87 L Tampa 2/27/89 L Macon 11/27/91 L Tampa 2/15/93 W Macon	55-95 72-88 64-73 73-72 OT	1/26/87 L Macon 2/14/87 L DeLand 1/9/88 L DeLand 2/15/88 L Macon 1/7/89 W DeLand 1/23/89 L Macon	87-97 48-75 55-74 91-88 81-91	11/23/91 L 12/30/92 L 2/18/93 L 11/30/02 L	Macon Nashville Memphis, Ten ennessee Tech:	
12/15/93 L Tampa Southeastern Louisiana: Home: 4-3 ♦ Away: 0-8 ♦ Neu	76-86 5-11	3/3/89 L 3 Atlanta, Ga. 1/20/90 L Macon 2/5/90 L DeLand 1/19/91 W DeLand	69-70 70-73 68-90 102-64		O ♦ Away: 1-3 ♦ Columbus, Mis Cookeville Macon	Neutral: 0-1 ss. 67-87 77-84 72-70
1/20/92 L Hammond 2/1/92 W Macon 1/14/93 L Hammond 2/11/93 L Macon 3/4/93 W 4 Miami, Fla.	68-66 61-69 41-59 67-65	1/16/92 W Macon 2/15/92 W DeLand 1/30/93 W Macon 2/27/93 L DeLand	77-68 76-50 83-58 75-68 80-85	12/17/63 L 12/12/93 L 11/25/14 W 11/16/15 W	Cookeville Cookeville Macon Cookeville	54-64 53-72 73-67 63-47
1/27/94 L Macon 2/26/94 L Hammond 3/10/94 L 4 Hammond 1/14/95 L Hammond	77-90 70-79 60-77 54-71	1/13/94 L DeLand 2/12/94 L Macon 1/19/95 L Macon 2/11/95 L DeLand	62-75 65-68 67-72 42-59	Home: 0 -1 3/12/80 L	Texas: 0-1 ♦ Away: 0-0 ♦ % Macon	80-81
2/16/95 L Macon 1/27/96 L Hammond 2/15/96 W Macon 1/25/97 W Macon 2/13/97 L Hammond	50-68 57-59 74-64 55-51 52-60	2/3/96 L Macon 2/22/96 L DeLand 2/20/97 W Macon 2/14/98 L DeLand 1/30/99 W DeLand	45-56 52-60 55-49 66-83 60-47	Home: 0-0 11/16/06 L 11/14/08 L	Texas A&M: 0-3 3 ♦ Away: 0-2 ♦ College Statio College Statio	Neutral: 0-0 n 41-95
12/20/06 L Hammond 11/30/07 W Macon Southern: 0-1	42-60 64-60	2/6/99 W Macon 1/20/00 L Macon 2/12/00 W DeLand	61-57 48-50 57-53 58-63 OT	Texas A Home: 0-0 11/24/01 L	A&M - Corpus Ch O ♦ Away: 0-1 ♦ Corpus Christi	Neutral: 0-0 53-70
Home: 0-0 \(\Delta \text{Away: 0-0 \(\Delta \text{Net} \) 12/20/92 \(\Delta \text{Jonesboro, Ark.} \) Southern Connecticut Stat	64-72 te: 0-1	1/27/01 L Macon 2/3/01 L DeLand 12/1/01 L Macon 3/2/02 L DeLand 1/25/03 W Macon 2/20/03 L DeLand 1/22/04 L DeLand	51-62 81-90 OT 64-66 84-69	Home: 0-0 12/21/09 L	Texas Tech: 0-7 0 Away: 0-1 O Lubbock	
Home: 0-0 ♦ Away: 0-0 ♦ Net 3/23/73 L % Flushing, N.Y. Southern Illinois: 0-3 Home: 0-1 ♦ Away: 0-1 ♦ Net 12/20/02 L Long Beach, Calif	46-58 3 Itral: 0-1	2/20/03 L DeLand 1/22/04 L DeLand 2/14/04 L Macon 1/8/05 L DeLand 2/24/05 W Macon 1/5/06 W DeLand 2/10/06 W Macon	46-49 62-80 72-76 OT 62-64 OT 66-56 53-44	Home: 1-0 2/2/73 W 2/2/73 W 11/10/78 W	Tift: 3-0 0 \$\rightarrow Away: 2-0 \$\rightarrow 1 Forsyth Macon Forsyth	Neutral: 0-0 83-52 91-35 78-51
11/30/14 L Carbondale 12/19/15 L Macon Southern Methodist: 0	52-67 52-55	1/6/07 L Macon 2/4/07 W DeLand 1/19/08 L DeLand	60-55 50-57 66-56 70-74	Home: 0-0 12/14/86 L	Towson: 0-1) ♦ Away: 0-0 ♦ Huntington	Neutral: 0-1 54-78
Home: 0-0 \(\rightarrow \text{Away: 0-1 \(\rightarrow \text{Net} \) 11/26/04 \(\L \) Southern Miss: 2-3		2/16/08 L Macon 1/17/09 W Macon 2/12/09 W DeLand 3/5/09 W 5 Nashville, Tenn. 1/21/10 W DeLand	65-77 58-44 71-67	Home: 11 - 12/6/79 W 12/3/80 W	Troy: 15-10 2 ♦ Away: 3-8 ♦ Clinton, Miss. Macon	Neutral: 1-0 103-86 101-89
Home: 0-0 \(^\) Away: 1-3 \(^\) Net 12/7/79 \(^\) Clinton, Miss. 12/11/82 \(^\) Hattiesburg 12/19/03 \(^\) Hattiesburg 12/15/05 \(^\) Hattiesburg	itral: 1-0 93-76 90-101 44-65 51-49	1/30/10 W Macon 1/15/11 L DeLand 2/14/11 L Macon 1/4/12 L Macon	84-51 69-57 65-51 59-67 62-71 84-89	1/8/9/4 L 2/16/94 W 2/9/98 L 2/9/98 L 1/9/99 L 2/2/7/99 W	Troy Macon Troy Macon Troy	74-76 79-54 56-57 61-63 54-55
11/16/07 L Hattiesburg	48-82	1/28/12 L DeLand 12/31/12 L Macon 3/2/13 L DeLand 3/8/13 L 5 Macon	46-68 41-74 60-74 52-67	2/27/99 W 1/18/00 W 2/19/00 W 1/20/01 L	Macon Troy Macon Macon	84-60 61-56 56-49 45-53

2/10/01 L Troy 74-82 1/30/02 W Macon 64-59 2/18/02 W Troy 59-56 1/11/03 L Troy 69-76 3/8/03 W Macon 76-68 2/1/04 W Macon 43-40	12/18/87 L Tampa, Fla. 40-97 11/18/05 L Winston-Salem 56-85 11/23/11 L Winston-Salem 44-90 11/9/18 L Winston-Salem 54-69 Weber State: 0-1	12/22/03 W Macon 64-58 12/30/03 L Rock HIII 61-71 12/30/09 W Rock HiII 58-49 12/28/11 L Macon 74-88 12/18/16 W Rock HiII 71-48 12/17/17 W Macon 93-45
2/9/04 L Troy 45-75 12/2/04 L Troy 50-64 3/3/05 W Macon 71-66 12/4/07 L Troy 50-71 12/18/11 W Macon 69-59 OT	Home: 0-0 ♦ Away: 0-0 ♦ Neutral: 0-1 12/21/96 L Anchorage, Alaska 50-58 Wesleyan: 4-0 Home: 2-0 ♦ Away: 2-0 ♦ Neutral: 0-0	Wisconsin: 0-1 Home: 0-0 ♦ Away: 0-0 ♦ Neutral: 0-1 11/29/13 L Nashville, Tenn. 72-77
11/14/12 W Troy 96-90 11/19/13 W Macon 86-81 3/19/15 W! Macon 83-68 Tulane: 1-0	1970 W Macon (Home) 45-23 1/21/71 W Macon (Away) 60-44 12/2/71 W Macon (Away) 108-26 1/6/72 W Macon (Home) 59-21	Wisconsin - Green Bay: 0-1 Home: 0-0 ♦ Away: 0-0 ♦ Neutral: 0-1 12/4/98 L Las Cruces, N.M. 48-68
Home: 0-0 ♦ Away: 0-0 ♦ Neutral: 1-0 12/6/83 W Mobile, Ala. 79-67	West Georgia: 13-3 Home: 6-1 ◇ Away: 7-0 ◇ Neutral: 0-2 1/18/72 W Carrollton 45-42	Wofford: 13-1 Home: 6-0 ♦ Away: 4-1 ♦ Neutral: 3-0 1/29/97 W Macon 64-56
UCLA: 0-1 Home: 0-0 ♦ Away: 0-0 ♦ Neutral: 0-1 3/14/75 L ^ Amarillo, Texas 50-62	2/8/72 W Macon 46-29 1/23/73 W Carrollton 60-51 2/13/73 W Macon 71-53 3/3/73 L 2 Clarkston, Ga. 48-58	11/18/97 L Spartanburg 52-60 1/17/15 W Macon 80-51 2/16/15 W Spartanburg 63-51 3/5/15 W 6 Asheville, N.C. 75-54
Valdosta State: 14-9 Home: 6-3 ♦ Away: 5-4 ♦ Neutral: 3-2 11/25/74 W Valdosta 69-56 1/4/75 W Macon 53-51	3/10/73 W \$ Carrollton 59-52 1/15/74 W Carrollton 67-55 1/25/74 W Macon 64-44	1/28/16 W Spartanburg 70-61 2/15/16 W Macon 80-32 1/21/17 W Macon 54-39 2/16/17 W Spartangburg 61-46
11/29/75 W Macon 76-60 2/19/76 W Valdosta 82-79 2/28/76 W 2 Statesboro, Ga. 77-74 11/22/76 L Valdosta 73-78	1/23/75 W Carrollton 72-65 2/5/75 L Macon 58-68 3/8/75 L \$ Athens, Ala. 44-51 1/23/76 W Carrollton 81-73	3/2/17 W 6 Asheville, N.C. 67-42 1/4/18 W Spartanburg 71-46 2/3/18 W Macon 80-39 1/31/19 W Spartanburg 81-79
2/7/77 L Macon 78-82 11/28/77 L Macon 70-73 2/16/78 L Valdosta 65-108 1/3/79 W Valdosta 80-79	2/14/76 W Macon 98-66 2/2/80 W Macon 97-81 12/10/16 W Macon 67-36	3/2/19 W Macon 65-59 3/8/19 W Asheville 69-51 Xavier: 0-1
2/17/79 L Macon 75-78 2/17/79 L 2 Albany, Ga. 75-78 3/10/79 L \$ Auburn, Ala. 73-106 1/14/80 W Macon 107-93	West Virginia: 0-1 Home: 0-0 ◊ Away: 0-0 ◊ Neutral: 0-1 12/29/81 L Coral Gables, Fla. 60-61	Home: 0-0 \langle Away: 0-1 \langle Neutral: 0-0 12/30/07 L Cincinnati 54-79 1 represents Southern Women's Athletic
2/7/80 W Valdosta 104-90 2/22/80 W 2 Statesboro, Ga. 86-68 1/28/81 W Macon 78-76 2/13/81 L Valdosta 89-96	Western Carolina: 17-0 Home: 8-0 ♦ Away: 7-0 ♦ Neutral: 2-0 12/2/95 W Macon 57-52 12/2/96 W Cullowhee 59-57	Conference Tournament game 2 represents Georgia AIAW State Tournament game
1/12/82 W Valdosta 59-57 2/20/82 W Macon 68-67 1/19/83 L Valdosta 68-94 2/3/83 W Macon 79-73	11/20/98 W Cullowhee 78-56 11/19/99 W Macon 76-70 11/8/13 W Macon 67-64 1/10/15 W Cullowhee 68-51	3 represents New South Women's Athletic Conference Tournament game 4 represents Trans America Athletic Conference Tournament game
2/1/85 W Chattanooga, Tenn. 86-79 Vanderbilt: 0-2 Home: 0-0 ♦ Away: 0-1 ♦ Neutral: 0-1	2/9/15 W Macon 82-60 1/9/16 W Cullowhee 92-88 OT 2/4/16 W Macon 63-42 1/14/17 W Cullowhee 59-57	5 represents Atlantic Sun Tournament Conference game 6 represents Southern Conference Tournament
12/16/83 L Nashville 60-63 12/7/84 L Jefferson City, Tenn. 76-97 VCU: 1-1	2/9/17 W Macon 84-53 1/20/18 W Macon 72-50 2/15/18 W Cullowhee 53-46 3/1/18 W 6 Asheville, N.C. 75-44	game \$ represents AIAW Region III Tournament game
Home: 0-0 ♦ Away: 0-0 ♦ Neutral: 1-1 12/6/97 L Houston, Texas 32-64 11/26/17 W Atlanta, Ga. 70-54	1/17/19 W Cullowhee 69-67 2/16/19 W Macon 71-55 3/7/19 W Asheville, N.C. 55-32	% represents AIAW National Tournament + represents NCAA DII National Tournament game ^ represents WNIT game
Vermont: 0-1 Home: 0-0 ◇ Away: 0-0 ◇ Neutral: 0-1 11/25/05 L Green Bay, Wis. 43-64	Western Kentucky:0-1 Home: 0-0 ♦ Away: 0-0 ♦ Neutral: 1-0 11/24/17 L Atlanta, Ga. 62-67	! represents WBI game
Virginia: O-1 Home: O-O ◇ Away: O-O ◇ Neutral: O-1 11/30/85 L Orlando, Fla. 52-93	Wichita State: 0-1 Home: 0-0 ♦ Away: 0-1 ♦ Neutral: 0-0 12/29/08 L Wichita 59-71	
Virginia Tech: 0-2 Home: 0-1 ♦ Away: 0-1 ♦ Neutral: 0-0 2/22/86 L Blacksburg 67-98 2/16/87 L Macon 84-117	Winthrop: 9-3 Home: 4-1 ◊ Away: 4-2 ◊ Neutral: 1-0 1/11/75 W Florence, S.C. 71-41 12/14/84 W Rock Hill 103-90 1/14/97 W Rock Hill 73-61	
Wake Forest: 1-4 Home: 0-0 ♦ Away: 1-3 ♦ Neutral: 0-1 1/23/79 W Winston-Salem 86-47	12/18/97 W Macon 70-57 11/29/00 L Rock Hill 56-64 11/28/01 W Macon 67-49	

ALL-TIME NUMERICAL ROSTER // MERCER WOMEN'S BASKETBALL

- 01	0 -	Susan Bargo	1982-83, 1984-87	1	- 15 -	
Kathy Singletary	1979-81	Chrissy Hargis	1988-90	Frederica Carter		1979-82
Lorena Webb	1995-97	Elizabeth Welsh	1990-92	Alison Davis		1982-83
	1997-98	Paula Webb	1992-93	Ronda Barnhill		1983-85
Toni Singleton						
Meghan Mills	2002-03	April Gresham	1993-96	Ronda B. Walker		1985-87
Nichole Ayana	2003-04	Toni Singleton	1996-97	Christy Cogley		1993-97
		Margaret Leigh Cullen	1998-00	Erin Jalbert		1998-99
- 0		Jwanda Roberson	2000-02	Lauri Gahafer		1999-00
Kyesha Lewis	2015-16	Karen Hickman	2002-06	Britt Stewart		2000-02
Áaliyah Milord	2016-17	Cristin Seymour	2007-09	Jessica Miller		2002-05
KeKe Calloway	2015-19	Kara Powell	2009-10	Megan delaRosa		2005-07
Jill Harris	2019-present	Rebecca Clanton	2010-11	LaToya Jackson		2007-08
Jitt Hallis	ZOT7 prosent	Alesha Smith	2011-13	Eryka Menzies		2008-10
-1		Linnea Rosendal	2015-19	Alex Phillips		2009-13
		1				
Ry'van Buchanan	2011-13	Kiana Barkhoff	2018-present	Ana Anderson		2013-14
Sydni Means	2015-18	_		Madi Mitchell		2014-15
Amoria Neal-Tysor	2018-present	- 1:		Ally Welch		2015-19
		B.J. Owens	1970-71			
- 2	<u> </u>	Elaine Jordan	1971-72		- 20 -	
Pat Redmond	1971-72	Debra Johnson	1972-74	Rosa Brown		1970-71
Briana Williams	2010-15	Dawn Baxley	1974-75	Susan Johnson		1972-74
Amanda Thompson	2015-19	Sharon McSwain	1976-78	Dawn Davis		1976-77
Jordan Mclaughlin	2019-present	Phylis Cubit	1979-80	Cathy Roland		1977-78
Jordan Pictarylltill	ZUIT PIESEIIL	Sandra Andrews	1981-85	Edna Massey		1978-79
- 3	*		1988-89	Bridgette Colson		1976-79
_		Kellie Gray				
Laura Shamp	1981-85	Kristi Dixon	1989-91	Beverly Parkerson		1986-88
Jeanie Smith	1986-88	Mercedes Wright	1991-93	Joni Roberts		1988-90
Kerstin Skagius	1988-89	Stacey Laing	1993-94	Lashon Brown		1992-96
Andrea Congreaves*	1989-93	Mercedes Wright	1994-95	Tiffany Howard		1996-01
		Christen Edwards	1995-99	Dana Zimmerman		2001-03
- 4	-	Britt Stewart	1999-00	Sally Skeldon		2003-07
Susan Johnson	1972-73	Jessica Miller	2001-02	Dominique Chism		2007-09
Dawn Baxley	1973-74	Chereese Bedingfield	2005-07	Lindsey Lowrie		2009-10
Cathy Roland	1976-77	Neicey Lewis	2008-2010	Shon Kitchens		2014-18
Alicia Williams	2011-15	Jessica Prieto	2012-2013	Sierra Votaw		2019-present
			2013-2014	Sicila volaw		ZU 17-pi eseiit
Callie Hackett	2015-17	Jade Givens			01	
Cierra Scott	2018-present	Sydni Means	2014-15	1/* A*11	- 21 -	1005.07
_	-	Shannon Titus	2017-18	Kim Averill		1985-86
- 5		Tia Benvenuti	2018-present	Megan Lewis		2005-09
Caroline Nicholson	1983-87			Kendra Grant		2009-14
Nichole Dixon	1995-97	- 1		Jalyn Slaughter		2014-15
Claire Tucker	2007-08	Merita Favors	1970-71	India Blakely		2016-17
Natasha Doh	2007-09	Sunnie O'Neal	1979-80	Shannon Titus		2018-present
Sharmesia Smith	2009-13	Anita Meadows	1981-85			•
Brittnee Broadway	2014-16	Tara Graham	1988-89		- 22 -	
LaKaitlin Wright	2017-18	Cheryl D. Jones	1990-91	Myrel Huskey		1971-75
Emily Stradling	2018-present	Stacey Laing	1992-93	Rose Jones		1981-86
Linky Julauting	7010-h169611(LeAnna Wilder	1993-96	Kali Bogdan		1986-90
10	1 *					
- 10		Jenny Sessor	1996-00	Wendy Gensheimer		1991-95
Pat Redmond	1970-71	Jo Jo Carter	2000-04	Otisa Strickland		1995-96
Beth Secord	1971-72	Ciarra Edwards	2015-17	Nichole Dixon		1997-01
Sybil Blalock*	1972-75	PJ Wintermyer	2019-present	Leah Nelson		2001-03
Jeanie Smith	1985-86			Chinika Jones		2003-04
Hayden Whitehurst	1993-94	- 14	<u>/</u> -*	Rhonda Owens		2004-07
Miá Washington	1998-99	Elaine Williams	1971-72	Shaquita Bell		2007-08
Susan Peacock	2000-01	Lizabeth McDaris	1972-73	LaToya Jackson		2008-10
Amanda Parker	2001-04	Diane Beauchamp	1973-75	Sharnea Boykin		2010-14
TaShera Lewis	2005-09	Jan Seay	1975-77	Alex Williams		2014-18
Amber Coleman	2009-10	Vivian Humphrey*	1977-81			2018-2019
				LaKaitlin Wright		2010-2019
Ariel Barnes	2010-11	Jo Shaw	1999-03		00	
-	4	Tashina Johnson	2003-04	n	- 23 -	4000 00
-1		Danielle Beasley	2004-05	Robbi Pippinger		1979-81
Elaine Jordan	1970-71	Courtney Hall	2005-06	Kate Bosma		1993-97
Valencia Bowling	1979-80	Porschea Jeffries	2008-09	Julianne Banks		1997-00
Lenora Freeman	1980-81			Gemma Collins		2000-02
		I		I		

ALL-TIME NUMERICAL ROSTER // MERCER WOMEN'S BASKETBALL

Lee Lee Cannon		2002-03	1	- 33 -		April Dyer		1999-03
Erin Keller		2004-08	Nona Leathers		1981-83	Sarah Ŕussell		2004-08
Lorin Hammer		2008-10	Kim Averill		1986-88	Lindsey Lowrie		2008-10
Brittnee Hazel		2010-11	Alicia Munroe		1988-89			
Kayla Potts		2014-18	Tonya Whiddon		1989-93	Dath Cassed	- 45 -	1070 71
Summer Pahl		2018-present	Chelsea Seabron		2005-07 2007-08	Beth Secord		1970-71 1985-86
	- 24 -		Shakeda Richie Holly Bawden		2008-09	Andrea Fenning Glorida Richardson		1988-91
Linda Callahan	- 24 -	1971-75	Amber Chatmon		2009-11	Kim Stewart		1992-94
Edna Massey		1979-82	Precious Bridges		2011-15	LeeAnn Creekmore		1994-95
Sharee Aaron		1982-83	1 Toologo Briagoo		2011 10	Alicia Mangrum		1995-99
Rhonda Griffin		1985-89		- 34 -		Nichole Butler		1999-02
Jaana Sintonen		1990-91	Merita Favors		1971-72, 1973-74	Tanya Kessenich		2002-06
Christie Agee		1991-92	Lynn Thompson		1977-78	Teanna Robinson		2011-15
Claire Swindle		2005-06	Cathy Bell		1978-79			
Gabrielle Essex		2007-08	Jeanette Balsam		1983-85	DI 1 01	- 50 -	405 / 5 /
Kara Powell		2008-09	Lisa Philpot		1986-87	Rhonda Sharp		1974-76
Keema Blakney		2009-11	Sheryl Layman		1991-95	Cheryl Slater		1977-79
Jasmine Blakemore Kahlia Lawrence		2011-12 2014-18	Carrie Harper Mia Washington		1995-99 1999-02		- 51 -	
Natitia Lawrence		2014-10	Rhonda Owens		2003-04	Jami Gillis	- 31 -	1979-82
	- 25 -		Rosanna Davis		2004-07	Kim Fowler		1985-86
Hilda Heard	20	1975-78	Lacy Ramon		2004-07	Keri Fisher		1987-88
Lynn Thompson		1978-79	Amber Harris		2013-14	Tabitha Bradshaw		2011-13
Michelle Davis		1995-96	Rachel Selph		2015-19	Tabitila Bradonan		2011 10
Nicole Reeder		1997-98					- 52 -	
Tracy Henry		1998-02		- 35 -		Hilda Heard		1974-75
Nyisha Taylor		2003-04	Linda Humphrys		1970-71	Amber Tootle		1975-76
Nicole Leonard		2005-09	Emma Mumphery		1979-83	Brenda Heard		1976-77
Samoana Ingram		2009-10	Taylor McClintock		2013-14	Kelly Miles		1977-78
KeKe Calloway		2015-17		/0		Wanda Peacock		1978-79
	- 30 -		Jerita Rollins	- 40 -	1970-71	Anna Shaw Glorida Stewart		1979-80 1980-81
Elaine Williams	- 30 -	1970-71	Candy Head		1971-73	Tina Kendrick		1982-86
Sybil Blalock		1971-72	Kathy Bonner		1973-74	Chiquita Anderson		1986-91
Merita Favors		1972-73	Kathleen McIntyre		1976-77	Lendy Johnson		1991-95
Liz Dye		1973-77	Kathy Singletary		1978-79	Allison Carwile		1995-99
Debbie Dees		1977-79	Lisa Foglio		1979-80	Megan Fannon		2000-01
Angie Hembree		1979-80	Carol Smith		1980-83	Ramona Wright		2001-03
Risa Turton		1980-81	Lynda Archer		1983-84	Zsaquez Flucker		2004-07
Karen Brown		1982-84	Cheryl Jones		1984-86			
Kourtney Carter		2007-11	Donna Braswell		1986-87, 1988-91	17: 147:11:	- 53 -	1000.05
	21		Lea Simpson		1992-95	Kianga Williams		1993-95
Viakia Cay	- 31 -	1001 02	Michelle Davis		1995-96	Carmen Robinson		1996-00
Vickie Cox Courtney Hall		1981-83 2005-06		- 42 -		Courtney Johnston		2001-02
Karen Dorris		2007-08	Ann Mauldin	44	1972-73		- 54 -	
Courtney Ford		2008-10	Dianne Owens		1973-74	Sarah Beavers	V-T	1975-76
Kate Alemann		2012-14	Brenda Heard		1977-78	Lulu Newberry		1976-77
			Angie Hembree		1978-79	Wanda Peacock		1977-78
	- 32 -					Anna Shaw		1978-79
Marilyn Allgood		1971-72		- 43 -				
Ann Mauldin		1972-73	Stephany Raines		1988-92		- 55 -	40== ==
Dee Hazel		1976-77		,,		Charlotte Nicholson		1975-79
Rhonda Sharp		1977-79 1070 90	Candy Hood	- 44 -	1070 71	Active players are in	hold	
Cathy Bell Diane Graves		1979-80 1981-84	Candy Head		1970-71 1975-77	Active players are in	DUIU.	
Cheryl Jones		1987-88	Cindy Brogdon Frederica Carter		1975-77 1978-79	* - Retired jersey		
Lesley Beverly		1988-89	Regina Osborne		1981-83			
Cindy Causey		1989-90	Dawn Jackson		1985-89			
Erichea Barnes		2011-12	Tammy Surgenor		1989-90			
Germani Abram		2016-18	Catrena Reid		1992-93			
Jaron Dougherty		2018-present	LaTonya Sapp		1993-95			
		-	Lorena Webb		1995-96			
			Karina Lasik		1996-99			
			1			I		

PLAYER OF THE YEAR

Name	Season
KeKe Calloway (media)	2018-19
Amanda Thmpson (coaches)	2018-19
Kahlia Lawrence	2017-18
Kahlia Lawrence	2016-17
Kahlia Lawrence	2015-16
Precious Bridges	2014-15
Andrea Congreaves	1992-93
Andrea Congreaves	1991-92
Andrea Congreaves	1990-91

SoCon Female Athlete of the Year

Name	Season
Amanda Thompson	2018-19
Kahlia Lawrence	2017-18

NEWCOMER OF THE **Y**EAR

Name	Season
Jaana Sintonen	1990-91

Freshman of the Year

Name	Season
Linnea Rosendal	2015-16
Kahlia Lawrence	2014-15
Briana Williams	2010-11

DEFENSIVE PLAYER OF THE YEAR

Name	Season
Teanna Robinson	2013-14
Courtney Ford	2009-10
· •	

COACH OF THE YEAR

Name	Season
Susie Gardner	2018-19
Susie Gardner	2017-18
Susie Gardner	2015-16
Sharon Baldwin	2002-03
Lea Henry	1991-92
Lea Henry	1990-91
Ed Nixon	1988-89

FIRST TEAM ALL-CONFERENCE

Name	Season
KeKe Calloway	2018-19
Amanda Thompson	2018-19
KeKe Calloway	2017-18
Kahlia Lawrence	2017-18
Sydni Means	2017-18
Kahlia Lawrence	2016-17
Sydni Means	2016-17
Kahlia Lawrence	2015-16
Precious Bridges	2014-15
Kendra Grant	2012-13
Precious Bridges	2012-13
Courtney Ford	2009-10
Tracy Henry	2001-02
Christen Edwards	1998-99
Lashon Brown	1993-94
Andrea Congreaves	1992-93
Andrea Congreaves	1991-92
Andrea Congreaves	1990-91
Jaana Sintonen	1990-91
Kerstin Skagius	1988-89
Caroline Nicholson	1986-87
Caroline Nicholson	1985-86
Jaana Sintonen Kerstin Skagius Caroline Nicholson	1990-91 1988-89 1986-87

SECOND TEAM ALL-CONFERENCE

Name	Season
Shannon Titus	2018-19
Kendra Grant	2013-14
Briana Williams	2011-12
Briana Williams	2010-11
LaToya Jackson	2009-10
LaToya Jackson	2008-09
Dominique Chism	2008-09
Sarah Russell	2005-06
Jessica Miller	2003-04
Christy Cogley	1996-97
Lashon Brown	1994-95
Stephany Raines	1991-92
Andrea Congreaves	1989-90
Dawn Jackson	1987-88

ALL-FRESHMAN TEAM

Name	Season
KeKe Calloway	2015-16
Linnea Rosendal	2015-16
Kahlia Lawrence	2014-15
Precious Bridges	2011-12
Briana Williams	2010-11
Sarah Russell	2003-04

ACADEMIC HONOR ROLL / ALL-ACADEMIC TEAM

ivallic	1001
Amanda Thompson	2018-19
Shon Kitchens	2017-18
Kahlia Lawrence	2017-18
Sydni Means	2017-18
Kayla Potts	2017-18
Linnea Rosendal	2017-18
Dochol Colph	2017-18
Rachel Selph	
Amanda Thompson	2017-18
Shannon Titus	2017-18
Ally Welch	2017-18
LaKaitlin Wright	2017-18
KeKe Calloway	2016-17
Amanda Thompson	2016-17
KeKe Calloway	2015-16
Ciarra Edwards	2015-16
Callie Hackett	2015-16
Kahlia Lawrence	2015-16
Kayla Potts	2015-16
Linnea Rosendal	2015-16
Amanda Thompson	2015-16
Ally Moleh	2015-16
Ally Welch	2015-16
Alex Williams	
Precious Bridges	2014-15
Sydni Means	2014-15
Madi Mitchell	2014-15
Kayla Potts	2014-15
Jalyn Slaughter	2014-15
Alićia Williams	2014-15
Briana Williams	2014-15
Kate Aleman	2013-14
Alicia Williams	2011-12
Sharimesia Smith	2011-12
Alesha Smith	2011-12
Alex Phillips	2011-12
Kendra Grant	2011-12
Tabitha Bradshaw	2011-12
Jasmine Blakemore	2011-12
Ariel Barnes	2010-11
Keema Blakney	2010-11
Kourtney Carter	2010-11
Amber Chatmon	2010-11
Rebecca Clanton	2010-11
Kendra Grant	2010-11
Briana Williams	2010-11
Amber Chatmon	2009-10
Kendra Grant	2009-10
Samoana Ingram	2009-10
Kara Powell	2009-10
Lacy Ramon	2009-10
1	

2008-09

Holly Bawden

Dominique Chism Courtney Ford 2008-09 LaToya Jackson 2008-09 Nicole Leonard 2008-09 Megan Lewis 2008-09 Neicev Lewis 2008-09 Lindsey Lowrie Eryka Menzies 2008-09 2008-09 Karalyn Powell Erin Keller 2008-09 2007-08 2007-08 Nicole Leonard Sarah Russell 2007-08 Chereese Bedingfield 2006-07 2006-07 Megan delaRosa Frin Keller 2006-07 2006-07 2006-07 2006-07 Nicole Leonard Megan Lewis 2006-07 2006-07 2006-07 2005-06 2005-06 TaShera Lewis LeShonda Lillard Chereese Bedingfield Rosanna Davis Megan delaRosa 2005-06 2005-06 Zsaquez Flucker 2005-06 2005-06 2005-06 Courtney Hall Karen Hickman Erin Keller Tanya Kessenich 2005-06 Megan Lewis 2005-06 Chelsea Seabron 2005-06 2004-05 Zsaquez Flucker Karen Hickman 2004-05 2004-05 Erin Keller Tanya Kessenich 2004-05 Karén Hickman 2003-04 Tanya Kessenich 2003-04 Jessica Miller 2003-04 Tanya Kessenich 2002-03 Tracy Henry Courtney Johnston Leah Nelson 2001-02 2001-02 2001-02 2001-02 2001-02 Jo Shaw Megan Fannon 2000-01 Leah Nelson 2000-01 Margaret Leigh Cullen 1999-00 Lauri Gahafer 1999-00 Tiffany Howard 1999-00 Leah Nelson 1999-00 Allison Carwile 1998-99 Margaret Leigh Cullen Carrie Harper 1998-99 1998-99 Alicia Mangrum Allison Carwile 1998-99 1997-98 Alicia Mangrum 1997-98 1997-98 Jenny Sessor 1996-97 1996-97 Kate Bosma Allison Carwile 1996-97 1996-97 Christy Cogley Christen Edwards 1996-97 Carrie Harper 1996-97 Karina Lasik 1996-97 1996-97 Alicia Mangrum Jenny Sessor 1995-96 Kate Bosma Allison Carwile 1995-96 1995-96 **Christy Cogley** Michelle Davis 1995-96 Nichole Dixon 1995-96 April Gresham 1995-96 Alicia Mangrum 1995-96 LeAnna Wilder 1995-96 Kate Bosma 1994-95 Christy Cogley April Gresham 1994-95 1994-95 Lendy Johnson Kate Bosma 1994-95 1993-94 Christy Cogley April Gresham 1993-94 1993-94 1993-94 Lendy Johnson Stacey Laing Hayden Whitehurst 1993-94 1993-94 Tonva Whiddon 1991-92

ALL-TIME ALPHABETICAL ROSTER // MERCER WOMEN'S BASKETBALL

	- A -		Gemma Collins		2000-02	Tiffany Howard		1996-00
Sharee Aaron		1982-83	Bridgette Colson		1982-84	Vivian Humphrey		1977-81
Germani Abram		2016-18	Andrea Congreaves		1989-93	Linda Humphrys		1970-71
Christie Agee		1991-92	Vickie Cox		1981-83	Myrel Huskey		1971-75
Kate Alemann		2012-14	LeeAnn Creekmore		1994-95			
Marilyn Allgood		1971-72	Phyllis Cubit		1979-80		-l-	
Ana Anderson		2013-14	Margaret Leigh Cullen		1998-00	Samoana Ingram		2009-10
Chiquita Anderson		1986-91						
Sandra Andrews		1981-85		- D -			- J -	
Lynda Archer		1983-84	Alison Davis		1982-83	Dawn Jackson		1985-89
Kim Averill		1985-88	Dawn Davis		1976-77	LaToya Jackson		2007-10
Nichole Ayana		2003-04	Michelle Davis		1995-96	Erin Jalbert		1997-99
•			Rosanna Davis		2004-07	Porschea Jeffries		2008-09
	- B -		Debbie Dees		1977-79	Debra Johnson		1972-74
Jeanette Balsam		1983-85	Megan delaRosa		2005-07	Lendy Johnson		1991-95
Julianne Banks		1997-00	Kristi Dixon		1989-91	Susan Johnson		1972-74
Susan Bargo		1982-83, 1984-87	Nichole Dixon		1995-99	Tashina Johnson		2003-04
Kiana Barkhoff		2018-present	Natasha Doh		2007-09	Courtney Johnston		2001-02
Ariel Barnes		2010-11	Jaron Dougherty		2018-present	Cheryl Jones		1984-86, 1987-88
Erichea Barnes		2011-12	Liz Dye		1973-77	Cheryl D. Jones		1990-91
Ronda Barnhill		1983-85	April Dyer		1999-03	Chinika Jones		2003-04
Holly Bawden		2008-09	, ipinc by or		1,7,7 00	Rose Jones		1981-86
Dawn Baxley		1973-74		- E -		Elaine Jordan		1970-73
Danielle Beasley		2004-05	Christen Edwards	-	1995-99	Ltaine Sordan		1770 70
Diane Beauchamp		1973-75	Ciarra Edwards		2015-17		- K -	
Sarah Beavers		1975-76	Gabrielle Essex		2017-17	Erin Keller	- K -	2004-08
Chereese Bedingfield		2005-07	Odbitette Essex		2007-00	Tina Kendrick		1982-86
		1978-80		- F -		Tanya Kessenich		2002-06
Cathy Bell Shaquita Bell		2007-08	Megan Fannon	-1-	2000-01	Shon Kitchens		2014-18
Tia Benvenuti			Merita Favors		1970-74	SIIUII KILCIIEIIS		2014-10
Lesley Beverly		2018-present 1988-89	Andrea Fenning		1985-86		-1-	
Jasmine Blakemore		2011-12	Keri Fisher		1987-88	Stacey Laing	- L -	1992-94
			1			Karina Lasik		1996-99
India Blakely		2016-17	Zsaquez Flucker		2004-07			
Keema Blakney		2009-11	Lisa Foglio		1979-80	Kahlia Lawrence		2014-18
Sybil Blalock		1971-75	Courtney Ford		2008-10	Sheryl Layman		1991-95
Kali Bogdan		1986-90	Kim Fowler		1985-86	Nona Leathers		1981-83
Kathy Bonner		1973-74	Lenora Freeman		1980-81	Nicole Leonard		2005-09
Kate Bosma		1993-97		•		Kyesha Lewis		2015-16
Valencia Bowling		1979-80	Lauri Cabatan	- G -	1999-00	Neicey Lewis		2008-10
Sharnea Boykin		2010-14	Lauri Gahafer			Megan Lewis		2005-09
Tabitha Bradshaw		2011-13	Wendy Gensheimer		1991-95	TaShera Lewis		2005-09
Donna Braswell		1986-87, 1988-91	Jami Gillis		1979-82	Lindsey Lowrie		2008-10
Precious Bridges		2011-15	Jade Givens		2013-14		м	
Brittnee Broadway		2014-16	Tara Graham		1988-89		- M -	4005.00
Cindy Brogdon		1975-76	Kendra Grant		2009-14	Alicia Mangrum		1995-99
Karen Brown		1982-84	Diane Graves		1981-84	Edna Massey		1978-82
Lashon Brown		1992-96	April Gresham		1993-96	Ann Mauldin		1972-73
Rosa Brown		1970-71	Rhonda Griffin		1985-89	Taylor McClintock		2013-14
Ry'van Buchanan		2011-13				Lizabeth McDaris		1972-73
Nichole Butler		1999-02	l	- H -		Kathleen McIntyre		1976-77
	_		Callie Hackett		2015-17	Jordan Mclaughlin		2019-present
	- C -		Courtney Hall		2005-06	Sharon McSwain		1976-78
Linda Callahan		1971-74	Lorin Hammer		2008-10	Anita Meadows		1981-85
KeKe Calloway		2015-19	Chrissy Hargis		1988-90	Sydni Means		2014-18
Lee Lee Cannon		2002-03	Carrie Harper		1995-99	Eryka Menzies		2008-10
Frederica Carter		1978-82	Amber Harris		2013-14	Kelly Miles		1977-78
Jo Jo Carter		2000-04	Jill Harris		2019-present	Jessica Miller		2001-05
Kourtney Carter		2007-11	Brittee Hazel		2010-11	Meghan Mills		2002-03
Allison Carwile		1995-99	Dee Hazel		1976-77	Aaliyah Milord		2016-17
Cindy Causey		1989-90	Candy Head		1970-74	Madi Mitchell		2014-15
Amber Chatmon		2009-11	Brenda Heard		1976-78	Emma Mumphery		1979-83
Rebecca Clanton		2010-11	Hilda Heard		1974-78	Alicia Munroe		1988-89
Amber Coleman		2009-10	Angie Hembree		1978-80			
Dominique Chism		2007-09	Tracy Henry		1998-02			
Christy Cogley		1993-97	Karen Hickman		2002-06			
			I			I		

ALL-TIME ALPHABETICAL ROSTER // MERCER WOMEN'S BASKETBALL

	- N -	Carol Smith		1980-83
Amoria Neal-Tysor	2018-presei	I		1985-88
Leah Nelson	2010-presei 1999-C			2009-13
		I		
Lulu Newberry	1976-7			1999-02
Caroline Nicholson	1983-8	I		1980-81
Charlotte Nicholson	1975-7	I		1992-94
	- 0 -	Emily Stradling		2018-present
Sunnie O'Neal	1979-8	O Otisa Strickland		1995-96
Regina Osborne	1981-8	3 Tammy Surgenor		1989-91
B.J. Owens	1970-7	, ,		2005-06
Dianne Owens	1973-7	4	- T -	
Rhonda Owens	2003-0	I	•	2003-04
Millia Owells	2003 (Amanda Thompso	n	2015-19
	- P -		II	1977-79
C Dahl		Lynn Thompson		
Summer Pahl	2018-presei			2017-present
Amanda Parker	2001-0			1975-76
Beverly Parkerson	1986-8	8 Risa Turton		1980-81
Susan Peacock	2000-0	1		
Wanda Peacock	1977-7	9	- V -	
Alex Phillips	2009-1	3 Sierra Votaw		2019-present
Lisa Philpot	1985-8	I		
Robbi Pippinger	1979-8	I	- W -	
				1002 OF 1007 07
Kayla Potts	2014-1	I		1983-85, 1986-87
Kara Powell	2008-1	, ,		1998-02
Jessica Prieto	2012-1	I		1995-97
		Paula Webb		1992-93
	- R -	Ally Welch		2015-19
Stephany Raines	1988-9	2 Elizabeth Welsh		1990-92
Lacy Ramon	2008-1			1989-93
Pat Redmond	1970-7	1 '	et	1993-94
Nicole Reeder	1997-9	1 '	31	1993-96
Catrena Reid	1992-9	I		
		I		2014-18
Glorida Richardson	1988-9	I		2011-15
Shakeda Richie	2007-0			2010-15
Jwanda Roberson	2000-0			1970-72
Joni Roberts	1988-9	0 Kiana Williams		1993-95
Carmen Robinson	1996-0	0 PJ Wintermyer		2019-present
Teanna Robinson	2011-1			2017-19
Cathy Roland	1976-7			1991-93, 1994-95
Jerita Rollins	1970-7	,		2001-03
Linnea Rosendal	2015-1			2001 00
Sarah Russell	2013-1	I	- Z -	
Salali Kussell	2004-0	I		2001 02
	6	Dana Zimmermar		2001-03
	- \$ -	_ , ,		
LaTonya Sapp	1993-9		e in dola .	
Cierra Scott	2018-presei			
Chelsea Seabron	2005-0			
Jan Seay	1975-7	7		
Beth Secord	1970-7	2		
Rachel Selph	2015-1	9		
Jenny Sessor	1996-0	I		
Cristin Seymour	2007-0	I		
Laura Shamp	1981-8	I		
		I		
Rhonda Sharp	1974-76, 1977-7			
Anna Shaw	1978-8			
Jo Shaw	1999-0	I		
Lea Simpson	1992-9			
Kathy Singletary	1978-8			
Toni Singleton	1996-9	8		
Jaana Sintonen	1990-9			
Kerstin Skagius	1988-8			
Sally Skeldon	2003-0	I		
Cheryl Slater	1977-7	I		
Jalyn Slaughter	2014-1			
Alesha Smith				
ACCOURT SHILLI	2011-1	٠		
		1		





2018 NCAA WOMEN'S BASKETBALL CHAMPIONSHIP FIRST ROUND Athens, Ga. | March 17, 2019

ATHENS, Ga. - The 13th-seeded Mercer Bears dropped a hard-fought 68-63 decision to 4th-seeded Georgia Lady Bulldogs on Saturday afternoon inside Stegeman Coliseum in Athens, Ga. Kahlia Lawrence scored a game-high 23 points as the Bears' rally fell short in the end, concluding what was a remarkable season and one for the record books.

Stat of the Game

The biggest stat to standout on the sheets was Georgia's ability to score in the post and grab rebounds. The Lady Bulldogs outrebounded Mercer 45-34, while owning the paint, 32-8.

Player of the Game

Sydni Means had an all-around performance today, scoring 11 points, while dishing seven assists and grabbing five rebounds. Means did not turn the ball over once and managed to swipe three steals in the process.

How It Happened

Neither team could grow separation from one another through the first 10 minutes of play as Georgia led by as many as three points. It was Mercer who struck first following Rachel Selph's jumper from the charity stripe for the 2-0 advantage. It didn't take long for KeKe Calloway to catch fire, banking home a three from downtown Macon to become the single-season SoCon leader in three pointers made with 96. Calloway tacked on two more triples, becoming Mercer's all-time leader in career threes. There were five ties in the opening frame with the last being at 14 apiece. Mercer outscored Georgia 5-4 over the final 3:57 to take the 19-18 lead at the break.

The second quarter proved to be much like the first quarter with neither team able to separate from one another. Lawrence registered 10 of Mercer's 12 points in the second quarter, while also assisting on Mercer's other basket with a dish to Sydni Means before the buzzer. The Lady Bulldogs outscored Mercer 16-12 in the second quarter to take the three-point lead, leading by as many as five points and trailing by as many as four.

The Lady Bulldogs owned the first five minutes of the second half, outscoring Mercer 11-3 to take the 45-34 lead. Georgia's Que Morrison scored six of the team's first 11 points in the half to help build the lead. The Bears stormed back to cut the deficit to five with 2:35 remaining in the quarter following a corner three from Calloway. The Lady Bulldogs stretched their lead back to 11, however Mercer proved resilient yet again, trimming the deficit to four at the conclusion of the quarter. With just five seconds remaining, LaKaitlin Wright pulled down a Georgia miss and found Lawrence for a three-point attempt at the buzzer. Lawrence missed the shot but was fouled and capitalized on all three attempts from the charity stripe to trim the Georgia lead to 52-48 with 10 minutes remaining.

The fourth-quarter went back-and-forth, despite Georgia never relinquishing the lead. Mercer cut the deficit to one possession 11 times in the fourth quarter, but could not get over the hump as the Lady Bulldogs held on to outscore Mercer 16-15 in the final 10 minutes of play.

Mercer 63 • 30-3

			Total	3-Ptr		. Ret)	ds,							
**	Player		FG-FGA	FG-FGA	FT-FTA	Off	Def	Tat	PF	TP	Α	TO	Blk	왜	Min
02	THOMPSON, Amanda	ŧ	3-9	0-0	2-2	9	2	11	2	8	1	4	0	2	35
34	SELPH, Rachel	G	1-3	0-0	0-0	1	3	4	4	2	O	0	0	1	22
00	CALLOWAY, KeKe	0	4-9	4-7	3-4	1	1	2	1	15	G	Z	1	1	32
01	MEANS, Sydni	٥	4-11	0-0	3-4	2	3	5	1	11	7	0	1	3	40
24	LAWRENCE, Kahlia	٥	8-28	0-6	7-8	0	3	3	3	23	3	0	O	o	38
05	WRIGHT, LaKaitlin		0-1	0-0	1-2	1	3	4	1	1	O	0	0	O	4
11	ROSENDAL, Linnea		0-0	0-0	0-0	0	Ð	Œ	0	Ð	O	0	0	o	0+
15	WELCH, Ally		0-0	0-0	0-0	0	Ð	O	0	Ð	O	1	0	o	1
22	WILLIAMS, Alex		0-1	0-0	0-0	1	1	2	5	Ð	O	1	O	O	6
23	POTTS, Kayla		1-4	0-0	1-2	0	2	2	2	3	Œ	1	1	2	22
	Team					Œ	1	1							
	Totals		21-66	4-13	17-22	15	19	34	19	63	11	9	3	9	200
190	37G % 3-6 50.0% (14 1-2 1-3	35.7% 0.0% 66.7%	3rd: 3-14 1-3 10-13	33.3%	400	5-19 0-2 5-6	. 7	6.3% 0.0% 3.3%	Gane	# 21- 4-1 17-	3	11.0% 10.0% 17.3%		Seedball sebounds 2

Ge	orgia 68 • 26-6														
			Total	3-Ptr		Rel	жип	ds							
##	Player		FG-FGA	FG-FGA	FT-FTA	Off	Def	Tat	PF	TP	Α	TO	Blk	왜	Min
04	ROBINSON, Caliya	f	10-16	0-1	3-3	2	14	16	3	23	4	Z	2	1	34
33	ENGRAM, Mackenzie	F	7-12	0-0	7-8	2	8	10	3	21	4	4	Q	O	33
00	COLE, Taja	0	1-5	0-0	2-2	G	1	1	3	4	1	Z	O	G	17
12	CLARK, Haley	o	2-5	0-0	0-0	2	1	3	4	4	2	0	O	O	32
23	MORRISON, Que	o	3-7	0-0	4-4	6	3	9	2	10	4	Z	O	O	33
02	CONNALLY, Gabby		1-6	1-2	3-6	O	Ð	O	2	6	3	1	0	7	28
03	PAUL, Stephanie		0-2	0-0	0-D	G	4	4	2	Ð	G	0	O	O	В
11	CALDWELL, Maya		0-0	0-0	0-D	O-	Ð	Œ	1	Ð	G	Z	O	O	7
24	COSTA, Simone		0-0	0-0	0-O	O	Ð	Œ	0	Ð	G	1	0	O	5
44	BATES, Malury		0-0	0-0	0-0	O	Ð	Œ	0	Ð	O	Z	0	1	3
	Team					Ů	2	2				1			
	Totals		24-53	1-3	19-23	12	33	45	20	68	18	17	2	4	200
Let	- PG %4 8-14 57.1% 2nd: - 3FG %4 8-0 0.0% FT %4 3-2 100.0%	0-15 0-1 0-2	53.3% 0.0% 0.0%	3rd: 5-15 0-8 8-8	33.3%	400	3-9 1-2	. 9	3.3% 0.0% 0.0%	Cene		3 :	15.3% 13.3% 12.6%		epomqe Seedball

Officials: S. Reian Hall, Darren Krzesnik, Tomovi Paris omoaiss as brian reat, barren krzesnik, funnin Paris Technical feulis Mercer-None. Georgia-None. Attendance: 2457 2018 NCAA Tournament First Round Game - Albany Regional

Score by periods	let	Zad	Brd	446	Total
Mercer	19	12	17	15	63
Georgia	18	16	18	16	6B

Last FG - MER 4th-00:08, UGA 4th-02:14. Largest lead - MER by 4 2td-07:66, UGA by 11 3rd-07:01. MER led for 06:54. UGA led for 29:09. Genie wile tied for 03:27.



2019 NCAA WOMEN'S BASKETBALL CHAMPIONSHIP **FIRST ROUND** Iowa City, Iowa | March 22, 2019

IOWA CITY, Iowa - Fifteenth-seeded Mercer's upset bid came up just short in a 66-61 loss to No. 2-seeded lowa in the first round of the 2019 NCAA Women's Basketball Tournament at Carver-Hawkeye Arena on Friday afternoon.

The Bears (25-8) forced Iowa (27-6) into 24 turnovers and tallied a season-best 17 steals behind a tenacious defensive game plan that translated to Mercer owning a two-point lead with just over four minutes remaining in the contest. Mercer was eliminated from the NCAA Tournament with the loss while lowa advanced to the second round, where it will play No. 7 Missouri, which defeated No. 10 Drake in overtime

Player of the Game

Amanda Thompson was the glue yet again for Mercer on Friday, doing a bit of everything to will the Bears to a near upset. The senior totaled 18 points (9-of-16), seven rebounds, six steals and two assists.

How It Happened

A buzzer-beating bucket by Shannon Titus at the end of the third quarter gave Mercer its first lead of the game, 51-50, and officially put the Hawkeyes on upset alert on their home court. Both teams traded blows to open the fourth quarter lower-96 • 27-6 with Rachel Selph hitting a layup to go lead 53-52. Mercer's largest advantage of the contest (56-52) came with six minutes and 58 seconds remaining when KeKe Calloway knocked down one of her five three-pointers.

Calloway scored Mercer's final eight points in the game and made another threepointer to regain the lead, 59-57, for Mercer. Iowa stifled the Bears' attack down the stretch, however. Shannon Titus fouled out with 2:56 remaining and lowa leading 60-59. With Mercer trailing by three points with 13 seconds left, a jump ball was rewarded to lowa, who then sealed it with two made free throws. The Hawkeyes scored nine of the final 11 points in the game.

Mercer's defensive presence kept the game tight throughout. Titus set the tone defensively in the first quarter, tallying two blocks and one steal on the Hawkeyes' Officals: TiffamyBird, Dary Humphres, Timothy Bhern, first four possessions. The Bears fed off that and recorded seven steals and one life of the control of the block as a team over the first 10 minutes. Despite a scoring drought of nearly three minutes, Mercer heated up toward the end of the quarter and hit its final four shots, including two jumpers by Amanda Thompson, to trail by just four points, 16-12.

Five more steals by the Bears late in the second quarter helped them score eight of the final 13 points in the half to trail lowa, 35-27, heading into the locker room. A pivotal 7-0 run with baskets by Calloway, Titus and Thompson in the third quarter https://doi.org/10.1004/10. shifted momentum in favor of Mercer. The Bears outscored Iowa, 24-15, in the frame.



Mercer	61	25-8

	Total	3-Ptr	FT-FTA		xounds		PF	ΤP	Α	TO	Blk	SU	Min
## Player	FGFGA	FGFGA	1 1-1 173	Off	De.	To:	• •	11			DIR	-00	
2 Amanda Thompson F	9-16	0-1	0-0	3	4	7	4	18	2	1	0	6	39:18
34 Rachel Selph C	4-12	0-0	0-0	5	3	8	1	8	1	0	0	0	32:28
00 Keke Calloway G	8-26	5-14	0-0	Ò	4	4	2	21	- 5	2	Ó	3	38:58
11 Linnea Rosendal G	1-9	0-6	0-0	1	1	2	1	2	5	0	ū	3	28:51
21 Shannon Titus G	4-13	0-0	-0-0	2	Ó	2	- 5	8	0	Û	2	3	20:06
12 Tia Berrvenuti	0-0	0-0	0-0	0	1	1	Q.	0	Ş	0	0	0	23:08
22 Lakaitlin Wright	1-1	0-0	0-0	1	2	3	3	2	1	0	0	2	07:32
15 Ally Welch	1-3	0-0	0-0	0	0	01	0	- 21	1	0	0	0	09:24
1 Amoria Neal-Tyson	0-0	0-D	0-D	0	0	0	0	0	0	0	0	0	00:15
Team				-0	2	2							
Totals	28-80	5-21	0-0	12	17 2	9	16	61	18	3	2	17	200:00
FG % 1st: G-20 30.0% 2nd 7-18	39.9% 3rd:	11-24 4	5.0% 4th 4	18 22.2	% Gan	ne i	28-80	35.03	4				DeacBa
	33.3% 3rd:		35% 4llt 2				5-21	23.89					Rebount
FT% 1st: 0-0 0.0% 2md 0-0	0.0% 3rd.	00 0	13% 41h D	O 0.07	% Gen	1960	ØHD	0.0%					0.0

##	Pla	yer					Tot как	_ 1	3-Pb		-FT/	A	Re ur	bou) ط	nds In:	PF	TP	Α	то	Blk	Stl	Min
21	Ha	nnal	n Ste	wwart		F	6-1	3	0-0		J-0		1	10	11	3	12	4	2	0	0	29:51
10	Me	gan	Gus	tafson		C	14-1	6	0-0	1 :	2-3		3	13	16	2	30	1	2	- 1	0	36:09
3	Ma	iken.	zie N	leyer		G	5-8	;	5-7		1-2		0	6	6	0	16	3	5	1	0	37:26
11	TΒ	пін 🛭	Davis	, -		G	1-2	:	0-0	1 1	0-2	- 1	0	- 0	0	1	2	4	4	0	1	38:23
22	Ka	thlee	en D	oyle		G	2-8	;	0-3	1 2	2-2		0	3	3	2	6	4	5	0	0	35:17
5	Ale	exis:	Sevi	llian			0-2	:	0-1	1 4	0-0		0	- 1	- 1	0	0	1	- 1	0	0	09:11
43	An	and	la Ol	linger			0-1		0-0	1 4	0-0	- 1	1	- 2	3	1	0	3	3	0	D	09:52
25	Mo	nika	Czi	NELTICO .			0-1	- 1	0-0	1 4	0-0	- 1	0	0	0	1	0	0	2	0	0	03:51
Tea	רחנ						1						2	- 5	7							
Tot	alş						28-5	1	5-11	1	5-9		7	40	47	10	66	20	24	2	1	200:00
3P	3% T% T%	161: 181: 181:	7-13 1-1 1-1	53.8% 25.3% 100.9%	2nd: 2nd 2nd	8-14 3-4 0-0	57.1% 75.6% 0.0%	Strett Strett	1-2	63.6% 50.0% 0.0%	481 481 481	6-13 0-1 4-7	ö	40%	Game: Game: Game:	23-51 5-11 5-9	54.9° 45.6° 55.6°	%				BradBr Reboun 2-0

Score by periods 1st 2nd 3rd 4th Total 12 15 24 10 61 16 19 15 16 66 Mercer

	In	OH	2nd	r ast	
Points	Paint	T/Q	Chance	Break	Bench
Mercer	16	18	10	0	4
AWO	40	2	9	2	0
				D	

Lead channel - A times

2019-20



SCHEDULE

11.5 LAGRANGE

11.8 WESTERN KENTUCKY

11.13 @KENNESAW ST.

1117 @ALABAMA

11.21 @GEORGIA

11.24 EASTERN KENTUCKY

11.29 @APPALACHIAN ST.

TPAT @SOUTH CAROLINA ST.

12.7 GEORGIA SOUTHERN

12.15 CLEMSON

12.17 @FLORIDA

12.20 GARDNER-WEBB

12.29 JACKSONVILLE

1.2 @YALE

1.4 @COLUMBIA

1.9 *@FURMAN**

TATE @WOFFORD*

1.18 @SAMFORD*

1.23 ETSU*

1.25 CHATTANOOGA*

1.30 @UNCG*

2.1 @WESTERN CAROLINA*

2.6 WOFFORD*

2.8 FURMAN*

2.15 SAMFORD*

2.20 @CHATTANOOGA*

2.22 @ETSU*

2.27 WESTERN CAROLINA*

2.29 UNCG*

3.5-3.8 @SOCON TOURNEY

* CONFERENCE GAMES

WOMEN'S BASKETBALL #DEFINEYOURMOMENT