

# HOUSTON FOOTBALL

11 CONFERENCE TITLES ♦ 30 BOWL APPEARANCES ♦ 141 ALL-AMERICANS ♦ 2021 PAUL HORNUNG AWARD ♦ 2017 OUTLAND TROPHY ♦ 1989 HEISMAN TROPHY ♦ 1976 LOMBARDI TROPHY

#### **SERIES HISTORY Overall** No prior meetings at Houston No prior meetings at West Virginia No prior meetings at Neutral Site No prior meetings **Current Streak** No prior meetings

# **BROADCAST INFORMATION**

# TV: FS1

Last Meeting

Play-by-Play: Tim Brando Analyst: Spencer Tillman

#### RADIO: KPRC 950 AM

Play-by-Play: Kevin Eschenfelder Analyst: Ted Pardee Sideline: Jeremy Branham Pregame Host: Matt Thomas The Varsity Network: "Search Houston" SiriusXM: 133 or 199

### SOCIAL MEDIA: #GoCoogs

Twitter: @UHCougarFB Instagram: @UHCougarFB Facebook: /HoustonFootball Hashtags: #GoCoogs x #TEAM

Toughness. Execution. Attitude. Mentality.

### FOOTBALL COMMUNICATIONS

Andrew Pate, Associate AD/Strategic Communications (arpate@central.uh.edu) | 713-387-9119 (c)

## **BIG 12 CONFERENCE**

The 2023 season is Houston's first in the Big 12 Conference. The league is the seventh in which Houston has competed during its award-winning history.

Houston Athletics has won 179 conference championships with 17 NCAA team national championships and 68 NCAA individual national crowns in 77 years of existence. Forty-one Cougars have earned Olympics medals.





# **GAME SIX • BLACK OUT**

# **HOUSTON** (2-3, 0-2 Big 12) vs. **rv/rv WEST VIRGINIA** (4-1, 2-0 Big 12)

Thursday, Oct. 12, 2023 ■ 6 p.m. CT ■ Houston, Texas ■ TDECU Stadium (40,000) ■ FS1



None

## COUGARS Head Coach: Dana Holgorsen Record at UH: 29-23 (5th Year) Overall Record: 90-64 (13th Year)

AP/Coaches Rank: --/-



# MOUNTAINEERS

Record at West Virginia: 26-26 (5th Year) Overall Record: 61-42 (9th Year) AP/Coaches Rank: rv/rv

# THE OPENING KICKOFF

- Houston and West Virginia are meeting for the first time in the history of the programs. The Cougars and Mountaineers have several notable ties, headlined by Cougar Head Coach Dana Holgorsen's eight seasons at the helm of West Virginia. In total, 16 current Houston Football coaches, staff members and student-athletes either coached, played or worked at West Virginia. For a full list, see page 7.
- The Cougars are 14-6 in their last 20 matchups following the open date including an 11-4 mark since the 2011 season. UH has won its last two matchups following the off week, defeating Navy, 38-20, on Oct. 22, 2022, and defeating ECU, 31-24 in overtime on Oct. 23, 2021.
- Houston will hold its annual Blackout game Thursday with fans encouraged to "Black Out" TDECU Stadium. The team will don white helmets, black jerseys and black pants. Two seasons ago, Houston knocked off #19/16 SMU, 44-37, in the squad's Blackout game thanks to a go-ahead 100-yard kickoff return touchdown from **Marcus Jones** inside one minute remaining in the game.
- Houston is 46-18 in October since 2006 including a 26-9 mark at home. Houston has won seven straight games in the month (Oct. 1, 2021-present) with its lost loss coming on Halloween 2020 vs. UCF (44-21).
- UH is 6-1 in its last seven non-Saturday games. On a Friday, Oct. 7, a season ago, Houston stunned Memphis with 26 fourth-quarter points as part of a 33-32 victory. Houston's last Thursday night affair, Oct. 7, 2021, at Tulane, featured eight sacks and a 40-22 victory. On Thursday, Nov. 17, 2016, Houston sacked Louisville quarterback Lamar Jackson 11 times, routing the #3/3 Cardinals, 36-10 at TDECU Stadium.
- Houston quarterback **Donovan Smith** is coming off a record-setting game in his return to Texas Tech, where he played three seasons (2020-22). The junior, who leads the Big 12 with 24.8 completions per game, matched a career high with four touchdown passes including finding redshirt freshmen Dalton Carnes and Bryan Henry for their first career touchdown receptions. Smith's 61 combined completions between Games 4-5 led all Power 5 quarterbacks. He was one of three Power 5 quarterbacks to complete 75% of his passes (min. 25 attempts) without throwing an interception over the two-game stretch.
- Eleven different players have caught a pass for the Cougars in each of the last two games. The last time Houston had 11+ players with a catch in consecutive games was Nov. 5, 2011, at UAB and Nov. 10, 2011, at Tulane. Prior to its Sam Houston game on Sept. 23, the last time the Cougars had 11+ players catch a pass in a game was Sept. 25, 2021, against Navy (11).
- The Cougars have not lost the turnover battle in their first five games. Houston ranks fourth nationally with just three turnovers and is fifth in turnover margin (1.20). Houston has forced nine turnovers which ranks fourth in the Big 12.
- UH has scored on its opening possession seven times in its last 12 games including three consecutive contests. Texas Tech's defense had not allowed a score on the opening drive this season before the Cougars went 75 yards in 12 plays, capped off by a six-yard touchdown pass.
- After allowing six sacks and 16 quarterback pressures against TCU in its Big 12 opener, Houston's offensive line has bounced back. Over its last two games, the unit has permitted just one sack and limited opponents to a combined 12 guarterback pressures. Left tackle Patrick Paul leads the country among tackles with a 94.8 pass block grade and ranks fourth nationally with an 84.6 offensive grade per PFF.
- In each of its first two Big 12 games, Houston has trailed by seven points at the break only to be shut out in the second half. The Cougars outgained Texas Tech, 489-400, last time out and scored touchdowns on four of their first five drives but allowed two special teams touchdowns in a 49-28 loss.

# 2023 SCHEDULE





































L, 43-41 (20T) NFL Network

Sept. 16 L, 36-13

Big 12 Now on ESPN+

WEST VIRGINIA Oct. 12 6 p.m.

TEXAS Oct. 21 3 p.m.

at KANSAS STATE Oct. 28 TBD TBD

at BAYLOR Nov. 4 TBD

CINCINNATI Nov. 11

OKLAHOMA STATE Nov. 18

at UCF Nov. 25 TBD

# **ON THIS DATE**



### **HOUSTON 25, MEMPHIS 15**

Date: Oct. 12, 2013

Location: BBVA Compass Stadium | Houston, Texas
Leading Passer: John O'Korn | 13 of 30 | 198 yards | 1TD
Leading Rusher: Kenneth Farrow | 15 rushes | 33 yards | 2 TD
Leading Receiver: Deontay Greenberry | 4 receptions | 76 yards

Houston Football overcame a slow start to defeat Memphis, 25-15, running off its fifth consecutive victory to begin the season on Oct. 12, 2013, inside BBVA Compass Stadium. Trailing 15-10 midway through the third, **Kenneth Farrow** put the Cougars ahead with a 1-yard run and followed that by taking a shovel pass in for a two-point conversion. He extended the lead to 25-15 with a 6-yard run with 10 minutes remaining. Houston held Memphis without a touchdown as the Tigers made five field goals in the loss.

### **COACHING LOCATIONS**

#### ON THE FIELD

Dana Holgorsen, Head Coach Brian Early, Defensive Line Mike Jinks, Assistant Head Coach/Running Backs Eman Naghavi, Run Game Coordinator/Offensive Line Archie McDaniel, Linebackers David Rowe, Secondary Mark Scott, Special Teams Coordinator Daikiel Shorts, Jr., Wide Receivers

#### IN THE BOOTH

Doug Belk, Associate HC/Defensive Coordinator Corby Meekins, Assistant Head Coach/Inside Receivers/Tight Ends Mike Burchett, Quarterbacks

# **QUICK FACTS**

### **FOOTBALL HISTORY**

First Year of Football:	1946 (this is 78th season)
All-Time Record:	470-389-15 (.546)
All-Time Conference Record:	225-182-5 (.552)
All-Time Bowl Record:	12-15-1 (.385)
Stadium Name:	TDECU Stadium
Groundbreaking:	Feb. 8, 2013
First Game:	Aug. 29, 2014 vs. UTSA
Largest Win:	70-14 vs. Texas Southern (Sept. 22, 2018)
Capacity:	40,000
Surface:	Synthetic Turf
Record at TDECU Stadium:	40-16 (.714)

# **UNIVERSITY INFORMATION**

Houston, Texas
1927
Cougars
46,700
Scarlet and White
Dr. Renu Khator
Chris Pezman

# **TEAM NOTES**

- Houston Football is looking to replicate the magic of its soccer and volleyball programs. Houston Soccer picked up the school's first Big 12 Conference victory with a 2-1 victory over West Virginia on Sunday, Oct. 1. #21 Houston Volleyball swept the Mountaineers in straight matches last weekend including the team's first league victory with a 3-0 result on Friday.
- After scoring on just 64% of redzone opportunities (9 of 14) across their first three games, the Cougars have capitalized in their last two contests, scoring in seven of eight (87.5%) of chances.
- Houston freshman running back **Parker Jenkins** has rushed for a combined 176 yards over the last two games including a three-score, 105-yard outburst against Sam Houston on Sept. 23. In his last two games, Jenkins owns seven rushes of 10+ yards. Jenkins' 72.6 run grade (PFF) on the season ranks third among all Power 5 true freshmen running backs.
- The 2023 season is Head Coach **Dana Holgorsen**'s 17th coaching in the Big 12 Conference. Holgorsen has coached four of the league's 14 schools, totaling a combined 74 Big 12 victories as a head coach or assistant coach at West Virginia (2012-18), Oklahoma State (2010) and Texas Tech (2000-07), including a combined 18-9 conference record over his final three seasons with the Mountaineers.
- Cougar wideout **Samuel Brown** leads the Big 12 Conference in receiving yards (518), receiving yards per game (103.6) and receptions per game (6.8). The sophomore hauled in his first receiving score last time out, courtesy of a 16-yard touchdown at Texas Tech. Brown's 518 receiving yards are the third-most for a Cougar wideout through the first five games in the last two decades.
- UH defensive back **Malik Fleming** is tied for seventh nationally with three interceptions in five games. Fleming's six interceptions since the start of the 2022 season ranks tied for 12th nationally. All six of those interceptions have come in the last 12 games.
- Houston sophomore **Matthew Golden** is one of 17 players nationally and is one of two Big 12 Conference players with a kickoff return touchdown. Golden raced 98 yards for the score against TCU. Golden has hauled in nine touchdown receptions over his last 10 games and ranks second in the Big 12 with four receiving TDs this season.

#### **AGAINST THE MOUNTAINEERS**

- Former Oklahoma linebacker and current Houston defensive end **David Ugwoegbu** has appeared in three games and played a combined 149 snaps, totaling 18 tackles, against West Virginia. Ugwoegbu contributed nine tackles, 0.5 tackles for loss and a breakup against West Virginia in Morgantown on Nov. 12, 2022. Ugwoegbu had six tackles in the 2021 matchup on Sept. 25 in Norman. He totaled three tackles on Oct. 19, 2019, in Norman.
- Then-Texas Tech quarterback **Donovan Smith** completed all four of his attempted passes including a 2-yard touchdown pass to cap an 84-yard drive on Oct. 22, 2022, in Lubbock. Smith rushed twice for 14 yards in the 2021 matchup on Oct. 2 in Morgantown.
- Then-Texas Tech cornerback **Alex Hogan** logged one tackle and played 28 snaps against the Mountaineers on Oct. 24, 2020, in Lubbock. He added one stop as part of 14 snaps at West Virginia on Nov. 9, 2019.
- Then-Oklahoma State wide receiver **Stephon Johnson Jr.** played 84 offensive snaps and caught one pass for nine yards against West Virginia in Stillwater on Nov. 26, 2022.

#### **INSIDE THE SCHEDULE**

- Houston's matchup against West Virginia is the Cougars first against a program outside of Texas. Houston plays seven total games against in-state programs. UH plays 10 games in the state of Texas its most since 1990. UH's seven on-campus games are its most since 2015. UH leaves the state just twice, its fewest since playing as many out-of-state games in 1994, and will only fly three times (at Texas Tech, at Kansas State and at UCF).
- Based on 2022 win-loss record, UH's schedule ranks tied for the sixth toughest nationally. Cougar opponents went 96-60 (61.5%) a season ago. The schedule is the toughest in the state of Texas and second toughest in the Big 12 [No. 3 West Virginia 98-59 (62.4%)]. Ten of Houston's 12 opponents reached a bowl, eight were ranked in the AP poll and four reached their conference title game in 2022.

#### ROSTER MAKEUP

- Houston's roster features 50 newcomers including 23 transfers. Approximately 25% of the Cougars' current roster has experience at a Power 5 program and 70% of its roster received at least one Power 5 offer.
- UH has no shortage of experience on the offensive line. Entering the season, UH o-linemen had played 192 collegiate games and made 145 starts. The 145 starts were the fifth-most nationally and most in the Big 12. The unit had played 9,981 Division I snaps on the line, led by **Patrick Paul** (2,190), **Jack Freeman** (1,919), **Peyton Dunn** (1,293), **Tank Jenkins** (1,192) and **Max Banes** (1,155).

### A VICTORY WOULD

- Be Houston Football's first Big 12 Conference win.
- Be the first Big 12 Conference victory by any of the league's three schools coming over from The American.
- Be Head Coach **Dana Holgorsen**'s 75th Big 12 Conference win as a head coach or assistant coach.
- Give Houston its eighth straight victory in October (Oct. 1, 2021-present).
- Move Houston to 3-1 at TDECU Stadium this season and 41-16 since the facility opened in 2014.

# **TEAM NOTES**

#### BY THE NUMBERS

- 0.90 Defensive end Nelson Ceaser's Big 12-best average sacks per game
- 1 Quarterback pressure allowed in 236 pass block snaps by left tackle Patrick Paul
- 3 Number of seasons in which UH wide receivers coach Daikiel Shorts Jr. led WVU in receptions (2013, 2015-16)
- 5 Houston's national ranking in turnover margin (1.20)
- 12 players on Houston's roster hail from Georgia; second only to Texas (70)
- 15 bowl appearances for Houston since 2005, a mark which ranks tied with TCU for the most in Texas
- 16 Number of current Houston coaches, staff members and student-athletes who either played, coached or worked at West Virginia (full list: page 7)
- 25 student-athletes on Houston's roster with prior Power 5 experience
- 141 All-Americans all-time including five FWAA All-Americans in the last eight seasons
- 176 Rushing yards for Parker Jenkins between Weeks 4-5 (second nationally among true freshmen)
- 2,395 Combined snaps played by Samuel Brown, Tony Mathis Jr., Mike O'Laughlin, Noah Guzman at WVU
- 108,955 Houston's combined home attendance through three games which ranks second in TDECU Stadium history
- 1,000,000 dollars pledged by Head Coach Dana Holgorsen towards UH's new Football Operations Center

### **DEGREES IN HAND**

• For a second straight season, Cougar student-athletes who have received their degrees from the University of Houston are wearing a commemorative diploma decal on their helmets. Those individuals include ...

No.	Student-Athlete	Pos.	Degree
5	Hasaan Hypolite	LB	BS — Health
6	Noah Guzman	DB	BS — Kinesiology/Fitness & Sports
8	Malik Robinson	LB	BS — Integrated Studies
19	Kelan Walker	RB	BS — Retailing & Consumer Science
72	Tank Jenkins	0L	BS — Retailing & Consumer Science
74	Reuben Unije	0L	BS — Sociology
75	Jack Freeman	0L	BS — Kinesiology/Fitness and Sports
76	Patrick Paul	0L	BS — Retailing & Consumer Science
83	Peyton Sawyer	WR	BS — Retailing & Consumer Science

#### **2023 TEAM CAPTAINS**

• Voted on by their teammates entering the season, Houston's 2023 team captains include ...

No.	Student-Athlete	Pos.	Years as Captain
5	Hasaan Hypolite	DB	2021, 2022, 2023
9	Nelson Ceaser	DL	2023
75	Jack Freeman	0L	2023
76	Patrick Paul	0L	2022, 2023

### **PLAYERS OF THE WEEK**

• Each week following a victory, Houston's coaching staff recognizes players of the week for offense, defense, special teams, show team offense, show team defense and show team special teams.

<b>Opponent</b>	Offense	Defense	Special Teams	Scout-Off.	Scout-Def.	Scout-ST
UTSA	Samuel Brown	Malik Fleming	Latreveon McCutchin	Jaylen Garth	Aaron Willis	Anthony Gangi
Sam Houston	Jack Freeman	David Ugwoegbu	Laine Wilkins	Caleb McMickle	Josh Diaz	Latrell McCutchin

### **UNI WATCH (DANA HOLGORSEN ERA - 2019-PRESENT)**

• How UH has fared by uniform combination since Head Coach **Dana Holgorsen**'s arrival (2019-present):

Uniform Combo	Record	Current Streak
White jersey / white pants	9-6	L2 (Sept. 9, 2023-present)
Red jersey / white pants	8-2	W7 (Nov. 14, 2020-present)
Red jersey / red pants	4-8	L3 (Sept. 17, 2022-present)
White jersey / red pants	4-3	L1 (Nov. 5, 2022-present)
White jersey / black pants	1-0	W1 (Nov. 19, 2022-present)
Black jersey / white pants	1-0	W1 (Oct. 29, 2022-present)
Light blue jersey / white pants*	1-0	W1 (Sept. 2, 2023-present)
Black jersey / black pants	1-4	L1 (Sept. 30, 2022-present)
Helmet	Record	Current Streak
Red with white UH	13-15	L4 (Nov. 26, 2022-present)
Red with black UH	1-1	W1 (Oct. 30, 2021-present)
Red with script Houston	0-1	L1 (Nov. 5, 2022-present)
White with red UH	9-3	W7 (Oct. 23, 2021-present)
White with light blue script*	1-0	W1 (Sept. 2, 2023-present)
White with red UH (75 year)	1-0	W1 (Sept. 18, 2021-present)
White with script Houston	1-0	W1 (Sept. 3, 2022-present)

3-0

0-3

W3 (Dec. 28, 2021-present)

L3 (Sept. 13, 2019-present)

. 55 6.1.								
Canadama Ashilasa	CDICC	122	'22	134	'20	'19	'18	'17
Student-Athlete	<b>GP/GS</b> 21/8	<b>'23</b> 5/5	5/3	<b>'21</b> 11/0	20		10	17
0-Joseph Manjack IV 0-Sedrick Williams	22/7	5/0	13/6	4/1	0/0			
1-Alex Hogan	43/14	5/3	6/5	14/3		8/0		_
	28/13	5/5	12/4	11/4	10/3			_
1-Donovan Smith	16/13	5/5	11/8	11/4				-
2-Matthew Golden 3-Lucas Coley	3/0	3/3	3/0	0/0				_
3-Jalen Emery	15/7	3/1	12/6					_
4-Samuel Brown	25/13	5/5	11/7	2/0	7/1			_
		5/1	10/7	14/12	8/5	0/0	1/0	_
5-Hasaan Hypolite 6-Noah Guzman	38/25 30/2	2/1	13/0	0/0	7/0	9/1	1/0	-
8-Malik Robinson	36/8	5/5	2/2	14/1	4/0	2/ I	0/0	11/0
9-Nelson Ceaser	36/17	5/5	13/11	12/1	2/0	4/0		11/0
10-Ui Ale	1/0	1/0	13/11	12/1	2/0	4/0		_
10-Chidozie Nwankwo	34/27	3/1	12/11	11/9	8/6			-
	14/5	5/1	9/4	11/2	0/0			
12-Stephon Johnson	56/24	5/3	13/13	13/4	11/3	14/1		_
12-David Ugwoegbu 13-Indiana Wijay	0/0	J/J		13/4				_
13-Brandon Mack	13/1	2/0	6/0	0/0	5/1	0/0		_
14-Jonah Wilson	1/0	1/0	0/0		J/ I			_
15-Jake Sock	0/0	1/0	0/0					_
15-Malik Fleming	51/35	5/4	13/13	12/11	9/7	12/0		_
16-Jett Huff	0/0	J/4	0/0	12/11	2//	12/0		_
16-Brian George	24/8	4/0	5/2	5/4	10/2			_
17-Mike O'Laughlin	36/19	5/0	5/3	5/3	9/9	12/4	0/0	_
18-Joshua Cobbs	32/17	4/0	12/12	11/5	5/0			_
18-Anthony Holmes Jr.	10/4	5/3	5/1					-
19-Kelan Walker	39/0	5/0	13/0	1/0	7/0	11/0	2/0	_
19-Caleb McMickle	0/0							_
19-Justice Ugo	0/0		0/0					_
20-Brandon Campbell	17/3	4/0	10/3	3/0				
20-Antonio Brooks	22/3	2/2	7/1	13/0				-
21-Stacy Sneed	17/4	5/2	12/2	0/0	0/0			
21-Juwon Gaston	4/0	4/0						_
22-Mikal Harrison-Pilot	1/0	1/0						-
22-Laine Wilkins	40/0	5/0	13/0	14/0	8/0			
23-Parker Jenkins	5/2	5/2						
23-Isaiah Hamilton	5/5	5/5						_
24-Tony Mathis Jr.	34/12	3/1	10/10	11/1	6/0	4/0		_
24-A.J. Haulcy	16/14	5/5	11/9					_
25-Jamal Morris	38/7	5/4	13/3	9/0	10/0	1/0		-
26-Re'Shaun Sanford II	0/0							
26-Moses Alexander	3/2	3/2						
27-Mike Welch	9/0		5/0	3/0	1/0			
28-Anthony Gangi	0/0		0/0					
29-Treylin Payne	17/1	5/0	12/1					
30-Trimarcus Cheeks	18/7	5/2	13/5					
31-Latrell McCutchin	23/2		14/1	9/1				
32-Aubrey Smith	11/0		11/0					
33-Johnsley Barbas	4/0	4/0						
34-Dylan Caddle	0/0		0/0					
34-Jalyn Stanford	3/0	3/0						-
35-Maurice Reed	0/0							
35-Dorian Friend	2/0	2/0	0/0					-
36-Jalen Garner	15/0	4/0	11/0	0/0				
36-Sherman Smith	0/0							_
37-Jamaal Shaw	1/0	1/0						
38-Cooper Hamilton	0/0							
38-Michael Patterson	0/0							-
39-Dante Wynn	8/0		8/0					-
40-Torren Coppage-El	5/0	1/0		4/0				-
41-Jack Martin	30/0	5/0	2/0	0/0	11/0	12/0		
42-Chris Pearson	4/0	4/0						
42-Hunter Teichman	0/0							
42-Beau Clewett	0/0							_
43-Micah Sweats	0/0							
43-Joseph Kim	0/0							-
44-Aaron Willis	17/0	5/0	4/0	8/0				
45-Nadame Tucker	8/0	5/0	3/0					-
47-Latreveon McCutchin	5/0	5/0						_
50-Tyler Johnson	18/16	5/5	12/10	0/0	1/1	0/0		
51-Hunter Jones	0/0							
54-Blake Okoye	0/0		0/0					
55-Cavan Tuléy	1/0	1/0	0/0					
56-Jacob Garza	16/0	5/0	7/0	0/0	4/0			-
57-Gavin Gately	37/0	5/0	13/0	14/0	5/0			
58-Shamar Hobdy-Lee	27/22	3/0	12/11	11/11	1/0	0/0		
59-Demetrius Hunter	2/0	2/0	0/0					
60-Cross Tucker	0/0							-
62-Karson Jones	0/0		0/0					
65-Cayden Bowie	1/0	1/0	40.40	11/10				-
66-Peyton Dunn	27/21	5/0	11/11	11/10	0/0			-
68-Kaleb Davis	0/0	2.40	0/0	12/0		11/2		-
70-Max Banes	47/15	3/0	8/7	13/0	8/5	11/3	4/0	-
71-Jaylen Garth	3/0	1/0	0/0	2/0	0/0			
72-Tank Jenkins	32/21	5/5	13/2	14/14	0/0	0/0	0/0	-
74-Reuben Unije	20/13	5/5	7/2	1/0	7/6		1 10	-
75-Jack Freeman	47/30	5/5	13/13	13/0	6/5	9/7	1/0	-
76-Patrick Paul	37/37	5/5	13/13	14/14	2/2	3/3		-
77-David Ndukwe	16/0	2/0	1/0	6/0	7/0			-
79-Tevin Shaw	5/0	5/0	0/0					-
80-Jett Runion	1/0	1/0	13/0					
81-C.J. Nelson	16/0	3/0	13/0					-
82-Matt Byrnes	18/4	5/4	13/1	0/0	1.0		2/0	
83-Peyton Sawyer	30/0	5/0	13/0	9/0	1/0	0/0	2/0	-
84-Ja'koby Banks	1/0	1/0						
85-Dalton Carnes	5/0	5/0	0/0					
86-Darson Herman	0/0	 	0/0					
87-Bryan Henry	10/0	5/0	5/0					
88-Ja'Ryan Wallace	2/0	2/0	11/0					-
89-Logan Compton	13/0	2/0	11/0					
90-Zykeius Strong	6/1	5/1	1/0					
91-Joshua Diaz	0/0		12/0	12/0	2.40			-
92-Hakeem Ajijolaiya	33/4	5/4	13/0	12/0	3/0			
93-Jamaree Caldwell	13/3	4/3	9/0					
94-Garfield Lawrence	0/0		0/0	0/0				-
95-Taleeq Robbins	3/0	3/0		0/0				-
96-Ivan Autenreith	0/0		0/0					-
97-Amipeleasi Langi Jr.	6/0	5/0	1/0					
98-Justin Benton	1/0	1/0	4/0	1/0	4.0			-
99-Justin Beadles	9/0		4/0	1/0	4/0			-

FBS CAREER GAMES PLAYED/STARTED

White with script Cougars



**HOUSTON (AP)** — Junior quarterback Donovan Smith threw for 233 yards and two touchdowns, Samuel Brown had 106 yards receiving and Houston held on for a 17-14 win over UTSA on Saturday night in a season opener and the Cougars' first game as a Big 12 Conference member.

Smith, who was 22-of-34 passing, threw touchdown passes of eight yards to Joseph Manjack IV in the first quarter and six yards to Matthew Golden in the third as Houston built a 17-7 lead. The Cougars finished with 334 yards of offense.

Frank Harris was 18 of 36 for 209 yards passing with a touchdown, but he was intercepted three times. Kevorian Barnes rushed for 103 yards and a touchdown for UTSA, which finished with 417 yards.

After UTSA cut the lead to three on a 20-yard touchdown pass from Harris to Joshua Cephus with 5:42 remaining, Houston was able to run out the clock, including a crucial 3-yard gain by Smith to just get the first down with 1:45 remaining.

Houston has beaten UTSA in consecutive season openers after outlasting the Roadrunners, 37-35, in triple overtime last season in San Antonio.

#### THE TAKEAWAY

**UTSA:** The Roadrunners, which joined the American Athletic Conference this season, had issues staying on the field going 4 for 13 on third downs. UTSA had an even offense with 209 yards passing and 208 yards rushing.

**Houston:** The Cougars' defense kept Harris under pressure for most of the night, which contributed to the three interceptions. Two of the interceptions were by Malik Fleming. Houston had issues rushing the ball, finishing with 101 yards on the ground.

#### LOVE YOU, HOUSTON

The Cougars wore alternate "Love You, Houston" uniforms, which paid homage to the City of Houston. The jerseys are a light blue with Houston in italics on the helmet.

Score by Quarters	1	2	3	4	Score	Records
UTSA	7	0	0	7	14	0-1
Houston	7	3	7	0	17	1-0

#### **Scoring Summary:**

4th

1st	06:54	HOU - #0 K. Manjack IV 8-yard pass from #1 D. Smith (#41 J. Martin kick), 3-22, 1:22, HOU 7 - UTSA 0
	03:26	UTSA - #4 K. Barnes 4-yard rush (#47 T. Sandell kick), 8-80, 3:23, HOU 7, UTSA 7
2nd	00:00	HOU - #41 J. Martin 31-yard field goal, 12-74, 1:26, HOU 10, UTSA 7
3rd	03:54	HOU - #2 M. Golden 6-yard pass from #1 D. Smith (#41 J. Martin kick), 7-35, 2:55, HOU 17, UTSA 7

05:42 UTSA - #2 J. Cephus 20-yard pass from #0 F. Harris (#47 T. Sandell kick), 15-94, 5:14, HOU 17, UTSA 14

	UTSA	UH
FIRST DOWNS	22	19
RUSHES-YARDS (NET)	35-208	38-101
PASSING YDS (NET)	209	233
Passes Comp-Att-Int	18-36-3	22-34-0
TOTAL OFFENSE PLAYS-YARDS	71-417	72-334
Fumble Returns-Yards	0-0	0-0
Punt Returns-Yards	0-0	1-48
Kickoff Returns-Yards	3-189	3-186
Interception Returns-Yards	0-0	3-19
Punts (Number-Avg)	5-38.6	5-43.8
Fumbles-Lost	0-0	0-0
Penalties-Yards	8-64	3-25
Possession Time	29:47	30:13
Third-Down Conversions	4 of 13	5 of 15
Fourth-Down Conversions	2 of 2	0 of 2
Red-Zone Scores-Chances	2-3	3-4
Sacks By: Number-Yards	3-18	1-6

	Sept. 9, 2023 • Rice Stadium • Houston	
R	HOUSTON	41
	RICE	43

**HOUSTON** – After mounting a 28-point comeback to tie the game late in the fourth quarter, the University of Houston Football program was unable to hold off Rice in double overtime, falling 43-41 in the Bayou Bucket in Rice Stadium.

Trailing 28-0 late in the second quarter, the Cougars (1-1) rallied to tie the game at 28-28 on junior quarterback Donovan Smith's 1-yard touchdown run with just 15 seconds remaining in regulation.

After trailing by four scores with 2:43 left in the second quarter, the Cougars rallied for 28 unanswered points to close regulation and force overtime for just the second time in the history of the Bayou Bucket.

Golden started the scoring with a 10-yard reception from Smith to get Houston on the board, 28-7, with 2:42 remaining in the first half. The Cougars' defense kept it a three-score game heading into halftime as Hamilton leaped for an interception in the end zone with nine seconds on the clock.

After a scoreless third quarter, the Cougars rallied in the fourth. Starting a drive with a fumble recovery in the waning seconds of the third, Houston's Smith fought his way in with a 1-yard rush to cut the Cougars' deficit to 28-14 with 14:05 left in the fourth quarter. Sneed followed it up two drives later with a 14-yard rushing touchdown of his own to put Houston down by seven with 3:46 remaining.

The Cougar defense forced a three-and-out for Rice (1-1) on the ensuing possession, giving Houston a chance to tie it with 2:49 remaining in regulation. Smith and the offense rattled off a eight-play, 40-yard drive, capped by a 1-yard scramble by Smith, to tie the game with 15 seconds left.

Houston opened overtime by taking its first lead of the contest as Golden caught his second touchdown of the game on a 2-yard pass from Smith, but Rice forced a second extra period as Daelen Alexander scored on a 3-yard rush to even the score at 35-35.

Alexander scored again for the Owls to start the second OT frame and took it in himself for the two-point conversion to put Rice up 43-35 and put the game back into the Cougars' hands. While Smith rushed for his third TD of the game on Houston's 2OT possession, the Cougars failed on their two-point attempt to give Rice the win.

Rice started the scoring on the opening drive as Luke McCaffrey, younger brother of the San Francisco 49ers Luke McCaffrey, caught a 10-yard pass from JT Daniels.

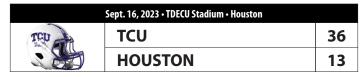
The Owls extended their lead to 21-0 by the end of the first quarter as Alexander ran in for a one-yard touchdown, and McCaffrey found the end zone again on a 32-yard reception. Rice capped its regulation scoring with a 15-yard pass from Daniels to Bravlen Walker to put the Owls up. 28-0.

Score by Quarters	1	2	3	4	OT.	OT2	Score	Records
Houston	0	7	0	21	7	6	41	1-1
Rice	21	7	0	0	7	8	43	1-1

#### Scoring Summary:

1st	10:11	$\label{localization} {\it Rice-\#10 L.McCaffrey~10~yd~pass~from~\#18~J.Daniels~(\#15~T.Horn~kick),~10-78,~04:44~Rice~7,~HOU~0}$
	4:17	Rice - #20 D.Alexander 1 yd rush (#15 T.Horn kick), 7-39, 04:08, Rice 14, HOU 0
	03:00	Rice - #10 L.McCaffrey 32 yd pass from #18 J.Daniels (#15 T.Horn kick), 3-69, 00:50, Rice 21, HOU 0
2nd	08:32	Rice - #81 B.Walker 15 yd pass from #18 J.Daniels (#15 T.Horn kick), 11-92, 06:14, Rice 28, HOU 0
	02:42	HOU - #2 M.Golden 10 yd pass from #1 D.Smith (#41 J.Martin kick), 11-74, 05:45, Rice 28, HOU 7
4th	14:05	HOU - #1 D.Smith 1 yd rush (#41 J.Martin kick), 6-64, 01:24 Rice 28, HOU 14
	03:46	HOU - #21 S.Sneed 14 yd rush (#41 J.Martin kick), 6-71, 02:04, Rice 28, HOU 21
	00:15	HOU - #1 D.Smith 1 yd rush (#41 J.Martin kick), 8-40, 02:34, Rice 28, HOU 28
OT		HOU - #2 M.Golden 2 yd pass from #1 D.Smith (#41 J.Martin kick), 5-25, HOU 35, Rice 28
		Rice - #20 D.Alexander 3 yd rush (#15 T.Horn kick), 5-25, HOU 35, Rice
0T2		Rice - #20 D.Alexander 1 yd rush (#20 D.Alexander rush), 4-25, Rice 43, HOU 35
		HOLL - #1 D Smith 2 vd rush (#2 M Golden pass from #1 D Smith failed), 5-25, Rice 43, HOLL41

	UH	RICE
FIRST DOWNS	27	25
RUSHES-YARDS (NET)	38-183	31-69
PASSING YDS (NET)	260	401
Passes Comp-Att-Int	24-43-1	28-42-1
TOTAL OFFENSE PLAYS-YARDS	81-443	73-470
Fumble Returns-Yards	1-0	0-0
Punt Returns-Yards	2-24	1-0
Kickoff Returns-Yards	3-189	3-186
Interception Returns-Yards	0-0	3-19
Punts (Number-Avg)	5-38.6	5-43.8
Fumbles-Lost	0-0	1-1
Penalties-Yards	6-44	4-38
Possession Time	26:55	31:50
Third-Down Conversions	9 of 17	8 of 14
Fourth-Down Conversions	2 of 4	1 of 1
Red-Zone Scores-Chances	6-7	5-6
Sacks By: Number-Yards	2-16	3-20



HOUSTON (AP) - TCU quarterback Chandler Morris threw for 314 yards and two touchdowns as the Horned Frogs spoiled Houston's Big 12 Conference debut with a 36-13 victory on Saturday night.

TCU (2-1, 1-0) won its second straight game after a season-opening loss to Colorado.

TCU's offense had a fast-paced opening drive that ended with a 33-yard touchdown pass from Morris to Warren Thompson, just 1:31 into the game. Morris finished 24 of 37, threw one interception and added 53 rushing yards

Houston's only touchdown came late in the first half on a 98-yard kickoff return by Matthew Golden, cutting TCU's lead to 13-10. TCU immediately answered with a 16-yard touchdown run by Emani Bailey, and the Horned Frogs led 20-13 at halftime.

Bailey ran for 126 yards on 23 carries.

TCU's defense held the Cougars in check. Quarterback Donovan Smith completed 18 of 35 passes for 245 yards, while the Cougars (1-2, 0-1 Big 12) totaled 35 rushing yards on 26 carries.

Houston was trying to bounce back from a double-overtime loss to cross-town rival Rice.

Houston receiver Samuel Brown entered the game leading the Big 12 with 15 receptions and 244 yards through his first two games. Brown had another active game against TCU, making five catches for 99 yards.

Griffin Kell made three of five field-goal attempts for TCU, including a 53-yarder.

#### THE TAKEAWAY

TCU: After entering Saturday's game ranked 126th in the nation in allowing 343.5 passing yards per game, TCU's secondary showed much improvement against Houston, aided in part by a much more aggressive pass rush up front. TCU had six sacks and eight tackles for loss.

Houston: The Cougars have one more non-conference game against Sam Houston before finishing out the season with eight Big 12 games.

Score by Quarters	1	2	3	4	Score	Records
TCU	7	13	9	7	36	2-1 (1-0 Big 12)
Houston	3	10	0	0	13	1-2 (0-1 Big 12)

#### **Scoring Summary:**

		TCII IIH
4th	02:55	TCU - Sanders, Trey 18 yd run (Kell, Griffin kick), 6-52, 03:28, TCU 36. HOU 13
3rd		TCU - Kell,Griffin 37 yd field goal 7-18, 02:18, 29-13
3rd	12:29	TCU - Williams, Savion 31 yd pass from Morris, Chandler (Kell, Griffin miss ) 4-70, 01:21, TCU, 26, HOU 13
2no	d 00:56	HOU - Martin, Jack 44 yd field goal 8-24, 01:52 20-13
2no	d 02:58	TCU - Bailey,Emani 16 yd run (Kell,Griffin kick), 6-75, 02:23, TCU 20, HOU 10
2no	d 05:21	HOU - Golden, Matthew 98 yd kickoff return (Martin, Jack kick), TCU 13, HOU10
2no	d 05:37	TCU - Kell,Griffin 53 yd field goal 5-18, 01:02, TCU 13, HOU 3
2no	d 07:08	TCU - Kell,Griffin 40 yd field goal 14-73, 05:36, TCU 10, HOU 3
1st	10:06	HOU - Martin, Jack 44 yd field goal 7-48 yards, 03:23, TCU 7, HOU3
1st	13:29	TCU - Thompson, Warren 33 yd pass from Morris, Chandler (Kell, Griffin kick) 6-75, 01:31 TCU 7, HOU 0

	ICU	UH
FIRST DOWNS	35	12
RUSHES-YARDS (NET)	51-250	27-41
PASSING YDS (NET)	314	225
Passes Comp-Att-Int	24-37-1	17-35-2
TOTAL OFFENSE PLAYS-YARDS	88-564	62-266
Fumble Returns-Yards	0-0	0-0
Punt Returns-Yards	1-0	1- (-1.0)
Kickoff Returns-Yards	1-28	6-201
Interception Returns-Yards	2-1	1-35
Punts (Number-Avg)	2-88	4-184
Fumbles-Lost	1-1	0-0
Penalties-Yards	7-75	7-60
Possession Time	34:00	26:00
Third-Down Conversions	6 of 15	4 of 15
Fourth-Down Conversions	2 of 3	0 of 4
Red-Zone Scores-Chances	3-4	1-3
Sacks By: Number-Yards	6-34	3-16

Sept. 23, 2023 • TDECU Stadium • Houston					
Se pro	SAM HOUSTON	7			
	HOUSTON	38			

HOUSTON - The University of Houston Football team closed its non-conference schedule with a 38-7 win over Sam Houston on Saturday night at TDECU Stadium. The Cougars snapped a two-game losing skid while posting a season-high 538 yards of offense in the contest.

Freshman running back Parker Jenkins became the first Cougar in program history to rush for three touchdowns in his first start – with all coming in the first half. He became the 15th Houston player with 3+ rushing scores in a half. Jenkins also matched the program record for rushing touchdowns by a freshman.

Junior quarterback Donovan Smith narrowly missed out on his first 300-yard passing game as a Cougar, tallying 294 yards while going 31-for-40 with a touchdown. Meanwhile, sophomore quarterback Ui Ale used his second collegiate pass to throw a 58-yard touchdown, Houston's longest offensive play of the year.

Houston opened the game with a 13-play, 69-yard drive that ended with junior Jack Martin splitting the uprights from 23 yards out to put the Cougars up 3-0. Sam Houston responded on its opening drive, briefly taking a 7-3 lead on a 2-yard rush from Trapper Pannell.

The Cougars wasted no time in answering as Jenkins carried in his first touchdown, a 2-yard scramble, that gave Houston a 10-7 lead it would never relinquish. Jenkins would ultimately carry in two more touchdowns in the first half, a 1-yard rush with 7:22 left and another 2-yard score to put Houston up 24-7 at the break.

Houston continued to cruise in the second half. Smith earned his first passing touchdown of the game in the  $Cougars' first \ drive \ of \ the \ third \ quarter, finding \ sophomore \ Matthew \ Golden \ for \ a \ 6-yard \ touchdown. \ Ale \ capped$ Houston's scoring in the fourth quarter, sending his first collegiate completion to sophomore Stacy Sneed for a 58-yard touchdown, Houston's longest offensive play of the season, cementing the Cougars' 38-7 win.

Houston will meet Texas Tech at 2:30 p.m., Sept. 30, inside Jones AT&T Stadium in Lubbock, Texas. It will be the Cougars' first Big 12 road game.

That game will air on FS2 and can be heard on 950 AM KPRC.

Score by Quarters	1	2	3	4	Score	Records
SHSU	7	0	0	0	7	0-3 (0-0 C-USA)
Houston	10	14	7	7	38	2-2 (0-1 Bia 12)

### Scoring Summary:

1st	09:05	HOU - #	41 J.Martin 23	vd FG 13-69.	. 05:55 HOU 3.	SHSU 0

06:02 SHSU - #10 T.Pannell 2 yd rush (#47 C.Sessums kick), 7-83, 02:58 SHSU 7, HOU 3

01:47HOU - #23 P.Jenkins 4 yd rush (#41 J.Martin kick), 9-72, 04:08 HOU 10, SHSU 7

2nd 07:22HOU - #23 P.Jenkins 1 yd rush (#41 J.Martin kick), 9-78, 04:13 HOU 17, SHSU 7

00:49HOU - #23 P.Jenkins 2 yd rush (#41 J.Martin kick), 8-56, 01:17 HOU 24, SHSU 7 2nd 3rd

02:59HOU - #2 M.Golden 6 yd pass from #1 D.Smith (#41 J.Martin kick), 15-86, 08:42 HOU 31, SHSU 7

4th 10:06HOU - #21 S.Sneed 58 yd pass from #10 U.Ale (#41 J.Martin kick), 1-58, 00:10 HOU 38, SHSU 7

	SHSU	UH
FIRST DOWNS	8	27
RUSHES-YARDS (NET)	25-52	37-186
PASSING YDS (NET)	126	352
Passes Comp-Att-Int	15-23-1	32-42-0
TOTAL OFFENSE PLAYS-YARDS	48-178	79-538
Fumble Returns-Yards	2-1	1-0
Punt Returns-Yards	1-0	3 (-5.0)
Kickoff Returns-Yards	2-33	1-0
Interception Returns-Yards	0-0	1-18
Punts (Number-Avg)	8-38.0	2-42.0
Fumbles-Lost	1-1	2-0
Penalties-Yards	10-91	11-95
Possession Time	25:05	34:55
Third-Down Conversions	3 of 13	7 of 13
Fourth-Down Conversions	1 of 1	0 of 1
Red-Zone Scores-Chances	1-1	5-6
Sacks By: Number-Yards	0-0	2-8

Sept. 30, 2023 • Jones AT&T Stadium • Lubbock, Texas				
	HOUSTON	28		
	TEXAS TECH	49		

**LUBBOCK, Texas** — University of Houston junior quarterback Donovan Smith threw for 335 yards and a careerhigh-tying four touchdowns, but it would not be enough as Texas Tech took a 49-28 win over the Cougars inside Jones A&T Stadium on Saturday evening.

Playing for three seasons with the Red Raiders before transferring to Houston, Smith led the Cougars to touchdowns on their first three and four of their first five possessions. The Las Vegas native completed 12 of his first 15 pass attempts and finished with touchdown tosses to Bryan Henry, Samuel Brown, Joseph Manjack IV and Dalton Carnes

Completing 29-of-40 passes, Smith recorded his first 300-yard passing game as a Cougar and the fifth of his career. It was the third highest total of his career, trailing only 359 yards with Texas Tech against Kansas State on Oct. 1, 2022, and 350 yards against the Cougars in Lubbock on Sept. 10, 2022.

Smith tied his personal best with four touchdown tosses, equaling his total against Murray State in the 2022 season opener with Texas Tech.

With the loss, Houston fell to 2-3 overall and 0-2 in Big 12 play. Texas Tech improved to 2-3 overall and 1-1 in league action.

In an offensive slugfest early, Houston outgained the Red Raiders 489-400 and held the ball for more than 35 minutes. The two teams combined for five touchdowns and nearly 350 yards of total offense in the second quarter alone.

However, Texas Tech was equally efficient offensively in the first half and took advantage of a 100-yard kickoff return and blocked punt return for touchdown in the first 30 minutes en route to the win.

Brown led all receivers with nine catches for 113 yards.

Texas Tech running backs Tahj Brooks and Cam'Ron Valdez tied for game-high honors with 106 rushing yards each with Brooks posting two touchdowns and Valdez adding a 41-yard touchdown run midway through the fourth quarter to cap the day's scoring.

#### **UP NEXT**

Following Saturday's game, Houston will enjoy its bye weekend before hosting West Virginia at 6 p.m., Thursday, Oct. 12, inside TDECU Stadium.

The Cougars will celebrate during their Hispanic Heritage Game All fans are encouraged to wear black inside TDECU Stadium as part of Houston's Blackout game

The game will air on FS1 and can be heard on 950 AM KPRC.

Score by Quarters	1	2	3	4	Score	Records
Houston	14	14	0	0	28	2-3, 0-2 Big 12
Texas Tech	14	21	7	7	49	2-3, 1-1 Big 12

# Scoring Summary:

Scoring	Summary:
1st	08:40 HOU - #87 B.Henry 6 yd pass from #1 D.Smith (#41 J.Martin kick), 12-75, 06:20 HOU 7, TTU 0
1st	08:25 TTU - #10 D.McCray 100 yd kickoff return (#99 G.Garcia kick), 00:00 HOU 7, TTU 7
1st	06:15 HOU - #4 S.Brown 16 yd pass from #1 D.Smith (#41 J.Martin kick), 6-75, 02:10 HOU 14, TTU 7
1st	01:25 TTU - #28 T.Brooks 7 yd rush (#99 G.Garcia kick), 12-74, 04:50 HOU 14, TTU 14
2nd	13:45 HOU - #0 J.Manjack IV 49 yd pass from #1 D.Smith (#41 J.Martin kick), 5-75, 02:40 HOU 21, TTU 14
2nd	08:47 TTU - #11 L.Fouonji 25 yd pass from #2 B.Morton (#99 G.Garcia kick), 13-75, 04:58 HOU 21, TTU 21
2nd	07:18 TTU - #11 L.Fouonji 7 yd blocked punt return (#99 G.Garcia kick), 01:29 TTU 28, HOU 21
2nd	02:16 HOU - #85 D.Carnes 41 yd pass from #1 D.Smith (#41 J.Martin kick), 9-75, 05:02 TTU 28, HOU 28
2nd	00:44 TTU - #28 T.Brooks 1 yd rush (#99 G.Garcia kick), 8-75, 01:32 TTU 35, HOU 28
3rd	09:22 TTU - #1 M.Price 11 yd pass from #2 B.Morton (#99 G.Garcia kick), 3-80, 00:48 TTU 42, HOU 28
4th	08:47 TTU - #0 C.Valdez 41 vd rush (#99 G.Garcia kick), 5-55, 03:07 HOU 49, HOU 28

ш

TTII

	Un	110
FIRST DOWNS	26	21
RUSHES-YARDS (NET)	34-153	37-239
PASSING YDS (NET)	336	161
Passes Comp-Att-Int	30-42-0	14-22-0
TOTAL OFFENSE PLAYS-YARDS	76-489	59-400
Fumble Returns-Yards	0-0	0-0
Punt Returns-Yards	11	1-33-1
Kickoff Returns-Yards	2-27	2-112
Interception Returns-Yards	0-0	0-0
Punts (Number-Avg)	5-36.2	4-49.8
Fumbles-Lost	0-0	0-0
Penalties-Yards	4-47	1-5
Possession Time	35:11	24:49
Third-Down Conversions	9 of 15	6 of 11
Fourth-Down Conversions	0 of 1	1 of 1
Red-Zone Scores-Chances	2-2	3-3
Sacks By: Number-Yards	1-1	1-7

# **INSIDE THE SERIES | VS. WEST VIRGINIA**



Houston Head Coach Dana Holgorsen, who spent eight seasons at West Virginia, poses for a photo with The Mountaineer at 2023 Big 12 Media Days on July 12, 2023.

# **HOLGORSEN AT WEST VIRGINIA**

• Dana Holgorsen closed his tenure at West Virginia as the second-winningest coach in Mountaineer history with an eight-year record of 61-41. His 61 wins trailed only College Football Hall of Famer Don Nehlen for most wins in West Virginia history. He led the Mountaineers to bowl games in seven of his eight seasons including each of his final five seasons. West Virginia was ranked in both major polls at least one week in seven of his eight years including the entire 2018 season with several weeks inside the Top 10. Holgorsen was named head coach at Houston on Jan. 1, 2019.

# **COACHING, STAFF TIES TO WVU**

- Houston Associate Head Coach and Defensive Coordinator **Doug Belk** spent two seasons at West Virginia (2017-18) as Cornerbacks' Coach. In 2018, in Big 12 play, the Mountaineers led the Big 12 with 12 interceptions. The 2017 defense ranked No. 16 nationally in most defensive three-and-outs per game and No. 24 in best third-down defense.
- Houston Ouarterbacks Coach Mike Burchett was a two-year quarterback at West Virginia under Holgorsen and spent three seasons on staff including two as Offensive Graduate Assistant (2015-16) and one as Offensive Analyst (2017).
- Houston Special Teams Coordinator Mark Scott spent seven seasons at West Virginia (2012-18) including his final two seasons working with the Mountaineers' linebackers and special teams units. He tutored five All-Conference and helped the Mountaineers to six bowl appearances.
- · Houston Wide Receivers Coach Daikiel Shorts Jr. produced a decorated playing career at West Virginia before working as a Program Assistant with the Mountaineers for the 2018 season. During his time at WVU as a player, Shorts led the Mountaineers in


receiving in three of his four years and was named a team captain in 2016. He also earned the 2016 Iron Mountaineer Award. He closed his career ranked fifth on the WVU career chart with 177 receptions and sixth with 2,263 receiving yards.

- Houston Director of Strength & Performance Darl **Bauer** spent 10 seasons as a member of West Virginia's Strength & Conditioning Staff before joining Houston on Jan. 13, 2019. Bauer had been on West Virginia's strength and conditioning staff since 2009, assisting with the football strength and conditioning program, first as a graduate assistant for a year before becoming a full-time member of the staff. He was promoted to Assistant Director of Strength and Conditioning/Director of Applied Performance in December 2017.
- Ryan Dorchester was named Assistant Athletics Director for Football Operations at Houston on Jan. 11, 2019, after 14 seasons at West Virginia including his last five as Director of Player Personnel. In his last role at WVU, Dorchester served in an administrative capacity, overseeing the organizational aspects of recruiting and managing the personnel of the current members of the program. He served as the liaison to Holgorsen on all recruiting issues while coordinating Holgorsen's recruiting efforts, including correspondence and in-person visits.
- Kevin McCadam joined Houston as its Assistant Director of Strength & Performance in February 2019 following six seasons at West Virginia as the assistant director of strength and conditioning/speed development.
- Nate Majnaric, who was named an UH Assistant Strength & Performance coach at Houston in February 2019, graduated from West Virginia and was a member of the Mountaineers' football team. He was an All-Big 12 Academic honoree and earned his bachelor's degree in coaching education with an emphasis on exercise psychology. He joined the West Virginia program as a sophomore as a walk-on, earning a scholarship as a senior.

- Casey Smithson, UH's Director of Player Personnel, earned his bachelor's degree in business administration from West Virginia in 2011 and his master's degree in sport management in 2014 before going on to work with the Mountaineer Football program as defensive recruiting coordinator. Smithson began working with the program in 2007 when he assisted the coaching staff as a recruiting intern and student recruiting assistant. He served as the recruiting and operations graduate assistant from 2011-14.
- Dylan August, an Offensive Analyst for UH, graduated from West Virginia and worked with the Mountaineers as a Graduate Assistant.
- T.J. Simmons, an Offensive Graduate Assistant for UH, played in 30 career games (21 starts) for West Virginia as a wide receiver including ranking second in the Big 12 in yards per reception in 2020 (17.4).

# **OUARTET ARRIVES AT UH FROM WVU**

- Houston sophomore wide receiver Samuel Brown spent the 2020-21 seasons at West Virginia, playing in nine total games.
- Houston senior defensive back Noah Guzman spent the 2019-20 seasons at West Virginia, appearing in seven games during 2020 and nine games, including one start, in 2019. He logged nine tackles during 2020 and 24 tackles, including 14 solo stops, in 2019.
- Houston tight end Mike O'Laughlin spent five seasons (2018-22) at West Virginia, playing in 31 career games while hauling in 37 receptions for 292 yards and one touchdown. He redshirted during his 2018 season under Holgorsen.
- UH running back Tony Mathis Jr. played four seasons at WVU (2019-22), appearing in 31 games including 11 starts. He logged three 100+ rushing performances. Mathis started 10 games at running back in 2022, finishing No. 7 in the Big 12 in rushing yards per game (56.2)



# **QB DONOVAN SMITH**

#### **CAREER NOTABLES**

- Spent three seasons (2020-22) at Texas Tech
- Joined Houston in January as mid-year enrollee
- Among 13 career starts, 10 have come against ranked opponents or opponents receiving votes

### **AS A JUNIOR (2023)**

- Dave Campbell's Texas Football "Texas 10" No. 6 Best QB
- East-West Shrine Bowl 1,000
- One of six Power 5 QBs with 3+ rushing TDs in a game
- 13th nationally and tops in the Big 12 with 24.8 completions per game
- Matched a career high with four touchdown passes at Texas Tech in his return to Lubbock last time out
- Over his last two games: 61 of 81 (75.3%) for 629 yards and five touchdowns (no interceptions)

# AS A SOPHOMORE (2022)

- Threw for 1,505 yards
- Completed 146 of 221 passes (66.1 completion %)
- 12 passing TDs while playing in 12 games
- Led Red Raiders with 1,621 yards of total offense
- In win vs. Houston: 350 passing yards and 2 touchdowns
- In win vs. Texas: 331 passing yards and 2 touchdowns
- 359 passing yards and a pair of scores at eventual Big 12 champion Kansas State

#### AS A REDSHIRT FRESHMAN (2021)

- Led Red Raiders to a 2-2 record as a starter
- Most Valuable Player in AutoZone Liberty Bowl
- Appeared in 11 games overall, the most by a Tech quarterback
- Completed 85 of 138 passes for 1,182 yards
- Seven touchdowns with only two interceptions
- Rushed 57 times for 154 yards and three scores
- Averaged 107.4 passing yards per game
- 229.8 passing yards in games started
- Utilized in short-yardage situations as a dual-threat option
- Named starter late in year
- $\bullet$  Saw more playing time towards the start of conference play
- Saw more time after injury to Tyler Shough
- · Limited snaps before playing entire second half vs. Oklahoma
- Graded out at 75.9 according to Pro Football Focus
- 75.9 grade ranked sixth overall on offense

### AS A FRESHMAN (2020)

- $\bullet\, \text{Suffered preseason injury in 2020}$
- $\bullet$  Injury kept him off field for duration of  $\,$  true freshman season

#### **HIGH SCHOOL**

- Attended Frenship High School
- Three-star prospect according to Rivals, ESPN and 247Sports
- Played senior season for Tigers after transfer from Bishop Gorman (Las Vegas, Nev.)
- Threw for 3,123 yards and 25 touchdowns as senior
- Rushed for 489 yards and 13 touchdowns
- Only eight interceptions on year across 328 pass attempts
- Completed 64.9 percent of his passes
- District 2-6A Co-Offensive Player of the Year
- First Team All-District at quarterback
- Led Frenship to first winning season since 2015
- Pushed Tigers to first playoff appearance since 2016
- Previously was wide receiver at Bishop Gorman
- 806 receiving yards, eight touchdowns on 49 catches as junior
- Part of Bishop Gorman program that won its 10th-consecutive state title in 2018
- USA Today All-USA Nevada All-State Team at wide receiver
- · Also backup quarterback for Bishop Gorman
- Played basketball at Bishop Gorman and at Frenship
- Competed in track and field at Bishop Gorman and Frenship

## **PERSONAL**

- · Nickname: Smitty
- · Hobbies: gaming, archery, frisbee golf, reading and driving
- Dream job: CEO of major company
- Fun fact: Can building anything you need including a PC
- Memorable athletic feat: first win against lowa Sate
- One word to describe him on the field: exciting
- Father, DeAndre, is Indianapolis Colts' running backs coach
- Father, DeAndre, was 1990 All-American quarterback at Missouri State and had iersey retired by school in 2010
- Brother, Ryan, was a wide receiver at Duke (2013-16)
- Chose Houston for family environment, great city and great food

# collegepressbox

collegepressbox is the official media website for Division I football. Access and download game notes, quotes, statistics, media guides, headshots, logos and more for all FBS schools, conferences, postseason games, awards and the College Football Playoff. For access, please register for an account at collegepressbox.com/register.

# BY THE NUMBERS

CAREER							
	COMP	ATT	PCT	YARDS	TD	INT	LNG
2021	85	138	61.6	1,181	7	2	75
2022	146	221	66.1	1,505	12	8	58
2023	124	192	64.6	1,348	9	3	53
TOTAL	355	551	64.4	4,034	28	13	75

#### **PASSING GAME-BY-GAME**

	СОМР	ATT	PCT	YARDS	TD	INT	LNG
FIU	-	-	-	-	-	-	-
at Texas	-	-	-	-		-	-
atWestVirginia	-	-	-	-	-	-	-
TCU	-	-	-		-		-
at Kansas	4	5	80.0	70	0	0	47
Kansas State	-	-	-	-	-	-	-
at Oklahoma	17	22	77.3	192	1	1	23
Iowa State	25	32	78.1	322	3	1	39
Oklahoma State	9	28	32.1	83	0	0	25
at Baylor	15	23	65.2	262	2	0	75
vs. Mississippi State	15	28	53.6	252	1	0	52
TOTAL	85	138	61.6	1,181	7	2	75
2022	СОМР	ATT	PCT	YARDS	TD	INT	LNG
Murray State	14	16	87.5	221	4	0	39
Houston	36	58	62.1	350	2	3	54
at NC State	21	36	58.3	214	1	2	24
Texas	37	55	67.3	331	2	0	35
at Kansas State	34	48	70.8	359	2	2	58
at Oklahoma State	0	1	0.0	0	0	0	0
West Virginia	4	4	1.000	30	1	0	23
Baylor	0	2	0.0	0	0	1	0
atTCU	-	-	-	-	-	-	_
Kansas	0	1	0.0	0	0	0	0
at Iowa State	-	-	_	-	-	_	_
Oklahoma	-	-	-	-	-	-	_
TOTAL	146	221	66.1	1,505	12	8	58
2023	СОМР	ATT	PCT	YARDS	TD	INT	LNG
UTSA	22	34	64.7	233	2	0	47
at Rice	24	42	57.1	260	2	1	52
TCU	17	35	48.6	225	0	2	53
Sam Houston	31	40	77.5	294	1	0	34
at Texas Tech	30	41	73.2	336	4	0	49
West Virginia	_		_	-			_
Texas	_		_	_	_		_
at Kansas State	_						_
at Baylor	-	_	_	_	_	_	-
Cincinnati			_				
Oklahoma State			_	_	_	_	
UCF	_			_	_		_



Smith (2), Florida quarterback Graham Mertz (2) and Colorado quarterback Shedeur Sanders (3) are the only Power 5 quarterbacks with multiple games featuring 30+ pass completions and a 70% completion percentage with Smith doing so each of the last two times out.

**STREAK** 

# **OFFENSIVE NOTES**

# **DUAL-THREAT**

• Donovan Smith is one of 20 active Power 5 quarterbacks and one of four current Big 12 Conference quarterbacks to rush for a combined 10+ touchdowns and throw for 25+ touchdowns since the start of the 2021 season.

Big 12 Quarterbacks	School	Games	Snaps	Pass TD	Rush TD
Jalon Daniels	Kansas	18	983	30	10
Donovan Smith	UH/Texas Tech	26	1,140	28	13
Will Howard	Kansas State	17	1,009	25	13
Emory Jones	Cincinnati/Arizona State/Florida	26	1,585	36	11

• Smith's 1,621 yards of total offense a season ago at Texas Tech ranks fourth among active Big 12 Conference returners.

Rank	Player	School	Plays	<b>Total Yards</b>
1.	Dillon Gabriel	Oklahoma	475	3,478
2.	Blake Shapen	Baylor	455	2,886
3.	Quinn Ewers	Texas	320	2,125
4.	Donovan Smith	Texas Tech	297	1.621

### THRICE AS NICE

• Smith was the lone Big 12 Conference player and was one of 10 Power 5 Conference players to record a passing touchdown, rushing touchdown and receiving touchdown during the 2022 season. He was one of four Power 5 quarterbacks to accomplish the feat, joining Bo Nix (Oregon), Jordan Travis (Florida State) and Jayden Daniels (LSU).

Touchdown	Occurance	Most Recent	Distance	Result
Passing	12 times	Oct. 22 at West Virginia	2 yards	W, 48-10
Rushing	7 times	Nov. 26 vs. Oklahoma	6 yards	W, 51-48 (OT)
Receiving	1 time	Nov. 26 vs. Oklahoma	15 vards	W, 51-48 (OT)

# **GIVE ME LIBERTY**

• Smith was named the 2021 AutoZone Liberty Bowl Most Valuable Player after throwing for 252 yards and a touchdown alongside one rushing score in Texas Tech's 34-7 victory over Mississippi State on Dec. 28, 2021. Smith became the second Red Raider ever to be named bowl game MVP (Davis Webb, 2013 Holiday Bowl) while leading Texas Tech to its third largest bowl victory (27 points) behind 8-for-12 passing and 192 yards in the second half.

# **FACING THE NATION'S BEST**

• Ten of Smith's 13 starts have come against opponents either nationally ranked or receiving votes.

Date	Opponent	Comp.	Att.	Pct.	Yards	TD/INT	Rushes	Yards	TD	Result
Nov. 13, 2021	rv Iowa State	25	32	78.1	322	3/1	14	50	0	W, 41-38
Nov. 20, 2021	#9 Oklahoma State	9	28	32.1	83	0/0	11	-16	0	L, 23-0
Nov. 27, 2021	at #9 Baylor	15	23	65.2	262	2/0	5	-4	0	L, 24-27
Dec. 28, 2021	vs. rv Mississippi St.	15	28	53.6	252	1/0	5	30	1	W, 34-7
Sept. 10, 2022	#25 Houston	36	58	62.1	350	2/3	21	31	1	W, 33-30 (20T)
Sept. 17, 2022	at #16 NC State	21	36	58.3	214	1/2	11	-9	1	L, 27-14
Sept. 24, 2022	#22 Texas	37	55	67.3	331	2/0	15	42	1	W, 37-34 (OT)
Oct. 1, 2022	at #25 Kansas State	34	48	70.8	359	2/2	18	20	1	L, 37-28
Sept. 2, 2023	rv UTSA	22	34	64.7	233	2/0	13	31	0	W, 17-14
Sept. 16, 2023	rv TCU	17	35	48.5	225	0/2	12	-10	0	L, 36-13
2021-present	10 Games	231	377	61.2	2,631	15/10	125	165	5	5-5

# STATISTICALLY SPEAKING

- In the month of October for his career, Smith has completed 72% of his passes (59 of 82) alongside 651 passing yards and four TDs.
- Smith's 124 completions in 2023 are the most for a Houston quarterback through five games since **David Piland**'s 155 in 2012.
- Smith's 59 rush yards last time out against Texas Tech marked a career high. The junior averaged 6.6 yards per carry.
- In his career vs. Big 12 competition, Smith is 192 of 298 passing (64.4%) for 2,209 yards and 23 TDs (15 passing, 7 rushing, 1 receiving).
- Smith's performance a season ago against #25 Houston was not just impressive, it was historic. Smith is the lone player in the last two decades with 35+ pass completions, 350+ passing yards, 2+ passing TDs and one rushing score in a game against the Cougars.
- Smith was one of two Big 12 guarterbacks and 19 players nationally to complete 30+ passes for 350+ yards and 2+ scores in a road game in 2022 (at #25 Kansas State). UH quarterback **Clayton Tune** led the nation with three such performances.
- Smith was the lone Big 12 Conference guarterback and one of 10 Power 5 guarterbacks to complete 70% of his passes with a minimum of 45 attempts in a single game a season ago, doing so at #25 Kansas State (Oct. 1).

### NEED TO KNOW

# **MISCELLANEOUS STATS**

#### **250-YARD PASSING GAMES** '23

יין

4.		. 23	CAILLE		JINEA		
3	3	3	9		2		
DATE		OPP	COMP	ATT	YDS	TD	INT
11/13/2	1	Iowa State	25	32	322	3	1
11/27/2	l	at Baylor	15	23	262	2	0
12/28/27	1	vs. Miss. St.	15	28	252	1	0
9/10/22		Houston	36	58	350	2	3
9/24/22		Texas	37	55	331	2	0
10/1/22		at Kansas St.	34	48	359	2	2
9/9/23		at Rice	24	42	260	2	1
9/23/23		Sam Houston	31	40	294	1	0
9/30/23		at Texas Tech	30	41	336	4	0

CARFFR

# **300-YARD PASSING GAMES**

'21	'22	'23	CAREER	STREAK
1	3	1	5	1

## **GAMES WITH A TD PASS**

'21	'22	'23	CAREER	STREAK
Δ	6	4	14	2

# **GAMES WITH MULTIPLE TD PASSES**

21	'22	'23	CAREER	STREAK
2	4	3	9	1

# **GAMES WITH THREE TD PASSES** CAREER

-	-	•	-	•
GAI	MFS V	VITH	PASSING	& RUSHING

#### CAREER **STREAK**

#### **GAMES WITH A RUSHING TD**

**CAREER** STREAK

# HOLGORSEN'S STARTING QUARTERBACKS

# YEAR 1 UNDER HOLGORSEN

A closer look at Division I starting quarterbacks in their first season during Holgorsen's tenure as Co-Offensive Coordinator (2005-07, Texas Tech), Offensive Coordinator (2008-09, Houston; 2010, Oklahoma State) and Head Coach (2011-18, West Virginia; 2019-present, Houston).

PLAYER	SEASON	COMP	ATT	YDS	TD	INT
Cody Hodges	2005	353	531	4,238	31	12
Case Keenum	2008	397	589	5,020	44	11
Brandon Weeden	2010	342	511	4,277	34	13
Geno Smith	2011	346	526	4,383	31	7
Clint Trickett	2013	123	233	1,605	7	7
Skyler Howard	2015	221	403	3,145	26	14
Will Grier	2017	250	388	3,490	34	12
Clayton Tune	2019	106	179	1,533	11	9
Donovan Smith	2023	124	192	1,348	9	3
Nine Players	Nine	2,262	3,542	29,039	227	88



Junior **Donovan Smith** follows a decorated set of signal callers tutored by Houston Head Coach Dana Holgorsen.

# BY THE NUMBERS

	Ou !!	D: 43	Under	Canada
Docard	Overall 2	Big 12	Holgorsen	Strea
Record	2-3	0-3	29-23	L
At Home	2-1	0-1	13-10	W
On the Road	0-2	0-1	14-9	L
Neutral	0-0	0-0	2-4	W
Combounds	2.2	0.2	0.10	
September	2-3	0-2	8-10	L
October	0-0	0-0	10-4	W
November	0-0	0-0	8-6	L
December	0-0	0-0	2-3	W
			20.44	
vs. Unranked Opponents	2-3	0-2	28-14	L
vs. Ranked Opponents	0-0	0-0	1-9	L
Record in Games				
Decided by 7 points or less	1-1	0-0	10-9	L
Decided by 3 points or less	1-1	0-0	4-4	L
Day Games	0-1	0-1	11-10	L
Night Games	2-2	0-1	18-13	W
Record When Scoring				
Less than 21 points	1-1	0-1	2-4	L
21+ points	1-2	0-1	26-17	L
30+ points	1-1	0-0	22-9	W
40+ points	0-1	0-0	13-3	L
50+ points	0-0	0-0	2-1	Ī
I · · ·				
Record When Allowing.	••			
Less than 14 points	1-0	0-0	8-0	W1
Less than 24 points	2-0	0-0	16-0	W1
24+ points	0-3	0-2	12-23	L
eri pomo			.2.25	
Record When				
Scoring first	2-1	0-1	21-12	L
				L
Opponents score first	0-2	0-1	8-11	
Leading after 1Q	1-0	0-0	17-5	W
Trailing after 1Q	0-2	0-1	7-12	L
Leading at halftime	2-0	0-0	21-6	W
Trailing at halftime	0-3	0-2	8-15	L
Leading after the 3Q	1-0	0-0	30-2	W1
Trailing after the 3Q	0-2	0-1	5-18	L
In overtime games	0-1	0-0	2-3	L
Record With				
400+ yards of total offense	1-2	0-2	18-13	L
500+ yards of total offense	1-0	0-0	4-4	W
Less than 100 yards rushing	0-1	0-1	5-7	L
100+ yards rushing	2-2	0-1	21-13	L
200+ yards rushing	0-0	0-0	4-4	W
250+ yards rushing	0-0	0-0	2-1	W
Less than 200 yards passing	0-0	0-0	6-6	W
200+ yards passing	2-3	0-0	23-17	L
, , ,				
300+ yards passing	1-1	0-1	9-6	L
400+ yards passing	0-0	0-0	2-2	W
A 100-yard rusher	1-0	0-0	10-6	W
A 200-yard rusher	0-0	0-0	0-0	W
Record When Allowing.				
200+ total yards	1-3	0-2	26-23	L
300+ total yards	1-3	0-2	21-21	L
400+ total yards	1-3	0-2	8-18	L
Less than 100 rush yards	1-1	0-0	14-5	W
100+ rush yards	1-2	0-2	15-18	L
200+ rush yards	1-2	0-2	2-10	L
Less than 200 pass yards	1-1	0-1	10-8	ī
200+ pass yards	1-1	0-1	19-15	Ĺ
	0-2	0-1		L
300+ pass yards			6-11	
400+ pass yards	0-1	0-0	1-3	L
		0-1	3-11	L
	1-1			
A 100-yard rusher	1-1			
A 100-yard rusher  Record When Having				
A 100-yard rusher  Record When Having No turnovers	1-1	0-1	9-3	
A 100-yard rusher  Record When Having No turnovers No takeaways	1-1 0-1		5-6	L
A 100-yard rusher  Record When Having No turnovers No takeaways Won turnover battle	1-1	0-1		L W

# **OFFENSIVE OVERVIEW**

Houston had its first true quarterback competition since 2018 with junior transfer Donovan Smith earning the job and looking to capitalize on arguably Head Coach **Dana Holgorsen's** deepest wide receivers' room at Houston. The Cougars' offensive line returns five letterwinners and three starters from a season ago and welcomes in five newcomers including four with prior Division I experience.

Houston scored 30+ points in 11 games a season ago and has piled up 20,000+ yards of total offense in four seasons under Holgorsen. With **Eman Naghavi** joining as Running Game Coordinator/Co-Offensive Coordinator and **Mike Burchett** being elevated to Quarterbacks Coach, UH looks to remain one of the nation's top offenses.

#### **QUARTERBACK**

- **Donovan Smith (Jr.)** Joined Houston in January after three seasons (2020-22) at Texas Tech . . . played in 23 games . . . 231 for 360 (64.2 completion %) with 2,686 passing yards and 19 TDs . . . 132 rushes for 261 yards and 10 rushing touchdowns . . . threw for 1,505 yards, completing 146 of 221 passes (66.1 completion %) . . . 12 passing TDs while playing in 12 games in 2022 . . . led Red Raiders with 1,621 yards of total offense in 2022 . . . in 2021, led Red Raiders to a 2-2 record as a starter . . . 2021 AutoZone Liberty Bowl Most Valuable Player.
- **Ui Ale (So.)** Moved into second string role prior to Sam Houston game ... second career Division I pass went for 58-yard touchdown vs. Sam Houston ... played one season at Golden West College (111 of 204 passing; 1,335 yards).

#### **RUNNING BACK**

- **Parker Jenkins (Fr.)** Four-star prospect by 247Sports Composite and Rivals ... Finalist for the Touchdown Club of Houston's Offensive Player of the Year ... No. 35 overall running back nationally.
- **Tony Mathis Jr. (Jr.)** Spent four seasons at West Virginia, playing in 31 games including 11 starts . . . started 10 games during the 2022 season . . . finished No. 7 in the Big 12 in rushing yards per game (56.2) and 11th in rushing yards (562) . . . 163 rushing yards on 22 carries with two scores against Baylor en route to being named the league's co-offensive player of the week . . . 104 yards on 17 carries and two touchdowns against Towson.
- **Stacy Sneed (So.)** Appeared in 12 games a season ago including making two starts . . . led all UH backs with 501 rushing yards and five touchdowns . . . his 52.8 all-purpose yards per game ranked third on the team while his 6.6 yards per attempt ranked 20th nationally among running backs (min. 75 attempts) . . . piled up 15 explosive rushes (10+ yards) and 24 first downs.
- **Brandon Campbell (So.)** Appeared in 10 games including three starts a season ago after joining the Cougars from USC . . . despite missing three games with an ankle injury, Campbell led all Cougar backs with 90 rushes . . . he finished third in total offense (435), all coming on the ground, alongside four rushing scores.

#### **TIGHT END**

- **Mike O'Laughlin (Sr.)** Joined UH in January after playing 31 career games at West Virginia . . . played five games during 2022, hauling in five catches for 66 yards . . . played five games during 2021 including three starts . . . started nine games during 2020 . . . played 12 games and made four starts in 2019 after redshirting during 2018.
- Matt Byrnes (So.) Third season with the program ... played 237 snaps at tight end a season ago including his lone start against Tulane ... four receptions for 50 yards and a touchdown ... career day at Navy including two catches for 34 yards and a touchdown ... redshirted during 2021 ... transferred to Houston from Iowa Western.



Houston wide receiver **Samuel Brown** leads the Big 12 Conference and ranks 20th nationally with 518 receiving yards. Brown's three 100+ yard receiving games ranks tied for seventh nationally.

# **OFFENSIVE OVERVIEW**



Houston has a wealth of experience on its offensive line. Seven student-athletes have played in 20+ collegiate games including center **Jack Freeman**'s 47 games played (30 starts) and left tackle **Patrick Paul**'s 37 games played, all of which have been starts. UH's offensive line entered 2023 totaling 9,981 Division I snaps.

#### WIDE RECEIVER

- Matthew Golden (So.) 2023 Athlon Sports Preseason All-Big 12 First Team honoree ... played in 11 games and made eight starts a season ago, setting UH's true freshman receiving record with seven receiving touchdowns ... was second nationally among true freshman in receiving scores and led all true freshman with four 20+ yard touchdown receptions . . . also spent time on kick return, notching five returns for 116 yards.
- Samuel Brown (So.) Immediate impact during first season at UH after transferring from West Virginia in 2022 ... made seven starts and finished second on team with 41 receptions ... added 471 receiving yards — all during the final nine games . . . started six of final eight games . . . collegiate-best nine catches and 116 yards at Memphis.
- Joseph Manjack IV (So.) Missed eight games due to hand injury during first season with program ... 15 catches for 158 yards and a touchdown in five games ... three catches for 42 yards and a score in season opener at UTSA . . . used one-time waiver to play in bowl game and maintain redshirt.
- Stephon Johnson (So.) Houston native returns after spending one season at Oklahoma State . . . joined UH in January ... 17 receptions for 273 yards and two TDs in 2022 ... 84-yard td vs. Wisconsin in Guaranteed Rate Bowl.
- Joshua Cobbs (Jr.) Joined UH in January after three seasons at Wyoming . . . played 12 games during 2022 . . . 35 receptions for 407 yards and two touchdowns ... appeared in 11 games during 2021, finishing second on the team with 25 receptions for 245 yards.
- Peyton Sawyer (Sr.) Appeared in all 13 games during 2022 . . . six receptions for 104 yards and a touchdown ... 12-yard touchdown vs. USF was first of his career.

### **OFFENSIVE LINE**

- Jack Freeman (Sr.) Sixth season with the program . . . Athlon Sports Preseason All-Big 12 Conference Fourth Team (Center) ... started all 13 games at center in 2022 ... allowed just two sacks in 579 opportunities.
- Tank Jenkins (Sr.) Fourth season with the program after transferring from Texas A&M . . . appeared in 13 games (338 snaps) a season ago as backup right guard ... made starts at UTSA and Texas Tech.
- Tyler Johnson (Jr.) Second season with Cougars after transferring from Texas . . . 2022 Pro Football Focus Third-Team All-American Athletic Conference . . . appeared in 12 games including 10 starts at right guard . . . No. 6 pass block grade nationally among guards by PFF (87.6).
- Patrick Paul (Jr.) Fifth season with program ... 2023 Athlon Sports Preseason All-Big 12 Conference Second Team ... 2023 Dave Campbell's Texas Football "Texas 10" – No. 2 Best Offensive Lineman ... became first Cougar to earn multiple first-team all-league honors, during so in 2021 and 2022.
- Reuben Unije (Sr.) Fourth season with program ... appeared in seven games a season ago ... two starts at right tackle ... 80.9 pass block grade ranked fourth among AAC tackles per PFF (min. 200 snaps).
- Peyton Dunn (Jr.) Spent three seasons at ULM (2020-22) ... Played 1,292 snaps at left quard between 2021-22 ... started 11 games at left guard (614 snaps) in 2022... allowed one sack in 355 chances

# **FUTURE OPPONENTS**

UNLV, at Oklahoma
Boise State
at Georgia Southerr
Georgia Southern, vs. LSU (NRG
at UNLV, Sam Houston, Oklahoma

# **SINCE 2008**

PASSING YA	RDS	
Rank	Team	Total
1.	Texas Tech	66,964
2.	Oklahoma	61,744
3.	Houston	60, 260

#### PASSING COMPLETIONS

Rank Team		Total
1.	Texas Tech	5,778
2.	Washington State	5,525
3.	Houston	4,942

#### **PASSING TOUCHDOWNS**

Rank	Team	Total
1.	Oklahoma	531
2.	Texas Tech	524
3.	Ohio State	482
4.	Houston	478

#### **POINTS**

Rank	Team	Total	
1.	Oklahoma	8,266	
2.	Alabama	8,217	
3.	Oregon	8,008	
4.	Ohio State	7,786	
<u>4.</u> 5.	Clemson	7,477	
6.	Oklahoma State	7,372	
7.	Boise State	7,204	
8.	Houston	7,126	

#### **TOTAL OFFENSE**

Rank	Team	Total
1.	Oklahoma	102,839
<u>1.</u> <u>2.</u>	Alabama	97,558
3.	Oregon	96,831
4.	Clemson	94,702
4. 5. 6.	Texas Tech	93,899
6.	Baylor	93,532
7.	Oklahoma State	92,945
8. <b>9.</b>	Ohio State	92,779
9.	Houston	92,077

### FIRST DOWNS

Rank	Team	Total
1.	Oklahoma	5,124
2.	Texas Tech	4,948
3.	Alabama	4,860
4.	Clemson	4,847
5.	Oregon	4,814
6.	Baylor	4,724
7.	Houston	4,709

# MISCELLANEOUS OFFENSIVE STATS (DIVISION I ONLY)

100+	<b>RUSHING</b>	<b>YARD</b>	<b>GAMES</b>
------	----------------	-------------	--------------

Tony Mathis J	r. (3)				
Date	Opponent	Att.	Yards	TD	W/L
11/27/21	at Kansas	22	118	0	W
9/17/22	Towson	17	104	2	W
10/13/22	Baylor	22	163	2	W

Stacy Sneed (2) Date	Opponent	Att.	Yards	TD	W/L
10/22/22	at Navy	20	100	0	W
11/12/22	Templé	11	143	2	W

Kelan Walker (1) Date	Opponent	Att.	Yards	<b>TD</b>	W/L W
9/22/18	Texas Southern	9	105	1	W

Parker Jenkins	i (1)				
Date	Opponent	Att.	Yards	TD	W/L
9/23/23	Sam Houston	20	107	3	W

# **GAMES WITH A RUSHING TD**

Player	'18	'19	'20	'21	'22	'23	Career
Donovan Smith				3	7	1	11
Tony Mathis Jr.		0	1	0	3		4
Brandon Campbell					4		4
Stacy Sneed					3	1	4
Parker Jenkins						1	1
Kelan Walker	1						1

# **GAMES WITH MULTIPLE RUSHING TDS**

Player	'18	'19	'20	'21	'22	'23	Career
Tony Mathis Jr.		0	0	0	2		2
Stacy Sneed				0	2		2
Donovan Smith						1	1
Parker Jenkins						1	1

# 100+ YARD RECEIVING GAMES

Sa	an	าน	el	Bro	w	n (2	2)

Date	Opponent	Rec.	Yards	TD	W/L
10/7/22	at Memphis	9	116	0	W
9/2/23	UTSA	6	106	0	W
9/9/23	at Rice	9	138	0	L
9/30/23	at Texas Tech	10	113	1	L

		/a\
Matthew	Golden	(2)

Date	Opponent	Rec.	Yards	TD	W/L
11/5/22	at SMU	5	105	1	L
11/19/22	at ECU	8	127	2	W

# **GAMES WITH A RECEIVING TD**

Player	'18	'19	'20	'21	'22	'23	Career
Matthew Golden					7	3	10
Samuel Brown					2	1	3
Joseph Manjack IV				0	1	2	3
Stephon Johnson					2		2
Joshua Cobbs			0	1	1		2
Matt Byrnes					1	1	2
Peyton Sawyer					1		1
Donovan Smith					1		1
Tony Mathis Jr.		1	0	0	0		1
Mike O'Laughlin		0	1	0	0		1
Stacy Sneed						1	1
Dalton Carnes						1	1

## **CONSECUTIVE GAMES WITH A CATCH**

Player	Current Streak	Long
Joshua Cobbs	1	25
Matthew Golden	15	15
Stacy Sneed	14	14
Samuel Brown	12	12
Stephon Johnson	10	10
Joseph Manjack IV	8	8
Brandon Campbell		5
Tony Mathis Jr.		4
Mike O'Laughlin	2	4
Kelan Walker		1
Peyton Sawyer	1	3
Matt Byrnes	2	2
Parker Jenkins	2	2
Dalton Carnes	1	1
Bryan Henry	1	1
C.J. Nelson		1
Donovan Smith	<del></del>	1



# **WR MATTHEW GOLDEN**

Receiving TDs over his 9 last 10 games (Nov. 5, 2022-present)

Big 12 ranking for receiving touchdowns (4) this season

2

Yard kickoff return touchdown in the Big 12 opener vs. TCU

98

584

Receiving yards in 2022 ranked second among true freshmen

## AS A SOPHOMORE (2023)

- Big 12 Conference Special Teams Player of the Week (Sept. 18)
- Athlon Sports Preseason All-Big 12 Conference First Team
- Phil Steele Preseason All-Big 12 Conference Second Team
- Dave Campbell's Texas Football Best Returning Wide Receivers (Honorable Mention)
- Maxwell Award Preseason Watch List
- Four touchdown receptions and one (98 yard) kickoff return touchdown on the season

# AS A FRESHMAN (2022)

- Two 100-yard receiving performances in final five games in 2022
- Second on Cougars in all-purpose yards (700) in 2022
- 38 receptions for 584 yards and seven touchdowns 44-yard go-ahead touchdown reception with 40 seconds left vs. Temple (Nov. 12)
- Five kick returns for 116 yards (23.2 average)
- 127 receiving yards on eight catches with two TDs at ECU (Nov. 19)
- 127 yards were most for UH true freshman since Nov. 22, 2014 (150; Steven Dunbar vs. Tulsa)
- First career 100+ yard performance came at SMU (5 catches, 105 yards) on Nov. 5

#### **HIGH SCHOOL**

- Prepped at Klein Cain High School
- Four-star prospect by 247Sports
- No. 26 wide receiver in state of Texas
- 3,242 receiving yards across three seasons
- Posted two 1,000-yard receiving seasons
- 32 career touchdowns
- 1,416 receiving yards on 74 receptions as a senior
- Also competed in track and field
- Ran 10.93 in 100 meters
- Long-jumped 21 feet, 8 ½ inches as a junior
- Chose UH over Texas, TCU, Arkansas, Cincinnati, LSU, Pitt, Wisconsin and Arizona, among others

# **DEFENSIVE OVERVIEW**



Houston has forced nine turnovers in its first five games, a mark which ranks fourth in the Big 12 Conference. The Cougars have not lost the turnover battle this season and rank fifth nationally in turnover margin (1.20). The Cougars are fourth in the country with just three turnovers lost.

UH is looking to bounce back from an overall disappointing defensive performance during 2022, which included a rash of injuries, and return to their prowess from 2021 which featured the nation's top third-down conversion percentage defense. Houston will be tasked with replacing its top five tacklers including defensive back **Gervarrius Owens** (7th round, NFL Draft). The Cougars brought in seven defensive players with prior Division I experience including 2022 Honorable Mention All-Big 12 Conference defensive lineman David Ugwoegbu (Oklahoma) and 2022 All-American Athletic Conference Second Team defensive back **Malik Fleming** (East Carolina).

#### **DEFENSIVE LINE**

- Nelson Ceaser (Jr.) 2023 Athlon Sports Preseason All-Big 12 Conference Third Team . . . No. 3 grade in The American among edge defenders per PFF (82.7) in 2022 ... second on team in tackles for loss (10.0) during 13 games ... 11 starts at defensive end.
- Chidozie Nwankwo (Jr.) Heads into fourth season at UH having started 27 career games . . . started all 12 games at nose guard in 2022 . . . five-plus tackles in four of final eight games . . . 36 tackles, 3.5 tackles for loss and one sack in 2022.
- Sedrick Williams (Sr.) Enters fourth season at UH... appeared in all 13 games and made six starts in 2022... 20 tackles, seven tackles for loss and one sack.
- David Ugwoegbu (Sr.) Joined UH in January after spending four seasons at Oklahoma . . . played in 51 games with Sooners ... fourth in Big 12 with 8.4 tackles per game in 2022 ... at least six stops in every contest ... played 13 games and made four starts during 2021 ... totaled 49 tackles ... played in all 11 games in 2020, making 34 tackles ... four-star recruit out of high school including the No. 38 overall prospect in Texas by Rivals.



Defensive back Malik Fleming is seventh nationally with 0.6 interceptions per game. In the Big 12 opener vs. TCU, he logged a career high 10 tackles. Fleming played in his 50th career collegiate game on Sept. 23 vs. Sam Houston.

# **SINCE 2013**

INTERCEPTIONS		
Rank	Team	Total
1.	lowa	165
1. 2. 3. 4. 5.	San Diego State	159
3.	Clemson	154
4.	Alabama	149
5.	Louisiana Tech	148
	Ohio State	148
7.	Oregon	146
8.	Western Kentucky	145
	Wisconsin	145
10.	Appalachian State	143
11.	Houston	140
	TCU	140

#### INTERCEPTION RETURN YARDS

Rank	Team	Total
1.	Alabama	2,638
2.	Mississippi State	2,221
3.	Louisiana Tech	2,2208
4.	Houston	2,202

#### **TURNOVERS FORCED**

Rank	Team	Total
1.	Clemson	253
2.	Louisiana Tech	249
3.	Ohio State	241
4.	UCF	238
5.	lowa	237
5. 6. <b>7.</b>	Memphis	236
7.	Houston	235
	San Diego State	235

# **SINCE 2008**

KICKOFF RETURN TOUCHDOWNS				
Rank	Team	Total		
1.	Kansas State	26		
2.	Houston	19		
	San Diego State	19		

# **CAREER LEADERS (UH STATS ONLY)**

### **TACKLES**

Rank	Player, Class	Tackles
1.	Hasaan Hypolite, Sr.	113
2.	Malik Robinson, Sr.	97
3.	Nelson Ceaser, Jr.	81
4.	Chidozie Nwankwo, Jr.	76
5.	Alex Hogan, Sr.	63

#### **TACKLES FOR LOSS**

Rank	Player, Class	TFL	
1.	Nelson Ceaser, Jr.	21.0	
2.	Chidozie Nwankwo, Jr.	8.5	
3.	Sedrick Williams, Sr.	7.5	
4.	Hasaan Hypolite, Sr.	6.5	
5.	Trimarcus Cheeks, Sr.	6.0	

#### **SACKS**

Rank	Player, Class	Sacks
1.	Nelson Ceaser, Jr.	13.0
2.	Chidozie Nwankwo, Jr.	3.0
3.	Jamaree Caldwell, Sr.	3.0

# INTERCEPTIONS

Rank	Player, Class	INT	
1.	Malik Fleming, Sr.	3	
2.	Alex Hogan, Sr.	2	
	Hasaan Hypolite, Sr.	2	
	Isaiah Hamilton, Jr.	2	
4.	Nelson Ceaser, Jr.	1	
	Treylin Payne, So.	1	

# **DEFENSIVE OVERVIEW**

#### LINEBACKER

- Malik Robinson (Sr.) 2023 Dave Campbell's Texas Football "Texas 10" No. 8 Best Linebacker . . . started first two games at WILL linebacker (136 snaps) before missing final 11 contests due to torn pectoral muscle in 2022 . . . 15 tackles in two games (second on team at time of injury) . . . eight tackles at Texas Tech (Sept. 10) . . . appeared in 14 games as a linebacker (344 snaps) in 2021, totaling 36 tackles and registering at least one stop in 12 of 14 games.
- Hasaan Hypolite (Sr.) Made move to linebacker prior to start of spring ... three-time team captain ... made seven starts at boundary safety a season ago ... missed final three games with ankle injury ... played 12 games at safety in 2021, logging 44 tackles ... eight games and five starts in 2020 ... Colorado transfer and Houston-area native who returned home.
- **Trimarcus Cheeks (Sr.)** Strong introductory season with the Cougars in 2022 after transferring from Samford . . . made five starts at linebacker in addition to time on kick and punt coverage . . . four games with five-plus tackles.

#### **DEFENSIVE BACK**

- Alex Hogan (Sr.) 2023 Dave Campbell's Texas Football "Texas 10" No. 7 Best Cornerback . . . appeared in six games at defensive back including five starts at cornerback before missing final seven games due to knee injury . . . 10 passes defended in six games were tied for national lead.
- Malik Fleming (Sr.) Spent last four seasons at East Carolina . . . . 46 career games with Pirates (2,299 snaps) . . . . 105 career tackles and 15 pass breakups . . . six career interceptions including three in 2022 . . . . 2022 All-American Athletic Conference Second Team . . . 80.1 defensive grade per PFF in 2022 . . . grade ranked second among all American cornerbacks.
- A.J. Haulcy (So.) 2023 Athlon Sports Preseason All-Big 12 Conference Third Team ... Dave Campbell's Texas Football Top 10 Transfer Portal Pick-Ups ... spent 2022 season at New Mexico ... played in all 12 games ... tied for team lead with two interceptions and two forced fumbles ... third on team with 87 tackles including 38 solo stops ... career-best 24 tackles vs. Fresno State (Oct. 22) with one interception ... most tackles since Sept. 22, 2018, when Oklahoma's Kenneth Murray had 28 vs. Army ... joined Houston in January as mid-year enrollee.
- **Antonio Brooks (Sr.)** Appeared in seven games before missing final six due to injury in 2022 . . . 12 tackles including 11 solo stops.
- **Jalen Emery (So.)** Enters third season at UH . . . appeared in 12 games including starting the final six games of the season in 2022 . . . 26 tackles led all UH freshman . . . 22 solo stops . . . seven pass breakups were tied for most among AAC freshmen.
- Isaiah Hamilton (Jr.) Joined UH in January after three seasons at Texas Southern ... played 17 games, intercepting six passes ... five picks during 2022 season including two pick-sixes ... 30 tackles in 10 games ... 2022 SWAC First-Team All-Conference ... one forced fumble and one fumble recovery.



Junior **Nelson Ceaser** leads the Big 12 Conference in sacks per game (0.90). Just five games in, Ceaser has set a career high with 4.5 sacks.

# **SPECIAL TEAMS OVERVIEW**



Houston junior **Jack Martin** has handled all of UH's kickoff, field goal and extra point duties this season. He is 4 of 8 on field goals, including 2 of 2 inside 40 yards, and 17 of 17 on extra points. He has kicked off the ball 23 times for 1,445 yards (62.8 average).

Houston has made a name for itself in special teams under fourth-year special teams coordinator **Mark Scott**. Houston return specialists have been named to The American's all-conference teams each of the last three seasons (2022 - **Jayce Rogers**; 2020-21 - **Marcus Jones**). The Cougars lead the nation with 11 return touchdowns (6 kickoff, 5 punt) since the start of the 2019 season.

#### **PLACEKICKER**

- Jack Martin (Jr.) Spent two seasons at Alabama (2021-22) and two seasons at Troy (2019-20) ... appeared in two games in 2022 ... 164 yards on three kickoffs vs. ULM (Sept. 17) ... two kickoffs for combined 120 yards against Vanderbilt (Sept. 24) ... redshirted during 2021 ... five kickoffs for 297 yards during 2021 ... one made field goal in as many attempts ... participated in 11 games during 2020 ... 25 punts for average of 46.1 yards including long of 66 yards ... 49 kickoffs for 2,790 yards and 19 touchbacks ... handled all but seven of Troy's kickoffs during 2019.
- Cooper Hamilton (Jr.) Spent two seasons at Eastern New Mexico . . . 2022 All-Lone Star Conference Honorable Mention . . . kicking specialist in all 11 games during 2022 . . . converted 9 of 13 field goal attempts . . . connected on 25 of 26 PAT's . . . appeared in seven games as a freshman in 2021 . . . made five field goals on eight attempts . . . 17 of 17 on PATs for the season . . . 25 kickoffs throughout the season.

# **PUNTER**

• Laine Wilkins (Jr.) — Entering his fourth season with the program ... played all 13 games at punter and holder (118 total snaps) ... 40 punts for 1,749 yards (43.7 average) ... downed 10 punts inside 20-yard line ... nine punts for 50+ yards ... helped Cougars rank third in The American in net punting.

#### **PUNT/KICK RETURNER**

- Malik Fleming (Sr.) Spent last four seasons at East Carolina ... 48-yard punt return in 2023 opener against UTSA ... eight career interceptions including a pair in 2023 opener ... 19 punt returns for 134 yards in 2022 ... long punt return of 60 yards vs. USF (Oct. 1).
- **Peyton Sawyer (Sr.)** 13 kick returns a season ago ... averaged 22.4 yards per return including a long of 35 yards ... 28-yard kick return at Memphis (Oct. 7) ... Houston's second-leading kick returner in 2022 17 returns for 437 yards).
- **Matthew Golden (So.)** Five kick returns for 116 yards (23.2 average) a season ago in addition to standout freshman campaign at wide receiver . . . set Houston's true freshman record with seven receiving touchdowns.
- **Joseph Manjack IV (So.)** Missed eight games due to hand injury during first season with program in 2022 . . . 15 catches for 158 yards and a touchdown in five games . . . three catches for 42 yards and a score in season opener at UTSA . . . used one-time waver to play in bowl game and maintain redshirt.

# **HONORS**

#### **NELSON CEASER, JR., DL**

- » PFF Preseason All-Big 12 Conference First Team (Edge)
- » Athlon Sports Preseason All-Big 12 Conference Third Team
- » Phil Steele Preseason All-Big 12 Conference Third Team
- » Dave Campbell's Texas Football No. 6 Best Returning Edge Rusher:
- » Dave Campbell's Texas Football Preseason All-Texas Defense (Second Team)
- » East-West Shrine Bowl 1,000
- » 2024 Senior Bowl Watch List

#### PEYTON DUNN, JR., OL

» East-West Shrine Bowl 1,000

#### JACK FREEMAN, SR., OL

- » Athlon Sports Preseason All-Big 12 Conference Fourth Team (Center)
- » Allstate AFCA Goodworks Team nominee
- » East-West Shrine Bowl 1,000
- » 2024 Senior Bowl Watch List

#### MALIK FLEMING, SR., DB

- » Paul Hornung Award Honor Roll (Sept. 4)
- » TaxAct Texas Bowl/Gridiron Legends Lone Star Player of Week (Sept. 4)
- » East-West Shrine Bowl 1,000
- » 2024 Senior Bowl Watch List
- » Lone Star Preseason Player of the Year Watch List

### MATTHEW GOLDEN, SO., WR

- » Big 12 Conference Special Teams Player of the Week (Sept. 18)
- » Athlon Sports Preseason All-Big 12 Conference First Team
- » Phil Steele Preseason All-Big 12 Conference Second Team
- » Dave Campbell's Texas Football Best Returning Wide Receivers (Honorable Mention)
- » Lone Star Preseason Player of the Year Watch List

## MIKAL HARRISON-PILOT, FR., WR

- » "Biggest True Freshman Impact at a Texas program in 2023."
- -- Cory Hogue, Dave Campbell's Texas Football

#### A.J. HAULCY, SO., DB

- » Athlon Sports Preseason All-Big 12 Conference Third Team
- » PFF Preseason All-Big 12 Conference Third Team (Safety)
- » Phil Steele Preseason All-Big 12 Conference Fourth Team
- » Dave Campbell's Texas Football Top 10 Transfer Portal Pick-Ups

#### ALEX HOGAN, SR., DB

- » PFF Preseason All-Big 12 Conference Third Team (Cornerback)
- » Dave Campbell's Texas Football No. 7 Best Returning Cornerback
- » East-West Shrine Bowl 1,000
- » CSC 2023 Comeback Player of the Year Watch List

#### HASAAN HYPOLITE, SR., LB

» East-West Shrine Bowl 1,000

#### PARKER JENKINS, FR., RB

» Big 12 Conference Newcomer of the Week (Sept. 25)

#### TANK JENKINS, SR., OL

» East-West Shrine Bowl 1,000

#### TYLER JOHNSON, JR., OL

- » PFF Preseason All-Big 12 Conference Third Team (Guard)
- » East-West Shrine Bowl 1,000

#### TONY MATHIS JR., JR., RB

- » East-West Shrine Bowl 1,000
- » Lone Star Preseason Player of the Year Watch List

#### CHIDOZIE NWANKWO, JR., DL

» 2024 Senior Bowl Watch List

#### PATRICK PAUL, JR., OL

- » PFF Team of the Week: Week 2 (Sept. 11)
- » 2024 NFL Draft No. 8 Offensive Tackle (PFF)
- » Phil Steele Preseason All-Big 12 Conference First Team
- » Athlon Sports Preseason All-Big 12 Conference Second Team
- » PFF Preseason All-Big 12 Conference Third Team (Tackle)
- » Dave Campbell's Texas Football No. 2 Best Returning Offensive
- » Dave Campbell's Texas Football Preseason All-Texas Offense (First Team)
- » East-West Shrine Bowl 1,000
- » 2024 Senior Bowl Watch List
- » Lone Star Preseason Player of the Year Watch List

# MALIK ROBINSON, SR., LB

» Dave Campbell's Texas Football No. 8 Best Returning Linebacker

### DONOVAN SMITH, JR., QB

- » Dave Campbell's Texas Football No. 6 Best Returning Ouarterback
- » East-West Shrine Bowl 1,000

### DAVID UGWOEGBU, SR., DL

- » East-West Shrine Bowl 1,000
- » 2024 Senior Bowl Watch List

#### REUBEN UNIJE, SR., OL

» East-West Shrine Bowl 1,000



Sophomore wide receiver Matthew Golden brought home Houston Football's first Big 12 Conference weekly honors after being named Special Teams Player of the Week on Sept. 18. Golden took a 98-yard kickoff back for a touchdown and added 132 total yards on kick return against TCU.

# **#NFLCOOGS**

Name, Pos.	NFL Team
Matthew Adams, LB	Cleveland Browns
Kyle Allen, QB	Buffalo Bills
Tyus Bowser, OLB+	Baltimore Ravens
Damarion Williams, CB+	Baltimore Ravens
Tank Dell, WR	Houston Texans
Art Green, CB^	Denver Broncos
Logan Hall, DL	Tampa Bay Buccaneers
Josh Jones, OT/OG	Houston Texans
Marcus Jones, DB	New England Patriots
Case Keenum, QB	Houston Texans
Ed Oliver, DT	Buffalo Bills
Gervarrius Owens,DB	New York Giants
Derek Parish, TE/FB^	Jacksonville Jaguars
Elandon Roberts,LB	Pittsburgh Steelers
Kody Russey, OL^	New England Patriots
Grant Stuard, LB	Indianapolis Colts
Nick Thurman, DE	Carolina Panthers
Clayton Tune, QB	Arizona Cardinals
Payton Turner, DE	New Orleans Saints
Greg Ward, WR^	Philadelphia Eagles

+ Indicates on Reserve or PUP ^ Denotes on Practice Squad

	NUMERICAL ROST	TER				I	LPHAI	BETICAI	LROSTER
NO	NAME	POS	No	o. Player	Pos.	Ht.	Wt.	Yr.	Hometown / Previous School
0	Joseph Manjack IV	WR	92	Ajijolaiya, Hakeem	DL	6-2	320	Jr.	Katy, Texas / Tompkins HS
0	Sedrick Williams	DL	10	<u> </u>	QB	5-11	208	So.	Carson, Calif. / Golden West College
1	Donovan Smith	QB	26		DB	6-3	195	So.	Galveston, Texas / Kilgore College
1	Alex Hogan	DB	48		LB	6-1	204	Fr.	Dallas, Texas / Parish Episcopal HS
2	Matthew Golden	WR	96		DL	6-2	240	R-Fr.	Spring, Texas / Spring HS
3	Lucas Coley	QB	70		0L	6-5	309	Sr.	Houston, Texas / Akron
3	Jalen Emery	DB	84		WR	5-9	188	Fr.	Missouri City, Texas / Fort Bend Marshall HS
4	Samuel Brown	WR	33	<u> </u>	DB	5-11	182	Fr.	Atlanta, Ga. / Centennial HS
5	Hasaan Hypolite	LB	99		DL	6-5	260	So.	Tyrone, Ga. / Virginia Tech
6	Noah Guzman	DB	98		DL	6-1	290	Fr.	Atlanta, Ga. / Newton HS
8	Malik Robinson	LB	65		OL DD	6-3	300	Fr.	Port Arthur, Texas / Port Arthur HS
9	Nelson Ceaser	DL	20	<u> </u>	DB	5-11	200	Sr.	Missouri City, Texas / Kilgore College
10	Ui Ale	QB	4	Brown, Samuel	WR	6-2	195	So.	Savannah, Ga / West Virginia
10	Chidozie Nwankwo	DL	82		TE	6-6	250	So.	Chicago, III. / Iowa Western CC
12	Stephon Johnson	WR	$\frac{34}{93}$		WR	5-10	165	R-Fr.	Cypress, Texas / Cypress Ranch HS
12	David Ugwoegbu	DL	20		DL	6-1	325	Sr.	Newberry, S.C. / Independence CC
13	Indiana Wijay Brandon Mack	QB			RB	5-10	210	So. R-Fr.	Houston, Texas / USC
13 14	Jonah Wilson	DL WR	$\frac{85}{9}$	Carnes, Dalton Ceaser, Nelson	WR DL	5-9 6-3	175 250	Jr.	College Station, Texas / College Station HS Missouri City, Texas / Ridge Point HS
			30						
15 15	Jake Sock Malik Fleming	QB DB	18	<u> </u>	LB WR	6-2 6-4	230 204	Sr. Jr.	Hampton, Ga. / Samford San Antonio, Texas / Wyoming
16	Jett Huff		_						
16	Brian George	QB DB	$\frac{3}{89}$	Coley, Lucas Compton, Logan	QB TE	6-1 6-4	218 245	So. Jr.	Converse, Texas / Arkansas Tomball, Texas / New Mexico Military
17	Mike O'Laughlin	TE	40		DL	6-3	235	So.	Stone Mountain, Ga. / Mississippi Gulf Coast CC
18	Joshua Cobbs	WR	91	11 7	DL	6-1	260	R-Fr.	Houston, Texas / Shadow Creek HS
18	Anthony Holmes Jr.	DL	66		OL OL	6-6	315	Jr.	Brandon, Miss. / ULM
19	Kelan Walker	RB	3	Emery, Jalen	DB	5-9	175	So.	Pearland, Texas / Shadow Creek HS
19	Caleb McMickle	QB	15		DB	5-8	179	Sr.	Valdosta, Ga. / East Carolina
19	Justice Ugo	DB	75		OL.	6-3	300	Sr.	Midlothian, Texas / Heritage HS
20	Antonio Brooks	DB	35		DB	5-9	175	R-Fr.	Spring, Texas / Spring HS
20	Brandon Campbell	RB	28		WR	5-10	190	Jr.	Long Island, N.Y. / American Heritage HS (Fla.)
21	Stacy Sneed	RB	36		LB	6-1	225	So.	Norcross, Ga. / Norcross HS
21	Juwon Gaston	DB	71		OL.	6-5	305	So.	Port Neches, Texas / Texas
22	Mikal Harrison-Pilot	WR	56		LS	6-3	225	So.	Corpus Christi, Texas / Veterans Memorial HS
22	Laine Wilkins	P	21		DB	6-0	196	Jr.	Montgomery, Ala. / Northeast Mississippi CC
23	Parker Jenkins	RB	57		LS	6-5	250	Sr.	Milwaukie, Ore. / College of the Siskiyous
23	Isaiah Hamilton	DB	16		DB	6-2	200	Sr.	Belle Glade, Fla. / Texas A&M
24	Tony Mathis Jr.	RB	$\frac{1}{2}$	Golden, Matthew	WR	6-0	190	So.	Houston, Texas / Klein Cain HS
24	A.J. Haulcy	DB	6		DB	5-10	205	Sr.	Whittier, Calif. / West Virginia
25	Jamal Morris	LB	_	Hamilton, Cooper	K	5-10	172	Jr.	Lubbock, Texas / Eastern New Mexico
26	Re'Shaun Sanford II	RB	23	· ' '	DB	6-1	175	Jr.	Houston, Texas / Texas Southern
26	Moses Alexander	DB	22		WR	5-11	195	Fr.	Temple, Texas / Temple HS
27	Mike Welch	DB	24	<u> </u>	DB	6-0	215	So.	Houston, Texas / New Mexico
28	Anthony Gangi	WR	87		TE	6-2	240	R-Fr.	Belton, Texas / Belton HS
29	Treylin Payne	LB	86	<u> </u>	TE	6-3	245	R-Fr.	Georgetown, Texas / Georgetown HS
30	Trimarcus Cheeks	LB	58	Hobdy-Lee, Shamar	0L	6-4	308	Jr.	Tampa, Fla. / FIU
31	Latrell McCutchin	DB	1	Hogan, Alex	DB	5-11	190	Sr.	Houston, Texas / Texas Tech
32	Aubrey Smith	LB	18		DL	6-2	295	R-Fr.	Houston, Texas / Westfield HS
33	Samuel Padgitt	WR	16		QB	5-8	190	R-Fr.	College Station, Texas / College Station HS
33	Johnsley Barbas	DB	59	<u> </u>	OL.	6-2	300	R-Fr.	Orange, Texas / West-Orange Stark HS
34	Dylan Caddle	WR	5	Hypolite, Hasaan	LB	5-11	215	Sr.	Fresno, Texas / Colorado
34	Jalyn Stanford	DB	23		RB	5-11	196	Fr.	Houston, Texas / Klein Forest HS
35	Maurice Reed	RB	72		0L	6-3	320	Sr.	Montgomery, Ala. / Texas A&M
35	Dorian Friend	DB	52		LS	6-1	226	Fr.	Sickles, Fla. / Sickles HS
36	Jalen Garner	LB	12		WR	6-0	182	So.	Houston, Texas / Oklahoma State
36	Sherman Smith	RB	50	<u>'</u>	0L	6-5	320	Jr.	Conroe, Texas / Texas
37	Chance Prosperie	WR	51		DL	6-0	250	Fr.	Houston, Texas / Stratford HS
37	Jamaal Shaw	DB	62		0L	6-4	305	R-Fr.	Lubbock, Texas / Frenship HS
38	Cooper Hamilton	K	42		K	5-10	185	Fr.	Lawton, Okla. / Lawton HS
38	Michael Patterson	DB	97		DL	6-6	310	So.	Lihue, Hawaii / Independence CC
39	Sergio Snider	RB	94	<u> </u>	DL	6-4	245	So.	Tyler, Texas / Tyler Legacy HS
39	Dante Wynn	DB	13		DL	6-3	246	Jr.	Montgomery, Ala. / Ole Miss
40	Steve Polk	RB	0	Manjack IV, Joseph	WR	6-3	202	So.	Tomball, Texas / USC
40	Torren Coppage-El	DL	41		K	6-0	190	Jr.	Dothan, Ala. / Alabama
41	Jack Martin	K	24	<u> </u>	RB	5-11	208	Jr.	Orlando, Fla. / West Virginia
			1 -						

NUMERICAL ROS	TER			ı	ALPHAI	BETICAL F	ROSTER
NAME	POS	No. Player	Pos.	Ht.	Wt.	Yr.	Hometown / Previous School
Chris Pearson	LB	31 McCutchin, Latrell	DB	6-1	185	Jr.	Austin, Texas / USC
Hunter Teichman	WR	47 McCutchin, Latreveon	LB	6-1	190	Fr.	Austin, Texas / LBJ Early College HS
Joseph Kim	K	19 McMickle, Caleb	QB	6-0	195	Fr.	Roswell, Ga. / Fellowship Christian School
Brandon Phan	P	25 Morris, Jamal	LB	6-2	225	Jr.	Houston, Texas / Oklahoma
Aaron Willis	LB	77 Ndukwe, David	0L	6-6	309	So.	Atlanta, Ga. / Western Kentucky
Nadame Tucker	DL	81 Nelson, CJ	WR	5-11	175	So.	North Richland Hills, Texas / Richland HS
Latreveon McCutchin	LB	10 Nwankwo, Chidozie	DL	5-11	295	Jr.	Richmond, Texas / Foster HS
Kamsi Arinze	LB	17 O'Laughlin, Mike	TE	6-5	250	Sr.	Chicago, III. / West Virginia
Tvler Johnson	OL	54 Okoye, Blake	LB	6-2	220	So.	Spring, Texas / Klein Collins HS
Hunter Jones	DL	33 Padgitt, Samuel	WR	6-2	197	Fr.	San Antonio, Texas / East Central HS
Quillan Jimenez	LS	38 Patterson, Michael	DB	5-10	160	Fr.	Missouri City, Texas / Fort Bend Marshall HS
Blake Okoye	LB	76 Paul, Patrick	0L	6-7	315	Jr.	Houston, Texas / Jersey Village HS
Cavan Tuley	DL	29 Payne, Treylin	LB	6-0	205	So.	San Antonio, Texas / Judson HS
Jacob Garza	LS	42 Pearson, Chris	LB	6-2	200	Fr.	Orange Beach, Ala. / Orange Beach HS
Gavin Gately	LS	44 Phan, Brandon	P	5-11	224	Fr.	Houston, Texas / Jersey Village HS
Shamar Hobdy-Lee	0L	37 Prosperie, Chance	WR	6-0	174	Fr.	Port Neches Grove, Texas / Port Neches Grove H
Demetrius Hunter	0L	40 Polk, Steve	RB	5-10	200	Fr.	Houston, Texas / Manvel HS
Karson Jones	OL OL	35 Reed, Maurice	RB	5-10	185	So.	Fayetteville, N.C. / Austin College
Cayden Bowie	OL OL	95 Robbins, Taleeq	DL	6-1	282	So.	Philadelphia, Pa. / Northeast Mississippi CC
Peyton Dunn	OL OL	8 Robinson, Malik	LB	6-0	230	Sr.	Snellville, Ga. / Fort Scott CC
Max Banes	OL OL	80 Runion, Jett	TE	6-4	227	Fr.	Aubrey, Texas / Aubrey HS
Jaylen Garth	OL OL	26 Sanford II, Re'Shaun	RB	5-9	175	Fr.	Harker Heights, Texas / Harker Heights HS
Tank Jenkins	OL OL	83 Sawyer, Peyton	WR	5-11	175	Sr.	League City, Texas / Clear Springs HS
Reuben Unije	OL OL	37 Shaw, Jamaal	DB	6-1	195	Fr.	Orange, Texas / Orange Stark HS
Jack Freeman	OL OL	79 Shaw, Tevin	OL.	6-4	310	R-Fr.	Houston, Texas / Manyel HS
Patrick Paul	OL OL	32 Smith, Aubrey	LB	6-0	224	So.	Atlanta, Ga. / Colorado
David Ndukwe	OL OL	1 Smith, Donovan	QB	6-5	241	Jr.	Las Vegas, Nev. / Texas Tech
Tevin Shaw	OL OL	36 Smith, Sherman	RB	5-8	200	So.	Katy, Texas / Katy Tompkins HS
Jett Runion	TE	21 Sneed, Stacy	RB	5-11	185	So.	Arlington, Texas / Mansfield Timberview HS
CJ Nelson	WR	39 Snider, Sergio	RB	5-8	184	Fr.	Arlington, Texas / Arlington Martin HS
Matt Byrnes	TE	15 Sock, Jake	QB	6-0	190	R-Fr.	Pearland, Texas / Pearland HS
Peyton Sawyer	WR	34 Stanford, Jalyn	DB	5-10	185	Fr.	Jenks, Okla. / Jenks HS
Ja'koby Banks	WR	90 Strong, Zykeius	DL	6-6	265	Jr.	Birmingham, Ala. / Hutchinson CC
Dalton Carnes	WR	42 Teichman, Hunter	WR	6-1	170	Fr.	Houston, Texas / Lutheran South Academy
Darson Herman	TE	45 Tucker, Nadame	DL	6-3	250	Jr.	New York, N.Y. / Hutchinson CC
Bryan Henry	TE	55 Tuley, Cavan	DL	6-2	230	R-Fr.	Tomball, Texas / Tomball HS
Ja'Ryan Wallace	WR	19 Ugo, Justice	DB	6-2	194	So.	Richmond, Texas / Blinn JC
Logan Compton	TE	12 Ugwoegbu, David	DL	6-4	250	Sr.	Katy, Texas / Oklahoma
Zykeius Strong	DL	74 Unije, Reuben	OL OL	6-5	310	Sr.	Bradenton, Fla. / Coahoma CC
Joshua Diaz	DL	19 Walker, Kelan	RB	5-11	228	Sr.	DeSoto, Texas / DeSoto HS
Hakeem Ajijolaiya	DL	88 Wallace, Ja'Ryan	WR	6-3	184	Fr.	Braswell, Texas / Braswell HS
Jamaree Caldwell	DL	27 Welch, Mike	DB	5-10	195	So.	Dickinson, Texas / Dickinson HS
Garfield Lawrence	DL	13 Wijay, Indiana	QB	6-5	195	Fr.	Pasadena, Calif. / Pasadena HS
Taleeg Robbins	DL	22 Wilkins, Laine	P QB	6-2	210	Jr.	Perth, Australia / ProKick Australia
Ivan Autenreith	DL	0 Williams, Sedrick	DL	6-1	285	Sr.	Houma, La. / Kilgore College
							Richmond, Va. / Tennessee
							Houston, Texas / Dekaney HS
							Nashville, Tenn. / Ensworth HS
Amipeleasi Langi Jr. Justin Benton Justin Beadles		DL DL DL	DL 14 Wilson, Jonah	DL 14 Wilson, Jonah WR	DL 14 Wilson, Jonah WR 6-1	DL 14 Wilson, Jonah WR 6-1 192	DL 14 Wilson, Jonah WR 6-1 192 Fr.

# **PRONUNCIATION GUIDE**

Hakeem AJIJOLAIYAAh-jij-o-laya	Hasaan HYPOLITEHip-oh-lite	CAVAN TULEYcavin T00-lee
UI ALEoo-ee ah-lay	AMIPELEASI LANGIAH-mee-PAY-lee-AH-see long-ee	Justice UGOoo-GO
Ivan AUTENREITHHonor-eeth	LATREVEON McCutchinluh-TRAY-vee-on	David UGWOEGBUoo-GWAY-boo
Johnsley BARBASbar-bus	David NDUKWEen-D00-kway	Reuben UNIJEyou-NEE-jay
Cayden BOWIEboo-EE	CHIDOZIE NWANKWO Chi-Doz-ee wahn-kwuh	KELAN WalkerKe-lin
TRIMARCUS CheeksTRI-marcus	Blake OKOYEoh-KOY-yay	
Lucas COLEYCO-lee	Mike O'LAUGHLINo-loff-lin	Lihue, Hawaiilee-hoo-ay
Anthony GANGIGAN-gee	TALEEQ Robbinstah-LEEK	
JUWON Gastonju-won	Jett RUNIONrun-yun	
A.J. HAULCY HALL-see	RE'SHAUN Sanford IIRAY-shawn	
MIKAL Harrison-Pilotmuh-KALE	ZYKEIUS Strongzy-KEY-us	
SHAMAR HOBDY-DEE Shuh-mar hobdee-LEE	NADAME Tuckernah-DAME	

# **DEPTH CHART**

0F	FE	NS	E
----	----	----	---

Pos. WR	<b>No.</b> 2 83	<b>Name</b> Matthew Golden Peyton Sawyer	<b>Ht.</b> 6-0 5-11	<b>Wt.</b> 190 175	<b>Yr.</b> So. Sr.	<b>Major</b> Pre-Business Retail & Consumer Science
LT	76	Patrick Paul	6-7	315	Jr.	Human Resource Development
	77	David Ndukwe	6-6	309	So.	Hotel & Restaurant Mgt
LG	50	Tyler Johnson	6-5	320	Jr.	Integrated Studies
	70	Max Banes	6-5	309	Sr.	Technology
C	75	Jack Freeman	6-3	300	Sr.	Sociology
	59	Demetrius Hunter	6-2	300	R-Fr.	Exploratory Studies
RG	72	Tank Jenkins	6-3	320	Sr.	Sociology
	66	Peyton Dunn	6-6	315	Jr.	Kinesiology-Sports Admin.
RT	74	Reuben Unije	6-5	310	Sr.	Retail & Consumer Science
	58	Shamar Hobdy-Lee	6-4	308	Jr.	Global Retailing
WR	0	Joseph Manjack IV	6-3	202	So.	Psychology
	85	Dalton Carnes	5-9	175	R-Fr.	Pre-Business
TE	82	Matt Byrnes	6-6	250	So.	Psychology
	17	Mike O'Laughlin	6-5	250	Sr.	Psychology
QB	1	Donovan Smith	6-5	241	Jr.	Communication Studies
	10	Ui Ale	5-11	208	So.	History
RB	23	Parker Jenkins	5-11	196	Fr.	Kinesiology-Sports Admin.
	24	Tony Mathis Jr.	5-11	208	Jr.	Communication
WR	4	Samuel Brown	6-2	195	So.	Psychology
	12	Stephon Johnson	6-0	182	So.	Kinesiology-Exercise Science

# **DEFENSE**

Pos. END	<b>No.</b> 9 90	<b>Name</b> Nelson Ceaser Zykeius Strong	<b>Ht.</b> 6-3 6-6	<b>Wt.</b> 250 265	<b>Yr.</b> Jr. Jr.	<b>Major</b> Kinesiology-Sports Admin. Retail & Consumer Science
DT	93	Jamaree Caldwell	6-1	325	Sr.	Pre-Sociology
	18	Anthony Holmes Jr.	6-2	295	R-Fr.	Kinesiology-Exercise Science
NG	10 92	Chidozie Nwankwo Hakeem Ajijolaiya	5-11 6-2	295 320	Jr. Jr.	Communication-Interpersonal Supply Chain & Logistics Tech.
DE	12	David Ugwoegbu	6-4	250	Sr.	Communication
	45	Nadame Tucker	6-3	250	Jr.	Liberal Studies
WILL	8	Malik Robinson	6-0	230	Sr.	Integrated Studies
	29	Treylin Payne	6-0	205	So.	Economics
MIKE	25	Jamal Morris	6-2	225	Jr.	Integrated Studies
	30	Trimarcus Cheeks	6-2	230	Sr.	Integrated Studies
NB	15	Malik Fleming	5-8	179	Sr.	Exploratory Studies
	35	Dorian Friend	5-9	175	R-Fr.	Exploratory Studies
СВ	26	Moses Alexander	6-3	195	So.	Liberal Studies
	16	Brian George	6-2	200	Sr.	Kinesiology-Sports Admin.
FS	24	A.J. Haulcy	6-0	215	So.	Communication Studies
	21	Juwon Gaston	6-0	196	Jr.	Integrated Studies
BS	20	Antonio Brooks	5-11	200	Sr.	Retail & Consumer Science
	5	Hasaan Hypolite	5-11	215	Sr.	Health
СВ	23	Isaiah Hamilton	6-1	175	Jr.	Integrated Studies
	1	Alex Hogan	5-11	190	Sr.	Retail & Consumer Science

# **SPECIALISTS**

Pos. K	<b>No.</b> 41 38	<b>Name</b> Jack Martin Cooper Hamilton	<b>Ht.</b> 6-0 5-10	<b>Wt.</b> 190 172	<b>Yr.</b> Jr. Jr.	<b>Major</b> Management & Leadership Integrated Studies
P	22	Laine Wilkins	6-2	210	Jr.	Kinesiology-Sports Admin.
	41	Jack Martin	6-0	190	Jr.	Management & Leadership
KOS	41	Jack Martin	6-0	190	Jr.	Management & Leadership
	38	Cooper Hamilton	5-10	172	Jr.	Integrated Studies

Pos. KR	<b>No.</b> 2 23	<b>Name</b> Matthew Golden Parker Jenkins	<b>Ht.</b> 6-0 5-11	<b>Wt.</b> 190 196	<b>Yr.</b> So. Fr.	<b>Major</b> Pre-Business Kinesiology-Sports Admin.
PR	15	Malik Fleming	5-8	179	Sr.	Exploratory Studies
	83	Peyton Sawyer	5-11	175	Sr.	Retail & Consumer Science
LS	56	Jacob Garza	6-3	225	So.	Psychology
	57	Gavin Gately	6-5	250	Sr. C	ommunication-Interpersonal
Н	22	Laine Wilkins	6-2	210	Jr.	Kinesiology-Sports Admin.

### DANA HOLGORSEN FILE

Hometown	Mount Pleasant, Iowa
Children	Logan, McClayne, Karlyn
High School	Mount Pleasant Community High School, 1989
College	lowa Wesleyan, 1993

### COACHING HISTORY

Year	School	Position
2019-	Houston	Head Coach
2011-18	West Virginia	Head Coach
2010	Oklahoma State	Off. Coordinator/QBs
2008-09	Houston	Off. Coordinator/QB
2005-07	Texas Tech	Co-OC/Inside WRs
2004-07	Texas Tech	Inside WRs
1999	Wingate	Quarterbacks/Wide Receivers
1996-98	Mississippi College	Quarterbacks/Wide Receivers/ST
1993-95	Valdosta State	Quarterbacks/Wide Receivers/ST

# **RECORD AGAINST OPPONENTS**

Opponent	W	ı.	PCT.
Alabama	0	1	.000
Arizona State		0	1.000
Auburn	1	0	1.000
Baylor	5	2	.714
Bowling Green	1	0	1.000
BYU	1	1	.500
Cincinnati	1	3	.333
Clemson		0	1.000
Delaware State	1	0	1.000
ECU	3	0	
		0	1.000
Georgia Southern	1	0	1.000
Georgia State	1		1.000
Grambling	1	0	1.000
Hawaii	0	1	.000
lowa State	5	2	.714
James Madison	1	0	1.000
Kansas	6		.750
Kansas State	3	4	.429
Liberty	1	0	1.000
Louisiana	1	0	1.000
Louisville	0	1	.000
LSU	0	1	.000
Marshall	2	0	1.000
Maryland	4	1	.800
Memphis	2	2	.500
Miami (Fla.)	0	1	.000
Missouri	1	0	1.000
Navy	3	1	.750
Norfolk State	<u>,</u> 1	0	1.000
North Texas	1	0	1.000
	0		
Oklahoma		7	.000
Oklahoma State	2	5	.286
Pittsburgh	1	0	1.000
Prairie View A&M	1	0	1.000
Rice	2	1	.667
Rutgers		0	1.000
Sam Houston		0	1.000
SMU			.333
Syracuse	0	3	.000
TCU	3	5	.375
Temple		0	1.000
Tennessee		0	1.000
Texas	4	3	.571
Texas A&M	0	1	.000
Texas Tech	5	5	.500
Towson	1	0	1.000
Tulane	2	2	.500
Tulsa	2	1	.667
UCF	0	2	.000
UConn	3	0	1.000
USF	4	0	1.000
UTSA	2	0	1.000
Utah	0	1	.000
Virginia Tech	0	1	.000
Washington State	0	1	.000
William & Mary	1	0	.000
Youngstown State	2	0	1.000




# HEAD COACH DANA HOLGORSEN

# FIFTH SEASON AT HOUSTON (29-23) | 12TH SEASON OVERALL (90-64)

- Named head coach at Houston on Jan. 1, 2019, after eight seasons at West Virginia.
- Has tutored 23 All-Americans, 11 national award winners and 14 national award finalists. In four NFL Drafts since taking the helm at Houston, 11 Cougar players have been selected including five in the top three rounds.
- Houston has won 20 games over its last two seasons (2021-22) marking the
  program's third highest total in a two-year span. The run has featured back-to-back
  bowl victories (2021 Birmingham Bowl; 2022 Independence Bowl) for the first time
  since 2014-15. With a win in the Independence Bowl on Dec. 23, 2022, Holgorsen
  became the first Houston Head Coach since Bill Yeoman to register multiple bowl
  victories.
- Houston went 13-3 over its final 16 American Athletic Conference contests (2021-22). The Cougars won a national-best 10 road contests between 2021-22 including six consecutive matchups from Oct. 1, 2021-Oct. 22, 2022, which ranked as the nation's second longest streak in that timeframe.
- Since Holgorsen's arrival in 2019, Houston is the only program nationally to boast a punt return touchdown and kickoff return touchdown in four consecutive seasons
- Guided Houston to an 8-5 record and Independence Bowl victory in 2022. The Cougars won six of their final eight games while ranking eighth in the conference (314.0), 10th in purt returns (15.0 per return), 11th in team tackles for loss (7.2 per game), 12th in passing efficiency (158.38) and 16th in scoring offense (36.1).
- As part of his commitment to the future of Houston Football, Holgorsen pledged \$1 million towards University of Houston's "Houston Rise" campaign towards the development of the program's state-of-the-art Football Operations Center (FOC).
- Under his leadership in 2021, the Cougars won 12-plus games for just the third time in program history. Houston won 11 consecutive games, its longest stretch since 2011, en route to an appearance in The American Football Championship.
- In the 2021 Birmingham Bowl, Houston knocked off Auburn to clinch the program's first bowl victory since 2015.
- Houston was one of six teams nationally to rank in the top 20 in both points per game (35.9) and opponent points per game (20.4).
- For the second time in his coaching career, Holgorsen tutored a Paul Hornung Award winner as consensus All-American Marcus Jones captured the award in 2021.
- Closed his tenure at West Virginia as the second-winningest coach in Mountaineer history with an eight-year record of 61-41. His 61 wins trailed only College Football Hall of Famer Don Nehlen for most wins in West Virginia history.
- Led the Mountaineers to bowl games in seven of his eight seasons including his final five seasons. His first season at West Virginia ended with a 70-33 rout of Clemson in the Orange Bowl.
- West Virginia had 10 NFL draft picks in first three rounds in his final seven years, the second most in Big 12, including at least one Top-15 draft pick in four of his final seven years. In all, he had four NFL Top-15 draft picks during a seven-year stretch, the most in the Big 12, and 20 players drafted in seven years at WVU, tied for second-most in the Big 12 during that span.
- An offensive genius, his passing offenses and total offensive output have ranked in the Top 10 nationally all but four years during the 14-year span since he became offensive coordinator at Texas Tech in 2005.
- He's had eight guarterbacks pass for 4,000 or more yards and 10 throw for 30 or

- more touchdowns in a season  $\,$  with 20 receivers finishing with 1,000 or more yards in a season, including 11 finish with 90 or more receptions and  $\,$  16 finish with double figure TD receptions in a season.
- He is the only coach in West Virginia history to have coached a team with at least 450 rushing yards in a game (Oklahoma, 2012) and at least 450 yards passing in a game (six times).
- He had 10 wins over Top 25 opponents in his eight-year tenure at WVU.
- · West Virginia was ranked in both major polls at least one week in seven of his eight years including the entire 2018 season with several weeks inside the top 10.
- In 2018, Holgorsen led a West Virginia team that was ranked every week during the season and finished the regular season with a No. 15/16 ranking in both major polls.
- Under his leadership, quarterback Will Grier finished No. 4 in the Heisman Trophy race and was a finalist for the Maxwell lAward, The Johnny Unitas Golden Arm Award, the Senior CLASS Award and the Manning Award. Grier was ranked in the top 10 nationally in 11 offensive categories and seven categories in the top five.
- Outside of football, Holgorsen served as the chair of the WVU Medicine Children's capital campaign, raising \$60 million to build a new home for pediatric and maternal services.
- In 2016, the AFCA District 4 Regional Coach of the Year and Paul "Bear" Bryant Coach of the Year finalist led the Mountaineers to a 10-3 overall mark and 7-2 record in the Big 12.
- His 2016 team achieved the ninth 10-win season in school history, becoming one of six WVU teams to do it in the regular season. Holgorsen is one of three WVU coaches, along with Nehlen and Rich Rodriguez, to post multiple 10-win seasons.
- In 2012, Holgorsen led WVU into its first year of competition in the Big 12 Conference, quiding West Virginia to a 7-6 overall record and an appearance in the New Era Pinstripe Bowl. Five Mountaineers earned 25 All-America honors and three were drafted in the top three rounds of the NFL draft.
- Holgorsen had a successful first season at WVU in 2011, coaching the Mountaineers to a 10-3 record, the Big East championship and a 70-33 Orange Bowl rout of Clemson.
   The victory was WVU's third Bowl Championship Series championship in school history and earned Holgorsen the First-Year Coach of the Year award by the Football Writers Association of America.
- Before West Virginia, Holgorsen spent the 2010 season as offensive coordinator at Oklahoma State. He was a finalist for the 2010 Broyles Award, given to the nation's top assistant, and also named the Rivals.com Offensive Coordinator of the Year.
- During his two-year tenure with Houston, his offenses put up explosive numbers, accounting for 563 yards of total offense per game, passing for 433.7 yards per game and totaling more than 42.2 points per game. His offense ranked No. 3 in total offense in 2008 and No. 1 in 2009. His ounterback, Case Keenum, Jeth en action intolal offense in 2008 and 2009, totaling 403.2 yards per game as a sophomore and 416.4 yards his junior season. He also ranked among the Top 10 nationally in pass efficiency both years.
- Holgorsen was a member of the coaching staff at Texas Tech from 2000-07, serving as the inside receivers coach from 2000-04, before being elevated to co-offensive coordinator in 2005 and offensive coordinator in 2006-07.
- Holgorsen also spent time at Valdosta State (1993-95) as the quarterbacks, receivers and special teams coach, Mississippi College (1996-98) as the quarterbacks, receivers and special teams coach and at Wingate (1999) as the quarterbacks and

HOLGORSEN YEAR-BY-YEAR RECORD								
Year	School	Overall	Home	Away	Neutral	Conf.	Finish	Bowl
2011	West Virginia	10-3	5-2	4-1	1-0	5-2	T-1st - Co-Big East Champi	on Orange
2012	West Virginia	7-6	4-3	2-2	1-1	4-5	T-5th	Pinstripe
2013	West Virginia	4-8	3-3	1-5	0-0	2-7	7th	
2014	West Virginia	7-6	3-3	4-1	0-2	5-4	T-4th	Liberty
2015	West Virginia	8-5	6-1	1-4	1-0	4-5	T-5th	Cactus
2016	West Virginia	10-3	6-1	4-1	0-1	7-2	T-2nd	Russell Athletic
2017	West Virginia	7-6	4-2	3-2	0-2	5-4	T-4th	Heart of Dallas
2018	West Virginia	8-4	5-1	2-2	1-1	6-3	T-3rd	Camping World
2019	Houston	4-8	1-4	3-3	0-1	2-6	T-5th - West Div.	
2020	Houston	3-5	2-2	1-2	0-1	3-4	6th	New Mexico
2021	Houston	12-2	5-0	6-0	1-2	8-0	2nd	Birmingham
2022	Houston	8-5	3-3	4-2	1-0	5-3	T-4th	Independence Bowl
2023	Houston	2-3	2-1	0-2		0-2		
TOTAL	12th season	90-64	49-26	35-27	6-11	56-47	1 Conf. Championship	10 Bowls



# TDECU STADIUM

#### BERT F. WINSTON BAND COMPLEX

A 39,089-square foot building on the east end of TDECU Stadium housing the Spirit of Houston Band Recital Halls and classroom spaces, Coach Bill Yeoman Hall and the UH Athletics Ticket Office.

#### COACH BILL YEOMAN HALL

A 2,000-square foot tribute area to University of Houston history located on the northeast corner of TDECU Stadium. Serves as a gameday club for ticket holders in section 129 and north side loge boxes.

#### DORIS NANTZ PRESS BOX

The Doris Nantz Press Box contains seats for 70 working media along with a press dining area and a wired photographer work room.

#### FIELD SURFAC

The synthetic surface installed at TDECU Stadium is the SS-M manufactured by UBU. SS-M, a Speed Series product, is a slit-film turf blade with a sand/rubber combination for infill. It is the same surface installed at the Houston Football practice facility. The turf is designed to host a multitude of events, including but not limited to, high school football games, band practice, specific UH intramural events, etc.

#### **LEGENDS PLAZA**

A plaza area recognizing the proud tradition of Houston Football at the northeast corner of TDECU Stadium.

#### LOCKER ROOM (HOME)

State-of-the-art 5,000-square foot home locker room located at the southeast corner of TDECU Stadium. Views exclusive to the club area give those fans an opportunity to watch team members travel from the locker room to the field level.

#### LOCKER ROOM (VISITOR)

Located at the west end of the stadium with a field entrance in the northwest corner of TDECU Stadium. Multi-functional locker room can be split and serve two separate teams simultaneously.

#### ORIENTATION OF STADIUM

East-to-west giving fans and television audiences a spectacular view of the downtown Houston skyline while also keeping in line with the University's grid system and creating more efficient parking. Sun and shade studies were also conducted to improve the best level of comfort for Houston fans and not affect student-athletes.

#### PARTY PATIO

Four (4) open-air lower bowl party decks with 24 armchairs (20 inches wide). Both the east and west lower bowl end zones contain a party deck with two located on the north lower bowl sideline.

#### PREMIUM SEATING

Consists of 5,000 of the 40,000 seats in the TDECU Stadium.

Club Area - The stylish club area is the ultimate Houston Football experience. With 12,400 square feet of multi-purpose club area overlooking the field of play, fans with access to the club area enjoy upscale food and drinks while receiving first-class hospitality on game days. The climate-controlled area also feature high-definition televisions and private restrooms. The area is also available to host special events, meetings and classes.

Suites - Spanning from end zone to end zone on the south side of TDECU Stadium with a view of downtown Houston, 26 premium suites each containing 12 outside padded arm chairs, four inside bar stools and entertainment area. Houston fans enjoy comfort and style in these 325-square foot suites with individual upscale service and amenities.

Loge Boxes - 42 loge boxes each containing four seats and high-definition monitors located throughout the stadium.

Club Seats - 766 armchair style padded club seats that are 22 inches wide and located in the lower bowl of TDECU Stadium.

Additional Premium Seating - 2,778 armchair seats that are 20 inches wide and 1,210 benches with backs with the majority located in the lower bowl of TDECU Stadium.

## SUITE DECKS

Two (2) open-air party suites located on the suite level positioned at each end (east and west end) of the suites. Each open-air suite contains 60 padded armchairs (21 inches wide).

#### TICKET OFFIC

The University of Houston Athletics Ticket Office is located on the northeast corner of TDECU Stadium facing Cullen Blvd. The facility has eight exterior ticket-selling windows along with two interior windows in the ticket office lobby in close proximity to the stadium parking garage.

#### VIDEO BOARD

State-of-the-art HD-video board located on the west end of TDECU Stadium. Sized at 2,584 square feet (38 feet high, 68 feet wide), the board was designed by Panasonic using Nichia technology.

# **QUICK FACTS**

First Game	Aug. 29, 2014 vs. UTSA
Playing Surface	Synthetic Turf
Groundbreaking	Feb. 8, 2013
<b>Naming Rights Announcer</b>	<b>nent</b> July 8, 2014
Capacity	40,000
Suites	26
Loge Boxes	42
Architects	Page and DLR Group
Construction Company	Manhattan
Construction Cost	\$125 million
Record at TDECU Stadium	40-16 (.714)
Largest Win	70-14 vs. Texas Southern (9/22/18)

Address: 3874 HOLMAN • HOUSTON, TX • 77004

# THE LAST TIME

# INDIVIDUAL

#### Rushed for 100 yards

UH: 105, Parker Jenkins, vs. Sam Houston, 9/23/23 Opp.: 111, Cam'Ron Valdez; 101, Tahj Brooks, at Texas Tech, 9/30/23

### Rushed for 200 yards

UH: 210, Charles Sims vs. North Texas, 10/6/12 Opp.: 210, Ryquell Armstead, Temple, 11/10/18

#### Passed for 300 yards

UH: 336, Donovan Smith, at Texas Tech, 9/30/23 Opp.: 315, Braylon Braxton, Tulsa, 11/26/22

#### Passed for 400 yards

UH: 435, Clayton Tune, at ECU, 11/19/22 Opp.: 486, E.J. Warner, Temple, 11/12/22

#### Passed for 500 yards or more

UH: 527, Clayton Tune, at SMU, 11/5/22 Opp.: 605, Alan Bowman, Texas Tech, 9/15/18

#### Had 100 yards receiving

UH: 113, Samuel Brown, at Texas Tech, 9/30/23 Opp.: 123, Joshua Cephus, UTSA, 9/2/23

#### Had 200 yards receiving

UH: 211, Marquez Stevenson vs. SMU, 10/24/19

#### Returned a punt for a touchdown

UH: Nathaniel Dell, vs. Tulsa, 11/26/22 (68 yards) Opp.: Dez Bryant, Oklahoma State, 9/12/09 (82 yards)

#### Returned a kickoff for a touchdown

UH: Matthew Golden, TCU, 9/16/23 (98 yards) Opp.: Brian Battie, USF, 11/6/21 (100 yards)

#### Returned an interception for a touchdown

UH: Jayce Rogers, at Texas Tech, 9/10/22 (54 yards) Opp.: Malik Dixon, at UConn, 11/27/21 (37 yards)

#### Returned a fumble for a touchdown

UH: Nelson Ceaser, Rice, 9/24/22 (11 yards) Opp.: Jianni Woodson-Brooks, at Navy, 10/22/22 (5 yards)

### Returned a blocked field goal for a TD

UH: Alexander Myres vs. Fresno State, 12/24/17 (94 yards) Opp.: Alex Lyons, Rice, 9/21/13 (62 yards)

#### Returned a missed field goal for a TD

UH: Brandon Wilson vs. Oklahoma, 9/3/16 (100 yards) Opp.: Never

#### Returned a blocked punt for a touchdown

UH: Cole McGowan, Memphis, 11/16/19 (0 yards) Opp.: Loic Fouonji, Texas Tech, 9/30/23 (7 yards)

#### Rushed for three touchdowns

UH: 3, Parker Jenkins, vs. Sam Houston, 9/23/23 Opp. 3, Desmond Ridder, Cincinnati, 11/7/20

# Threw three touchdown passes

UH: 4, Donovan Smith, at Texas Tech, 9/30/23 Opp.: 3, Braylon Braxton, Tulsa, 11/26/22

#### Caught three touchdown passes

UH: 3, Nathaniel Dell vs. SMU, 10/30/21 Opp.: 3, Ben Redding, at SMU, 11/5/22

#### Kicked three field goals

UH: 3, Kyle Ramsey, vs. Tulsa, 11/26/22 Opp. 3, Kenneth Almendares, Louisiana, 12/23/22

### Had a 70-yard run from scrimmage

UH: 97, Ta'Zhawn Henry, at USF, 11/6/21 Opp.: 79, Jerome Ford, at Cincinnati, 12/4/21

#### Had a 70-yard pass completion

UH: 96, Clayton Tune to Marguez Stevenson vs. SMU, 10/24/19 Opp.: 75, Chevan Cordeiro to Calvin Turner, Hawaii, 12/24/20

#### Had 50-yard field goal

UH: 52, Dalton Witherspoon, vs. Auburn, 12/28/21 Opp: 52, Jake Verity, ECU, 11/4/17

# TEAM

#### Rushed for 300 yards

UH: 319, vs. USF, 11/14/20 Opp: 342, Cincinnati, 11/7/20

#### Rushed for 400 yards

UH: 496, vs. Louisville, 9/28/85 Opp: 447, Navy, 11/30/19

Had two 100-yard rushers UH: Ta'Zhawn Henry (130) & Alton McCaskill (125), at USF, 11/6/21 Opp: Cam'Ron Valdez (11) & Tahi Brooks (101), at Texas Tech, 9/30/23

#### Passed for 300 yards

UH: 336, at Texas Tech, 9/30/23 Opp: 316, Tulsa, 11/26/22

#### Passed for 400 yards

UH: 435, at ECU, 11/19/22 Opp.: 486, Temple, 11/12/22

#### Passed for 500 yards

UH: 528, at SMU, 11/5/22 Opp: 605, Texas Tech, 9/15/18

#### Gained 500 yards of total offense

UH: 538, vs. Sam Houston, 9/23/23 Opp.: 564, TCU, 9/16/23

#### Gained 600 yards of total offense

UH: 710, at SMU, 11/5/22 Opp.: 642, at SMU, 11/5/22

#### Recorded 30 first downs

UH: 34, at SMU, 11/5/22 Opp.: 35, TCU, 9/16/23

#### Scored 50 points

UH: 63, at SMU, 11/5/22 Opp.: 77, at SMU, 11/5/22

#### Scored a safety

UH: at USF, 11/6/21 Opp.: UCF, 11/2/19

### Posted a shutout

UH: 45-0 vs. Grambling, 9/18/21 Opp.: 48-0, Texas, 9/23/00

#### Held under 100 vards rushing UH: 41, TCU, 9/16/23

Opp: 52, vs. Sam Houston, 9/23/23

Held under 100 yards passing UH: 85, at Army West Point, 12/22/18 Opp: 98, Navy, 9/25/21

# Held under 200 total yards

UH.: 195, Louisville, 11/16/13 Opp: 126 vs. Sam Houston, 9/23/23

# Blocked a punt

UH: Memphis, 11/19/21 Opp: Texas Tech, 9/30/23

#### Blocked a field goal

UH: at Navy, 10/22/22 Opp: Tulsa, 11/22/14

#### Recovered an onside kick

UH: Kyle Ramsey + Garrison Vaughn, at SMU, 11/5/22 Opp: Jake Oldroyd + Talmage Gunther, BYU, 10/16/20

## Blocked an extra point attempt

UH: vs. SMU, 10/30/21 Opp.: Temple, 11/13/21

Had no turnovers UH: at Texas Tech, 9/30/23 Opp.: at Texas Tech, 9/30/23



# 2023-24 Houston Football Game Results All games

Page 1/1 as of Oct 09, 2023

# **Team Results**

	Date	Opponent		Score	Overall	Conf	Time	Attend
	09/02/2023	UTSA	W	17-14	1-0	0-0	3:30	37862
	09/09/2023	at Rice	Lot2	41-43	1-1	0-0	3:58	23425
*	09/16/2023	TCU	L	13-36	1-2	0-1	3:30	36049
	09/23/2023	Sam Houston	W	38-7	2-2	0-1	3:21	35044
*	09/30/2023	at Texas Tech	L	28-49	2-3	0-2	2:12	53308



# 2023-24 Houston Football Overall Team Statistics All games

# **Team Statistics**

	UH	OPP
Scoring	137	149
Points per game	27.4	29.8
Points Off Turnovers	14	10
First Downs	111	110
Rushing	40	49
Passing	63	55
Penalty	8	6
Rushing Yardage	665	818
Yards gained rushing	774	911
Yards lost rushing	109	93
Rushing attempts	174	179
Average per rush	3.8	4.6
Average per game	133.0	163.6
TDs Rushing	7	10
Passing Yardage	1405	1211
Comp-Att-Int	125-196-3	99-160-6
Average per pass	7.2	7.6
Average per catch	11.2	12.2
Average per game	281.0	242.2
TDs Passing	10	8
Total offense	2070	2029
Total plays	370	339
Average per play	5.6	6.0
Average per game	414.0	405.8
Kick returns: #-Yards	13-279	11-257
Punt returns: #-Yards	8-65	3-7
Int returns: #-Yards	6-72	3-1
Kick return average	21.5	23.4
Punt return average	8.1	2.3
Int return average	12.0	0.3
Fumbles-Lost	3-0	5-3
Penalties-Yards	31-271	29-265
Average per game	54.2	53.0
Punts-Yards	18-780	22-910
Average per punt	43.3	41.4
Net punt average	41.7	34.8
Kickoffs-Yards	23-1445	28-1601
Average per kick	62.8	57.2
Net kick average	38.2	36.0
Time of possession / game	30:54	29:06
3rd-down conversion	35/76	27/66
3rd-down pct	46%	41%
4rd-down conversion	2/12	7/8





# 2023-24 Houston Football Overall Team Statistics All games

Page 2/2 **as of Oct 09, 2023** 

	UH	OPP
4rd-down pct	17%	88%
Sacks by-Yards	9-47	13-79
Misc Yards	0	0
Touchdowns scored	18	20
Field goals - attempts	4-8	3-6
On-Side kicks	0-0	0-0
Red-zone scores	(16-22) 73%	(14-17) 82%
Red-zone touchdowns	(14-22) 64%	(13-17) 76%
PAT-attempts	(17-17) 100%	(18-19) 95%
2-point conversion-attempts	(0-1) 0%	(1-1) 100%
Attendance	108955	76733
Games / Avg per game	3/36318	2/38367
Neutral site games	-	0/0

# **Score by Periods**

Team	1st	2nd	3rd	4th	ОТ	тот
Houston	34	48	14	28	13	137
Opponents	56	41	16	21	15	149





# 2023-24 Houston Football Individual Statistics All games

Rushing

Player	gp	att	gain	loss	net	avg	td	lg	avg/g
Parker Jenkins	5	41	224	6	218	5.3	3	31	43.6
Donovan Smith	5	55	248	85	163	3.0	3	22	32.6
Stacy Sneed	5	30	134	6	128	4.3	1	20	25.6
Tony Mathis Jr.	3	23	113	2	111	4.8	0	23	37.0
Brandon Campbell	4	18	46	0	46	2.6	0	11	11.5
Ui Ale	1	2	9	2	7	3.5	0	9	7.0
Joseph Manjack IV	5	1	0	1	-1	-1.0	0	0	-0.2
Team	5	4	0	7	-7	-1.8	0	0	-1.4
Total	5	174	774	109	665	3.8	7	31	133.0
Opponents	5	179	911	93	818	4.6	10	54	163.6

# **Passing**

Player	gp	effic	comp-att-int	pct	yds	td	lg	avg/g
Donovan Smith	5	135.9	124-192-3	64.6	1347	9	53	269.4
Ui Ale	1	458.6	1-2-0	50.0	58	1	58	58.0
Joseph Manjack IV	5	0.0	0-1-0	0.0	0	0	0	0.0
Team	5	0.0	0-1-0	0.0	0	0	0	0.0
Total	5	137.8	125-196-3	63.8	1405	10	58	281.0
Opponents	5	134.5	99-160-6	61.9	1211	8	35	242.2

# Receiving

Player	gp	no.	yds	avg	td	lg	avg/g
Samuel Brown	5	34	518	15.2	1	53	103.6
Joseph Manjack IV	5	25	292	11.7	2	49	58.4
Matthew Golden	5	24	261	10.9	4	39	52.2
Stacy Sneed	5	9	76	8.4	1	58	15.2
Stephon Johnson Jr.	5	8	62	7.8	0	34	12.4
Dalton Carnes	5	5	58	11.6	1	41	11.6
Mike O'Laughlin	5	4	26	6.5	0	9	5.2
Joshua Cobbs	4	4	38	9.5	0	17	9.5
Tony Mathis Jr.	3	3	22	7.3	0	20	7.3
Matt Byrnes	5	3	24	8.0	0	18	4.8
Parker Jenkins	5	3	18	6.0	0	12	3.6
Peyton Sawyer	5	1	1	1.0	0	1	0.2
Brandon Campbell	4	1	3	3.0	0	3	0.8
Bryan Henry	5	1	6	6.0	1	6	1.2
Total	5	125	1405	11.2	10	58	281.0
Opponents	5	99	1211	12.2	8	35	242.2

# **Punt Returns**

Player	no.	yds	avg	td	lg
Malik Fleming	7	65	9.3	0	48
Peyton Sawyer	1	0	0.0	0	0
Total	8	65	8.1	0	48
Opponents	3	7	2.3	1	7

# Interceptions

Player	no.	yds	avg	td	lg
Malik Fleming	3	54	18.0	0	35
Isaiah Hamilton	2	18	9.0	0	18
Treylin Payne	1	0	0.0	0	0
Total	6	72	12.0	0	35
Opponents	3	1	0.3	0	1

# **Kick Returns**

Player	no.	yds	avg	td	lg
Parker Jenkins	7	125	17.9	0	47
Matthew Golden	3	132	44.0	1	98
Peyton Sawyer	2	22	11.0	0	14
Aaron Willis	1	0	0.0	0	1
Total	13	279	21.5	1	98
Opponents	11	257	23.4	1	100

# **Fumble Returns**

Player	no.	yds	avg	td	lg
Hakeem Ajijolaiya	1	0	0.0	0	0
Malik Robinson	1	0	0.0	0	0
Jamal Morris	1	0	0.0	0	0
Total	3	0	0.0	0	0
Opponents	0	0	0.0	0	0





# 2023-24 Houston Football Individual Statistics All games

Page 2/3 as of Oct 09, 2023

# Scoring

				PAT					
Player	td	fg	kick	rush	rcv	pass	dxp	saf	pts
Matthew Golden	5	-	-	-	-	-	-	-	30
Jack Martin	-	4-8	17-17	-	-	-	-	-	29
Donovan Smith	3	-	-	-	-	-	-	-	18
Parker Jenkins	3	-	-	-	-	-	-	-	18
Stacy Sneed	2	-	-	-	-	-	-	-	12
Joseph Manjack IV	2	-	-	-	-	-	-	-	12
Samuel Brown	1	-	-	-	-	-	-	-	6
Bryan Henry	1	-	-	-	-	-	-	-	6
Dalton Carnes	1	-	-	-	-	-	-	-	6
Total	18	4-8	17-17	0	0	0	0	0	137
Opponents	20	3-6	18-19	1	0	0	0	0	149

# **Field Goals**

Player	fg	pct.	01-19	20-29	30-39	40-49	50-99	lg	blk
Jack Martin	4-8	50.0	0-0	1-1	1-1	2-4	0-2	44	0
Opponents	3-6	50.0	0-0	0-0	1-1	1-2	1-3	53	0

# **FG Sequence**

Team Name	Houston	Opponents
UTSA	51,(31),()	44
TCU	(44),48,(44)	(40),(53),60,(37),50
Sam Houston	(23),51	
Texas Tech	49	

Numbers in (parentheses) indicate field goal was made

# **Total Offense**

Player	g	plays	rush	pass	total	avg/g
Donovan Smith	5	247	163	1347	1510	302.0
Parker Jenkins	5	41	218	0	218	43.6
Stacy Sneed	5	30	128	0	128	25.6
Tony Mathis Jr.	3	23	111	0	111	37.0
Ui Ale	1	4	7	58	65	65.0
Brandon Campbell	4	18	46	0	46	11.5
Joseph Manjack IV	5	2	-1	0	-1	-0.2
Team	5	0	-7	0	-7	-1.4
Total	5	370	665	1405	2070	414.0
Opponents	5	339	818	1211	2029	405.8

# **Punting**

Player	no.	yds	avg	lg	tb	fc	i20	50+	blk
Laine Wilkins	17	780	45.9	66	2	3	7	6	0
Team	1	0	0.0	0	0	0	0	0	1
Total	18	780	43.3	66	2	3	7	6	1
Opponents	22	910	41.4	64	4	3	5	5	0

# **Kickoffs**

KICKOIIS								
Player	no.	yds	avg	tb	ob	retn	net	ydln
Jack Martin	23	1445	62.8	10	1			
Total	23	1445	62.8	10	1	10	38.2	26
Opponents	28	1601	57.2	13	0	13	36	29





# 2023-24 Houston Football Individual Statistics All games

# **All Purpose**

Player	g	rush	rcv	pr	kr	ir	total	avg/g
Samuel Brown	5	0	518	0	0	0	518	103.6
Matthew Golden	5	0	261	0	132	0	393	78.6
Parker Jenkins	5	218	18	0	125	0	361	72.2
Joseph Manjack IV	5	-1	292	0	0	0	291	58.2
Stacy Sneed	5	128	76	0	0	0	204	40.8
Donovan Smith	5	163	0	0	0	0	163	32.6
Tony Mathis Jr.	3	111	22	0	0	0	133	44.3
Malik Fleming	5	0	0	65	0	54	119	23.8
Stephon Johnson Jr.	5	0	62	0	0	0	62	12.4
Dalton Carnes	5	0	58	0	0	0	58	11.6
Brandon Campbell	4	46	3	0	0	0	49	12.3
Joshua Cobbs	4	0	38	0	0	0	38	9.5
Mike O'Laughlin	5	0	26	0	0	0	26	5.2
Matt Byrnes	5	0	24	0	0	0	24	4.8
Peyton Sawyer	5	0	1	0	22	0	23	4.6
Isaiah Hamilton	5	0	0	0	0	18	18	3.6
Ui Ale	1	7	0	0	0	0	7	7.0
Bryan Henry	5	0	6	0	0	0	6	1.2
Team	5	-7	0	0	0	0	-7	-1.4
Total	5	665	1405	65	279	72	2486	497.2
Opponents	5	818	1211	7	257	1	2294	458.8



# 2023-24 Houston Football Overall Defense Statistics All games

# **Team Defense**

				Ta	ckles		Sacks	Pass	defen	se	Fumble	es	blk	:d
##	Player	gp	ua	а	tot	tfl/yds	no-yds	int-yds	brup	qbh	fr-yds	ff	kick	saf
8	Malik Robinson	5	17	20	37	1-1				1	1-0			
24	A.J. Haulcy	5	20	7	27				2					
25	Jamal Morris	5	14	9	23	1-5			3	2	1-0			
9	Nelson Ceaser	5	12	9	21	6-26	4.5-24		1	2				
15	Malik Fleming	5	11	6	17			3-54	2					
23	Isaiah Hamilton	5	12	5	17	1.5-7		2-18	1			1		
1	Alex Hogan	5	14	2	16	1-5			3					
12	David Ugwoegbu	5	9	5	14	2.5-9	1.5-6		1			1		
30	Trimarcus Cheeks	5	7	7	14	1-2	1-2							
18	Anthony Holmes Jr.	5	7	3	10	2-8	1-7			3				
16	Brian George	4	6	3	9				1					
3	Jalen Emery	3	6	3	9									
20	Antonio Brooks	2	6	2	8									
92	Hakeem Ajijolaiya	5	3	4	7	1-1			1		1-0			
21	Juwon Gaston	4	7		7									
5	Hasaan Hypolite	5	3	4	7	1-7								
10	Chidozie Nwankwo	3	4	3	7	1.5-9								
6	Noah Guzman	2	4	3	7				1					
26	Moses Alexander	3	4	2	6	1-1								
0	Sedrick Williams	5	4	2	6									
93	Jamaree Caldwell	4	5	1	6	1-8	1-8					1		
29	Treylin Payne	5	3	1	4	•		1-0						
90	Zykeius Strong	5		4	4									
45	Nadame Tucker	5	2	2	4					1				
36	Jalen Garner	4		3	3									
47	Latreveon McCutchin	5	2	1	3									
13	Brandon Mack	2	2		2	2-6								
95	Taleeq Robbins	3		2	2	•								
81	C.J. Nelson	2	2		2									
34	Jalyn Stanford	3	1		1									
55	Cavan Tuley	1	1		1	1-1								
35	Dorian Friend	3		1	1									
22	Laine Wilkins	5	1		1									
97	Amipeleasi Langi Jr.	5		1	1	0.5-1			2					
44	Aaron Willis	5		1	1									
	Totals	5	189	116	305	25-97	9-47	6-72	18	9	3-0	3	0	0
	Opponents	5	237	92	329	30-124	13-79	3-1		15	0-0	1	1	





# 2023-24 Houston Football Team Game-by-Game All games

Page 1/1 **as of Oct 09, 2023** 

		I	Rushi	ing		I	Receiv	ing		Pas	ssing			Ki	ick Re	etur	ns	Pur	nt Re	etu	rns	tot
Date	Opponent	no.	yds	td	lg	no.	yds	td	lg	cmp-att-int	yds	td	lg	no.	yds	td	lg	no.	yds	td	lg	off
09/02/2023	UTSA	38	101	0	21	22	233	2	47	22-34-0	233	2	47	1	14	0	14	1	48	0	48	334
09/09/2023	at Rice	38	183	4	23	24	260	2	52	24-43-1	260	2	52	3	37	0	15	2	24	0	12	443
09/16/2023	TCU	27	41	0	20	17	225	0	53	17-35-2	225	0	53	6	201	1	98	1	-1	0	0	266
09/23/2023	Sam Houston	37	186	3	31	32	352	2	58	32-42-0	352	2	58	1	0	0	1	3	-5	0	2	538
09/30/2023	at Texas Tech	34	154	0	18	30	335	4	49	30-42-0	335	4	49	2	27	0	17	1	-1	0	0	489
Houston		174	665	7	31	125	1405	10	58	125-196-3	1405	10	58	13	279	1	98	8	65	0	48	2070
Opponents	i	179	818	10	54	99	1211	8	35	99-160-6	1211	8	35	11	257	1	100	3	7	1	7	2029

# **Houston Averages**

Games	Avg/ rush	Avg/ catch	Pass effic	KR avg	PR avg	All purpose avg/game	Total offense avg/game
5	3.8	11.2	137.8	21.5	8.1	497.2	414.0

			Т	ackle	S	Sacks	Fu	ımble	Pass	Defe	nse	blkd	PAT a	ttemp	ts		off	
Date	Opponent	ua	a	total	tfl-yds	no-yds	ff	fr-yds	int-yds	qbh	brup	kick	kick	rush	rcv	saf t	/o	pts
09/02/2023	UTSA	37	24	61	5.0-15	1-6	0	0-0	3-19	2	2	0	2-2	0	0	0	7	17
09/09/2023	at Rice	40	22	62	6.0-30	2-16	1	1-0	1-0	0	7	0	5-5	0	0	0	7	41
09/16/2023	TCU	50	30	80	6.0-34	3-16	1	1-0	1-35	3	5	0	1-1	0	0	0	0	13
09/23/2023	Sam Houston	28	20	48	5.0-11	2-8	1	1-0	1-18	3	1	0	5-5	0	0	0	0	38
09/30/2023	at Texas Tech	34	20	54	3.0-7	1-1	0	0-0	0-0	1	3	0	4-4	0	0	0	0	28
Houston		189	116	305	25.0-97	9-47	3	3-0	6-72	9	18	0	17-17	0	0	0 1	4 1	.37
Opponents	1	237	92	329	30.0-124	13-79	1	0-0	3-1	15	14	1	18-19	1	0	0 1	.0 1	.49

					Punt	ing					Field	l Goa	ls		Kic	koffs		
Date	Opponent	no.	yds	avg	long	blkd	tb	fc	50+	i20	md-att	long	blkd	no.	yds	avg	tb	ob
09/02/2023	UTSA	5	219	43.8	54	0	1	1	2	3	1-2	31	0	3	186	62.0	0	0
09/09/2023	at Rice	3	159	53.0	66	0	1	0	1	1	0-0	0	0	4	239	59.8	1	0
09/16/2023	TCU	4	184	46.0	51	0	0	0	2	1	2-3	44	0	4	256	64.0	3	0
09/23/2023	Sam Houston	1	37	37.0	37	0	0	0	0	1	1-2	23	0	7	453	64.7	3	1
09/30/2023	at Texas Tech	5	181	36.2	56	1	0	2	1	1	0-1	0	0	5	311	62.2	3	0
Houston		18	780	43.3	66	1	2	3	6	7	4-8	44	0	23	1445	62.8	10	1
Opponents		22	910	41.4	64	0	4	3	5	5	3-6	53	0	28	1601	57.2	13	0





# 2023-24 Houston Football Opponents Game-by-Game All games

Page 1/1 as of Oct 09, 2023

		I	Rushi	ng		ı	Receiv	ing		Pas	ssing			Ki	ck Re	etu	rns	Pur	nt Re	etu	rns	tot
Date	Opponent	no.	yds	td	lg	no.	yds	td	lg	cmp-att-int	yds	td	lg	no.	yds	td	lg	no.	yds	td	lg	off
09/02/2023	UTSA	35	208	1	44	18	209	1	28	18-36-3	209	1	28	3	30	0	17	0	0	0	0	417
09/09/2023	at Rice	31	69	3	37	28	401	3	35	28-42-1	401	3	35	3	54	0	26	1	0	0	0	470
09/16/2023	TCU	51	250	2	18	24	314	2	33	24-37-1	314	2	33	1	28	0	28	1	0	0	0	564
09/23/2023	Sam Houston	25	52	1	8	15	126	0	26	15-23-1	126	0	26	2	33	0	17	1	0	0	0	178
09/30/2023	at Texas Tech	37	239	3	54	14	161	2	34	14-22-0	161	2	34	2	112	1	100	0	7	1	7	400
Opponents		179	818	10	54	99	1211	8	35	99-160-6	1211	8	35	11	257	1	100	3	7	1	7	2029
Houston		174	665	7	31	125	1405	10	58	125-196-3	1405	10	58	13	279	1	98	8	65	0	48	2070

**Opponents Averages** 

Games	Avg/ rush	Avg/ catch	Pass effic	KR avg	PR avg	All purpose avg/game	Total offense avg/game
5	4.6	12.2	134.5	23.4	2.3	458.8	405.8

			Т	ackle	S	Sacks	Fu	ımble	Pass	Defe	nse	blkd	PAT a	ttemp	ots		off	
Date	Opponent	ua	a	total	tfl-yds	no-yds	ff	fr-yds	int-yds	qbh	brup	kick	kick	rush	rcv	saf	t/o	pts
09/02/2023	UTSA	46	10	56	8.0-31	3-18	0	0-0	0-0	4	2	0	2-2	0	0	0	0	14
09/09/2023	at Rice	49	14	63	6.0-30	3-20	0	0-0	1-0	3	6	0	5-5	1	0	0	7	43
09/16/2023	TCU	41	20	61	8.0-39	6-34	0	0-0	2-1	3	1	0	3-4	0	0	0	3	36
09/23/2023	Sam Houston	46	36	82	3.0-6	0-0	0	0-0	0-0	1	4	0	1-1	0	0	0	0	7
09/30/2023	at Texas Tech	55	12	67	5.0-18	1-7	1	0-0	0-0	4	1	1	7-7	0	0	0	0	49
Opponents		237	92	329	30.0-124	13-79	1	0-0	3-1	15	14	1	18-19	1	0	0	10	149
Houston		189	116	305	25.0-97	9-47	3	3-0	6-72	9	18	0	17-17	0	0	0	14	137

					Punt	ing					Field	l Goa	ls		Kic	koffs		
Date	Opponent	no.	yds	avg	long	blkd	tb	fc	50+	i20	md-att	long	blkd	no.	yds	avg	tb	ob
09/02/2023	UTSA	5	193	38.6	57	0	1	1	1	1	0-1	0	0	3	189	63.0	2	0
09/09/2023	at Rice	4	161	40.3	64	0	1	0	1	0	0-0	0	0	5	306	61.2	2	0
09/16/2023	TCU	2	88	44.0	45	0	0	0	0	1	3-5	53	0	9	488	54.2	2	0
09/23/2023	Sam Houston	7	269	38.4	52	0	0	1	1	2	0-0	0	0	3	107	35.7	1	0
09/30/2023	at Texas Tech	4	199	49.8	59	0	2	1	2	1	0-0	0	0	8	511	63.9	6	0
Opponents		22	910	41.4	64	0	4	3	5	5	3-6	53	0	28	1601	57.2	13	0
Houston		18	780	43.3	66	1	2	3	6	7	4-8	44	0	23	1445	62.8	10	1





# 2023-24 Houston Football Team Game Highs All games

Page 1/1 **as of Oct 09, 2023** 

**Houston - Game Highs** 

110uston - Game riigiis		
RUSHES	38	at Rice (09/09/2023)
	38	UTSA (09/02/2023)
YARDS RUSHING	186	Sam Houston (09/23/2023)
YARDS PER RUSH	5.0	Sam Houston (09/23/2023)
TD RUSHES	4	at Rice (09/09/2023)
PASS ATTEMPTS	43	at Rice (09/09/2023)
PASS COMPLETIONS	32	Sam Houston (09/23/2023)
YARDS PASSING	352	Sam Houston (09/23/2023)
YARDS PER PASS	8.4	Sam Houston (09/23/2023)
TD PASSES	4	at Texas Tech (09/30/2023)
TOTAL PLAYS	81	at Rice (09/09/2023)
TOTAL OFFENSE	538	Sam Houston (09/23/2023)
YARDS PER PLAY	6.8	Sam Houston (09/23/2023)
POINTS	41	at Rice (09/09/2023)
SACKS BY	3	TCU (09/16/2023)
FIRST DOWNS	27	Sam Houston (09/23/2023)
	27	at Rice (09/09/2023)
PENALTIES	11	Sam Houston (09/23/2023)
PENALTY YARDS	95	Sam Houston (09/23/2023)
TURNOVERS	2	TCU (09/16/2023)
PUNTS	5	at Texas Tech (09/30/2023)
	5	UTSA (09/02/2023)
PUNTING AVG	53.0	at Rice (09/09/2023)
LONG PUNT	66	at Rice (09/09/2023)
PUNTS INSIDE 20	3	UTSA (09/02/2023)
LONG PUNT RETURN	48	UTSA (09/02/2023)





# 2023-24 Houston Football Opponent Match Highs All games

Page 1/1 **as of Oct 09, 2023** 

Opponent - Game Highs

	· .	T
RUSHES	51	TCU (09/16/2023)
YARDS RUSHING	250	TCU (09/16/2023)
YARDS PER RUSH	6.5	at Texas Tech (09/30/2023)
TD RUSHES	3	at Texas Tech (09/30/2023)
	3	at Rice (09/09/2023)
PASS ATTEMPTS	42	at Rice (09/09/2023)
PASS COMPLETIONS	28	at Rice (09/09/2023)
YARDS PASSING	401	at Rice (09/09/2023)
YARDS PER PASS	9.5	at Rice (09/09/2023)
TD PASSES	3	at Rice (09/09/2023)
TOTAL PLAYS	88	TCU (09/16/2023)
TOTAL OFFENSE	564	TCU (09/16/2023)
YARDS PER PLAY	6.8	at Texas Tech (09/30/2023)
POINTS	49	at Texas Tech (09/30/2023)
SACKS BY	6	TCU (09/16/2023)
FIRST DOWNS	35	TCU (09/16/2023)
PENALTIES	10	Sam Houston (09/23/2023)
PENALTY YARDS	91	Sam Houston (09/23/2023)
TURNOVERS	3	UTSA (09/02/2023)
PUNTS	7	Sam Houston (09/23/2023)
PUNTING AVG	49.8	at Texas Tech (09/30/2023)
LONG PUNT	64	at Rice (09/09/2023)
PUNTS INSIDE 20	2	Sam Houston (09/23/2023)
LONG PUNT RETURN	7	at Texas Tech (09/30/2023)





# 2023-24 Houston Football Passing Game-by-Game All games

Page 1/1 **as of Oct 09, 2023** 

#0 Joseph Manjack IV	Comp	Att	: In	t Pct	Yards	TD	Long	Sacked	Effic.
Rice	0	1	0	0.0	0	0	0	0-0	0.0
Totals	0	1	0	0.0	0	0	0	0-0	0.0

#1 Donovan Smith	Comp	Att	Int	Pct	Yards	TD	Long	Sacked	Effic.
UTSA	22	34	0	64.7	233	2	47	3-18	141.7
Rice	24	42	1	57.1	260	2	52	3-20	120.1
TCU	17	35	2	48.6	225	0	53	6-34	91.1
Sam Houston	31	40	0	77.5	294	1	34	0-0	147.5
Texas Tech	30	41	0	73.2	335	4	49	1-7	174.0
Totals	124	192	3	64.6	1347	9	53	13-79	135.9

#10 Ui Ale	Comp	Att	Int	Pct	Yards	TD	Long	Sacked	Effic.
Sam Houston	1	2	0	50.0	58	1	58	0-0	458.6
Totals	1	2	0	50.0	58	1	58	0-0	458.6





# 2023-24 Houston Football Rushing/Receiving Game-by-Game All games

Rushing

Player	No-Yds/TD	UTSA	Rice	TCU	SHSU	TTU
Donovan Smith	55-163/3	13-31/0	16-57/3	1210/0	5-26/0	9-59/0
Parker Jenkins	41-218/3	-	4-27/0	4-15/0	20-105/3	13-71/0
Stacy Sneed	30-128/1	7-26/0	9-41/1	10-36/0	3-21/0	1-4/0
Tony Mathis Jr.	23-111/0	8-38/0	8-60/0	DNP	DNP	7-13/0
Brandon Campbell	18-46/0	6-12/0	DNP	1-0/0	7-27/0	4-7/0
Ui Ale	2-7/0	DNP	DNP	DNP	2-7/0	DNP
Joseph Manjack IV	11/0	11/0	-	-	-	-

# Receiving

Receiving						
Player	No-Yds/TD	UTSA	Rice	TCU	SHSU	TTU
Samuel Brown	34-518/1	6-106/0	9-138/0	5-99/0	4-62/0	10-113/1
Joseph Manjack IV	25-292/2	6-67/1	4-35/0	4-50/0	6-59/0	5-81/1
Matthew Golden	24-261/4	4-36/1	5-60/2	4-56/0	9-92/1	2-17/0
Stacy Sneed	9-76/1	1-1/0	16/0	2-9/0	3-65/1	2-7/0
Stephon Johnson Jr.	8-62/0	2-9/0	1-3/0	1-8/0	2-4/0	2-38/0
Dalton Carnes	5-58/1	-	-	-	1-11/0	4-47/1
Joshua Cobbs	4-38/0	1-5/0	1-8/0	-	2-25/0	DNP
Mike O'Laughlin	4-26/0	1-6/0	-	1-3/0	1-9/0	1-8/0
Matt Byrnes	3-24/0	-	-	-	2-19/0	1-5/0
Tony Mathis Jr.	3-22/0	-	3-22/0	DNP	DNP	-
Parker Jenkins	3-18/0	-	-	-	2-6/0	1-12/0
Bryan Henry	1-6/1	-	-	-	-	1-6/1
Brandon Campbell	1-3/0	1-3/0	DNP	-	-	-
Peyton Sawyer	1-1/0	-	-	-	-	1-1/0



# **STARTING LINEUPS**

OFFENSE	LT	LG	C	RG	RT	QB	RB	WR	TE/WR	WR	WR
UTSA	Paul	Johnson	Freeman	Jenkins	Unije	Smith	Mathis Jr.	Manjack IV	Byrnes	Golden	Brown
at Rice	Paul	Johnson	Freeman	Jenkins	Unije	Smith	Sneed	Manjack IV	Johnson Jr.	Golden	Brown
TCU	Paul	Johnson	Freeman	Jenkins	Unije	Smith	Sneed	Manjack IV	Byrnes	Golden	Brown
Sam Houston	Paul	Johnson	Freeman	Jenkins	Unije	Smith	Jenkins	Manjack IV	Byrnes	Golden	Brown
at Texas Tech	Paul	Johnson	Freeman	Jenkins	Unije	Smith	Jenkins	Manjack IV	Byrnes	Golden	Brown
West Virginia					•			-			

Texas

at Kansas State at Baylor

Cincinnati Oklahoma State

at UCF

\* - Started two running backs | ^ - Started four wide receivers | \$ - Started two tight ends | ! - Started five wide receivers

DEFENSE	END	DT	NG	DE	WILL	MIKE	NB	FS	BS	CB	CB
UTSA *	Ceaser	Holmes Jr.	Ajijolaiya	Ugwoegbu	Robinson	Cheeks	Fleming	Haulcy	Brooks	Hamilton	Hogan
at Rice	Ceaser	Holmes Jr.	Ajijolaiya	Strong	Robinson	Cheeks	Morris	Haulcy	Guzman	Hamilton	Hogan
TCU	Ceaser	Holmes Jr.	Ajijolaiya	Caldwell	Robinson	Morris	Hogan	Haulcy	Fleming	Hamilton	Emery
Sam Houston	Ceaser	Caldwell	Ajijolaiya	Ugwoegbu	Robinson	Morris	Fleming	Haulcy	Hypolite	Hamilton	Alexander
at Texas Tech	Ceaser	Caldwell	Nwankwo	Ugwoegbu	Robinson	Morris	Fleming	Haulcy	Brooks	Hamilton	Alexander
West Virginia											
Texas											
at Kansas State											

at Baylor Cincinnati Oklahoma State at UCF

# **HOUSTON GIVEAWAYS/TAKEAWAYS**

		Givea	ways		Takeaways					
Game	Fum	Int	Tot	Fum	Int	Tot	Dif.			
UTSA	0	0	0	0	3	3	+3			
at Rice	0	1	1	1	1	2	+1			
TCU	0	2	2	1	1	2				
Sam Houston	0	0	0	1	1	2	+2			
at Texas Tech	0	0	0	0	0	0				
West Virginia										
Texas										
at Kansas State										
at Baylor										
Cincinnati										
Oklahoma State										
at UCF										

# **OPENING DRIVES** — **OFFENSE**

Game	1st Half	2nd Half
UTSA	Punt	Punt
at Rice	Punt	Downs
TCU	Field Goal	Punt
Sam Houston	Field Goal	Touchdown
at Texas Tech	Touchdown	Punt
West Virginia		
Texas		
at Kansas State		
at Baylor		
Cincinnati		
Oklahoma State		
at UCF		

# **OPENING DRIVES** — **DEFENSE**

Game	1st Half	2nd Half
UTSA	Punt	INT
at Rice	Touchdown	Punt
TCU	Touchdown	Touchdown
Sam Houston	Touchdown	Punt
at Texas Tech	Touchdown	Punt
West Virginia		
Texas		
at Kansas State	<u> </u>	
at Baylor		
Cincinnati		
Oklahoma Stat	e	
at UCF		

# **COIN TOSS**

COIN IOS.	,	
Game	Result	Score
UTSA	Lost (Received)	W, 17-14
at Rice	Won (Deferred)	L, 43-41 (20T)
TCU	Won (Deferred)	L, 36-13
Sam Houston	Lost (Received)	W, 38-7
at Texas Tech	Lost (Received)	L, 49-28
West Virginia		
Texas		
at Kansas State		
at Baylor		
Cincinnati		
Oklahoma State		
at UCF		

<sup>\* -</sup> Started five defensive backs | \$ - Started five defensive lineman

# **BIG PLAYS** 20-Yard Plus Plays

20-16	aru Piu	is riays	
Yards	Type	Player	Opponent
98*	KR	GOLDEN, Matthew	TCU
58*	Pass	SNEED, Stacy from ALE, UI	SHSU
53	Pass	BROWN, Samuel from SMITH, Donovan	TCU
52	Pass	BROWN, Samuel from SMITH, Donovan	Rice
49	Pass	MANJACK IV, Joseph from SMITH, Donovan	TTU
48	Punt	FLEMING, Malik	UTSA
47	Pass	BROWN, Samuel from SMITH, Donovan	UTSA
47	KR	JENKINS, Parker	TCU
41	Pass	CARNES, Dalton from SMITH, Donovan	TTU
39	Pass	GOLDEN, Matthew from SMITH, Donovan	Rice
35	INT	FLEMING, Malik	TCU
34	Pass	GOLDEN, Matthew from SMITH, Donovan	SHSU
34	Pass	JOHNSON JR., Stephon from SMITH, Donovan	TTU
31	Rush	JENKINS, Parker	SHSU
31	Pass	MANJACK IV, Joseph from SMITH, Donovan	TCU
29	Pass	MANJACK IV, Jospeh from SMITH, Donovan	SHSU
26	Pass	BROWN, Samuel from SMITH, Donovan	TCU
23	Rush	MATHIS JR., Tony	Rice
22	Rush	JENKINS, Parker	Rice
22	Rush	SMITH, Donovan	Rice
21	Pass	MANJACK IV, Joseph from SMITH, Donovan	UTSA
21	Rush	MATHIS JR., Tony	UTSA
21	Pass	GOLDEN, Matthew from SMITH, Donovan	TCU
21	Pass	BROWN, Samuel from SMITH, Donovan	TTU
20	Pass	MATHIS JR., Tony from SMITH, Donovan	Rice

#### \*Touchdown scored

Long Plays	by the	Numb	oers
------------	--------	------	------

Long Plays by Yards	Number	TD	
100+	0	0	
90-99	1	1	
80-89	0	0	
70-79	0	0	
60-69	0	0	
50-59	3	1	
40-49	5	2	
30-39	6	0	
20-29	10	0	

# Long Plays by the Type

Long Plays by Yards	Number	TD	
Rushing	5	0	
Passing	16	3	
Punt returns	1	0	
Kick returns	2	1	
Interceptions	1	0	
Fumble returns	0	0	
Other	0	0	
TOTAL	25	4	

# 20-Yard Plus by Player

20-tatu rius by riaj	/ei							
Player	No.	TD	Rush	Rec.	KR	PR	IR	FR
BROWN, Samuel	5	0	0	4	0	0	0	0
MANJACK IV, Joseph	4	1	0	4	0	0	0	0
MATHIS JR., Tony	3	0	2	1	0	0	0	0
GOLDEN, Matthew	3	1	0	3	1	0	0	0
JENKINS, Parker	3	0	2	0	1	0	0	0
FLEMING, Malik	2	0	0	0	0	1	1	0
SMITH, Donovan	1	0	1	0	0	0	0	0
SNEED, Stacy	1	1	0	1	0	0	0	0
CARNES, Dalton	1	1	0	1	0	0	0	0
JOHNSON JR, Stephon	1	0	0	1	0	0	0	0
TOTAL	25	4	5	16	2	1	1	0

# **SCORING DRIVES**

HOU	STON						
<b>Qtr.</b> 1st 2nd 3rd	<b>Opp.</b> UTSA UTSA UTSA	<b>Time</b> 06:54 00:00 03:54	Scoring Play #0 J.Manjack IV 8 yd pass from #1 D.Smith #41 J.Martin 31 yd FG #2 M.Golden 6 yd pass from #1 D.Smith	<b>Conversion</b> (#41 J.Martin kick) (#41 J.Martin kick)	<b>Play-Yards</b> 3-22 12-74 7-35	<b>TOP</b> 01:22 01:26 02:55	<b>Score (V-H)</b> 0-7 7-10 7-17
2nd 4th 4th 4th 0T1 0T2	Rice Rice Rice Rice Rice Rice	02:42 14:05 03:46 00:15 00:00 00:00	#2 M.Golden 10 yd pass from #1 D.Smith #1 D.Smith 1 yd rush #21 S.Sneed 14 yd rush #1 D.Smith 1 yd rush #2 M.Golden 2 yd pass from #1 D.Smith #1 D.Smith 2 yd rush	(#41 J.Martin kick) (#41 J.Martin kick) (#41 J.Martin kick) (#41 J.Martin kick) (#41 J.Martin kick) (#2 M.Golden pass from #1 D.Smith failed)	11-74 6-64 6-71 8-40 5-25 5-25	05:45 01:24 02:04 02:34	7-28 14-28 21-28 28-28 35-28 41-43
1st 2nd 2nd	TCU TCU TCU	10:06 05:21 00:56	#41 J.Martin 44 yd FG #2 M.Golden 98 yd kickoff return #41 J.Martin 44 yd FG	(#41 J.Martin kick)	7-48 8-24	03:23 00:00 01:52	7-3 13-10 20-13
1st 1st 2nd 2nd 3rd 4th	SHSU SHSU SHSU SHSU SHSU SHSU	09:05 01:47 07:22 00:49 02:5 10:06	#41 J.Martin 23 yd FG #23 P.Jenkins 4 yd rush #23 P.Jenkins 1 yd rush #23 P.Jenkins 2 yd rush #2 M.Golden 6 yd pass from #1 D.Smith #21 S.Sneed 58 yd pass from #10 U.Ale	(#41 J.Martin kick) (#41 J.Martin kick) (#41 J.Martin kick) (#41 J.Martin kick) (#41 J.Martin kick)	13-69 9-72 9-78 8-56 15-86 1-58	05:55 04:08 04:13 01:17 08:42 00:10	0-3 7-10 7-17 7-24 7-31 7-38
1st 1st 2nd 2nd	TTU TTU TTU TTU	08:40 06:15 13:45 02:16	#87 B.Henry 6 yd pass from #1 D.Smith #4 S.Brown 16 yd pass from #1 D.Smith #0 J.Manjack IV 49 yd pass from #1 D.Smith #85 D.Carnes 41 yd pass from #1 D.Smith	(#41 J.Martin kick) (#41 J.Martin kick) (#41 J.Martin kick) (#41 J.Martin kick)	12-75 6-75 5-75 9-75	06:20 02:10 02:40 05:02	7-0 14-7 21-14 28-28

# **SCORING DRIVES**

O	D	D	Λ	N		NIT	•
u	г	г	u	IV	Е	IV I	

UFF	UNENI						
<b>Qtr.</b> 1st 4th	<b>Opp.</b> UTSA UTSA	<b>Time</b> 03:26 05:42	Scoring Play #4 K.Barnes 4 yd rush J.Cephus 20 yd pass from #0 F.Harris	<b>Conversion</b> (#47 T.Sandell kick) (#47 T.Sandell kick)	<b>Play-Yards</b> 8-80 15-94	<b>TOP</b> 03:23 05:14	<b>Score (V-H)</b> 7-7 14-17
1st 1st 1st 2nd 0T1 0T2	Rice Rice Rice Rice Rice Rice	10:11 04:17 03:00 08:32 00:00 00:00	#10 L.McCaffrey 10 yd pass from #18 J.Daniels #20 D.Alexander 1 yd rush #10 L.McCaffrey 32 yd pass from #18 J.Daniels #81 B.Walker 15 yd pass from #18 J.Daniels #20 D.Alexander 3 yd rush #20 D.Alexander 1 yd rush	(#15 T.Horn kick) (#15 T.Horn kick) (#15 T.Horn kick) (#15 T.Horn kick) (#15 T.Horn kick) (#20 D.Alexander rush)	10-78 7-39 3-69 11-92 5-25 4-25	04:44 04:08 00:50 06:14	0-7 0-14 0-21 0-28 35-35 35-43
1st 2nd 2nd 2nd 3rd 3rd 4th	TCU TCU TCU TCU TCU TCU TCU	13:29 07:08 05:37 02:58 12:29 03:47 02:55	#84 W.Thompson 33 yd pass from #4 C.Morris #39 G.Kell 40 yd FG #39 G.Kell 53 yd FG #9 E.Bailey 16 yd rush #3 S.Williams 31 yd pass from #4 C.Morris #39 G.Kell 37 yd FG #2 T.Sanders 18 yd rush	(#39 G.Kell kick) (#39 G.Kell kick) (#39 G.Kell kick missed) (#39 G.Kell kick)	6-75 14-73 5-18 6-75 4-70 7-18 6-52	01:31 05:36 01:02 02:23 01:21 02:18 03:28	7-0 10-3 13-3 20-10 26-13 29-13 36-13
1st	SHSU	06:02	#10 T.Pannell 2 yd rush	(#47 C.Sessums kick)	7-83	02:58	7-3
1st 1st 2nd 2nd 2nd 3rd 4th	TTU TTU TTU TTU TTU TTU	08:25 01:25 08:47 07:18 00:44 09:22 08:47	#10 D.McCray 100 yd kickoff return #28 f.Brooks 7 yd rush #11 L.Fouonji 25 yd pass from #2 B.Morton #11 L.Fouonji 7 yd blocked punt return #28 f.Brooks 1 yd rush #1 M.Price 11 yd pass from #2 B.Morton #0 C.Valdez 41 yd rush	(#99 G.Garcia kick) (#99 G.Garcia kick) (#99 G.Garcia kick) (#99 G.Garcia kick) (#99 G.Garcia kick) (#99 G.Garcia kick) (#99 G.Garcia kick)	12-74 13-75 8-75 3-80 5-55	0:00 04:50 04:58 01:29 01:32 00:48 03:07	7-7 14-14 21-21 21-28 28-35 28-42 28-49

		CAREE	R HIGHS		
#92 HAKEEM AJIJOLAIYA		DL/JR	#4 SAMUEL BROWN		WR/SC
Career	Category	Season	Career	Category	Season
4, UTSA (9/2/23)	Tackles	4, UTSA (9/2/23)	10, at Texas Tech (9/30/23)	Receptions	10, at Texas Tech (9/30/23)
1, 2x, last UTSA (9/2/23)	Tackles for Loss	1, UTSA (9/2/23)	138, at Rice (9/9/23)	Receiving yards	138, at Rice (9/9/23)
1, at UConn (11/27/21)	Sacks		53, TCU (9/16/23)	Long reception	53, TCU (9/16/23)
1, 2x, last TCU (9/16/23)	Fumble Recovery	1, TCU (9/16/23)	2, 2x, last at SMU (11/5/22)	Receiving Touchdowns	
	PBU	1, at Rice (9/9/23)	#02 MATT DVDNEC		TE/S0
			#82 MATT BYRNES Career	Category	TE/SO Season
#10 UI ALE		QB/SO	6, at Iowa Central (4/3/21)*	Receptions	2, Sam Houston (9/23/23)
Career	Category	Season	56, at Iowa Central (4/3/21)*	Receiving Yards	19, Sam Houston (9/23/23)
34, at Fullerton (11/12/22)*	Passing Attempts	2, Sam Houston (9/23/23)	44, Snow (3/27/21)*	Long Reception	18, Sam Houston (9/23/23)
19, at Long Beach (10/1/22)*	Passing Completions	1, Sam Houston (9/23/23)	1, 2x, last at Navy (10/22/22)	Receiving Touchdowns	
297, Southwestern (10/15/22)*	Passing Yards	58, Sam Houston (9/23/23)	13, at Texas Tech (9/10/22)	Kickoff Return Yards	
58, Sam Houston (9/23/23)	Long Pass	58, Sam Houston (9/23/23)	13, at Texas Tech (9/10/22)	Kickoff Return Long	
3, Southwestern (10/15/22)*	Passing Touchdowns	1, Sam Houston (9/23/23)			
18, 2x, last at Fullerton (11/12/22)		2, Sam Houston (9/23/23)	*at lowa Western		
63, San Diego Mesa (11/12/22)*	Rushing Yards	7, Sam Houston (9/23/23)	#24 DVI AN CADDIF		WD/D FD
40, at San Bernardino Valley (10/29/	22)* Long Rush	9, Sam Houston (9/23/23)	#34 DYLAN CADDLE Career	Category	WR/R-FR Season
*at Golden West College			Career	No collegiate statistics	Season
at dolath West contege				no concegnate statistics	
#26 MOSES ALEXANDER		DB/SO	<b>#93 JAMAREE CALDWELL</b>		DL/SR
Career	Category	Season	Career	Category	Season
6, at Trinity Valley (5/15/21)*	Tackles	4, at Texas Tech (9/30/23)	3, 2x, last TCU (9/16/23)	Tackles	3, TCU (9/16/23)
1, 2x, last at Texas Tech (9/30/23)	Tackles for Loss	1, at Texas Tech (9/30/23)	1.5, at Texas Tech (9/10/22)	Tackles for Loss	1, TCU (9/16/23)
2, 2x, last Snow (10/23/21)*	PBU		1.5, at Texas Tech (9/10/22)	Sacks	1, TCU (9/16/23)
1, Tyler (11/6/21)*	Interceptions		1, TCU (9/16/23)	Forced Fumble	1, TCU (9/16/23)
*at Kilgore College			1, Tulane (9/30/22)	Blocked FG	
at Kilgore College			#20 BRANDON CAMPBELL		RB/SO
#96 IVAN AUTENREITH		DL/R-FR	Career	Category	Season
Career	Category	Season	19, Tulane (9/30/22)	Rushing Attempts	7, Sam Houston (9/23/23)
	No collegiate statistics		80, at Texas Tech (9/10/22)	Rushing Yards	27, Sam Houston (9/23/23)
	-		40, vs. Kansas (9/17/22)	Long Rush	11, Sam Houston (9/23/23)
#84 JA'KOBY BANKS		WR/FR	1, 3x, last Tulane (9/30/22)	Rushing Touchdowns	
Career	Category	Season	4, at Texas Tech (9/10/22)	Receptions	1, UTSA (9/2/23)
	No collegiate statistics		54, at Texas Tech (9/10/22)	Receiving Yards	3, UTSA (9/2/23)
"22 IOHNGI EV DADDAG		DD/FD	35, at Texas Tech (9/10/22)	Long Reception	3, UTSA (9/2/23)
#33 JOHNSLEY BARBAS Career	Category		#85 DALTON CARNES		WR/R-FR
Career	No collegiate statistics	Season	Career	Category	Season
	No concegnate statistics		4, at Texas Tech (9/30/23)	Receptions	4, at Texas Tech (9/30/23)
#99 JUSTIN BEADLES		DL/SO	47, at Texas Tech (9/30/23)	Receiving Yards	47, at Texas Tech (9/30/23)
Career	Category	Season	41, at Texas Tech (9/30/23)	Long Reception	41, at Texas Tech (9/30/23)
1, 2x, last at Navy (10/22/22)	Tackles		1, at Texas Tech (9/30/23)	Receiving Touchdowns	1 at Texas Tech (9/30/23)
1, at UConn (11/27/21)	Tackles for Loss				
1, at UConn (11/27/21)	Sacks		#9 NELSON CEASER		DL/JR
"OO HICTIN DENTON		DI /FD	Career	Category	Season
#98 JUSTIN BENTON Career	Category	DL/FR Season	7, at Rice (9/9/23) 3, at Rice (9/9/23)	Tackles Tackles for Loss	7, at Rice (9/9/23)
Career	No collegiate statistics	Jeason	2, at Rice (9/9/23)	Sacks	3, at Rice (9/9/23) 2, at Rice (9/9/23)
	No concegnate statistics		1, Tulane (9/30/22)	Forced Fumble	2, at face (2/2/23)
#20 ANTONIO BROOKS		DB/JR	1, Rice (9/24/22)	Fumble Recovery	
Career	Category	Season	1, at UTSA (9/3/22)	Interception	
9, 2x, last at Navarro (4/17/21)	Tackles	4, 2x, last at Texas Tech (9/30/23)	32, at UTSA (9/3/22)	INT Return	
1, 5x, last at Navy (10/22/22)	Tackles for Loss		1, 3x, last at Rice (9/9/23)	PBU	1, at Rice (9/9/23)
1.5, at Tyler (10/26/19)*	Sacks		1, at Navy (10/22/22)	Blocked Kick	
1, Tyler (9/24/19)*	Forced Fumble		"20 TDIMAD (115 CHEEKS		1.0 (6.0
1, 2x, last Southern-Shreveport (4/29/2			#30 TRIMARCUS CHEEKS	C-4	LB/SR
2, 2x, last at NE Oklahoma A&M (4/			Career	Category	Season
2, Blinn (10/19/19)*	Interceptions		13, The Citadel (3/27/21)*	Tackles Tackles for Loss	4, 2x, last at Rice (9/9/23)
*at Kilaore College			2.5, Wofford (3/13/21)* 1.5 ,VMI (3/20/21)*	Sacks	1, TCU (9/16/23)
*at Kilgore College			2, The Citadel (11/6/21)*	Forced Fumble	1, 100 (9/ 10/23)
			1, at The Citadel (3/27/21)*	Fumble Recovery	
			1, VMI (3/20/21)*	Interceptions	
			, , , , , , , , , , , , , , , , , , , ,		

		CAREE	R HIGHS		
#42 BEAU CLEWETT		DB/FR	#35 DORIAN FRIEND		DB/R-FR
Career	Category	Season	Career	Category	Season
WAR LOCULLA CORRE	No collegiate statistics	WD //D	1, Sam Houston (9/23/23)	Tackles	1, Sam Houston (9/23/23)
#12 JOSHUA COBBS Career	Category	WR/JR Season	#25 ANTHONY GANGI		WR/JR
6, 2x, last Air Force (9/16/22)*	Receptions	2, Sam Houston (9/23/23)	Career	Category	Season
77, Tulsa (9/3/22)*	Receiving Yards	25, Sam Houston (9/23/23)		No collegiate statistics	
51, Tulsa (9/3/22)*	Long Reception	17, Sam Houston (9/23/23)			
1, 3x, last Tulsa (9/3/22)*	Receiving Touchdowns		#36 JALEN GARNER	Catamani	LB/SO
*at Wyoming			<b>Career</b> 2, 2x, last at Rice (9/9/23)	<b>Category</b> Tackles	<b>Season</b> 2, at Rice (9/9/23)
#3 LUCAS COLEY		QB/SO	#21 JUWON GASTON		DB/JR
Career	Category	Season	Career	Category	Season
2, USF (10/29/22)	Passing Attempts		10, at Holmes CC (9/29/22)*	Tackles	4, Sam Houston (9/23/23)
2, USF (10/29/22)	Passing Completions		1, Northwest Mississippi CC (10/2)		
7, USF (10/29/22) 4, USF (10/29/22)	Passing Yards Long Pass		1, 2x, last at Coahoma CC (10/20, 2, 2x, last East Mississippi CC (10,		
4, 031 (10/23/22)	Passing Touchdowns		1, Pearl River CC (9/8/22)*	Forced Fumble	
2, at ECU (11/19/22)	Rushing Attempts		3, 2x, last Northwest Miss. CC (10)		
3, at ECU (11/19/22)	Rushing Yards		56, at Holmes CC (9/29/22)*	Kickoff Return Yardage	
2, at ECU (11/19/22)	Long Rush		40, at Holmes CC (9/29/22)*	Long Kickoff Return	
#90 LOCAN COMPTON		TE/JR	4, 2x, last at Holmes CC (9/29/22	•	
#89 LOGAN COMPTON Career	Category	Season	96, Mississippi Delta CC (9/22/22 79, Mississippi Delta CC (9/22/22	,	
4, Blinn (4/17/21)*	Receptions	Scuson	1, Mississippi Delta CC (9/22/22)		
81, Navarro (4/3/21)*	Receiving Yards		,		
57, Navarro (4/3/21)*	Long Reception		*at Northeast Mississippi Commu	nity College	
1, 3x, last Blinn (4/13/21)*	Receiving Touchdowns		"44 DDIAN GEODGE		22/62
11, Temple (11/12/22)	Kickoff Return Long Kickoff Return Yards		#16 BRIAN GEORGE Career	Catagory	DB/SR Season
11, Temple (11/12/22)	NICKOII KELUIII Idius		6, 2x, last at Coffeyville (9/21/19	<b>Category</b> )* Tackles	3, 3x, last Sam Houston (9/23/23)
*at New Mexico Military			1.0, 2x, last lowa Western (11/10		5, 5k, last 5am Houston (7, 25, 25)
,			1, 3x, last at Tennessee (12/19/2		
#40 TORREN COPPAGE-EL		DL/SO	2, 3x, last Hutchinson (10/5/19)*		1, TCU (9/16/23)
Career 10, East Central CC (10/15/22)*	<b>Category</b> Tackles	Season	4, Coffeyville (9/22/18)* 95, Hutchinson (10/5/19)*	Kickoff Returns Kickoff Return Yardage	
2, 2x, last East Central CC (10/15/22)			95, Hutchinson (10/5/19)*	Long Kickoff Return	
1, 3x, last East Central CC (10/15/2)			1, Hutchinson (10/5/19)*	Kickoff Return TDs	
2, at Copiah-Lincoln CC (10/6/22)*	PBU		2, 2x, last lowa Western (11/9/19		
*			74, at lowa Central (9/28/18)*	Punt Return Yards	
*at Mississippi Gulf Coast			74, at Iowa Central (9/28/18)* 1, at Iowa Central (9/28/18)*	Long Punt Return Punt Return TDs	
#91 JOSHUA DIAZ		DL/R-FR	1, at lowa Central (7/20/10)	Tuilt Netuili 103	
Career	Category	Season	*at Highland Community College		
	No collegiate statistics		^at Texas A&M		
#3 JALEN EMERY		DB/SO	#2 MATTHEW GOLDEN		WR/SO
Career	Category	Season	Career	Category	Season
7, 2x, last Tulsa (11/26/22)	Tackles	4, 2x, last TCU (9/16/23)	9, Sam Houston (9/23/23)	Receptions	9, Sam Houston (9/23/23)
1, Temple (11/12/22) 3, at East Carolina (11/19/22)	Tackles For Loss PBU		127, at ECU (11/19/22) 44, Temple (11/12/22)	Receiving Yards Long Reception	92, Sam Houston (9/23/23) 39, at Rice (9/9/23)
5, at Last Calollila (11/15/22)	100		2, 2x, last at Rice (9/9/23)	Receiving Touchdowns	2, at Rice (9/9/23)
#15 MALIK FLEMING		DB/SR	3, TCU (9/16/23)	Kickoff Returns	3, TCU (9/16/23)
Career	Category	Season	1, TCU (9/16/23)	Kickoff Return TDs	1, TCU (9/16/23)
10, TCU (9/16/23)	Tackles	10, TCU (9/16/23)	52, at SMU (11/5/22)	Kickoff Return Yards	132, TCU (9/16/23)
1.0, 3x, last Houston (11/19/22)*	Tackles For Loss	2 HTCA (0/2/22)	33, at SMU (11/5/22)	Long Kickoff Return	98, TCU (9/16/23)
2, UTSA (9/2/23) 3, Tulane (10/2/21)*	Interceptions PBU	2, UTSA (9/2/23) 1, 2x, last at Texas Tech (9/30/23)	#6 NOAH GUZMAN		DB/SR
1, at USF (10/10/20)*	Forced Fumble	1, 2n, 103t at 10x03 10tH (7/30/23)	Career	Category	Season
1, 2x, last NC State (9/3/22)*	Kickoff Returns		12, at Baylor (10/31/19)*	Tackles	5, at Rice (9/9/23)
15, NC State (9/3/22)*	Kickoff Return Yards		0.5, Texas Tech (11/9/19)*	Tackles for Loss	
15, NC State (9/3/22)*	Long Kickoff Return	2 . 8! (0/0/22)	1, Temple (11/12/22)	Forced Fumble	
4, NC State (9/3/22)*	Punt Returns Punt Return Yards	2, at Rice (9/9/23)	1, 2x, last Temple (11/12/22)	Fumble Recovery PBU	1 3+ 0: (0/0/22)
60, USF (10/1/22)* 60, USF (10/1/22)*	Long Punt Return	48, UTSA (9/2/23) 48, UTSA (9/2/23)		rdu	1, at Rice (9/9/23)
1, Charleston Southern (9/25/21)*		10, 01311 (7/2/23)	*at West Virginia		
	•				
*at East Carolina					
			I		

		CAREE	RHIGHS		
#38 COOPER HAMILTON		K/JR	#18 ANTHONY HOLMES JR.		DL/R-FR
Career	Category	Season	Career	Category	Season
8, at N.M. Highlands (9/1/22)*	Kickoffs	Jeason.	4, UTSA (9/2/23)	Tackles	4, UTSA (9/2/23)
492, at N.M. Highlands (9/1/22)*	Kickoff Yards		2.0, Sam Houston (9/23/23)	Tackles For Loss	2.0, Sam Houston (9/23/23)
4, 3x, last Texas Permian Basin (10/2	9/22)* Touchbacks		1.0, Sam Houston (9/23/23)	Sacks	1.0, Sam Houston (9/23/23)
3, at Midwestern State (9/25/21)*	'				
2, 3x, last at Tarleton (9/17/22)*	Field Goals Made		#16 JETT HUFF		QB/R-FR
50, at Tarleton (9/17/22)*	Long FG )* PATs		Career	Category	Season
6, 2x, last Simon Fraser (10/15/22 6. 2x, last Simon Fraser (10/15/22	,			No collegiate statistics	
4, Central Washington (9/2/21)*	Punts		#5 HASAAN HYPOLITE		LB/SR
128, Central Washington (9/2/21)			Career	Category	Season
32.0, Central Washington (9/2/21)			10, vs. Hawaii (12/24/20)	Tackles	3, Sam Houston (9/23/23)
36, Central Washington (9/2/21)*	Long Punt		1, 4x, last at UConn (11/27/21)	Tackles for Loss	0.5, 2x, last Sam Houston (9/23/23)
			1, 2x, last Memphis (11/19/21)	PBU	
*at Eastern New Mexico			1, 2x, last at Rice (9/11/21)	Interceptions	
#23 ISAIAH HAMILTON		DB/JR	#23 PARKER JENKINS		RB/FR
Career	Category	Season	Career	Category	Season
5, 2x, last at Rice (9/25/21)*	Tackles	4, 2x, last at Rice (9/9/23)	20, Sam Houston (9/23/23)	Rushing Attempts	20, Sam Houston (9/23/23)
1.5, at Rice (9/9/23)	Tackles For Loss	1.5, at Rice (9/9/23)	105, Sam Houston (9/23/23)	Rushing Yards	105, Sam Houston (9/23/23)
1.0, at Baylor (9/11/21)*	Sacks	,,	3, Sam Houston (9/23/23)	Rushing Touchdowns	3, Sam Houston (9/23/23)
1, 3x, last at Rice (9/9/23)	Fumble Forced	1, at Rice (9/9/23)	31, Sam Houston (9/23/23)	Long Rush	31, Sam Houston (9/23/23)
1, 2x, last at UTSA (9/24/22)*	Fumbles Recovered		2, Sam Houston (9/23/23)	Receptions	2, Sam Houston (9/23/23)
2, at Prairie View (9/3/22)*	Interceptions	1, 2x, last Sam Houston (9/23/23)	6, Sam Houston (9/23/23)	Receiving Yards	6, Sam Houston (9/23/23)
1, 2x, last Grambling (11/12/22)*	Interception Return TDs PBU	1 HTCA (0/2/22)	7, Sam Houston (9/23/23)	Long Reception	7, Sam Houston (9/23/23)
2, at UTSA (9/24/22)*	PDU	1, UTSA (9/2/23)	#12 STEPHON JOHNSON		WR/SO
*at Texas Southern			Career	Category	Season
ac rends southern			6, Texas (10/22/22)*	Receptions	2, 3x, last at Texas Tech (9/30/23)
#22 MIKAL HARRISON-PILOT		WR/FR	90, Texas (10/22/22)*	Receiving Yards	38, at Texas Tech (9/30/23)
Career	Category	Season	84, vs. Wisconsin (12/27/22)*	Long Reception	34, at Texas Tech (9/30/23)
	No collegiate statistics		1, 2x, last vs. Wisconsin (12/27/22)*		
#24 A L HAIH CV		DD/C0	1, Arkansas-Pine Bluff (9/17/22)*	Rushing Attempts	
#24 A.J. HAULCY Career	Category	DB/SO Season	11, Arkansas-Pine Bluff (9/17/22)*	Rushing Yards	
24, Fresno State (10/22/22)*	Tackles	8, TCU (9/16/23)	*at Oklahoma State		
1, 2x, last at NM State (10/15/22)		0,100 (),10,23,	at Ontanoma State		
1, 2x, last Fresno State (10/22/22)			#51 HUNTER JONES		DL/FR
2, Wyoming (10/8/22)*	PBU	1, 2x, last TCU (9/16/23)	Career	Category	Season
1, 2x, last Wyoming (10/8/22)*	Forced Fumbles			No collegiate statistics	
*at New Mexico			#43 JOSEPH KIM		K/FR
"at New Mexico			Career	Category	Season
#87 BRYAN HENRY		TE/R-FR	Career	No collegiate statistics	Jeuson
Career	Category	Season			
1, at Texas Tech (9/30/23)	Receptions	1, at Texas Tech (9/30/23)	#97 AMIPELEASI LANGI JR.		DL/SO
6, at Texas Tech (9/30/23)	Receiving Yards	6, at Texas Tech (9/30/23)	Career	Category	Season
1, at Texas Tech (9/30/23)	Receiving Touchdowns	1, at Texas Tech (9/30/23)	8, Fort Scott CC (11/7/22)*	Tackles	1, UTSA (9/2/23)
6, at Texas Tech (9/30/23)	Long Reception Kick Returns Yards	6, at Texas Tech (9/30/23)	1, 4x, last Fort Scott CC (11/7/22)*	Tackles For Loss Sacks	0.5, UTSA (9/2/23)
10, at SMU (11/5/22) 10, at SMU (11/5/22)	Long Kick Return		1, Dodge City (10/16/22)* 1, at Rice (9/9/23)	PBU	1, 2x, last Sam Houston (9/23/23)
10, at 51410 (11/5/22)	Long Nick Neturn		1, at file (7/7/23)	1 00	1, 2x, last 3aiii floustoii (7/23/23)
#86 DARSON HERMAN		TE/R-FR	*at Independence Community Colleg	e	
Career	Category	Season	,		
	No collegiate statistics		#94 GARFIELD LAWRENCE		DL/SO
			Career	Category	Season
#1 ALEX HOGAN	C-4	DB/SR		No collegiate statistics	
<b>Career</b> 8, SMU (10/30/21)	<b>Category</b> Tackles	<b>Season</b> 7, at Rice (9/9/23)	#13 BRANDON MACK		DL/JR
1, UTSA (9/2/23)	Tackles For Loss	7, at Rice (9/9/23) 1, UTSA (9/2/23)	Career	Category	Season
1, 3x, last at Tulsa (10/1/21)	Interceptions	1, 0131 (7,2,23)	3, 2x, last South Carolina (11/14/20		1, 2x, last at Rice (9/9/23)
1, at Rice (9/11/21)	INT Return for TD		1.0, 3x, last UTSA (9/2/23)	Tackles For Loss	1, UTSA (9/2/23)
3, Tulane (9/30/22)	PBU	2, at Rice (9/9/23)			
4, West Virginia (11/7/20)*	Kickoff Returns		*at Ole Miss		
59, West Virginia (11/7/20)*	Kickoff Return Yards				
26, West Virginia (11/7/20)*	Long Kickoff Return				
*at Toyas Toch					
*at Texas Tech					
			I .		

		CAREE	R HIGHS		
#0 JOSEPH MANJACK IV		WR/S0	#25 JAMAL MORRIS		LB/JR
Career	Category	Season	Career	Category	Season
6, 2x, last Sam Houston (9/23/23)		6, 2x, last Sam Houston (9/23/23)	10, at SMU (11/5/22)	Tackles	8, TCU (9/16/23)
81, at Texas Tech (9/30/23)	Receiving Yards	81, at Texas Tech (9/30/23)	1, 2x, last at Texas Tech (9/30/23)	Tackles for Loss	1, at Texas Tech (9/30/23)
49, at Texas Tech (9/30/23)	Long Reception	49, at Texas Tech (9/30/23)	1, vs. Louisiana (12/23/22) 1, Sam Houston (9/23/23)	Fumbles Forced Fumbles Recovered	1, Sam Houston (9/23/23)
1, 3x, last at Texas Tech (9/30/23) 1, UTSA (9/2/23)	Receiving Touchdowns Rushing Attempts	1, 2x, last at Texas Tech (9/30/23) 1, UTSA (9/2/23)	2, TCU (9/16/23)	PBU	2, TCU (9/16/23)
-1, UTSA (9/2/23)	Rushing Yards	-1, UTSA (9/2/23)	2,100 (3/10/23)	100	2,100 ()/10/23/
-1, UTSA (9/2/23)	Long Rush	-1, UTSA (9/2/23)	#81 CJ NELSON		WR/SO
1, at Rice (9/9/23)	Passing attempts	1, at Rice (9/9/23)	Career	Category	Season
			2, USF (10/29/22)	Receptions	
*at USC			7, USF (10/29/22)	Receiving Yards	
#44 IACK MARTIN		K/ID	4, USF (10/29/22)	Long Reception Tackles	2 at Disa (0/0/22)
#41 JACK MARTIN Career	Category	K/JR Season	2, 2x, last at Rice (9/9/23)	lackies	2, at Rice (9/9/23)
8, 2x, last at Middle Tennessee (9/		7, Sam Houston (9/23/23)	#10 CHIDOZIE NWANKWO		DL/JR
483, at Middle Tennessee (9/19/20		453, Sam Houston (9/23/23)	Career	Category	Season
4, 2x, last at Middle Tennessee (9/19)		3, 2x, last Sam Houston (9/23/23)	6, 2x, last vs Tulsa (11/26/22)	Tackles	5, TCU (9/16/23)
3, TCU (9/16/23)	Field Goal Attempts	3, TCU (9/16/23)	1.5, TCU (9/16/23)	Tackles for Loss	1.5, TCU (9/16/23)
2, TCU (9/16/23)	Field Goals Made	2, TCU (9/16/23)	1, 3x last USF (10/29/22)	Sacks	
44, 2x, last TCU (9/16/23)	Long FG	44, 2x, last TCU (9/16/23)	#17 MIVE OU AUCUUN		TF/CD
5, 2x, last Sam Houston (9/23/23)	PATs Made PATs	5, 2x, last Sam Houston (9/23/23)	#17 MIKE O'LAUGHLIN Career	Category	TE/SR Season
5, 2x, last Sam Houston (9/23/23) 6, at Georgia Southern (11/7/20)^		5, 2x, last Sam Houston (9/23/23)	5, Texas Tech (10/2/21)*	Receptions	1, 4x, last at Texas Tech (9/30/23)
292, at Georgia Southern (11/7/20)			44, at Texas Tech (10/24/20)*	Receiving Yards	9, Sam Houston (9/23/23)
49.20, at App State (11/28/20)^	Punt Average		34, at Texas Tech (10/24/20)*	Long Reception	9, Sam Houston (9/23/23)
66, at App State (11/28/20)^	Long Punt		1, vs. Army (12/31/20)*	Receiving Touchdowns	
× . Al I			*at Mast Vincinia		
*at Alabama ^at Troy			*at West Virginia		
			#54 BLAKE OKOYE		LB/SO
#24 TONY MATHIS JR.		RB/JR	Career	Category	Season
Career	Category Rushing Attempts	Season		No collegiate statistics	
23, Oklahoma (11/12/22)* 163, Baylor (10/13/22)*	Rushing Yards	8, UTSA (9/2/23) 38, UTSA (9/2/23)	#38 MICHAEL PATTERSON		DB/FR
45, at Kansas (11/27/21)*	Long Rush	21, UTSA (9/2/23)	Career	Category	Season
2, 2x, last Baylor (10/13/22)*	Rushing Touchdowns	,(-, -,,,		No collegiate statistics	
5, vs. Minnesota (12/28/21)*	Receptions				
24, vs. Minnesota (12/28/21)*	Receiving Yards		#29 TREYLIN PAYNE		LB/SO
1, Texas Tech (11/9/19)*					
	Receiving Touchdowns		Career (44 /42 /22)	Category	Season
9, 3x, last Baylor (10/13/22)*	Receiving Touchdowns Long Reception		6, Temple (11/12/22)	Tackles	<b>Season</b> 3, Sam Houston (9/23/23)
9, 3x, last Baylor (10/13/22)*	•		6, Temple (11/12/22) 1, at Navy (10/22/22)	Tackles Tackles for Loss	3, Sam Houston (9/23/23)
9, 3x, last Baylor (10/13/22)* *at West Virginia	•		6, Temple (11/12/22) 1, at Navy (10/22/22) 1, UTSA (9/2/23)	Tackles	3, Sam Houston (9/23/23) 1, UTSA (9/2/23)
9, 3x, last Baylor (10/13/22)*  *at West Virginia  #31 LATRELL MCCUTCHIN	Long Reception	DB/JR	6, Temple (11/12/22) 1, at Navy (10/22/22) 1, UTSA (9/2/23) #42 CHRIS PEARSON	Tackles Tackles for Loss Interceptions	3, Sam Houston (9/23/23) 1, UTSA (9/2/23) LB/FR
9, 3x, last Baylor (10/13/22)*  *at West Virginia  #31 LATRELL MCCUTCHIN Career	Long Reception  Category	<u>DB/JR</u> Season	6, Temple (11/12/22) 1, at Navy (10/22/22) 1, UTSA (9/2/23)	Tackles Tackles for Loss Interceptions  Category	3, Sam Houston (9/23/23) 1, UTSA (9/2/23)
9, 3x, last Baylor (10/13/22)*  *at West Virginia  #31 LATRELL MCCUTCHIN  Career  4, Colorado (11/11/22)*	Long Reception  Category  Tackles		6, Temple (11/12/22) 1, at Navy (10/22/22) 1, UTSA (9/2/23) #42 CHRIS PEARSON	Tackles Tackles for Loss Interceptions	3, Sam Houston (9/23/23) 1, UTSA (9/2/23) LB/FR
9, 3x, last Baylor (10/13/22)*  *at West Virginia  #31 LATRELL MCCUTCHIN  Career  4, Colorado (11/11/22)*  1, Rice (9/3/22)*	Long Reception  Category  Tackles Tackles For Loss		6, Temple (11/12/22) 1, at Navy (10/22/22) 1, UTSA (9/2/23) #42 CHRIS PEARSON Career	Tackles Tackles for Loss Interceptions  Category	3, Sam Houston (9/23/23) 1, UTSA (9/2/23)  LB/FR Season
9, 3x, last Baylor (10/13/22)*  *at West Virginia  #31 LATRELL MCCUTCHIN  Career  4, Colorado (11/11/22)*  1, Rice (9/3/22)*  1, Rice (9/3/22)*	Category Tackles Tackles For Loss Sacks		6, Temple (11/12/22) 1, at Navy (10/22/22) 1, UTSA (9/2/23) #42 CHRIS PEARSON	Tackles Tackles for Loss Interceptions  Category No collegiate statistics	3, Sam Houston (9/23/23) 1, UTSA (9/2/23) LB/FR
9, 3x, last Baylor (10/13/22)*  *at West Virginia  #31 LATRELL MCCUTCHIN  Career  4, Colorado (11/11/22)*  1, Rice (9/3/22)*	Long Reception  Category  Tackles Tackles For Loss		6, Temple (11/12/22) 1, at Navy (10/22/22) 1, UTSA (9/2/23)  #42 CHRIS PEARSON Career  #35 MAURICE REED	Tackles Tackles for Loss Interceptions  Category	3, Sam Houston (9/23/23) 1, UTSA (9/2/23) LB/FR Season RB/S0
9, 3x, last Baylor (10/13/22)*  *at West Virginia  #31 LATRELL MCCUTCHIN  Career  4, Colorado (11/11/22)*  1, Rice (9/3/22)*  1, Rice (9/3/22)*  1, 3x, last vs. Utah (12/2/22)*	Category Tackles Tackles For Loss Sacks Fumbles Forced		6, Temple (11/12/22) 1, at Navy (10/22/22) 1, UTSA (9/2/23)  #42 CHRIS PEARSON Career  #35 MAURICE REED Career 9, at Belhaven (9/25/21)* 37, at Belhaven (9/25/21)*	Tackles Tackles for Loss Interceptions  Category No collegiate statistics  Category Rushing Attempts Rushing Yards	3, Sam Houston (9/23/23) 1, UTSA (9/2/23) LB/FR Season RB/S0
9, 3x, last Baylor (10/13/22)*  *at West Virginia  #31 LATRELL MCCUTCHIN  Career  4, Colorado (11/11/22)* 1, Rice (9/3/22)* 1, Rice (9/3/22)* 1, 3x, last vs. Utah (12/2/22)* 1, at UCLA (11/19/22)* 1, at Kansas (10/23/21)^	Category Tackles Tackles For Loss Sacks Fumbles Forced Fumbles Recovered		6, Temple (11/12/22) 1, at Navy (10/22/22) 1, UTSA (9/2/23)  #42 CHRIS PEARSON Career  #35 MAURICE REED Career 9, at Belhaven (9/25/21)* 37, at Belhaven (9/25/21)* 19, Mary Hardin-Baylor (10/2/21)*	Tackles Tackles for Loss Interceptions  Category No collegiate statistics  Category Rushing Attempts Rushing Yards Long Rush	3, Sam Houston (9/23/23) 1, UTSA (9/2/23) LB/FR Season RB/S0
9, 3x, last Baylor (10/13/22)*  *at West Virginia  #31 LATRELL MCCUTCHIN  Career  4, Colorado (11/11/22)* 1, Rice (9/3/22)* 1, Rice (9/3/22)* 1, 3x, last vs. Utah (12/2/22)* 1, at UCLA (11/19/22)* 1, at Kansas (10/23/21)^  *at USC	Category Tackles Tackles For Loss Sacks Fumbles Forced Fumbles Recovered		6, Temple (11/12/22) 1, at Navy (10/22/22) 1, UTSA (9/2/23)  #42 CHRIS PEARSON Career  #35 MAURICE REED Career 9, at Belhaven (9/25/21)* 37, at Belhaven (9/25/21)* 19, Mary Hardin-Baylor (10/2/21)* 2, at McMurry (10/16/21)*	Tackles Tackles for Loss Interceptions  Category No collegiate statistics  Category Rushing Attempts Rushing Yards Long Rush Kickoff Returns	3, Sam Houston (9/23/23) 1, UTSA (9/2/23) LB/FR Season RB/S0
9, 3x, last Baylor (10/13/22)*  *at West Virginia  #31 LATRELL MCCUTCHIN  Career  4, Colorado (11/11/22)* 1, Rice (9/3/22)* 1, Rice (9/3/22)* 1, 3x, last vs. Utah (12/2/22)* 1, at UCLA (11/19/22)* 1, at Kansas (10/23/21)^	Category Tackles Tackles For Loss Sacks Fumbles Forced Fumbles Recovered		6, Temple (11/12/22) 1, at Navy (10/22/22) 1, UTSA (9/2/23)  #42 CHRIS PEARSON Career  #35 MAURICE REED Career 9, at Belhaven (9/25/21)* 37, at Belhaven (9/25/21)* 19, Mary Hardin-Baylor (10/2/21)* 2, at McMurry (10/16/21)* 30, at McMurry (10/16/21)*	Tackles Tackles for Loss Interceptions  Category No collegiate statistics  Category Rushing Attempts Rushing Yards Long Rush Kickoff Returns Kickoff Return Yards	3, Sam Houston (9/23/23) 1, UTSA (9/2/23) LB/FR Season RB/S0
9, 3x, last Baylor (10/13/22)*  *at West Virginia  #31 LATRELL MCCUTCHIN  Career  4, Colorado (11/11/22)* 1, Rice (9/3/22)* 1, Rice (9/3/22)* 1, 3x, last vs. Utah (12/2/22)* 1, at UCLA (11/19/22)* 1, at Kansas (10/23/21)^  *at USC ^at Oklahoma	Category Tackles Tackles For Loss Sacks Fumbles Forced Fumbles Recovered	Season	6, Temple (11/12/22) 1, at Navy (10/22/22) 1, UTSA (9/2/23)  #42 CHRIS PEARSON Career  #35 MAURICE REED Career 9, at Belhaven (9/25/21)* 37, at Belhaven (9/25/21)* 19, Mary Hardin-Baylor (10/2/21)* 2, at McMurry (10/16/21)*	Tackles Tackles for Loss Interceptions  Category No collegiate statistics  Category Rushing Attempts Rushing Yards Long Rush Kickoff Returns	3, Sam Houston (9/23/23) 1, UTSA (9/2/23) LB/FR Season RB/S0
9, 3x, last Baylor (10/13/22)*  *at West Virginia  #31 LATRELL MCCUTCHIN  Career  4, Colorado (11/11/22)* 1, Rice (9/3/22)* 1, Rice (9/3/22)* 1, 3x, last vs. Utah (12/2/22)* 1, at UCLA (11/19/22)* 1, at Kansas (10/23/21)^  *at USC ^at Oklahoma  #47 LATREVEON MCCUTCHIN	Category Tackles Tackles For Loss Sacks Fumbles Forced Fumbles Recovered PBU	Season LB/FR	6, Temple (11/12/22) 1, at Navy (10/22/22) 1, UTSA (9/2/23)  #42 CHRIS PEARSON Career  #35 MAURICE REED Career 9, at Belhaven (9/25/21)* 37, at Belhaven (9/25/21)* 19, Mary Hardin-Baylor (10/2/21)* 2, at McMurry (10/16/21)* 30, at McMurry (10/16/21)* 16, at McMurry (10/16/21)*	Tackles Tackles for Loss Interceptions  Category No collegiate statistics  Category Rushing Attempts Rushing Yards Long Rush Kickoff Returns Kickoff Return Yards	3, Sam Houston (9/23/23) 1, UTSA (9/2/23) LB/FR Season RB/S0
9, 3x, last Baylor (10/13/22)*  *at West Virginia  #31 LATRELL MCCUTCHIN  Career  4, Colorado (11/11/22)* 1, Rice (9/3/22)* 1, Rice (9/3/22)* 1, 3x, last vs. Utah (12/2/22)* 1, at UCLA (11/19/22)* 1, at Kansas (10/23/21)^  *at USC ^at Oklahoma	Category Tackles Tackles For Loss Sacks Fumbles Forced Fumbles Recovered	Season	6, Temple (11/12/22) 1, at Navy (10/22/22) 1, UTSA (9/2/23)  #42 CHRIS PEARSON Career  #35 MAURICE REED Career 9, at Belhaven (9/25/21)* 37, at Belhaven (9/25/21)* 19, Mary Hardin-Baylor (10/2/21)* 2, at McMurry (10/16/21)* 30, at McMurry (10/16/21)* 16, at McMurry (10/16/21)* *at Austin College	Tackles Tackles for Loss Interceptions  Category No collegiate statistics  Category Rushing Attempts Rushing Yards Long Rush Kickoff Returns Kickoff Return Yards	3, Sam Houston (9/23/23)  1, UTSA (9/2/23)  LB/FR Season  RB/SO Season
9, 3x, last Baylor (10/13/22)*  *at West Virginia  #31 LATRELL MCCUTCHIN  Career  4, Colorado (11/11/22)* 1, Rice (9/3/22)* 1, Rice (9/3/22)* 1, 3x, last vs. Utah (12/2/22)* 1, at UCLA (11/19/22)* 1, at Kansas (10/23/21)^  *at USC ^at Oklahoma  #47 LATREVEON MCCUTCHIN  Career 2, UTSA (9/2/23)	Category Tackles Tackles For Loss Sacks Fumbles Forced Fumbles Recovered PBU	LB/FR Season 2, UTSA (9/2/23)	6, Temple (11/12/22) 1, at Navy (10/22/22) 1, UTSA (9/2/23)  #42 CHRIS PEARSON Career  #35 MAURICE REED Career 9, at Belhaven (9/25/21)* 37, at Belhaven (9/25/21)* 19, Mary Hardin-Baylor (10/2/21)* 2, at McMurry (10/16/21)* 30, at McMurry (10/16/21)* 16, at McMurry (10/16/21)* *at Austin College  #95 TALEEQ ROBBINS	Tackles Tackles for Loss Interceptions  Category No collegiate statistics  Category Rushing Attempts Rushing Yards Long Rush Kickoff Returns Kickoff Return Yards Long Kickoff Return	3, Sam Houston (9/23/23)  1, UTSA (9/2/23)  LB/FR Season  RB/SO Season
9, 3x, last Baylor (10/13/22)*  *at West Virginia  #31 LATRELL MCCUTCHIN Career 4, Colorado (11/11/22)* 1, Rice (9/3/22)* 1, Rice (9/3/22)* 1, 3x, last vs. Utah (12/2/22)* 1, at UCLA (11/19/22)* 1, at Kansas (10/23/21)^  *at USC ^at Oklahoma  #47 LATREVEON MCCUTCHIN Career 2, UTSA (9/2/23)  #19 CALEB MCMICKLE	Category Tackles Tackles For Loss Sacks Fumbles Forced Fumbles Recovered PBU  Category Tackles	LB/FR Season 2, UTSA (9/2/23) QB/FR	6, Temple (11/12/22) 1, at Navy (10/22/22) 1, UTSA (9/2/23)  #42 CHRIS PEARSON Career  #35 MAURICE REED Career 9, at Belhaven (9/25/21)* 37, at Belhaven (9/25/21)* 19, Mary Hardin-Baylor (10/2/21)* 2, at McMurry (10/16/21)* 30, at McMurry (10/16/21)* 16, at McMurry (10/16/21)* *at Austin College  #95 TALEEQ ROBBINS Career	Tackles Tackles for Loss Interceptions  Category No collegiate statistics  Category Rushing Attempts Rushing Yards Long Rush Kickoff Returns Kickoff Return Yards Long Kickoff Return  Category  Category	3, Sam Houston (9/23/23)  1, UTSA (9/2/23)  LB/FR Season  RB/SO Season  DL/SO Season
9, 3x, last Baylor (10/13/22)*  *at West Virginia  #31 LATRELL MCCUTCHIN  Career  4, Colorado (11/11/22)* 1, Rice (9/3/22)* 1, Rice (9/3/22)* 1, 3x, last vs. Utah (12/2/22)* 1, at UCLA (11/19/22)* 1, at Kansas (10/23/21)^  *at USC ^at Oklahoma  #47 LATREVEON MCCUTCHIN  Career 2, UTSA (9/2/23)	Category Tackles Tackles For Loss Sacks Fumbles Forced Fumbles Recovered PBU  Category Tackles	LB/FR Season 2, UTSA (9/2/23)	6, Temple (11/12/22) 1, at Navy (10/22/22) 1, UTSA (9/2/23)  #42 CHRIS PEARSON Career  #35 MAURICE REED Career 9, at Belhaven (9/25/21)* 37, at Belhaven (9/25/21)* 19, Mary Hardin-Baylor (10/2/21)* 2, at McMurry (10/16/21)* 30, at McMurry (10/16/21)* 16, at McMurry (10/16/21)* *at Austin College  #95 TALEEQ ROBBINS Career 4, East Mississispipi CC (10/13/22)*	Tackles Tackles for Loss Interceptions  Category No collegiate statistics  Category Rushing Attempts Rushing Yards Long Rush Kickoff Returns Kickoff Return Yards Long Kickoff Return	3, Sam Houston (9/23/23)  1, UTSA (9/2/23)  LB/FR Season  RB/SO Season
9, 3x, last Baylor (10/13/22)*  *at West Virginia  #31 LATRELL MCCUTCHIN Career 4, Colorado (11/11/22)* 1, Rice (9/3/22)* 1, Rice (9/3/22)* 1, 3x, last vs. Utah (12/2/22)* 1, at UCLA (11/19/22)* 1, at Kansas (10/23/21)^  *at USC ^at Oklahoma  #47 LATREVEON MCCUTCHIN Career 2, UTSA (9/2/23)  #19 CALEB MCMICKLE	Category Tackles Tackles For Loss Sacks Fumbles Forced Fumbles Recovered PBU  Category Tackles	LB/FR Season 2, UTSA (9/2/23) QB/FR	6, Temple (11/12/22) 1, at Navy (10/22/22) 1, UTSA (9/2/23)  #42 CHRIS PEARSON Career  #35 MAURICE REED Career 9, at Belhaven (9/25/21)* 37, at Belhaven (9/25/21)* 19, Mary Hardin-Baylor (10/2/21)* 2, at McMurry (10/16/21)* 30, at McMurry (10/16/21)* 16, at McMurry (10/16/21)* *at Austin College  #95 TALEEQ ROBBINS Career	Tackles Tackles for Loss Interceptions  Category No collegiate statistics  Category Rushing Attempts Rushing Attempts Long Rush Kickoff Returns Kickoff Return Yards Long Kickoff Return  Category Tackles Tackles	3, Sam Houston (9/23/23)  1, UTSA (9/2/23)  LB/FR Season  RB/SO Season  DL/SO Season
9, 3x, last Baylor (10/13/22)*  *at West Virginia  #31 LATRELL MCCUTCHIN  Career  4, Colorado (11/11/22)* 1, Rice (9/3/22)* 1, Rice (9/3/22)* 1, 3x, last vs. Utah (12/2/22)* 1, at UCLA (11/19/22)* 1, at Kansas (10/23/21)^  *at USC ^at Oklahoma  #47 LATREVEON MCCUTCHIN  Career 2, UTSA (9/2/23)  #19 CALEB MCMICKLE	Category Tackles Tackles For Loss Sacks Fumbles Forced Fumbles Recovered PBU  Category Tackles	LB/FR Season 2, UTSA (9/2/23) QB/FR	6, Temple (11/12/22) 1, at Navy (10/22/22) 1, UTSA (9/2/23)  #42 CHRIS PEARSON Career  #35 MAURICE REED Career 9, at Belhaven (9/25/21)* 37, at Belhaven (9/25/21)* 19, Mary Hardin-Baylor (10/2/21)* 2, at McMurry (10/16/21)* 30, at McMurry (10/16/21)* 16, at McMurry (10/16/21)* *at Austin College  #95 TALEEQ ROBBINS Career 4, East Mississispipi CC (10/13/22)* 1.5, East Central CC (10/6/22)*	Tackles Tackles for Loss Interceptions  Category No collegiate statistics  Category Rushing Attempts Rushing Yards Long Rush Kickoff Returns Kickoff Return Yards Long Kickoff Return  Category Tackles Tackles For Loss * Sacks	3, Sam Houston (9/23/23)  1, UTSA (9/2/23)  LB/FR Season  RB/SO Season  DL/SO Season
9, 3x, last Baylor (10/13/22)*  *at West Virginia  #31 LATRELL MCCUTCHIN  Career  4, Colorado (11/11/22)* 1, Rice (9/3/22)* 1, Rice (9/3/22)* 1, 3x, last vs. Utah (12/2/22)* 1, at UCLA (11/19/22)* 1, at Kansas (10/23/21)^  *at USC ^at Oklahoma  #47 LATREVEON MCCUTCHIN  Career 2, UTSA (9/2/23)  #19 CALEB MCMICKLE	Category Tackles Tackles For Loss Sacks Fumbles Forced Fumbles Recovered PBU  Category Tackles	LB/FR Season 2, UTSA (9/2/23) QB/FR	6, Temple (11/12/22) 1, at Navy (10/22/22) 1, UTSA (9/2/23)  #42 CHRIS PEARSON Career  #35 MAURICE REED Career 9, at Belhaven (9/25/21)* 37, at Belhaven (9/25/21)* 19, Mary Hardin-Baylor (10/2/21)* 2, at McMurry (10/16/21)* 30, at McMurry (10/16/21)* 16, at McMurry (10/16/21)* *at Austin College  #95 TALEEQ ROBBINS Career 4, East Mississisppi CC (10/13/22)* 1.5, East Central CC (10/6/22)* 0.5, East Mississisppi CC (10/13/22) 1, Northwest Mississippi CC (10/27	Tackles Tackles for Loss Interceptions  Category No collegiate statistics  Category Rushing Attempts Rushing Attempts Long Rush Kickoff Return Kickoff Return Yards Long Kickoff Return  Category Tackles Tackles Tackles For Loss * Sacks /22)* PBU	3, Sam Houston (9/23/23)  1, UTSA (9/2/23)  LB/FR Season  RB/SO Season  DL/SO Season
9, 3x, last Baylor (10/13/22)*  *at West Virginia  #31 LATRELL MCCUTCHIN Career 4, Colorado (11/11/22)* 1, Rice (9/3/22)* 1, Rice (9/3/22)* 1, 3x, last vs. Utah (12/2/22)* 1, at UCLA (11/19/22)* 1, at Kansas (10/23/21)^  *at USC ^at Oklahoma  #47 LATREVEON MCCUTCHIN Career 2, UTSA (9/2/23)  #19 CALEB MCMICKLE	Category Tackles Tackles For Loss Sacks Fumbles Forced Fumbles Recovered PBU  Category Tackles	LB/FR Season 2, UTSA (9/2/23) QB/FR	6, Temple (11/12/22) 1, at Navy (10/22/22) 1, UTSA (9/2/23)  #42 CHRIS PEARSON Career  #35 MAURICE REED Career 9, at Belhaven (9/25/21)* 37, at Belhaven (9/25/21)* 19, Mary Hardin-Baylor (10/2/21)* 2, at McMurry (10/16/21)* 30, at McMurry (10/16/21)* 16, at McMurry (10/16/21)* *at Austin College  #95 TALEEQ ROBBINS Career 4, East Mississisppi CC (10/13/22)* 1.5, East Central CC (10/6/22)* 0.5, East Mississisppi CC (10/13/22)*	Tackles Tackles for Loss Interceptions  Category No collegiate statistics  Category Rushing Attempts Rushing Attempts Long Rush Kickoff Return Kickoff Return Yards Long Kickoff Return  Category Tackles Tackles Tackles For Loss * Sacks /22)* PBU	3, Sam Houston (9/23/23)  1, UTSA (9/2/23)  LB/FR Season  RB/SO Season  DL/SO Season
9, 3x, last Baylor (10/13/22)*  *at West Virginia  #31 LATRELL MCCUTCHIN Career 4, Colorado (11/11/22)* 1, Rice (9/3/22)* 1, Rice (9/3/22)* 1, 3x, last vs. Utah (12/2/22)* 1, at UCLA (11/19/22)* 1, at Kansas (10/23/21)^  *at USC ^at Oklahoma  #47 LATREVEON MCCUTCHIN Career 2, UTSA (9/2/23)  #19 CALEB MCMICKLE	Category Tackles Tackles For Loss Sacks Fumbles Forced Fumbles Recovered PBU  Category Tackles	LB/FR Season 2, UTSA (9/2/23) QB/FR	6, Temple (11/12/22) 1, at Navy (10/22/22) 1, UTSA (9/2/23)  #42 CHRIS PEARSON Career  #35 MAURICE REED Career 9, at Belhaven (9/25/21)* 37, at Belhaven (9/25/21)* 19, Mary Hardin-Baylor (10/2/21)* 2, at McMurry (10/16/21)* 30, at McMurry (10/16/21)* 16, at McMurry (10/16/21)* *at Austin College  #95 TALEEQ ROBBINS Career 4, East Mississisppi CC (10/13/22)* 1.5, East Central CC (10/6/22)* 0.5, East Mississisppi CC (10/13/22) 1, Northwest Mississippi CC (10/27	Tackles Tackles for Loss Interceptions  Category No collegiate statistics  Category Rushing Attempts Rushing Attempts Long Rush Kickoff Return Kickoff Return Yards Long Kickoff Return  Category Tackles Tackles Tackles For Loss * Sacks /22)* PBU	3, Sam Houston (9/23/23)  1, UTSA (9/2/23)  LB/FR Season  RB/SO Season  DL/SO Season

		CAREE	RHIGHS		
#8 MALIK ROBINSON		LB/SR	#21 STACY SNEED		RB/SO
Career	Category	Season	Career	Category	Season
11, at Texas Tech (9/30/23)	Tackles	11, at Texas Tech (9/30/23)	20, at Navy (10/22/22)	Rushing Attempts	9, at Rice (9/9/23)
2, at Butler CC (10/19/19)*	Tackles for Loss	0.5, 2x, last at Rice (9/9/23)	143, Temple (11/12/22)	Rushing Yards	41, at Rice (9/9/23)
0.5, 3x, last at UTSA (9/3/22)	Sacks		52, at SMU (11/5/22)	Long Rush	17, UTSA (9/2/23)
1, 2x, last at Texas Tech (9/10/22)	PBU		2, 2x, last Temple (11/12/22)	Rushing Touchdowns	1, at Rice (9/9/23)
1, 2x, last vs. Hawaii (12/24/20)	Fumbles Forced		4, at SMU (11/5/22)	Receptions	3, 3x, last Sam Houston (9/23/23)
1, Navy (9/25/21)	Fumbles Recovered		65, Sam Houston (9/23/23)	Receiving Yards	65, Sam Houston (9/23/23)
			1, Sam Houston (9/23/23)	Receiving Touchdowns	1, Sam Houston (9/23/23)
*at Fort Scott Community College			58, Sam Houston (9/23/23)	Long Reception	58, Sam Houston (9/23/23)
#80 JETT RUNION		TE/FR	#15 JAKE SOCK		QB/FR
Career	Category	Season	Career	Category	Season
	No collegiate statistics			No collegiate statistics	
#26 RE'SHAUN SANFORD II		RB/FR	#34 JALYN STANFORD		DB/FR
Career	Category	Season	Career	Category	Season
	No collegiate statistics		1, at Rice (9/9/23)	Tackles	1, at Rice (9/9/23)
#83 PEYTON SAWYER		WR/SR			
Career	Category	Season	#90 ZYKEIUS STRONG		DL/JR
3, 3x, last USF (10/29/22)	Receptions	1, at Texas Tech (9/30/23)	Career	Category	Season
53, Tulsa (11/26/22)	Receiving Yards	1, at Texas Tech (9/30/23)	8, Highland CC (11/7/21)*	Tackles	3, at Rice, (9/9/23)
53, Tulsa (11/26/22)	Long Reception	1, at Texas Tech (9/30/23)	3.0, Highland CC (11/7/21)*	Tackles For Loss	
1, USF (10/29/22)	Receiving Touchdowns		1.5, Highland CC (11/7/21)*	Sacks	
1, 2x, last vs. Louisiana (12/23/22)	Punt Returns		1, 2x, last Highland CC (11/7/21)*	Fumbles Forced	
25, 2x, last vs. Louisiana (12/23/22			1, Fort Scott CC (11/25/21)*	PBU	
25, 2x, last vs. Louisiana (12/23/22					
4, Temple (11/12/22)	Kickoff Returns	2, at Rice (9/9/23)	*at Hutchinson Community College		
83, Temple (11/12/22)	Kickoff Return Yards	22, at Rice (9/9/23)			
35, Temple (11/12/22)	Long Kickoff Return	14, at Rice (9/9/23)	#43 MICAH SWEATS		DB/FR
"		22/52	Career	Category	Season
#37 JAMAAL SHAW	Catamann	DB/FR		No collegiate statistics	
Career	Category	Season	#42 HUNTER TEICHMAN		WR/FR
	No collegiate statistics			Category	
#32 Alirrey Smith	NO COILEGIATE STATISTICS	LR/SO	Career	Category No collegiate statistics	Season
#32 AUBREY SMITH		LB/SO Season		<b>Category</b> No collegiate statistics	
Career	Category	LB/SO Season	Career		Season
<b>Career</b> 2, Cal (10/15/22)*	<b>Category</b> Tackles			No collegiate statistics	
<b>Career</b> 2, Cal (10/15/22)* 1.0, at Minnesota (9/17/22)*	Category		Career #45 NADAME TUCKER Career		Season DL/JR
<b>Career</b> 2, Cal (10/15/22)* 1.0, at Minnesota (9/17/22)* 1.0, at Minnesota (9/17/22)*	Category Tackles Tackles For Loss Sacks		Career #45 NADAME TUCKER	No collegiate statistics  Category	Season DL/JR Season
Career 2, Cal (10/15/22)* 1.0, at Minnesota (9/17/22)* 1.0, at Minnesota (9/17/22)* 1, Cal (10/15/22)*	Category Tackles Tackles For Loss		#45 NADAME TUCKER Career 10, Garden City (10/2/21)*	No collegiate statistics  Category Tackles	Season DL/JR Season
<b>Career</b> 2, Cal (10/15/22)* 1.0, at Minnesota (9/17/22)* 1.0, at Minnesota (9/17/22)*	Category Tackles Tackles For Loss Sacks Fumbles Forced		#45 NADAME TUCKER Career 10, Garden City (10/2/21)* 3.5, Hinds CC (12/4/21)*	No collegiate statistics  Category Tackles Tackles For Loss	Season DL/JR Season
Career 2, Cal (10/15/22)* 1.0, at Minnesota (9/17/22)* 1.0, at Minnesota (9/17/22)* 1, Cal (10/15/22)*	Category Tackles Tackles For Loss Sacks Fumbles Forced		#45 NADAME TUCKER Career 10, Garden City (10/2/21)* 3.5, Hinds CC (12/4/21)* 2.5, Highland CC (10/16/21)*	Category Tackles Tackles For Loss Sacks	Season DL/JR Season
Career 2, Cal (10/15/22)* 1.0, at Minnesota (9/17/22)* 1.0, at Minnesota (9/17/22)* 1, Cal (10/15/22)* 1, at USC (11/11/22)*	Category Tackles Tackles For Loss Sacks Fumbles Forced		#45 NADAME TUCKER Career 10, Garden City (10/2/21)* 3.5, Hinds CC (12/4/21)* 2.5, Highland CC (10/16/21)* 1, Fort Scott CC (9/25/21)*	Category Tackles Tackles For Loss Sacks Forced Fumbles Fumbles Recovered	Season DL/JR Season
Career 2, Cal (10/15/22)* 1.0, at Minnesota (9/17/22)* 1.0, at Minnesota (9/17/22)* 1, Cal (10/15/22)* 1, at USC (11/11/22)* *at Colorado #1 DONOVAN SMITH	Category Tackles Tackles For Loss Sacks Fumbles Forced PBU	Season QB/JR	#45 NADAME TUCKER Career 10, Garden City (10/2/21)* 3.5, Hinds CC (12/4/21)* 2.5, Highland CC (10/16/21)* 1, Fort Scott CC (9/25/21)* 1, Fort Scott CC (9/25/21)* 1, 2x, last Garden City CC (11/21/2)*	Category Tackles Tackles For Loss Sacks Forced Fumbles Fumbles Recovered	Season DL/JR Season
Career 2, Cal (10/15/22)* 1.0, at Minnesota (9/17/22)* 1.0, at Minnesota (9/17/22)* 1, Cal (10/15/22)* 1, at USC (11/11/22)* *at Colorado #1 DONOVAN SMITH Career	Category Tackles Tackles For Loss Sacks Fumbles Forced PBU  Category	Season QB/JR Season	#45 NADAME TUCKER Career 10, Garden City (10/2/21)* 3.5, Hinds CC (12/4/21)* 2.5, Highland CC (10/16/21)* 1, Fort Scott CC (9/25/21)* 1, Fort Scott CC (9/25/21)*	Category Tackles Tackles For Loss Sacks Forced Fumbles Fumbles Recovered	Season DL/JR Season
Career 2, Cal (10/15/22)* 1.0, at Minnesota (9/17/22)* 1.0, at Minnesota (9/17/22)* 1, Cal (10/15/22)* 1, at USC (11/11/22)* *at Colorado  #1 DONOVAN SMITH Career 58, Houston (9/10/22)*	Category Tackles Tackles For Loss Sacks Fumbles Forced PBU  Category Passing Attempts	QB/JR Season 42, at Rice (9/9/23)	#45 NADAME TUCKER Career 10, Garden City (10/2/21)* 3.5, Hinds CC (12/4/21)* 2.5, Highland CC (10/16/21)* 1, Fort Scott CC (9/25/21)* 1, Fort Scott CC (9/25/21)* 1, 2x, last Garden City CC (11/21/2)* *at Hutchinson Community College	Category Tackles Tackles For Loss Sacks Forced Fumbles Fumbles Recovered	Season  DL/JR Season 3, Sam Houston (9/23/23)
Career 2, Cal (10/15/22)* 1.0, at Minnesota (9/17/22)* 1.0, at Minnesota (9/17/22)* 1, Cal (10/15/22)* 1, at USC (11/11/22)* *at Colorado  #1 DONOVAN SMITH Career 58, Houston (9/10/22)* 37, Texas (9/24/22)*	Category Tackles Tackles For Loss Sacks Fumbles Forced PBU  Category Passing Attempts Passing Completions	QB/JR Season 42, at Rice (9/9/23) 31, Sam Houston (9/23/23)	#45 NADAME TUCKER  Career 10, Garden City (10/2/21)* 3.5, Hinds CC (12/4/21)* 2.5, Highland CC (10/16/21)* 1, Fort Scott CC (9/25/21)* 1, Fort Scott CC (9/25/21)* 1, 2x, last Garden City CC (11/21/20)* *at Hutchinson Community College  #55 CAVAN TULEY	Category Tackles Tackles For Loss Sacks Forced Fumbles Fumbles Recovered 1)* PBU	Season  DL/JR Season 3, Sam Houston (9/23/23)  DL/R-FR
Career 2, Cal (10/15/22)* 1.0, at Minnesota (9/17/22)* 1.0, at Minnesota (9/17/22)* 1, Cal (10/15/22)* 1, at USC (11/11/22)* *at Colorado  #1 DONOVAN SMITH Career 58, Houston (9/10/22)* 37, Texas (9/24/22)* 359, at Kansas State (10/1/22)*	Category Tackles Tackles For Loss Sacks Fumbles Forced PBU  Category Passing Attempts Passing Completions Passing Yards	QB/JR Season 42, at Rice (9/9/23) 31, Sam Houston (9/23/23) 336, at Texas Tech (9/30/23)	#45 NADAME TUCKER Career 10, Garden City (10/2/21)* 3.5, Hinds CC (12/4/21)* 2.5, Highland CC (10/16/21)* 1, Fort Scott CC (9/25/21)* 1, Fort Scott CC (9/25/21)* 1, 2x, last Garden City CC (11/21/2* *at Hutchinson Community College #55 CAVAN TULEY Career	Category Tackles Tackles For Loss Sacks Forced Fumbles Fumbles Recovered 1)* PBU  Category	DL/JR Season 3, Sam Houston (9/23/23)  DL/R-FR Season
Career 2, Cal (10/15/22)* 1.0, at Minnesota (9/17/22)* 1.0, at Minnesota (9/17/22)* 1, Cal (10/15/22)* 1, at USC (11/11/22)* *at Colorado  #1 DONOVAN SMITH Career 58, Houston (9/10/22)* 37, Texas (9/24/22)* 359, at Kansas State (10/1/22)* 58, at Kansas State (10/1/22)*	Category Tackles Tackles For Loss Sacks Fumbles Forced PBU  Category Passing Attempts Passing Completions Passing Yards Long Pass	QB/JR Season 42, at Rice (9/9/23) 31, Sam Houston (9/23/23) 336, at Texas Tech (9/30/23) 53, TCU (9/16/23)	#45 NADAME TUCKER  Career 10, Garden City (10/2/21)* 3.5, Hinds CC (12/4/21)* 2.5, Highland CC (10/16/21)* 1, Fort Scott CC (9/25/21)* 1, 2x, last Garden City CC (11/21/2)* *at Hutchinson Community College #55 CAVAN TULEY Career 1, Sam Houston (9/23/23)	Category Tackles Tackles For Loss Sacks Forced Fumbles Fumbles Recovered 1)* PBU  Category Tackles	DL/JR Season 3, Sam Houston (9/23/23)  DL/R-FR Season 1, Sam Houston (9/23/23)
Career 2, Cal (10/15/22)* 1.0, at Minnesota (9/17/22)* 1.0, at Minnesota (9/17/22)* 1, Cal (10/15/22)* 1, at USC (11/11/22)* *at Colorado  #1 DONOVAN SMITH Career 58, Houston (9/10/22)* 37, Texas (9/24/22)* 359, at Kansas State (10/1/22)* 58, at Kansas State (10/1/22)* 4, 2x, last at Texas Tech (9/30/23)	Category Tackles Tackles For Loss Sacks Fumbles Forced PBU  Category Passing Attempts Passing Completions Passing Yards Long Pass Passing Touchdowns	QB/JR Season 42, at Rice (9/9/23) 31, Sam Houston (9/23/23) 336, at Texas Tech (9/30/23) 53, TCU (9/16/23) 4, at Texas Tech (9/30/23)	#45 NADAME TUCKER Career 10, Garden City (10/2/21)* 3.5, Hinds CC (12/4/21)* 2.5, Highland CC (10/16/21)* 1, Fort Scott CC (9/25/21)* 1, Fort Scott CC (9/25/21)* 1, 2x, last Garden City CC (11/21/2* *at Hutchinson Community College #55 CAVAN TULEY Career	Category Tackles Tackles For Loss Sacks Forced Fumbles Fumbles Recovered 1)* PBU  Category	DL/JR Season 3, Sam Houston (9/23/23)  DL/R-FR Season
Career 2, Cal (10/15/22)* 1.0, at Minnesota (9/17/22)* 1.0, at Minnesota (9/17/22)* 1, Cal (10/15/22)* 1, at USC (11/11/22)* *at Colorado  #1 DONOVAN SMITH  Career 58, Houston (9/10/22)* 37, Texas (9/24/22)* 359, at Kansas State (10/1/22)* 58, at Kansas State (10/1/22)* 4, 2x, last at Texas Tech (9/30/23) 21, Houston (9/10/22)*	Category Tackles Tackles For Loss Sacks Fumbles Forced PBU  Category Passing Attempts Passing Completions Passing Yards Long Pass Passing Touchdowns Rushing Attempts	QB/JR Season 42, at Rice (9/9/23) 31, Sam Houston (9/23/23) 336, at Texas Tech (9/30/23) 53, TCU (9/16/23) 4, at Texas Tech (9/30/23) 16, at Rice (9/9/23)	#45 NADAME TUCKER  Career  10, Garden City (10/2/21)* 3.5, Hinds CC (12/4/21)* 2.5, Highland CC (10/16/21)* 1, Fort Scott CC (9/25/21)* 1, Fort Scott CC (9/25/21)* 1, 2x, last Garden City CC (11/21/2*  *at Hutchinson Community College  #55 CAVAN TULEY  Career 1, Sam Houston (9/23/23) 1, Sam Houston (9/23/23)	Category Tackles Tackles For Loss Sacks Forced Fumbles Fumbles Recovered 1)* PBU  Category Tackles	DL/JR Season 3, Sam Houston (9/23/23)  DL/R-FR Season 1, Sam Houston (9/23/23) 1, Sam Houston (9/23/23)
Career 2, Cal (10/15/22)* 1.0, at Minnesota (9/17/22)* 1.0, at Minnesota (9/17/22)* 1, Cal (10/15/22)* 1, at USC (11/11/22)* *at Colorado  #1 DONOVAN SMITH  Career 58, Houston (9/10/22)* 37, Texas (9/24/22)* 359, at Kansas State (10/1/22)* 58, at Kansas State (10/1/22)* 4, 2x, last at Texas Tech (9/30/23) 21, Houston (9/10/22)* 59, at Texas Tech (9/30/23)	Category Tackles Tackles For Loss Sacks Fumbles Forced PBU  Category Passing Attempts Passing Completions Passing Yards Long Pass Passing Touchdowns Rushing Attempts Rushing Yards	QB/JR Season 42, at Rice (9/9/23) 31, Sam Houston (9/23/23) 336, at Texas Tech (9/30/23) 53, TCU (9/16/23) 4, at Texas Tech (9/30/23) 16, at Rice (9/9/23) 59, at Texas Tech (9/30/23)	#45 NADAME TUCKER  Career 10, Garden City (10/2/21)* 3.5, Hinds CC (12/4/21)* 2.5, Highland CC (10/16/21)* 1, Fort Scott CC (9/25/21)* 1, 2x, last Garden City CC (11/21/2)* *at Hutchinson Community College #55 CAVAN TULEY  Career 1, Sam Houston (9/23/23) 1, Sam Houston (9/23/23) #19 JUSTICE UGO	Category Tackles Tackles For Loss Sacks Forced Fumbles Fumbles Recovered 1)* PBU  Category Tackles TFL	DL/JR Season 3, Sam Houston (9/23/23)  DL/R-FR Season 1, Sam Houston (9/23/23) 1, Sam Houston (9/23/23) DB/SO
Career 2, Cal (10/15/22)* 1.0, at Minnesota (9/17/22)* 1.0, at Minnesota (9/17/22)* 1, Cal (10/15/22)* 1, at USC (11/11/22)* *at Colorado  #1 DONOVAN SMITH  Career 58, Houston (9/10/22)* 37, Texas (9/24/22)* 359, at Kansas State (10/1/22)* 58, at Kansas State (10/1/22)* 4, 2x, last at Texas Tech (9/30/23) 21, Houston (9/10/22)* 59, at Texas Tech (9/30/23) 3, at Rice (9/9/23)	Category Tackles Tackles For Loss Sacks Fumbles Forced PBU  Category Passing Attempts Passing Completions Passing Yards Long Pass Passing Touchdowns Rushing Attempts Rushing Touchdowns	QB/JR Season 42, at Rice (9/9/23) 31, Sam Houston (9/23/23) 336, at Texas Tech (9/30/23) 53, TCU (9/16/23) 4, at Texas Tech (9/30/23) 16, at Rice (9/9/23) 59, at Texas Tech (9/30/23) 3, at Rice (9/9/23)	#45 NADAME TUCKER  Career 10, Garden City (10/2/21)* 3.5, Hinds CC (12/4/21)* 2.5, Highland CC (10/16/21)* 1, Fort Scott CC (9/25/21)* 1, Fort Scott CC (9/25/21)* 1, 2x, last Garden City CC (11/21/2*)*  *at Hutchinson Community College  #55 CAVAN TULEY  Career 1, Sam Houston (9/23/23) 1, Sam Houston (9/23/23)  #19 JUSTICE UGO  Career	Category Tackles Tackles For Loss Sacks Forced Fumbles Fumbles Recovered 1)* PBU  Category Tackles TFL  Category	DL/JR Season 3, Sam Houston (9/23/23)  DL/R-FR Season 1, Sam Houston (9/23/23) 1, Sam Houston (9/23/23)
Career 2, Cal (10/15/22)* 1.0, at Minnesota (9/17/22)* 1.0, at Minnesota (9/17/22)* 1, Cal (10/15/22)* 1, at USC (11/11/22)* *at Colorado  #1 DONOVAN SMITH  Career 58, Houston (9/10/22)* 37, Texas (9/24/22)* 359, at Kansas State (10/1/22)* 58, at Kansas State (10/1/22)* 4, 2x, last at Texas Tech (9/30/23) 21, Houston (9/10/22)* 59, at Texas Tech (9/30/23) 3, at Rice (9/9/23) 27, Houston (9/10/22)*	Category Tackles Tackles For Loss Sacks Fumbles Forced PBU  Category Passing Attempts Passing Completions Passing Yards Long Pass Passing Touchdowns Rushing Attempts Rushing Touchdowns Long Rush	QB/JR Season 42, at Rice (9/9/23) 31, Sam Houston (9/23/23) 336, at Texas Tech (9/30/23) 53, TCU (9/16/23) 4, at Texas Tech (9/30/23) 16, at Rice (9/9/23) 59, at Texas Tech (9/30/23)	#45 NADAME TUCKER  Career 10, Garden City (10/2/21)* 3.5, Hinds CC (12/4/21)* 2.5, Highland CC (10/16/21)* 1, Fort Scott CC (9/25/21)* 1, Fort Scott CC (9/25/21)* 1, 2x, last Garden City CC (11/21/2)*  *at Hutchinson Community College  #55 CAVAN TULEY  Career 1, Sam Houston (9/23/23) 1, Sam Houston (9/23/23)  #19 JUSTICE UGO  Career 5, Trinity Valley (10/16/21)*	Category Tackles Tackles For Loss Sacks Forced Fumbles Fumbles Recovered 1)* PBU  Category Tackles TFL  Category Tackles	DL/JR Season 3, Sam Houston (9/23/23)  DL/R-FR Season 1, Sam Houston (9/23/23) 1, Sam Houston (9/23/23) DB/SO
Career 2, Cal (10/15/22)* 1.0, at Minnesota (9/17/22)* 1.0, at Minnesota (9/17/22)* 1, Cal (10/15/22)* 1, at USC (11/11/22)* *at Colorado  #1 DONOVAN SMITH  Career 58, Houston (9/10/22)* 37, Texas (9/24/22)* 359, at Kansas State (10/1/22)* 58, at Kansas State (10/1/22)* 4, 2x, last at Texas Tech (9/30/23) 21, Houston (9/10/22)* 59, at Texas Tech (9/30/23) 3, at Rice (9/9/23) 27, Houston (9/10/22)* 1, Oklahoma (11/26/22)*	Category Tackles Tackles For Loss Sacks Fumbles Forced PBU  Category Passing Attempts Passing Completions Passing Yards Long Pass Passing Touchdowns Rushing Attempts Rushing Touchdowns Long Rush Receptions	QB/JR Season 42, at Rice (9/9/23) 31, Sam Houston (9/23/23) 336, at Texas Tech (9/30/23) 53, TCU (9/16/23) 4, at Texas Tech (9/30/23) 16, at Rice (9/9/23) 59, at Texas Tech (9/30/23) 3, at Rice (9/9/23)	#45 NADAME TUCKER  Career  10, Garden City (10/2/21)* 3.5, Hinds CC (12/4/21)* 2.5, Highland CC (10/16/21)* 1, Fort Scott CC (9/25/21)* 1, Fort Scott CC (9/25/21)* 1, 2x, last Garden City CC (11/21/2)*  *at Hutchinson Community College  #55 CAVAN TULEY  Career 1, Sam Houston (9/23/23) 1, Sam Houston (9/23/23)  #19 JUSTICE UGO  Career 5, Trinity Valley (10/16/21)* 1, 2x, last at Tyler (10/23/21)*	Category Tackles Tackles For Loss Sacks Forced Fumbles Fumbles Recovered 1)* PBU  Category Tackles TFL  Category Tackles Interceptions	DL/JR Season 3, Sam Houston (9/23/23)  DL/R-FR Season 1, Sam Houston (9/23/23) 1, Sam Houston (9/23/23) DB/SO
Career 2, Cal (10/15/22)* 1.0, at Minnesota (9/17/22)* 1.0, at Minnesota (9/17/22)* 1, Cal (10/15/22)* 1, at USC (11/11/22)* *at Colorado  #1 DONOVAN SMITH  Career 58, Houston (9/10/22)* 37, Texas (9/24/22)* 359, at Kansas State (10/1/22)* 58, at Kansas State (10/1/22)* 4, 2x, last at Texas Tech (9/30/23) 21, Houston (9/10/22)* 59, at Texas Tech (9/30/23) 3, at Rice (9/9/23) 27, Houston (9/10/22)* 1, Oklahoma (11/26/22)* 15, Oklahoma (11/26/22)*	Category Tackles Tackles For Loss Sacks Fumbles Forced PBU  Category Passing Attempts Passing Completions Passing Yards Long Pass Passing Touchdowns Rushing Attempts Rushing Touchdowns Long Rush Receptions Receiving Yards	QB/JR Season 42, at Rice (9/9/23) 31, Sam Houston (9/23/23) 336, at Texas Tech (9/30/23) 53, TCU (9/16/23) 4, at Texas Tech (9/30/23) 16, at Rice (9/9/23) 59, at Texas Tech (9/30/23) 3, at Rice (9/9/23)	#45 NADAME TUCKER  Career 10, Garden City (10/2/21)* 3.5, Hinds CC (12/4/21)* 2.5, Highland CC (10/16/21)* 1, Fort Scott CC (9/25/21)* 1, Fort Scott CC (9/25/21)* 1, 2x, last Garden City CC (11/21/2)*  *at Hutchinson Community College  #55 CAVAN TULEY  Career 1, Sam Houston (9/23/23) 1, Sam Houston (9/23/23)  #19 JUSTICE UGO  Career 5, Trinity Valley (10/16/21)*	Category Tackles Tackles For Loss Sacks Forced Fumbles Fumbles Recovered 1)* PBU  Category Tackles TFL  Category Tackles Interceptions	DL/JR Season 3, Sam Houston (9/23/23)  DL/R-FR Season 1, Sam Houston (9/23/23) 1, Sam Houston (9/23/23) DB/SO
Career 2, Cal (10/15/22)* 1.0, at Minnesota (9/17/22)* 1.0, at Minnesota (9/17/22)* 1, Cal (10/15/22)* 1, at USC (11/11/22)* *at Colorado  #1 DONOVAN SMITH  Career 58, Houston (9/10/22)* 37, Texas (9/24/22)* 359, at Kansas State (10/1/22)* 58, at Kansas State (10/1/22)* 4, 2x, last at Texas Tech (9/30/23) 21, Houston (9/10/22)* 59, at Texas Tech (9/30/23) 3, at Rice (9/9/23) 27, Houston (9/10/22)* 1, Oklahoma (11/26/22)*	Category Tackles Tackles For Loss Sacks Fumbles Forced PBU  Category Passing Attempts Passing Completions Passing Yards Long Pass Passing Touchdowns Rushing Attempts Rushing Touchdowns Long Rush Receptions	QB/JR Season 42, at Rice (9/9/23) 31, Sam Houston (9/23/23) 336, at Texas Tech (9/30/23) 53, TCU (9/16/23) 4, at Texas Tech (9/30/23) 16, at Rice (9/9/23) 59, at Texas Tech (9/30/23) 3, at Rice (9/9/23)	#45 NADAME TUCKER  Career 10, Garden City (10/2/21)* 3.5, Hinds CC (12/4/21)* 1, Fort Scott CC (9/25/21)* 1, Fort Scott CC (9/25/21)* 1, 2x, last Garden City CC (11/21/2)* *at Hutchinson Community College #55 CAVAN TULEY Career 1, Sam Houston (9/23/23) 1, Sam Houston (9/23/23) #19 JUSTICE UGO Career 5, Trinity Valley (10/16/21)* 1, 2x, last at Tyler (10/23/21)* 2, 2x, last Trinity Valley (10/16/21)*	Category Tackles Tackles For Loss Sacks Forced Fumbles Fumbles Recovered 1)* PBU  Category Tackles TFL  Category Tackles Interceptions	DL/JR Season 3, Sam Houston (9/23/23)  DL/R-FR Season 1, Sam Houston (9/23/23) 1, Sam Houston (9/23/23) DB/SO
Career 2, Cal (10/15/22)* 1.0, at Minnesota (9/17/22)* 1.0, at Minnesota (9/17/22)* 1, Cal (10/15/22)* 1, at USC (11/11/22)*  *at Colorado  #1 DONOVAN SMITH  Career 58, Houston (9/10/22)* 37, Texas (9/24/22)* 359, at Kansas State (10/1/22)* 58, at Kansas State (10/1/22)* 4, 2x, last at Texas Tech (9/30/23) 21, Houston (9/10/22)* 59, at Texas Tech (9/30/23) 3, at Rice (9/9/23) 27, Houston (9/10/22)* 1, Oklahoma (11/26/22)* 15, Oklahoma (11/26/22)*	Category Tackles Tackles For Loss Sacks Fumbles Forced PBU  Category Passing Attempts Passing Completions Passing Yards Long Pass Passing Touchdowns Rushing Attempts Rushing Touchdowns Long Rush Receptions Receiving Yards	QB/JR Season 42, at Rice (9/9/23) 31, Sam Houston (9/23/23) 336, at Texas Tech (9/30/23) 53, TCU (9/16/23) 4, at Texas Tech (9/30/23) 16, at Rice (9/9/23) 59, at Texas Tech (9/30/23) 3, at Rice (9/9/23)	#45 NADAME TUCKER  Career  10, Garden City (10/2/21)* 3.5, Hinds CC (12/4/21)* 2.5, Highland CC (10/16/21)* 1, Fort Scott CC (9/25/21)* 1, Fort Scott CC (9/25/21)* 1, 2x, last Garden City CC (11/21/2)*  *at Hutchinson Community College  #55 CAVAN TULEY  Career 1, Sam Houston (9/23/23) 1, Sam Houston (9/23/23)  #19 JUSTICE UGO  Career 5, Trinity Valley (10/16/21)* 1, 2x, last at Tyler (10/23/21)*	Category Tackles Tackles For Loss Sacks Forced Fumbles Fumbles Recovered 1)* PBU  Category Tackles TFL  Category Tackles Interceptions	DL/JR Season 3, Sam Houston (9/23/23)  DL/R-FR Season 1, Sam Houston (9/23/23) 1, Sam Houston (9/23/23) DB/SO
Career 2, Cal (10/15/22)* 1.0, at Minnesota (9/17/22)* 1.0, at Minnesota (9/17/22)* 1, Cal (10/15/22)* 1, at USC (11/11/22)*  *at Colorado  #1 DONOVAN SMITH Career 58, Houston (9/10/22)* 37, Texas (9/24/22)* 359, at Kansas State (10/1/22)* 58, at Kansas State (10/1/22)* 4, 2x, last at Texas Tech (9/30/23) 21, Houston (9/10/22)* 59, at Texas Tech (9/30/23) 3, at Rice (9/9/23) 27, Houston (9/10/22)* 1, Oklahoma (11/26/22)* 15, Oklahoma (11/26/22)* 1, Oklahoma (11/26/22)* * *at Texas Tech	Category Tackles Tackles For Loss Sacks Fumbles Forced PBU  Category Passing Attempts Passing Completions Passing Yards Long Pass Passing Touchdowns Rushing Attempts Rushing Touchdowns Long Rush Receptions Receiving Yards	QB/JR Season 42, at Rice (9/9/23) 31, Sam Houston (9/23/23) 336, at Texas Tech (9/30/23) 53, TCU (9/16/23) 4, at Texas Tech (9/30/23) 16, at Rice (9/9/23) 59, at Texas Tech (9/30/23) 3, at Rice (9/9/23) 22, at Rice (9/9/23)	#45 NADAME TUCKER  Career 10, Garden City (10/2/21)* 3.5, Hinds CC (12/4/21)* 1, Fort Scott CC (9/25/21)* 1, Fort Scott CC (9/25/21)* 1, 2x, last Garden City CC (11/21/2)* *at Hutchinson Community College #55 CAVAN TULEY Career 1, Sam Houston (9/23/23) 1, Sam Houston (9/23/23) #19 JUSTICE UGO Career 5, Trinity Valley (10/16/21)* 1, 2x, last at Tyler (10/23/21)* 2, 2x, last Trinity Valley (10/16/21)*	Category Tackles Tackles For Loss Sacks Forced Fumbles Fumbles Recovered 1)* PBU  Category Tackles TFL  Category Tackles Interceptions	DL/JR Season 3, Sam Houston (9/23/23)  DL/R-FR Season 1, Sam Houston (9/23/23) 1, Sam Houston (9/23/23) DB/SO
Career 2, Cal (10/15/22)* 1.0, at Minnesota (9/17/22)* 1.0, at Minnesota (9/17/22)* 1, Cal (10/15/22)* 1, at USC (11/11/22)* *at Colorado  #1 DONOVAN SMITH  Career 58, Houston (9/10/22)* 37, Texas (9/24/22)* 359, at Kansas State (10/1/22)* 58, at Kansas State (10/1/22)* 59, at Texas Tech (9/30/23) 21, Houston (9/10/22)* 59, at Texas Tech (9/30/23) 3, at Rice (9/9/23) 27, Houston (9/10/22)* 1, Oklahoma (11/26/22)* 15, Oklahoma (11/26/22)* 1, Oklahoma (11/26/22)*	Category Tackles Tackles For Loss Sacks Fumbles Forced PBU  Category Passing Attempts Passing Completions Passing Touchdowns Rushing Touchdowns Rushing Yards Rushing Touchdowns Long Rush Receptions Receiving Yards Receiving Touchdowns	QB/JR Season 42, at Rice (9/9/23) 31, Sam Houston (9/23/23) 336, at Texas Tech (9/30/23) 53, TCU (9/16/23) 4, at Texas Tech (9/30/23) 16, at Rice (9/9/23) 59, at Texas Tech (9/30/23) 3, at Rice (9/9/23)	#45 NADAME TUCKER  Career 10, Garden City (10/2/21)* 3.5, Hinds CC (12/4/21)* 1, Fort Scott CC (9/25/21)* 1, Fort Scott CC (9/25/21)* 1, 2x, last Garden City CC (11/21/2)* *at Hutchinson Community College #55 CAVAN TULEY Career 1, Sam Houston (9/23/23) 1, Sam Houston (9/23/23) #19 JUSTICE UGO Career 5, Trinity Valley (10/16/21)* 1, 2x, last at Tyler (10/23/21)* 2, 2x, last Trinity Valley (10/16/21)*	Category Tackles Tackles For Loss Sacks Forced Fumbles Fumbles Recovered 1)* PBU  Category Tackles TFL  Category Tackles Interceptions	DL/JR Season 3, Sam Houston (9/23/23)  DL/R-FR Season 1, Sam Houston (9/23/23) 1, Sam Houston (9/23/23) DB/SO
Career 2, Cal (10/15/22)* 1.0, at Minnesota (9/17/22)* 1.0, at Minnesota (9/17/22)* 1, Cal (10/15/22)* 1, at USC (11/11/22)*  *at Colorado  #1 DONOVAN SMITH Career 58, Houston (9/10/22)* 37, Texas (9/24/22)* 359, at Kansas State (10/1/22)* 58, at Kansas State (10/1/22)* 4, 2x, last at Texas Tech (9/30/23) 21, Houston (9/10/22)* 59, at Texas Tech (9/30/23) 3, at Rice (9/9/23) 27, Houston (9/10/22)* 1, Oklahoma (11/26/22)* 1, Oklahoma (11/26/22)* 1, Oklahoma (11/26/22)* *at Texas Tech  #36 SHERMAN SMITH	Category Tackles Tackles For Loss Sacks Fumbles Forced PBU  Category Passing Attempts Passing Completions Passing Yards Long Pass Passing Touchdowns Rushing Attempts Rushing Touchdowns Long Rush Receptions Receiving Yards	QB/JR Season 42, at Rice (9/9/23) 31, Sam Houston (9/23/23) 336, at Texas Tech (9/30/23) 53, TCU (9/16/23) 4, at Texas Tech (9/30/23) 16, at Rice (9/9/23) 59, at Texas Tech (9/30/23) 3, at Rice (9/9/23) 22, at Rice (9/9/23)	#45 NADAME TUCKER  Career 10, Garden City (10/2/21)* 3.5, Hinds CC (12/4/21)* 1, Fort Scott CC (9/25/21)* 1, Fort Scott CC (9/25/21)* 1, 2x, last Garden City CC (11/21/2)* *at Hutchinson Community College #55 CAVAN TULEY Career 1, Sam Houston (9/23/23) 1, Sam Houston (9/23/23) #19 JUSTICE UGO Career 5, Trinity Valley (10/16/21)* 1, 2x, last at Tyler (10/23/21)* 2, 2x, last Trinity Valley (10/16/21)*	Category Tackles Tackles For Loss Sacks Forced Fumbles Fumbles Recovered 1)* PBU  Category Tackles TFL  Category Tackles Interceptions	DL/JR Season 3, Sam Houston (9/23/23)  DL/R-FR Season 1, Sam Houston (9/23/23) 1, Sam Houston (9/23/23) DB/SO

# **CAREER HIGHS**

		CAKEE
#12 DAVID UGWOEGBU		DL/SR
Career	Category	Season
15, Kansas State (9/24/22)*	Tackles	5, 2x, Sam Houston (9/23/23)
2.0, 4x, last TCU (9/16/23)	Tackles for Loss	2.0, TCU (9/16/23)
1.0, 5x, last TCU (9/16/23)	Sacks	1.0, TCU (9/16/23)
1, Sam Houston (9/23/23)	Forced Fumble	1, Sam Houston (9/23/23)
1, Oklahoma State (11/21/20)*	Interception	,,,,,,,,,,,,,,,,,,,,,,,,,,,,,,,,,,,,,,,
1, 3x, last UTSA (9/2/23)	PBU	1, UTSA (9/2/23)
1, Texas (10/10/20)*	Blocked Kick	., 0.5 (2, 2, 23)
1, Kent State (9/10/22)*	Safety	
	Surcey	
*at Oklahoma		
#29 KELAN WALKER		RB/SR
Career	Category	Season
9, Texas Southern (9/22/18)	Rushing Attempts	
105, Texas Southern (9/22/18)	Rushing Yards	
72, Texas Southern (9/22/18)	Long Rush	
1, Texas Southern (9/22/18)	Rushing Touchdowns	
1, 4x, last at ECU (11/19/22)	Receptions	
5, BYU (10/16/20)	Receiving Yards	
5, BYU (10/16/20)	Long Reception	
#88 JA'RYAN WALLACE		WR/FR
Career	Category	Season
	No collegiate statistics	
#27 MIKE WELCH		DB/SO
Career	Category	Season
1, Rice (9/24/22)	Tackles	
#13 INDIANA WIJAY		QB/FR
Career	Category	Season
	No collegiate statistics	
#22 LAINE WILKINS		P/JR
Career	Category	Season
7, 2x, last vs. Hawaii (12/24/20)	Punts	5, UTSA (9/2/23)
306, vs. Hawaii (12/24/20)	Punt Yards	219, UTSA (9/2/23)
67, at Texas Tech (9/10/22)	Punt Long	56, at Texas Tech (9/30/23)
53, at Rice (9/9/23)	Punt Average	53, at Rice (9/9/23)
5, at Cincinnati (11/7/20)	Inside 20	3, UTSA (9/2/23)
4, vs. Texas Tech (9/4/21)	50+ Yard Punts	2, 2x, last TCU (9/16/23)
1, 2x last at Texas Tech (9/30/23)	Tackles	1, at Texas Tech (9/30/23)
	idenies	
#0 SEDRICK WILLIAMS		DL/SR
Career	Category	Season
7, at UTSA (9/3/22)	Tackles	3, TCU (9/16/23)
2, at UTSA (9/3/22)	Tackles for Loss	
1, at UTSA (9/3/22)	Sacks	
#44 AARON WILLIS		LB/SO
Career	Category	Season
2, at SMU (11/5/22)	Tackles	1, at Texas Tech (9/30/23)
0.5, South Alabama (11/20/2021)*	Tackles for Loss	
,	Sacks	
1, at ECU (11/19/22)	Forced Fumble	
*at Tennessee		
#14 JONAH WILSON		WR/FR
Career	Category	Season
	No collegiate statistics	Jeason
#39 DANTE WYNN		DB/JR
Career	Category	Season
1, vs. Louisiana (12/23/22)	Tackles	
,		

# SINGLE-GAME BEST // HOLGORSEN ERA

Ŧ		٨		V.
•	C	A	М	v

POINT	S	
1. 63	at SMU	11/5/22
<b>2. 56</b> 3. 54	vs. USF	11/14/20
3. 54	at USF	11/6/21
4. 49	vs. Tulane	10/8/20
5. 46	at North Texas	9/28/19
<b>TOTAL</b> 1. 710	OFFENSE at SMU	11/5/22
2. 646	at USF	11/6/21
3. 538	vs. Sam Houston	9/23/23
<b>3. 538 4.</b> 533	at Tulane	9/19/19
5. 527	vs. #24/24 Navy	11/30/19
	•	

KUSHING YAKUS				
1.	319	vs. USF	11/14/20	
2.	304	at Tulane	9/19/19	
3.	261	at Navy	10/22/22	
	261	at USF <sup>*</sup>	11/6/21	
5.	241	at #4/4 Oklahoma	9/1/19	

PA	SSIN	IG YARDS	
1.	528	at SMU	11/5/22
2.	435	at ECU	11/19/22
3.	412	vs. #19/16 SMU	10/30/21
4.	407	vs. #16/17 SMU	10/24/19
5.	393	vs. #24/24 Navy	11/30/19

PA	SSIN	IG TOUCHDOWNS	
1.	7	at SMU	11/5/22
2.	5	at Navy	10/22/22
3.	4	at Texás Tech*	9/30/23
	4	at ECU	11/19/22
	4	vs. USF	10/29/22
	4	vs. UConn	11/27/21
	4	vs. #16/17 SMU	10/30/21
	4	vs. #24/24 Navv	11/30/19

RU	SHII	NG TOUCHDOWNS	
1.	4	at Rice	9/9/23
	4	at USF	11/7/21
	4	vs. Tulane	10/8/20
4.	3	vs. Sam Houston	9/23/23
	3	vs. Temple	11/12/22
	3	vs. Kansas	9/17/22
	3	vs. Memphis	11/19/21
	<b>3</b> 3 <b>3 3</b>	at Temple	11/13/21
	3	at Tulsa	10/1/21
	3	vs. Grambling	9/18/21
	3	at Rice	9/11/21
	3	vs. USF	11/14/20
	3	at North Texas	9/28/19
	3	vs. Prairie View A&M	9/7/19

PA	SSIN	G COMPLETIONS	
1.	37	at SMU	11/5/22
2	36	at Memphis	10/7/22
3.	33	vs. USF	10/29/22
4.	32	at ECU	11/19/22
5	30	at Texas Tech*	9/30/23
	30	at Memphis	12/12/20
		•	

THIRD-DOWN PERCENTAGE				
1. <b>63.6 (7-11)</b>	vs. USF	10/29/22		
2. 62.5 (10-16)	at Texas Tech*	9/30/23		
3. 61.9 (13-21)	at UTSA	9/3/22		
4. 61.5 (8-13)	at Rice	9/11/21		
5. 58.3 (7-12)	at Navy	10/22/22		
	•			

# **FIRST DOWNS**

1.	34	at SMU	11/5/22
2.	30	at USF	11/6/21
<u>3.</u>	28	at Tulane	9/19/19
4.	27	at Rice	9/9/23
	27	at ECU	11/19/22

FE	FEWEST POINTS ALLOWED				
1.	0	vs. Grambling	9/18/21		
2.	3	at ECU	11/19/22		
3.	7	vs. Sam Houston	9/23/23		
	7	at Rice	9/11/21		
5.	8	at Temple	11/13/21		
		•			

FE	<b>WEST</b>	TYARDS ALLOWED	
1.	102	vs. Grambling	9/18/21
2.	178	vs. Sam Houston	9/23/23
3.	211	vs. Tulane	10/8/20
4.	218	at Temple	11/13/21
5.	212	at Rice	9/11/21

FE	WES <sup>1</sup>	T RUSHING YARDS ALLOV	VED
<u>1.                                    </u>	-2	at Tulsa	11/23/19
2.	31	at Tulsa	10/1/21
3.	47	vs. Temple	11/12/22
4.	49	vs. #20/20 Washington State	9/13/19
5.	50	vs. #16/17 SMU	10/30/21

FE	<b>WES</b> 1	T PASSING YARDS ALI	.OWED
1.	49	vs. Grambling	9/18/21
2.	84	vs. Tulane	9/30/22
3.	86	at Rice	9/11/21
<u>4.</u> 5.	98	vs. Navy	9/25/21
5.	107	vs. #24/24 Navy	11/30/19
		•	

ΙU	KNU	VEKS FORCED	
1.	4	at Tulsa	11/23/19
2.	3	vs. UTSA	9/2/23
	3	vs. Louisiana	12/23/22
	3	at Texas Tech	9/10/22
	3	at Temple	11/13/21
	3	vs. ECÜ	11/24/21
	3	at Tulsa	10/1/21
	3	at Rice	9/11/21

SA	CKS		
1.	8.0	at Tulane	10/7/21
<u>2.</u>	7.0	at UConn	11/27/21
3.	6.0	vs. UCF	10/31/20
	6.0	vs. Tulane	10/8/20
5.	5.0	at Texas Tech	9/10/22
5.			

TA	CKLE	S for LOSS	
1.	14.0	at UConn	11/27/21
2.	12.0	at Texas Tech	9/10/22
	12.0	at Tulane	10/7/21
	12.0	vs. Tulane	10/8/20
5.	11.0	at Memphis	10/7/22

FE	WES	I OPPONENT FIKST	DOMN2
1.	3	vs. Grambling	9/18/21
2.	8	vs. Sam Houston	9/23/23
3.	10	at Temple	11/13/21
4.	11	vs. Hawaii	12/24/20
5.	13	at ECU	11/19/22

# **INDIVIDUAL**

# **PASSING YARDS**

	527	Clayton Tune	at SMU	11/5/22
2.	435	Clayton Tune	at ECU	11/19/22
3.	412	Clayton Tune	vs. #16/17 SMU	10/30/21
l.	407	Clayton Tune	vs. #16/17 SMU	10/24/19
j.	303	Clayton Tune	vs. #24/24 Navy	11/30/19
•	373	Ciayton rune	ν ο . π Δ ¬/ Δ ¬ Ιναν γ	11/30/13

# **RUSHING YARDS**

١.	143	Stacy Sneed	vs. Temple	11/12/22
2.	139	Patrick Carr	at North Texas	9/28/19
3.	136	Mulbah Car	vs. #16/17 SMU	10/24/19
l.	132	Mulbah Car	at rv/rv UCF	11/2/19
j	130	Ta'Zhawn Henry	at USF	11/6/21

# **RECEIVING YARDS**

<u>1.</u>	211	Marquez Stevensor	1 vs. #16/17 SMU	10/24/19
2.	180	Nathaniel Dell	at SMU	11/5/22
3.	176	Nathaniel Dell	at ECU	11/19/22
4.	165	<b>Nathaniel Dell</b>	vs. #16/17 SMU	10/30/21
5.	164	Nathaniel Dell	at USF	11/6/21

# **RECEPTIONS**

1.	17	<b>Nathaniel Dell</b>	Tulsa	11/26/22
	17	Nathaniel Dell	at SMU	11/5/22
3.	14	Nathaniel Dell	at #4/4 Cincinnati	12/4/21
4.	13	Matthew Golden	at ECU	11/19/22
5.	12	Nathaniel Dell	Temple	11/12/22
	12	Nathaniel Dell	vs. Memphis	11/19/21

## **LONGEST PASS**

1	. 96	Tune-Stevensor	n vs. SMU	10/24/19
2	. 75	Tune-Stevensor	n vs. SMU	10/24/19
	75	King-Stevenson	at Tulane	9/19/19
4	. 69	Tune-Stevenson	vs. 25/rv Cincinnati	10/12/19
5	. 67	Tune-Bradley	vs. #24/24 Navy	11/30/19

# **LONGEST RUSH**

<u>I.                                    </u>	9/	ia Znawn Henry	al USF	11/0/21
2.	68	Clayton Tune	vs.#18/18 Memphis	11/16/19
	68	Patrick Carr	at North Texas	9/28/19
4.	55	Clayton Tune	at SMU	11/5/22
	55	Patrick Carr	at North Texas	9/28/19
	55	Nathaniel Dell	at USF	11/7/21

# **SACKS**

1.	4.5	Derek Parish	at Texas Tech	9/10/22
2.	3.0	Isaiah Chambers	at Tulsa	11/23/19
3.	2.5	David Anenih	at Tulane	9/19/19
4.	2.0	D'Anthony Jones	at UConn	11/27/21
	2.0	Logan Haĺl	at Tulsa	10/7/21
	2.0	Payton Turner	vs. Tulane	10/8/20
	2.0	David Anenih	vs.#20/20Washington St.	9/13/19

# **LONGEST PUNT**

<u>5.</u>	61	Dane Roy	vs. #25/rv Cincinnati	10/12/19
4.	62	Laine Wilkins	at Navy	10/24/20
3.	66	Laine Wilkins	at Rice	9/9/23
2.	67	Laine Wilkins	at Texas Tech	9/10/22
<u>1.                                    </u>	69	Dane Roy	at #4/4 Oklahoma	9/1/19

# **LONGEST FIELD GOAL**

1.	53	Dalton Witherspoor	n at Navy	10/24/20
2.	52	Dalton Witherspoon		12/28/21
3.	50	D. Witherspoon	vs. 19/16 SMU	10/30/21
4.	49	D. Witherspoon	vs. #14/13 BYU	10/16/20
5	48	D Witherspoon	at Tulsa	10/1/21

Home games inside TDECU Stadium listed in **bold** \* – Big 12 Conference game