



Offensive Line



Wide Receivers



Tight Ends



Running Backs







2022 WAYNE STATE FOOTBALL



ATHLETIC PHONE DIRECTORY All Area Codes (402)

Administration

Dr. Marysz Rames, President's Office375-7200
Mike Powicki, Athletic Director375-7520
Mike Barry, Associate Athletic Director / Sports &
Recreation Facilities Director375-7521
Linda Anderson, Assistant Athletic Director
for Internal Affiars/Senior Woman Administrator .375-7308
Megan Finn, Assistant AD/Athletic Development375-7543
Jeni Kemnitz, Athletic Business Manager375-7183
Chad Pitkin, Sports/Recreation Center Manager 375-7580
Chuck Parker, Faculty Athletic Representative 375-7036
Deb Korth, Athletic Administrative Assistant .375-7520
Athletic Department FAX
Sports Information
Mike Grosz, Sports Information Director375-7326
Training Room
Muffin Morris, Head Athletic Trainer
Brad Kaufer, Assistant Athletic Trainer
Strength and Conditioning
Dakota Coon, Head Coach
Baseball
Alex Koch, Head Coach
Tyler Vaughn, Assistant Coach
Men's Basketball
Jeff Kaminsky, Head Coach
Nathan Stover, Assistant Coach
Women's Basketball
Brent Pollari, Head Coach
Daryle Tucker, Assistant Coach
Cross Country
Marlon Brink, Head Coach
Football
Logan Masters, Head Coach
Scott McLaughlin, Defensive Coordinator375-7719
Collin Prosser, Offensive Coordinator
Neil Novak, Special Teams Coordinator
Women's Soccer
Emily Hester, Head Coach
Chris McNaughton, Assistant Coach
Softball
Christy Warnock, Head Coach
Danielle Williams, Assistant Coach
Track and Field
Marlon Brink, Head Coach
Carly Fehringer, Assistant Coach
Travis Kamm, Assistant Coach
Volleyball
Scott Kneifl, Head Coach
,
Kim DePew, Assistant Coach375-7560

TABLE OF CONTENTS

Athletic Directory/Table of Contents	1
About Wayne State College	2
Wayne State College Administration	3
Wildcat Athletic Facilities	4-5
Athletic Training Services	6
Wildcat Strength Center/Lockerroom	7
Press Box/Swanson Club Room	8
Head Coach Logan Masters	9
Assistant Coaches	10-12
Coaching History	13
2022 Season Outlook	
2022 Wildcat Roster	
NSIC Players to Watch	17-18
2022 Wildcat Seniors	19-21
2022 Wildcat Juniors	
2022 Wildcat Sophomores	
2022 Wildcat Redshirt Freshmen	
2022 Wildcat Transfers	
2022 Wildcat Freshmen	
2021 Statistics	
2021 NSIC All-Conference Teams	47-48
2021 NSIC Football Statistics	49-50
Northern Sun Intercollegiate Conferece	51
Wildcat Football Records	
All-NSIC Award Winners	
Wildcat All-Americans	
All-Region Award Winners	65
NSIC All-Academic Award Winners	
Academic All-American Winners	68
Wildcats in the Pros	
Year-by-Year Results	70-73
Homecoming History	
Egg Bowl History	75
All-Time Series Records	
Football Letterwinners	77-82

CREDITS: The 2022 Wayne State College football media guide is a publication of the Wayne State College athletic department under the direction of Mike Grosz, sports information director with assistance from gradudate assistant Noah Schlekeway. Photos by Bob Berry, Mike Grosz and Austin Pierce. Front cover designed by Mitchell Rudie.



Head coach Logan Masters pictured with five captains for the 2022 Wildcat football season. Pictured left to right are Tavian Willis, Jaylan Scott, Coach Masters, Ryan Parker, Alex Kowalczyk and Nick Bohn.



ABOUT WAYNE STATE COLLEGE



Wayne State College has been a vital part of Northeast Nebraska since James M. Pile founded the college as Nebraska Normal College in 1891. From the early days as a private higher education institution with a handful of faculty and students until today, as a strong and proud member of the Nebraska State College System boasting more than 4,000 students and 450 faculty and staff, Wayne State has served as an educational, economic and cultural engine for Northeast Nebraska and beyond.

Wayne State College is a leading comprehensive college in Northeast Nebraska distinguished by providing quality academic programs in a personalized setting. We're located on a 128-acre campus and boast a 20:1 student-to-faculty ratio. Wayne State College is best known for our friendly atmosphere, affordability, academic excellence, and successful graduates. Wayne State is nationally ranked and has received recognition for affordability, academic excellence, and community service. We strive to produce graduates who will become successful, productive, and contributing members of society.

WSC began as a college primarily for teacher education but now offers more than 130 undergraduate programs and several graduate programs. Education

students are provided with valuable opportunities for hands-on teaching experience. Business, criminal justice and pre-professional progams are also popular at WSC. We have a solid reputation in educating future healthcare professionals as well, thanks to a high placement rate in the allied health fields at University of Nebraska Medical Center, as well as other regional schools.

Service-Learning is an important component of education at Wayne State College. Students lead community projects designed to integrate meaningful community service with instruction and reflection to enrich the learning experience, teach civic responsibility and strengthen communities.

Wayne State inspires students through access to affordable, high quality academic programs, personalized support services, and a culture committed to diversity, sustainability, and creativity. The College strengthens communities by engaging students in experiential learning and leadership opportunities. Wayne State serves the region through cultural opportunities, strategic partnerships, and innovative economic development programs.

WSC takes pride in the success of its extra-curricular activities as well, including performing arts and athletics. Rice Auditorium is the home to the WSC indoor sports programs. It seats approximately 1,700 for basketball and volleyball events. In addition, the auditorium, through the use of its stage, can accommodate 2,500 to 3,000 for commencement, theatrical performances, lectures and other similar events.





Memorial Stadium/Bob Cunningham Field: The stadium is used for seating up to 4,000 spectators for Wayne State College and Wayne High School football games. It also houses a press box and concession stand. WSC also hosts many high school track meets at this facility.

Ley Theatre, located in Brandenburg Hall, has fixed seating for 150. Additional seats may be added to accommodate up to 220. Ramsey Theatre, located in the Peterson Fine Arts Building, can accommodate 650 people on its main floor and balcony.

We are proud to offer exceptional education at an affordable cost. With low tuition rates and financial assistance given to most of our students each year, WSC is the most affordable and best quality four-year college in the region. Our value, combined with personalized attention from caring professors and staff, a friendly campus community, and opportunities to learn in and outside the classroom, makes WSC a great place for students to thrive and advance their futures.

Wayne State's four academic schools, Arts and Humanities, Business and Technology, Education and Behavioral Sciences, and Science, Health, and Criminal Justice, offer more than 130 programs of study and 55 minors in 15 academic departments, awarding bachelor's, master's and education specialist degrees in a variety of programs and fields. There are 121 full-time, ranked faculty, 118 part-time faculty, and 18 graduate assistants.

Wayne State College competes in NCAA Division II, and is a member of the Northern Sun Intercollegiate Conference. Competitive sports include football, volleyball, men's and women's basketball, men's and women's track and field (indoor and outdoor), men's and women's cross country, baseball, softball and women's soccer. Two new sports were added for the 2019-20 season - women's golf and beach volleyball.

Wayne State continues to invest in upgrades to athletic facilities. The most recent additions include the completion of the Kirk Gardner Indoor Athletic Complex (formerly the Carlson Natatorium). A new state-of-the art press box was completed in the summer of 2018 at Bob Cunningham Field. In the last two years Rice Auditorium has installed a videoboard and new branded playing surfance to enhance the Wildcat fan experience.

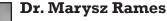
You'll feel right at home on Wayne State's beautiful, historic campus located in the northeast Nebraska community of Wayne. The campus combines stately, historic buildings with the newly renovated Willow Bowl, Student Center, Ramsey Theatre, Studio Arts Building and Connell Hall.

Each WŠC academic building contains more than one smart classroom, also known as technology enhanced classrooms, which create new opportunities in teaching and learning by integrating networking, digital and audio visual technologies.



WAYNE STATE ADMINISTRATION





President

Dr. Marysz Rames was appointed the 13th president of Wayne State College by the Nebraska State College System Board of Trustees on June 18, 2015. She came to Wayne State from Dakota State University in Madison, S.D., where she had served as interim president since Aug. 15, 2014.

Rames earned her education doctorate in adult and higher education in 1997 from the University of

South Dakota in Vermillion. She earned her bachelor of science degree in business administration and communication studies, with a minor in economics, in 1982, and her master's degree in educational administration in 1986, from University of Northern Colorado in Greeley, Colorado.

She spent one year (2014-15) as interim president at Dakota State University (DSU) in Madison, South Dakota. During this time she was instrumental in promoting a strong shared governance system, finalizing the university's five-year strategic plan, revitalizing the university's Foundation and actively raising funds to increase scholarships. Rames also worked with the legislature and others in several major new construction and renovation projects.

Prior to her interim appointment, Rames served as the vice president for student affairs from 2000 until June 2015 at South Dakota State University (SDSU) in Brookings. As the senior student affairs of-ficer, Rames oversaw numerous university divisions and initiatives - including but not limited to - enrollment management, student success, strategic planning, fundraising/fiscal management, diversity and inclusion, collaborative partnerships, leadership development and increasing efficiency and effectiveness for students.

Rames served as an assistant professor of education at SDSU, teaching courses in administration and leadership in student affairs; serving on master's and doctoral students' graduate committees; and conducting research in financial trends in higher education, student retention and completion, and affordability and access to higher education.Rames also served as the interim associate vice president of student affairs (1997-1999) and the interim director for diversity enhancement (1999) at SDSU.

Prior to her arrival at SDSU, Rames worked at Aims Community College in Greeley, Colo., and the University of Wyoming in Laramie. Her scholarly presentations include topics such as student services, retention efforts, and working with today's college students. Rames and her husband, Steve, have two children - Matthew and

Jessica.



Mike Powicki

Director of Athletics

Mike Powicki is in his 11th year (2022-23) as Athletic Director at Wayne State College. Powicki began his duties at Wayne State College on July 23, 2012 and has been instrumental in improvements to athletic facilities and staffing during his 10 years at the institution.

Over the past 10 years at WSC, over \$11 million has been invested in facility improvements, staffing

and operations enhancements. More facility additions and renovations are planned in the near future as Wayne State announced in June a \$26.5 million athletic/recreation facility addition and renovation project that includes the addition of an air-supported indoor structure and major renovations to the Recreation Center, Rice Auditorium and the Kirk Gardner Indoor Athletic Complex. The three-phase project will begin with the new indoor facility starting in the spring of 2023 with a tentative

completion date set for the fall of 2025. The 2021-22 school year saw two more projects created to benefit Wildcat athletics. The Rice Auditorium Stage Conversion Project, totalling \$1 million, will enclose the current stage and create an open-air room to provide premium fan seating and in-game hospitality area for Wildcat volleyball and men's and women's basketball games in Rice Auditorium along with providing a multi-use area for student-athlete recruitment and team meetings. Another project scheduled for completion in late August is field turf installed on the WSC Soccer Pitch.

Powicki was instrumental in the addition of two sports to Wayne State athletics in 2019-20 with the addition of beach volleyball and the re-instatement of the women's golf program. He also orchestrated the renovation of the former natatorium into the Indoor Athletic Complex that will benefit all Wildcat athletic programs. Powicki also helped orchestrate the largest single scholarship gift in the history of Wayne State as the Gardner Foundation announced on October 3, 2019 a \$1.8 million gift to the school. Included in the gift was a one-time donation of \$300,000 toward the Indoor Athletic Complex along with \$150,000 toward athletic operations and \$925,000 toward athletic scholarships to WSC

In the summer of 2019, Rice Auditorium benefitted with the addition of several upgrades that included new (hanging) baskets, hallway graphics of current and past Wildcat athletes to enhance the look of Rice Ăuditorium and a newly designed floor/playing surfance.

The Bob Cunningham Field Press Box Replacement project covering \$3.9 million was done in 2018. The project increased the amount of work space for media and staff working home events at Cunningham Field. The new facility also provides universal space on the lower level that will give WSC athletics an opportunity to host special events and create additional revenue through corporate sponsorships and donor stewardship.

In the fall of 2018 new Daktronics video scoreboards and a sound system totaling over \$200,000 were installed in Rice Auditorium to enhance the game day experience for Wildcat fans and student-athletes.

The first major athletic project that was completed under the guidance of Powicki was the Bob Cunningham Field/Memorial Stadium Renovation project. The project began in May, 2013 and was highlighted by installation of artificial turf, ornamental fencing, press box graphics and new goal posts. The \$1.6 million project also included the widening, lengthening and re-sodding of the Wildcat Soccer Pitch, along with installing new irrigation and facility fencing, scoreboard and making the facility ADA accessible. The Dr. LeRoy Simpson Track at Memorial Stadium was re-surfaced and painted in the summer of 2014 as the final phase of the project.

Powicki currently serves on the NCAA Division II Athletic Directors Association Board, NCAA Division II Central Regional Advisory Committee for baseball and is on the Northern Sun Conference Hall of Fame Committee. He also serves locally as the Wayne Kiwanis Board President, Vice President of the Wayne Area Economic Development Board of Directors and Revitalize Wayne Committee.

Powicki currently serves on the NCAA Division II Athletic Directors Association Board, NCAA Central Regional Advisory Committee for baseball and is on the Northern Sun Conference Hall of Fame Committee. He also serves locally as the Wayne Kiwanis Board President along with the Wayne Area Economic Development Board of Directors and Revitalize Wayne Committees.

Prior to arriving at Wayne State, Powicki served as Assistant Athletic Director at Minnesota State University in Mankato, Minnesota. He was the Assistant Athletic Director for Marketing and Corporate Partnerships from 2008-10 and was promoted to Assistant Director of Athletics for Development and Strategic Partnerships in 2010 where he served in that role until July 2012 when he arrived at Wayne State.

While at MSU, Powicki successfully developed and executed the athletics department revenue generation plan, responsible for generat-ing \$1.7 million annually. Powicki managed all fundraising, development and marketing operations while overseeing the athletic department marketing/fundraising staff.

Powicki also served as Associate Athletic Director for External Affairs at Upper Iowa University from 2004-2008 where he was a part of Affairs at Upper Iowa University from 2004-2006 where he was a part of the Peacocks transition from NCAA Division III to NCAA Division II status and into the Northern Sun Intercollegiate Conference. While at Upper Iowa, Powicki monitored all team operations, recruiting and fundraising budgets. Powicki oversaw the UIU Recreation and Fitness Center staff, budget and overall operation.

In his time at Upper Iowa he created and sold athletic corporate sponsorship opportunities, supervised and coordinated all athletic department fundraising activities, developed and implemented the Peacock Club for donors and successfully completed the "Road to Glory" athletic facility capital improvement project. He also served as tournament director for various national and regional NCAA Division II Championship events.

During his tenure at UIU, Powicki served as an adjunct professor for the Exercise and Sports Studies within the Department of Education. Powicki obtained his bachelor degree from the University of Iowa in exercise science in and earned his masters degree in exercise and sport science/sport administration from Wisconsin-La Crosse.

Mike has two daughters - Faith and Elle (pronounced L) - and resides in Wayne.



WAYNE STATE FACILITIES



Memorial Stadium / Bob Cunningham Field

Memorial Stadium has been "Home of the Wildcats" since 1931 when the college purchased 11 acres of land for athletic fields. The grandstand was constructed in 1933. The stadium was officially designated Memorial Stadium following WorldWar II in honor of the Wayne State students who served in the war. Bob Cunningham Field was named in 1993 for the WSC three-sport Hall of Fame standout (1936-39).

The press box underwent a complete renovation with replacement done in 2018. The new structure is 5,220 square feet and includes an elevator along with club level seating/viewing for corporate events.

The main stadium has seating for 2,500 fans. New bleachers were installed on the east side of the field in the fall of 2007 with seating for another 750 fans. Cunningham Field underwent a renovation in the summer of 2013 with synthetic turf replacing the natural grass surface.



Recreation Center



The Wayne State College Recreation Center opened in 1987 and is the college's main facility for student recreation and selected athletic activities.

The main area in the Recreation Center provides a six-lane running track and three full-size courts for basketball, volleyball, tennis, and badminton. Racquetball, weight training, aerobics, gymnastics, wrestling, and sauna facilities are all available to WSC students, faculty and staff as well as residents of the Wayne community.

The Recreation Center also houses locker rooms for Wildcat athletic teams and offices for the WSC athletic department.

WSC Soccer Complex

Located east of Memorial Stadium/Cunningham Field, the WSC Soccer Field made its debut in the fall of 1997 just in time for the inaugural Wildcat soccer season.

During the spring and summer of 2013, the Wayne State College Soccer Complex underwent major renovations that were part of the \$1.5 million athletic improvement project. Improvements to the soccer field included a new scoreboard, fencing and widened playing surface.

The most recent improvements to the facility happened in 2022 when new field turf was installed replacing the natural grass surface.





2022 Wildcat Football - 4



WAYNE STATE FACILITIES



Pete Chapman Baseball & Softball Complex

The baseball and softball complex opened in the spring of 1996.Located north of Memorial Stadium, the complex provides a pictures que setting for baseball and softball games. The complex was necessary after the previous softball field was converted into a parking lot. In addition, the baseball team played its games off campus at the local American Legion field.

The baseball field received a facelift in the summer of 2004 with the additions of locker rooms, restrooms, a concession stand and press box. A new wood fence was installed on the baseball field prior to the start of the 2005 season.

In the spring of 2006, the facility was named the Pete Chapman Baseball/Softball Complex in honor of the late athletic director/ football coach and his contributions to the Wildcat athletic department. In the fall of 2006, a locker room/press box was built at the softball field. A new 10-inning scoreboard was placed at the baseball field in the fall of 2007 in right-center field. In the summer of 2009, a new wood fence was installed on the softball field.







Rice Auditorium

Rice Auditorium serves as the home for the Wildcat men's and women's basketball teams as well as the volleyball squad. Recent upgrades to the arena include the stage conversion project in 2022, new baskets and rebranded playing surface in 2019 and a new scoreboard, videoboard and sound system in the fall of 2018. The gymnasium area seats approximately 2,500 for basketball games and volleyball matches. Named for John D. Rice, Wayne State College president from 1951-56, Rice Auditorium was the site of the 1999 NCAA Division II North Central Regional Men's Basketball Championships, 2006 NSIC Red Baron Women's Basketball Classic and the 2012 NCAA Division II Central Region Women's Basketball Championships.



2022 Wildcat Football - 5



ATHLETIC TRAINING SERVICES



Muffin Morris *Head Athletic Trainer*



Dr. Muffin Morris is in her 15th year (2022-23) at Wayne State College as the Head Athletic Trainer. She oversees athletic training for all 15 sports at Wayne State College and is the head athletic trainer for football and men's basketball.

She also serves as an advisor to the WSC Student Athlete Advisory Committee and worked three years (2013-16) as senior women's administrator. Prior to arriving at Wayne State,

Morris worked four years at the University of South Dakota. She served as a graduate assistant athletic trainer and worked with football, swimming/diving, track and field/cross country and volleyball programs with the Coyotes.

Morris, a native of Chariton, Iowa, earned her bachelor's degree from Buena Vista University in athletic training in 2004. She received her master's degree from the University of South Dakota in 2006 in health, physical education and recreation and obtained her doctorate degree in adult/higher education from the University of South Dakota on July 31, 2008.

Morris resides in Wayne.



Brad Kaufer (Assistant Athletic Trainer)

Wildcat Sports Medicine Center

The Wildcat Sports Medicine Center, which opened December 1, 2005, is a 4,000 square foot state-of-the-art facility. The center is located next to the Wayne State College Recreation Center and serves as the hub for therapy and athletic training services.

Dedicated to quality care, the Wildcat Sports Medicine Center provides the finest in sports rehabilitation, physical therapy and athletic training services to Wayne State College student-athletes, campus community.

The Wildcat Sports Medicine Center represents excellence - a total commitment by Wayne State College to the health of its' students and student athletes.

Dr. Joseph Carreau Board Eligible Orthopaedic Surgeon



Dr. Joseph Carreau joined CNOS in 2016 after completing fellowship in Orthopaedic Sports Medicine at the University of Iowa. He is originally from Colorado where he attended Colorado State University for his undergraduate education. Thereafter, he pursued medical school at Creighton University in Omaha, Nebraska and in 2005 traveled to San Diego to complete his orthopaedic surgery residency at the University of California, San Diego. There he received

extensive training in adult and pediatric trauma and joint replacement surgery. He developed a special interest in advanced arthroscopy and the treatment of athletic injuries, thus chose to pursue fellowship training in Sports Medicine through the University of Iowa.

At the University of Iowa, Dr. Carreau was trained by national leaders in the practice of advanced arthroscopic techniques, cartilage transplantation, shoulder instability, patellofemoral problems, ligamentous injury of the knee and shoulder replacement surgery. He also received extensive training in the treatment of all athletes at the University of Iowa and was assistant team physician to the Hawkeye Football Team during their historic 2015 season.

Carreau currently serves as Orthopaedic team physician to the Wayne State Wildcats and assists with multiple local high schools. Dr. Carreau has published papers on various orthopaedic topics and is a member of the American Academy of Orthopaedic Surgery, the American Orthopaedic Society for Sports Medicine and the Arthroscopy Association of North America. Dr. Carreau and his wife have four children. He is an avid fisherman and enjoys the outdoors.

Dr. Michael Nguyen Team Orthopedist



Dr. Michael Nguyen joined CNOS as a Primary Care Sports Medicine Physician after completing his fellowship training in Sports Medicine at Morristown Medical CenterinMorristown,N.J. Heinitiallytrainedin family medicine in Waterloo, Iowa through the University of Iowa. He earned his medical degree as well as his MS in Hyperbaric Medicine from Saba University School of Medicine in Saba, Netherland-Antilles. Dr. Nguyen also earned a MS in Health Sciences Research from Texas State University at San Marcos.

Utilizing his specialized training, Dr. Nguyen will focus on treating patients with orthopaedic injuries and conditions. His expertise includes treating sports medicine issues, concussions, osteoporosis and other musculoskeletal injuries using a comprehensive approach. Prior to joining CNOS Dr. Nguyen practiced at Atlantic Sports Health in Morristown, N.J. During his fellowship in N.J., Dr. Nguyen cared for athletes of all ages, both amateur and elite. He helped cover the N.Y. Jets football team, mixed martial arts events, as well as major triathlons and marathons in the tristate area. He worked as an ER physician at Grundy Memorial Hospital in Grundy Center, Iowa and Waverly Health Center in Waverly, Iowa as well as several other vtowns across the state.



2022 Wildcat Football - 6



WEIGHT ROOM/LOCKER ROOM



Wildcat Strength/Conditioning Center

Recognizing the importance of first-class facilities for their student athletes, the Wayne State College athletic department completed a state-of-the-art renovation to its athletic facilities in the 2008-09 school year, including a new weight room constructed at Memorial Stadium.

All Wayne State student athletes have utilized the benefits of new weight room equipment that features 18 platforms and racks, dumbbells and selectorized machines. The facility allows 72 student athletes to work out at the same time.

The project has enhanced Wayne State's ability to attract high quality student athletes and provide current team members the resources necessary to compete at the NCAA Division II level.







Football Locker Room

As part of the \$4.5 million state-of-the-art renovation to Memorial Stadium and Rice Auditorium, the Wayne State College football team received a new locker room at the start of the 2009 season. The locker room features custom-built wooden lockers made by Wayne-based Heritage Industries along with new showers and restroom facilities for the Wildcat football players.









<u>PRESSBOX / ERNEST AND</u> LYLA SWANSON CLUB ROOM



The press box is 5,220 square foot and includes an elevator and provides space for all of the existing functions of the press box while increasing the size of several spaces to meet current and future needs. The new space provides more working space for game-day staff and a better working environment for local and regional media. The first event hosted in the new facility was the Wildcat home football game vs. Winona State on Thursday, August 30, 2018.



The Ernest and Lyla Swanson Club Room was formally dedicated during a ceremony held on October 28, 2018. The facility features a club level where Wildcat boosters can enjoy a climate controlled view of the game. The new space will also provide Wayne State athletics and other groups on campus the opportunity to host special events.











HEAD COACH LOGAN MASTERS





Former Wildcat standout receiver and assistant coach Logan Masters was promoted to head coach of the Wayne State football program on February 11, 2022. He is the 23rd head coach in the 105-year history of Wayne State football.

Masters served the previous two years as offensive coordinator, coaching WSC to a 7-4 record in the 2021 and the schools' first national ranking in a decade after a 5-1 start that included road wins at #11 Minnesota Duluth and #11

Minnesota State within three weeks of each other. Under Masters in 2021 the WSC offense ranked third in the NSIC in rushing offense (182.1 yards per game) and the 414.5 yards per game in total offense were the most by a Wildcat offense since 2014.

Masters returned to the Wildcat sidelines after spending three seasons (2017-19) at Chadron State College where he was offensive coordinator and quarterbacks coach in 2019 and served as wide receivers coach and game operations manager the previous two years. He coached Chadron State's first-ever 3,000 yard passer in 2019 and was a part of three straight winning seasons with the Eagles (6-5 in 2019, 7-3 in 2018 and 6-5 in 2017).

Masters got his coaching start working six years on the Wayne State sidelines from 2010-16. He started as tight ends coach in 2010, was a graduate assistant/wide receivers coach in 2011-12, served as wide receivers coach in 2013 and '14 and was promoted to offensive coordinator in 2015 when John McMenamin departed WSC for Central Missouri and served in that role for two more years before moving on to Chadron State College.

A native of Storm Lake, Iowa, Masters attended Wayne State College and had a standout playing career at wide receiver from 2006-09, helping the Wildcats make two post season appearances while setting nearly every receiving record at WSC. He finished his career as the all-time leader in receptions (258) and receiving yards (3,863) and caught at least two passes in every game (46) he played in a Wildcat uniform. As a senior, he was First Team All-NSIC South Division and one of 24 candidates for the Harlon Hill Trophy, given to the top player in NCAA Division II. In his junior season (2008), Masters hauled in a career-best 80 catches for 1,179 yards and was First Team All-NSIC South Division and Daktronics First Team All-Super Region #3 while helpingWSC to a 9-3 record and the schools' first-ever trip to the NCAA Division II playoffs.

Masters, inducted into the WSC Athletic Hall of Fame in 2021, and his wife Amber reside in Wayne with their four sons - Lincoln, Langston, Leyton and Lawyer.









WILDCAT ASSISTANT COACHES





Collin Prosser Offensive Coordinator

Collin Prosser is in his first season as offensive coordinator for the Wayne State College football team. He will also coach the offensive line.

Prosser comes to Wayne State after serving the last five years (four seasons) at Minnesota State where he served as offensive coordinator and quarterbacks coach the last two years

after working as offensive line coach his first three seasons in Mankato. He helped the Mavericks reach the NCAA Division II playoffs three of his four seasons with a national runner-up finish in 2019 along with back-to-back NCAA semi-final playoff appearances in 2017 and 2018.

Prior to coaching in Mankato, Prosser spent two seasons (2015,2016) at South Dakota where he coached special teams, offensive line and defensive line.

Prosser also coached four seasons at several positions at Morningside College. In the 2013 and 2014 seasons, he was co-offensive coordinator, offensive line and tight ends coach. The 2014 season saw the Mustangs average 662 yards per game and Prosser was twice named finalist for the Football Scoop Offensive Coordinator of the Year award. In his first two seasons at Morningside Prosser served as the head coach of the JV team and worked with running backs.

Prosser's coaching career began at South Dakota where he was a graduate assistant coach with the Coyotes working with tight ends and serving as the team's video coordinator while obtaining his master's degree.

Prosser played at Wayne State from 2005-08 and was a teammate of Masters as the two helped the Wildcats to the NCAA Division II playoffs in 2008 along with a Mineral Water Bowl berth in the 2007 season. He served as a captain for the Wildcat team in his 2008 senior season and was a tight end, fullback and offensive lineman during his time at Wayne State.

Collin and his wife Heather have three sons – Colton, Camden and Brevin.



Scott McLaughlin

Defensive Coordinator

Scott McLaughlin is in his 16th year (2022) as an Assistant Football Coach and eighth season as Defensive Coordinator at Wayne State College. McLaughlin also works with the Wildcat linebackers.

McLaughlin was promoted to defensive coordinator following the 2014 season after serving six seasons

as special teams coordinator and linebackers coach. He also worked with the defensive line for four seasons prior to being special teams coordinator.

Wayne State's defense ranked sixth in the NSIC during the 2021 season allowing 375.5 yards per game as the Wildcats posted a 7-4 record for the first seven-win season in a decade.

In 2018, the Wildcat defense notched its first shutout since the 2011 season with a 34-0 victory at Minot State. Under McLaughlin, Wayne State ranked second in the NSIC in pass defense allowing just 199.8 yards per game and featured the NSIC's top tackler in junior linebacker Tyler Thomsen, who averaged 10.9 tackles per contest.

Under McLaughlin in 2017 the Wildcat defense tied for the most interceptions (24) in NCAA Division II in the regular season and created 32 total turnovers to rank third nationally while helping WSC to a 6-5 record.

Scott is a graduate of the University of Nebraska-Omaha and played defensive line for the Mavericks. He also served as a student assistant at UNO and worked as the team's video coordinator for three seasons before coming to Wayne State College.

McLaughlin earned a bachelor's degree from the University of Nebraska-Omaha in continuing education and received his master's degree at Wayne State College in sport management in May, 2009.

Scott and his wife Lindsay reside in Wayne with their sons Cooper and Noah.







WILDCAT ASSISTANT COACHES





Neil Novak

Special Teams Coordinator / Defensive Backs Coach

Neil Novak enters his second year (2022) as an assistant coach with Wayne State football. After spending his first season coaching defensive line,Novak will serve the 2022 season as special teams coordinator and coach defensive backs.

Novak comes to Wayne State after serving the previous two years as defensive coordinator at Mid America Nazarene in Kansas where he helped the Pioneers to a 7-4 record in the 2019 season.

Other coaching stops for Novak include two years at Northwest Missouri State where he worked with the defensive line and assisted with special teams, helping the Bearcats to three NCAA Division II playoff games in his two seasons.

Novak began his coaching career at Black Hills State where he was a graduate assistant coach working with safeties for two years.

A native of Rock Springs, Wyoming, Novak played collegiate football at Chadron State (1 1/2 years) and Black Hills State and earned a bachelor's degree from Black Hills State in December, 2014 majoring in physical education.



Quincy Griffith *Tight Ends Coach*

Quincy Griffith is in his third year (2022) as an assistant coach with Wayne State football and will coach the tight ends this season after working with the offensive line his first two seasons at WSC.

Griffith comes to Wayne State after serving one year (2019) as graduate assistant/tight ends coach

at Central Missouri where the Mules tied a school record with 11 wins, going 11-2 and winning one game in the NCAA Division II playoffs before falling in the quarter-finals. UCM also won the MIAA Championship during the memorable 2019 season and finished the year ranked 13th in the final AFCA Division II Top 25 Coaches Poll.

Other coaching stops for Griffith includes linebackers coach at Illinois Wesleyan in 2018. He also taught for one year (2017-18) at Carlisle High School in Iowa.

Griffith is a native of Ankeny, Iowa and attended Wartburg College where he played football from 2013-16. Griffith earned Second Team All-Conference honors at offensive line as a junior and senior.







WILDCAT ASSISTANT COACHES





Tanner Krueger *Running Backs Coach*

Tanner Krueger is in his third year (2022) on the Wildcat football coaching staff. He is coaching running backs this season after serving as tight ends coach his first two years at WSC as a graduate assistant.

Krueger comes to WSC after a successful career at Simpson College

in Iowa where he was a four year letter winner and two year starter at quarterback for the Storm.

A graduate of Waverly-Shell Rock High School in Iowa, Krueger earned All-American Rivers Conference honorable mention honors as a junior and senior. Krueger threw for 2,721 yards as a senior, completing 199 of 362 passes with 22 TD's. The 2,721 yards passing in 2019 were the thirdmost in the league and the third-most in a single season in program history.

Krueger closed his Simpson career with 5,360 passing yards, ranking fifth all-time.

Krueger obtained a master's degree in sport management from Wayne State College in May, 2022.



Logan Levy *Wide Receivers Coach*

Logan Levy (pronounced lee - vee) is in his first season (2022) as an assistant coach with Wayne State football and will coach wide receivers. This will be Coach Levy's fifth season coaching college football and fourth working with wide

receivers.

Before arriving to Wayne, Levy was the special teams coordinator and wide receivers coach at Dakota State University. Other coaching stops for Levy include Ottawa University (Ariz.) and Mayville State (N.D.).

Prior to coaching, Levy spent time as the pro scouting coordinator for Optimum Scouting, who worked with the XFL in their personnel department. In this role, Levy completed evaluations of potential XFL prospects as well as oversaw the scouting database. He also served as the assistant director of player personnel for YourCall Football where he assisted in building both team rosters as well as helping oversee the day-to-day operations of the league including player evaluations.

Levy received his bachelor's degree from the University of Maryland, Baltimore County (UMBC).



Darius Jiggetts

Defensive Line Coach

Darius Jiggetts is in his first year (2022) as an assistant football coach and will work with the defensive line. Prior to arriving at WSC, Jiggetts served as linebackers coach at the

University of Pikeville (Ky) in 2021 and at Kentucky Christian University in the 2020 season.

Jiggetts also served as outside linebackers coach at Central Missouri in the 2019 season, helping the Mules win the MIAA Conference title while advancing to the NCAA Division II playoffs. He also spent two seasons (2017-18) coaching running backs at St. Cloud State University.

A native of Wichita, Kansas, Jiggetts played college football at Independence Community College before transferring to Kansas Wesleyan where he was a three-year letterman as a defensive lineman and graduated in 2016 with a bachelor's degree in criminal justice.

Jiggetts earned his master's degree from St. Cloud State in social responsibility.



Jerod Alton Defensive Backs Coach

Jerod Alton (juh-rod) is in his first season as a graduate assistant football coach at Wayne State College (2022) and will coach defensive backs.

Alton closed his collegiate


playing career in 2021 at Missouri Southern where he had 26 tackles (17 solo) in 11 games with one start for the Lions. He also played two seasons at Iowa Western Community College where he was an All-Region XI honorable mention selection after recording 16 tackles and two interceptions. Alton began his collegiate career at Missouri where he was credited with nine tackles in 11 games as a redshirt freshman in 2017.

A native of St. Louis, Missouri, Alton earned a bachelor degree from Lamar University in communications.



WILDCAT COACHING HISTORY







The late Del Stoltenberg, inducted into the WSC Athletic Hall of Fame in 2004, was the secondlongest tenured coach in Wayne State football history, serving 14 seasons (1969-82).

school's lone trip to the NCAA Division II playoffs in 2008. WAYNE STATE FOOTBALL COACHING HISTORY

Head Coach	Years	Won	Lost	Tied	Pct.
John McMenamin	2020-21	7	4	0	.636
Dan McLaughlin	2005-19	79	88	0	.473
Scott Hoffman	2000-04	15	39	0	.278
Kevin Haslam	1997-99	7	25	0	.219
Dennis Wagner	1989-96	44	37	1	.543
Pete Chapman	1983-88	17	45	1	.277
Del Stoltenberg	1969-82	62	70	5	.471
John Jermier	1962-68	37	24	0	.607
Gwynn Christensen	1959-61	13	13	1	.500
Russell Young	1958	4	5	0	.444
Barney Lewellyn	1952-57	20	30	3	.405
-					

Head Coach	Years	Won	Lost	Tied	Pct.
Robert Kahler	1948	8	1	0	.888
Don Emery	1946-47	4	7	3	.393
Jim Morrison	1938-45	25	18	8	.569
Ray Hickman	1928-37	33	38	12	.470
Fred Dale	1921-27	18	32	2	.365
Talmadge Mar	ston 1920	1	4	1	.250
A.C. Serfling	1919	1	3	0	.250
John Gross	1915-16	9	3	1	.731
Clyde Keckly	1913-14	10	2	0	.833
Frank Martin	1912	0	2	0	.000
Totals	105	434	496	39	.468



2022 Wildcat Coaching Staff: Left to right: Darius Jiggetts, Quincy Griffith, Collin Prosser, Scott McLaughlin, Logan Masters, Neil Novak, Tanner Krueger, Jerod Alton and Logan Levy.

2022 Wildcat Football - 13



2022 SEASON OUTLOOK



Wayne State looks to build on last year's 7-4 season that was the schools' first seven win season in a decade. The Wildcats return plenty key components from that team under new head coach

Logan Masters, who served as offensive coordinator last season. Highlights from last season include backto-back nationally ranked road wins as the 'Cats won at #11 Minnesota Duluth 31-28 (September 25) followed by the program's first-ever win two weeks later at #11 Minnesota State 35-24.

"We return a large number of guys that played in big games and had a major role in our success last fall," remarked Coach Masters.

"They have really grown as student athletes and leaders in our program this off season. We have an exciting bunch of younger players that we get to add that will increase competition as they battle for roles this fall."

Sophomore quarterback Nick Bohn, last year's NSIC Offensive Newcomer of the Year, guides a Wildcat offense that ranked third in the league in rushing last season. Bohn had 10 rushing TD's last season and was sixth in the NSIC in total offense per game (250.5). Junior Tavian Willis is an experienced backup for the 'Cats after starting several games last season.

Senior running back Anthony Watkins had a teamhigh 722 yards rushing with 11 TD's last year and was tied for fifth in the NSIC with 13 total TD's. Redshirt freshman Jacob Keiser (Hartington Cedar Catholic HS) expects to see plenty of snaps again after suffering an early season-ending injury in the third game last

season after gaining 140 yards on the ground in just over two games of action.

Senior Mason Lee is the top returning receiver with 35 catches for 529 yards and three TD's one year ago. Masters is looking for the Wayne native to step into the lead role this season following the graduation of top receivers Taurean Grady (55 receptions/976 yards and 8 TD's) and Trystn Ducker (49 catches, 567 yards and 5 TD's).



"Mason has done a great job becoming the leader of our receivers," added Masters. He is a great example of what a student athlete is for our younger players. Mason's work ethic and drive has set himself up to

be a major part of our offense this fall."

The Wildcat defense returns a pair of All-NSIC South DivisionSecondTeam performers. Sophomore linebacker Alex Kowalczyk led the 'Cats last season with 85 tackles including 12 tackles for loss. Senior defensive back J'Von France had 41 tackles with five break ups and five passes defended last season.

Senior linebacker Jaylan Scott was fourth on the team in tackles last season (43) and

had three interceptions, five breakups and eight passes defended.

"Jaylan has really taken off this off season," commented Masters."He has become one of our leaders on the defense and has really grown as a defensive player after his first season on defense last fall. I'm excited and proud of the work and dedication Jaylan has put into himself and our program."

The Wildcat defensive line is young, losing three starters to graduation. Sophomore Rex Becker (21 tackles and three sacks) started six games last season while sophomore Luke Sims (15 tackles) made five starts and are the two most experience returning linemen for WSC.

WSC is solid on special teams with the return of First Team All-NSIC South Division placekicker Alex Powders, who was 10-13 on field goals, 44-45 on PAT kicks and also averaged 38.3 yards per punt with just three touchbacks.

> The Wildcats were picked eighth overall and fifth in the South Division in the 2022 Preseason NSIC Football Coaches'Poll released August 3rd.

Wayne State opens the 2022 season Saturday, September 3rd at the University of Mary in a 5:30 p.m. contest. The Wildcats have six home games this season, starting with a night game at Cunningham Field on September 10th vs. Northern State.



2022 Wildcat Football - 14



) 2022 WILDCAT FOOTBALL ROSTER 😥



<u>NO.</u>	NAME	POS.	HT.	WT.	YR.	HOMETOWN/LAST SCHOOL
1	Gerale Flye	DB	5-11	185	So.	Irving, Texas / MacArthur HS
2	Anthony Watkins	RB	5-10	180	Sr.	Harvey, Ill. / Dodge City CC
3	Shane Orr	WR	5-10	180	So.	Omaha, Neb. / Roncalli Catholic HS
4	Nick Bohn	QB	6-1	200	So.	Bennington, Neb. / Central Missouri
5	Alex Kowalczyk	LB	5-11	210	So.	Sioux Falls, S.D. / O'Gorman HS
6	Jadon Johnson	WR	6-1	195	So.	Lake Charles, La. / St. Louis Catholic HS
7	J'Von France	DB	6-0	180	Sr.	Tarpon Springs, Fla. / Tarpon Springs HS
8	Mason Lee	WR	6-2	190	Sr.	Wayne, Neb. / Wayne HS
9	Clarke Solo	DB	5-10	200	Jr.	Des Moines, Iowa / Iowa Western CC
10	Tavian Willis	QB	6-0	190	Jr.	Ferguson, Mo. / McCluer South Berkeley HS
11	Jaylan Scott	LB	6-2	215	Sr.	Muncie, Ind. / Ellsworth CC
13	Marzion Cosby	DB	5-10	190	So.	Peoria, Ariz. / Northern Arizona Univ.
13	Kendrick Watkins-Hogue	WR	6-0	180	R-Fr.	Dubuque, Iowa / Dubuque Senior HS
14	Dilan Krause	QB	6-0	190	R-Fr.	E lkhorn, Neb. / Elkhorn South HS
16	Adrien Pidgeon	DB	5-10	180	So.	Las Vegas, Nev. / Mayville State (ND)
17	Trevor Marshall	WR	6-2	215	R-Fr.	Gretna, Neb. / Gretna HS
18	Ashten Schmaderer	WR	6-0	180	So.	
19						Bennington, Neb. / Bennington HS
	David Elder	WR	5-10	180	Jr.	Las Vegas, Nev. / Garden City CC
20	Cauren Lynch	RB	6-0	210	R-Fr.	Irving, Texas / Univ. of Toledo
23	Tanner Cooper	DB	5-11	190	Jr.	Oakley, Calif. / Diablo Valley College
24	Jacob Byrd	DB	6-0	180	So.	Sioux Falls, S.D. / O'Gorman HS
25	Tyler Leclair	LB	6-2	225	So.	Bennington, Neb. / Bennington HS
26	Colton Andrews	WR	6-0	170	R-Fr.	Omaha, Neb. / Southwest Minnesota State
27	Sam Rallis	DB	6-0	180	R-Fr.	Council Bluffs, Iowa / St. Albert HS
31	Jaxon Johnson	DL	6-4	245	So.	Bancroft, Neb. / Bancroft-Rosalie HS
32	Ijaaz Rashid	LB	6-1	200	Sr.	Renton, Wash. / LA Pierce College (Calif.)
34	Jacob Keiser	RB	5-10	190	So.	Hartington, Neb. / Cedar Catholic HS
35	Jacoby Hurst	DB	6-0	180	R-Fr.	Papillion, Neb. / Papillion LaVista HS
37	Logan Katzer	LB	6-0	200	R-Fr.	Glenwood, Iowa / Council Bluffs Lewis Central H
38	Zachary Coleman	RB	5-9	180	R-Fr.	Omaha, Neb. / Millard West HS
41	Alex Powders	K/P	5-10	180	Sr.	Council Bluffs, Iowa / Iowa Western CC
42	Tate Hinrichs	LB	6-0	200	R-Fr.	Omaha, Neb. / Millard South HS
44	Dexter Larsen	LB	5-10	205	So.	Blair, Neb. / Blair HS
45	Isaac Robinson	LB	6-0	200	R-Fr.	Elkhorn, Neb. / Elkhorn HS
47	Jonathan Owens	LB	6-1	200	Jr.	Harlan, Iowa / Harlan HS
48	Bo Wieseler	LB	5-10	210	R-Fr.	Elkhorn, Neb. / Elkhorn South HS
49	Alex Schall	LB	6-2	205	So.	Kearney, Neb. / Kearney HS
50	Jackson Tuttle	LB	5-10	200	R-Fr.	Omaha, Neb. / Omaha Burke HS
55	Riley Worden	DL	6-4	250	Jr.	Brainerd, Minn. / Central Lakes College (Minn.)
56	Barrett Skrobecki	LB	6-0	215	So.	Waverly, Neb. / Waverly HS
59	Tyler Kalb	OL	6-1	270	R-Fr.	Omaha, Neb. / Millard West HS
61	Ayden Fink	OL	5-10	300	R-Fr.	Ralston, Neb. / Ralston HS
62	Ryan Kennedy	OL	6-0	265	Sr.	Norwalk, Iowa / Norwalk HS
63	Ike Bebout	OL	6-2	280	So.	Kellogg, Iowa / Newton Community HS
64	Chris Graham Jr.	OL	6-2	290	R-Fr.	Omaha, Neb. / Omaha Burke HS
65	Beau Wendt	OL	5-11	300	R-Fr.	Omaha, Neb. / Millard South HS
66	Casey Hutchings	OL	6-3	285	So.	Boone, Iowa / Boone HS
68	Nolan Ulrich	OL	6-4	200	30. R-Fr.	Blair, Neb. / Blair HS
00 70	Jacob Kuznia	DL	6-4 6-3	290 275	So.	Papillion, Neb. / Papillion La Vista HS
70 72	-					
	Saquahan Cobbs	OL	6-5	300	So.	Minneola, Fla. / Minneola HS
73	Tierel Tompkins	OL	6-4	300	R-Fr.	Cedar Falls, Iowa / Cedar Falls HS
74	Jalen Robinson	OL	6-2	315	So.	Norfolk, Neb. / Norfolk Catholic HS
78	Carter Church	OL	6-6	315	So.	Ogden, Iowa / Ogden HS
79	Jett Janssen	OL	6-4	270	So.	Lincoln, Neb. / Lincoln East HS
83	Lane VanderWal	WR	6-3	215	So.	Volga, S.D. / Sioux Valley HS
OF	Gage Dengel	TE	6-3	215	So.	Bellevue, Neb. / Bellevue East HS
85 86	Trey Miller	TE	6-3	215	So.	Weston, Neb. / Wahoo Neumann HS



2022 WILDCAT FOOTBALL ROSTER



88 90 92	Shea Gossett Luke Sims Rex Becker	WR DL DL	6-1 5-11 6-0	190 285 260	R-Fr. So. So.	Fremont, Neb. / Archbishop Began Catholic HS Omaha, Neb. / Iowa Western CC Hartington, Neb. / Cedar Catholic HS					
93	Trent Rasmussen	DE	6-4	250	R-Fr.	Rockville, Neb. / Centura HS					
96	Caleb Brouse	DL	6-3	280	Jr.	Harlan, Iowa / Harlan HS					
98	Gunner Schoeps	DL	6-5	230	Jr.	Napa, Calif. / Sierra College (Calif.)					
99	Drake Peed	DT	6-1	270	R-Fr.	Elk Point, S.D. / Elk Point-Jefferson HS					
INCOMING FRESHMEN											
12	Tyler Turner	QB	6-2	220	Fr.	Chicago, Ill. / Phillips Academy HS					
15	Kevin Minckler	WR	5-11	190	Fr.	Port Orange, Fla. / Spruce Creek HS					
21	Jordan Porter	DB	5-8	170	Fr.	Daytona Beach, Fla. / Mainland HS					
22	Dawson Forgy	RB	5-11	190	Fr.	Winterset, Iowa / Winterset HS					
28	Latravious Boyd	RB	6-0	195	Fr.	Orlando, Fla. / Jones HS					
28	Sean Cruz Jr.	DB	6-0	170	Fr.	Evanston, Ill. / Evanston Township HS					
29	Mitchell Andersen	DB	5-10	170	Fr.	Bennington, Neb. / Bennington HS					
30	Brayden Chaney	DB	6-1	180	Fr.	Omaha, Neb. / Gretna HS					
33	Joe Morrison	DB	6-0	155	Fr.	Jacksonville, Fla. / Riverside HS					
36	Timar Covington	RB	5-10	180	Fr.	Omaha, Neb. / Boys Town HS					
36	Clyde Hinton	DB	6-0	190	Fr.	Plattsmouth, Neb. / Plattsmouth HS					
39	Trace Anderson	К	6-2	190	Fr.	Holdrege, Neb. / Holdrege HS					
53	Michael Kruntorad	LB	5-10	185	Fr.	Pierce, Neb. / Pierce HS					
57	Jake Lukis	DL	6-1	240	Fr.	Gretna, Neb. / Gretna HS					
58	Chase Anderson	OL	6-0	265	Fr.	Omaha, Neb. / Gretna HS					
65	Jameson Krayneski	OL	6-4	275	Fr.	Bennington, Neb. / Bennington HS					
67	Wyatt Ogle	OL	6-3	290	Fr.	Blair, Neb. / Blair HS					
69	Jake Stier	OL	6-2	270	Fr.	Bennington, Neb. / Bennington HS					
75	Alec Blevins	OL	6-6	250	Fr.	Bellevue, Neb. / Papillion LaVista HS					
76	Spencer Smith	OL	6-7	240	Fr.	LaVista, Neb. / Papillion LaVista HS					
80	Āvante Savage	WR	6-1	175	Fr.	Chicago, Ill. / Phillips Academy HS					
81	Kale Consbruck	WR	5-9	145	Fr.	Firth, Neb. / Norris HS					
82	Noah McCant	WR	5-7	170	Fr.	Little Elm, Texas / Little Elm HS					
87	Dane Petersen	TE	6-5	190	Fr.	Elkhorn, Neb. / Elkhorn HS					
89	Carter Sitzman	DL	6-4	230	Fr.	Lincoln, Neb. / Lincoln Christian HS					
91	James Frank	DL	6-3	215	Fr.	Lincoln, Neb. / Pius X HS					
95	Drake Berry	DL	6-3	245	Fr.	West Branch, Iowa / West Branch HS					

Head Coach/Quarterbacks: Logan Masters (1st season)

Offensive Coordinator/Offensive Line: Collin Prosser Defensive Coordinator/Linebackers: Scott McLaughlin Assistant Coaches: Neil Novak (Special Teams/Defensive Backs), Quincy Griffith (Tight Ends), Tanner Krueger (Running Backs), Logan Levy (Wide Receivers), Jerod Alton (Defensive Backs), Darius Jiggetts (Defensive Line)



2022 Wildcat Football - 16



NSIC PLAYER TO WATCH





#8 - Mason Lee

6-2, 190, Senior Wide Reciever Wayne, Neb. (Wayne HS)

2021: Appeared in all 11 games at wide receiver with 10 starts...finished the season third on the team in receptions (35), receiving yards (529) and receiving TD's (3)...had a season high five catches for 96 yards at Bemidji State (09/11/21)...recorded four catches for 70 yards and a season and team high 2 TD's vs. Augustana (10/16/21)...credited with five catches for 92 yards against Sioux Falls (11/06/21)...named to the NSIC Fall All-Academic Team.

2020: Season canceled due to COVID-19.

2019: Started all 11 games as wide receiver...was first on the team with 32 catches for 464 yards and five touchdowns (tied for team lead) while averaging 14.5 yards per catch and was ranked third on the team for all purpose averaging 42.0 yards per game...had three games with five or more catches...had a career-high eight catches with 54 receiving



yards and one tackle at Augustana (9/21/19)...had a career-high of 90 receiving yards for seven receptions and one TD against Northern State (10/19/19) and was credited with five catches for 72 yards and one TD at Winona State (9/7/19)...named to the NSIC Fall All-Academic Team.

2018: Played in 10 games with eight starts at wide receiver...tied for third on the team for receiving with 22 catches for 332 yards and one TD, averaging 15.1 yards per catch...had season-high four catches and 74 yards with a TD in 34-0 win at Minot State (10/20/18)...made four catches for 70 yards in first collegiate start at Concordia-St. Paul (9/20/18)...also had four catches for 62 yards including a season-long catch of 41 yards vs. Bemidji State (9/29/18).

High School: Graduate of Wayne High School...was a wide receiver/return specialist for the Blue Devils, helping Wayne to a 7-4 record and schools' first playoff win in 34 years as a senior...named Class C-1 First Team All-State wide receiver by the Lincoln Journal Star after setting new single season school record with 928 receiving yards and 13 TD's averaging 24 yards per catch...on special teams, averaged 27 yards per punt return (only kicked to nine times) with one TD and had 13 kickoff returns for 20.5 yard average and one score...other post season honors during senior season included honorable mention All-State from the Omaha World Herald and Class C-1 District 5 First Team.

Personal: Son of Tom and Cindy Lee...born November 14, 1999...majoring in business.

MASON LEE - CAREER RECEIVING TOTALS

<u>Year</u>	<u>No.</u>	<u>Yards</u>	<u>Yd/Rc</u>	<u>Yd/Gm</u>	<u>TD</u>
2018	22	332	15.1	33.2	1
2019	32	464	14.5	42.2	5
<u>2021</u>	35	529	15.1	48.1	3
Totals	89	1325	14.9	41.4	9





NSIC PLAYER TO WATCH





#11 - Jaylan Scott 6-2, 215, Senior Linebacker Muncie, Indiana (Ellsworth CC)

2021: Appeared in all 11 games at linebacker with 11 starts...tied for first in the NSIC in fumbles recovered (2)...finished the season with 43 total tackles (fourth on the team), 2.5 tackles for a loss (18 yds), 0.5 sack (11 yds), three interceptions for 55 yards (tied for third on the team), five pass breakups, two fumble recovered and one blocked kick...had a season high six total tackles and 1.0 tackle for a loss (1 yd) vs. University of Mary (09/02/21)...recorded five total tackles, 0.5 sack and tackle for a loss (11 yds) at Upper Iowa (10/30/21)...credited with five total tackles and one interception (31 yds) against Winona State (10/02/21).




2020: Season canceled due to COVID-19.

2019: Redshirted

Before Wayne State: Played at Ellsworth Community College in Iowa...appeared in four games during 2018 season and had 11 catches for 138 yards (12.5 avg) and one TD.

Personal: Majoring in business administration/marketing.



	LINU	SCOI	1 - CAI		L FIADIA	E IOIALS
<u>Year</u>	<u>UT</u>	<u>AT</u>	<u>Total</u>	<u>Int-Yds</u>	<u>Brup</u>	
2019		R	edshirte	ed		
2020	S	eason	Cancele)		
2021	29	14	43	3-55	5	
Total	29	14	43	3-55	5	

INVIANCONT CADEED DEFENSIVE TOTALS



2022 WILDCAT SENIORS





#7 - J'Von France 6-0, 180, Senior Defensive Back Tarpon Springs, Florida (Tarpon Springs HS)

2021: Appeared in all 11 games at defensive back with 10 starts... named All-NSIC South Division Second Team...ended with 39 total tackles (7th on team), 1.5 tackles for a loss (3 yds), five pass break ups (tie 2nd on team) and one forced fumble...had career high eight tackles against Bemidji State (09/11/21) also had 0.5 tackle for a loss (1 yd)...had six tackles and a forced fumble at Minnesota State (10/09/21) and six tackles vs. Sioux Falls (11/06/21).

2020: Season canceled due to COVID-19.

2019: Saw action in nine games with six starts at defensive back... credited with 23 tackles (21 solo) with three tackles for loss, two breakups, one interception, one forced fumble and one fumble recovery...had four solo tackles with a forced fumble and fumble recovery at University of Mary (10/26/19)...had a 41-yard interception for a touchdown vs. Minnesota Crookston (10/5/19).

2018: Played in all 11 games with six starts at defensive back... recorded 16 tackles with one interception, one forced fumble, one blocked kick and one pass breakup...recorded season-high five tackles with one interception return for 30 yards and one blocked kick in 34-0 win at Minot State (10/20/18).

High School: Graduate of Tarpon Springs High School in Florida... helped lead team to Class 5A playoffs all four years...recorded 28 receptions for 700 yards in his senior campaign while grabbing four interceptions - returning two for a touchdown - as well as 52 solo tackles...had 46 catches as a junior to go with 31 solo tackles and three interceptions.

Personal: Son of Dominique France...born May 11,1999...majoring in sport management at WSC.

J'VON FRANCE - CAREER DEFENSIVE TOTALS

Year	<u>UT</u>	<u>AT</u>	Total	TFL-Yds	INT-Yds
2018	10	6	16	-	1-30
2019	21	2	23	3.0-8	1-41
2020		Car	nceled - C	COVID	
2021	<u>32</u>	7	39	1.5-3	
Totals	63	15	78	4.5-11	2-71





#62 - Ryan Kennedy 6-0, 265, Senior Offensive Line Norwalk, Iowa (Norwalk HS)

2021: Appeared in one game at offensive line with one start at center...suffered season ending injury vs. University of Mary (09/02/21)...named to the NSIC All-Academic Team of Excellence.

2020: Season canceled due to COVID-19.

2019: Started all 11 games at center...earned All NSIC South Division Honorable Mention...named to the NSIC Fall All-Academic Team.

2018: Played and started 10 games at center on Wildcat offensive line.

2017: Redshirted

High School: Graduate of Norwalk High School in Iowa... multi-sport standout starting three years in football, track and field and baseball along with two years in wrestling...named to the Iowa Newspaper Association Class 3A All-State Third Team during senior season, helping Norwalk to an 8-2 record and state playoffs...excels in the classroom, earning Academic All-District honors three times in football and two-time Academic All-Conference in baseball and track and field.

Personal: Son of Todd Kennedy and Kara Greenlee...born February 6, 1999...majoring in math education at WSC.





2022 WILDCAT SENIORS





#41 - Alex Powders

5-10, 180, Senior Kicker/ Punter Council Bluffs, Iowa (Iowa Western CC / Council Bluffs Thomas Jefferson HS)

2021: Appeared in 11 games as the starting kicker and punter... named All-NSIC South Division First Team...ranked third in the NSIC in kicking points (73), tied for fourth with 10 field goals made and was the NSIC Special Teams Player of the Week September 27th after making the game-winning field goal in a 31-28 win at #11 Minnesota Duluth (09/25/21)...finished the season 10-13 on field goals with a long of 42 yards and converted 44-45 extra points and had 53 total punts for 2,030 yards for a 38.3 average per punt...converted both field goals and 6-6 on extra points vs.Minot State (09/18/21)...was 1-1 with his season long 42 yard field goal and 5-5 on extra points at Southwest Minnesota State (10/23/21) also had five punts for 166 yards with two being inside the 20...named to the NSIC All-Academic Team of Excellence.

2020: Season canceled due to COVID-19.

2019: Sat out as a redshirt.

Before Wayne State: Played two seasons at Iowa Western Community College.

High School: Graduate of Council Bluffs Thomas Jefferson High School...was a three-year starter in football and soccer...named All-Conference kicker and served as captain...in soccer, named captain and most valuable player along with All-City honors.

Personal: Son of Joe and Carrie Powders...born July 30, 1997... majoring in exercise science.

Year	FG	PCT.	0-19	20-29	30-39	40-49	50-99	LG	PAT
2021	10-13	76.9	0-0	5-6	4-5	1-2	0-0	42	44-45
Total	10-13	76.9	0-0	5-6	4-5	1-2	0-0	42	44-45





#32 - Ijaaz Rashid 6-1, 200, Senior Linebacker Renton, Washington (LA Pierce College / Renton HS)

2021: Appeared in all 1 games at linebacker...finished the season with 30 total tackles (26 solo), one forced and recovered fumble and one pass breakup...had five total tackles and one forced fumble vs. Minot State (09/18/21)...recorded five total tackles and one recovered fumble at Minnesota Duluth (09/25/21)... credited five total tackles at Bemidji State (09/11/21).

2020: Season canceled due to COVID-19.


Before Wayne State: played two years at LA Pierce College in California...in 2019 season played in nine games and ranked fifth on the team in tackles with 32 (18 solo) to go with 2.5 tackles for loss, one interception and two pass breakups.

High School: Graduated Renton High School...was Offensive MVP and Second Team All-Conference selection at wide receiver and defensive back.

Personal: Son of James Rashid and Raynetta Oglesby...born August 11, 1997...majoring in speech communication and communication studies.

IJAAZ RASHID - CAREER DEFENSIVE TOTALS

Year	<u>UT</u>	AT	<u>Total</u>	<u>Rcv-Yds</u>	<u>Brup</u>
<u>2021</u>	26	4	30	1-0	1
Total	26	4	30	1-0	1





2022 WILDCAT SENIORS/JUNIORS





#2 - Anthony Watkins 5-10, 180, Senior Running Back Harvey, Illinois (Dodge City CC)

2021: Appeared in all 11 games at running back with nine starts... tied for fifth in the NSIC in total TD's (13) and was seventh in scoring points per game (7.1)...finished the season with 135 rush attempts for 722 yards (second on the team) and team-high 11 TD's...was fourth on the team in catches with 18 receptions for 156 yards and two TD's...had 11 rushes for a team high and season high 124 yards and tied for game high two TD's at Upper Iowa (10/30/21) also added three receptions for 22 yards...recorded 16 rushes for 115 yards and two TD's at #11 Minnesota State (10/09/21) with one reception for 12 yards...credited with 21 rushes for 107 yards and one TD at #11 Minnesota Duluth (09/25/21) with one reception for 12 yards and a TD.

2020: Season canceled due to COVID-19.

2019: Appeared in three games with one start as a running back before suffering season ending injury...rushed for 84 yards on 27 carries and caught four passes for 20 yards...ran for 53 yards on 11 carries and caught three passes for 19 yards vs.Southwest Minnesota (9/14/19)...had five carries for 16 yards at Augustana (9/21/19)... gained 15 yards on 11 carries at Winona State (9/7/19).

Before Wayne State: Played at Dodge City Community College in Kansas...scored team high 12 touchdowns in 2018 season, rushing for 945 yards on 177 carries (5.3 avg.) with 10 TD's to go with 10 receptions for 85 yards and two scores.

High School: Graduate of Thornton Fractional North High School in Illinois.

Personal: Majoring in sport management at WSC.

Year	Att.	Yards	Yd/Rush	Yd/Gm	TD	
2019	27	84	3.1	28.0	0	
2020		Redshirted				
2021	135	722	5.3	65.6	11	
Totals	162	806	5.0	57.6	11	





#96 - Caleb Brouse 6-3, 280, Junior Defensive Line Harlan, Iowa (Harlan HS)

2021: Appeared in all 11 games at defensive line...finished with nine total tackles (8 solo), 1.0 tackle for a loss (2 yds), and 1.0 sack (2 yds)...recorded 1.0 sack and tackle for a loss (2 yds) vs. University of

Mary (9/02/21)...credited with a season high two tackles at Bemidji St (09/11/21)...named to the NSIC Fall All-Academic Team.

2020: Season canceled due to COVID-19.

2019: Saw action in seven games as a backup defensive lineman... credited with seven tackles including one sack for 3 yards...had season best three tackles at the University of Mary (10/26/19)... recorded two solo tackles with one sack vs.NorthernState (10/19/19).

2018: Sat out as redshirt

High School: Graduate of Harlan High School in Iowa...was a threeyear starter in football and also competed in wrestling and track and field for the Cyclones...earned Iowa Class 3A First Team All-State honors from the Iowa Newspaper Association during senior season after recording 35 tackles, helping Harlan to a 10-2 record and Class 3A semi-finals...other post-season honors included First Team All-District, All-Southwest Iowa and Omaha World Herald All-Area Team...excels in the classroom with Academic All-State honors and Hawkeye-10 All-Academic selection.

Personal: Son of Ryan and Jamie Brouse...born April 28, 2000... majoring in chemistry/biology.



#47 - Jonathan Owens 6-1, 200, Junior Linebacker Harlan, Iowa (Harlan HS)

2021: Appeared in five games at linebacker and on special teams...recorded one tackle vs. Sioux Falls (11/06/21)... named to the NSIC Fall All-Academic

Team.

2020: Season canceled due to COVID-19.

2019: Sat out as a redshirt.

High School: Multi sport standout at Harlan High School, starting three years in football and baseball, two in wrestling and four in track and field...during senior season, named IPSWA Class 3A Second Team All-State and First Team All-District linebacker after recording 44.5 tackles with 8.5 tackles for loss and four interceptions for 60 yards and one TD for 8-3 Cyclones...was a Third Team All-State selection as a junior with 56.5 tackles and two interception returns for a touchdown...Academic All-State selection in football.

 $\label{eq:personal:Son of Rod and Julie Owens...born July 3,2000...majoring in education.$



2022 WILDCAT JUNIORS





#9 - Clarke Solo

5-10, 200, Junior Defensive Back Des Moines, Iowa (Iowa Western CC / Roosevelt HS)

2021: Appeared in eight games at defensive back with two starts...finished the season 12 total tackles...had season

high five total tackles vs.University of Mary (09/02/21)...recorded four total tackles at Bemidji State (09/11/21).

2020: Season canceled due to COVID-19.

Before Wayne State: played at Iowa Western Community College...appeared in six games last season and had four tackles with one sack.

High School: Graduate of Des Moines Roosevelt High School... was a three year starter and earned All-District honors.

Personal: Son of Tarnah Wayla...born October 1, 1998...majoring in business administration and marketing.

CLARKE SOLO - CAREER DEFENSIVE TOTALS						
Year	UT	<u>AT</u>	<u>Total</u>	<u>Sacks-Yds</u>	TFL-Yds	
2021	10	2	12	-	-	
Totals	10	2	12	-	-	



2022 WILDCAT JUNIORS



#10 - Tavian Willis 6-0, 190, Junior Quarterback Ferguson, Missouri (McCluer South Berkeley HS)

2021: Appeared in five games at quarterback with three starts...finished the season 45-78 passing for 611 yards with seven TD's and had 29 rushes for 129 yards...

was 16-29 for season high 268 yards and three TD's vs. University of Mary (09/02/21) also added nine rushes for 46 yards...recorded 16-29 passing for 203 yards and three TD's at Bemidji State (09/11/21) with 13 rushes for 63 yards...credited with 11-19 passing for 137 yards and one TD against Minot State (09/18/21) to go with seven rushes for 20 yards.

2020: Season canceled due to COVID-19.

2019: Made five starts and played in eight games as a quarterback... completed 31 of 65 passes for 397 yards with three interceptions and two touchdowns...also rushed for 220 yards on 55 carries and one touchdown...made 10 of 13 passes for 129 yards with one touchdown and ran for 68 yards on 16 carries vs. Concordia-St. Paul (9/28/19)... rushed for 148 yards on eight carries and threw for 20 yards on two passes against Minnesota Crookston (10/5/19)...completed 5 out of 10 passes (93 yards) with one touchdown vs. Northern State (10/19/19).

2018: Redshirted.

High School: Graduate of McCluer South Berkeley High School in Missouri...was a two-year starter at quarterback that led team to pair of undefeated regular seasons...completed 65 percent of his passes during senior season for 1,719 yards and 22 TD's with just two interceptions to go with seven rushing TD's, earning All-Suburban Central Conference and Class 3 All-State honors...prior to senior season, was named to the St. Louis Post-Dispatch Super 30 players list...as a junior, completed 64 percent of passes for 1,968 yards with 21 TD's and just three interceptions, leading team to Class 3 state semi-finals...named FirstTeam All-District and All-Suburban Central Conference as a junior and senior.

Personal: Son of Tyson Willis and Rashida Hale...born August 10, 2000...majoring in mechanical engineering.

TAVIAN WILLIS - CAREER PASSING TOTALS

			antenant a			
Year	Comp.	Att.	<u>Yards</u>	Pct.	Int.	TD
2019	31	65	397	47.7	3	2
2020		Sea	son Cance	eled - COV	ID	
2021	45	78	611	57.7	0	7
Totals	76	143	1008	53.1	3	9









63 - Isaac Bebout 6-2, 280, Redshirt Sophmore Kellogg, Iowa (Newton HS)

2021: Played in all 11 games at offensive line with seven starts at center... part of Wildcat offensive line that helped block for third-ranked rushing offense in the NSIC averaging 182.1 yards per game.

2020: Season canceled due to COVID-19.

2019: Sat out season as redshirt.

High School: Three year starter in football and two year starter in wrestling and baseball at Newton HS...anchored offensive line that gained the most rushing yards in Iowa Class 3A this season... earned Iowa Print Sports Writers Association First Team All-State honors at offensive lineman...also named First Team All-District and was honorable mention All-District during junior season.

Personal: Son of Dan and Jen Bebout...born May 5, 2000...majoring in education and coaching.





#92 - Rex Becker 6-0, 260, Sophmore Defensive Line Hartington, Nebraska (Cedar Catholic HS)

2021: Played in all 11 games on the defensive line with six starts...tied for fourth on the team in both tackles for a loss (4.0 for loss of 20 yds) and sacks (3.0 for a loss of 15 yds)...recorded 21

total tackles (15 solo) and one forced fumble...credited with a blocked kick against Southwest Minnesota State (10/23/21)...had a season high five tackles at Upper Iowa (10/30/21)...recorded three total tackles, 1.0 tackle for a loss (3 yds), 1.0 sack (3 yds) and one forced fumble at MSU Moorhead (11/13/21).

2020: Season canceled due to COVID-19.

High School: Graduate of Hartington Cedar Catholic High School...was a four-year starter in football and three-year starter in track and field at Hartington Cedar Catholic HS...recorded 94 tackles including 28 tackles for loss and 11.5 sacks during senior season for the Trojans...earned Class C-2 All-State honors three years and was an All-District selection three seasons while also receiving Academic All-State honors as a senior...holds school records for career sacks (26), single season sacks (11.5) and most pancakes in a game (20).

Personal:Son of Charles and Susan Becker...born April 7,2001... majoring in business finance.

		REX BECKER - DEFENSIVE TOTALS				
Year	<u>UT</u>	AT	<u>Total</u>	<u>TFL-Yds</u>	Sack-Yds	FF
2021	15	6	21	4.0-20	3.0-15	1
Totals	15	6	21	4.0-20	3.0-15	1





2022 WILDCAT SOPHOMORES





#4 - Nick Bohn 6-1, 200, Sophmore **Ouarterback** Bennington, Nebraska (Central Missouri)

2021: Played in 10 games with eight starts at quarterback...named NSIC Offensive Newcomer of the Year and All-NSIC South Division Second Team...threw for 1,921

yards while completing 142 of 237 passes (59.9%) with 14 TD's and just five interceptions, also had 172 rushes for 583 yards and 10 TD's...finished sixth in the NSIC in total offense per game with 250.4 yards...was seventh in the NSIC in passing yards per game with 192.1 yards and ranked 13th in the NSIC in rushing yards per game with 58.3...had season high 302 passing yards and 28 rushing yards with two total TD's vs Sioux Falls (11/06/21)... credited with 222 passing yards and season high three passing TD's at Upper Iowa (10/30/21) also added 91 yards rushing and one TD...season high 108 yards rushing with one TD at MSU Moorhead (11/13/21) with 160 yards passing on 15-18 and one TD...voted WSC Male Freshman Athlete of the Year at Ameritas Athletic Honors Banquet (5/2/22).

Before Wayne State: Spent one year at Central Missouri.

High School: Graduate of Bennington High School...as a senior at Bennington, earned Class B All-State honors at quarterback after passing for 3,121 yards and 38 TD's while completing 260 of 429 passes (60.6%)...in two years as starter, passed for 4,664 yards and 52 TD's completing 60.8 percent (390-641) of his passes...played in the 2020 Nebraska Shrine Bowl...also a standout baseball player, earning All-Eastern Midlands Conference honors and played on two state championship teams.

Personal: Son of Curt and Dana Bohn...born August 26, 2001... major is undecided.

	N	іск в	OHN - C	AREER F	PASSING	TOTALS	
Year	Comp.			Pct.	Int.	TD	
2021	142	237	1921	59.9	5	14	
Totals	142	237	1921	59.9	5	14	
_							
1			iil-allle	1000	B B B B B B B B B B B B B B B B B B B	C. III - III	
	- setting				Chinad	1	T
C,			U	mm?		HHH, HE	T
E			-				
6							
	AND N					F	
1		-					4
		the same	a ten		Constanting of the second	20	
		1000	Palla	1		101	
				R	Print of the state	A REAL PROPERTY OF	
					2		
				-5.			
					-		1
-		a land a state	A. Galantin	and the second of		and the second se	e
	And and a second second	1 1 1 1 1 1 1 1 1 1 1 1 1 1 1 1 1 1 1		The second s			



#24 - Jacob Byrd 6-0, 180, Sophomore Defensive Back Sioux Falls. South Dakota (O'Gorman HS)

2021: Appeared in 11 games at defensive back with one start...finished with 26 total tackles (19 solo), two intercep-

tions (30 yds) and one pass break up...had a season high seven tackles (six solo) vs. University of Mary (09/02/21)...credited with two tackles, one pass break up and an interception (30 yds) against Winona State (10/02/21)...had one tackle and one interception at MSU Moorhead (11/13/21).

2020: Season canceled due to COVID-19.

High School: Graduate of O'Gorman High School ... was a twoyear starter at Sioux Falls O'Gorman HS and also competed in basketball and track and field for the Knights...as a senior, earned Class 11AAA First Team All-State honors helping team win first state title since 2005...also started at wide receiver (14 catches, 205 yards, 4 TD's) and was a punt and kick returner... received All-Metro Conference honors and was Academic All-State selection

Personal: Son of Tim and Carol Byrd...born October 21, 2001... majoring in exercise science.

JACOB BYRD - CAREER DEFENSIVE TOTALS							
Year	UT	AT	Total	<u>TFL-Yds</u>	Int-Yds	<u>Brup</u>	
2021	19	7	26	-	2-30	1	
Totals	19	7	26	-	2-30	1	









#78 - Carter Church 6-6, 315, Sophomore Offensive Line Ogden, Iowa (Ogden HS)

2021: Appeared in 10 games on special teams and reserve offensive lineman... named to the NSIC Fall All-Academic Team.

2020: Season canceled due to COVID-19.

2019: Redshirted.

High School: Graduate of Ogden High School in Iowa...three year starter in football and four year starter in baseball...earned First Team All-District honors in football and baseball...named Lineman of the Year and selected for the Iowa Shrine Bowl and Iowa vs. Nebraska River Battle Bowl...in baseball as a junior, named Most Valuable Player after hitting .386 with 34 hits and 24 RBI while going 4-2 on the mound with three saves and a 1.46 ERA, striking out 58 batters in just 38 1/3 innings pitched for team that was 23-6.

Personal: Son of Scott and Gina Church...born June 14, 2001... majoring in physical education.



#72 - Saquahan Cobbs 6-5, 300, Sophomore

Offensive Line Minneola, Florida (Minneola HS)

2021: Appeared in eight games on special teams and reserve offensive lineman.

2020:Season canceled due to COVID-19.

2019: Sat out season as redshirt.

High School: Graduate of Minneola High School in Florida... played three sports in high school – football, weight lifting and lacrosse...named Most Valuable Defensive Lineman during senior season and averaged seven pancakes per game.

Personal: Son of Marlon Taylor and Donna Cobbs...born November 6, 2000...majoring in culinary/food and nutrition.



#85 - Gage Dengel 6-3, 215, Sophomore Tight End Bellevue, Nebraska (Bellevue East HS)

2021: Appeared in all 11 games at tight end with five starts...finished with eight catches for 55 yards and one TD on the season...had two catches for a season

high 18 yards against MSU Moorhead (11/13/21)...credited with one catch for four yards and one TD at Upper Iowa (10/30/21)... had two catches for 16 yards vs Winona State (10/02/21).

2020: Season canceled due to COVID-19.

High School: Graduate of Bellevue East High School...was a multi-sport standout at Bellevue East HS starting three years in football, basketball and track and field...named Most Valuable Player as a junior and senior and is career record holder in career receptions (73) and receiving yards (1472)...averaged over 20 yards per catch during junior and senior seasons, making 32 catches for 720 yards as a senior and 26 receptions for 613 yards during junior campaign...first player in school history to have a 200-yard receiving game...named Third Team All-Metro Conference as a senior and Class A All-State Honorable Mention as a junior and senior...also excels in the classroom with Academic All-State honors during junior and senior season.

Personal: Son of John Dengel...born May 23, 2002...majoring in accounting.

	GAGE DENGEL - CAREER RECEIVING TOTALS						
Year	No.	<u>Yards</u>	Yd/Rc	Yd/Gm	TD		
2021	8	55	6.9	5.0	1		
Totals	8	55	6.9	5.0	1		









#1 - Gerale Flye 5-11, 185, Sophomore Defensive Back Irving, Texas (MacArthur HS)

2021: Appeared in nine games at defensive back with seven starts...tied for ninth in the NSIC in interceptions with


three...finished with 21 total tackles (19 solo), 1.5 tackles for a loss (6 yds), three interceptions which was tied for second on the team, one forced and recovered fumble and four pass break ups which was fourth on the team...had season and game high of interceptions with two against Minnesota State (10/09/21)... recorded a season high five tackles vs. Augustana (10/16/21) also had 0.5 tackle for a loss (2 yds) and one pass break up... credited with three tackles, 1.0 tackle for a loss (4 yds), one forced fumble and recovery and one interception at Minnesota Duluth (09/25/21).

2020: Season canceled due to COVID-19.

High School: Graduate of Irving MacArthur High School in Texas...was a three year starter in football and four year starter in track and field...Flye earned Second Team All-District honors as a senior after recording 55 tackles...also collected Second Team All-District honors after racking up four interceptions and 43 tackles as a junior...Flye also excelled in the classroom earning Academic All-District honors as a sophomore.

Personal: Son of Senkenya Sanders...born January 10, 2001... majoring in Engineering Technology.

GERALE FLYE - CAREER DEFENSIVE TOTALS							
Year	UT	AT	<u>Total</u>	Int-Yds	<u>Brup</u>		
2021	19	2	21	3-0	4		
Total	19	2	21	3-0	4		





#66 - Casey Hutchings 6-3, 285, Sophomore Offensive Line Boone, Iowa (Boone HS)

2021: Appeared in nine games on special teams and as a reserve offensive lineman...credited with one tackle vsWinona

State (10/02/21)...named to the NSIC Fall All-Academic Team.

2020: Season canceled due to COVID-19.

2019: Redshirted.

High School: Two year letter winner and starter in football and two year letter winner in basketball...First Team All-District and All-County selection at offensive line...selected to play in Iowa vs.Nebraska River Battle Bowl and voted team captain...member of National Honor Society and two-time Academic All-District selection.

Personal: Son of Brent and Darcy Hutchings...born April 19, 2001...majoring in engineering.



#79 - Jett Janssen 6-4, 270, Sophomore Offensive Line Lincoln, Nebraska (Lincoln East HS)

2021: Started all 11 games at left tackle on the Wildcat offensive line...part of offensive line that blocked for the NSIC's

#3 ranked rushing offense at 182.1 yards per game...did not record any statistics.

High School: Graduate of Lincoln East High School...started two years in football, basketball and baseball at Lincoln East High School...during senior season, was named Lincoln Journal Star Second Team All-Super State defensive end after recording 65 tackles with eight sacks, one safety, one blocked field goal and one interception...named All-City First Team at defensive end and was an Academic All-Conference selection in three sports...named All-City Third Team in basketball during senior season averaging 13 points and 5.8 rebounds per contest.

Personal:Son of Dana and Cindy Janssen...born August 30,2001... majoring in health and physical education with a minor in coaching.









#6 - Jadon Johnson 6-1, 195, Sophomore Wide Receiver Lake Charles, Louisiana (St. Louis Catholic HS)

2021: Appeared in 10 games at wide receiver with one start and was also kick returner...had 16 returns for 380 yards, ranking fifth in the NSIC in kick return

yards per game (23.8 yds)...finished the season with six catches for 64 yards and was also credited with one tackle...recorded two catches for a season high 35 yards vs. Winona State (10/02/21) also had two kick returns for 40 yards...had a season high five returns for 104 yards against Augustana (10/16/21).

High School: Graduate of St. Louis Catholic High School...was is a three-year starter in football and basketball...received First Team All-District honors during senior season after making 45 catches for 737 yards and six TD's...also rushed for 287 yards on 50 carries with four scores...was an I-10 All-Star Football Game participant and helped team reach the Louisiana Class 3A state semi-finals.

Personal: Son of Marell and Monica Levy Smyre...born February 17, 2002...is undecided on a major.

	JADON	JOHNSON	I - CAREE	R RECEIVING	TOTALS
Year	No.	<u>Yards</u>	Yd/Rc	Yd/Gm	TD
2021	6	64	10.67	7.11	0
Totals	6	64	10.67	7.11	0





#31 - Jaxon Johnson 6-4, 245, Sophomore Defensive Line Bancroft, Nebraska (Bancroft-Rosalie HS)

2021: Appeared in 11 games as a reserve defensive lineman and on special teams...finished the season with 15 total

tackles (10 solo), 4.0 tackles for a loss (7 yds) and fourth-most on the team and one pass break up...had season high three tackles and 1.0 tackle for a loss (1 yd) vs. Sioux Falls (11/06/21)...recorded two tackles and 1.0 tackle for a loss (3 yds) at Southwest Minnesota State (10/23/21) and at Minnesota Duluth (09/25/21).


2020: Season canceled due to COVID-19.

High School: Graduate of Bancroft-Rosalie High School...was a four-year starter in football and three years in basketball for the Wolverines...named Class C-2 All-State during senior season helping BRLD to a 10-2 record and Class C-2 semifinals...on defense recorded 79 tackles with seven sacks and 12 tackles for loss and as a tight end on offense had 787 yards receiving and seven touchdowns...named to Huskerland Class C-2 All-Decade Team and was voted Defensive MVP of the River Battle Bowl... also a standout in basketball earning Class C-2 Second Team All-State honors last season after grabbing 466 rebounds as a junior.

Personal: Son of Melissa Johnson...born March 15, 2002...majoring in education.

JAXON JOHNSON - CAREER DEFENSIVE TOTALS

Year	UT	AT	Total	Tfl-Yds
2021	10	5	15	4-7
Total	10	5	15	4-7









#34 - Jacob Keiser 5-10, 190, Sophomore Running Back Hartington, Nebraska (Cedar Catholic HS)

2021: Appeared in three games at running back with one start...finished the season with 31 rushes for 140 yards and

one TD, added four catches for 44 yards and 2 TD's and credited with 1 kick return for six yards...had 15 rushes for a season high 77 yards and one TD and two catches for 17 yards and a TD at Bemidji State (09/11/21)...recorded nine rushes for 31 yards and one catch for 30 yards and a TD against University of Mary (09/02/21) and added one return for six yards.

2020: Season canceled due to COVID-19.

High School: Graduate of Hartington Cedar Catholic High School...multi-sport standout for the Trojans, starting four years in football and track and field, two years in basketball and one in wrestling...earned All-District honors in football three seasons and was a Class C2 All-State selection in football as a junior and senior...finished high school career with 4,407 yards rushing on 569 carries averaging 7.7 yards per rush...helped Trojans reach playoffs three times during career...earned All-State Academic Honors in football and wrestling.

Personal: Son of Judd and Daisy Keiser...majoring in Pre-Pharmacy.

Year	Att.	Yards	Yd/Rush	Yd/Gm	TD
2021	31	140	4.5	46.67	1
Totals	31	140	4.5	46.67	1



#5 - Alex Kowalczyk 5-11, 210, Sophomore Linebacker Sioux Falls, South Dakota (O'Gorman HS)

2021: Appeared in all 11 games at linebacker with 11 starts...named All NSIC-South Division Second Team...named NSIC Defensive Player of the Week October 11 th in

Wayne State's 35-24 win at #11 Minnesota State (10/09/21)...tied for seventh in the NSIC in both tackles per game (7.7) and total tackles (85) and was 16th in the NSIC in tackles for a loss (12.0)... finished the season with 85 total tackles (52 solo), 12.0 tackles for a loss (50 yds), 3.0 sacks (19 yds), one forced fumble, one interception, and 3 pass break ups...had season high 13 tackles, 3.0 tackles for a loss (6 yds), and 1.0 sack (3 yds) at Minnesota State (10/09/21) with one pass break up...recorded 13 tackles and 1.0 tackle for a loss (2 yds) against Upper Iowa (10/30/21)... had four tackles, 1.0 tackle for a loss and sack (7 yds), one pass break up and one interception vs Winona State (10/02/21).

2020: Season canceled due to COIVD-19.

High School: Graduate of O'Gorman High School...was a twoyear starter in football and powerlifting and one year in track and field for the Knights...led O'Gorman in tackles this season with 71 along with one sack helping team win Class 11AAA State Championship in South Dakota...named Argus Leader Elite 45 Honorable Mention and was an Academic All-State selection.

Personal: Son of Brandi and Dave Kowalczyk...born February 13, 2002...majoring in accounting.

ALEX KOWALCZYK - CAREER DEFENSIVE TOTALS

<u>Year</u>	<u>UT</u>	AT	<u>Total</u>	TFL-Yds	Int-Yds	<u>Brup</u>
2021	52	33	85	12-50	1-1	3
Totals	52	33	85	12-50	1-1	3











#70 - Jacob Kuznia 6-3, 275, Sophomore Defensive Line Papillion, Nebraska (Papilion La Vista HS)

2021: Appeared in two games at offensive line and special teams...did not record any statistics.

2020: Season canceled due to COVID-19.

High School: Graduate of Papillion La Vista High School...was three-year letter winner in football...earned Class A All-State Honorable Mention during senior year playing offensive and defensive line...credited with 19 tackles and 1.5 sacks as a senior.

Personal: Son of Jeffery Kuznia and Melissa Zongkor...born June 22, 2002...majoring in exercise science.



#44 - Dexter Larsen 5-10, 205, Sophomore Linebacker Blair, Nebraska (Blair HS)

2021: Appeared in 11 games at reserve linebacker and long snapper on special teams...finished the season with

11 total tackles and 1.0 tackle for a loss (3 yds)...had a season high five tackles and 1.0 tackle for a loss (3 yds) vs. Minot State (09/18/21)...recorded two tackles vs. Winona State (10/02/21) and Sioux Falls (11/06/21).

High School: Graduated from Blair High School... was a three year starter in football at running back and linebacker for the Bears...was a 1,000-yard rusher all three years and closed high school career with 3,896 yards and 47TD's, averaging 125.7 yards per game and 5.9 yards per carry...earned Class B All-State honors as a junior and senior and was a three-time All-District and All-Eastern Midlands Conference selection...as a senior, rushed for 1,212 yards (7.0 per carry) with 22 TD's and had another 246 yards receiving on 20 catches with two scores...at linebacker, had 57 tackles in 10 games with two interceptions and one fumble recovery...rushed for 1,329 yards as a junior and 1,355 yards during sophomore season...was a state wrestling qualifier last year and two time letter winner in baseball... three-time Academic All-Conference selection.

Personal: son of Nate and Reita Larsen...born July 20, 2002... majoring in exercise science.



#25 - Tyler Leclair 6-2, 225, Sophomore Linebacker Bennington, Nebraska (Bennington HS)

2021:Appeared in 10 games at linebacker and special teams with four starts... finished the season with 24 total tackles

(21 solo), and 1.0 tackle for a loss and sack (1 yd)...had season high six tackles and 1.0 tackle for a loss and sack (1 yd) vs.Winona State (10/02/21)...recorded five tackles at Minnesota Duluth (09/25/21) and against Minnesota State (10/09/21)...credited with four tackles vs. Minot State (09/18/21).


High School: Graduated from Bennington High School... was a three year starter in football and baseball for the Badgers... named Class B All-State by numerous publications and All-Nebraska and Super State (Second Team) as a senior at defensive back after recording 97 tackles, helping Bennington to 9-2 record and Class B quarter-finals...also rushed for 802 yards at running back on 128 carries (6.3 avg) with 12 TD's...during junior season, set school record with 10 catches in a single game and finished season with 43 receptions for 448 yards and seven TD's...other honors include All-Eastern Midlands Conference as a junior and senior and Academic All-Conference.

Personal: son of Wade and Jennifer LeClair...born December 14, 2002...major is undecided.









#86 - Trey Miller 6-3, 215, Sophomore Tight End Weston, Nebraska (Wahoo Neumann HS)

2021: Appeared in two games at tight end with one start before suffering injury...recorded one catch for 11 yards at Bemidji State (09/11/21).

2020: Season canceled due to COVID-19.

High School: Graduate of Wahoo Bishop Neumann High School... three year letter winner in football and basketball, starting two years in both sports...named All-Conference, All-District and All-Area Defense during senior season (2019), recording 72 tackles at linebacker to go with 16 catches for 197 yards and two TD's at tight end, helping Cavaliers to 6-4 record and first round of Class C1 playoffs...as a junior, credited with 26 catches for 285 yards and three TD's at tight end and made 47 tackles with two fumble recoveries on defense, helping team reach Class C1 semi-finals with 9-3 record.

Personal: Son of Brent Prochaska and Cassie Miller...born March 13, 2001...majoring in general education.



74 - Jalen Robinson 6-2, 315, Sophomore Offensive Line Norfolk, Nebraska (Norfolk Catholic HS)

2021:Appeared in one game at offensive line...named to the NSIC Fall All-Academic Team.

2020: Season canceled due to COVID-19.

2019: Sat out season as a redshirt.

High School: Graduate of Norfolk Catholic High School...two year starter for the Knights on the offensive line that was Class C-2 runner up as a senior and Class C-1 state champions in 2017...earned Class C-2 All-State honorable mention honors as a senior...also competed four years in track and field and one year in wrestling at Norfolk Catholic.

Personal: Son of Janice and Patrick Robinson...born December 24, 2000...majoring in business administration/agri-business.



#3 - Shane Orr 5-10, 180. Sophomore Wide Receiver Omaha, Nebraska (Roncalli Catholic HS)

2021: Appeared in six games at wide receiver and on special teams...recorded one catch for 42 yards vs. Sioux

Falls (11/06/21).

2020: Season canceled due to COVID-19.

High School: Graduate of Omaha Roncalli Catholic High School... was a three-year starter in football and two years in basketball at Omaha Roncalli Catholic High School...earned Class B First Team All-State honors at wide receiver during senior season, setting Class B single season record with 17 TD catches for the Crimson Pride...had school record 52 receptions for 991 yards as a senior, helping team reach Class B semi-finals with 9-3 record...as a junior averaged over 20 yards per grab with 27 catches for 600 yards and eight TD's...other post season honors include Lincoln Journal Star Second Team Super State, All-District and All-River Cities Conference First Team and All-Omaha Area First Team.

Personal: Son of TJ and Lisa Orr...born August 27, 2001...majoring in sports science.









#49 - Alex Schall 6-2, 205, Sophomore Linebacker Kearney, Nebraska (Kearney HS)

2021: Appeared in seven games at linebacker and on special teams...had two total tackles on the season vs. Minot State

(09/18/21).

High School: Graduated from Kearney High School...two year starter in football and three year starter in track and field...credited with 103 tackles during senior season and was named Kearney Hub All-Territory First Team and Class A All-State honorable mention...ranks 6th all time for tackles at Kearney High School... academic All-State selection in football as a senior and Academic All-Conference three season in football and track.

Personal: Son of Matt and Kelly Schall...born October 26, 2002... majoring in biology.



#90 - Luke Sims 5-11, 285, Sophomore Defensive Line Omaha, Nebraska (Iowa Western CC / Creighton Prep HS)

2021: Appeared in 10 games at defen-

sive line with five starts...finished the season with 15 total tackles, 1.5 tackles for a loss (6 yds), 0.5 sack (5 yds) and one fumble recovered...had 15-yard fumble recovery for touchdown in the snow at MSU Moorhead (11/13/21)...had season-high three tackles and 1.0 tackle for a loss (1 yd) vs. Minot State (09/18/21)... recorded two total tackles and 0.5 sack and tackle for a loss (5 yds) at Bemidji State (09/11/21).

Before Wayne State: Spent two years at Iowa Western Community College.

High School: Graduate of Omaha Creighton Prep High School... was a three year starter in football...during junior season (2017) rushed for 1,005 yards in 12 games as a fullback and scored 18 TD's, helping Creighton Prep reach Class A semi-finals... recorded 10 sacks during senior season and was a two-time All-Metro Conference selection.

Personal: Son of Jennifer Smith...born August 9,2000...majoring in physical education.





#18 - Ashten Schmaderer 6-0, 180, Sophomore Wide Receiver Bennington, Nebraska (Bennington HS)

2021: Appeared in nine games at wide receiver and special teams...finished

the season with four receptions for 45 yards and one rush for 12 yards...had two receptions for 22 yards and one rush for 12 yards at Southwest Minnesota State (10/23/21)...recorded two receptions for 23 yards vs.Winona State (10/02/21).

High School: Graduate of Bennington High School...three year starter in football and two year starter in baseball for the Badgers...during senior season had 44 catches for 792 yards (18.0 avg) and five TD's while making five interceptions on defense with 36 tackles and two fumble recoveries...during junior campaign made 34 receptions for 587 yards and seven TD's... holds school record with 95 yard punt return for a touchdown... two time All-Eastern Midlands Conference and Class B All-State honorable mention selection...played on the 2019 Class B state baseball championship team.

Personal: Son of Jeff and Jenny Schmaderer...born July 20, 2003...majoring in business management at WSC.







#56 - Barrett Skrobecki 6-0, 215, Sophomore Linebacker Waverly, Nebraska (Waverly HS)

2021: Appeared in one game at linebacker vs. Minot State (9/18/21)...did not record a statistic.

2020: Season canceled due to COVID-19.

High School: Graduate of Waverly High School...was a two-year starter in football and earned Class B First Team All-State Honors during senior season...averaged 6.6 tackles per game with eight sacks and one interception as a senior helping Waverly to a 10-2 record and Class B semifinal appearance...also excels in classroom earning Academic All-Conference Honors.

Personal: Son of Craig and Lori Skrobecki...born February 23, 2002...majoring in construction management.



#83 - Lane VanderWal 6-3, 215, Sophomore


Wide Receiver Volga, South Dakota (Sioux Valley HS)

2021: Did not appear in any games.

2020: Season canceled due to COVID-19.

High School: Graduate of Sioux Valley High School...played four sports at Sioux Valley High School in South Dakota, starting four years in track and baseball, two in football and one in basketball...named Big East All-Conference as a senior after averaging 25.2 yards per catch (18 for 453 yards) with seven touchdowns, helping team to a 6-4 record and Class 11B State Quarterfinals...during junior season averaged 29.4 yards a catch with four TDs...named Academic All-State in football...placed second in the triple jump as a junior at state track.

Personal: Son of Kevin Kari Vander Wal...born February 8,2002... majoring in applied human and sports physiology.



2022 WILDCAT SOPHOMORES



2022 WILDCAT REDSHIRT FRESHMEN



2022 WILDCAT REDSHIRT FRESHMEN





#38 - Zachary Coleman 5-9, 180, Redshirt Freshman Running Back Omaha, Nebraska (Millard West HS)

2021: Redshirted.

High School: Graduate of Millard West High School...competed in football and track and field...member of the Class A state semifinals teams in 2018 and in 2019...state track qualifier in the 4x100 relay in 2019.

Personal: Son of Garfield and Shannon Coleman...born May 26, 2003...majoring in criminal justice.



#61 - Ayden Fink 5-10, 300, Redshirt Freshman Offensive Line Ralston, Nebraska (Ralston HS)

2021: Redshirted

High School: Graduated from Ralston High School...three year starter in football, two years in wrestling and track and field...named team captain in senior season and received All-Conference and Class B honorable mention honors... helped team make Class B playoffs junior and senior years and averaged three pancakes per game...father Jason is a Wayne native and played at Wayne State in the mid 1990's.

Personal: Son of Jason and Andrea Fink...born December 14, 2002...majoring in criminal justice.



#88 - Shea Gossett 6-1, 190, Redshirt Freshman Wide Receiver Fremont, Nebraska (Archbishop Bergan HS)

2021: Redshirted.

High School: Graduated from Archbishop Bergan Catholic High School...was a three year starter in football...during senior season, recorded 27 catches for 426 yards and five TD's at tight end helping Knights reach Class C2 title game...named Class C2 All-State honorable mention by Lincoln Journal Star during senior season...standout in track and field, placing fourth in the Class C long jump (20' 8 3/4") and triple jump (43' 4 1/4") as a senior...also placed fourth at 2019 State Meet in Class C triple jump (41' 7 %")...excelled in the classroom, named Academic All-State in football three seasons along with twice in track and field and Academic All-State in basketball last season.

Personal: Son of Steve and Jill Gossett...born March 4, 2003... majoring in physical therapy.



#64 - Chris Graham Jr. 6-2, 290, Redshirt Freshman Offensive Line Omaha, Nebraska (Burke HS)

2021: Sat out season as a redshirt.

High School: Graduated from Omaha

Burke High School...two year starter in football and basketball...2020 football season cancelled due to COVID-19...as a junior in basketball, averaged 5.0 points and 4.2 rebounds per game.

Personal: Son of Chris and Chelsea Graham...born March 11, 2003...majoring in exercise science.



#42 - Tate Hinrichs 6-0, 200, Redshirt Freshman Linebacker Omaha, Nebraska (Millard South HS)

2021: Redshirted.

High School: Graduated from Millard South High School...was a three year starter and four year letter winner in football for the Patriots...during senior season recorded 121 tackles, three sacks and one fumble recovery to earn Class A All-State First Team honors on defense...as a junior he was credited with 96 tackles, one sack and one interception...closed high school career with 309 tackles and helped Millard South win three district titles to go with a 27-6 record...earned First Team All-Metro Conference honors as a senior and was Third Team All-Metro Conference as a junior.

Personal: Son of Wayne and Bobbi Hinrichs...born December 4, 2002...majoring in business administration.



2022 WILDCAT REDSHIRT FRESHMEN





#35 - Jacoby Hurst 6-0, 180, Redshirt Freshman Defensive Back Papillion, Nebraska (Papillion LaVista HS)

2021: Redshirted.

High School: Graduated from Papillion LaVista High School...was a football and baseball standout...earned All-Metro Conference and Class A All-State honorable mention honors during senior season...credited with 10 pass break ups, two interceptions and 16 tackles to go with six catches for 201 yards and two TD's as a wide receiver.

Personal: Son of Steven and Mariana Hurst...born March 22, 2003...majoring in science engineering technology.



#59 - Tyler Kalb 6-1, 270, Redshirt Freshman Offensive Line Omaha, Nebraska (Millard West HS)

2021: Redshirted.

High School: Graduated from Millard West High School...two year starter in

football and baseball for the Wildcats...earned Åll-Metro Conference honorable mention honors as a junior and senior and started on the 2019 team as a junior that was 11-1 and reached the Class A semi-finals...posted a .343 batting average in baseball during 2020 season.

Personal: Son of Greg and Tonya Kalb...born October 2, 2002... majoring in education.



#37 - Logan Katzer 6-0, 200, Redshirt Freshman Linebacker Glenwood, Iowa (Coouncil Bluffs Lewis Central HS)

2021: Sat out season as a redshirt.

High School: Graduated from Council Bluffs Lewis Central High Schoolin Iowa...had standout senior season, earning Iowa Class 3A Second Team from the Iowa Print Sports Writers Association after rushing for 1,397 yards (6.7 avg) while scoring 17 touchdowns to go with 48.5 tackles and 20.5 tackles for loss at linebacker... holds school record for rushing yards in a single game at 327 yards and helped team reach the state quarterfinals in 2020... was also a First Team All-District selection as a senior.

Personal: Son of Matt and Jodi Katzer...born June 14, 2003... majoring in exercise science.



#14 - Dilan Krause 6-0, 190, Redshirt Freshman Quarterback Elkhorn, Nebraska (Elkhorn South HS)

2021: Sat out season as a redshirt.

High School: Graduate of Elkhorn South High School...helped the Storm to a 10-2 record as a senior while finishing as Class A runner-up...threw for 908 yards and seven touchdowns while completing 63 percent of his passes and rushed for another 664 yards and six scores on 137 carries without a fumble...served as team captain and was an All-Metro Conference honorable mention selection during senior season.

Personal: Son of Paul and Tracy Krause...born December 16, 2002...major is undecided.



#17 - Trevor Marshall 6-2, 215, Redshirt Freshman Running Back Gretna, Nebraska (Gretna HS)

2021: Redshirted.

High School: Graduated from Gretna High School...versatile athlete for the Dragons, multi-year starter in football, basketball and track and field...during senior season, named Class B All-State and Second Team Super State as a punter...had 54 catches for 875 yards (16.2 avg) and 10 TD's to go with 41.9 average on punts including a season-long of 61 yards while helping team to a 6-2 record...as a junior, was a running back and rushed for 915 yards in nine games and scored nine TD's...in track and field, medaled in four events as senior at Class A State Track Meet, placing second in the high jump (6' 8'') and fourth in 200-meter dash (22.21)...also ran legs on seventh place 400 and eighth place 1600-meter relay teams... as a sophomore in 2019 placed third in the Class A high jump at state track meeting clearing 6' 6''.

Personal: Son of Brent and Diane Marshall...born November 14, 2002...majoring in business.



2022 WILDCAT REDSHIRT FRESHMEN





#99 - Drake Peed 6-1, 270, Redshirt Freshman Defensive Line Elk Point, South Dakota (Elk Point-Jefferson HS)

2021: Redshirted.

High School: Graduate of Elk Point-Jefferson High School in South Dakota...in football, he was a two-time Class 11A All-State selection by the SouthDakotaHighSchoolCoachesAssociation and was three-time Dak 12/Big East All-Conference First Team...senior season was cut short due to injury but still helped his team reach the South Dakota playoffs all four years...holds school records for sacks in a season (8) and single game (3)...is a three-time state qualifier and two-time medal winner in wrestling, placing seventh in 2020 at 285 pounds and sixth as a sophomore in 2019...in track and field, was the South Dakota Class A state champion in the shot put (57' 11") and the discus (167' 8")...as a sophomore in 2019, placed second at Class B state track in the shot put (54' 1") and discus (145' 7")...holds school record in discus at 177' 0".

Personal: Son of Dan and Makala Peed...born May 14, 2003... majoring in sport management.



#27 - Sam Rallis 6-0, 180, Redshirt Freshman Defensive Back Council Bluffs, Iowa (St. Albert HS)

2021: Sat out season as a redshirt.

High School: Graduate of Council Bluffs St. Albert High School in Iowa... was a three

year starter in football and basketball...during senior season named Class A Iowa Print Sports Writers Association All-State First Team after making 25 catches for 525 yards and seven TD's...had nine career touchdowns on special teams that included kickoff, punt and interception returns...as a junior named Third Team All-State by the Iowa Print Sports Writers Association...was three time All-City and All-District in football...averaged 15.4 points and 8.1 rebounds per game and is a two time All-City and All-District selection during his senior season.

Personal:Son of Kris and Amy Rallis...born September 25,2002... major is undecided.



#93 - Trent Rasmussen

6-4, 250, Redshirt Freshman Defensive Line Rockville, Nebraska (Centura HS)

2021: Redshirted.

High School: Graduated from Centura High School... was a three sport standout, starting two years in football, three years in basketball and four years in track and field...was a two year selection as First Team All-District and earned Class C2 All-State honorable mention as a senior after making 64 tackles with eight tackles for loss and 26 catches for 346 yards and one TD...helped team make the playoffs back to back years and the first playoff appearance in 20 years...in basketball is a two time All-Lou Platte Conference and All-District First Team selection and is a three year All-Conference selection in track and field.

Personal: Son of Greg and Theresa Rasmussen...born September 25, 2002...majoring in agri business.



#45 - Isaac Robinson 6-0, 200, Redshirt Freshman Linebacker Elkhorn, Nebraska (Elkhorn HS)

2021: Sat out season as a redshirt.

High School: Graduate of Elkhorn High School...was a three year starter in football for the Antlers...led team with 108 tackles during senior season (89 solo) while helping Elkhorn to 11-2 record and Class B state title...also had three forced fumbles, three pass breakups and two sacks and earned Class B All-State honorable mention honors during senior season...as a junior recorded 31 tackles and two interceptions to earn All-Conference selection two years.

Personal: Son of Michael and Natasha Robinson...born January 26, 2003...majoring in business and construction management.



#73 - Tierel Tompkins 6-4, 300, Redshirt Freshman Offensive Line Cedar Falls, Iowa (Cedar Falls HS)

2021: Redshirted.

High School: Graduate of Cedar Falls High School in Iowa... two year starter in football...named First Team All-Metro and Second Team All-Mississippi Valley Conference as a junior and senior...helped team to Iowa Class 4A state runner-up finish.

Personal: Son of Trisha Bent...born July 28, 2003...majoring in education.



2022 WILDCAT REDSHIRT FRESHMEN





#50 - Jackson Tuttle 5-10, 200, Redshirt Freshman Linebacker Omaha, Nebraska (Burke HS)

2021: Redshirted.

High School: Graduated from Omaha Burke High School... three year letter winner in football...2020 season canceled due to COVID-19...helped team win back-to-back district titles, recording 37 total tackles with 3.5 tackles for loss...2018 team went 13-0 and won the Class A state title.

Personal: Son of Chad and Lisa Tuttle...born August 15, 2003... major is undecided.



#68 - Nolan Ulrich 6-4, 290, Redshirt Freshman Offensive Line Blair, Nebraska (Blair HS)

2021: Redshirted.

High School: Graduate of Blair High School...helped Blair reach the Class

B state playoffs the last three seasons...named All-District and All-Eastern Midlands Conference as a senior...excels in the class room with Academic All-State and All-Conference honors during senior season and was Academic All-Conference in basketball.

Personal: Son of Thomas and Carol Ulrich...born August 20, 2002...majoring in pre-physical therapy.



#13 - Kendrick Watkins-Hogue 6-0, 180, Redshirt Freshman Wide Receiver Dubuque, Iowa (Dubuque Senior HS)

2021: Redshirted.

High School: Graduate of Dubuque Senior High School in Iowa...led Iowa

Class 4A in receiving as a junior in 2019, making 69 catches for 1,081 yards and nine TD's...had three games of 200 or more yards of receiving and was named Offensive MVP...earned First Team All-State and All-Conference honors in 2019...also excels in basketball, averaging 11.9 points per game last season to earn Second Team All-Conference honors.

Personal: Son of Yvette Hogue...born November 4, 2002...majoring in sport management.



#65 - Beau Wendt 5-11, 300, Redshirt Freshman Offensive Line Omaha, Nebraska (Millard South HS)

2021: Sat out season as a redshirt.

High School: Graduated from Millard South High School... was a three year starter in football and two in wrestling...named All-Metro Conference and Class A All-State honorable mention during senior season helping team to 8.2 record...helped team to a 10-2 record and Class A quarterfinals while being named All-Metro Conference...credited with 137 pancakes in three years on Millard South offensive line...also named All-Metro Conference during sophomore season.

Personal: Son of Mark and Judi Wendt...born June 26, 2002... majoring in construction management.



#48 - Bo Wieseler 5-10, 210, Redshirt Freshman Linebacker Elkhorn, Nebraska (Elkhorn South HS)

2021: Redshirted.

 ${\it HighSchool:}\,Graduate\,of ElkhornSouth$

High School...was a three year starter for the Storm...named All-Metro Conference Second Team at linebacker during senior season, helping team to a 10-2 record and Class A runner-up finish...as a sophomore and junior, Wieseler started on Elkhorn South teams that reached the Class A quarter-finals both seasons.

Personal: Son of Cory and Amy Wieseler...born October 3, 2002...undecided on major.



2022 WILDCAT TRANSFERS





#23 - Tanner Cooper 5-11, 190, Junior Defensive Back Oakley, California (Diablo Valley College / Freedom HS)

Before Wayne State: Played two seasons at Diablo Valley College in California...was an All-Bay 6 Conference selection both seasons...had 17 tackles in eight games last season (2021) with two interceptions for 41 return yards and one TD with a blocked kick...credited with 22 tackles in nine games during 2019 season with one sack and 2.5 tackles for loss with one interception for 69 yards.

High School: Graduate of Freedom High School in California... competed in football and track and field...earned All Bay Valley Athletic League honors.

Personal: Son of Alvin and Karetha Cooper...born January 24, 1999...majoring in exercise science.



#98 - Gunner Schoeps 6-5, 230, Junior Defensive Line Napa, California (Sierra College / Napa Valley HS)

Before Wayne State: Attended Sierra College in California for three years...credited with 15 tackles in nine games during 2021 season with one sack, five tackles for loss (24 yds), one fumble recovery and one pass breakup helping Wolverines to 6-5 record.

High School: Graduate of Napa Valley High School in California...two year starter in football.

Personal: Son of Larry Schoeps and Kim Geis...born December 5, 2000...majoring in criminal justice.



#19 - David Elder 5-10, 180, Junior Wide Receiver Las Vegas, Nevada (Garden City CC / Liberty HS)

Before Wayne State: Played one season (2021) at Garden City CC in Kansas, leading team with 45 catches for 568 yards and six TD's averaging 12.6 yards per catch...helped team to 8-3 record and 5-2 conference mark while earning All-Kansas Jayhawk College Conference honorable mention honors...also had six kickoff returns for 94 yards (15.7 avg) and four punts for 18 yards...also spent time at Feather River College, Snow Junior College and Gila River CC.

High School: Graduate of Liberty High School in Nevada...two year starter in football...had 20 catches for 250 yards and 29 rushes for 225 yards and three TD's as a senior while notching 36 catches for 459 yards and two scores as a junior.

Personal: Son of David Elder and Honey Abrams...born September 17, 2001...majoring in business and marketing.



#55 - Riley Worden 6-4, 250, Junior Defensive Line New Germany, Minnesota (Central Lakes College / Brainerd HS)

Before Wayne State: Played two seasons at Central Lakes College in Minnesota...played in just four games during 2021 season, recording five tackles with 2.5 sacks for 25 yards and 1.5 tackles for loss for seven yards...had 13 tackles with 4.5 sacks (46 yds) and six tackles for loss (50 yds) with one forced fumble and one fumble recovery.

High School: Graduate of Brainerd High School in Minnesota.

Personal:



2022 WILDCAT TRANSFERS





#13 - Marzion Cosby 5-10, 190, Sophomore Defensive Back Peoria, Arizona (Northern Arizona / Centennial HS)

Before Wayne State: Played one season at Northern Arizona University...appeared in one game - at South Dakota (9/11/21) and did not record any statistics.

High School: Graduate of Centennial High School in Arizona... earned First Team All-6A Desert Valley Region in 2020 as a kick returner...had 15 receptions for 307 yards and two TD's...as a junior at Ladue Horton Watkins High School in St. Louis, Mo., accounted for 736 total yards and 13 TD's with 31 tackles and three interceptions on defense.

Personal: Son of Melissa Thompson...born October 11, 2002... majoring in business management with minor in criminal justice.



#26 - Colton Andrews 6-0, 170, Redshirt Freshman Wide Receiver Omaha, Nebraska

Before Wayne State: Attended Southwest Minnesota State for one season and redshirted.

High School: Graduate of Millard West High School...earned All-Metro Conference honorable mention...as a junior in 2020 led Class A with four interceptions and one touchdown...also a two year letterwinner in track and field.

Personal: Son of Justin and Tara Andrews...born December 30, 2022...undecided on major.



#16 - Adrien Pidgeon 5-10, 180, Sophomore Defensive Back Las Vegas, Nevada (Mayville State (ND) / Canyon Springs HS)

Before Wayne State: Played two seasons at Mayville State in North Dakota...recorded 25 tackles (21 solo) in 10 games with four pass breakups and three tackles for loss (5 yds.).

High School: Graduate of Canyon Springs High School in Nevada...four year starter in football...named Defensive Most Valuable Player as a junior and senior.

Personal: Son of Ronnie Pidgeon and Nunice Scott...born August 16, 2002...majoring in video editing.



#20 - Cauren Lynch 6-0, 210, Redshirt Freshman Running Back Irving, Texas (Toledo / Parish Episcopal HS)

Before Wayne State: Attended University of Toledo for two seasons.

High School: Graduate of Parish Episcopal High School in Texas... three year starter in football...rushed for 870 yards (7.5 avg) with 11 TD's during senior season helping team to TAPPS Division I state championship...was a First Team All-District selection and three-star prospect according to 247 Sports...gained 738 yards on 86 carries with sixTD's as a junior earning All-Conference honors.

Personal: Son of Carlos Lynch and Ramona Patrick...born February 28, 2002...majoring in business.







#29 - Mitchell Andersen 5-10, 170, Freshman

Defensive Back Bennington, Nebraska (Bennington HS)

High School: Graduate of Bennington High School...three year starter in football and two years in baseball...had five

interceptions and 55 tackles as a senior while recording a 99yard TD catch in playoff game vs. Waverly...helped Bennington to 13-0 record and Class B state title...selected to the 1,000-Yard Guy's Class B All-State Team and was All-District and All-Eastern Midlands Conference honoree along with Class B All-State honorable mention by the Omaha World-Herald...in baseball struck out 55 batters in just 34 innings pitched as a junior with 2-4 record and 4.53 ERA.

Personal: Son of Michael and Beth Andersen...born December 19, 2003...majoring in pre-physical therapy.



#58 - Chase Anderson 6-0, 2695, Freshman Offensive Line Omaha, Nebraska (Gretna HS)

High School: Graduate of Gretna High School...two year starter and three year letter winner in football...served as team captain and was an All-Metro

Conference Second Team selection helping Gretna to a 12-1 record and 2021 Class A State Championship.

Personal: Son of Todd and Brenda Anderson...born March 12, 2004...majoring in business management.



#95 - Drake Berry 6-3, 245, Freshman Defensive Line West Branch, Iowa (West Branch HS)

High School: Graduate of West Branch High School in Iowa...two year starter and three year letter winner in football and four year starter in track and field...

earned Class 1A All-State Second Team honors at offensive line as a senior helping team to 7-3 record and second round of Iowa State Playoffs...on defense credited with 24.5 tackles, three sacks and five tackles for loss...was an All-District selection as a junior and senior and voted Most Valuable Lineman both seasons...Academic All-State selection in football and Academic All-Conference four years.

Personal: Son of Steve and Rhonda Berry...born January 19, 2004...majoring in exercise science.



#75 - Alec Blevins 6-6, 250, Freshman Offensive Line Bellevue, Nebraska (Papillion LaVista HS)

High School: Graduate of Papillion-LaVista High School...two year starter in football...earned All-Metro Conference honors and was Class A All-State honorable mention as a senior...led

team in pancakes as a junior (32) and senior (49)...was Class A All-State honorable mention as a junior and helped team reach Class A State Playoffs as a junior and senior.

Personal: Son of Shawn and April Blevins...born October 9, 2003...majoring in criminal justice.



#39 - Trace Anderson 6-2, 190, Freshman Kicker Holdrege, Nebraska (Holdrege HS)

High School: Graduate of Holdrege High School...started two years in football and basketball and a four year starter in soccer...earned Academic All-

State honors.

Personal: Son of Chris and Heidi Anderson...born June 16, 2003...majoring in architecture.



#28 - Latravious Boyd 6-0, 195, Freshman Running Back Orlando, Florida (Jones HS)

High School: Graduate of Jones High School in Florida...two year starter in football and basketball...had 460 yards of total offense during senior season,

rushing for 334 yards on 37 carries (9.0 avg.) with four TD's to go with 11 catches for 126 yards and one TD...helped team win District title.

Personal: Son of Dwayne Boyd, Angel Boyd and Pamela Jackson... born January 11, 2003...majoring in mechanical engineering.







#30 - Brayden Chaney

6-1, 180, Freshman Defensive Back Omaha, Nebraska (Gretna HS)

High School: Graduate of Gretna High School...starter in football and basketball...had 50 tackles with three

interceptions on defense with 15 catches for 315 yards and seven TD's as a receiver helping team to 12-1 record and Class A State Title...also averaged 54 yards on seven kickoff returns including a 99-yard kickoff return for TD...named to the 1,000-Yard Guy's Class A All-State FootballTeam and selected to the 2022 Nebraska Shrine Bowl Roster.

Personal: Son of Tricia Thierolf and Pat Chaney...born September 8, 2003...major is undecided.



#81 - Kale Consbruck

5-9, 145, Freshman Wide Receiver Firth, Nebraska (Norris HS)

High School: Graduate of Norris High School...two year starter in football and baseball...was a two-time All-District and All-Eastern Midlands Conference

selection in football and named to the South Roster for the 2022 Nebraska Shrine Bowl...during senior season had 28 catches for 423 yards and five TD's...was an All-District and All-Conference selection in baseball hitting .367 in junior season (2021) with an NSAA All-Class record 57 runs scored and 44 stolen bases, another NSAA All-Class record...was a two-time All-State honorable mention selection in football and baseball and earned Academic All-State honors in both sports two seasons.

Personal: Son of Mark and Kristy Consbruck...born June 23, 2004...majoring in business/finance.



#36 - Timar Covington 5-10, 180, Freshman Running Back Omaha, Nebraska (Boys Town HS)

High School: Graduate of Boys Town High School...three year starter in football and basketball, two years in track and field...named to Class B 1,000-Yard

Guy's All-State football team as a senior and was an All-Conference selection three seasons...in basketball, averaged 13.7 points, 5.4 rebounds and 2.3 steals per game during senior season...in track and field, ran lead off leg on Class B fourth place 400-meter relay team (43.24).

Personal: Son of Yasmin Covington and Walter Covington... born July 31,2003...majoring in communications, theatre and art.



#28 - Sean Cruz Jr. 6-0, 170, Freshman Defensive Back Evanston, Illinois (Evanston Township HS)

High School: Graduate of Evanston Township High School in Illinois... earned First Team All-Central Suburban

League honors during senior season.

Personal: Son of Sean Cruz Sr. and Tammara Womack...born January 22, 2004...majoring in engineering technology.



#22 - Dawson Forgy 5-11, 190, Freshman Running Back Winterset, Iowa (Winterset HS)

High School: Graduate of Winterset High School in Iowa...multi sport standout starting four years in basketball, three in football and two each in track

and field and baseball...led Iowa Class 4A in rushing yards as senior with 2,307 yards on 235 carries (9.8 avg.) with 32 TD's.. also leading receiver on team with 19 catches for 342 yards and five TD's, helping team to 9-3 record and Class 4A state semi-finals...was an All-State running back as a junior and senior and All-District selection three seasons...finished high school career with 4,768 yards and 70 TD's...holds single game assist record in basketball with 15 and career (382) and was All-Raccoom River Conference selection twice...in track and field was a state qualifier in four events as a junior and is All-State selection in baseball as a sophomore and junior...hit .441 with 49 hits, 40 runs scored, 26 RBI and 38-40 on stolen bases as a junior...Academic All-State honors in all four sports.

Personal: Son of Ben and Maria Forgy...born January 22,2004... majoring in exercise science.







#91 - James Frank

6-3, 215, Freshman Defensive Line Lincoln, Nebraska (Pius X HS)

High School: Graduate of Lincoln Pius X High School...three year letter winner and started one season in football...list-

ed as one of top pass rushers in the state...had 42 tackles (30 solo) with eight sacks and 15 tackles for loss while recording 16 catches for 147 yards as tight end...earned All-City and All-Heartland Conference honors and was Class A All-State honorable mention.

Personal: Son of Aaron (played men's basketball at WSC in 1993-94) and Leslie Frank...born June 4, 2003...majoring in business.



#36 - Clyde Hinton 6-0, 190, Freshman Defensive Back Plattsmouth, Nebraska (Plattsmouth HS)

High School: Graduate of Plattsmouth High School...two year starter in football and four years in baseball...helped Plattsmouth to unbeaten regular season

as a senior (10-1 overall), recording 51 tackles, four interceptions, one fumble recovery and one blocked kick on defense while catching 19 passes for 365 yards (19.2 avg) and six TD's... earned All-Trailblazer Conference and All-District honors and was Class B All-State honorable mention.

Personal: Son of Melissa and Steven Roth and Chris Winscot... born July 26, 2004...undecided on major.



#65 - Jameson Krayneski 6-4, 275, Freshman Offensive Line Bennington, Nebraska (Bennington HS)

High School: Graduate of Bennington High School...three year starter in football and two years in baseball... earned Class B All-State First Team

honors as a senior, helping Badgers to 13-0 record and Class B State Title...credited with 35 pancakes as a senior, named First Team All-Omaha Area and All-Eastern Midlands Conference First Team as a junior and senior.

Personal: Son of Tammy Prill and Mike Krayneski...born September 27, 2003...majoring in business administration.



#53 - Michael Kruntorad 5-10, 185, Freshman Linebacker Pierce, Nebraska (Pierce HS)

High School: Graduate of Pierce High School...four sport standout for the Bluejays in football, wrestling, track and field

and legion baseball in the summer...earned Class C1 First Team All-State honors at linebacker, recording 92 tackles, five sacks, two interceptions and two fumble recoveries helping Pierce to 10-3 record and Class C1-Runner up finish...also rushed for 931 yards on 109 carries (8.5 avg) with nine TD's...other post season honors during senior season included All-Area and All-District running back...played on unbeaten Class C1 state championship team (12-0) as a junior in 2020, rushing for 600 yards and nine TD's while making 33 tackles with two blocked field goals to earn All-District and Class C1 All-State honorable mention.

Personal: Son of Joe and Korina Kruntorad...born February 5, 2004...majoring in health education.



#59 - Jake Lukis 6-1, 240, Freshman Defensive Line Gretna, Nebraska (Gretna HS)

High School: Graduate of Gretna High School...three year starter in football, two in wrestling and one in baseball... earned All-Metro Conference honors as a senior, helping Gretna to 12-1 record

and Class A State Title...credited with 49 tackles, four sacks, two forced fumbles and two fumble recoveries while also earning Class A All-State honorable mention...during junior season had 34 tackles and two forced fumbles in six games played.

Personal: Son of Bob and Brenda Lukis...born June 8, 2003... major is undecided.



2022 WILDCAT FRESHMEN







#82 - Noah McCant

5-7, 170, Freshman Wide Receiver Little Elm, Texas (Little Elm HS)

High School: Graduate of Little Elm High School in Texas...two year starter at defensive back...credited with 55 tackles

and 1.5 sacks as a senior, earning Third Team All-District 6A honors...was an All-District honorable mention selection as a junior with 57 tackles and two interceptions...Academic All-State selection as a senior.

Personal: Son of Keithen and Kerri McCant...father Keithen was Nebraska quarterback from 1989-91 and played three seasons in Canadian Football League...born December 23,2003...majoring in sport management.

Photo	
Not	
Available	

#15 - Kevin Minckler 5-11, 190, Freshman Wide Receiver Port Orange, Florida (Spruce Creek HS)

High School: Graduate of Spruce Creek High School in Florida...three year starter in football and two in weightlifting...ver-

satile player, earning All-Area honors as a junior at wide receiver and running back during senior season...rushed for 1,097 yards and 13 TD's on 159 carries (6.8 avg) while adding 29 catches for 390 yards and four TD's as a receiver...helped team to district title as a senior and was All-Area selection three seasons...as a junior had 45 catches for 592 yards (13.1 avg) with 12 total TD's... two time Most Valuable Player and named Offensive Player of the Year leading team to three playoff appearances.

Personal: Son of Floyd and Carlie Minckler...born January 9, 2004...majoring in education.



#33 - Joe Morrison 6-0, 155, Freshman Defensive Back Jacksonville, Florida (Riverside HS)

High School: Graduate of Riverside High School in Florida...two year starter in football, basketball and track and

field...made 54 tackles with six passes defended, three fumble recoveries and two interceptions for 135 return yards and one TD as a senior...had four interceptions in just seven games during junior season with 14 tackles and two passes defended.

Personal: Son of Keith and Natasha Morrison...born July 9, 2004...majoring in engineering technology.



#67 - Wyatt Ogle 6-3, 290, Freshman Offensive Line Blair, Nebraska (Blair HS)

High School: Graduate of Blair High School...three year starter in football and basketball...credited with 35 tackles in nine games as a senior with one forced

fumble and recovery...earned All-Eastern Midlands Conference honors in football and was Class B All-State honorable mention... excels in the classroom earning Academic All-State and All-Conference honors in both sports...selected to the 2022 Nebraska Shrine Bowl.

Personal: Son of Kent and Beth Ogle...born June 2, 2003...majoring in business administration.



#87 - Dane Petersen 6-5, 190, Freshman Tight End Elkhorn, Nebraska (Elkhorn HS)

High School: Graduate of Elkhorn High School...two year starter in football, basketball and track and field...earned Class B All-State First Team honors as a senior at

linebacker with 86 tackles while averaging 26 yards per catch as tight end on 17 receptions for 447 yards and six TD's...other honors included All-Omaha Area and All-Eastern Midlands Conference First Team honors...averaged 12.7 points and 9.4 rebounds per game in basketball while shooting 64 percent from the field... helped Elkhorn to Class B State Runner up finish as a junior and was All-State honorable mention...in track and field was a Class B state qualifier in the triple jump as a junior...earned Academic All-Conference honors in all three sports.

Personal: Son of Eric and Jennifer Petersen...born February 20, 2004...majoring in mathematics education.







#21 - Jordan Porter 5-8, 170, Freshman

Defensive Back Daytona Beach, Florida (Mainland HS)

High School: Graduate of Mainland High School in Florida...three year starter in football, also played basketball and ran track and field...as a senior registered 42

tackles (27 solo) with nine passes defended and two interceptions for 107 yards to earn First Team All-County honors.

Personal: Son of Charles Porter and Katressa Bizzell...born July 19, 2004...majoring in business administration and finance.



#76 - Spencer Smith 6-7, 240, Freshman Offensive Line LaVista, Nebraska (Papillion LaVista HS)

High School: Graduate of Papillion LaVista High School...three sport athlete competing in football, basketball and track and field...had three sacks, 7.5 tackles for

loss and 18 tackles as a senior...helped team reach Class A state playoffs as a junior and senior.

Personal: Son of Tyson and Jennifer Smith...born October 21, 2003...majoring in business and technology.



#80 - Avante Savage 6-1, 175, Freshman Wide Receiver Chicago, Illinois (Phillips Academy HS)

High School: Graduate of Phillips Academy High School in Illinois...multi sport standout in football, basketball, track and field and baseball...had 1,108 yards receiving and 20 TD's with WSC fellow

recruitTylerTurner at quarterback...earned Chicago Sun-Times All-Public League First Team honors helping team to 9-3 record.

Personal: Son of Vincent Savage and Deedra Shepard...born December 16, 2003...majoring in criminal justice.



#89 - Carter Sitzman 6-4, 230, Freshman Defensive Line Lincoln, Nebraska (Lincoln Christian HS)

High School: Graduate of Lincoln Christian High School...two year starter in football...credited with 10 sacks, 11 tackles for loss and 36 total tackles while rushing for

500 yards as a senior...named All-Centennial Conference, Class C1 All-State honorable mention and 2022 Nebraska Shrine Bowl Roster...received Academic All-Conference honors.

Personal: Son of Neal and Michelle Sitzman...born November 9, 2003...majoring in construction management.



#69 - Jake Stier 6-2, 270, Freshman Offensive Line Bennington, Nebraska (Benninigton HS)

High School: Graduate of Bennington High School...four year starter in football and three years in wrestling...named Class B All-State First Team by numerous publi-

cations and was All-Nebraska and All Super State Second Team as a senior after helping Badgers to 13-0 record and Class B State Title...selected to play in 2022 Nebraska Shrine Bowl Game...two time state qualifier in wrestling.

Personal: Son of Neil and Jody Stier...born November 25,2003... majoring in exercise science and business.



#12 - Tyler Turner 6-2, 220, Freshman Quarterback Chicago, Illinois (Phillips Academy HS)

High School: Graduate of Phillips Academy High School in Illinois...three year letter winner/starter in football...earned Chicago Sun-Times All-Public League

First Team honors after throwing for nearly 2,300 yards and 23 TD's and just four interceptions leading team to 9-3 record.

Personal: Son of Nate Turner and Vanessa Solano...born July 7, 2003...majoring in broadcast media.



2021 WILDCAT STATISTICS



Dete	2021 RESULTS (7-4, 3-3		T 440-04
Date	Opponent University of Morra	Score	Attend.
*Sep.2	University of Mary	W 34-27	1933
*Sep.11	at Bernidji State	L28-38	3872
*Sep. 18	Minot State	W 48-0	1992
*Sep.25	at #11 Minnesota Duluth	W31-28	3124
*Oct.2	Winona State	W38-21	2044
*Oct.9	at #11 Minnesota State	W 35-24	3791
* Oct .16	#22 Augustana	L24-32	1901
*Oct.23	at Southwest Minnesota State		1526
*Oct.30	at Upper Iowa	L41-42 OT	1049
*Nov.6	Sioux Falls	L17-38	1855
*Nov.13	at MSU Moorhead	W24-21	984
*NSIC Confe	erence Game		
	ATISTICS		
	G		
Points F	Per Game	32.5	
Points (Off Turnovers		
IRST D	OWNS	230	
Rush+Pa	ass+Penalty 11	11+101+18	74+118+21
JET RUS	HING YARDS	2.003	1.468
Attemp	ts		
Yards C	ained	2435	1740
	ost		
	er Rush		
Varde D	er Game	182 1	133 5
Ruching	g TDs	24	
	DS PASSING		
	ts	2,339	2,002
Comple	eted		
Had Int	ercepted		
Comple	etion Percentage		
Passing	Yards Per Game	232.6	
Passing	TDs		
	IET YARDS		
Total Pl	ays		
Averag	e Per Play	5.8	5.4
Averag	e Per Game	414.7	
UNTS			52
	Yardage		
	e Per Punt		
UNT RE	TURNS		20
Return	Yardage		
Averag	e Per Return		7.7
KICKO Ĕ	F RETURNS		40
	Return Yards		
	e Per Return		
ENIAT			

 PENALTIES
 80
 61

 Yards Penalized
 790
 519

 Yards Per Game
 71.8
 47.2

 INTERCEPTIONS
 15
 6

 Return Yardage
 152
 7

 Average Per Return
 10.1
 1.2

 FUMBLES/LOST
 12/8
 9/8

 3RD DOWN CONVERSIONS
 74/168
 62/165

 Percentage
 44.6
 37.6

 4TH DOWN CONVERSIONS
 9/20
 10/26

 Percentage
 42.1
 38.5

 SACKS BY/YARDS
 25-171
 31-248

 TIME OF POSSESSION/GAME
 30:22
 29:38

Player	Att	Gain	Lost	Net	Avg.	TD	Lg	Avg.
Anthony Watkins	135	770	48	722	5.3	11	73	65.6
NickBohn	173	841	260	581	3.4	10	56	58.1
Taurean Grady	24	194	9	185	7.7	0	35	16.8
Deshawn Massey	38	172	13	159	4.2	2	21	15.9
Jacob Keiser	31	146	6	140	4.5	1	37	46.7
TavianWillis	29	148	19	129	4.4	0	27	25.8
TrystnDucker	18	120	18	102	5.7	0	18	9.3
NoahScott	3	27	0	27	9.0	0	20	6.8
Ashten Schmaderer	1	12	0	12	12.0	0	12	1.3
Beau Bowers	2	5	0	5	2.5	0	3	5.0
TEAM	12	0	28	-28	-2.3	0	0	-2.5
AlexPowders	2	0	31	-31	-15.5	0	0	-2.8
WSC	468	2435	432	2003	4.3	24	73	182.1
Opponents	386	1740	272	1468	3.8	13	75	133.5

	-		-	PASSI				
<u>Player</u>	Comp	Att	Pct				Int	
Nick Bohn	142	237	59.9	1924	192.4	14	5	79
Tavian Willis	45	79	57.0	611	122.2	7	1	47
Beau Bowers	1	1	100.0	7	7.0	0	0	7
AlexThramer	1	1	100.0	17	1.5	0	0	17
WSC	189	318	59.4	2559	232.6	21	6	79
Opponents	207	377	54.9	2662	242.0	25	15	69
	-			ECEIV			_	
<u>Player</u>	No		<u>ds</u>	Avg.	TD	LG		<u>g/G</u>
Taurean Grady	55		76	17.7	8	79		88.7
Trystn Ducker	49	-	67	11.6	5	47		51.5
Mason Lee	35		29	15.1	3	48		48.1
Anthony Watkin			59	8.8	2	30		14.5
Gage Dengel	8	5	5	6.9	1	11		5.0
Jadon Johnson	6	-	4	10.7	0	24		6.4
Ashten Schmad	erer 4	4	5	11.2	0	15		5.0
Jacob Keiser	4	-	4	11.0	2	30		14.7
Alex Thramer	3	3	4	11.3	0	26		3.1
Deshawn Masse	∋у З	(9	3.0	0	10		0.9
Shane Orr	1	4	2	42.0	0	42		7.0
Nick Bohn	1	1	7	17.0	0	17		1.7
Trey Miller	1	1	1	11.0	0	11		5.5
Barrington Rob	inson l		7	7.0	0	7		3.5
WSC	189	25	59	13.5	21	79	2	32.6
Opponents	207	26	62	12.9	25	69	2	42.0
		_						
		-	-		LEADE			10
Player	1	Rush		Pass	<u>Total</u>			<u>.s/G</u>
Nick Bohn		581		1924	250	-		50.5
Tavian Willis		129		611	74	-		48.0
Anthony Watkin	IS	722		0	72			65.6
Taurean Grady		185		0	18			16.8
Deshawn Masse	ey	159		0	15			15.9
Jacob Keiser		140		0	14	-		46.7
Trystn Ducker		102		0	10			9.3
Noah Scott		27		0	27			6.8
Alex Thramer		0		17	17			1.5
Ashten Schmad	erer	12		0	12			1.3
Beau Bowers		5		7	12	-		12.0
TEAM		-28		0	-28	-		-2.5
Alex Powders		-31		0	-3	-		-2.8
WSC		2003		2559	456			14.7
Opponents		1468	1	2662	413	30	3	75.5

Score by Quarters	lst	2nd	3rd	4th	ОТ	Pts.	<u>Avg.</u>
Wayne State (Neb.)		149	58	94	6	358	32.5
Opponents	52	90	68	70	7	287	26.1



2021 WILDCAT STATISTICS



INDIVIDUAL DEFENSIVE TOTALS

Player	UT	AT	TT	TFL - Yds	Sack-Yds		BRUP	QBH	FR-Yds	FF	BLK
Alex Kowalczyk	52	33	85	12.0-50	3.0-19	1-1	3	1	-	1	-
Nicholas Joynt	35	35	70	2.0-14	1.5-12	1-34	1	1	1-0	-	-
CJ Burress	44	13	57	1.0-3	-	-	2	-	1-0	-	-
Jaylan Scott	29	14	43	2.5-18	0.5-11	3-55	5	1	2-0	-	1
J'Von France	34	7	41	1.5-3	-	-	5	-	-	1	-
Ryan Parker	26	15	41	10.0-40	4.0-26	-	-	-	-	-	-
Mike Monette	20	20	40	4.0-37	3.5-37	-	-	1	-	1	-
Kevin Ransom	32	7	39	1.0-1	-	4-33	8	-	-	-	-
Ijaaz Rashid	27	4	31	-	-	-	1	1	1-0	1	-
Jacob Byrd	20	7	27	-	-	2-30	1	-	-	-	-
Tyler Leclair	22	3	25	1.0-1	1.0-1	-	-	1	-	-	-
Josh Taylor	12	11	23	7.5-37	5.0-32	-	-	-	-	-	-
Gerale Flye	19	2	21	1.5-3	-	3-0	4	-	1-0	1	-
Rex Becker	15	6	21	4.0-20	3.0-15	-	2	1	-	1	-
Jaxon Johnson	10	5	15	4.0-7	-	-	1	1	-	-	-
Luke Sims	12	3	15	1.5-6	0.5-5	-	-	-	1-15	-	-
Grayson Garey	11	2	13	2.5-10	1.0-3	-	1	-	1-0	1	-
Clarke Solo	10	2	12	-	-	-	-	-	-	-	-
Dexter Larsen	12	-	12	1.0-3	-	-	-	-	-	-	-
Dimetri King	10	2	12	-	-	1-(-1)	2	-	-	-	-
Caleb Brouse	8	1	9	1.0-2	1.0-2	-	-	-	-	-	-
Ciaran Thompsen	4	1	5	-	-	-	-	-	-	-	-
Austin Coffman	2	1	3	-	-	-	-	-	-	-	-
Cade Jochum	1	1	2	-	-	-	-	-	-	-	-
Caleb Danner	2	-	2	-	-	-	-	-	-	-	-
Alex Schall	1	1	2	-	-	-	-	-	-	-	-
Noah Scott	2	-	2	-	-	-	-	-	-	-	-
Deshawn Massey	1	-	1	-	-	-	-	-	-	-	-
Casey Hutchings	1	-	1	-	-	-	-	-	-	-	-
Soren Jensen	-	1	1	-	-	-	-	-	-	-	-
Jadon Johnson	1	-	1	-	-	-	-	-	-	-	-
Dan Ngoyi	-	1	1	-	-	-	-	-	-	-	-
Tysen White	1	-	1	-	-	-	-	-	-	-	1
Taurean Grady	1	-	1	-	-	-	-	-	-	-	-
Jonathan Owens	1	-	1	-	-	-	-	-	-	-	-
Alex Lindsay	1	-	1	-	-	-	-	-	-	-	-
TEAM	1	-	1	-	-	-	-	-	-	-	-
WSC	480	198	678	58-255	25-171	15-152	36	9	8-15	8	1
Opponents	535	166	701	81-408	31-248	6-7	22	5	8-24	6	1





2021 WILDCAT STATISTICS



Saf

-

_

-

-

-

-

_

_

_

-

Total

-1

-28

-31

7 5090

<u>Avg.</u>

107.0

99.5

80.1

59.8

48.1

44.4

63.3

16.9

25.8

6.3

5.0

5.0

7.0

3.6

3.8

3.0

2.7

6.8

5.5

3.5

5.0

0.1

-0.1

-2.5

-2.8

504.5

462.7

-

_

-

-

_

-

-

-

-

-

0-1

1-2

-

1-1

<u>Pts</u>

FG PAT1 PAT2

Int.

-1

	-	OFF RET	URNS							SCOR	
Player	Ret.	Yds.	Avg.	TD	LG	<u>Player</u>	T])	FG	PAT1	PA
Trystn Ducker	17	345	20.3	0	35	Anthony Watkins	1	3	-	-	
Jadon Johnson	16	380	23.8	0	71	Alex Powders		- 10)-13	44-45	
Taurean Grady	1	16	16.0	0	16	Nick Bohn	1	0	-	-	
Jacob Keiser	1	6	6.0	0	6	Taurean Grady		8	-	-]
, Alex Thramer	1	6	6.0	0	6	Trystn Ducker		5	-	-	
Deshawn Masser	v 2	1	0.5	0	1	Jacob Keiser		3	-	-	
WSC	38	754	19.8	0	71	Mason Lee		3	_	_	
Opponents	40	800	20.0	1	63	Deshawn Massey		2	_	-	
opponents	10	000	2010	-	00	Gage Dengel		1	_	-	
						Kevin Ransom		1	_	-	
	PU	NT RETUE	RNS			Luke Sims		1	_	_	
Player	Ret.	Yds.	Āvg.	TD	LG	CJ Burress		-	_	_	
Trystn Ducker	19	81	4.3	0	27	Tavian Willis		_	-	-	C
WSC	19	81	4.3	Ő	27	WSC			-	-	
Opponents	18	153	8.5	Õ	39		4)-13	44-45	
opponents	10	100	0.0	Ū	00	Opponents	3	9 0	6-12	35-38	
	FUM	BLE RETU	JRNS								
Player	Ret.	Yds.	Āvg.	TD	LG						
Luke Sims	1	15	15.0	1	15						
Jaylan Scott	1	0	0.0	0	0						
WSC	2	15	7.5	1	15						
Opponents	1	24	24.0	0	24						
		PUNTING		_							
<u>Player</u>	No.			Avg.	LG						
Alex Powders	53	19		36.5	79						
Nick Bohn	2			39.5	50						
TEAM	1		7	7.0	7						
WSC	56	20		36.1	79			AL	L PUI	RPOSE	
Opponents	57	22	46	39.4	63	Player Gar	nes	Rush	Rcv	Punt	KO
						Taurean Grady	11	185	976	0	16
						Trystn Ducker	11	102	567	81	345
		KICKOFF				Anthony Watkins	11	722	159	0	0
<u>Player</u>	No.			Avg.	TB	NickBohn	10	581	17	0	0
Alex Powders	60			59.9	22	Mason Lee	11	0	529	0	0
WSC	60			59.9	22	Jadon Johnson	10	0	64	0	380
Opponents	51	27	18	53.3	7	Jacob Keiser	3	140	44	Õ	6
						Deshawn Massey	10	159	9	Ő	1
						TavianWillis	5	129	0	0	0
		ELD GOA				Ashten Schmaderer	9	129	45	0	0
	/I-FGA)-39 40-4	<u> </u>	LG	Gage Dengel	9 11	12	45 55	0	0
Alex Powders	10-13	5-6	4-5 1-		42		11	0	0	0	0
WSC	10-13	5-6	4-5 1-	2 0-0	42	Jaylan Scott	6		0 42		
						Shane Orr		0		0	0
						AlexThramer	11	0	34	0	6
						Nicholas Joynt	9	0	0	0	0
	IN	TERCEPT	IONS			Kevin Ransom	11	0	0	0	0
Player	No.	Yds.	Avg.	TD	LG	Jacob Byrd	11	0	0	0	0
Kevin Ransom	4	33	8.2	1	34	Noah Scott	4	27	0	0	0
Jaylan Scott	3	55	18.3	0	31	Trey Miller	2	0	11	0	0
Gerale Flye	3	0	0.0	Ō	0	Barrington Robinson	ι 2	0	7	0	0
Jacob Byrd	2	30	15.0	0	30	Beau Bowers	1	5	0	0	0
Jacob Dviu	1	34	34.0	Õ	34	Alex Kowalczyk	11	0	0	0	0
			-1.0	Ő	0	Dimetri King	11	0	0	0	0
Nicholas Joynt	1	_ !		0		TEAM	11	-28			0
Nicholas Joynt Alex Kowalczyk	1	-1 -1		Ω			11	-20	0	0	
Nicholas Joynt Alex Kowalczyk Dimetri King	1	-1	-1.0	0	0						
Nicholas Joynt Alex Kowalczyk Dimetri King WSC	1 15	-1 152	-1.0 10.1	1	34	Alex Powders	11	-31	0	0	0
Nicholas Joynt Alex Kowalczyk Dimetri King	1	-1	-1.0								



2021 ALL-NSIC FOOTBALL TEAM

NSIC NORTH ALL-CONFERENCE FIRST TEAM OFFENSE

Pos.	Name	Yr.	School
OL	Conor Kovas	Fr.	Bemidji State
OL	Ty Cobb	So.	Bemidji State
WR	Danny Kittner	Jr.	University of Mary
WR	Luke Little	Sr.	University of Mary
QB	Logan Nelson	Sr.	University of Mary
WR	Armani Carmickle	Sr.	Minnesota Duluth
OL	Arik Johnson	Jr.	Minnesota Duluth
OL	Brent Laing	Sr.	Minnesota Duluth
RB	Cazz Martin	Sr.	Minnesota Duluth
TE	Sam Pitz	So.	Minnesota Duluth
OL	Jake Zeiler	Sr.	Minnesota Duluth
RB	Ali Mohamed	So.	Minot State

NSIC NORTH DIVISION ALL-CONFERENCE SECOND TEAM OFFENSE

QB	Brandon Alt	So.	Bemidji State
WR	Brendan Beaulieu	Jr.	Bemidji State
RB	Makaio Harn	Šo.	Bemidji State
OL	Jake Gannon	So.	Bemidji State
WR	Malik Williams	Sr.	Bemidji State
RB	David Small	Jr.	University of Mary
OL	Treyvon Cahalan	Jr.	Minnesota Duluth
OL	Sebastian Gutierrez	Jr.	Minot State
TE	Jaxon Lundeen	Sr.	Minot State
OL	Emmit Bohle	Jr.	Northern State
WR	Dewaylon Ingram	Jr.	Northern State
OL	Jake Oliphant	Jr.	Northern State

NSIC Offensive Player of the Year: Danny Kittner - Univ. of Mary NSIC Defensive Player of the Year: Carter Duxbury - Winona State NSIC Coach of the Year: Brent Bolte - Bemidji State

NSIC Assistant Coach of the Year: Karson Pike - Bemidji State Offensive Newcomer of the Year: Nick Bohn - Wayne State Defensive Newcomer of the Year: Peyton Buckley - Augustana

NSIC NORTH ALL-CONFERENCE FIRST TEAM DEFENSE

Pos.	Name	Yr.	School
LB	Gabe Ames	Sr.	Bemidji State
LB	Zollie Kaplan	Jr.	Bemidji State
DB	Hameed Oyedele	Sr.	Bemidji State
DB	Ty'Rese Gibson	So.	University of Mary
LB	Brad Dati	Jr.	Minnesota Duluth
DB	Austin Kurylo	Sr.	Minnesota Duluth
DL	Dan Monson	Sr.	Minnesota Duluth
LB	Nate Pearson	Sr.	Minnesota Duluth
LB	Cole Refsnider	Sr.	Minnesota Duluth
DL	Darius Woods-Steichen	Sr.	MSU Moorhead
DB	Knylen Miller-Levi	Jr.	Minot State
LB	Nate Robinson	Jr.	Northern State

NSIC NORTH DIVISION ALL-CONFERENCE SECOND TEAM DEFENSE

LB	Jaylen Jenkins	Sr.	Bemidji State
DL	Richard Ficociello	Jr.	Concordia-St. Paul
DB	Rhett Sheehan	Jr.	Concordia-St. Paul
DL	Su'e Taugavau	Sr.	University of Mary
DL	Joe Kordus	Sr.	Minnesota Duluth
DB	Michael Kirkendoll	Sr.	Minnesota Duluth
DB	Marcus Glodowski	Jr.	Minnesota Duluth
LB	Josiah Behm	Fr.	MSU Moorhead
DL	Jordan Magnuson	Sr.	MSU Moorhead
LB	Matt Schoh	Sr.	MSU Moorhead
LB	Brennan Kutterer	Jr.	Northern State
DB	Chance Olson	Ğr.	Northern State

NSIC NORTH ALL-CONF. FIRST TEAM SPECIAL TEAMS

Р	Justin Czech	Sr.	MSU Moorhead
RS	Vance Barnes	Gr.	Northern State
K	Payton Eue	Jr.	Northern State

<u>NORTHERN SUN CONFERENCE HISTORY</u>

<u>2021 ST</u>	AI	<u>NDIN</u>	IGS		
	Div	vision	Ove	rall	
<u>School</u>	W	L	W	L	
North	Di	vision			
Bemidji State	6	0	10	3	
Minnesota Duluth	5	1	9	3	
Northern State	3	3	7	4	
MSU Moorhead	3	3	5	6	
University of Mary	3	3	4	7	
Minot State	1	5	2	9	
Concordia-St. Paul	0	6	1	10	
South	Div	vision			
Augustana	5	1	9	3	
Sioux Falls	5	1	8	3	
Winona State	4	2	7	4	
Wayne State	3	3	7	4	
Minnesota State	2	4	6	5	
Southwest Minn. St.	. 1	5	2	9	
Upper Iowa	1	5	1	10	

TITLES WON

1932-202.	1
School No.	. Last Title
Minnesota State 21	2019
Minnesota Duluth 21	2021
Winona State 18	2007
St. Cloud State 15	2011
MSU Moorhead 14	1995
Michigan Tech 7	1974
Minnesota-Morris 6	1984
Bemidji State 6	2021
Northern State 3	1999
Concordia-St. Paul 2	2005
Augustana 1	2021
Sioux Falls 1	2016
Southwest Minnesota 1	1990
1	

PAST CHAMPIONS

Year	Champion
2021	Augie/BSU/UMD
2019	Minnesota State
2018	Minn. Duluth/Minn. State
2017	Minnesota State
2016	Sioux Falls
2015	Minnesota State
2014	Minn. State/Minn. Duluth
2013	Minnesota State
2012	Minnesota State
2011	Minn. Duluth/Minn. State/St. Cloud St.
2010	Minnesota Duluth
2009	Minnesota Duluth
2008	Minnesota Duluth
2007	Winona State
2006	Bemidji State
2005	Concordia-St. Paul/Winona State
2004	Winona State



2021 ALL-NSIC FOOTBALL TEAM

DB

NSIC SOUTH ALL-CONFERENCE FIRST TEAM OFFENSE

Pos.	Name	Yr.	School	Po
OL	Trevor Burkhart	Jr.	Augustana	DB
WR	Sean Engel	Sr.	Augustana	DL
RB	Jarod Epperson	So.	Augustana	LB
OL	Blake Larson	Jr.	Augustana	DB
QB	Kyle Saddler	Sr.	Augustana	CB
WR	Jalen Sample	Jr.	Minnesota State	LB
OL	Hunter Toppel	Sr.	Minnesota State	DB
OL	Brennan Moran	So.	Sioux Falls	DL
WR	Dominic Pegley	Sr.	Sioux Falls	LB
RB	Thuro Reisdorfer	Jr.	Sioux Falls	DL
TE	Jaylen Schleicher	Jr.	Winona State	LB
OL	Carter Berlin	Sr.	Winona State	LB

NSIC SOUTH ALL-CONFERENCE SECOND TEAM OFFENSE

I TADIO	SOOTH WIII-COMI LIKE	MCF PFCO	AD I LAM OI I LINS	
TE	Mitchell Goodbary	Jr.	Augustana	
WR	Logan Uttecht	Jr.	Augustana	
OL	Jared Gossen	Jr.	Minnesota State	DL
RB	Kaleb Sleezer	So.	Minnesota State	DL
RB	Landon Freeman	So.	Sioux Falls	LB
OL	Jasper Parks	So.	Sioux Falls	DL
OL	Jay Atherton	Sr.	SMSU	LB
WR	DJ Emsweller	Sr.	Upper Iowa	DB
OL	Eddy Gosche	Sr.	Upper Iowa	LB
QB	Nick Bohn	Fr.	Wayne State	\mathbf{DL}
OL	Louis Gray	Sr.	Wayne State	DB
WR	Taurean Grady	Sr.	Wayne State	DB
				LB

NSIC SOUTH ALL-CONFERENCE FIRST TEAM DEFENSE

os.	Name	Yr.	School
В	Peyton Buckley	So.	Augustana
L	Grayson Diepenbrock	Sr.	Augustana
В	T.J. Liggett	Jr.	Augustana
В	EliWeber	Sr.	Augustana
В	Ty'Shonan Brooks	Sr.	Minnesota State
В	Harvey Enalls	Sr.	Sioux Falls
В	Dorian Fedrick	Sr.	Sioux Falls
L	Joey Wehrkamp	Sr.	Sioux Falls
В	Onte Burns	Jr.	SMSU
L	Erik Hansen	Sr.	Upper Iowa
В	Carter Duxbury	Jr.	Winona State
В	Clay Schueffner	Šo.	Winona State

NSIC SOUTH DIVISION ALL-CONFERENCE SECOND TEAM DEFENSE

I	Logan Swanson	Gr.	Augustana
1	Nick Dahlke	So.	Minnesota State
	Jake Leius	Sr.	Minnesota State
1	Amaurii Grosskopf	So.	Sioux Falls
	Cody Jantzen	So.	Sioux Falls
3	J'Von France	Jr.	Wayne State
5	Alex Kowalczyk	Fr.	Wayne State
	Ryan Parker	Sr.	Wayne State
3	Kevin Ransom	Jr.	Wayne State
	Aarion Lacy	Fr.	Winona State
	Devon Moore	Sr.	Winona State
	Mitch Snitker	So.	Winona State

NSIC SOUTH ALL-CONF. FIRST TEAM SPECIAL TEAMS

Р	Seamus Hall	Fr.	Sioux Falls
К	Alex Powders	Jr.	Wayne State
RS	Jake Balliu	Gr.	Winona State



Kicker/punter Alex Powders collected All-NSIC South Division First Team honors on special teams in 2021. He ranked third in the NSIC in kicking points (73) and tied for fourth in field goals with 10. For the season, Powders made 10-13 field goals and 44-45 on PAT kicks.



Quarterback Nick Bohn was named NSIC Offensive Newcomer of the Year and All-NSIC South Division Second Team in his first season in a Wildcat uniform. The Bennington native ranked sixth in the NSIC in total offense per game (250.4 yards) and had a combined 24 TD's (14 pass, 10 rush).



2021 NORTHERN SUN STATISTICS



INDIVIDUAL STATISTICS

RUSHING	School	C	3P	Att.	Yds.	TD	Yds/C	<u>Sm</u>	
1. Thuro Reisdorfer	USF]	10	174	1114	10	111.	4	
2. Ali Mohamed	MINOT]	11	251	1159	9	105.	4	
Cazz Martin	UMD]	12	171	1086	8	90.	5	
Jarod Epperson	AUGIE]	12	184	1051	6	87.0	6	
5. Jesse Sherwood	SMSU		9	123	787	6	87.4	4	
6. Landon Freeman	USF]	11	87	832	9	75.0	6	
7. David Small	MARY]	11	160	794	6	72.2	2	
8. Anthony Watkins	WSC	1	11	135	722	11	65.	6	
9. Sage Booker	BSU]	13	187	799	3	61.5	5	
10. Willy Camacho	UIU]	11	150	663	1	60.3	3	
			_	_	_	_			
PASSING	School		P		mp-Int	Pct.	Yds	TD	Yds/G
 Logan Nelson 	MARY		1		283-6	64.9	3732	41	339.3
2. Brandon Alt	BSU	1			285-19	53.7	4256	46	327.4
3. Hunter Trautman	NSU	1			239-8	57.5	3456	37	314.2
4. Kyle Saddler	AUGIE	1			254-14	58.5	3408	38	284.0
5. Tommy Falk	MSUM	1			252-10	61.0	2874	20	261.3
6. Owen Burke	WSU	1			202-12	59.1	2673	19	243.0
7. Nick Bohn	WSC	1			142-5	59.9	1921	14	192.1
8. Adam Mullen	USF	1			199-7	65.9	2103	16	191.2
9. Dawson Macleary		1			135-16	52.5	1697	8	169.7
10. JD Ekowa	MSU	1	1	203-	114-9	56.2	1784	17	162.2
DECEIVING	Sabasi	CP	Per		de	TTT •	de /C		
RECEIVING 1. Danny Kitner	School MARY	GP 11	<u>Rec</u> . 128		ds. 723	<u>TD</u> 18	<u>rds/Gm</u> 156.6		
2. Luke Little	MARY	11	82		282	20	116.5		
 Armani Carmickle 		12	66		280	11	106.7		
	NSU	12	68		161	14	105.5		
 Dewaylon Ingram Brendan Beaulieu 	BSU	13	76		318	14	103.3		
	MSUM	10	75		516 154	8	95.4		
	MSU	10	64			8	95.4 95.2		
 Jalen Sample Malik Williams 	BSU	12	60		047 095	18	95.2 91.3		
9. Taurean Grady	WSC	11	55		095 76	8	88.7		
10. Dakota Larson	NSU	11	55		14	0 11	83.1		
IU. Dakota Laison	1150	11	00	5	14	11	03.1		
ALL-PURPOSE	School	GP	Rush	Rcv.	PR	KR	Yds.	Āvq.	
1. Danny Kittner	MARY	11	2	1723	9	517		204.6	
2. Vance Barnes	NSU	11	389	350	-7	848	1500		
3. Thuro Reisdorfer	TIOT			000		010	1580	143.6	
o. Inuto Reisuonei	USF	10	1114	88	0	18	1220	143.6 122.0	
4. Ali Mohamed	MINOT	10 11	1114 1159						
				88	0	18	1220	122.0	
4. Ali Mohamed	MINOT	11	1159	88 124	0 0	18 0 0	1220 1283 1282	122.0 116.6	
 Ali Mohamed Luke Little 	MINOT MARY	11 11	1159 0	88 124 1282	0 0 0	18 0 0	1220 1283 1282	122.0 116.6 116.5	
 Ali Mohamed Luke Little Jake Balliu 	MINOT MARY WSU	11 11 11	1159 0 2	88 124 1282 463	0 0 0 305	18 0 0 495	1220 1283 1282 1265 1309	122.0 116.6 116.5 115.0	
 Ali Mohamed Luke Little Jake Balliu Armani Carmickle Willy Camacho 	MINOT MARY WSU UMD	11 11 11 12	1159 0 2 29	88 124 1282 463 1280	0 0 305 0	18 0 0 495 0	1220 1283 1282 1265 1309	122.0 116.6 116.5 115.0 109.1	
 Ali Mohamed Luke Little Jake Balliu Armani Carmickle Willy Camacho 	MINOT MARY WSU UMD UIU	11 11 11 12 11	1159 0 2 29 663	88 124 1282 463 1280 198	0 0 305 0	18 0 495 0 335	1220 1283 1282 1265 1309 1196	122.0 116.6 116.5 115.0 109.1 108.7	
 Ali Mohamed Luke Little Jake Balliu Armani Carmickle Willy Camacho Jarod Epperson 	MINOT MARY WSU UMD UIU AUGIE	11 11 11 12 11 12	1159 0 2 29 663 1051	88 124 1282 463 1280 198 253	0 0 305 0 0	18 0 495 0 335 0	1220 1283 1282 1265 1309 1196 1304	122.0 116.6 116.5 115.0 109.1 108.7	
 Ali Mohamed Luke Little Jake Balliu Armani Carmickle Willy Camacho Jarod Epperson Taurean Grady SCORING	MINOT MARY WSU UMD UIU AUGIE WSC School	11 11 12 11 12 11 12 11 G	1159 0 2 29 663 1051 185	88 124 1282 463 1280 198 253 976 TD	0 0 305 0 0 0 0 FG	18 0 495 0 335 0 16 XPT	1220 1283 1282 1265 1309 1196 1304 1177 Pts. Pt	122.0 116.6 116.5 115.0 109.1 108.7 108.7 107.0 s/Gm	
 Ali Mohamed Luke Little Jake Balliu Armani Carmickle Willy Camacho Jarod Epperson Taurean Grady SCORING Luke Little 	MINOT MARY WSU UMD UIU AUGIE WSC School MARY	11 11 12 11 12 11 12 11	1159 0 2 29 663 1051 185 P	88 124 1282 463 1280 198 253 976 TD 20	0 0 305 0 0 0 FG 0	18 0 495 0 335 0 16 XPT 0	1220 1283 1282 1265 1309 1196 1304 1177 Pts. Pt 120	122.0 116.6 116.5 115.0 109.1 108.7 108.7 107.0 s/Gm 10.9	
 Ali Mohamed Luke Little Jake Balliu Armani Carmickle Willy Camacho Jarod Epperson Taurean Grady SCORING Luke Little Danny Kittner 	MINOT MARY WSU UMD UIU AUGIE WSC School MARY MARY	11 11 12 11 12 11 12 11 11 11	1159 0 2 29 663 1051 185 P	88 124 1282 463 1280 198 253 976 TD 20 18	0 0 305 0 0 0 FG	18 0 495 0 335 0 16 XPT 0 1	1220 1283 1282 1265 1309 1196 1304 1177 Pts. Pt 120 110	122.0 116.6 116.5 115.0 109.1 108.7 108.7 107.0 s/Gm 10.9 10.0	
 Ali Mohamed Luke Little Jake Balliu Armani Carmickle Willy Camacho Jarod Epperson Taurean Grady SCORING Luke Little Danny Kittner Malik Williams 	MINOT MARY WSU UMD UIU AUGIE WSC School MARY MARY BSU	11 11 12 11 12 11 12 11 11 11 11 12	1159 0 2 29 663 1051 185 P L	88 124 1282 463 1280 198 253 976 TD 20 18 18	0 0 305 0 0 0 FG 2 0 0 0	18 0 495 0 335 0 16 0 1 0	1220 1283 1282 1265 1309 1196 1304 1177 Pts. Pt 120 110 108	122.0 116.6 116.5 115.0 109.1 108.7 108.7 107.0 s/Gm 10.9 10.0 9.0	
 Ali Mohamed Luke Little Jake Balliu Armani Carmickle Willy Camacho Jarod Epperson Taurean Grady SCORING Luke Little Danny Kittner Malik Williams Payton Eue 	MINOT MARY WSU UMD UIU AUGIE WSC School MARY MARY BSU NSU	11 11 11 12 11 12 11 12 11 11	1159 0 2 29 663 1051 185 P 1 1 2 2	88 124 1282 463 1280 198 253 976 TD 20 18 18 0	0 0 305 0 0 0 FG 2 0 0 14	18 0 495 0 335 0 16 XPT 0 1 0 49	1220 1283 1282 1265 1309 1196 1304 1177 Pts. Pt 120 110 108 91	122.0 116.6 116.5 115.0 109.1 108.7 108.7 107.0 s/Gm 10.9 10.0 9.0 8.3	
 Ali Mohamed Luke Little Jake Balliu Armani Carmickle Willy Camacho Jarod Epperson Taurean Grady SCORING Luke Little Danny Kittner Malik Williams Payton Eue Dewaylon Ingram 	MINOT MARY WSU UMD UIU AUGIE WSC School MARY MARY BSU NSU NSU	11 11 12 11 12 11 12 11 12 11 11	1159 0 29 663 1051 185 P	88 124 1282 463 1280 198 253 976 TD 20 18 18 0 14	0 0 305 0 0 0 FG : 0 0 0 14 0	18 0 495 0 335 0 16 XPT 0 1 0 49 0	1220 1283 1282 1265 1309 1196 1304 1177 Pts. Pt 120 110 108 91 84	122.0 116.6 116.5 115.0 109.1 108.7 108.7 107.0 s/Gm 10.9 10.0 9.0 8.3 7.6	
 Ali Mohamed Luke Little Jake Balliu Armani Carmickle Willy Camacho Jarod Epperson Taurean Grady SCORING Luke Little Danny Kittner Malik Williams Payton Eue Dewaylon Ingram Ben Limburg 	MINOT MARY WSU UMD UIU AUGIE SChool MARY MARY BSU NSU NSU AUGIE	11 11 12 11 12 11 12 11 12 11 12 11 11	1159 0 29 663 1051 185 P L L L L L	88 124 1282 463 1280 198 253 976 TD 20 18 18 0 14 0	0 0 305 0 0 0 0 0 0 14 0 10	18 0 495 0 335 0 16 XPT 0 1 0 49 0 44	1220 1283 1282 1265 1309 1196 1304 1177 Pts. Pt 120 110 108 91 84 74	122.0 116.6 116.5 115.0 109.1 108.7 108.7 107.0 s/Gm 10.9 10.0 9.0 8.3 7.6 7.4	
 Ali Mohamed Luke Little Jake Balliu Armani Carmickle Willy Camacho Jarod Epperson Taurean Grady SCORING Luke Little Danny Kittner Malik Williams Payton Eue Dewaylon Ingram Ben Limburg Anthony Watkins 	MINOT MARY WSU UMD UIU AUGIE WSC School MARY MARY BSU NSU NSU	11 11 12 11 12 11 12 11 12 11 11	1159 0 2 29 663 1051 185 P L L L L L L L L L L L L L L L L	88 124 1282 463 1280 198 253 976 TD 20 18 18 0 14	0 0 305 0 0 0 0 0 0 14 0 10 0	18 0 495 0 335 0 16 XPT 0 1 0 49 0 49 0 44 0	1220 1283 1282 1265 1309 1196 1304 1177 Pts. Pt 120 110 108 91 84 74 78	122.0 116.6 116.5 115.0 109.1 108.7 108.7 107.0 s/Gm 10.9 10.0 9.0 8.3 7.6	
 Ali Mohamed Luke Little Jake Balliu Armani Carmickle Willy Camacho Jarod Epperson Taurean Grady SCORING Luke Little Danny Kittner Malik Williams Payton Eue Dewaylon Ingram Ben Limburg Anthony Watkins Curt Cox 	MINOT MARY WSU UMD UIU AUGIE WSC School MARY MARY BSU NSU NSU NSU AUGIE WSC UMD	11 11 12 11 12 11 12 11 12 11 11	1159 0 2 29 663 1051 185 P L L L L L L L L L L L L L L L L L L	88 124 1282 463 1280 198 253 976 TD 20 18 18 0 14 0 13 0	0 0 305 0 0 0 0 0 0 0 0 14 0 10 0 13	18 0 495 0 335 0 16 XPT 0 1 0 49 0 44 0 42	1220 1283 1282 1265 1309 1196 1304 1177 Pts. Pt 120 110 108 91 84 74 78 81	122.0 116.6 116.5 115.0 109.1 108.7 108.7 107.0 s/Gm 10.9 10.0 9.0 8.3 7.6 7.4 7.1 6.8	
 Ali Mohamed Luke Little Jake Balliu Armani Carmickle Willy Camacho Jarod Epperson Taurean Grady SCORINC Luke Little Danny Kittner Malik Williams Payton Eue Dewaylon Ingram Ben Limburg Anthony Watkins Curt Cox Alex Powders 	MINOT MARY WSU UMD AUGIE WSC School MARY MARY BSU NSU AUGIE WSC UMD WSC	11 11 12 12	1159 0 2 9 663 1051 185 P L 2 2 L	88 124 1282 463 1280 198 253 976 TD 20 18 18 18 18 0 14 0 13 0 0 0	0 0 305 0 0 0 0 0 0 0 0 14 0 10 0 13 10	18 0 495 0 335 0 16 XPT 0 1 0 49 0 44 0 42 44	1220 1283 1282 1265 1309 1196 1304 1177 Pts. Pt 120 110 108 91 84 74 78 81 74	122.0 116.6 116.5 115.0 109.1 108.7 108.7 107.0 s/Gm 10.9 10.0 9.0 8.3 7.6 7.4 7.1 6.8 6.7	
 Ali Mohamed Luke Little Jake Balliu Armani Carmickle Willy Camacho Jarod Epperson Taurean Grady SCORING Luke Little Danny Kittner Malik Williams Payton Eue Dewaylon Ingram Ben Limburg Anthony Watkins Curt Cox 	MINOT MARY WSU UMD UIU AUGIE WSC School MARY MARY BSU NSU NSU NSU AUGIE WSC UMD	11 11 12 11 12 11 12 11 12 11 11	1159 0 2 9 663 1051 185 P L 2 2 L	88 124 1282 463 1280 198 253 976 TD 20 18 18 0 14 0 13 0	0 0 305 0 0 0 0 0 0 0 0 14 0 10 0 13	18 0 495 0 335 0 16 XPT 0 1 0 49 0 44 0 42	1220 1283 1282 1265 1309 1196 1304 1177 Pts. Pt 120 110 108 91 84 74 78 81	122.0 116.6 116.5 115.0 109.1 108.7 108.7 107.0 s/Gm 10.9 10.0 9.0 8.3 7.6 7.4 7.1 6.8	
 Ali Mohamed Luke Little Jake Balliu Armani Carmickle Willy Camacho Jarod Epperson Taurean Grady SCORING Luke Little Danny Kittner Malik Williams Payton Eue Dewaylon Ingram Ben Limburg Anthony Watkins Curt Cox Alex Powders Jacob Scott 	MINOT MARY WSU UMD UIU AUGIE WSC MARY MARY BSU NSU AUGIE WSC WSU	11 11 11 12 11 12 11 12 11 11	1159 0 2 9 663 1051 185 P 1 1 2 1 1 2 1 1 2 1 1 2 1 1 2 1 1 2 1 1 2 1 1 2 1 1 2 1 1 5 1 1 8 5 1 1 2 9 663 1051 1 8 5 1 1051 1 18 5 1 1 2 1 1051 1 1 1 1 1 1 1 1 1 1 1 1 1 1 1 1	88 124 1282 463 1280 198 253 976 TD 20 18 18 18 0 14 0 13 0 0 0 0	0 0 305 0 0 0 0 0 0 0 0 0 14 0 12 12	18 0 495 0 335 0 16 XPT 0 1 0 49 0 44 0 44 0 44 4 4 4 4 4 4 4 4 4	1220 1283 1282 1265 1309 1196 1304 1177 Pts. Pt 120 110 108 91 84 74 78 81 74 73	122.0 116.6 116.5 115.0 109.1 108.7 107.0 s/Gm 10.9 10.0 9.0 8.3 7.6 7.4 7.1 6.8 6.7 6.6	
 Ali Mohamed Luke Little Jake Balliu Armani Carmickle Willy Camacho Jarod Epperson Taurean Grady SCORING Luke Little Danny Kittner Malik Williams Payton Eue Dewaylon Ingram Ben Limburg Anthony Watkins Curt Cox Alex Powders Jacob Scott 	MINOT MARY WSU UMD UIU AUGIE WSC School MARY MARY BSU NSU AUGIE WSC WSU School	11 11 11 12 11 12 11 12 11 11	1159 0 2 9 663 1051 185 P L L 2 L L 2 L L 2 L L 2 L L 2 L L 2 2 5 P	88 124 1282 463 1280 198 253 976 TD 20 18 18 0 14 0 13 0 0 0 0 0 Rush	0 0 305 0 0 0 0 FG 0 0 0 14 0 11 10 12 Pass	18 0 495 0 335 0 16 XPT 0 1 0 49 0 44 49 0 44 40 42 44 37 Tota	1220 1283 1282 1265 1309 1196 1304 1177 Pts. Pt 120 110 108 91 84 74 78 81 74 73 81 74 73	122.0 116.6 116.5 115.0 109.1 108.7 107.0 s/Gm 10.9 10.0 9.0 8.3 7.6 7.4 7.1 6.8 6.7 6.6 Gm	
 Ali Mohamed Luke Little Jake Balliu Armani Carmickle Willy Camacho Jarod Epperson Taurean Grady SCORING Luke Little Danny Kittner Malik Williams Payton Eue Dewaylon Ingram Ben Limburg Anthony Watkins Curt Cox Alex Powders Jacob Scott TOTAL OFFENSE Hunter Trautman 	MINOT MARY WSU UMD UIU AUGIE School MARY MARY BSU MARY BSU NSU AUGIE WSC UMD WSC WSU	11 11 11 12 11 12 11 12 11 11	1159 0 2 9 663 1051 185 P L L L L L L L L L L L L L L L L L L	88 124 1282 463 1280 198 253 976 TD 20 18 18 0 14 0 13 0 0 0 0 0 0 0 0 0	0 0 305 0 0 0 0 0 0 14 0 0 14 0 0 13 10 12 2 Pass	18 0 495 0 335 0 16 XPT 0 1 0 49 0 44 0 42 44 0 42 44 37 Tota 3747	1220 1283 1282 1265 1309 1196 1304 1177 Pts. Pt 120 110 108 91 84 74 78 81 74 73 73 1 Yds/ 340.	122.0 116.6 116.5 115.0 109.1 108.7 108.7 107.0 s/Gm 10.9 10	
 Ali Mohamed Luke Little Jake Balliu Armani Carmickle Willy Camacho Jarod Epperson Taurean Grady SCORING Luke Little Danny Kittner Malik Williams Payton Eue Dewaylon Ingram Ben Limburg Anthony Watkins Curt Cox Alex Powders Jacob Scott TOTAL OFFENSE Hunter Trautman Logan Nelson 	MINOT MARY WSU UMD UIU AUGIE WSC School MARY BSU NSU AUGIE WSC UMD WSC WSU School NSU NSU	11 11 11 12 11 12 11 12 11 11	1159 0 2 9 663 1051 185 P 1 1 2 1 1 2 1 1 2 1 1 2 1 1 2 1 1 2 1 1 2 1 1 2 1 1 5 1 1 8 5 1 1 1 8 5 1 1 1 8 5 1 1 1 8 5 1 1 1 8 5 1 1 1 8 5 1 1 1 1	88 124 1282 463 1280 198 253 976 TD 20 18 18 0 14 0 13 0 0 0 0 0 0 0 0 0 13	0 0 305 0 0 0 0 0 0 14 0 10 10 10 12 Pass 3456 3732	18 0 495 0 335 0 16 xPT 0 1 0 49 0 44 49 0 44 42 44 37 Tota 3747 3747	1220 1283 1282 1265 1309 1196 1304 1177 Pts. Pt 120 110 108 91 84 74 78 81 74 73 1 Yds/ 340. 340.	122.0 116.6 116.5 115.0 109.1 108.7 108.7 107.0 s/Gm 10.9 10.0 9.0 8.3 7.6 7.4 7.1 6.8 6.7 6 6 6	
 Ali Mohamed Luke Little Jake Balliu Armani Carmickle Willy Camacho Jarod Epperson Taurean Grady SCORINC Luke Little Danny Kittner Malik Williams Payton Eue Dewaylon Ingram Ben Limburg Anthony Watkins Curt Cox Alex Powders Jacob Scott TOTAL OFFENSE Hunter Trautman Logan Nelson Brandon Alt 	MINOT MARY WSU UMD UIU AUGIE WSC School MARY BSU NSU AUGIE WSC UMD WSC WSU School NSU MARY BSU	11 11 11 12 11 12 11 11 12 11 11	1159 0 2 9 663 1051 185 P 1 1 2 1 1 2 1 1 2 1 1 2 1 1 2 1 1 1 1	88 124 1282 463 1280 198 253 976 TD 20 18 18 0 14 0 13 0 0 0 Rush 291 15 -55	0 0 305 0 0 0 0 0 0 0 0 14 0 10 10 12 Pass 3456 3732 4256	18 0 495 0 335 0 16 XPT 0 1 0 49 0 44 49 0 44 44 37 Tota 3747 3747 3747	1220 1283 1282 1265 1309 1196 1304 1177 Pts. Pt 120 110 108 91 84 74 78 81 74 73 1 Yds/ 340 340 323.	122.0 116.6 116.5 115.0 109.1 108.7 108.7 107.0 s/Gm 10.9 10.0 9.0 8.3 7.6 7.4 7.1 6.8 6.7 6.6 6 2	
 Ali Mohamed Luke Little Jake Balliu Armani Carmickle Willy Camacho Jarod Epperson Taurean Grady SCORING Luke Little Danny Kittner Malik Williams Payton Eue Dewaylon Ingram Ben Limburg Anthony Watkins Curt Cox Alex Powders Jacob Scott TOTAL OFFENSE Hunter Trautman Logan Nelson Brandon Alt Kyle Saddler 	MINOT MARY WSU UMD UIU AUGIE WSC MARY BSU AUGIE WSU AUGIE WSU School NSU School NSU School AUGIE	11 11 11 12 11 12 11 12 11 12 11 11	1159 0 2 9 663 1051 185 P 1 1 2 1 1 2 1 1 2 1 1 2 1 1 2 2 1 1 1 2 2 1 1 2 1 2 1 9 6 6 3 1051 185 1051 185 1051 185 1051 185 1051 185 1051 185 1051 185 1051 185 1051 185 1051 185 1051 1051	88 124 1282 463 1280 198 253 976 TD 20 18 18 18 0 14 0 13 0 0 0 Rush 15 -55 -21	0 0 305 0 0 0 0 0 0 0 0 0 14 0 10 0 13 10 12 Pass 3456 3732 4256 3408	18 0 495 0 335 0 16 XPT 0 1 0 49 0 44 49 0 44 49 0 42 44 37 Tota 3747 3747 3747 3747	1220 1283 1282 1265 1309 1196 1304 1177 Pts. Pt 120 110 108 91 84 74 78 81 74 73 1 Yds/ 340. 340. 323.	122.0 116.6 116.5 115.0 109.1 108.7 108.7 107.0 s/Gm 10.9 10.0 9.0 8.3 7.6 7.4 7.1 6.8 6.7 6.6 6 2 3	
 Ali Mohamed Luke Little Jake Balliu Armani Carmickle Willy Camacho Jarod Epperson Taurean Grady SCORING Luke Little Danny Kittner Malik Williams Payton Eue Dewaylon Ingram Ben Limburg Anthony Watkins Curt Cox Alex Powders Jacob Scott TOTAL OFFENSE Hunter Trautman Logan Nelson Brandon Alt Kyle Saddler Tommy Falk 	MINOT MARY WSU UMD UIU AUGIE WSC MARY BSU NSU AUGIE WSC UMD WSC UMD WSC WSU School NSU School MARY BSU AUGIE MSU	11 11 11 12 11 12 11 12 11 11	1159 0 2 29 663 1051 185 P 1 1 2 2 1 1 2 2 1 1 2 2 1 1 2 2 1 1 2 2 1 1 2 2 1 1 5 7 1 8 5 7 1 8 5 7 1 8 5 1 8 5 1 1 8 5 1 8 1 8	88 124 1282 463 1280 198 253 976 TD 20 18 18 0 14 0 13 0 0 0 0 Rush 291 15 5-55 -21 -113	0 0 305 0 0 0 0 0 0 0 0 14 0 10 0 13 10 12 Pass 3456 3732 4256 3408 2874	18 0 495 0 335 0 16 XPT 0 1 0 49 0 44 42 44 37 Tota 3747 3747 4201 3387 2761	1220 1283 1282 1265 1309 1196 1304 1177 Pts. Pt 120 110 108 91 84 74 78 81 74 73 1 Yds/ 340. 340. 320. 251.	122.0 116.6 116.5 115.0 109.1 108.7 107.0 s/Gm 10.9 10.0 9.0 8.3 7.6 7.4 7.1 6.8 6.7 6.6 Gm 6 6 2 3 0	
 Ali Mohamed Luke Little Jake Balliu Armani Carmickle Willy Camacho Jarod Epperson Taurean Grady SCORING Luke Little Danny Kittner Malik Williams Payton Eue Dewaylon Ingram Ben Limburg Anthony Watkins Curt Cox Alex Powders Jacob Scott TOTAL OFFENSE Hunter Trautman Logan Nelson Brandon Alt Kyle Saddler Toick Bohn 	MINOT MARY WSU UMD UIU AUGIE WSC MARY BSU MARY BSU SChool WSU WSU SC WSU SChool MARY WSU SChool MARY BSU AUGIE MSU MARY	11 11 11 12 11 12 11 12 11 12 11 11	1159 0 2 9 663 1051 185 P 1 1 2 1 1 2 1 1 2 1 1 2 1 1 2 2 1 1 2 2 1 1 2 2 1 1 2 2 1 1 5 1 1 8 5 1 8 5 1 1 8 5 1 1 8 5 1 1 8 5 1 1 8 5 1 1 8 5 1 8 1 8	88 124 1282 463 1280 198 253 976 TD 20 18 0 14 0 13 0 0 0 0 0 Rush 291 15 -55 -21 -113 583	0 0 305 0 0 0 0 0 0 0 14 0 0 14 0 0 13 10 10 12 Pass 3456 3732 4256 3408 3458	18 0 495 0 335 0 16 XPT 0 1 0 49 0 44 0 42 44 37 Tota 3747 3747 4201 3387 2761 2504	1220 1283 1282 1265 1309 1196 1304 1177 Pts. Pt 120 110 108 91 84 74 78 81 74 73 73 1 Yds/ 340. 340. 328. 2251.	122.0 116.6 116.5 115.0 109.1 108.7 107.0 s/Gm 10.9 10.	
 Ali Mohamed Luke Little Jake Balliu Armani Carmickle Willy Camacho Jarod Epperson Taurean Grady SCORING Luke Little Danny Kitner Malik Williams Payton Eue Dewaylon Ingram Ben Limburg Anthony Watkins Curt Cox Alex Powders Jacob Scott TOTAL OFFENSE Hunter Trautman Logan Nelson Brandon Alt Kyle Saddler Tommy Falk Nick Bohn Owen Burke 	MINOT MARY WSU UMD UIU AUGIE WSC School MARY BSU AUGIE WSU WSU School NSU MARY BSU MARY BSU AUGIE MSU MARY BSU MARY BSU MARY WSU	11 11 11 12 11 11 12 11 11 12 11 11	1159 0 2 9 663 1051 185 P L L L L L L L L L L L L L L L L L L	88 124 1282 463 1280 198 253 976 TD 20 18 18 0 14 0 13 0 0 0 0 0 Rush 291 15 -55 -21 -113 583 -122	0 0 305 0 0 0 0 0 0 0 14 0 0 13 10 0 13 10 12 2 Pass 3456 3732 4256 34368 2874 1921 2673	18 0 495 0 335 0 16 XPT 0 1 0 49 0 44 0 42 44 0 42 44 37 Tota 3747 3747 4201 3387 2761 2551	1220 1283 1282 1265 1309 1196 1304 1107 Pts. Pt 120 110 108 91 84 74 78 81 74 73 81 74 73 73 1 Yds/ 340. 323. 282. 250. 231.	122.0 116.6 116.5 115.0 109.1 108.7 108.7 107.0 s/Gm 10.9 10	
 Ali Mohamed Luke Little Jake Balliu Armani Carmickle Willy Camacho Jarod Epperson Taurean Grady SCORINC Luke Little Danny Kittner Malik Williams Payton Eue Dewaylon Ingram Ben Limburg Anthony Watkins Curt Cox Alex Powders Jacob Scott TOTAL OFFENSE Hunter Trautman Logan Nelson Brandon Alt Kyle Saddler Tommy Falk Nick Bohn Owen Burke JD Ekowa 	MINOT MARY WSU UMD UIU AUGIE WSC School MARY BSU AUGIE WSC UMD WSC WSU School NSU MARY BSU AUGIE MSU MARY BSU AUGIE MSU MSU MSU MSU	11 11 11 12 11 12 11 12 11 11	1159 0 2 9 663 1051 185 P 1 1 2 1 1 2 1 1 2 1 1 2 1 1 2 1 1 2 1 1 2 1 1 2 1 1 2 1 1 2 1 1 5 1 1 8 5 1 1 9 6 1 1 9 6 1 1 9 1 1 9 6 1 1 9 1 1 9 6 1 1 9 6 1 1 9 1 1 9 6 1 1 9 1 1 9 6 1 1 1 1	88 124 1282 463 1280 198 253 976 TD 20 18 18 0 14 0 13 0 0 0 0 0 0 0 0 0 0 0 0 0 0 0 0 0	0 0 305 0 0 0 0 0 0 14 0 10 10 10 10 13 10 12 Pass 3456 3732 4256 3408 2874 1921 2673 1784	18 0 495 0 335 0 16 XPT 0 1 0 49 0 44 49 0 44 42 44 37 Tota 3747 3747 4201 3387 2747 4201 3387 2747 2551 2086	1220 1283 1282 1265 1309 1196 1304 1177 Pts. Pt 120 110 108 91 84 74 78 81 74 73 81 74 73 81 74 73 81 74 73 81 74 73 81 74 73 81 74 73 81 74 73 81 74 73 81 74 73 81 74 73 81 74 73 81 74 73 81 74 73 81 74 74 73 81 74 74 73 81 74 74 73 81 74 74 73 81 74 74 73 81 74 74 73 81 74 74 74 74 74 74 73 81 74 74 74 74 74 74 74 74 74 74 74 74 74	122.0 116.6 116.5 115.0 109.1 108.7 108.7 107.0 s/Gm 10.9 10.0 9.0 s.3 7.6 7.4 7.1 6.8 6.7 6.6 6 6 6 6 6 6 6 6 6 6 6 6 6 6	
 Ali Mohamed Luke Little Jake Balliu Armani Carmickle Willy Camacho Jarod Epperson Taurean Grady SCORING Luke Little Danny Kitner Malik Williams Payton Eue Dewaylon Ingram Ben Limburg Anthony Watkins Curt Cox Alex Powders Jacob Scott TOTAL OFFENSE Hunter Trautman Logan Nelson Brandon Alt Kyle Saddler Tommy Falk Nick Bohn Owen Burke 	MINOT MARY WSU UMD UIU AUGIE WSC School MARY BSU AUGIE WSU WSU School NSU MARY BSU MARY BSU AUGIE MSU MARY BSU MARY BSU MARY WSU	11 11 11 12 11 12 11 11 12 11 11	1159 0 2 9 663 1051 185 P L L L L L L L L L L L L L L L L L L	88 124 1282 463 1280 198 253 976 TD 20 18 18 0 14 0 13 0 0 0 0 0 Rush 291 15 -55 -21 -113 583 -122	0 0 305 0 0 0 0 0 0 0 14 0 0 13 10 0 13 10 12 2 Pass 3456 3732 4256 34368 2874 1921 2673	18 0 495 0 335 0 16 XPT 0 1 0 49 0 44 0 42 44 0 42 44 37 Tota 3747 3747 4201 3387 2761 2551	1220 1283 1282 1265 1309 1196 1304 1177 Pts. Pt 120 110 108 91 84 74 78 81 74 73 1 Yds/ 340 323. 282. 251. 250. 250. 289. 289. 289. 289. 289. 289. 289. 289	122.0 116.6 116.5 115.0 109.1 108.7 107.0 s/Gm 10.9 10.0 9.0 8.3 7.6 7.4 7.1 6.8 6.7 6.6 6 2 3 0 4 9 6 2	

TEAM STATISTICS

<u>RU</u>	SH OFFENSE	Ā	tt.	Yd	s.	T	D	<u>Āvg.</u>
1.	Sioux Falls	4	19	239	94	2	8	217.6
2.	Minnesota State		83	227		2		206.5
3.	Wayne State		68	200		2		182.1
4.	Augustana		68	215		2	-	179.6
5.	Minnesota Duluth		62	212		2		176.8
6. 7.	Northern State		41	148		1		135.0
1. 8.	Bemidji State Minot State		46 88	170 142		1		131.3 129.5
9.	Southwest Minnesot			142		1		117.7
	Winona State		13	128		1		116.6
	SS OFFENSE	Ā		np-Ir	<u>it</u>	Yds	TD	Avg.
1. 2.	University of Mary Bemidji State			298-7 96-19		3943 4322	42 47	358.5 332.5
д. 3.	Northern State			242-8		3552	37	322.9
4.	Augustana			61-15		3451	38	287.6
5.	MSU Moorhead			63-12		2972	21	270.2
6.	Minnesota State			88-12		2788	26	253.5
7.	Winona State	;	345-2	05-12		2715	20	246.8
8.	Wayne State		318-1	189-6		2556	21	232.4
9.	Upper Iowa			95-14		2398	19	218.0
10.	Minnesota Duluth		335-	181-7		2557	28	213.1
ΤO	TAL OFFENSE	P.	ısh	Pas		To	tal	<u>Āvq.</u>
1.	Augustana		151	345		56		467.2
2.	Bemidji State		707	432		60		463.8
3.	Minnesota State	22	271	278	88	50	59	459.9
4.	Northern State	14	185	355	52	50	37	457.9
5.	University of Mary	10	076	394	ł3	50	19	456.3
6.	Wayne State	20	003	255	6	45	59	414.5
7.	Sioux Falls		394	215		45		413.3
8.	Minnesota Duluth		121	255		46		389.8
9.	Winona State		283	271		39		363.5
10.	Minot State	14	124	227	8	37	02	336.5
		_						
30	ORING OFFENSE	TD		2X]	P F	G SF	' Pts	Āvg
1.	Minnesota State	59	50	2	11	. 0	Pts 441	40.1
1. 2.	Minnesota State Augustana	59 60	50 54	2 0	11 13	0 3 3	441 459	40.1 38.3
1. 2. 3.	Minnesota State Augustana Northern State	59 60 54	50 54 49	2 0 0	11 13 14	0 3 3 0	441 459 415	40.1 38.3 37.7
1. 2. 3. 4.	Minnesota State Augustana Northern State University of Mary	59 60 54 54	50 54 49 47	2 0 0 1	11 13 14 3	0 3 3 0 0	441 459 415 382	40.1 38.3 37.7 34.7
1. 2. 3. 4. 5.	Minnesota State Augustana Northern State University of Mary Bemidji State	59 60 54 54 61	50 54 49 47 55	2 0 0 1 3	11 13 14 3 6	0 3 3 0 0 0 0	441 459 415 382 445	40.1 38.3 37.7 34.7 34.2
1. 2. 3. 4. 5. 6.	Minnesota State Augustana Northern State University of Mary Bemidji State Minnesota Duluth	59 60 54 54 61 51	50 54 49 47 55 42	2 0 1 3 2	11 13 14 3 6 13	0 3 3 0 0 0 0 3 0	441 459 415 382 445 391	40.1 38.3 37.7 34.7 34.2 32.6
1. 2. 3. 4. 5. 6. 7.	Minnesota State Augustana Northern State University of Mary Bemidji State Minnesota Duluth Wayne State	59 60 54 54 61 51 47	50 54 49 47 55 42 44	2 0 1 3 2 1	11 13 14 3 6 13 10	0 3 3 0 0 0 0 3 0 0 0 0 0 0 0 0 0 0 0 0	441 459 415 382 445 391 358	40.1 38.3 37.7 34.7 34.2 32.6 32.5
1. 2. 3. 4. 5. 6. 7. 8.	Minnesota State Augustana Northern State University of Mary Bemidji State Minnesota Duluth Wayne State Sioux Falls	59 60 54 61 51 47 48	50 54 49 47 55 42 44 46	2 0 1 3 2 1 0	11 13 14 3 6 13 10 7	0 3 3 0 0 0 0 3 0 0 3 0 0 1	441 459 415 382 445 391 358 357	40.1 38.3 37.7 34.7 34.2 32.6 32.5 32.5
1. 2. 3. 4. 5. 6. 7. 8. 9.	Minnesota State Augustana Northern State University of Mary Bemidji State Minnesota Duluth Wayne State	59 60 54 54 61 51 47	50 54 49 47 55 42 44	2 0 1 3 2 1	11 13 14 3 6 13 10	0 3 3 0 0 0 0 3 0 0 3 0 0 1	441 459 415 382 445 391 358	40.1 38.3 37.7 34.7 34.2 32.6 32.5
1. 2. 3. 4. 5. 6. 7. 8. 9. 10.	Minnesota State Augustana Northern State University of Mary Bemidji State Minnesota Duluth Wayne State Sioux Falls Winona State MSU Moorhead	59 60 54 61 51 47 48 42 36	50 54 49 47 55 42 44 46 37 27	2 0 1 3 2 1 0 1 3	111 13 14 3 6 13 10 7 12 7	0 3 3 0 0 0 0 0 0 0 0 0 0 0 0 0 0 0 0 0	441 459 415 382 445 391 358 357 333 272	40.1 38.3 37.7 34.7 32.6 32.5 32.5 30.3 24.7
1. 2. 3. 4. 5. 6. 7. 8. 9. 10. PA	Minnesota State Augustana Northern State University of Mary Bemidji State Minnesota Duluth Wayne State Sioux Falls Winona State MSU Moorhead SS EFFICIENCY	59 60 54 54 61 51 47 48 42 36 Att	50 54 49 47 55 42 44 46 37 27 Cmj	2 0 1 3 2 1 0 1 3 3	11 13 14 3 6 13 10 7 12 7 7	0 3 3 0 0 0 0 0 0 0 1 2 2 1 2 2 1	441 459 415 382 445 391 358 357 333 272 Pct.	40.1 38.3 37.7 34.2 32.6 32.5 32.5 30.3 24.7 Effic.
1. 2. 3. 4. 5. 6. 7. 8. 9. 10. PA	Minnesota State Augustana Northern State University of Mary Bemidji State Minnesota Duluth Wayne State Sioux Falls Winona State MSU Moorhead SE EFFICIENCY University of Mary	59 60 54 51 41 48 42 36 Att - 46	50 54 49 47 55 42 44 46 37 27 Cmj 52-29	2 0 1 3 2 1 0 1 3 2 - 1 1 8-7	111 13 14 3 6 13 10 7 12 7 12 7 3	0 3 3 0 0 0 0 0 0 0 0 0 0 0 0 0 0 0 0 0	441 459 415 382 445 391 358 357 333 272 Pct. 64.5	40.1 38.3 37.7 34.2 32.6 32.5 30.3 24.7 Effic. 163.2
1. 2. 3. 4. 5. 6. 7. 8. 9. 10. PA . 1. 2.	Minnesota State Augustana Northern State University of Mary Bemidji State Minnesota Duluth Wayne State Sioux Falls Winona State MSU Moorhead SE EFFICIENCY University of Mary Northern State	59 60 54 61 51 48 42 36 Att - 48 42	50 54 49 47 55 42 44 46 37 27 Cmj 62-29 0-24	2 0 1 3 2 1 0 1 3 3 5-Int 8-7 2-8	111 13 14 3 6 13 10 7 12 7 12 7 3 3 3	0 3 3 0 0 0 0 0 0 0 0 0 1 2 2 1 2 1 2 2 1 2 2 1 2 3 552	441 459 415 382 445 391 358 357 333 272 Pct. 64.5 57.6	40.1 38.3 37.7 34.7 32.6 32.5 32.5 30.3 24.7 Effic. 163.2 153.9
1. 2. 3. 4. 5. 6. 7. 8. 9. 10. PA 1. 2. 3.	Minnesota State Augustana Northern State University of Mary Bemidji State Minnesota Duluth Wayne State Sioux Falls Winona State MSU Moorhead SS EFFICIENCY University of Mary Northern State Minnesota State	59 60 54 61 51 47 48 42 36 Att - 42 32	50 54 49 47 55 42 44 46 37 27 27 2-29 0-24 3-188	2 0 1 3 2 1 0 1 3 5-Int 8-7 2-8 3-12	111 13 14 3 6 13 10 7 12 7 12 7 3 3 3 2	0 3 0 0 0 0 0 0 0 0 0 0 0 0 0	441 459 415 382 445 391 358 357 333 272 Pct. 64.5 57.6 58.2	40.1 38.3 37.7 34.7 32.6 32.5 30.3 24.7 Effic. 163.2 153.9 149.8
1. 2. 3. 4. 5. 6. 7. 8. 9. 10. PA 1. 2. 3. 4.	Minnesota State Augustana Northern State University of Mary Bemidji State Minnesota Duluth Wayne State Sioux Falls Winona State MSU Moorhead SS EFFICIENCY University of Mary Northern State Minnesota State Augustana	59 60 54 54 61 51 47 48 42 36 42 32 44	50 54 49 47 55 42 44 46 37 27 62-29 0-24 3-188 5-261	2 0 1 3 2 1 0 1 3 0 1 3 0 1 3 0 - Int 8-7 2-8 3-12 -15	111 13 14 3 6 13 10 7 12 7 12 7 3 3 3 2 3 3	0 3 0 0 0 0 0 0 0 0 0 0 0 0 0	441 459 415 382 445 391 358 357 333 272 Pct. 64.5 57.6 58.2 58.7	40.1 38.3 37.7 34.7 32.6 32.5 30.3 24.7 Effic. 163.2 163.2 163.2 149.8 149.8
1. 2. 3. 4. 5. 6. 7. 8. 9. 10. PA 1. 2. 3. 4. 5.	Minnesota State Augustana Northern State University of Mary Bemidji State Minnesota Duluth Wayne State Sioux Falls Winona State MSU Moorhead SS EFFICIENCY University of Mary Northern State Minnesota State Augustana Wayne State	59 60 54 54 51 47 48 42 36 42 32 32 44 31	50 54 49 47 55 42 44 46 37 27 	2 0 1 3 2 1 0 1 3 3 p-Int 8-7 2-8 3-12 -15 9-6	111 13 14 3 6 13 10 7 12 7 7 3 3 3 2 3 2 3 2 3 2	0 3 0 0 0 0 0 0 0 0 0 0 0 0 0	441 459 415 382 445 391 358 357 333 272 Pct. 64.5 57.6 58.2 58.7 59.4	40.1 38.3 37.7 34.7 32.6 32.5 30.3 24.7 Effic. 163.2 153.9 149.8
1. 2. 3. 4. 5. 6. 7. 8. 9. 10. PA 1. 2. 3. 4.	Minnesota State Augustana Northern State University of Mary Bemidji State Minnesota Duluth Wayne State Sioux Falls Winona State MSU Moorhead SS EFFICIENCY University of Mary Northern State Minnesota State Augustana	59 60 54 51 47 48 42 36 42 32 44 31 54	50 54 49 47 55 42 44 46 37 27 62-29 0-24 3-188 5-261	2 0 1 3 2 1 0 1 3 2 1 3 2 -Int 8-7 2-8 3-12 -15 9-6 5-19	111 13 14 3 6 13 10 7 12 7 12 7 12 7 3 3 2 3 2 3 2 4	0 3 0 0 0 0 0 0 0 0 0 0 0 0 0	441 459 415 382 445 391 358 357 333 272 Pct. 64.5 57.6 58.2 58.7	40.1 38.3 37.7 34.7 32.6 32.5 30.3 24.7 Effic. 163.2 153.9 149.8 145.2 145.0
1. 2. 3. 4. 5. 6. 7. 8. 9. 10. PA 1. 2. 3. 4. 5. 6. 7. 8. 9. 10. 7. 8. 9. 10. 2. 3. 4. 5. 6. 5. 6. 5. 6. 5. 6. 5. 6. 5. 6. 5. 6. 5. 6. 5. 6. 5. 6. 5. 6. 5. 6. 5. 6. 5. 7. 6. 7. 6. 7. 6. 7. 6. 7. 6. 7. 6. 7. 6. 7. 6. 7. 6. 7. 7. 6. 7. 7. 6. 7. 7. 6. 7. 7. 7. 6. 7. 7. 7. 7. 7. 7. 7. 7. 7. 7. 7. 7. 7.	Minnesota State Augustana Northern State University of Mary Bemidji State Minnesota Duluth Wayne State Sioux Falls Winona State MSU Moorhead SS EFFICIENCY University of Mary Northern State Minnesota State Augustana Wayne State Bemidji State	59 60 54 51 47 48 42 36 42 32 44 42 32 44 54 31 54 33	50 54 49 47 55 42 44 46 37 27 02-29 00-24 3-188 5-261 8-18 8-296	2 0 1 3 2 1 0 1 3 2 1 0 1 3 3 - 1 7 2-8 3-12 (-15 9-6 5-19 1-7	111 13 14 3 6 13 10 7 12 7 12 7 12 7 3 3 2 3 2 4 2 4 2	0 3 3 0 0 0 0 0 0 0 0 0 0 0 0 0	441 459 415 382 445 391 358 357 333 272 Pct. 64.5 57.6 58.2 58.7 59.4 54.0	40.1 38.3 37.7 34.2 32.6 32.5 32.5 30.3 24.7 Effic. 163.2 153.9 149.8 145.2 145.0 141.6
1. 2. 3. 4. 5. 6. 7. 8. 9. 10. PA 1. 2. 3. 4. 5. 6. 7.	Minnesota State Augustana Northern State University of Mary Bemidji State Minnesota Duluth Wayne State Sioux Falls Winona State MSU Moorhead SE EFFICIENCY University of Mary Northern State Minnesota State Bemidji State Minnesota Duluth	59 60 54 51 47 48 42 36 42 32 32 44 42 32 32 32 32 32 32 32 32 32 32 33 30	50 54 49 47 55 42 44 46 37 27 0-24 3-188 5-261 8-188 8-296 55-18	2 0 1 3 2 1 0 1 3 3 Int 8-7 2-8 3-12 -15 9-6 5-19 1-7 5-7	111 13 14 3 6 13 10 7 12 7 12 7 7 3 3 2 3 2 3 2 4 2 2	0 3 3 0 0 0 0 0 0 0 0 0 0 0 0 0	441 459 415 382 445 391 358 357 333 272 Pct. 64.5 57.6 58.2 58.7 59.4 54.0 54.0	40.1 38.3 37.7 34.2 32.6 32.5 32.5 30.3 24.7 Effic. 163.2 153.9 149.8 145.2 141.6 141.5
1. 2. 3. 4. 5. 6. 7. 8. 9. 10. PA 1. 2. 3. 4. 5. 6. 7. 8. 9. 1. 2. 3. 4. 5. 6. 7. 8. 9. 1. 2. 3. 4. 5. 6. 7. 8. 9. 1. 5. 6. 7. 8. 9. 1. 5. 6. 7. 8. 9. 1. 5. 8. 9. 1. 5. 8. 9. 9. 1. 5. 8. 9. 9. 1. 5. 8. 9. 9. 1. 5. 8. 9. 9. 1. 5. 8. 9. 9. 1. 5. 8. 9. 9. 1. 5. 8. 9. 9. 1. 5. 8. 5. 9. 5. 8. 5. 9. 5. 8. 5. 9. 5. 7. 5. 8. 5. 9. 5. 9. 5. 9. 5. 9. 5. 9. 5. 7. 5. 8. 5. 7. 8. 9. 9. 7. 9. 7. 8. 8. 9. 9. 9. 7. 7. 8. 8. 9. 9. 7. 8. 9. 9. 7. 7. 8. 8. 9. 9. 7. 7. 8. 8. 9. 9. 9. 9. 9. 7. 8. 8. 9. 9. 9. 9. 9. 9. 9. 9. 9. 9. 9. 9. 9.	Minnesota State Augustana Northern State University of Mary Bemidji State Minnesota Duluth Wayne State Sioux Falls Winona State MSU Moorhead SEFFICIENCY University of Mary Northern State Minnesota State Augustana Wayne State Bemidji State Minnesota Duluth Sioux Falls	59 60 54 61 51 42 36 42 32 44 42 32 44 42 32 44 31 54 33 30 34	50 54 49 47 55 42 44 46 37 27 0-24 3-18 5-26 3-18 8-296 5-26 3-18 8-296 5-18	2 0 1 3 2 1 0 1 3 3 5-Int 8-7 2-8 3-12 (-15 9-6 3-19 1-7 5-7 3-12	111 13 14 3 6 13 10 7 12 7 7 3 3 2 3 2 3 2 4 2 2 2 2	0 3 3 0 0 0 0 0 0 0 1 1 2 2 1 1 2 4 5 5 5 5 5 5 5 5 7 1 5 5 5 7 1 5 5 5 7 1 5 5 5 7 5 5 7 5 7 7 7 7 7 7 7 7 7 7 7 7 7	441 459 415 382 445 391 358 357 333 272 Pct. 64.5 57.6 58.2 58.7 59.4 54.0 54.0 66.3	40.1 38.3 37.7 34.2 32.6 32.5 32.5 30.3 24.7 Effic. 163.2 153.9 149.8 145.2 145.0 141.6 141.5 138.5
1. 2. 3. 4. 5. 6. 7. 8. 9. 10. PA 1. 2. 3. 4. 5. 6. 7. 8. 9. 10.	Minnesota State Augustana Northern State University of Mary Bemidji State Minnesota Duluth Wayne State Sioux Falls Winona State MSU Moorhead SS EFFICIENCY University of Mary Northern State Minnesota State Augustana Wayne State Bemidji State Minnesota Duluth Sioux Falls Winona State MSU Moorhead	59 60 54 61 51 42 36 42 32 44 31 54 30 34 43	50 54 49 47 55 42 44 46 37 27 0-24 3-188 5-261 8-296 5-261 8-296 5-205 9-205 9-263	2 0 1 3 2 1 0 1 3 2 1 0 1 3 3 2 -1 1 5 -7 5-7 5-7 5-7 2-12 3-12	111 13 14 3 6 13 10 7 12 7 7 12 7 7 3 3 2 3 2 3 2 4 2 2 2 2	0 3 3 0 0 0 0 0 0 0 1 2 2 1 7 0 0 0 0 0 0 0 0 0 0 0 0 0	441 459 415 382 445 391 358 357 333 272 Pct. 55.7.6 58.2 58.7 59.4 54.0 54.0 54.0 54.0 59.4 59.9	40.1 38.3 37.7 34.2 32.6 32.5 30.3 24.7 Effic. 163.2 153.9 149.8 145.2 145.0 141.6 141.5 138.5 137.7 127.1
1. 2. 3. 4. 5. 6. 7. 8. 9. 10. PA 1. 2. 3. 4. 5. 6. 7. 8. 9. 10.	Minnesota State Augustana Northern State University of Mary Bemidji State Minnesota Duluth Wayne State Sioux Falls Winona State MSU Moorhead SEFFFICIENCY University of Mary Northern State Minnesota State Augustana Wayne State Bemidji State Minnesota Duluth Sioux Falls Winona State	59 60 54 61 51 42 36 42 32 34 44 33 30 34 43 30 34 43 30 34 43 30 34 43 30 34 43 30 34 30 30 30 30 30 30 30 30 30 30 30 30 30	50 54 49 47 55 42 44 46 37 27 0-24 3-188 5-261 8-188 8-296 5-18 8-296 5-18 99-20	2 0 1 3 2 1 0 1 3 3 5-Int 8-7 2-8 3-12 (-15 9-6 3-19 1-7 5-7 3-12	111 13 14 3 6 13 10 7 12 7 12 7 3 3 2 3 2 3 2 3 2 4 2 2 2 2 2 5.	0 3 3 0 0 0 0 0 0 0 1 2 2 1 7 0 0 0 0 0 0 0 0 0 0 0 0 0	441 459 415 382 445 391 358 357 333 272 Pct. 64.5 57.6 58.2 58.7 59.4 54.0 66.3 59.4 59.4 59.9 9	40.1 38.3 37.7 34.7 32.6 32.5 32.5 30.3 24.7 163.2 153.9 149.8 145.2 149.8 145.2 141.6 141.5 138.5 137.7
1. 2. 3. 4. 5. 6. 7. 8. 9. 10. PA 1. 2. 3. 4. 5. 6. 7. 8. 9. 10. PA 1. 2. 3. 4. 5. 9. 10. 9. 10. 9. 10. 9. 1. 9. 10. 9. 1. 1. 2. 3. 4. 5. 5. 5. 5. 5. 5. 5. 5	Minnesota State Augustana Northern State University of Mary Bemidji State Minnesota Duluth Wayne State Sioux Falls Winona State MSU Moorhead SS EFFICIENCY University of Mary Northern State Minnesota State Augustana Wayne State Bemidji State Minnesota Duluth Sioux Falls Winona State MSU Moorhead NTING	59 60 54 61 51 42 36 42 32 44 31 54 33 30 34 44 33 30 34 43 30 34 43 30 34 43 30 34 43 30 34 43 30 34 43 30 34 43 30 34 43 30 34 43 30 34 43 30 34 43 30 34 30 30 34 30 30 34 30 30 30 30 30 30 30 30 30 30 30 30 30	50 54 49 47 55 42 44 46 37 27 0-24 3-188 8-296 5-265 9-205 9-205 9-263 4t.	2 0 1 3 2 1 0 1 3 2 1 0 1 3 3 2 -1 1 3 3 -1 2 -1 5 -7 5 -7 5 -7 2 -12 3 -12 2 -12 2 -12 2 -12 2 -12 2 -12 2 -13 3 2 -11 3 2 -11 3 2 -11 3 2 -11 3 3 2 -11 3 3 2 -11 3 3 2 -11 3 3 -2 -11 3 3 -2 -11 3 -2 -2 -12 -1 -1 -2 -12 -1 -1 -2 -12 -1 -1 -2 -12 -1	111 13 14 3 6 13 10 7 12 7 12 7 12 7 3 3 2 3 2 3 2 4 2 2 2 37	0 3 3 0 0 0 0 0 1 1 2 2 1 1 2 2 1 1 2 2 1 1 2 2 3 552 7 88 451 556 322 557 152 557 152 2 715 972	441 459 415 382 445 331 358 357 333 272 Pct. 64.5 57.6 58.2 58.7 59.4 58.4 59.4 59.4 59.9 g. .4	40.1 38.3 37.7 34.7 32.6 32.5 30.3 24.7 Effic. 163.2 153.9 149.8 145.2 145.0 141.6 141.5 138.5 137.7 127.1
1. 2. 3. 4. 5. 6. 7. 8. 9. 10. PA 1. 2. 3. 4. 5. 6. 7. 8. 9. 10. PA 1. 2. 3. 4. 5. 6. 7. 8. 9. 10. 9. 10. 9. 11. 2. 3. 4. 5. 5. 10. 9. 10. 1. 1. 1. 2. 1. 1. 2. 3. 1. 1. 2. 3. 1. 1. 2. 3. 1. 1. 2. 3. 1. 1. 2. 3. 1. 1. 1. 1. 1. 1. 1. 1	Minnesota State Augustana Northern State University of Mary Bemidji State Minnesota Duluth Wayne State Sioux Falls Winona State MSU Moorhead SEFFFICIENCY University of Mary Northern State Minnesota State Augustana Wayne State Bemidji State Minnesota Duluth Sioux Falls Winona State MSU Moorhead NTINC Augustana Minnesota State Sioux Falls	59 60 54 54 61 51 42 32 44 32 34 54 33 30 34 43 43 43 43 44 43 44 43 44 44	50 54 49 47 55 42 42 44 46 37 27 0-24 3-186 5-261 8-18 8-296 5-205 5-205 5-205 5-205 5-205 5-205	2 0 0 1 3 2 2 1 0 1 3 3 - 2-8 8-7 2-8 8-7 2-8 8-7 2-8 8-7 2-8 5-7 5-7 5-7 5-7 5-7 5-7 2-12 2-12 2-12 2-12 2-12 2-12 2-12 2-	111 13 14 3 6 13 10 7 12 7 12 7 3 2 3 2 3 2 4 2 2 2 3 7 2 2 2 2 3 7 2 2 2 2 2 2 2 2 2	0 3 3 0 0 0 0 0 0 0 0 0 0 0 0 0	441 459 415 382 445 331 358 357 333 272 Pct. 64.5 57.6 58.2 58.7 59.4 59.4 59.4 59.9 9 9 4 59.9 9 9 9 1 1 1 1 1 1 1 1 1 1	40.1 38.3 37.7 34.2 32.6 32.5 32.5 30.3 24.7 163.2 153.9 149.8 145.2 145.0 141.6 141.5 138.5 137.7 127.1 Net/P 37.8
1. 2. 3. 4. 5. 6. 7. 8. 9. 10. PA 1. 2. 3. 4. 5. 6. 7. 8. 9. 10. 9. 10. 9. 10. 9. 10. 9. 10. 9. 10. 9. 10. 9. 10. 9. 10. 9. 10. 9. 10. 9. 10. 9. 10. 9. 10. 9. 10. 9. 10. 9. 10. 9. 10. 9. 10. 9. 10. 9. 10. 9. 10. 9. 10. 9. 10. 9. 10. 9. 10. 9. 10. 9. 10. 9. 10. 9. 10. 9. 10. 9. 10. 9. 10. 9. 10. 9. 10. 9. 10. 9. 10. 9. 10. 9. 10. 9. 10. 9. 10. 9. 10. 9. 10. 9. 10. 9. 10. 9. 10. 9. 10. 9. 10. 9. 10. 9. 10. 9. 10. 9. 10. 9. 10. 9. 9. 10. 9. 9. 9. 9. 10. 9. 10. 10. 9. 10. 10. 10. 10. 10. 10. 10. 10. 10. 10. 10. 10. 10. 10. 10. 10. 10. 10. 10. 10. 10. 10. 10. 10. 10. 10. 10. 10. 10. 10. 10. 10. 10. 10. 10. 10. 10. 10. 10. 10. 10. 10. 10. 10. 10. 10. 10. 10. 10. 10. 10. 10. 10. 10. 10. 10. 10. 10. 10. 10. 10. 10. 10. 10. 10. 10. 10. 10. 10. 10. 10. 10. 10. 10. 10. 10. 10. 10. 10. 10. 10. 10. 10. 10. 10. 10. 10. 10. 10. 10. 10. 10. 10. 10. 10. 10. 10. 10. 10. 10. 10. 10. 10. 10. 10. 10. 10. 10. 10. 10. 10. 10. 10. 10. 10. 10. 10. 10. 10. 10. 10. 10. 10. 10. 10. 10. 10. 10. 10. 10. 10. 10. 10. 10. 10. 10. 10. 10. 10. 10. 10. 10. 10. 10. 10. 10. 10. 10. 10. 10. 10. 10. 10. 10. 10. 10. 10. 10. 10. 10. 10. 10. 10. 10. 10. 10. 10. 10. 10. 10. 10. 10. 10. 10. 10. 10. 10. 10. 10. 10. 10. 10. 10. 10. 10. 10. 10. 10. 10. 10. 10. 10. 10. 10. 10. 10. 10. 10. 10. 10. 10. 10. 10. 10. 10. 10. 10. 10. 10. 10. 10. 10. 10. 10. 10. 10. 10. 10. 10. 10. 10. 10. 10. 10. 10. 10. 10. 10. 10. 10.10. 10.10.1010.1010.10101011010110	Minnesota State Augustana Northern State University of Mary Bemidji State Minnesota Duluth Wayne State Sioux Falls Winona State MSU Moorhead SS EFFICIENCY University of Mary Northern State Minnesota State Augustana Wayne State Bemidji State Minnesota Duluth Sioux Falls Winona State MSU Moorhead NTINC Augustana Minnesota State Sioux Falls	59 60 54 61 51 42 36 42 32 44 31 54 30 34 43 30 34 43 30 34 43 30 34 43 43 44 30 34 30 34 44 30 34 44 30 34 44 30 34 44 30 34 44 30 34 44 30 34 44 30 34 44 30 34 44 30 34 44 30 34 44 30 34 44 30 34 34 44 30 34 34 34 34 34 34 34 34 34 34 34 34 34	50 54 49 47 55 42 44 46 37 27 Cmj 32-29 30-24 3-18 5-261 55-18 8-296 55-18 8-296 55-18 59-20 5-205 59-263 41 43 41	2 0 0 1 3 2 1 0 1 3 -1 5 -1 5 -1 5 -1 5 -1 2 -15 5 -12 -12 5 -12 5 -12 5 -12 5 -12 5 -12 5 -12 -12 -12 -12 -12 -12 -12 -12 -12 -12	111 13 14 3 6 13 10 7 12 7 3 3 2 3 2 3 2 3 2 4 2 2 2 3 7 2 2 2 2 2 2 2 2 2 2 2 2 2 2 2	0 3 3 0 0 0 0 0 0 0 0 0 0 0 0 0	441 459 415 382 445 357 333 272 Pct. 64.5 57.6 58.2 58.7 59.4 54.0 66.3 59.4 59.9 9 . 4.4 .7 .9 .4	40.1 38.3 37.7 34.2 32.6 32.5 30.3 24.7 Effic. 163.2 153.9 149.8 145.2 145.0 141.6 141.5 138.5 137.7 127.1 Net/P 37.8 36.3 35.3 35.8
1. 2. 3. 4. 5. 6. 7. 8. 9. 10. PA 1. 2. 3. 4. 5. 6. 7. 8. 9. 10. PA 1. 2. 3. 4. 5. 6. 7. 8. 9. 10. PA 1. 2. 3. 4. 5. 5. 5. 5. 5. 5. 5. 5. 5. 5. 5. 5. 5.	Minnesota State Augustana Northern State University of Mary Bemidji State Minnesota Duluth Wayne State Sioux Falls Winona State MSU Moorhead SS EFFICIENCY University of Mary Northern State Minnesota State Augustana Wayne State Bemidji State Minnesota Duluth Sioux Falls Winona State MSU Moorhead Minnesota State Sioux Falls Minnesota State Sioux Falls	59 60 54 61 51 42 36 42 32 44 31 54 33 34 43 34 43 34 43 34 43 44 31 54 34 34 43 34 43 44 34 34 44 34 34 44 34 3	50 54 49 47 55 42 44 46 37 27 6 6 7 27 8 2 2 2 2 2 2 2 2 2 2 2 2 2 2 2 2	2 0 0 1 3 2 1 0 1 3 3 -1 2 -1 5 -12 3-12 3-12 3-12 3-12 3-12 1-7 5-7 3-12 3-12 1-7 5-7 2-12 1-7 2-12 1-7 2-12 2-12 1-7 2-12 2-12	111 13 14 3 6 13 10 7 12 7 3 2 3 2 3 2 3 2 2 2 2 3 7 2 2 3 5 4 2 2 2 3 7 2 2 3 7 2 2 3 7 2 2 3 7 2 2 3 7 2 2 3 7 2 2 3 7 2 2 3 7 2 2 3 3 2 2 3 2 3	0 3 3 0 0 0 0 0 0 0 0 0 0 1 2 2 1 7 8 552 7 7 8 322 557 152 7 15 9 72 Ky 40 3 8 3 9 43 552 7 8 8 451 552 7 8 8 451 552 7 8 8 451 552 7 8 8 451 552 7 8 8 451 552 7 8 8 451 552 7 7 8 8 451 552 7 7 8 8 451 552 7 7 8 8 451 552 7 7 8 8 451 552 7 7 8 8 451 552 7 7 8 8 451 552 7 7 8 8 8 7 7 8 8 7 7 8 8 7 7 8 8 7 7 8 7 7 8 7 7 8 7 7 8 7 7 7 8 7 7 7 7 7 7 7 7 7 7 7 7 7	441 459 415 382 445 391 S58 357 333 272 Pct. 64.5 57.6 58.2 58.7 59.4 54.0 66.3 59.4 59.9 9 9 9 9 9 9 1 9 4 1 5 1 1 1 1 1 1 1 1 1 1	40.1 38.3 37.7 34.2 32.6 32.5 30.3 24.7 Effic. 163.2 153.9 149.8 145.2 145.2 145.2 145.2 141.5 137.7 127.1 Net/P 37.8 36.3 35.3 35.8 35.4
1. 2. 3. 4. 5. 6. 7. 8. 9. 10. PA 1. 2. 3. 4. 5. 6. 7. 8. 9. 10. 9. 11. 2. 3. 4. 5. 6. 7. 8. 9. 10. 9. 10. 9. 10. 9. 10. 9. 10. 9. 10. 9. 10. 9. 10. 9. 10. 9. 10. 9. 10. 9. 10. 9. 10. 9. 10. 9. 10. 9. 10. 9. 10. 9. 10. 9. 10. 9. 10. 9. 10. 9. 10. 9. 10. 9. 10. 9. 10. 9. 1. 2. 9. 10. 9. 1. 2. 9. 1. 2. 9. 1. 2. 9. 1. 1. 2. 9. 1. 1. 2. 3. 4. 5. 6. 7. 8. 9. 1. 2. 5. 6. 7. 8. 9. 1. 1. 5. 6. 7. 8. 9. 1. 1. 5. 6. 7. 8. 9. 1. 1. 5. 6. 7. 8. 9. 1. 1. 5. 6. 7. 8. 9. 1. 1. 2. 3. 4. 5. 6. 7. 5. 6. 7. 8. 9. 1. 1. 2. 3. 4. 5. 5. 6. 5. 6. 7. 6. 7. 8. 9. 1. 1. 5. 6. 7. 5. 6. 7. 6. 7. 6. 7. 6. 7. 7. 1. 1. 5. 1. 1. 1. 1. 1. 1. 1. 1	Minnesota State Augustana Northern State University of Mary Bemidji State Minnesota Duluth Wayne State Sioux Falls Winona State MSU Moorhead SS EFFICIENCY University of Mary Northern State Minnesota State Augustana Wayne State Bemidji State Minnesota Duluth Sioux Falls Winona State MSU Moorhead MSU Moorhead Southwest Minnesot Southwest Minnesot Southwest Minnesot	59 60 54 54 61 51 42 36 42 32 36 42 32 31 54 31 54 30 34 34 30 34 34 44 30 34 44 44 30 34 44 44 30 34 44 44 30 54 44 44 30 51 44 44 44 30 51 51 51 51 51 51 51 51 51 51 51 51 51	50 54 49 47 55 42 44 46 37 27 52-29 50-24 3-188 5-261 8-296 5-188 8-296 55-18 8-296 9-200 55-18 8-296 9-200 55-18 13 33 22 56	2 0 0 1 3 2 1 0 1 3 3 2 -1 2 -1 5 -1 2 -1 5 -7 5 -7 5 -7 5 -7 5 -7 3 -12 2 -8 3 -12 2 -15 9-6 1-7 5 -7 2 -12 2 -1 5 2 2 2 2 2 2 2 2 2 2 2 2 2 2 2 2 2 2	111 13 14 3 6 13 10 7 12 7 3 2 3 2 3 2 3 2 2 2 2 3 7 2 2 3 5 4 2 2 2 3 7 2 2 3 7 2 2 3 7 2 2 3 7 2 2 3 7 2 2 3 7 2 2 2 2	0 3 3 0 0 0 0 0 0 0 0 0 0 0 0 0	441 459 415 382 445 391 358 357 333 272 Pct. 55.7.6 58.2 58.7 59.4 54.0 54.0 54.0 54.0 59.4 59.9 9 9 9 9 9 1 1 1 1 1 1 1 1 1 1	40.1 38.3 37.7 34.7 32.6 32.5 30.3 24.7 Effic. 163.2 153.9 149.8 145.2 145.2 141.6 141.5 138.5 137.7 127.1 Net/P 37.8 36.3 35.8 35.4 34.9
1. 2. 3. 4. 5. 6. 7. 8. 9. 10. PA 1. 2. 3. 4. 5. 6. 7. 8. 9. 10. PA 1. 2. 3. 4. 5. 6. 7. 8. 9. 10. 7. 8. 9. 10. 7. 8. 9. 10. 7. 8. 9. 10. 7. 8. 9. 10. 7. 8. 9. 10. 7. 8. 9. 10. 7. 8. 9. 10. 7. 8. 9. 10. 7. 8. 9. 10. 7. 8. 9. 10. 7. 8. 9. 10. 7. 8. 9. 10. 7. 8. 9. 10. 7. 8. 9. 10. 7. 8. 9. 10. 7. 8. 9. 10. 7. 8. 9. 10. 7. 8. 9. 10. 7. 8. 9. 10. 7. 8. 9. 10. 7. 8. 9. 10. 7. 8. 9. 10. 7. 8. 9. 10. 7. 8. 9. 10. 7. 8. 9. 10. 7. 8. 9. 10. 7. 8. 9. 10. 7. 8. 9. 10. 7. 8. 9. 10. 7. 8. 9. 10. 7. 8. 9. 10. 7. 8. 9. 10. 7. 8. 9. 10. 7. 8. 9. 10. 7. 8. 9. 10. 7. 8. 9. 10. 7. 8. 9. 10. 7. 8. 9. 10. 7. 8. 9. 10. 7. 8. 9. 7. 8. 9. 7. 7. 8. 9. 7. 7. 8. 9. 7. 7. 8. 9. 7. 7. 7. 8. 9. 7. 7. 8. 9. 7. 7. 8. 9. 7. 7. 8. 9. 7. 7. 7. 7. 7. 7. 7. 7. 7. 7. 7. 7. 7.	Minnesota State Augustana Northern State University of Mary Bemidji State Sioux Falls Winona State MSU Moorhead SE FFFICIENCY University of Mary Northern State Minnesota State Augustana Wayne State Bemidji State Minnesota Duluth Sioux Falls Winona State MSU Moorhead SU Moorhead SU Moorhead Southwest Minnesoo Minnesota Duluth Concordia-St. Paul	59 60 54 54 61 51 42 36 42 32 44 42 32 34 31 54 30 34 34 44 30 34 44 44 30 34 44 44 30 34 44 44 30 44 44 44 44 30 44 44 44 30 44 44 44 30 44 44 44 30 44 44 44 30 44 44 44 30 44 44 44 30 44 44 30 44 44 30 44 44 30 44 44 30 44 44 30 44 44 30 44 44 30 44 44 30 44 44 30 44 44 30 44 44 30 44 44 30 44 44 30 30 44 44 30 44 44 30 44 30 44 44 30 30 44 30 44 30 30 44 30 30 44 30 30 30 44 30 30 44 30 30 44 30 30 44 30 30 44 30 30 44 30 30 44 44 30 30 44 30 30 44 44 30 30 44 30 30 44 44 30 30 44 44 30 30 44 44 30 30 44 44 30 30 44 44 30 30 44 44 44 30 30 44 44 44 44 44 44 44 44 44 44 44 44 44	50 54 49 47 55 42 42 44 46 37 27 52-29 50-24 3-18 5-205 5-20	2 0 0 1 3 2 1 0 1 3 2 1 0 1 3 3 2 -1 2 -1 5 -7 5-7 5-7 5-7 5-7 5-7 5-7 2-12 173 162 162 162 264 2241 2722	11 13 14 36 130 712 7 12 7 13 32 32 42 22 23 54 7 22 55 14 7 23 24 22 23 54 7 23 24 22 23 54 7 23 24 22 23 24 22 23 24 23 24 22 23 24 23 24 23 24 23 24 25 25 25 25 25 25 25 25 25 25	0 3 3 0 0 0 0 0 0 0 0 0 0 0 0 0	441 459 415 382 445 331 351 331 358 357 64.5 57.6 58.2 58.7 59.4 54.0 66.3 59.4 59.9 g. .4 .7 .9 .9 .4 .3 .6 .4	40.1 38.3 37.7 34.2 32.6 32.5 32.5 30.3 24.7 163.2 153.9 149.8 145.2 145.0 141.6 141.5 138.5 137.7 127.1 Net/P 37.8 36.3 35.8 35.4 34.9 33.8
1. 2. 3. 4. 5. 6. 7. 8. 9. 10. PA 1. 2. 3. 4. 5. 6. 7. 8. 9. 10. PU 1. 2. 3. 4. 5. 6. 7. 8.	Minnesota State Augustana Northern State University of Mary Bemidji State Minnesota Duluth Wayne State Sioux Falls Winona State MSU Moorhead SE FFFICIENCY University of Mary Northern State Minnesota State Augustana Wayne State Bemidji State Minnesota Duluth Sioux Falls Winona State MSU Moorhead NTINC Augustana Minnesota State Sioux Falls MSU Moorhead Southwest Minnesoo Minnesota Duluth Concordia-St. Paul Minot State	59 60 54 61 51 42 36 42 32 44 42 32 44 43 30 34 43 30 34 43 30 34 43 30 34 43 30 34 43 30 34 43 30 34 43 30 34 43 30 34 43 30 34 43 30 34 43 30 34 43 30 34 43 30 34 43 30 34 43 30 34 44 30 30 30 30 44 30 30 44 30 30 44 30 30 30 44 30 30 30 44 30 30 30 44 30 30 30 30 30 30 30 30 30 30 30 30 30	50 54 49 47 55 42 42 44 46 37 27 62-29 60-24 3-188 5-261 8-29 63-188 8-29 63-20 5-205 9-205 5-205 5-205 9-205 5-20	2 0 0 1 3 2 1 0 1 3 3 -1 2 -1 5 -7 5-7 5-7 5-12 -1-7 5-7 5-12 1-7 5-7 5-12 1-7 5-7 2-48 204 204 204 204 2222	11 13 14 36 130 712 7 13 32 32 42 22 23 54 7 12 7 12 7 13 32 32 42 22 23 54 7 12 12 12 12 12 12 12 12 12 12	0 3 3 0 0 0 0 0 0 0 0 0 0 0 0 0	441 459 415 382 445 357 333 272 Pct. 64.5 57.6 58.2 58.7 59.4 59.4 59.4 59.9 g. .4 .7 .9 .4 .3 .6 .4 .2	40.1 38.3 37.7 34.7 34.2 32.6 32.5 30.3 24.7 Effic. 163.2 153.9 149.8 145.2 145.0 141.6 141.5 138.5 137.7 127.1 Net/P 37.8 36.3 35.8 35.4 34.9 33.8 33.3
1. 2. 3. 4. 5. 6. 7. 8. 10. PA 1. 2. 3. 4. 5. 6. 7. 8. 9. 10. PU 1. 2. 3.4. 5. 6. 7. 8. 9.	Minnesota State Augustana Northern State University of Mary Bemidji State Minnesota Duluth Wayne State Sioux Falls Winona State MSU Moorhead SEFFFICIENCY University of Mary Northern State Minnesota State Augustana Wayne State Bemidji State Minnesota Duluth Sioux Falls Winona State MSU Moorhead SU Moorhead Southwest Minnesota MSU Moorhead Southwest Minnesota MSU Moorhead Southwest Minnesota Minnesota Duluth Concordia-St. Paul	59 60 54 54 61 51 42 36 42 32 44 42 32 44 42 32 44 42 32 34 44 33 30 34 43 43 43 44 44 54 54 30 34 44 44 54 44 51 44 51 44 8 46 1 51 47 51 48 51 51 48 51 51 48 51 51 48 51 51 48 51 51 51 51 51 51 51 51 51 51 51 51 51	50 54 49 47 55 42 44 46 37 27 32-29 32-29 32-29 32-24 3-188 5-261 8-188 8-296 5-265 9-205 5-205 9-205 5-205 9-205 5-205 9-205 5-205 9-205 5-205 9-205 5-205 9-205 5-205 9-205 5-205 9-205 5-205 9-205 5-205 9-205 5-205 9-205 5-205 9-205 5-205 9-205 5-205	2 0 0 1 3 2 1 0 1 3 3 2 1 8 -7 2-8 3-12 5-7 5-7 5-12 3-12 173 162 173 162 204 204 222 204 241 272 222 146	11 13 14 3 6 13 10 7 12 7 3 3 2 3 2 2 2 3 3 2 2 2 2 3 3 2 3 2 2 2 2 3 3 2 3 3 2 3 3 2 3 2 3 2 3 2 3 2 3 2 3 2 3 2 3 2 3 2 3 2 3 3 2 3 3 2 3 3 2 3 3 3 3 3 3 3 3 3 3 3 3 3	0 3 3 0 0 0 0 0 0 0 0 0 0 0 0 0	441 459 415 382 445 358 357 333 272 Pct. 64.5 57.6 58.2 58.7 59.4 54.0 66.3 59.4 59.9 g. .4 .7 .9 .4 .2 .8	40.1 38.3 37.7 34.7 34.2 32.6 32.5 30.3 24.7 Effic. 163.2 153.9 149.8 145.0 141.6 141.5 138.5 137.7 127.1 Net/P 37.8 36.3 35.8 35.4 34.9 33.8 33.3 32.5
1. 2. 3. 4. 5. 6. 7. 8. 10. PA 1. 2. 3. 4. 5. 6. 7. 8. 9. 10. PU 1. 2. 3.4. 5. 6. 7. 8. 9.	Minnesota State Augustana Northern State University of Mary Bemidji State Minnesota Duluth Wayne State Sioux Falls Winona State MSU Moorhead SE FFFICIENCY University of Mary Northern State Minnesota State Augustana Wayne State Bemidji State Minnesota Duluth Sioux Falls Winona State MSU Moorhead NTINC Augustana Minnesota State Sioux Falls MSU Moorhead Southwest Minnesoo Minnesota Duluth Concordia-St. Paul Minot State	59 60 54 54 61 51 42 36 42 32 44 42 32 44 42 32 44 42 32 34 44 33 30 34 43 43 43 44 44 54 54 30 34 44 44 54 44 51 44 51 44 8 46 1 51 47 51 48 51 51 48 51 51 48 51 51 48 51 51 48 51 51 51 51 51 51 51 51 51 51 51 51 51	50 54 49 47 55 42 42 44 46 37 27 62-29 60-24 3-188 5-261 8-29 63-188 8-29 63-20 5-205 9-205 5-205 5-205 9-205 5-20	2 0 0 1 3 2 1 0 1 3 3 -1 2 -1 5 -7 5-7 5-7 5-12 -1-7 5-7 5-12 1-7 5-7 5-12 1-7 5-7 2-48 204 204 204 204 2222	11 13 14 3 6 13 10 7 12 7 3 3 2 3 2 2 2 3 3 2 2 2 2 3 3 2 3 2 2 2 2 3 3 2 3 3 2 3 3 2 3 2 3 2 3 2 3 2 3 2 3 2 3 2 3 2 3 2 3 2 3 3 2 3 3 2 3 3 2 3 3 3 3 3 3 3 3 3 3 3 3 3	0 3 3 0 0 0 0 0 0 0 0 0 0 0 0 0	441 459 415 382 445 358 357 333 272 Pct. 64.5 57.6 58.2 58.7 59.4 54.0 66.3 59.4 59.9 g. .4 .7 .9 .4 .2 .8	40.1 38.3 37.7 34.7 34.2 32.6 32.5 30.3 24.7 Effic. 163.2 153.9 149.8 145.2 145.0 141.6 141.5 138.5 137.7 127.1 Net/P 37.8 36.3 35.8 35.4 34.9 33.8 33.3



2021 NORTHERN SUN STATISTICS



INDIVIDUAL STATISTICS

			_			
INTERCEPTIONS	School	GP	Int.			./Game
 Chance Olson Ty'Shonan Brooks 	NSU s MSU	11 11	7 5	18 72		0.64 0.45
3. Peyton Buckley	AUGIE	12	5	47		0.43
4. Kevin Ransom	wsc	11	4	3		0.36
5. Jare Kallenbach	MSUM	11	4	2		0.36
7. Gerale Flye	WSC	9	3	0		0.33
-						
TACKLES	School	GP	UA	Ā	Total	<u>Āvg.</u>
1. Onte Burns	SMSU	11	76	30	106	9.6
2. Brennan Kutterer		10	57	37	94	9.4
3. Clay Schueffner	WSU	11	56 37	36 49	92	8.4
4. Josiah Behm 5. Nicholas Joynt	MSUM WSC	11 9	31 35	49 35	86 70	7.8 7.8
6. Alex Kowalczyk		11	52	33	85	7.7
			01			
PASSES DEFENDED	School	GP	Brup	Int	Total	
1. Chance Olson	NSU	11	6	7	13	
Jake West	BSU	12	9	4	13	
3. Kevin Ransom	WSC	11	8	4	12	
4. Cody Sorenson	MSUM	11	8	4	12	
5. Peyton Buckley	AUGIE	12	7	5	12	
SACKS	School	GP	Solo	Ast.	Yards	Total
1. Carter Duxbury	WSU	11	10	2	80	11.0
2. Joey Wehrkamp	USF	11	9	1	65	9.5
3. Erik Hansen	UIU	11	7	3	63	8.5
4. Nate Pearson	UMD	12	7	4	54	9.0
5. Zollie Kaplan	BSU	13	7	2	61	8.0
9. Josh Taylor	WSC	11	5	0	32	5.0
TACKLES FOR LOS	S School	GP	Total	Yards		
1. Erik Hansen	UIU	11	19.5	88	<u>Avg/G</u> 1.77	
2. Nate Pearson	UMD	12	20.0	93	1.67	
3. Zollie Kaplan	BSU	13 12	19.5	95	1.50	
		13				
 Zollie Kaplan Brad Dati 	BSU UMD USF	13 12	19.5 18.0	95 73	1.50 1.50	
 Zollie Kaplan Brad Dati Joey Wehrkamp Alex Kowalczyk 	BSU UMD USF WSC	13 12 11 11	19.5 18.0 16.0 12.0	95 73 82 50	1.50 1.50 1.45 1.09	T
 Zollie Kaplan Brad Dati Joey Wehrkamp Alex Kowalczyk KICKOFF RETURNE 	BSU UMD USF WSC S School	13 12 11 11 GP	19.5 18.0 16.0 12.0 Ret.	95 73 82 50 Yds.	1.50 1.50 1.45 1.09 TD	<u>Avg.</u>
 Zollie Kaplan Brad Dati Joey Wehrkamp Alex Kowalczyk <u>KICKOFF RETURN</u> Hameed Oyedele 	BSU UMD USF WSC S School BSU	13 12 11 11 GP 12	19.5 18.0 16.0 12.0 Ret. 18	95 73 82 50 Yds. 512	1.50 1.50 1.45 1.09 TD 2	28.4
 Zollie Kaplan Brad Dati Joey Wehrkamp Alex Kowalczyk KICKOFF RETURN Hameed Oyedele Byron Bynum 	BSU UMD USF WSC S School BSU UMD	13 12 11 11 11 12 12 12	19.5 18.0 16.0 12.0 Ret. 18 15	95 73 82 50 Yds. 512 399	1.50 1.50 1.45 1.09 TD 2 1	28.4 26.6
 Zollie Kaplan Brad Dati Joey Wehrkamp Alex Kowalczyk KICKOFF RETURN: Hameed Oyedele Byron Bynum Jake Balliu 	BSU UMD USF WSC S School BSU UMD WSU	13 12 11 11 GP 12	19.5 18.0 16.0 12.0 Ret. 18	95 73 82 50 Yds. 512 399 495	1.50 1.50 1.45 1.09 TD 2	28.4 26.6 26.1
 Zollie Kaplan Brad Dati Joey Wehrkamp Alex Kowalczyk KICKOFF RETURN Hameed Oyedele Byron Bynum 	BSU UMD USF WSC S School BSU UMD	13 12 11 11 11 12 12 12 11	19.5 18.0 16.0 12.0 Ret. 18 15 19	95 73 82 50 Yds. 512 399	1.50 1.50 1.45 1.09 TD 2 1 1	28.4 26.6
 Zollie Kaplan Brad Dati Joey Wehrkamp Alex Kowalczyk KICKOFF RETURNY Hameed Oyedele Byron Bynum Jake Balliu Vance Barnes 	BSU UMD USF S School BSU UMD WSU NSU	13 12 11 11 12 12 12 12 12 11 11	19.5 18.0 16.0 12.0 Ret. 18 15 19 35	95 73 82 50 512 399 495 848	1.50 1.50 1.45 1.09 TD 2 1 1 0	28.4 26.6 26.1 24.2
 Zollie Kaplan Brad Dati Joey Wehrkamp Alex Kowalczyk KICKOFF RETURNY Hameed Oyedele Byron Bynum Jake Balliu Vance Barnes Jadon Johnson Trystn Ducker 	BSU UMD USF S School BSU UMD WSU NSU WSC WSC WSC	13 12 11 11 12 12 12 12 11 11 9 11	19.5 18.0 16.0 12.0 Ret. 18 15 19 35 16 17	95 73 82 50 ¥ds. 512 399 495 848 380 345	1.50 1.50 1.45 1.09 TD 2 1 1 0 0 0 0	28.4 26.6 26.1 24.2 23.8 20.3
 Zollie Kaplan Brad Dati Joey Wehrkamp Alex Kowalczyk KICKOFF RETURNY Hameed Oyedele Byron Bynum Jake Balliu Vance Barnes Jadon Johnson Trystn Ducker PUNT RETURNS	BSU UMD USF S School BSU UMD WSU NSU WSC WSC School	13 12 11 11 12 12 12 12 11 11 9 11 6P	19.5 18.0 16.0 12.0 Ret. 18 15 19 35 16 17 Ret.	95 73 82 50 ¥ds. 512 399 495 848 380 345 ¥ds.	1.50 1.50 1.45 1.09 TD 2 1 1 0 0 0 0 TD	28.4 26.6 26.1 24.2 23.8 20.3 Avg.
 Zollie Kaplan Brad Dati Joey Wehrkamp Alex Kowalczyk KICKOFF RETURNY Hameed Oyedele Byron Bynum Jake Balliu Vance Barnes Jadon Johnson Trystn Ducker PUNT RETURNS Ty'Shonan 	BSU UMD USF WSC S School BSU UMD WSU NSU WSU NSU WSC WSC School MSU	13 12 11 11 12 12 12 12 11 11 9 11 11 GP 11	19.5 18.0 16.0 12.0 Ret. 18 15 19 35 16 17 Ret. 16	95 73 82 50 Yds. 512 399 495 848 380 345 Yds. 246	1.50 1.50 1.45 1.09 TD 2 1 1 0 0 0 0 0 TD 2	28.4 26.6 26.1 24.2 23.8 20.3 Avg. 15.4
 Zollie Kaplan Brad Dati Joey Wehrkamp Alex Kowalczyk KICKOFF RETURNI Hameed Oyedele Byron Bynum Jake Balliu Vance Barnes Jadon Johnson Trystn Ducker PUNT RETURNS Ty'Shonan Jake Balliu 	BSU UMD USF S School BSU UMD WSU NSU WSC School MSU WSU	13 12 11 11 12 12 12 11 11 9 11 11 11 11	19.5 18.0 16.0 12.0 Ret. 18 15 19 35 16 17 Ret. 16 25	95 73 82 50 ¥ds. 512 399 495 848 380 345 ¥ds. 246 305	1.50 1.50 1.45 1.09 TD 2 1 1 0 0 0 0 TD 2 1 2 1	28.4 26.6 26.1 24.2 23.8 20.3 Avg. 15.4 12.2
 Zollie Kaplan Brad Dati Joey Wehrkamp Alex Kowalczyk KICKOFF RETURNY Hameed Oyedele Byron Bynum Jake Balliu Vance Barnes Jadon Johnson Trystn Ducker PUNT RETURNS Ty'Shonan Jake Balliu Jjake Balliu Jjake Balliu 	BSU UMD USF S School BSU UMD WSU NSU WSC WSC School MSU WSU NSU	13 12 11 11 12 12 12 12 11 11 9 11 11 11 10	19.5 18.0 16.0 12.0 Ret. 18 15 19 35 16 17 Ret. 16 25 15	95 73 82 50 ¥ds. 399 495 848 380 345 ¥ds. 246 305 152	1.50 1.50 1.45 1.09 TD 2 1 1 0 0 0 TD 2 1 0 0 0 1 1 0 0 1 1 0 0 1 1 1 1 1 1 1 1 1 1	28.4 26.6 26.1 24.2 23.8 20.3 Avg. 15.4 12.2 10.1
 Zollie Kaplan Brad Dati Joey Wehrkamp Alex Kowalczyk KICKOFF RETURN: Hameed Oyedele Byron Bynum Jake Balliu Vance Barnes Jadon Johnson Trystn Ducker PUNT RETURNS Ty'Shonan Jake Balliu 	BSU UMD USF S School BSU UMD WSU NSU WSC School MSU WSU NSU	13 12 11 11 12 12 12 11 11 9 11 11 11 11	19.5 18.0 16.0 12.0 Ret. 18 15 19 35 16 17 Ret. 16 25	95 73 82 50 ¥ds. 512 399 495 848 380 345 ¥ds. 246 305	1.50 1.50 1.45 1.09 TD 2 1 1 0 0 0 0 TD 2 1 2 1	28.4 26.6 26.1 24.2 23.8 20.3 Avg. 15.4 12.2
 Zollie Kaplan Brad Dati Joey Wehrkamp Alex Kowalczyk MICKOFF RETURNY Hameed Oyedele Byron Bynum Jake Balliu Vance Barnes Jadon Johnson Trystn Ducker PUNT RETURNS Ty'Shonan Jake Balliu Jimmy Kepouros Michael Kirkendo Luke Fritsch 	BSU UMD USF S School BSU UMD WSU NSU WSC WSC School MSU WSU NSU SU DII UMD AUGIE	13 12 11 11 12 12 12 12 11 11 11 9 11 11 10 12 12 12	19.5 18.0 16.0 12.0 Ret. 18 15 19 35 16 17 Ret. 16 25 15 21	95 73 82 50 ¥ds. 512 399 495 848 380 345 ¥ds. 246 305 152 151 182	1.50 1.50 1.45 1.09 TD 2 1 1 1 0 0 0 7D 2 1 0 0 0 7D 0 0 0 7 0 0 0 7 0 0 0 0 0 0 0	28.4 26.6 26.1 24.2 23.8 20.3 Avg. 15.4 12.2 10.1 10.1 8.7
 Zollie Kaplan Brad Dati Joey Wehrkamp Alex Kowalczyk KICKOFF RETURNY Hameed Oyedele Byron Bynum Jake Balliu Vance Barnes Jadon Johnson Trystn Ducker PUNT RETURNS Ty'Shonan Jake Balliu Jimmy Kepouros Michael Kirkendo Luke Fritsch PUNTING	BSU UMD USF S School BSU UMD WSU NSU WSC WSC School MSU WSU NSU DII UMD AUGIE School	13 12 11 11 12 12 12 12 11 11 11 9 11 11 11 10 12 12 12 Punts	19.5 18.0 16.0 12.0 Ret. 18 15 19 35 16 17 Ret. 16 25 15 21 15 21 Yds	95 73 82 50 ¥ds. 512 399 495 848 380 345 ¥ds. 246 305 152 151 182	1.50 1.50 1.45 1.09 TD 2 1 1 0 0 0 TD 2 1 0 0 0 0 TD 2 1 0 0 0 0	28.4 26.6 26.1 24.2 23.8 20.3 Avg. 15.4 12.2 10.1 10.1 8.7 Avg.
 Zollie Kaplan Brad Dati Joey Wehrkamp Alex Kowalczyk KICKOFF RETURNY Hameed Oyedele Byron Bynum Jake Balliu Vance Barnes Jadon Johnson Trystn Ducker PUNT RETURNS Ty'Shonan Jake Balliu Jake Balliu Jiake Balliu Luke Fritsch PUNTING Justin Cash 	BSU UMD USF S School BSU UMD WSU NSU WSC WSC School MSU WSU NSU UMD AUGIE School MINOT	13 12 11 11 12 12 12 12 11 11 11 11 10 12 12 12 12 Punts 52	19.5 18.0 16.0 12.0 Ret. 18 15 19 35 16 17 Ret. 16 25 15 21 5 21 Yds	95 73 82 50 ¥ds. 512 399 495 848 380 345 ¥ds. 246 305 152 151 182 51 182	1.50 1.50 1.45 1.09 TD 2 1 1 0 0 0 TD 2 1 0 0 0 0 TD 2 1 0 0 0 0	28.4 26.6 26.1 24.2 23.8 20.3 Avg. 15.4 12.2 10.1 10.1 8.7 Avg. 42.8
 Zollie Kaplan Brad Dati Joey Wehrkamp Alex Kowalczyk KICKOFF RETURN: Hameed Oyedele Byron Bynum Jake Balliu Vance Barnes Jadon Johnson Trystn Ducker PUNT RETURNS Ty'Shonan Jake Balliu Jinmy Kepouros Michael Kirkendo Luke Fritsch PUNTING Justin Cash Carter Dicker 	BSU UMD USF School BSU UMD WSU NSU WSC School MSU WSU NSU UMD AUGIE School MINOT SMSU	13 12 11 11 12 12 12 11 11 9 11 11 10 12 12 12 12 12 12 12 12 12 12 12 12 13 11 11 11 11 11 11 11 11 11 11 11 11	19.5 18.0 16.0 12.0 Ret. 18 15 19 35 16 17 Ret. 16 25 15 15 21 15 21 Yds 2225 1781	95 73 82 50 ¥ds. 512 399 495 848 380 345 ¥ds. 246 305 152 151 182 51 182	1.50 1.50 1.45 1.09 TD 2 1 1 0 0 0 TD 2 1 0 0 0 0 TD 2 1 0 0 0 0 0 0 0 0 0 0 0 0 0	28.4 26.6 26.1 24.2 23.8 20.3 Avg. 15.4 12.2 10.1 10.1 8.7 Avg. 42.8 41.4
 Zollie Kaplan Brad Dati Joey Wehrkamp Alex Kowalczyk KICKOFF RETURNY Hameed Oyedele Byron Bynum Jake Balliu Vance Barnes Jadon Johnson Trystn Ducker PUNT RETURNS Ty'Shonan Jake Balliu Jinmy Kepouros Michael Kirkendo Luke Fritsch PUNTING Justin Cash Carter Dicker Justin Czech 	BSU UMD USF School School BSU UMD WSU NSU WSC WSC School MSU WSU NSU SCHOOL MINOT SMSU MSUM	13 12 11 11 2 12 12 11 11 9 11 11 10 12 12 12 12 Punts 52 43 56	19.5 18.0 16.0 12.0 Ret. 18 15 19 35 16 17 Ret. 16 25 15 15 15 21 Yds 2222 1781 2266	95 73 82 50 ¥ds. 512 399 495 848 380 345 848 380 345 246 305 152 151 182 5 6 6 6 6 6 6 72	1.50 1.50 1.45 1.09 TD 2 1 1 0 0 0 TD 2 1 0 0 0 TD 2 1 0 0 0 0 0 0 0 0 1 2 1 0 0 0 0 0 0 0 0 0 0 0 0 0	28.4 26.6 26.1 24.2 23.8 20.3 Avg. 15.4 12.2 10.1 10.1 8.7 Avg. 42.8 41.4 40.5
 Zollie Kaplan Brad Dati Joey Wehrkamp Alex Kowalczyk KICKOFF RETURNY Hameed Oyedele Byron Bynum Jake Balliu Vance Barnes Jadon Johnson Trystn Ducker PUNT RETURNS Ty'Shonan Jake Balliu Jimmy Kepouros Michael Kirkendo Luke Fritsch PUNTING Justin Cash Carter Dicker Justin Czech Drew Jurgens 	BSU UMD USF S School BSU UMD WSU WSU WSU WSC School MSU WSU NSU UMD AUGIE School MINOT SMSU MSUM AUGIE	13 12 11 11 12 12 12 11 11 9 11 11 10 12 12 12 12 12 12 12 12 12 12 12 12 12	19.5 18.0 16.0 12.0 Ret. 15 19 35 16 17 Ret. 16 25 15 15 21 Yds 2225 1781 22266 1693	95 73 82 50 ¥ds. 512 399 495 848 380 345 ¥ds. 246 305 152 151 182 51 182 56 66 572 56 66 572 56 66 572 56 56 572 572 572 57 57 57 57 57 57 57 57 57 57 57 57 57	1.50 1.50 1.45 1.09 TD 2 1 0 0 TD 2 1 0 0 0 TD 2 1 0 0 0 0 TD 2 1 0 0 0 0 0 1 1 0 0 0 0 0 0 0 0 0 0 0 0 0	28.4 26.6 26.1 24.2 23.8 20.3 Avg. 15.4 12.2 10.1 10.1 8.7 Avg. 42.8 41.4 40.5 40.3
 Zollie Kaplan Brad Dati Joey Wehrkamp Alex Kowalczyk KICKOFF RETURNY Hameed Oyedele Byron Bynum Jake Balliu Vance Barnes Jadon Johnson Trystn Ducker PUNT RETURNS Ty'Shonan Jake Balliu Jjake Balliu Michael Kirkendo Luke Fritsch PUNTING Justin Cash Carter Dicker Justin Czech 	BSU UMD USF School School BSU UMD WSU NSU WSC WSC School MSU WSU NSU SCHOOL MINOT SMSU MSUM	13 12 11 11 2 12 12 11 11 9 11 11 10 12 12 12 12 Punts 52 43 56	19.5 18.0 16.0 12.0 Ret. 18 15 19 35 16 17 Ret. 16 25 15 15 15 15 21 Yds 2222 1781 2266	95 73 82 50 ¥ds. 512 399 495 848 380 345 ¥ds. 246 305 152 151 182 5 6 6 5 6 5 6 5 6 5 7 2 8 6 5 7 7 2 8 6 5 7 7 2 8 6 5 7 7 2 8 9 9 9 9 9 9 9 9 9 9 9 9 9 9 9 9 9 9	1.50 1.50 1.45 1.09 TD 2 1 1 0 0 0 TD 2 1 0 0 0 0 TD 2 1 0 0 0 0 TD 2 1 1 0 0 0 0 0 0 1 2 1 1 0 0 0 0 0 0 0 0 0 0 0 0 0	28.4 26.6 26.1 24.2 23.8 20.3 Avg. 15.4 12.2 10.1 10.1 8.7 Avg. 42.8 41.4 40.5
 Zollie Kaplan Brad Dati Joey Wehrkamp Alex Kowalczyk MICKOFF RETURNY Hameed Oyedele Byron Bynum Jake Balliu Vance Barnes Jadon Johnson Trystn Ducker PUNT RETURNS Ty'Shonan Jake Balliu Jimmy Kepouros Michael Kirkendo Luke Fritsch PUNTING Justin Cash Carter Dicker Justin Czech Drew Jurgens Parker Dahlman 	BSU UMD USF S School BSU UMD WSU NSU WSU WSU NSU WSU NSU UMD AUGIE School MINOT SMSU MSUM AUGIE CSP	13 12 11 11 12 12 12 11 11 11 9 11 11 10 12 12 12 12 12 12 12 12 12 12 12 12 12	19.5 18.0 16.0 12.0 Ret. 18 15 19 35 16 17 Ret. 16 25 15 15 21 Yds 2226 1781 2266 1693 2688	95 73 82 50 ¥ds. 512 399 495 848 380 345 ¥ds. 246 305 152 151 182 5 6 6 5 6 5 6 5 6 5 7 2 8 6 5 7 7 2 8 6 5 7 7 2 8 6 5 7 7 2 8 9 9 9 9 9 9 9 9 9 9 9 9 9 9 9 9 9 9	1.50 1.50 1.45 1.09 TD 2 1 1 0 0 0 TD 2 1 0 0 0 0 TD 2 1 0 0 0 0 TD 2 1 1 0 0 0 0 0 0 1 2 1 1 0 0 0 0 0 0 0 0 0 0 0 0 0	28.4 26.6 26.1 24.2 23.8 20.3 Avg. 15.4 12.2 10.1 10.1 8.7 Avg. 42.8 41.4 40.5 40.3 40.1
 Zollie Kaplan Brad Dati Joey Wehrkamp Alex Kowalczyk KICKOFF RETURNY Hameed Oyedele Byron Bynum Jake Balliu Vance Barnes Jadon Johnson Trystn Ducker PUNT RETURNS Ty'Shonan Jake Balliu Jimmy Kepouros Michael Kirkendo Luke Fritsch PUNTING Justin Cash Carter Dicker Justin Czech Drew Jurgens Parker Dahlman Alex Powders 	BSU UMD USF WSC S School BSU UMD WSU NSU WSC WSC School MSU NSU DII UMD AUGIE School MINOT SMSU MSU MSU MSU AUGIE CSP WSC	13 12 11 11 12 12 12 11 11 11 9 11 11 10 12 12 12 12 Punts 52 43 56 42 67 53 53 GP	19.5 18.0 16.0 12.0 Ret. 18 15 19 35 16 17 Ret. 16 25 15 21 Yds 2222 1781 2266 1693 2693 1934	95 73 82 50 ¥ds. 512 399 495 848 380 345 ¥ds. 246 305 152 152 152 151 182 182 182 5 6 6 5 72 5 6 6 72 5 7 75 7 75 7 75	1.50 1.50 1.45 1.09 TD 2 1 1 0 0 0 TD 2 1 0 0 0 0 TD 2 1 1 0 0 0 0 TD 2 1 1 0 0 0 0 TD 2 1 1 0 0 0 0 0 0 TD 2 1 1 0 0 0 0 0 0 0 0 0 0 0 0 0	28.4 26.6 26.1 24.2 23.8 20.3 Avg. 15.4 12.2 10.1 10.1 10.1 10.1 8.7 Avg. 42.8 41.4 40.5 40.3 40.1 36.5 //Gm
 Zollie Kaplan Brad Dati Joey Wehrkamp Alex Kowalczyk KICKOFF RETURNY Hameed Oyedele Byron Bynum Jake Balliu Vance Barnes Jadon Johnson Trystn Ducker PUNT RETURNS Ty'Shonan Jake Balliu Jake Balliu Jake Balliu Ty'Shonan Jake Balliu Jimmy Kepouros Michael Kirkendo Luke Fritsch PUNTING Justin Cash Carter Dicker Justin Czech Drew Jurgens Parker Dahlman Alex Powders SCORING (KICKER Payton Eue 	BSU UMD USF School BSU UMD WSU NSU WSC School MSU WSU NSU OII UMD AUGIE School MINOT SMSU MSUM AUGIE CSP WSC	13 12 11 11 12 12 12 12 11 11 11 9 11 11 11 10 12 12 12 12 12 12 12 52 43 56 42 43 56 42 67 53 356 42 11	19.5 18.0 16.0 12.0 Ret. 18 15 19 35 16 17 Ret. 16 25 15 21 Ret. 16 25 15 21 2225 1781 2266 1693 2688 1934 PATS	95 73 82 50 ¥ds. 512 399 495 848 380 345 ¥ds. 246 305 152 151 182 5 6 6 6 72 5 6 6 6 72 5 72 5 72 5 72 5	1.50 1.50 1.45 1.09 TD 2 1 1 0 0 0 TD 2 1 0 0 0 0 TD 2 1 0 0 0 0 TD 2 1 1 0 0 0 0 0 TD 2 1 1 0 0 0 0 0 0 0 0 0 0 0 0 0	28.4 26.6 26.1 24.2 23.8 20.3 Avg. 15.4 12.2 10.1 10.1 8.7 Avg. 42.8 41.4 40.5 40.3 40.1 36.5 /Gm 3.3
 Zollie Kaplan Brad Dati Joey Wehrkamp Alex Kowalczyk KICKOFF RETURNY Hameed Oyedele Byron Bynum Jake Balliu Vance Barnes Jadon Johnson Trystn Ducker PUNT RETURNS Ty'Shonan Jake Balliu Jjake Balliu Ty'Shonan Jake Balliu Jinmy Kepouros Michael Kirkendo Luke Fritsch PUNTING Justin Cash Carter Dicker Justin Czech Drew Jurgens Parker Dahlman Alex Powders SCORING (KICKEF) Payton Eue Curt Cox 	BSU UMD USF School School MSU WSU NSU WSC WSC School MSU WSU NSU OT SCHOOL MINOT SMSU MSUM AUGIE CSP WSC School MINOT	13 12 11 11 12 12 12 11 11 9 11 11 10 12 12 12 11 11 10 12 12 52 43 56 42 67 53 56 42 67 53 56 42 11 11 11 11 12 12 11 11 11 1	19.5 18.0 16.0 12.0 Ret. 18 15 19 35 16 17 Ret. 16 25 15 15 21 Ret. 16 25 15 21 2266 1693 2688 1934 Yds 2225 1781 2266 1693 2688 1934	95 73 82 50 ¥ds. 512 399 495 848 380 345 246 305 152 151 182 £6 6 6 6 72 3 6 6 72 3 6 6 72 3 6 72 3 7 7 4 75	1.50 1.50 1.45 1.09 TD 2 1 1 0 0 0 TD 2 1 0 0 0 TD 2 1 0 0 0 TD 2 1 0 0 0 TD 2 1 1 0 0 0 0 TD 2 1 1 0 0 0 0 0 0 0 0 0 0 0 0 0	28.4 26.6 26.1 24.2 23.8 20.3 Avg. 15.4 12.2 10.1 10.1 8.7 Avg. 42.8 41.4 40.5 40.3 40.1 36.5 //Gm 3.3 5.8
 Zollie Kaplan Brad Dati Joey Wehrkamp Alex Kowalczyk KICKOFF RETURNY Hameed Oyedele Byron Bynum Jake Balliu Vance Barnes Jadon Johnson Trystn Ducker PUNT RETURNS Ty'Shonan Jake Balliu Jirmy Kepouros Michael Kirkendo Luke Fritsch PUNTING Justin Cash Carter Dicker Justin Czech Drew Jurgens Parker Dahlman Alex Powders SCORING (KICKER Payton Eue Curt Cox Alex Powders 	BSU UMD USF School School BSU UMD WSU NSU WSC School MSU WSU NSU OII UMD AUGIE School MINOT SMSU MSUM AUGIE CSP WSC School NSU MSUM AUGIE CSP WSC	13 12 11 11 GP 12 12 11 11 9 11 11 10 12 12 11 11 10 12 12 9 9 11 11 10 12 12 6 6 6 7 7 7 7 7 7 7 7	19.5 18.0 16.0 12.0 Ret. 18 15 19 35 16 17 Ret. 16 25 15 15 21 Ret. 16 25 15 21 2222 1781 2266 1693 2688 1934 Yds 2688 1934	95 73 82 50 ¥ds. 512 399 495 848 380 345 ¥ds. 246 305 152 151 182 5 66 5 67 5 6 66 5 72 8 6 72 8 6 72 8 72 8 72 8 72 8 72 8	1.50 1.50 1.45 1.09 TD 2 1 1 0 0 TD 2 1 0 0 TD 2 1 0 0 0 TD 2 1 0 0 0 TD 2 1 0 0 TD 2 1 1 0 0 0 TD 2 1 1 0 0 0 TD 2 1 1 0 0 0 TD 2 1 1 0 0 0 TD 2 1 1 0 0 0 TD 2 1 0 0 0 0 0 0 0 0	28.4 26.6 26.1 24.2 23.8 20.3 Avg. 15.4 12.2 10.1 10.1 8.7 Avg. 42.8 41.4 40.5 40.3 40.1 36.5 //Gm 3.3 3.8 5.7
 Zollie Kaplan Brad Dati Joey Wehrkamp Alex Kowalczyk KICKOFF RETURNY Hameed Oyedele Byron Bynum Jake Balliu Vance Barnes Jadon Johnson Trystn Ducker PUNT RETURNS Ty'Shonan Jake Balliu Jake Balliu Ty'Shonan Jake Balliu Jinmy Kepouros Michael Kirkendd Luke Fritsch PUNTING Justin Cash Carter Dicker Justin Czech Drew Jurgens Parker Dahlman Alex Powders SCORING (KICKEF) Payton Eue Curt Cox 	BSU UMD USF School School MSU WSU NSU WSC WSC School MSU WSU NSU OT SCHOOL MINOT SMSU MSUM AUGIE CSP WSC School MINOT	13 12 11 11 12 12 12 11 11 9 11 11 10 12 12 12 11 11 10 12 12 52 43 56 42 67 53 56 42 67 53 56 42 11 11 11 11 12 12 11 11 11 1	19.5 18.0 16.0 12.0 Ret. 18 15 19 35 16 17 Ret. 16 25 15 15 21 Ret. 16 25 15 21 2266 1693 2688 1934 Yds 2225 1781 2266 1693 2688 1934	95 73 82 50 ¥ds. 512 399 495 848 380 345 246 305 152 151 182 £6 6 6 6 72 3 6 6 72 3 6 6 72 3 6 72 3 7 7 4 75	1.50 1.50 1.45 1.09 TD 2 1 1 0 0 0 TD 2 1 0 0 0 TD 2 1 0 0 0 TD 2 1 0 0 0 TD 2 1 0 0 0 TD 2 1 0 0 0 0 TD 2 1 0 0 0 0 0 0 0 0 0 0 0 0 0	28.4 26.6 26.1 24.2 23.8 20.3 Avg. 15.4 12.2 10.1 10.1 8.7 Avg. 42.8 41.4 40.5 40.3 40.1 36.5 //Gm 3.3 5.8

TEAM STATISTICS

								-
	SH DEFENSE		tt.	Yd		TI		Avg.
1. 2.	Augustana Winona State		20 64	50 107		6 11		41.8 97.4
⊿. 3.	Minnesota Duluth		04 94	107		12		97.4 97.4
4.	Sioux Falls		92	125		12		114.4
5.	Upper Iowa		58	135		17		123.0
6.	Wayne State	3	86	146		13		133.5
7.	Minnesota State	3	49	156	5	16	6	142.3
8.	MSU Moorhead	4	25	160	0	12	2	145.5
9.	Bemidji State		03	197		20		151.8
10.	Northern State	4	28	182	6	21		166.0
PA	SS DEFENSE	Att-	Cm	o-Int	Yd	s	TD	<u>Avg.</u>
1.	Minot State		7-16		229		21	208.4
2.	Concordia-St. Paul		9-17		232		23	211.6
3.	Minnesota State		9-196		238		15	216.6
4. 5.	Minnesota Duluth MSU Moorhead		0-189 9-226		264 261		28 23	220.5 237.3
6.	Wayne State		9-220 8-207		261		23 25	231.3 242.0
7.	Sioux Falls		2-224		277		17	252.5
8.	University of Mary		3-20		282		28	256.7
9.	Southwest Minn.		5-21		284		33	258.5
10.	Winona State	42	6-26	8-9	290	9	22	264.5
то	TAL DEFENSE	R	ısh	Pas	s	Tot	al	<u>Avg.</u>
1.	Minnesota Duluth		69	264		381		317.9
2.	Augustana		01	338		388		323.9
3.	Minnesota State	15	65	238	33	394	8	358.9
4.	Winona State	10	071	290	9	398	30	361.8
5.	Sioux Falls		258	277		403		366.8
6.	Wayne State		68	266		413		375.5
7.	MSU Moorhead		800	261		421		382.7
8. 9.	ConcSt. Paul		291 353	232 328		461 464		419.9 421.9
	Upper Iowa Bemidji State)74	358		556		421.9
~~						~	-	_
<u>sc</u> 1.	ORING DEFENSE Sioux Falls	<u>TD</u> 29	27	2XP 1	<u>FG</u> 6	SF 1	Pts 223	Avg 20.3
2.	Augustana	36	30	1	3	0	257	21.4
3.	Minnesota State	31	30	0	11	1	251	22.8
4.	Winona State	33	29	0	13	0	266	24.2
5.	MSU Moorhead	36	28	2	9	0	275	25.0
6.	Minnesota Duluth	41	37	0	5	1	300	25.0
7.	Wayne State	39	35	0	6	0	287	26.1
8.	Northern State	46	38	3	9	0	347	31.5
9.	Bemidji State	57	49	1	6	0	411	31.6
10.	Upper Iowa	53	43	2	8	1	393	35.7
	CKOFF RETURNS		et.	Yd		TI)	<u>Avg.</u>
	Bemidji State		51	109		2		21.5
2.	Northern State		17	99		0		21.2
3. 4.	Winona State Minnesota Duluth		18 10	98 82		1		20.6 20.6
 5.	MSU Moorhead		12	84		1		20.2
6.	Wayne State		88	75		Ō		19.8
7.	Augustana		34	64		0		18.9
8.	Minot State	Ę	57	105	0	1		18.4
9.	Sioux Falls	2	27	46	9	1		17.4
10.	Minnesota State	3	35	57	1	0		16.3
PU	NT RETURNS	R	et.	Yd	s.	TI)	<u>Avg.</u>
1.	Minnesota State		28	46	9	3		16.8
2.	Winona State		26 7	30		1		11.8
3. 4.	Southwest Minneso Minnesota Duluth		7	82 16		0		11.7 9.6
4. 5.	MSU Moorhead		3	11		2		9.0 8.8
6.	Sioux Falls		8	15		1		8.7
7.	Northern State		22	18		0		8.6
8.	Augustana		22	17		0		8.1
9. 10.	Upper Iowa Bemidji State		9 20	72 11-		0		8.0 5.7
	Wayne State		9	81		ŏ		4.3



THE NORTHERN SUN INTERCOLLEGIATE CONFERENCE



From its modest origin as a six-team alliance over eight decades ago, the Northern Sun Intercollegiate Conference has matured into a 16-team union of upper Midwest colleges and universities to form arguably the strongest affiliation in NCAA Division II. The NSIC can trace its roots to 1932 when six schools, including Bemidji State University, Minnesota State University, Mankato, Minnesota State University Moorhead, St. Cloud State University, University of Minnesota Duluth and Winona State University signed on as charter members. All remain active subscribers of the league today.

Southwest Minnesota State University was added in 1969, followed by Northern State University in 1978, Wayne State College (NE) in 1998, Con-cordia University-St. Paul and the University of Minnesota Crookston in 1999, the University of Mary and Upper Iowa University in 2006, Augustana College in 2008 and Minot State University and the University of Sioux Falls in 2012. Minnesota State, St. Cloud State and Minnesota Duluth left the league to join the North Central Conference but returned to the NSIC in 2008. University of Minnesota, Morris and Michigan Tech University were once part of the NSIC family as well.

In 1992 the NSIC became a true athletic showcase for both men and women with the merger of the traditional Northern Intercollegiate Confer-ence (NIC) and the Northern Sun Conference (NSC), the home of women's athletics since 1979. Before NSIC affiliates became certified for championship competition in the National Collegiate Athletic Association (NCAA) in 1995, its member institutions filled prominent roles in the National Association of Intercollegiate Athletics (NAIA). NIC and NSC clubs annually dispatched qualified student-athletes to national tournaments and captured several NAIA teams and individual championships.

The NSIC continues to make a major imprint nationally, winning 21 national titles since 2006. Winona State men claimed NCAA II Basketball Championships in 2006 and 2008 and narrowly missed a third crown, falling in a last second shot in 2007. In addition, the Warriors established a NCAA II record of 57 consecutive victories.

Concordia University launched an ongoing streak of seven consecutive NCAA II Volleyball Championships in 2007. In 2008 the Golden Bears won 37 straight matches after a season opening loss on their way to a second consecutive title and scripted a marvelous encore in 2009 with a perfect 37-0 finish, a third straight national crown and a winning streak of 74 straight matches. In 2010 the Golden Bear extended that NCAA record win streak to 75 before dropping their second match of the season. They started 2010 with a 10-4 record before ripping off 22 straight wins on their way to their fourth straight national title. In 2011, after overcoming midseason injuries, the Golden Bears hit their stride. The Golden Bears knocked off No. 1 and undefeated Cal State San Bernardino to become the first team in the history of NCAA Division II women's volleyball, to capture a fifth consecutive NCAA Division II Championship. Then in 2012, the Golden Bears again made a late season and championship match surge as they defeated Tampa 3-2 after trailing 0-2 to win their sixth straight NCAA DII Volleyball National Championship. In 2013 Concordia-St. Paul won the NSIC

feated Tampa 3-2 after trailing 0-2 to win their sixth straight NCAA DII Volleyball National Championship. In 2013 Concordia-St. Paul won the NSIC regular season title, but was defeated in the NSIC Tournament Championship by Minnesota Duluth. But from there the Golden Bears ripped off six straight NCAA postseason wins, extending their streak to 42, on their way to a 3-0 sweep of BYU-Hawaii to win another NCAA National Championship. After a two year hiatus, the Golden Bears return to the top of Division II volleyball as they won the 2016 and 2017 national championships. In a most surprising run, Minnesota Duluth completed a perfect 15-0 season by winning the 2008 NCAA Division II Football Championships. The Bulldogs, limited to only 24 scholarships by league rule, swept a field of fully-funded teams, including top ranked Grand Valley State and number three Northwest Missouri State. Two years later, in 2010, the Bulldogs repeated that feat, going 15-0 again to win the national championship. The Bulldogs became the first NCAA DII football squad to win two national championships with undefeated records. Minnesota State added more luster to the league by finishing 32-2 and claiming the 2008-09 NCAA II Women's Basketball Championship. The Mavericks rolled to a wild 103-94 victory over Franklin Pierce to set a NCAA record for total points in the title game. In 2017 the Maverick softball team went 64-7 to win the National Championship. The Mavericks went 10-1 in NCAA play, including 5-0 in Salem Virginia as they defeated Angelo State 5-1 in the championship game. The Mavericks added their third team national championship in 2021-22 when they took home the women's indoor track & field championship. Makayla Jackson took home individual national championships in the long jump and the 60m dash, while Denisha Cartwright won the 60m hurldes title, helping the Mavericks scourty team turned in a true team performance in

Augustana got into the mix of national championships in 2011 when their women's cross country team turned in a true team performance in Spokane, Wash. All five Viking runners earned All-American status as Augustana won the first cross country national championship in NSIC history. The Vikings men's basketball team won the 2015-16 National Championship after going 34-2 and defeating Lincoln Memorial 90-81 in Frisco, Texas. The Augustana baseball team became the first NSIC institution to win a national championship in baseball, as the Vikings had an impressive post season, going 8-1 in NCAA play and a perfect 4-0 in Cary, North Carolina to finish the season 52-9. In 2019 it was the Augustana Softball team that made a run to the national championship as the Vikings went 61-11 and defeated Texas A&M

Kingsville twice by the score of 6-4 to win the National Championship.

After multiple runner-up finishes, the St. Cloud State Huskies finally captured the national championship in wrestling in 2015. They repeated in 2016 and then took home the title again in 2018, 2019 and 2021.

The NSIC has now had 16 student-athletes awarded with the NCAA Elite 90 Award on 19 occasions. Earning the award were Rachel Rairdon (AUGIE, WCC, 2021). Ryan Schlichte (MSU, FB, 2019), Sasha Hovind (NSU, ODTF, 2018), DJ Pollard (NSU, Men's Basketball, 2018), Grant Pulver (UMD, Cross Country, 2017), Leisa McClintock (Wayne State, Volleyball, 2015), Tavia Rutherford (Sioux Falls, Golf, 2015), Claire Sames (SMSU, (UMD, Cross Country, 2017), Letsa McClintock (wayne State, Volleyball, 2013), Tavia Rutnerford (Sloux Falls, Gol, 2013), Clare Sames (SMSO, Volleyball, 2014), Kara Pioske (Concordia-St. Paul, Volleyball 2013), Billy Brockmueller (Sioux Falls, Cross Country 2012, 2014 & IDTF 2014), Ben Keller (Minnesota State, Baseball 2012 & 2013), Cody Lensing (Augustana, Wrestling 2012), Kendra Huettl (Minnesota State, Softball, 2011), Matt Braithwaite (Augustana, Cross Country, 2010) and Lauren Brown (Winona State, Outdoor Track & Field, 2010). Member schools continue to emphasize the educational, entertainment and unifying value of sports while pointing with pride to the many advantages to be gained by attending these colleges and universities. The NSIC is committed to providing rewarding experiences for its student-athletes, and while the challenges that loom are sizable, indeed, the NSIC is surely well positioned for the future.








RUSHING YARDS

<u>KUSHING IAKDS</u>			
	Most Yards in a Single	Game - Individ	dual
1.	Elroy Brown vs. Minnesot		335
2.	Ryan Ludlow at Sioux Fall		252
3.	Zach Molacek vs. MSU M		240
4.	Bryce Hawthorne vs. Upp		239
5.	Marcus Bishop vs. NebK	earney - 1996	231
6.	Elroy Brown vs. Minn., Cr		228
7.	Reggie Smith vs. Peru Sta	to 1072	224
8.			211
	Elroy Brown vs. Concordi	a-Si. Paul - 1999	
9.	Marcus Bishop vs. Bemid		201
10.	Lamont Rainey vs. Southv	vest State - 1993	200
	Most Yards in a Sing	lo Camo - Toar	m
1	vs. Midland Lutheran	1958	
1. 2.			500
	at Doane	1962	449
3.	vs. St. Mary of the Plains		421
4.	vs. Doane	1969	419
5.	vs. Minnesota Morris	1999	416
	Most Vards in a Single	Socon Indivi	dual
1.	Most Yards in a Single S	1999	1,360
2.	Elroy Brown		
	Charlie Davidson	2013	1,266
3.	Bob Barry	1978	1,161
4.	Zach Molacek	2006	1,155
5.	Bob Barry	1977	1,130
5.	Lamont Rainey	1994	1,121
7.	Sam Singleton	1970	1,111
8.	Zach Molacek	2004	1,041
9.	Ryan Ludlow	2015	1,039
10.	Marcus Bishop	1995	1,031
10.	Lamont Rainey	1993	1,031
	MeatVerda in a Singl	Соодор Поор	
1.	Most Yards in a Single	1963	
2.			2,575
		1964	2,285
3.		1994	2,279
4.		2008	2,052
5.		2007	2,022
	Most Yards in a Car	oor - Individua	1
1.	Bob Barry	1976-79	3,588
2.		2002-06	
	Zach Molacek		3,391
3.	Lamont Rainey	1991-94	3,268
4.	Sam Singleton	1967-70	3,003
5.	Burt Matthies	1962-65	2,882
6.	Elroy Brown	1997-00	2,804
7.	Charlie Davidson	2012-13	2,146
8.	Jerry Kilcoin	1962-65	2,113
9.	Nick Pulscher	2009-12	2,082
10.	Brian Moeller	1972-75	2,046



Elroy Brown rushed for a school record 335 yards on 26 carries in the 1999 season finale vs. Minnesota-Morris, helping the Wildcats roll to a 70-21 win.

RUSHING ATTEMPTS

<u>RUSHING ATTEMPTS</u>				
	Most Rushing Attempts in	n a Game	- Indiv	vidual
1.	Bob Barry vs. Washburn		978	42
2.	Charlie Davidson @ Nort	hern St. 2	2013	41
2.	Bryce Hawthorne vs. Upp	per Iowa 2	2011	41
4	Sam Singleton vs. Southw	rest State 1	970	39
5.	Sam Singleton vs. Washb	urn l	970	38
5.	Sam Singleton vs. Lea	1	.970	38
		• •		
,	Most Rushing Attempt		ne - Te	
1.	vs. Upper Iowa	2011		72
2.	vs. Nebraska-Kearney	1970		71
3.	vs. Southwest State	1970		70
3.	vs.Lea	1970		70
5.	vs.Washburn	1970		69
	Most Rushing Attempts in	a Season	- Indi	vidual
1.	Sam Singleton	1970		280
2.	Charlie Davidson	2013		278
3.	Bob Barry	1978		256
4.	Gale Lawton	1990		235
5.	Brian Moeller	1974		233
			_	
_	Most Rushing Attempts		son - Te	
1.		1989		696
2.		1970		601
3.		1976		598
4.		1977		557
5.		1978		531
	Most Rushing Attempts in	a Career	- Indi	vidual
1.	Bob Barry	1976-79		824
2.		1967-70		658
3.		2003-06		645
4.		1997-00		640
5.	Lamont Rainey	1991-94		547
	3			
	RUSHING YARD	<u>S PER G</u>	AME	
	Most Yards Per Game in	a Season	- Indiv	idual
1.	Elroy Brown	1999		136.0
2.	Bob Barry	1978		116.1
3.	Charlie Davidson	2013		115.1
4.	Bob Barry	1977		113.0
5.	Lamont Rainey	1994		112.1
	Most Voude Dou Come			
1	Most Yards Per Game		on - 169	
1.		1963		286.1
2.		1964		285.6

Most latus fel Game ma season -	ream
1963	286.1
1964	285.6
1962	215.3
1969	209.7
1993	201.6

RUSHING TOUCHDOWNS

	Most Rushing Touchd	lowns in a Sin	gle Season	
1.	Elroy Brown	1999	18	
2.	Travis Rhone	2007	13	
2.	Lamont Rainey	1993	13	
4.	Anthony Watkins	2021	11	
4.	Charlie Davidson	2013	11	
4.	Lamont Rainey	1994	11	
4.	Burt Matthies	1963	11	
8.	Nick Bohn	2021	10	
8.	Bryce Hawthorne	2011	10	
8.	Travis Rhone	2008	10	
8.	Zach Molacek	2006	10	
8.	Zach Molacek	2005	10	
8.	Lamont Rainey	1992	10	
8.	Burt Matthies	1962	10	

3. 4. 5.





	Most Rushing Touc	rhdowns in a C	27007
1.	Lamont Rainey	1991-94	36
2.	Burt Matthies	1962-65	35
3.	Elroy Brown	1997-2000	33
4.	Zach Molacek	2002-06	31
5. 5.	Travis Rhone	2007-08 1962-65	23 23
3. 7.	Jerry Kilcoin Nick Pulscher	2009-12	20
7.	Sam Singleton	1967-70	20
9.	Bob Barry	1976-79	19
10.	Charlie Davidson	2012-13	18
RI	SHING AVERAGE	YARDS PER	аттемрт
		Carries in a season)	
_			
∎ 1.	Iost Yards Per Attempt in Jerry Kilcoin	a Single Season - 1963	- Individual 7.13
2.	Lamont Rainey	1993	6.96
3.	Jerry Kilcoin	1964	6.93
4.	Marcus Bishop	1995	6.32
5.	Burt Matthies	1964	6.22
т	Most Yards Per Attemp	tin a Caroor I	ndinidu al
1.	Lamont Rainey	1991-94	5.97
2.	Jerry Kilcoin	1962-65	5.95
а. З.	Dennis Kirby	1964-66	5.87
4.	Burt Matthies	1962-65	5.34
5.	Zach Molacek	2002-06	5.26
	Most 100-Yard Gam	es in a Single S	eason
1.	Bob Barry	1978	7
2.	Charlie Davidson	2013	6
2.	Elroy Brown	1999	6
2.	Marcus Bishop	1995	6
2.	Lamont Rainey	1994	6
6.	Ryan Ludlow	2015	5
6.	Bryce Hawthorne	2011	5
6.	Zach Molacek	2006	5
6.	Lamont Rainey	1993	5
	Most 100-Yard G	ames in a Care	eer
1.	Lamont Rainey	1991-94	16
2.	Bob Barry	1976-79	14
3.	Zach Molacek	2003-06	10
3.	Elroy Brown	1997-00	10
3.	Sam Singleton	1967-70	10
3.	Burt Matthies	1962-65	10
	Most 200-Yard Gam		
1.	Elroy Brown	1999	3
2.	Eight different players		1
	most recent H	iyan Ludlow	

PASSING YARDS

Most Yards in a Single Game - Individual

	most raras in a singi	counte indi	
1. Jari	rod DeGeorgia vs. Drake -	1996	599
	2. Ed Jochum vs. Missouri Western - 1984		529
	ch Osborn vs. Augustana - :		499
4. Brett Salisbury vs. Nebraska-Omaha - 1993		487	
5. Sila	5. Silas Fluellen vs. Winona State - 2008		469
		2000	
	Most Yards in a Sin	gle Game - Te	am
1.	vs. Drake	1996	599
2.	vs. Missouri Western	1984	529
3.	vs. Augustana	2014	499
4.	vs. Nebraska-Omaha	1993	487
5.	vs. Winona State	2008	469
	Most Yards in a Single		
1.	Brett Salisbury	1993	3,729
2.	Jarrod DeGeorgia	1996	3,388
3.	Zach Osborn	2014	3,291
4.	Silas Fluellen	2009	3,030
5.	Ed Jochum	1984	2,957
6.	Silas Fluellen	2008	2,902
7.	Troy Mott	1991	2,673
8.	Zach Osborn	2016	2,666
9.	Jaime Jones	1999	2,393
10.	Troy Mott	1992	2,330
	Most Yards in a Sin		
1.		1993	3,799
2.		1996	3,642
3.		1984	3,377
4.		2014	3,304
5.		2009	3,265
	Most Yards in a Ca	reer - Individ	ual
1.	Silas Fluellen	2006-09	10,355
2.	Zach Osborn	2013-17	9,866
3.	Jaime Jones	1996-99	6,386
4.	Ed Jochum	1982-85	5,916
5.	Brett Edwards	2001-04	5,813
6.	Jarrod DeGeorgia	1995-96	5,161
7.	Troy Mott	1991-92	5,003
8.	Rick Lade	1977-80	3,413
9.	Scott Raue	1985-88	2,975
10.	Nate Most	2010-13	2,948
1		_010 10	2,010



Quarterback Silas Fluellen (2006-09)



VARDS DER CAME

	YARDS PER	GAME	
	Most Yards Per Game in a	Season - Indiv	ridual
1.	Brett Salisbury	1993	372.9
2.	,	1996	338.8
3.		2014	299.2
4.		2009	295.7
5.		1984	268.8
0.	La joonan		20010
	Most Yards Per Game ir	ı a Season - Te	am
1.		1993	379.9
2.		1996	364.2
3.		1984	307.1
4.		2014	300.4
5.		2009	296.8
	COMPLET	IONS	
	Most Completions in a Sing		ividual
1.	Jarrod DeGeorgia vs. Drak		56
2.	Brett Salisbury vs. Southwe	st State - 1993	40
3.	Zach Osborn vs. Augustana		39
4.	Brett Salisbury vs. Minnesc		
5.	Jaime Jones vs. Moorhead S		35
5.	Troy Mott vs. Nebraska-Kea		35
6.	Silas Fluellen vs. Southwest		
6.	Silas Fluellen vs. Minnesot	a State - 2008	34
8.	Jarrod DeGeorgia vs. South	west State - 1996	32
9.	Zach Osborn vs. MSU Moo		31
9.	Silas Fluellen vs. Concordi		
	Most Completions in a Si	ngle Game - T	eam
1.		1996	56
2.	vs. Southwest State	1993	44
3.	vs. Augustana	2014	39
4.	vs. Minnesota Duluth	1993	36
5.	vs. Moorhead State	1997	35
1	Most Completions in a Sing	le Season - Ind	lividual
1.	Jarrod DeGeorgia	1996	286
2.		1993	276
3.	Zach Osborn	2014	260
4.	Silas Fluellen	2009	237
5.	Troy Mott	1991	233
			_
	Most Completions in a Si	-	
1.		1996	
2.		1993	284
3.		2014	262
4.		2009	255
5.		1991	237
	Most Completions in a C		
1.		2006-09	780
2.		2013-17	756
3.	5 5	1996-99	578
4.		1991-92	437
5.	Jarrod DeGeorgia	1995-96	428
1			
1			
1			
1			

PASSING ATTEMPTS Most Pass Attempts in a Single Game - Individual

1110	st Pass Attempts in a	Single Guine - II	
1.	Jarrod DeGeorgia vs. I	Drake - 1996	76
2.	Zach Osborn vs. Augu	stana - 2014	59
3.	Troy Mott vs. Nebraska	Troy Mott vs. Nebraska-Kearney - 1991	
4.	Silas Fluellen vs. Minn	Silas Fluellen vs. Minnesota State - 2008	
5.	Troy Mott vs. Iowa Wes	sleyan - 1991	55
6.	Jaime Jones vs. Moorhe	ead State - 1997	54
7.	Zach Ösborn vs. MSU	Moorhead - 2014	52
7.	Troy Mott vs. Fort Hays	s State - 1991	52
8.	Zach Osborn vs. Uppe	r Iowa - 2014	51
8.	Zach Osborn @ Winor		51
8.	Silas Fluellen vs. Minn		51
8.	Jaime Jones vs. Moorhe	ead State -1999	51
8.	Brett Salisbury vs. Sou	thwest State -1993	51
	-		
M	ost Passing Attempts	in a Single Gam	e - Team
1.	vs. Drake	1996	77
2.	vs.Neb-Kearney	1994	67
3.	vs. Fort Hays State	1984	61
4.	vs. Augustana	2014	59
5.	vs. Chadron State	1985	58
	voi onaaron otato	1000	00
	voi onaaron otato	1000	00
Mos	st Pass Attempts in a s		
Mo s 1.			
	st Pass Attempts in a S	Single Season - I	ndividual
1.	st Pass Attempts in a S Ed Jochum	Single Season - In 1984	ndividual 449
1. 2.	st Pass Attempts in a S Ed Jochum Zach Osborn	Single Season - I 1984 2014	ndividual 449 446
1. 2. 3.	st Pass Attempts in a S Ed Jochum Zach Osborn Jarrod DeGeorgia	Single Season - I 1984 2014 1996	ndividual 449 446 420
1. 2. 3. 4.	st Pass Attempts in a S Ed Jochum Zach Osborn Jarrod DeGeorgia Troy Mott	Single Season - In 1984 2014 1996 1991	ndividual 449 446 420 406
1. 2. 3. 4. 5.	st Pass Attempts in a S Ed Jochum Zach Osborn Jarrod DeGeorgia Troy Mott Zach Osborn	Single Season - In 1984 2014 1996 1991 2016	ndividual 449 446 420 406 405
1. 2. 3. 4. 5. 6.	st Pass Attempts in a S Ed Jochum Zach Osborn Jarrod DeGeorgia Troy Mott Zach Osborn Jaime Jones	Single Season - In 1984 2014 1996 1991 2016 1999	ndividual 449 446 420 406 405 397
1. 2. 3. 4. 5. 6. 7.	st Pass Attempts in a S Ed Jochum Zach Osborn Jarrod DeGeorgia Troy Mott Zach Osborn Jaime Jones Brett Salisbury	Single Season - In 1984 2014 1996 1991 2016 1999 1993	ndividual 449 446 420 406 405 397 395
1. 2. 3. 4. 5. 6. 7. 8.	st Pass Attempts in a S Ed Jochum Zach Osborn Jarrod DeGeorgia Troy Mott Zach Osborn Jaime Jones Brett Salisbury Jaime Jones	Single Season - In 1984 2014 1996 1991 2016 1999 1993 1997	ndividual 449 446 420 406 405 397 395 392
1. 2. 3. 4. 5. 6. 7. 8. 9. 10.	st Pass Attempts in a S Ed Jochum Zach Osborn Jarrod DeGeorgia Troy Mott Zach Osborn Jaime Jones Brett Salisbury Jaime Jones Silas Fluellen Silas Fluellen	Single Season - I 1984 2014 1996 1991 2016 1999 1993 1997 2009 2007	ndividual 449 446 420 406 405 397 395 392 390 381
1. 2. 3. 4. 5. 6. 7. 8. 9. 10.	st Pass Attempts in a S Ed Jochum Zach Osborn Jarrod DeGeorgia Troy Mott Zach Osborn Jaime Jones Brett Salisbury Jaime Jones Silas Fluellen Silas Fluellen	Single Season - I 1984 2014 1996 1991 2016 1999 1993 1997 2009 2007 in a Career - Ind	ndividual 449 446 420 406 405 397 395 392 390 381 lividual
1. 2. 3. 4. 5. 6. 7. 8. 9. 10. M	st Pass Attempts in a S Ed Jochum Zach Osborn Jarrod DeGeorgia Troy Mott Zach Osborn Jaime Jones Brett Salisbury Jaime Jones Silas Fluellen Silas Fluellen Silas Fluellen	Single Season - In 1984 2014 1996 1991 2016 1999 1993 1997 2009 2007 in a Career - Ind 2013-17	ndividual 449 446 420 406 405 397 395 392 390 381 lividual 1,383
1. 2. 3. 4. 5. 6. 7. 8. 9. 10. M 1. 2.	st Pass Attempts in a S Ed Jochum Zach Osborn Jarrod DeGeorgia Troy Mott Zach Osborn Jaime Jones Brett Salisbury Jaime Jones Silas Fluellen Silas Fluellen Sost Passing Attempts Zach Osborn Silas Fluellen	Single Season - In 1984 2014 1996 1991 2016 1999 1993 1997 2009 2007 in a Career - Ind 2013-17 2006-09	ndividual 449 446 420 406 405 397 395 392 390 381 lividual 1,383 1,358
1. 2. 3. 4. 5. 6. 7. 8. 9. 10. M 1. 2. 3.	st Pass Attempts in a S Ed Jochum Zach Osborn Jarrod DeGeorgia Troy Mott Zach Osborn Jaime Jones Brett Salisbury Jaime Jones Silas Fluellen Silas Fluellen Silas Fluellen Silas Fluellen Silas Fluellen Jaime Jones	Single Season - In 1984 2014 1996 1991 2016 1999 1993 1997 2009 2007 in a Career - Ind 2013-17 2006-09 1996-99	ndividual 449 446 420 406 405 397 395 392 390 381 lividual 1,383 1,358 1,132
1. 2. 3. 4. 5. 6. 7. 8. 9. 10. M 1. 2. 3. 4.	st Pass Attempts in a S Ed Jochum Zach Osborn Jarrod DeGeorgia Troy Mott Zach Osborn Jaime Jones Brett Salisbury Jaime Jones Silas Fluellen Silas Fluellen Silas Fluellen Silas Fluellen Jaime Jones Ed Jochum	Single Season - In 1984 2014 1996 1991 2016 1999 1993 1997 2009 2007 in a Career - Ind 2013-17 2006-09 1996-99 1982-85	ndividual 449 446 420 406 405 397 395 392 390 381 lividual 1,383 1,358 1,132 949
1. 2. 3. 4. 5. 6. 7. 8. 9. 10. M 1. 2. 3.	st Pass Attempts in a S Ed Jochum Zach Osborn Jarrod DeGeorgia Troy Mott Zach Osborn Jaime Jones Brett Salisbury Jaime Jones Silas Fluellen Silas Fluellen Silas Fluellen Silas Fluellen Silas Fluellen Jaime Jones	Single Season - In 1984 2014 1996 1991 2016 1999 1993 1997 2009 2007 in a Career - Ind 2013-17 2006-09 1996-99	ndividual 449 446 420 406 405 397 395 392 390 381 lividual 1,383 1,358 1,132



Quarterback Brett Salisbury (1993)



10.

Jaime Jones

WILDCAT RECORD BOOK

1. 2. 3. 3. 5. 6.

1. 2. 3. 4. 5. 6. 7. 8. 9. 9.




TTTON DEDCENTRCE

COMPLETION PERCENTAGE			
Be	st Completion Percentage	in a Single Seaso	n - Individual
1.	Brett Salisbury	1993 (276-39	95) .699
2.	Jarrod DeGeorgia		.681
3.	Silas Fluellen	2009 (253-39	.649
4	Jarrod DeGeorgia		25) .631
5.	Evan Johnson		34) .628
	-		
	Best Completion Percenta		
1.	1993	(284-410)	.693
2.	1996	(315-482)	.654
3.	2009	(255-392)	.651
4.	2010	(187-301)	.621
5.	1995	(219-366)	.598
B	est Completion Percenta	an in a Caroor	- Individual
1.	Brett Salisbury		95) .699
2.	Jarrod DeGeorgia	1995-96 (428-6	
3.	Evan Johnson	2009-11 (216-3	
4.	Troy Mott	1991-92 (437-7	
5.	Silas Fluellen	2006-09 (796-13	
	толсирс	WN PASSES	
	Most TD Passes in a Si	•	
1.	Brett Salisbury vs. Sou		
2.	Zach Osborn vs. MSU		5
2.	Silas Fluellen vs. Wino		5
2.	Silas Fluellen vs. Wino		5
2.	Jarrod DeGeorgia vs. I	Bemidji State - 199	5 5
	Most TD Passes in a	Single Game -	Toam
1.	vs. Southwest State	1993	7
2.	vs. MSU Moorhead	2014	5
2.	vs. Winona State	2009	5
2.	vs. Winona State	2008	5
2.	vs. Bemidji State	1995	5
_	vs. Definiciji blate	1000	0
	Most TD Passes in a Si	ngle Season - Ir	dividual
1.	Brett Salisbury	1993	29
2.	Silas Fluellen	2009	26
3.	Zach Osborn	2016	25
3.	Zach Osborn	2014	25
5.	Ed Jochum	1984	24
6.	Silas Fluellen	2007	21
7.	Jarrod DeGeorgia	1996	19
8.	Zach Osborn	2013	18
9.	Troy Mott	1991	17
10.	Silas Fluellen	2008	16
1 10	Toime Tenes	1000	16

1999

16

Most TD Passes in a Single Season - Team		
(10 games)	1993	30
(11 games)	2016	26
(11 games)	2014	25
(10 games)	2009	25
(11 games)	1984	24
(12 games)	2007	21
Most TD Passes in	a Career - Indiv	ridual
Zach Osborn	2013-17	86
Silas Fluellen	2006-09	76
Ed Jochum	1982-85	44
Brett Edwards	2001-04	43
Jaime Jones	1996-99	40
Jarrod DeGeorgia	1995-96	31
Brett Salisbury	1993	29
Dean deBuhr	1962-65	27
Troy Mott	1991-92	25
Kelly Neustrom	1978-81	25



Quarterback Jarrod DeGeorgia (1996)





3

3

3

3

3

RECEPTIONS

Most Receptions in a	Single Game -	Individual
----------------------	---------------	------------

 Kevin Swayne vs. Drake, 1996 Byron Chamberlain vs. Bemidji State, 1994 Shon King vs. Moorhead State, 1997 	21 16 15	
3. Byron Chamberlain vs. Southwest State, 1993	15	
5. Layne Sullivan vs. Minnesota Duluth, 2017	14	
5. Cole McDaniel vs. MSU Moorhead, 2014	14	
5. Andy Follett vs. Minnesota Duluth, 1996	14	
5. Lee Harper vs. Nebraska-Kearney, 1994	14	
9. Shon King vs. Northern State, 1997	13	
9. Andy Follett vs. Southwest State, 1996	13	
9. Byron Chamberlain vs. Winona State, 1994	13	
9. Jerry Garrett vs. Nebraska-Kearney, 1994	13	

Most Receptions in a Single Season - Individual

1.	Andy Follett	1996	86
2.	Byron Chamberlain	1994	83
2.	Jerry Garrett	1994	83
4.	Damon Thomas	1993	81
5.	Logan Masters	2008	80
6.	Kevin Swayne	1996	79
7.	Byron Chamberlain	1993	78
8.	Frederick Bruno	2009	77
9.	Marlon Goolsby	1991	75
10.	Cole McDaniel	2014	72

Most Receptions in a Career - Individual

1.	Logan Masters	2006-09	251
2.	Frederick Bruno	2007-10	191
3.	Byron Chamberlain	1993-94	161
4.	Tavaris Johnson	1998-01	153
5.	Kevin Paulsen	2009-12	152
5.	Damon Thomas	1992-93	152
7.	Andy Follett	1994-97	146
8.	Jerry Garrett	1993-94	145
9.	Kevin Swayne	1995-96	144
10.	Josh Hopwood	2001-04	138

RECEIVING YARDS

Most Receiving Yards in a Single Game - Individual

2. Kevin Swayne vs. Drake - 1996 236 3. Byron Chamberlain vs. Bemidji State - 1994 231 4. Shon King vs. Northern State - 1997 221 5. Kevin Swayne vs. Nebraska-Omaha - 1995 217 6. Byron Chamberlain vs. Nebraska-Omaha - 1993 210 7. Tavaris Johnson vs. Nebraska-Omaha - 1993 210 7. Tavaris Johnson vs. Southwest State - 2000 207 8. Cole McDaniel vs. MSU Moorhead - 2014 205 9. Logan Masters vs. Bemidji State - 2007 203 10. Adam Stark vs. Augustana - 2014 199 Most Receiving Yards in a Single Season - Individual 1. Kevin Swayne 1996 1,273 2. Logan Masters 2008 1,179 3. Shon King 1997 1,166 4. Frederick Bruno 2009 1,163 5. Damon Thomas 1993 1,162 6. Tavaris Johnson 2001 1,159 7. Logan Masters 2007 1,097
4. Shon King vs. Northern State - 1997 221 5. Kevin Swayne vs. Nebraska-Omaha - 1995 217 6. Byron Chamberlain vs. Nebraska-Omaha - 1993 210 7. Tavaris Johnson vs. Southwest State - 2000 207 8. Cole McDaniel vs. MSU Moorhead - 2014 205 9. Logan Masters vs. Bemidji State - 2007 203 10. Adam Stark vs. Augustana - 2014 199 Most Receiving Yards in a Single Season - Individual 1. Kevin Swayne 1996 1,273 2. Logan Masters 2008 1,179 3. Shon King 1997 1,166 4. Frederick Bruno 2009 1,163 5. Damon Thomas 1993 1,162 6. Tavaris Johnson 2001 1,159
4. Shon King vs. Northern State - 1997 221 5. Kevin Swayne vs. Nebraska-Omaha - 1995 217 6. Byron Chamberlain vs. Nebraska-Omaha - 1993 210 7. Tavaris Johnson vs. Southwest State - 2000 207 8. Cole McDaniel vs. MSU Moorhead - 2014 205 9. Logan Masters vs. Bemidji State - 2007 203 10. Adam Stark vs. Augustana - 2014 199 Most Receiving Yards in a Single Season - Individual 1. Kevin Swayne 1996 1,273 2. Logan Masters 2008 1,179 3. Shon King 1997 1,166 4. Frederick Bruno 2009 1,163 5. Damon Thomas 1993 1,162 6. Tavaris Johnson 2001 1,159
6. Byron Chamberlain vs. Nebraska-Omaha - 1993 210 7. Tavaris Johnson vs. Southwest State - 2000 207 8. Cole McDaniel vs. MSU Moorhead - 2014 205 9. Logan Masters vs. Bemidji State - 2007 203 10. Adam Stark vs. Augustana - 2014 199 Most Receiving Yards in a Single Season - Individual 1. Kevin Swayne 1996 1,273 2. Logan Masters 2008 1,179 3. Shon King 1997 1,166 4. Frederick Bruno 2009 1,163 5. Damon Thomas 1993 1,162 6. Tavaris Johnson 2001 1,159
7. Tavaris Johnson vs. Southwest State - 2000 207 8. Cole McDaniel vs. MSU Moorhead - 2014 205 9. Logan Masters vs. Bemidji State - 2007 203 10. Adam Stark vs. Augustana - 2014 199 Most Receiving Yards in a Single Season - Individual 1. Kevin Swayne 1996 1,273 2. Logan Masters 2008 1,179 3. Shon King 1997 1,166 4. Frederick Bruno 2009 1,163 5. Damon Thomas 1993 1,162 6. Tavaris Johnson 2001 1,159
8. Cole McDaniel vs. MSU Moorhead - 2014 205 9. Logan Masters vs. Bemidji State - 2007 203 10. Adam Stark vs. Augustana - 2014 199 Most Receiving Yards in a Single Season - Individual 1. Kevin Swayne 1996 1,273 2. Logan Masters 2008 1,179 3. Shon King 1997 1,166 4. Frederick Bruno 2009 1,163 5. Damon Thomas 1993 1,162 6. Tavaris Johnson 2001 1,159
9. Logan Masters vs. Bemidji State - 2007 203 10. Adam Stark vs. Augustana - 2014 199 Most Receiving Yards in a Single Season - Individual 1. Kevin Swayne 1996 1,273 2. Logan Masters 2008 1,179 3. Shon King 1997 1,166 4. Frederick Bruno 2009 1,163 5. Damon Thomas 1993 1,162 6. Tavaris Johnson 2001 1,159
10. Adam Stark vs. Augustana - 2014 199 Most Receiving Yards in a Single Season - Individual 1. 1. Kevin Swayne 1996 1,273 2. Logan Masters 2008 1,179 3. Shon King 1997 1,166 4. Frederick Bruno 2009 1,163 5. Damon Thomas 1993 1,162 6. Tavaris Johnson 2001 1,159
Most Receiving Yards in a Single Season - Individual 1. Kevin Swayne 1996 1,273 2. Logan Masters 2008 1,179 3. Shon King 1997 1,166 4. Frederick Bruno 2009 1,163 5. Damon Thomas 1993 1,162 6. Tavaris Johnson 2001 1,159
I. Kevin Swayne 1996 1,273 2. Logan Masters 2008 1,179 3. Shon King 1997 1,166 4. Frederick Bruno 2009 1,163 5. Damon Thomas 1993 1,162 6. Tavaris Johnson 2001 1,159
I. Kevin Swayne 1996 1,273 2. Logan Masters 2008 1,179 3. Shon King 1997 1,166 4. Frederick Bruno 2009 1,163 5. Damon Thomas 1993 1,162 6. Tavaris Johnson 2001 1,159
I. Kevin Swayne 1996 1,273 2. Logan Masters 2008 1,179 3. Shon King 1997 1,166 4. Frederick Bruno 2009 1,163 5. Damon Thomas 1993 1,162 6. Tavaris Johnson 2001 1,159
3. Shon King 1997 1,166 4. Frederick Bruno 2009 1,163 5. Damon Thomas 1993 1,162 6. Tavaris Johnson 2001 1,159
4. Frederick Bruno 2009 1,163 5. Damon Thomas 1993 1,162 6. Tavaris Johnson 2001 1,159
5. Damon Thomas 1993 1,162 6. Tavaris Johnson 2001 1,159
6. Tavaris Johnson 2001 1,159
7. Logan Masters 2007 1,097
8. Byron Chamberlain 1993 1,015
9. Nate Rogers 2018 1,007 10. Taurean Grady 2021 976
10. Taurean Grady 2021 976

Most Receiving Yards in a Career - Individual

1.	Logan Masters	2006-09	3,780
2.	Frederick Bruno	2007-10	2,623
3.	Tavaris Johnson	1998-01	2,464
4.	Nate Rogers	2013-18	2,456
5.	Adam Stark	2011-14	2,215
6.	Kevin Swayne	1995-96	2,091
7.	Maurice Mintken	1973-76	2,089
8.	Damon Thomas	1992-93	1,983
9.	Byron Chamberlain	1993-94	1,941
10.	Kevin Paulsen	2009-12	1,845

TOUCHDOWN RECEPTIONS

Most TD Receptions in a Single Game - Individual

- 1. Nate Rogers vs. Winona State 2018 1. Cole McDaniel vs. MSU Moorhead - 2014
- 1. Tavaris Johnson vs. Minnesota-Morris 1999
- 1. Shon King vs. Nebraska-Kearney 1997
- 1. Lamart Cooper vs. Bemidji State 1995
- 1. Byron Chamberlain vs. Southwest State 1993
- 3 3
- 1. Jeff Ingrum vs. Moissouri Western 1980

Most TD Receptions in a Single Season - Individual

1.	Nate Rogers	2017	12
1.	Nate Rogers	2016	12
1.	Damon Thomas	1993	12
4.	Nate Rogers	2018	11
5.	Tavaris Johnson	2001	10
5.	Jim Strahan	1948	10
7.	Frederick Bruno	2009	9
7.	Shon King	1997	9
7.	Jerry Garrett	1994	9
7.	Jeff Ingrum	1980	9
7.	Jim Strahan	1949	9

Most TD Receptions in a Career - Individual

Theorem and the second se		
Nate Rogers	2013-18	38
Jim Strahan	1947-49	27
Logan Masters	2006-09	24
Frederick Bruno	2007-10	22
Maurice Mintken	1973-76	21
Tavaris Johnson	1998-01	17
Adam Stark	2011-14	16
Jerry Garrett	1993-94	16
Mitch Montgomery	2007-11	15
Damon Thomas	1992-93	15
Ed Blackburn	1978-81	15



Wide receiver Logan Masters (2006-09)

1. 1. 3.

4. 5.

6. 7. 7. 8. 8. 8.





TOTAL OFFENSE

TOTAL OFFENSE			
	Most Yards in a Singl	e Game - Indiv	
	rrod DeGeorgia vs. Drake -		594
	ach Osborn vs. Augustana -		547
3. Eo	Ed Jochum vs. Missouri Western - 1984		531
	las Fluellen vs. Concordia, S		513
	5. Silas Fluellen vs. Winona State - 2007		502
	las Fluellen vs. Winona Stat		498
7. Bi	ett Salisbury vs. Nebraska-	Omaha - 1993	491
8. Si	las Fluellen vs. Southwest M	linn. State - 2009	489
9. Brett Salisbury vs. Morningside - 1993		481	
10. Zach Osborn vs. MSU Moorhead - 2014 472			
	Most Yards in a Sir	ngle Game - Tea	am
1.	vs. Iowa Wesleyan	1995	733
2.	vs. Nebraska-Ómaha	1994	726
3.	vs. Bemidji State	1994	714
4.	vs. MSU Moorhead	2014	694
5.	vs. Bemidji State	1995	678
	,		
	Most Yards in a Sin	gle Season - Te	am
1.	-	1993	5,815
2.		2014	5,169
3.		2008	4,954
4.		1994	4,952
5.		2007	4,915
			,
	Most Yards in a Single	a Saason - India	leubir
1.	Brett Salisbury	1993	3,732
2.	Silas Fluellen	2009	3,711
3.	Zach Osborn	2014	3,568
4.	Silas Fluellen	2008	3,420
5.	Jarrod DeGeorgia	1996	3,416
6.	Silas Fluellen	2007	3,152
7.	Zach Osborn	2016	3,076
8.	Ed Jochum	1984	2,939
9.	Troy Mott	1991	2,822
10.	Jaime Jones	1999	2,604
10.	Janne Jones	1000	4,004
Most Yards in a Career - Individual			
1.	Silas Fluellen	2006-09	11,996
1.	Zach Osborn	2013-17	10,569
3.	Jaime Jones	1996-99	6,718
4.	Brett Edwards	2001-04	6,306
5.	Ed Jochum	1982-85	5,676
6.	Troy Mott	1991-92	5,212
7.	Jarrod DeGeorgia	1995-96	5,189
8.	Rick Lade	1977-80	4,099
9.	Gale Lawton	1989-90	4,076
10.	Brett Salisbury	1993	3,732
		1000	0,101
	Best Average Yards in a	a Single Season	- Team
1.		1993	581.5
2.		1994	495.2
3.		1996	491.3
4.		1995	470.1
5.		2014	469.9
6.		2009	461.4
7.		1992	423.9
8.		1999	419.8
9.		2021	414.7
10.		2008	412.8

SCORING

	Most Points in a Single S		
1.			
	Elroy Brown	1999	110
2.	Herve Roussel	1984	96
3.	Nick Hope	2008	86
4.	Frederick Bruno	2009	84
4.	Travis Rhone	2007	84
4.	Marcus Bishop	1995	84
7.	Al Bahe	1949	79
8.	Anthony Watkins	2021	78
8.	Lamont Rainey	1993	78
10.	Burt Matthies	1963	75
10.	Max Martin	2011	75
	Most Points in a Sing	le Game - Team	
1.	vs. Mayville State	1993	91
2.	vs. Minnesota Morris	1999	70
3.	vs. Peru State	1970	69
4.	vs. Minnesota Crookston	2010	68
4.	vs. Iowa Wesleyan	1995	68
6.	vs. Spalding Academy	1914	67
7.	vs. Southwest State	1993	63
7.	vs. Walthill HS	1915	63
9.	vs. Yankton	1915	62
9. 9.	vs. Omaha		62
9.	vs. Omana	1919	64
	Most Points in a Sing	la Saasan Taam	
1.	MOSt FOILIS III a Silly	1993	448
2.		2008	364
2. 3.			354 358
-		2021	
4.		1994	352
5.		1999	348
M	lost Touchdowns in a Sing	la Saasan - Indi	ridual
1.	Elroy Brown	1999	18
2.	Frederick Bruno	2009	16
3.	Marcus Bishop	1995	14
4 .		2021	13
4 .	Anthony Watkins		
	Lamont Rainey	1993	13
4.	Al Bahe	1949	13
	Most Touchdowns in a (² ovoov Individu	- 1
1			
1.	Nate Rogers	2013-18	38
2.	Burt Matthies	1962-65	37
3.	Frederick Bruno	2007-10	36
3.	Lamont Rainey	1991-94	36
5.	Elroy Brown	1997-2000	33
6.	Zach Molacek	2002-06	31
7.	Jim Strahan	1947-49	27
8.	Logan Masters	2006-09	24
9.	Travis Rhone	2007-08	23
9.	Jerry Kilcoin	1962-65	23



	KICKING		
	Most PAT Conversions in a Single	Game - Individua	1
1.	Andy Parr (11/12) 1993		
2.	Nate Hale (10/10) 1999		
3.	Nick Bell (9/9) 2010		
3.	Dan Ernst (9/10) 1970		
5.	Max Martin (7/7) 2012		
5.	Max Martin (7/7) 2011		
5.	Nick Hope (7/7) 2008		
5.	Chad Miller (7/8) 1995		
5.	Andy Parr (7/7) 1992		
5.	Pat Maxwell (7/9) 1981		
5.	Elmer Mahler (7/9) 1958		
0.		1	
	Most PAT Conversions in a Single	Season - Individu	al
1.	Andy Parr (47/53) 1993		
2.	Alex Powders (44/45) 2021		
2.	Nick Hope (44/46) 2008		
4.	Nick Hope (40/43) 2009		
4.	Nick Hope (40/43) 2007		
6.	Nate Hale (39/41) 1999		
6.	Max Martin (39/40) 2011		
8.	Max Martin (36/36) 2012		
9.	Andy Parr (34/35) 1992		
10.			
10.		02	
	Most PAT Conversions in a Car	reer - Individual	
1.	Nick Hope (134/143) 2006		
2.	Ethan Knudson (112/124) 2016		
3.	Nate Hale (88/99) 1999		
4.	Andy Parr (81/88) 1992		
5.	Max Martin (75/76) 2010		
	Most Consecutive PAT's in a Ca	reer - Individual	
1.	Max Martin 2011	-12 67	
2.	Nick Hope 2008	-09 53	
3.	Dan Ernst 1969	-70 36	
4.	Andy Parr 1992	-93 34	
	Most Field Goals in a Single Ga		
1.	Herve Roussel vs. Chadron St		
_	(46, 47, 47, 37, 46		
2.	Ethan Knudson vs Northern St.		
-	(21, 36, 37, 42)		
3.	Ethan Knudson vs. Augustana -	2017 3	
2	(26, 33, 22)	11 0	
3.	Max Martin vs. Upper Iowa - 20 (34, 25, 22)	11 3	
3.	Blain Branscum vs. Morningside	e-1991 3	
0.	(38, 46, 42)	6-1001 0	
3.	Blain Branscum vs Bemidji State	e - 1990 3	
0.	(37, 30, 28)	0 1000 0	
3.	Blain Branscum at Evangel - 198	39 3	
	(25, 25, 31)	-	
3.	Herve Roussel at Missouri Sout	hern - 1984 3	
	(37, 50, 28)		
3.	Herve Roussel at Emporia State	e - 1984 3	
	(23, 42, 33)		

			<u> </u>
	Most Field Goals in a Sing	le Season - Indi	vidual
1.	Herve Roussel	1984	22
2.	Nick Hope	2008	14
3.	Ethan Knudson	2017	13
4.	Ethan Knudson	2019	12
4.	Max Martin	2012	12
6.	Max Martin	2011	11
6.	Nick Hope	2009	11
6.	Blain Branscum	1990	11
	Most Field Goals in a (Career - Individ	ual
1.	Ethan Knudson (38/49)	2016-19	38
2.	Nick Hope (36/50)	2006-09	36
2.	Blain Branscum (26/43)	1989-91	26
2.	Herve Roussel (26/43)	1984-85	26
5.	Max Martin (23/37)	2010-12	23
		~	
,	Longest Field Goal in a		
1.	Herve Roussel vs. Mo. So		50
1.	Nick Hope vs. Minnesota		50
3.	Max Martin vs. Augustan		49
3.	Tyler Basch vs. Sioux Fall		49
5.	Blain Branscum at Chadr		48
6.	Herve Roussel vs. Chadr		47
6.	Herve Roussel vs. Chadr		47
8.	Herve Roussel vs. Chadr		46
8. 8.	Herve Roussel vs. Chadr Blain Branscum vs. Morn		46 46
0.	Diani Dianscuitt vs. Worth	iligside - 1001	40
M	ost Points (Kicking) in a Si	ngle Season - In	dividual
1.	Herve Roussel	1984	96
2.	Nick Hope	2008	86
3.	Nick Hope	2009	76
4.	Max Martin	2011	75
5.	Alex Powders	2021	74
6.	Max Martin	2012	72
7.	Ethan Knudson	2017	68
8.	Ethan Knudson	2019	64
9.	Andy Parr	1993	59
10.	Ethan Knudson	2016	58
10.	Nick Hope	2007	58
10.	Andy Parr	1992	58
	Most Points (Kicking) in	a Career - Indiv	idual
1.	Nick Hope	2006-09	245
2.	Ethan Knudson	2016-19	226
3.	Max Martin	2010-12	147
4.	Blain Branscum	1989-91	133
5.	Herve Roussel	1984-85	129
		-	



Kicker Nick Hope (2006-09)





PUNTING

	PUNT		
	Most Punts in a Single		al
1.	Mike Green vs. Kearney	7 State, 1976	15
1.	Pat Maxwell at Missouri	Southern, 1980	15
3.	Pat Maxwell at Kearney		13
3.	Kevin Mohlberg at Miss		13
3.	Pat Wordekemper vs. En	mporia State, 1988	13
	Most Punts in a Sing	gle Game - Team	
1.	vs. Kearney State	1976	15
1.	vs. Missouri Southern	1980	15
3.	at Kearney State	1981	13
3.	at Missouri Western	1977	13
3.	vs. Emporia State	1988	13
	Most Punts in a Single	e Game - Combine	d
1.	at Missouri Western	1977	26
2.	vs. Kearney State	1976	25
3.	at Kearney State	1981	22
3.	at Missouri Southern	1980	22
3.	at Fort Hays State	1984	22
3.	vs.Washburn	1978	22
3.	at Dakota State	1977	22
	Most Punts in a Sing	gle Season - Team	
1.		1986	97
2.		1982	90
3.		1988	85
3.		1977	85
3.		1976	85
6.		1990	79
6.		1979	79
	Most Punts in a Single	Season - Individu	al
1.	Darin Blackburn	1986	86
2.	Mike Green	1976	85
3.	Pat Wordekemper	1988	82
4.	Pat Maxwell	1981	79
5.	Pat Maxwell	1979	78
6.	Josh Armon	2004	74
7.	Colton Hough	2015	73
8.	Brian Johnson	1998	72
8.	Tim Thomas	1977	72
10.	Cody Netusil	2017	70
	Most Punts in a Ca	reer - Individual	
1.	Most Punts in a Ca Pat Maxwell	reer - Individual 1978-81	288
1. 2.	Pat Maxwell		288 189
	Pat Maxwell Randy Weich	1978-81	
2. 3.	Pat Maxwell Randy Weich Cody Netusil	1978-81 2009-12 2014-18	189 179
2. 3. 3.	Pat Maxwell Randy Weich Cody Netusil Darin Blackburn	1978-81 2009-12 2014-18 1984-86	189 179 179
2. 3. 3. 5.	Pat Maxwell Randy Weich Cody Netusil Darin Blackburn Kurtis Hoefling	1978-81 2009-12 2014-18 1984-86 2005-07	189 179 179 142
2. 3. 3. 5. 6.	Pat Maxwell Randy Weich Cody Netusil Darin Blackburn Kurtis Hoefling Mike Green	1978-81 2009-12 2014-18 1984-86 2005-07 1975-76	189 179 179 142 141
2. 3. 3. 5. 6. 7.	Pat Maxwell Randy Weich Cody Netusil Darin Blackburn Kurtis Hoefling Mike Green Brad Fitzke	1978-81 2009-12 2014-18 1984-86 2005-07 1975-76 1994-97	189 179 179 142 141 140
2. 3. 5. 6. 7. 8.	Pat Maxwell Randy Weich Cody Netusil Darin Blackburn Kurtis Hoefling Mike Green Brad Fitzke Dean Ott	1978-81 2009-12 2014-18 1984-86 2005-07 1975-76 1994-97 1972-74	189 179 179 142 141 140 133
2. 3. 3. 5. 6. 7.	Pat Maxwell Randy Weich Cody Netusil Darin Blackburn Kurtis Hoefling Mike Green Brad Fitzke	1978-81 2009-12 2014-18 1984-86 2005-07 1975-76 1994-97	189 179 179 142 141 140
2. 3. 5. 6. 7. 8. 9. 10.	Pat Maxwell Randy Weich Cody Netusil Darin Blackburn Kurtis Hoefling Mike Green Brad Fitzke Dean Ott Colton Hough Pat Wordekemper	1978-81 2009-12 2014-18 1984-86 2005-07 1975-76 1994-97 1972-74 2014-15 1987-88	189 179 142 141 140 133 130 127
2. 3. 5. 6. 7. 8. 9. 10.	Pat Maxwell Randy Weich Cody Netusil Darin Blackburn Kurtis Hoefling Mike Green Brad Fitzke Dean Ott Colton Hough Pat Wordekemper	1978-81 2009-12 2014-18 1984-86 2005-07 1975-76 1994-97 1972-74 2014-15 1987-88 mgle Game - Indiv	189 179 142 141 140 133 130 127 idual
2. 3. 5. 6. 7. 8. 9. 10.	Pat Maxwell Randy Weich Cody Netusil Darin Blackburn Kurtis Hoefling Mike Green Brad Fitzke Dean Ott Colton Hough Pat Wordekemper Best Average Punt in a Sin Brian Johnson vs. NW O	1978-81 2009-12 2014-18 1984-86 2005-07 1975-76 1994-97 1972-74 2014-15 1987-88 mgle Game - Indivention kla. St 1999	189 179 179 142 141 140 133 130 127 idual 55.6
2. 3. 5. 6. 7. 8. 9. 10. H 1. 2.	Pat Maxwell Randy Weich Cody Netusil Darin Blackburn Kurtis Hoefling Mike Green Brad Fitzke Dean Ott Colton Hough Pat Wordekemper Sest Average Punt in a Sin Brian Johnson vs. NW O Randy Weich vs. August	1978-81 2009-12 2014-18 1984-86 2005-07 1975-76 1994-97 1972-74 2014-15 1987-88 mgle Game - Indivention kla. St 1999 tana - 2012	189 179 179 142 141 140 133 130 127 idual 55.6 54.8
2. 3. 5. 6. 7. 8. 9. 10. H 1. 2. 3.	Pat Maxwell Randy Weich Cody Netusil Darin Blackburn Kurtis Hoefling Mike Green Brad Fitzke Dean Ott Colton Hough Pat Wordekemper Best Average Punt in a Sin Brian Johnson vs. NW O Randy Weich vs. August Alex Powders at Minot	1978-81 2009-12 2014-18 1984-86 2005-07 1975-76 1994-97 1972-74 2014-15 1987-88 mgle Game - Indiv kla. St 1999 tana - 2012 t State - 2021	189 179 142 141 140 133 130 127 idual 55.6 54.8 52.0
2. 3. 5. 6. 7. 8. 9. 10. H 1. 2. 3. 4.	Pat Maxwell Randy Weich Cody Netusil Darin Blackburn Kurtis Hoefling Mike Green Brad Fitzke Dean Ott Colton Hough Pat Wordekemper Sest Average Punt in a Sin Brian Johnson vs. NW O Randy Weich vs. August Alex Powders at Minor Randy Weich vs. University	1978-81 2009-12 2014-18 1984-86 2005-07 1975-76 1994-97 1972-74 2014-15 1987-88 mgle Game - Indiv kla. St 1999 tana - 2012 t State - 2021 sity of Mary - 2011	189 179 142 141 140 133 130 127 idual 55.6 54.8 52.0 51.5
2. 3. 5. 6. 7. 8. 9. 10. H 1. 2. 3.	Pat Maxwell Randy Weich Cody Netusil Darin Blackburn Kurtis Hoefling Mike Green Brad Fitzke Dean Ott Colton Hough Pat Wordekemper Best Average Punt in a Sin Brian Johnson vs. NW O Randy Weich vs. August Alex Powders at Minot	1978-81 2009-12 2014-18 1984-86 2005-07 1975-76 1994-97 1972-74 2014-15 1987-88 mgle Game - Indiv kla. St 1999 tana - 2012 t State - 2021 sity of Mary - 2011 tana - 2010	189 179 142 141 140 133 130 127 idual 55.6 54.8 52.0

	Best Average Punt in a		ndividual
1.	Randy Weich	2011	45.4
2.	Randy Weich	2012	44.8
3.	Randy Weich	2010	43.4
3.	Burt Matthies	1965	43.4
5.	Brian Johnson	1999	42.4
6.	Brian Johnson	1998	40.8
7.	Cody Netusil	2016	40.5
7.	Jacob Bell	2009	40.5
9.	Darin Blackburn	1984	40.2
10.	Colton Hough	2015	39.4
	Best Punt Average in		vidual
	(minimum 10)0 career punts)	
1.	Randy Weich	2009-12	43.91
2.	Brian Johnson	1998-99	41.48
3.	Cody Netusil	2014-18	39.30
4.	Colton Hough	2014-15	39.06
5.	Darin Blackburn	1984-86	38.74
	Longest Pu	nt - Individual	
1.	Randy Weich	2010	95 yds.
2.	Randy Weich	2012	85 yds.
3.	Burt Matthies	1965	83 yds.
4.	Mike Fox	1967	80 yds.
5.	Alex Powders	2021	79 yds.
6.	Kurtis Hoefling	2005	78 yds.
7.	Pat Wordekemper	1987	77 yds.
8.	Randy Weich	2011	76 yds.
8.	Jaime Jones	1997	76 yds.
10.	Pat Wordekemper	1988	76 yds.
	Most Punt Yards in a S		
1.	Darin Blackburn	1986	3314
2.	Pat Wordekemper	1988	3073
3.	Brian Johnson	1998	2938
4.	Pat Maxwell	1981	2890
5.	Mike Green	1976	2881
6.	Colton Hough	2015	2879
7.	Pat Maxwell	1979	2772
8.	Josh Armon	2004	2718
9.	Cody Netusil	2017	2702
10.	Jeff Pasold	1989	2698
Ť		e-Am	S L



Punter Randy Weich (2010-12)





	wost Kickoli Return la	ras in a Career - II	idividual
1.	Sonny Jones	1983-86	1,756
2.	Kevin Paulsen	2009-12	1,524
3.	Frederick Bruno	2007-10	1,437
4.	Chaka Smith	1997-99	1,147
5.	Lamart Cooper	1994-95	1,088
6.	Pat Maxwell	1978-80	1,035
7.	Aaron Wright	2017-19	877
8.	Tyler Chambers	2002-05	842
9.	Jonathon Parks	2014-15	724

PUNT	RET	URNS

	PUNT R	<u>ETURNS</u>	
M	lost Punt Returns in a S		vidual
1.	Mario Melvin vs. Conc		
2.	Anthony Shoemaker v		7
2.	Matt Hoffman vs. Misso		7
4.	Mario Melvin vs. Minn	. Crookston - 2011	6
4.	Josh Peterson vs. Bemi	dii State - 2010	6
4.	Jerry Garrett at Bemid		6
4.	Jerry Garrett vs. Peru		6
4.	Sean Francisco vs. SM		6
4.	Matt Hoffman vs. Kear		6
		,	
M	ost Punt Returns in a S	ingle Season - Indi	vidual
1.	Mario Melvin	2011	29
1.	Matt Hoffmann	1985	29
3.	Jerry Garrett	1993	26
4.	Nile Legania	2007	25
5.	Sean Francisco	1992	24
6.	Frederick Bruno	2009	23
6.	Josh Peterson	2005	23
6.	Tom Wingert	1983	23
9.	Tavaris Johnson	2001	22
9.	Pat Maxwell	1978	22
	Most Punt Returns in	a Career - Individ	ual
1.	Frederick Bruno	2007-10	54
2.	Josh Peterson	2004-06	53
3.	Doug Radtke	1967-70	49
4.	Matt Hoffmann	1984-85	47
5.	Pat Maxwell	1978-80	43
Mos	t Punt Return Yards in a	a Single Season - Ir	ıdividual
-			
1.	Jerry Garrett	1993	498
2.	Sean Francisco	1993 1992	498 287
2. 3.	Sean Francisco Matt Hoffmann	1993 1992 1985	498 287 287
2. 3. 4.	Sean Francisco Matt Hoffmann Jerry Garrett	1993 1992 1985 1994	498 287 287 240
2. 3. 4. 5.	Sean Francisco Matt Hoffmann Jerry Garrett Nile Legania	1993 1992 1985 1994 2007	498 287 287 240 231
2. 3. 4. 5. 6.	Sean Francisco Matt Hoffmann Jerry Garrett Nile Legania Chaka Smith	1993 1992 1985 1994 2007 1997	498 287 287 240 231 206
2. 3. 4. 5. 6. 7.	Sean Francisco Matt Hoffmann Jerry Garrett Nile Legania Chaka Smith Ton Wingert	1993 1992 1985 1994 2007 1997 1983	498 287 287 240 231 206 187
2. 3. 4. 5. 6. 7. 8.	Sean Francisco Matt Hoffmann Jerry Garrett Nile Legania Chaka Smith Ton Wingert Josh Peterson	1993 1992 1985 1994 2007 1997 1983 2005	498 287 240 231 206 187 178
2. 3. 4. 5. 6. 7. 8. 9.	Sean Francisco Matt Hoffmann Jerry Garrett Nile Legania Chaka Smith Ton Wingert Josh Peterson Pat Maxwell	1993 1992 1985 1994 2007 1997 1983 2005 1980	498 287 287 240 231 206 187 178 178
2. 3. 4. 5. 6. 7. 8.	Sean Francisco Matt Hoffmann Jerry Garrett Nile Legania Chaka Smith Ton Wingert Josh Peterson	1993 1992 1985 1994 2007 1997 1983 2005	498 287 240 231 206 187 178
2. 3. 4. 5. 6. 7. 8. 9. 10.	Sean Francisco Matt Hoffmann Jerry Garrett Nile Legania Chaka Smith Ton Wingert Josh Peterson Pat Maxwell Don Grubaugh	1993 1992 1985 1994 2007 1997 1983 2005 1980 1968	498 287 240 231 206 187 178 178 174 155
2. 3. 4. 5. 6. 7. 8. 9. 10.	Sean Francisco Matt Hoffmann Jerry Garrett Nile Legania Chaka Smith Ton Wingert Josh Peterson Pat Maxwell Don Grubaugh	1993 1992 1985 1994 2007 1997 1983 2005 1980 1968 in a Career - Indiv	498 287 240 231 206 187 178 174 155 ridual
2. 3. 4. 5. 6. 7. 8. 9. 10. N 1.	Sean Francisco Matt Hoffmann Jerry Garrett Nile Legania Chaka Smith Ton Wingert Josh Peterson Pat Maxwell Don Grubaugh Most Punt Return Yards Jerry Garrett	1993 1992 1985 1994 2007 1997 1983 2005 1980 1968 in a Career - Indiv 1993-94	498 287 287 240 231 206 187 178 174 155 ridual 738
2. 3. 4. 5. 6. 7. 8. 9. 10. N 1. 2.	Sean Francisco Matt Hoffmann Jerry Garrett Nile Legania Chaka Smith Ton Wingert Josh Peterson Pat Maxwell Don Grubaugh Most Punt Return Yards Jerry Garrett Josh Peterson	1993 1992 1985 1994 2007 1997 1983 2005 1980 1968 in a Career - Indiv 1993-94 2004-06	498 287 287 240 231 206 187 178 174 155 ridual 738 449
2. 3. 4. 5. 6. 7. 8. 9. 10. N 1. 2. 3.	Sean Francisco Matt Hoffmann Jerry Garrett Nile Legania Chaka Smith Ton Wingert Josh Peterson Pat Maxwell Don Grubaugh Most Punt Return Yards Jerry Garrett Josh Peterson Matt Hoffmann	1993 1992 1985 1994 2007 1997 1983 2005 1980 1968 in a Career - Indiv 1993-94 2004-06 1984-85	498 287 287 240 231 206 187 178 174 155 ridual 738 449 422
2. 3. 4. 5. 6. 7. 8. 9. 10. N 1. 2. 3. 4.	Sean Francisco Matt Hoffmann Jerry Garrett Nile Legania Chaka Smith Ton Wingert Josh Peterson Pat Maxwell Don Grubaugh Most Punt Return Yards Jerry Garrett Josh Peterson Matt Hoffmann Frederick Bruno	1993 1992 1985 1994 2007 1997 1983 2005 1980 1968 in a Career - Indiv 1993-94 2004-06 1984-85 2007-10	498 287 287 240 231 206 187 178 174 155 ridual 738 449 422 418
2. 3. 4. 5. 6. 7. 8. 9. 10. N 1. 2. 3. 4. 5.	Sean Francisco Matt Hoffmann Jerry Garrett Nile Legania Chaka Smith Ton Wingert Josh Peterson Pat Maxwell Don Grubaugh fost Punt Return Yards Jerry Garrett Josh Peterson Matt Hoffmann Frederick Bruno Sean Francisco	1993 1992 1985 1994 2007 1997 1983 2005 1980 1968 in a Career - Indiv 1993-94 2004-06 1984-85 2007-10 1991-92	498 287 287 240 231 206 187 178 174 155 ridual 738 449 422 418 403
2. 3. 4. 5. 6. 7. 8. 9. 10. N 1. 2. 3. 4.	Sean Francisco Matt Hoffmann Jerry Garrett Nile Legania Chaka Smith Ton Wingert Josh Peterson Pat Maxwell Don Grubaugh Most Punt Return Yards Jerry Garrett Josh Peterson Matt Hoffmann Frederick Bruno	1993 1992 1985 1994 2007 1997 1983 2005 1980 1968 in a Career - Indiv 1993-94 2004-06 1984-85 2007-10	498 287 287 240 231 206 187 178 174 155 ridual 738 449 422 418
2. 3. 4. 5. 6. 7. 8. 9. 10. N 1. 2. 3. 4. 5. 6.	Sean Francisco Matt Hoffmann Jerry Garrett Nile Legania Chaka Smith Ton Wingert Josh Peterson Pat Maxwell Don Grubaugh Most Punt Return Yards Jerry Garrett Josh Peterson Matt Hoffmann Frederick Bruno Sean Francisco Pat Maxwell	1993 1992 1985 1994 2007 1997 1983 2005 1980 1968 in a Career - Indiv 1993-94 2004-06 1984-85 2007-10 1991-92 1978-80	498 287 287 240 231 206 187 178 174 155 ridual 738 449 422 418 403 354
2. 3. 4. 5. 6. 7. 8. 9. 10. Mos	Sean Francisco Matt Hoffmann Jerry Garrett Nile Legania Chaka Smith Ton Wingert Josh Peterson Pat Maxwell Don Grubaugh Most Punt Return Yards Jerry Garrett Josh Peterson Matt Hoffmann Frederick Bruno Sean Francisco Pat Maxwell	1993 1992 1985 1994 2007 1997 1983 2005 1980 1968 in a Career - Indiv 1993-94 2004-06 1984-85 2007-10 1991-92 1978-80 a Single Game - In	498 287 287 240 231 206 187 178 174 155 ridual 738 449 422 418 403 354 dividual
2. 3. 4. 5. 6. 7. 8. 9. 10. N 1. 2. 3. 4. 5. 6. Mos 1.	Sean Francisco Matt Hoffmann Jerry Garrett Nile Legania Chaka Smith Ton Wingert Josh Peterson Pat Maxwell Don Grubaugh Most Punt Return Yards Jerry Garrett Josh Peterson Matt Hoffmann Frederick Bruno Sean Francisco Pat Maxwell t Punt Return Yards in Jerry Garrett vs. Bemio	1993 1992 1985 1994 2007 1997 1983 2005 1980 1968 • in a Career - Indiv 1993-94 2004-06 1984-85 2007-10 1991-92 1978-80 • a Single Game - In dji State - 1993	498 287 287 240 231 206 187 178 174 155 ridual 738 449 422 418 403 354 dividual 143
2. 3. 4. 5. 6. 7. 8. 9. 10. N 1. 2. 3. 4. 5. 6. Mos 1. 2.	Sean Francisco Matt Hoffmann Jerry Garrett Nile Legania Chaka Smith Ton Wingert Josh Peterson Pat Maxwell Don Grubaugh Most Punt Return Yards Jerry Garrett Josh Peterson Matt Hoffmann Frederick Bruno Sean Francisco Pat Maxwell t Punt Return Yards in Jerry Garrett vs. Bemid Lamort Cooper vs. Not	1993 1992 1985 1994 2007 1997 1983 2005 1980 1968 in a Career - Indiv 1993-94 2004-06 1984-85 2007-10 1991-92 1978-80 a Single Game - In dji State - 1993 rthern State - 1994	498 287 287 240 231 206 187 178 174 155 ridual 738 449 422 418 403 354 dividual 143 108
2. 3. 4. 5. 6. 7. 8. 9. 10. N 1. 2. 3. 4. 5. 6. Mos 1. 2. 3. 4. 5. 6. Mos	Sean Francisco Matt Hoffmann Jerry Garrett Nile Legania Chaka Smith Ton Wingert Josh Peterson Pat Maxwell Don Grubaugh Most Punt Return Yards Jerry Garrett Josh Peterson Matt Hoffmann Frederick Bruno Sean Francisco Pat Maxwell t Punt Return Yards in Jerry Garrett vs. Bemid Lamort Cooper vs. No: Sean Francisco vs. SM:	1993 1992 1985 1994 2007 1997 1983 2005 1980 1968 5 in a Career - Indiv 1993-94 2004-06 1984-85 2007-10 1991-92 1978-80 a Single Game - In dji State - 1993 rthern State - 1994 SU - 1992	498 287 287 240 231 206 187 178 174 155 ridual 738 449 422 418 403 354 dividual 143 108 92
2. 3. 4. 5. 6. 7. 8. 9. 10. N 1. 2. 3. 4. 5. 6. Mos 1. 2. 3. 4. 5. 6. 4. 5. 6. 7. 8. 9. 10. 10. 10. 10. 10. 10. 10. 10	Sean Francisco Matt Hoffmann Jerry Garrett Nile Legania Chaka Smith Ton Wingert Josh Peterson Pat Maxwell Don Grubaugh Most Punt Return Yards Jerry Garrett Josh Peterson Matt Hoffmann Frederick Bruno Sean Francisco Pat Maxwell t Punt Return Yards in Jerry Garrett vs. Bemid Lamort Cooper vs. No: Sean Francisco vs. SM: Jerry Garrett vs. Peru S	1993 1992 1985 1994 2007 1997 1983 2005 1980 1968 in a Career - Indiv 1993-94 2004-06 1984-85 2007-10 1991-92 1978-80 a Single Game - In dji State - 1993 rthern State - 1994 SU - 1992 State - 1993	498 287 287 240 231 206 187 178 174 155 ridual 738 449 422 418 403 354 dividual 143 108 92 85
2. 3. 4. 5. 6. 7. 8. 9. 10. N 1. 2. 3. 4. 5. 6. Mos 1. 2. 3. 4. 5. 6. 5. 6. 5. 5. 6. 5. 5. 6. 7. 8. 9. 10. 5. 6. 5. 5. 6. 7. 8. 9. 10. 5. 6. 7. 8. 9. 10. 5. 6. 7. 8. 9. 10. 5. 6. 7. 8. 9. 10. 5. 6. 7. 8. 9. 10. 5. 6. 7. 8. 9. 10. 5. 6. 7. 8. 9. 10. 5. 6. 7. 8. 9. 10. 5. 6. 7. 8. 9. 10. 5. 6. 7. 8. 7. 8. 9. 10. 5. 6. 7. 8. 7. 8. 7. 7. 7. 8. 7. 7. 7. 7. 7. 7. 7. 7. 7. 7	Sean Francisco Matt Hoffmann Jerry Garrett Nile Legania Chaka Smith Ton Wingert Josh Peterson Pat Maxwell Don Grubaugh Most Punt Return Yards Jerry Garrett Josh Peterson Matt Hoffmann Frederick Bruno Sean Francisco Pat Maxwell t Punt Return Yards in Jerry Garrett vs. Bemid Lamort Cooper vs. No: Sean Francisco vs. SM: Jerry Garrett vs. Peru S Jerry Garrett vs. Peru S Jerry Garrett vs. Marvi	1993 1992 1985 1994 2007 1997 1983 2005 1980 1968 in a Career - Indiv 1993-94 2004-06 1984-85 2007-10 1991-92 1978-80 a Single Game - In dji State - 1993 rthern State - 1994 SU - 1992 State - 1993 ille State - 1993	498 287 287 240 231 206 187 178 174 155 ridual 738 449 422 418 403 354 403 354 dividual 143 108 92 85 83
2. 3. 4. 5. 6. 7. 8. 9. 10. N 1. 2. 3. 4. 5. 6. Mos 1. 2. 3. 4. 5. 6. 4. 5. 6. 7. 8. 9. 10. 10. 10. 10. 10. 10. 10. 10	Sean Francisco Matt Hoffmann Jerry Garrett Nile Legania Chaka Smith Ton Wingert Josh Peterson Pat Maxwell Don Grubaugh Most Punt Return Yards Jerry Garrett Josh Peterson Matt Hoffmann Frederick Bruno Sean Francisco Pat Maxwell t Punt Return Yards in Jerry Garrett vs. Bemid Lamort Cooper vs. No: Sean Francisco vs. SM: Jerry Garrett vs. Peru S	1993 1992 1985 1994 2007 1997 1983 2005 1980 1968 in a Career - Indiv 1993-94 2004-06 1984-85 2007-10 1991-92 1978-80 a Single Game - In dji State - 1993 rthern State - 1994 SU - 1992 State - 1993 ille State - 1993	498 287 287 240 231 206 187 178 174 155 ridual 738 449 422 418 403 354 dividual 143 108 92 85
2. 3. 4. 5. 6. 7. 8. 9. 10. N 1. 2. 3. 4. 5. 6. Mos 1. 2. 3. 4. 5. 6. 5. 6. 5. 5. 6. 5. 5. 6. 7. 8. 9. 10. 5. 6. 5. 5. 6. 7. 8. 9. 10. 5. 6. 7. 8. 9. 10. 5. 6. 7. 8. 9. 10. 5. 6. 7. 8. 9. 10. 5. 6. 7. 8. 9. 10. 5. 6. 7. 8. 9. 10. 5. 6. 7. 8. 9. 10. 5. 6. 7. 8. 9. 10. 5. 6. 7. 8. 9. 10. 5. 6. 7. 8. 7. 8. 9. 10. 5. 6. 7. 8. 7. 8. 7. 7. 7. 8. 7. 7. 7. 7. 7. 7. 7. 7. 7. 7	Sean Francisco Matt Hoffmann Jerry Garrett Nile Legania Chaka Smith Ton Wingert Josh Peterson Pat Maxwell Don Grubaugh Most Punt Return Yards Jerry Garrett Josh Peterson Matt Hoffmann Frederick Bruno Sean Francisco Pat Maxwell t Punt Return Yards in Jerry Garrett vs. Bemid Lamort Cooper vs. No: Sean Francisco vs. SM: Jerry Garrett vs. Peru S Jerry Garrett vs. Peru S Jerry Garrett vs. Marvi	1993 1992 1985 1994 2007 1997 1983 2005 1980 1968 in a Career - Indiv 1993-94 2004-06 1984-85 2007-10 1991-92 1978-80 a Single Game - In dji State - 1993 rthern State - 1994 SU - 1992 State - 1993 ille State - 1993	498 287 287 240 231 206 187 178 174 155 ridual 738 449 422 418 403 354 403 354 dividual 143 108 92 85 83
2. 3. 4. 5. 6. 7. 8. 9. 10. N 1. 2. 3. 4. 5. 6. Mos 1. 2. 3. 4. 5. 6. 5. 6. 5. 5. 6. 5. 5. 6. 7. 8. 9. 10. 5. 6. 5. 5. 6. 7. 8. 9. 10. 5. 6. 7. 8. 9. 10. 5. 6. 7. 8. 9. 10. 5. 6. 7. 8. 9. 10. 5. 6. 7. 8. 9. 10. 5. 6. 7. 8. 9. 10. 5. 6. 7. 8. 9. 10. 5. 6. 7. 8. 9. 10. 5. 6. 7. 8. 9. 10. 5. 6. 7. 8. 7. 8. 9. 10. 5. 6. 7. 8. 7. 8. 7. 7. 7. 8. 7. 7. 7. 7. 7. 7. 7. 7. 7. 7	Sean Francisco Matt Hoffmann Jerry Garrett Nile Legania Chaka Smith Ton Wingert Josh Peterson Pat Maxwell Don Grubaugh Most Punt Return Yards Jerry Garrett Josh Peterson Matt Hoffmann Frederick Bruno Sean Francisco Pat Maxwell t Punt Return Yards in Jerry Garrett vs. Bemid Lamort Cooper vs. No: Sean Francisco vs. SM: Jerry Garrett vs. Peru S Jerry Garrett vs. Peru S Jerry Garrett vs. Marvi	1993 1992 1985 1994 2007 1997 1983 2005 1980 1968 in a Career - Indiv 1993-94 2004-06 1984-85 2007-10 1991-92 1978-80 a Single Game - In dji State - 1993 rthern State - 1994 SU - 1992 State - 1993 ille State - 1993	498 287 287 240 231 206 187 178 174 155 ridual 738 449 422 418 403 354 403 354 dividual 143 108 92 85 83
2. 3. 4. 5. 6. 7. 8. 9. 10. N 1. 2. 3. 4. 5. 6. Mos 1. 2. 3. 4. 5. 6. 5. 6. 5. 5. 6. 5. 5. 6. 7. 8. 9. 10. 5. 6. 5. 5. 6. 7. 8. 9. 10. 5. 6. 7. 8. 9. 10. 5. 6. 7. 8. 9. 10. 5. 6. 7. 8. 9. 10. 5. 6. 7. 8. 9. 10. 5. 6. 7. 8. 9. 10. 5. 6. 7. 8. 9. 10. 5. 6. 7. 8. 9. 10. 5. 6. 7. 8. 9. 10. 5. 6. 7. 8. 7. 8. 9. 10. 5. 6. 7. 8. 7. 8. 7. 7. 7. 8. 7. 7. 7. 7. 7. 7. 7. 7. 7. 7	Sean Francisco Matt Hoffmann Jerry Garrett Nile Legania Chaka Smith Ton Wingert Josh Peterson Pat Maxwell Don Grubaugh Most Punt Return Yards Jerry Garrett Josh Peterson Matt Hoffmann Frederick Bruno Sean Francisco Pat Maxwell t Punt Return Yards in Jerry Garrett vs. Bemid Lamort Cooper vs. No: Sean Francisco vs. SM: Jerry Garrett vs. Peru S Jerry Garrett vs. Peru S Jerry Garrett vs. Marvi	1993 1992 1985 1994 2007 1997 1983 2005 1980 1968 in a Career - Indiv 1993-94 2004-06 1984-85 2007-10 1991-92 1978-80 a Single Game - In dji State - 1993 rthern State - 1994 SU - 1992 State - 1993 ille State - 1993	498 287 287 240 231 206 187 178 174 155 ridual 738 449 422 418 403 354 403 354 dividual 143 108 92 85 83
2. 3. 4. 5. 6. 7. 8. 9. 10. N 1. 2. 3. 4. 5. 6. Mos 1. 2. 3. 4. 5. 6. 5. 6. 5. 5. 6. 5. 5. 6. 7. 8. 9. 10. 5. 6. 5. 5. 6. 7. 8. 9. 10. 5. 6. 7. 8. 9. 10. 5. 6. 7. 8. 9. 10. 5. 6. 7. 8. 9. 10. 5. 6. 7. 8. 9. 10. 5. 6. 7. 8. 9. 10. 5. 6. 7. 8. 9. 10. 5. 6. 7. 8. 9. 10. 5. 6. 7. 8. 9. 10. 5. 6. 7. 8. 7. 8. 9. 10. 5. 6. 7. 8. 7. 8. 7. 7. 7. 8. 7. 7. 7. 7. 7. 7. 7. 7. 7. 7	Sean Francisco Matt Hoffmann Jerry Garrett Nile Legania Chaka Smith Ton Wingert Josh Peterson Pat Maxwell Don Grubaugh Most Punt Return Yards Jerry Garrett Josh Peterson Matt Hoffmann Frederick Bruno Sean Francisco Pat Maxwell t Punt Return Yards in Jerry Garrett vs. Bemid Lamort Cooper vs. No: Sean Francisco vs. SM: Jerry Garrett vs. Peru S Jerry Garrett vs. Peru S Jerry Garrett vs. Marvi	1993 1992 1985 1994 2007 1997 1983 2005 1980 1968 in a Career - Indiv 1993-94 2004-06 1984-85 2007-10 1991-92 1978-80 a Single Game - In dji State - 1993 rthern State - 1994 SU - 1992 State - 1993 ille State - 1993	498 287 287 240 231 206 187 178 174 155 ridual 738 449 422 418 403 354 403 354 dividual 143 108 92 85 83



1.

2.

2.

4.

5.

5.

7.

8.

9.

1.

2.

3.



	INTERCEP	TION	<u>5</u>	
	Most Interceptions in a Sin	gle Gam	e - Indi	vidual
1.	Glenn Harris vs. Augusta		2017	3
1.	Cam Montgomery at Ben	nidji St.	2016	3
1.	Lamont Lewis vs. Hasting	S	1984	3
1.	Kevin Meyers vs. Northwe		1976	3
1.	Charles Wendt vs. SW Mi		1970	3
6.	Gerale Flye at Minneso			2
6.	Kevin Ransom vs. Mino		2021	2
6.	Adam Peterson vs. SW M			2
6.	Wilson Hooklin vs. Neb(1992	2
6.	Dennis Radtke vs. Minn. N		1966	2
6.	Jerry Luedtke vs. Peru Sta		1966	2
0.	Jerry Bucarke vs. reru bit	110	1000	4
	Most Interceptions in a S	Single Ga	mo - Te	am
1.	at Augustana	9-30-20		7
2.	vs. Hastings	9-15-198		6
2.	vs. Northwestern	10-30-19		6
3.	at Southwest Minn. State			
		10-15-20		5
3.	vs. Chadron State	11-9-199		5
3.	at Nebraska-Omaha	10-3-19		5
3.	vs. Peru State	10-15-19		5
3.	vs. Minnesota Morris	11-5-196	56	5
	Most Interceptions in a Sing		n - Indi	
1.	Glenn Harris	2017		8
1.	Steve Besch	1984		8
1.	Charlie Wendt	1970		8
4.	Terry Beair	1991		7
4.	Lamont Lewis	1984		7
4.	Elvis Harrell	1984		7
7.	Cam Montgomery	2016		6
7.	Wilson Hookfin	1992		6
7.	Mark Volf	1987		6
7.	Jerry Luedtke	1966		6
			_	
	Most Interceptions in a S		ason - To	
1.		1984		32
2.		2017		24
3.		1970		22
4.		1989		20
4.		1966		20
6.		2005		19
7.		2008		18
8.		2016		17
8.		2006		17
8.		1982		17
	Most Interceptions in a			
1.	Lamont Lewis	1983-86		15
1.	Charlie Wendt	1969-71		15
3.	Ken Kohlhoff	1980-83		12
3.	Steve Atamian	1977-80		12
3.	Ray Wagner	1974-77		12
6.	Wilson Hookfin	1992-93		11
6.	Mark Volf	1985-88		11
8.	Glenn Harris	2016-17		10
8.	Adam Peterson	2003-06		10
8.	Jeremy Neill	2001-04		10
8.	Terry Beair	1990-91		10
8.	Chuck Ross	1968-71		10

SACKS

	<u>04</u>		
	Most Sacks in a Sin	gle Season - Ind	ividual
1.	Pat Donohoe	1974	19
2.	Brad Ottis	1992	17
3.	Dave Carper	1977	14
3.	Brad Ottis	1993	14
3.	Troy Pribnow	2008	14
6.	Stan Lewis	1974	13
7.	Jacob Protzman	2019	12.5
7.	Randy Hupp	1984	12.5
9.	Troy Pribnow	2007	12
10.	Tim Hurley	1978	11
10.	Kevin McArdle	1981	11
10.	Jeff Lutt	1994	11
	(sack stats	started in 1977 s	eason)

Most Sacks in a Career - Individual Brad Ottis 1990-93 45 Tim Hurley 1977-79 30 1991-92,94-95 Jeff Lutt 30 Troy Pribnow 2006-08 29 27 Richard Daniel 2009-12 Pat Donohoe 1972-75* 27 Jacob Protzman 2015-19 24.5 Randy Hupp 1984-86 24 Keith Turner 1982-85 23 10. 21.5

Tyler Krueger 2005-08 *missing stats from 1972, 73

CAREER TACKLES LEADERS

	Most Tackles in a	Career - Individual	L
1.	Bob Sterba	1986, 1988-91	424
2.	Steve Besch	1981-84	390
3.	Luke Hoffman	2005-08	385
4.	Jerry Kleidosty	1990-92	352
5.	Jon Adkisson	1992-95	350
5.	Tony Shaw	1982-85	350
7.	Jeremy Neill	2001-04	326
8.	Antonio Jackson	1998-01	323
8.	Jesse Wavrunek	1995-98	323
10.	Austan Pomajzl	2010-13	317

SEASON TACKLES LEADERS

Most Tackles in a Season - Individual Tony Shaw 174 1985 Kevin McArdle 1983 152 Duane Carlson 1977 146

4.	Steve Besch	1984	142
5.	Tony Shaw	1984	141
6.	Steve Besch	1983	138
7.	Jon Adkisson	1995	134
8.	Bob Sterba	1990	131
9.	Ron Gilbert	1981	128
10.	Ryan Reeves	2008	125



98 Yards

97 Yards

97 Yards

95 Yards

95 Yards 90 Yards

89 Yards

89 Yards

89 Yards

85 Yards 85 Yards

85 Yards



LONGEST PLAYS IN WAYNE STATE HISTORY

<u>Rushing</u>

1. Elroy Brown vs. Winona State - 1999	96 Yards
2. Lamont Rainey vs. Nebraska-Omaha - 1994	90 Yards
3. Devin Merkuris vs. Upper Iowa - 2019	85 Yards
4. Elroy Brown vs. Minnesota Morris - 1999	84 Yards
5. Claire Casper vs. Concordia - 1958	83 Yards
6. Marion Melvin vs. NebKearney - 2009	82 Yards
6. Bryce Teager vs. Winona State - 2001	82 Yards
6. Duane Luebe vs. Augustana - 1952	82 Yards
9. Brian Kent at MSU Moorhead - 2012	81 Yards
10. Duane Luebe vs. Midland Lutheran - 1951	80 Yards
10. Don Kane vs. Peru State - 1951	80 Yards
10. Dick Chochan vs. Chadron State - 1960	80 Yards

Passing - Receiving

- 1. Ed Jochum to Sonny Jones vs. Midland Lutheran 1985
- 2. Zach Osborn to Adam Stark @ Minnesota Crookston 2013
- 2. Troy Mott to Damon Thomas vs. Mayville State 1992
- 4. Justin Burhoop to Tavaris Johnson vs. Winona State 2001
- 4. Brett Edwards to Josh Hopwood vs. Neb.-Kearney 2003
- 6. S. Salisbury to B. Chamberlain vs. Neb.-Omaha 1993
- 7. Eric Kjar to Tavaris Johnson vs. Bemidji State 2000
- 7. Justin Burhoop to Damon Ruffin at Minnesota Duluth 2000
- 7. Gunther to Sam Singleton vs. Moorhead St. 1967
- 10. Brett Edwards to Josh Hopwood vs. Morningside 2002
- 10. Gale Lawton to Troy Jackson vs. Benedictine 1990
- 10. Justin Burhoop to Tavaris Johnson vs. Minn., Crookston 2001

Kickoff Returns

100 Yards
100 Yards
100 Yards
100 Yards
98 Yards
96 Yards
95 Yards
93 yards
93 Yards
91 Yards

1. Lamart Cooper vs. Northern S	State - 1994	87 Yards
1. Doug Radtke vs. Lea - 1969		87 Yards
3. Jerry Garrett vs. Bemidji State	e - 1993	86 Yards
4. Quillen Fox vs. Peru State - 19	37	80 Yards
5. Bob Pearce vs. Minnesota-Mo	orris - 1965	77 Yards
6. Jerry Garrett vs. Mayville Stat	e - 1993	75 Yards
6. Jerry Kilcoin at Doane Colleg	e - 1962	75 Yards
8. Josh Peterson at Panhandle St	ate - 2004	72 Yards

Interception Returns

 Matt Greenway vs. Bemidji State - 2008 	97 Yards
2. Chuck Ross vs. Morningside - 1971	91 Yards
3. Pat Jennings vs. Missouri Southern - 1984	84 Yards
4. Laron Striplin at SW Minnesota State - 2005	78 Yards
4. Al Bahe vs. York - 1949	78 Yards
6. Pat Stalkfleet vs. SW Minnesota State - 2004	76 Yards
7. Denny Radtke vs. Hastings - 1964	75 Yards
7. Pat Holston vs. Hastings - 1968	75 Yards
7. Nick Baldetti vs. Mary - 2007	75 Yards



Marque McCray tied the school record in 2005 with a 100-yard kickoff return at Concordia-St. Paul

<u>Multiple Special Teams</u> <u>Touchdowns in a Single Game</u>

Lamart Cooper vs. Northern State - 1994
 90 yd. kick return TD, 87 yd. punt return TD
 Doug Radtke vs. SMSU - 1970
 96 yd. kick return TD, 57 yd. punt return TD



Matt Greenway set a new school record with a 97-yard interception return in 2008 vs. Bernidji State







Team	All-NSIC Honorable Mention (cont)
avidson	2011 (TE) Sam Blake
m Stark	2011 (RB) Bryce Hawthorne
)en Top	2011(K) Max Martin
Paulsen	2011 (WR) Kevin Paulsen
Pomajzl	2011 (OL) Mike Scherer
Schlote	2010 (DL) Michael Bazata
)en Top	2010 (DT) Kirkland Grant
Bazata	2010 (DB) Austan Pomajzl
omery	2009(OG) Joe Bundy
Schlote	2009(DB) Javal Jones
ckburn	2009 (DB) Ryan Molacek
ny Hale	2009 (DT) Jeff Pokorny
anssen	2008 (LB) Reno Blomquist
Paulsen	2008(OG) Joe Bundy
Bazata	2008(DB) B.J. Campbell
ckburn	2008
ny Hale	2007 (QB) Silas Fluellen
Runyon	2007 (C) Jay Winter
c Bruno	2006 (LB) Luke Hoffman
enway	2006 (MR) Logan Masters
rueger	2006 (DP) Adam Detergen
Prosser	2006 (DB) Adam Peterson
105501	2006(LB) Nick Baldetti
	2006 (DL) Sean Tili 2005 (P) Kurtis Hoefling
s Davis	2005 (P) Kurtis Hoelling
egania	2005
Masters	2005(DT) Jeff Rathman 2005 (DE) Aaron Rodgers
Rhone	2005 (DE) Aaron Rougers 2005 (OT) Mike Wendt
Green	2004(P) Josh Armon
conofua	2004(P) Josh Armon 2004(P) Clyde Soappman
binson	2004(DB) Pat Stalkfleet
athman	2003(WR) Josh Hopwood
binson	2003(S) Kyle Lingenfelter
stensen	2003 (DT) Nick Wemhoff
Mattox	2003(OG) Brant Winter
enfelter	2002 (WR) Eric Kjar
l Grace	2002 (DE) Tim Rexius
ohnson	2001 (LB) Mike Baker
e Baker	2001(ÒG) Mark Ernst
l Grace	2001 (OT) Bryan Freel
ackson	2001 (C) Heath Keim
ohnson	2001 (DB) Kyle Lingenfelter
ohnson	2001 (DE) Tim Rexius
r Brown	2000
ackson	1999 (WR) Herman Gordon
ohnson	1999(DE) Jason Jansen
nabram	1999 (DB) Kirk Steffensen
a Smith	1999 (C) Curran White
<u>n</u> annedv	
ennedy nudson	
an Ailts	NSIC Defensive Player of the Year
Foster	2012 (DE) Richard Daniel
Paxton	
Faxion Fraham	NSIC Newcomer of the Year
ullivan	2021
omsen	2012(RB) Charlie Davidson
omoon	

All-NSIC South Division Second Team

1111 11010 000	
2013	(RB) Charlie Davidson
2013	(WR) Adam Stark
2013	(DE) Jeff Van Den Top
2012	(WR) Kevin Paulsen
	(DB) Austan Pomajzl
2012	(ÓL) Brent Schlote
	(DL) Jeff Van Den Top
	(DT) Michael Bazata
	(WR) Mitch Montgomery
2011	(OL) Brent Schlote
2010	(LT) Nehemiah Blackburn
	(LB) Anthony Hale
2010	(DE) Mark Janssen
	(WR) Kevin Paulsen
	(DT) Michael Bazata
2009	(OL) Nehemiah Blackburn
	(LB) Anthony Hale
2009	(Ć) Jake Runyon
	(WR) Frederick Bruno
2008	(DB) Matt Greenway
	(DÉ) Tyler Krueger
	(OL) Collin Prosser

All-NSIC Second Team

	TIDIO DECOMA ICAM
2007	(DT) Darius Davis
2007	(PR) Nile Legania
2007	(WR) Logan Masters
2007	(RB) Travis Rhone
	(CB) Omari Green
2006	(OG) Brian Okonofua
	(TE) Jake Robinson
2004	(DE) Jeff Rathman
2004	(TE) Jake Robinson
	(LB) Bump Christensen
	(TE) Travis Mattox
2002	(DB) Kyle Lingenfelter
	(DB) Desmond Grace
2001	(WR) Tavaris Johnson
2000	(LB) Mike Baker
	(DB) Desmond Grace
2000	(LB) Antonio Jackson
	(WR) Tavarus Johnson
	(RB) Elroy Brown
1999	(DB) Antonio Jackson
1999	(P) Bryan Johnson
1999	(OL) Jeff Shabram
1999	(RS) Chaka Smith
	. ,

<u>All-NSIC Honorable Mention</u>

AII-MALO HOHOTADIe Mention		
2019	(OL) Ryan Kennedy	
2019	(K) Ethan Knudson	
2018	(DB) Ian Ailts	
	(DE) Kolbie Foster	
2018	(TE) Conner Paxton	
2017	(DL) Xavier Graham	
2017	(WR) Layne Sullivan	
2017	(LB) Tyler Thomsen	
2017	(RB) Rashad Trimble	
2016	(K) Ethan Knudson	
	(OL) Mike Milenkovich	
2015	(DB) Jon Davis	
2015	(OL) Taylor Jensen	
2014	(P) Colton Hough	
2014	(QB) Zach Osborn	
2013	(DB) Áustan Pomajzl	
	(OL) Brent Schlote	
2012	(K) Max Martin	
	(RB) Nick Pulscher	
	(OL) Abram Walker	

All-NSIC South Division First Team	
2021 (K/P) Alex Powders	
2019 (DE) Jacob Protzman	
2019 (LB) Tyler Thomsen	
2018 (LB) Tyler Thomsen	
2017 (DB) Glenn Harris	
2017 (QB) Zach Osborn	
2017 (WR) Nate Rogers	
2016 (DB) Cam Montgomery	
2016(P) Cody Netusil	
2015(OL) Shane Finley	
2015 (RB) Ryan Ludlow	
2014 (LB) Nick Monzu	
2012 (DE) Richard Daniel	
2012 (DL) Jeff Pokorny	
2012(P) Randy Weich	
2011(DL) Richard Daniel	
2011 (P) Randy Weich	
2010(P) Frederick Bruno	
2010 (OL) Joe Bundy	
2010 (DE) Richard Daniel	
2010 (P) Randy Weich	
2009 (WR) Frederick Bruno	
2009(QB) Silas Fluellen	
2009 (K) Nick Hope	
2009(WR) Logan Masters	
2009(LB) Ryan Reeves	
2008	
2008(QB) Silas Fluellen	
2008 (LB) Luke Hoffman	
2008 (K) Nick Hope	
2008(WR) Logan Masters	
2008 (OL) Brian Okonofua	
2008(DE) Troy Pribnow	
2008(LB) Ryan Reeves	

All-NSIC First Team

III HOLO I HOLICUIL		
2007	(LB) Nick Baldetti	
2007	(OG) Brian Okonofua	
2007	(DE) Troy Pribnow	
2006	(RB) Zach Molacek	
2005	(DE) Dan Kruger	
2005	(KR) Marque McCray	
2005	(RB) Zach Molacek	
2005	(TE) Jake Robinson	
2004	(RB) Zach Molacek	
2004	(S) Jeremy Neil	
	(LB) Aaron Rodgers	
2002	(LB) Adam Long	
	(LB) Antonio Jackson	
	(WR) Chaka Smith	

	<u>Division Second Team</u> (OB) Nick Bohn
	(DB) J'Von France
2021	(OL) Louis Gray
	(WR) Taurean Grady
	(LB) Alex Kowalcayk
	(DL) Ryan Parker
2021	(DB) Kevin Ransom
2018	(P) Cody Netusil
2018	(DE) Jacob Protzman
2018	(WR) Nate Rogers
	(OL) Mike Milenkovich
2016	(OL) Shane Finley
2014	(DB) J'Ron Erby
2014	(OL) Shane Finley
2014	(OL) Taylor Jensen
	(WR) Cole McDaniel
2014	(WR) Adam Stark
2014	(DE) Jeff Van Den Top



WILDCAT ALL-AMERICANS



 Don Hansen Football Gazette

 All-American Third Team

 2018
 (LB) Tyler Thomsen

 2010
 (OL) Joe Bundy

 1994
 (KR) Jerry Garrett

Don Hansen Football Gazette

All-American Second Team		
2017	(DB) Glenn Harris	
2012	(P) Randy Weich	
2009	(WR/AP) Frederick Bruno	
1994	(WR) Byron Chamberlain	
1992	(C) Jeff Holdsworth	
1991	(WR) Marlon Goolsby	

Don Hansen Football Gazette All-American First Team

2008(DE) Troy Pribnow

<u>Don Hansen Football Gazette</u>

Div. II Defensive Lineman of the Year 2008(DE) Troy Pribnow

AFCA Division II Coaches'

All-Allerican reall		
2012	(P) Randy Weich	
	(WR) Frederick Bruno	
2008	(DE) Troy Pribnow	
	(OL) Ruben Mendoza	

Associated Press Little

<u>All-American Team</u>	
2012	(P) Randy Weich
2011	(P) Randy Weich

Associated Press Little

<u>All-American First Team</u>		
2009	(WR/AP) Frederick Bruno	
2008	(DE) Troy Pribnow	
1984	(K) Herve Roussel	

Associated Press Little

<u>All-American Third Team</u>	
1997	(WR) Shon King
1996	(WR) Kevin Swayne
1993	(DE) Brad Ottis

BSN (Beyond Sports Network) D2 All-American Second Team

2012(P) Randy Weich

Daktronics/CoSIDA

All-American Second Team		
2012	(P) Randy Weich	
2009	(LB) Ryan Reeves	
2008	(DE) Troy Pribnow	

CoSIDA/NCAA Division II

All-American First Team 1993 (DT) Brad Ottis

<u>C.M. Frank</u> <u>All-American Second Team</u>

<u>C.M. Frank</u>

<u>All-American Third Team</u>		
1996	(WR) Kevin Swayne	
1994	(WR) Byron Chamberlain	
1994	(WR/KR) Jerry Garrett	
1993	(WR) Damon Thomas	

D2Football.com All-American First Team 2008(DE) Troy Pribnow

D2Football.com_ All-American Second Team 2012(P) Randy Weich

CoSIDA/NCAA Division II All-American Third Team 1994(WR) Byron Chamberlain

NAIA All-American First Team

1985	(OL) Ruben Mendoza
1975	(DL) Pat Donohoe

NAIA All-American Second Team

1985	(DB) Lamont Lewis
	(OL) Ruben Mendoza
1984	(K) Herve Roussel
1981	(TE) Ed Blackburn
1977	(RB) Bob Barry
1977	(DL) Duane Carlson
1966	(OL) Bob Kruse
1965	(OL) Bob Kruse

NAIA All-American Honorable Mention 1989 (RB) Troy Jackson 1989 (LB) Bob Sterba 1983 (LB) Kevin McArdle 1983 (WR) Tom Wingert

<u>BSN (Beyond Sports Network) D2</u> All-American Honorable Mention

2012 (DE) Richard Daneil

D2Football.com

All-American Honorable Mention	
2017	(DB) Glenn Harris
2012	(DE) Richard Daniel
2011	(DE) Richard Daniel
	(P) Randy Weich
2008	(WR) Logan Masters

Don Hansen Football Gazette

All-American Honorable Mention		
	(OB) Silas Fluellen	
	(LB) Ryan Reeves	
	(WR) Logan Masters	
	(QB) Jarrod DeGeorgia	
	(DE) Brad Ottis	
1992	(K) Andy Parr	
1992	(WR) Damon Thomas	



Defensive end Troy Pribnow (pictured left) was named to five different All-American teams during his senior season in 2008. He was inducted into the WSC Athletic Hall of Fame October 7, 2017.



Pierce native Randy Weich was named All-American punter for the Wildcats as a junior and senior in 2011 and 2012.



WILDCAT ALL-REGION SELECTIONS



Don Hansen Football Gazette	D2CCA All-Super Re
All-Super Region 4 First Team	2019
2018 (LB) Tyler Thomsen	
2017 (DB) Glenn Harris	D2CCA All-Super Reg
	2018
<u>Don Hansen Football Gazette</u>	2017
<u>All-Super Region 3 First Team</u>	
2012 (P) Randy Weich	Don Hansen Fo
2010 (WR) Frederick Bruno	All-Super Region
2010 (OL) Joe Bundy	2016 (D)
	2011
Daktronics All-Super Region 3	
First Team	Daktronics All-S
2012(P) Randy Weich	Second
2010	2012
2009 (WR) Frederick Bruno	2011
2008	2011
2008(WR) Logan Masters	2009
2008(WK) logali Masters 2008(DE) Troy Pribnow	2009
2008(DE) ITOY PIIDIOW	2009
NCAA Division II	2008
All-Midwest Region First Team	
1994 (WR) Byron Chamberlain	Daktronics
	All-Northwest Reg
	2007
	2007
	2007
	2006
	2006
	2005
	2004
	Daktronics
	All-Midwest Regi

egion 4 Second Team (DE) Jacob Protzman

egion 4 Second Team ... (LB) Tyler Thomsen (DB) Glenn Harris

ootball Gazette

n 3 Second Team DB) Cam Montgomery .. (DL) Michael Bazata

Super Region 3 d Team

2012	(DE) Richard Daniel
2011	(DE) Richard Daniel
2011	(P) Randy Weich
2009	(WR) Logan Masters
2009	(QB) Silas Fluellen
2009	(LB) Ryan Reeves
2008	(LB) Ryan Reeves

<u>Division II</u>

AII-NOTIN	<u>west Region Second Leam</u>
2007	(LB) Nick Baldetti
2007	(OL) Brian Okonofua
2007	(DE) Troy Pribnow
2006	(RB) Zach Molacek
2006	(S) Adam Peterson
2005	(DL) Dan Kruger
2004	(DB) Jeremy Neill

Division II

<u>All-Midwest Region Second Team</u>	
2001	(LB) Antonio Jackson
1999	(P) Brian Johnson
1993	(DB) Wilson Hookfin
	(DE) Brad Ottis
1993	(QB) Brett Salisbury

Daktronics Division II

All-west Region Second	lieam
1995	(DE) Jeff Lutt

Don Hansen Football Gazette All-Super Region 3 Third Team

2012	(DE) Jell Pokorny
2011	(P) Randy Weich
2010	(P) Randy Weich

Don Hansen Football Gazette

	All-Super Region 4 Third Team
2018	(DE) Jacob Protzman
2018	(WR) Nate Rogers

D2Football.com All-Midwest Region Honorable Mention

2002	(LB)	Adam Long
------	------	-----------



Tyler Thomsen (Fremont Bergan HS) was the last Wildcat player to earn All-Super Region First Team honors in 2018. That season, he led WSC and the NSIC in tackles with 120, averaging 10.9 stops per game. Thomsen had 10 or more tackles in eight games that season and also had two blocked kicks.

NSIC ALL-ACADEMIC AWARD WINNERS



NSIC All-Academic Te	am	(cont.)
	_	(

NSIC All-Academic Team (cont.) 2016 Jarrod Bazata	NSIC All-Academic Team (cont.) 2011Taylor Baumert
2016 Jarrod Bazata 2016 Kevin Camacho	2011 Garret Bedke
2016 Christian Campos	2011Brock DeVries
2016 Alex Kline	2011Evan Johnson
2016Taylor Reedy	2011 Danny Keller
2016 DaQuan Samuel	2011Aaron Konicek
2016 Layne Sullivan	2011Alex Marquez
2016Cole Tirrel	2011Max Martin 2011Tyler McKeown
2015Jarrod Bazata 2015Jon Davis	2011Brady Nicholson
2015 Payton Doramus	2011
2015 Taylor Jensen	2011 Austan Pomaizl
2015 Alex Kline	2010Taylor Baumert
2015Eric Lammers	2010 Joe Bundy
2015 Tyler Lindsay	2010Evan Johnson
2015Ŕyan Ludlow 2015Bryce Quinn	2010Alex Marquez 2010Nick Pulscher
2015	2009 Joe Bundy
2015Nathan Weatherby	2009Silas Fluellen
2014Jarrod Bazata	2009Tyler Gebers
2014 Jon Davis	2009 Ryan Molacek
2014 Colby Dostal	2009Jake Runyon
2014 Taylor Jensen	2008 B.J. Campbell
2014 Tyler Johnson 2014 Brian Kent	2008Tyler Gebers 2008Luke Hoffman
2014 Tyler Lindsay	2008 Brent Jameson
2014Ryan Ludlow	2008
2014John McCaig	2008 Ryan Molacek
2014 Cole McDaniel	2008 Collin Prosser
2014Bryce Quinn	2008Jake Runyon
2014Brody Rohach	2007Tyler Gebers
2014Wyatt Schuettler 2014Nathan Scott	2007 Luke Hoffman 2007 Tyler Krueger
2014 Adam Stark	2007 Tyler Krueger 2007 Collin Prosser
2014Nathan Weatherby	2007Jay Winter
2013 Garret Bedke	2006 Mark Emmons
2013 Charlie Davidson	2006Luke Hoffman
2013 Jon Davis	2006 Tyler Krueger
2013 Colby Dostal 2013Nathan Janke	2006 Anthony Miller 2006 Adam Peterson
2013 Taylor Jensen	2006
2013 Tvler Johnson	2006 J.R. Rother
2013 Brian Kent	2006
2013 Nathan Most	2005 Tyler Chambers
2013Austan Pomajzl	2005 Dan Kruger
2013Bryce Quinn 2013Brody Rohach	2005Zach Molacek 2005Adam Peterson
2013Brody Rohach 2013Wyatt Schuettler	2005
2013Nathan Scott	2004 Jake Marotz
2013 Adam Stark	2004Zach Molacek
2013 Craig Tigges	2004 J.J. Nelson
2012Taylor Baumert	2004Adam Peterson
2012 Garret Bedke	2004 Andrew Pohlmeier
2012Brock DeVries 2012Nathan Janke	2004Jake Robinson 2004 J.R. Rother
2012 Levi Kenny	2004 Eric Wells
2012 Chad Koch	2003Bump Christensen
2012 Tyler Johnson	2003 Eric Kjar
2012Alex Marquez	2003Kyle Lingenfelter
2012Max Martin	2003Jake Marotz
2012Nathan Most 2012Brady Nicholson	2003Zach Molacek
2012Brady Nicholson 2012Matt Peter	2003Eric Wells 2003Nick Wemhoff
2012Nati Peter 2012Austan Pomajzl	2003Jon Carlson
2012Nick Pulscher	2002Bump Christensen
2012Brody Rohach	2002 Eric Kjar
2012 Adam Stark	2002Kyle Lingenfelter
2012 Abram Walker	2002 Jake Marotz
	2002 Jeremy Neill 2002 John Sanders

NSIC All-Academic Team of Excellence 2021 Austin Coffman
2021 Austin Coliman 2021 Grayson Garey
2021Grayson Garey 2021Nick Gray
2021Ryan Kennedy
2021 Alex Lindsay
2021 Alex Powders
2021 Alex Thramer
2020 Grayson Garey
2020 Alex Lindsay
2020 Andy McCance 2020 Alex Powders
2020 Alex Powders 2020 Alex Thramer
2020
2019 Austin Coffman
2019Kolbie Foster
2019 Ethan Knudson
2019 Conner Paxton
2019 Alex Thramer
2018Kolbie Foster
2018 Ethan Knudson
NSIC All-Academic Team
2021
2021 Caleb Brouse
2021Carter Church
2021 Casey Hutchings
2021 Cade Jochum 2021 David Kunes
2021 David Kunes 2021Mason Lee
2021Jonathan Owens
2021
2021 Jalen Robinson 2021 Isaac Schafbuch
2021 Noah Scott
2021Tysen White
2020 Caleb Brouse
2020 Austin Coffman
2020 Nicholas Gray
2020 Soren Jensen 2020 Ryan Kennedy
2020
2020 Devin Merkuris
2020 Isaac Schafbuch
2019Ian Ailts
2019 Corbin Foster
2019 Nicholas Gray
2019Trevor Hudson
2019Nicholas Joynt 2019Ryan Kennedy
2019
2019 Jacob Protzman
2019 Isaac Schafbuch
2019 Dorien Welch
2018Ian Ailts
2018 Aaron Bleil
2018 Odessa Clark
2018 Corbin Foster
2018 Austin Gubbels 2018 Jordan Leake
2018 Jordan Leake 2018 Conner Paxton
2018 Jacob Protzman
2018 Dorien Welch
2017 Aaron Bleil
2017 Kevin Camacho
2017 Odessa Clark
2017
2017 Ethan Knudson
2017 Jacob Drot-man
2017 Jacob Protzman
2017 Jacob Protzman 2017 Taylor Reedy 2017 DaQuan Samuel

2017Cole Tirrel 2017 Logan Weinandt

2002 John Sanders

2002Bryce Teager

2002Nick Wemhoff





(cont.)	NSIC N	<u>Iyles Brand All-Academic</u>
avanaugh		ith Distinction Award
hristensen	2021	Alex Lindsay
ate Herbst	2021	Alex Thramer
leath Keim	2019	Kolbie Foster

ost	2021	Alex Thramer
im	2019	Kolbie Foster
jar	2019	Ethan Knudson
im		Jon Davis
ter	2014	Brody Rohach
rer	2013	Nathan Most
ld	2013	Craig Tigges
er	2012	Taylor Baumert
int		Ťyler Gebers
off		-

<u>NSIC All-Academic Team (cont.)</u>	
2001 Casey Čavanaug	h
2001Bump Christense	n
2001Nate Herbs	
2001 Heath Keir	
2001 Eric Kia	
2001 Chad Kumr	
2001Kyle Lingenfelte	r
2001 Johnnie Ostermeye	r
2001Matt Schaapvel	4
2001Bryce Teage	r
2001Bryce reage 2001Ashley Toussair	
2001Ashiey Toussan	
2001Nick Wenno 2000 Mark Erns	
2000 Bryan Free	
2000Nate Herbs	
2000 Heath Keir	
2000Brent Lit	
2000	n
2000Nick Remr	
2000Ashley Toussair	
1999 Mark Erns	
1999Nate Herbs	
1999Jaime Jone	
1999 Heath Keir	
1999Brandon Lavale	У
1999 John Pavli	ĸ
1999 Dan Pugsle	У
1999Nick Remr	
1999Jeff Shabrar	n
1999Kirk Steffense	n
1999Ashley Toussair	
1999 Curran White	е



Jon Davis of Webster City, Iowa was a standout defensive back for the Wildcats from 2012-15. He was a Capital One Academic Second Team All-American as a junior and named Bob Cunningham Scholar Athlete of the Year and NSIC Myles Brand All-Academic with Distinction during senior season when he led the Wildcats in total tackles that season with 95.



WILDCAT ACADEMIC ALL-AMERICAN/ ALL-REGION SELECTIONS



<u>CoSIDA Academic</u> <u>All-American First Team</u> 2019(K) Ethan Knudson

<u>CoSIDA Academic</u> <u>All-American Second Team</u> 2019(DE) Kolbie Foster

<u>Google Cloud Academic</u> <u>All-American Second Team</u> 2018(DE) Kolbie Foster

<u>Capital One Academic</u> <u>All-American Second Team</u> 2014 (DB) Jon Davis

ESPN Academic All-America College First Team 2008(LB) Luke Hoffman

GTE Academic All-America First Team 1999(OL) Jeff Shabram

Burger King College Football Scholar Athlete 1999(OL) Jeff Shabram

GTE Academic All-America Second Team 1994 (RB) Lamont Rainey CoSIDA Academic All-Super Region 4 First Team 2021(OL) Nick Gray

CoSIDA Academic All-Super Region 4 First Team 2019(DE) Kolbie Foster 2019(K) Ethan Knudson

<u>Google Cloud Academic</u> <u>All-Super Region 4 First Team</u> 2018(DE) Kolbie Foster

Capital One Academic All-Super Region 3 First Team 2014 (DB) Jon Davis 2013 (DB) Jon Davis

ESPN Academic

All-District 7 Third Team 2010 (OL) Joe Bundy

ESPN Academic All-District 7 First Team 2008(LB) Luke Hoffman 2005(DL) Dan Kruger

ESPN Academic All-District 7 Second Team 2005(LB) Jeff Norton

<u>CoSIDA Academic</u> <u>All-District 7 Second Team</u> 2004 (RB) Zach Molacek <u>GTE Academic</u> <u>All-District VII First Team</u> 1999(OL) Jeff Shabram

GTE Academic All-District VII First Team 1994 (RB) Lamont Rainey

Verizon Academic All-District VII Second Team 2001(DB) Kyle Lingenfelter

<u>Verizon Academic</u> <u>All-District VII Third Team</u> 2000(OL) Nick Remm

GTE Academic

All-District Second Team 1998(OL) Jeff Shabram 1992(WR) Tom Kleespies 1992(DL) Scott Eisenhauer



Kolbie Foster (2016-19) is the only Wildcat football player to earn Academic All-American honors in consecutive seasons. The defensive end from Omaha Central was a Second Team Academic All-American as a junior and senior in 2018 and 2019.



WILDCATS IN THE PROS






Kevin Swayne (1998-2003) Teams: New York Jets (NFL) (2001-2003) New York Dragons (AFL) (2001-2002) Iowa Barnstormers (AFL) (1998-1999) Orlando Rage (XFL) (2002)

With his play in all three leagues, he became the first player in professional football history to play football for 12 consecutive months.




Byron Chamberlain (1995-2003) Drafted 7th round, pick 222 Teams: Denver Broncos (1996-2000) Minnesota Vikings (2001-2003) Washington Redskins (2003)

Recorded 167 receptions, 2,048 receiving yards and six receiving touchdowns in his NFL career. Won two Super Bowls with the Broncos (1998, 1999) and was a 2002 Pro Bowl player for the Vikings.



Brad Ottis (1994-2000) Drafted 2nd round, pick 56 Teams: Los Angeles Rams (1994) St. Louis Rams (1995-1996) Arizona Cardinals (1996-2000)

Ottis was drafted in the second round of the 1994 draft by the Los Angeles Rams with the 56th overall pick.



Damon Thomas (1994-1995) Team: Buffalo Bills (1994-1995)

Thomas signed with the Buffalo Bills in 1994. In 17 career games, Thomas caught three passes for 49 yards and an average of 16.3 yards per catch.



<u>YEAR-BY-YEAR RESULTS</u>





Brad Ottis (1990-93) was the eighth Wayne State football player inducted into the Nebraska Football Hall of Fame on September 16, 2017. The All-American defensive end is Wayne State's alltime sack leader (45 for 217 yards) and was drafted by the Los Angeles Rams in the 2nd round (56th overall) of the 1994 NFL draft. Other Wildcat standouts in the hall include Al Bahe (1996), Pat Donohoe (1998), Virgil (Joe) Lindahl (1973), Burt Mattheis (1980), Sam Singleton (2004), Ruben Mendoza (2007) and Robert Kruse (2009).

1912 - Coach	Fran	k Martin (0-2-0)	1920 - Coach	T. Ma	arston (1-4-1)	
Chadron State	27	Wayne State	0	Wayne State	0	Western Union	
Western Union	26	Wayne State	0	Buena Vista	14	Wayne State	
		.,		Omaha	26	Wayne State	
1012 Coach	Clark	e Keckly (4-1-0	0	Chadron State	26	Wayne State	
Lost to Sioux Cit			9	Peru State	7	Wayne State	
Wayne State	41	Walthill HS	0	Wayne State	20	Central (NE)	
Wayne State	23	Norfolk B.C.	0	.,			
	20	Bellevue	7	1021 Coach	Fred	G. Dale (6-2-0	•
Wayne State				Wayne State	7	Midland	9
Wayne State	7	Atkinson	0	Morningside	49	Wavne State	
				Wayne State	33	Chadron State	
1914 - Coach	Clyd	e Keckly (6-1-0)	Wayne State	14	Western Union	
Yankton	82	Wayne State	0	Wayne State	6	Peru State	
Wayne State	26	Trinity	0	Wayne State	14	Grand Island	
Wayne State	67	Spalding Acad.	7	Neb. Wesleyan	21	Wayne State	
Wayne State	14	Trinity	0	Wayne State	17	Central (NE)	
Wayne State	26	Omaha	0	wayne State	11		
Wayne State	41	Norfolk B.C.	9				
Wayne State	13	Bellevue	0			G. Dale (0-5-0)
				Chadron State	16	Wayne State	
1915 - Coach	Tohn	Gross (5-0-1)		Midland	34	Wayne State	
Wayne State	21	Trinity	0	Western Union	13	Wayne State	
Wayne State	13	Trinity	0	Buena Vista	6	Wayne State	
Wayne State	63	Walthill HS	0	Peru State	14	Wayne State	
Wayne State	12	Bellevue	6				
Wayne State	26	Buena Vista	3			G. Dale (3-5-0)
Wayne State	0	Omaha	0	Neb. Wesleyan	25	Wayne State	
	-		-	Western Union	17	Wayne State	
1016 Conch	Tohn	Gross (4-3-0)		Wayne State	12	Midland	
Yankton	14	Wayne State	0	Wayne State	13	Cotner	
Morningside	110	Wayne State	0	Wayne State	33	Central (NE)	
Bellevue	12	Wayne State	0	Buena Vista	19	Wayne State	
Wayne State	13	Bloomfield HS	0	Peru State	40	Wayne State	
Wayne State	27	Western Union	7	Chadron State	30	Wayne State	-
Wayne State	14	Buena Vista	13				
Wayne State	40	Western Union	0			G. Dale (1-6-1)
Wayne blate	-10	Western onion	0	Midland	20	Wayne State	
1017 0 1010 1				Wayne State	0	Western Union	
1911 @ 19181	No Ga	ames (World Wa	ar I)	York	19	Wayne State	
				Cotner	12	Wayne State	
1919 - Coach	A.C.	Serfling (1-3-0)		Chadron State	61	Wayne State	
Wayne State	62	Omaha	0	Peru State	47	Wayne State	
Stanton HS	27	Wayne State	20	Wayne State	18	Omaha Wasana Stata	
Buena Vista	16	Wayne State	2	Kearney State	7	Wayne State	
Peru State	14	Wayne State	0				

Wayne State Wayne State Chadron State	7 24	Midland Western Union	0 13
Chadron State			
	29	Wayne State	7
Cotner	7	Wayne State	0
Wayne State	62	Yankton	0
Peru State	27	Wayne State	0
Morningside	19	Wayne State	13
Wayne State	16	Omaha	6
		G. Dale (3-4-0)	
Wayne State	6	Yankton	0
Kearney State	21 12	Wayne State	7
Wayne State Wayne State	21	Cotner Omaha	0 6
Peru State	12	Wayne State	7
Midland	6	Wayne State	0
Western Union	6	Wayne State	0
1927 - Coach	Fred	G. Dale (1-6-1)	
Western Union	12	Wayne State	0
Yankton	39	Wayne State	0
Wayne State	13	Kearney State	13
Cotner Wayne State	12 28	Wayne State	0
Wayne State Peru State	28 91	Omaha Wayne State	0 0
Morningside	91 45	Wayne State Wayne State	0
Midland	43	Wayne State	0
		-	
1928 - Coach Wayne State	Ray I 6	Hickman (1-6-0 Yankton)
Kearney State	21	Wayne State	0
Midland	13	Wayne State	12
Omaha	7	Wayne State	0
Chadron State Buena Vista	20	Wayne State	0
Western Union	27 19	Wayne State	0 0
western onion	19	Wayne State	0
		Hickman (2-3-3	
Yankton	28	Wayne State	6
Western Union Wayne State	13 0	Wayne State	6 0
Peru State	39	Kearney State Wayne State	0
Wayne State	6	Omaha	6
Wayne State	6	Midland	6
Wayne State	32	York	0
Wayne State	7	Chadron State	0
		Hickman (5-3-1	
Wayne State	14	Trinity	6
Morningside Wayne State	16 32	Wayne State Midland	6 0
Kearney State	32 14	Wayne State	7
Chadron State	13	Wayne State	0
Wayne State	7	Peru State	7
Wayne State	19	Western Union	6
Wayne State	12	Omaha	0
Wayne State	40	York	0
1931 - Coach	Ray I	Hickman (7-0-1)
Wayne State	33	S.D. Mines	0
Wayne State	9	Morningside	7
Wayne State	13	Kearney State	0
Wayne State	3 6	Chadron State	0 0
Wayne State Wayne State	0	Peru State Omaha	0
Wayne State	7	Western Union	6
Wayne State	20	Midland	0
1932 - Coach S.D. Normal	Ray I	Hickman (4-4-2 Wayne State)
Wayne State	26	Neb. Wesleyan	22
Wayne State	0	Kearney State	0
Chadron State	24	Wayne State	6
Cotner	7	Wayne State	Ő
Wayne State	0	Omaha	0
Peru State	13	Wayne State	7
Wayne State	26	Western Union	0
Wayne State	12	S.D. Mines	0
	12	Grand Island	0
Wayne State			

Wayne State	7	Hickman (5-1-2 Neb. Wesleyan	-,
Wayne State	25	Western Union	(
Wayne State	12	Kearney State	. (
Wayne State	6	Omaha Waxaa Stata	
Chadron State	21 14	Wayne State Nebraska ''B''	13
Wayne State Wayne State	14	Peru State	1.
Wayne State	24	Cotner	(
1934 - Coach F	Ray	Hickman (2-5-2	2)
Morningside	13	Wayne State	. (
Wayne State	6	Neb. Wesleyan	(
Wayne State	0	Omaha	(
Chadron State Dakota Wesleyan	20 6	Wayne State	
S.D. Normal	13	Wayne State Wayne State	Ì
Wayne State	33	Kearney State	1
Peru State	7	Wayne State	(
Wayne State	12	S.D. Mines	:
	₹ay	Hickman (3-4-(0)
Omaha	19	Wayne State	
Neb. Wesleyan	21	Wayne State	14
Wayne State Wayne State	13 20	Buena Vista Chadron State	1:
Kearney State	20 12	Wayne State	1;
Wayne State	7	Peru State	Ì
Nebraska "B"	7	Wayne State	(
1936 - Coach F	lav	Hickman (3-7-(0)
S.D. Normal	7	Wayne State	
Wayne State	20	Nebraska "B"	:
Omaha Chadwar State	12	Wayne State	(
Chadron State	18 31	Wayne State Wayne State	1:
Kearney State Kansas Wesleyan		Wayne State	
Morningside	7	Wayne State	(
Buena Vista	7	Wayne State	(
Wayne State	6	Peru State	(
Wayne State	18	Cotner	(
		Hickman (1-5-3	
South Dakota Buona Vista	25 6	Wayne State	
Buena Vista Wayne State	6 7	Wayne State Kearney State	
Chadron State	18	Wayne State	1
Wayne State	24	Peru State	20
Omaha	19	Wayne State	(
Morningside	25	Wayne State	(
		Morrison (3-5-	
Omaha Wayna State	18	Wayne State	13
Wayne State South Dakota	18 34	Buena Vista Wayne State	14
Midland	14	Wayne State	12
Hastings	27	Wayne State	14
	14	Peru State	
Wayne State	12	Kearney State	12
Wayne State Wayne State			12
Wayne State Wayne State Morningside	12 13 13	Kearney State Chadron State Wayne State	12
Wayne State Wayne State Morningside 1939 - Coach J	12 13 13 im	Kearney State Chadron State Wayne State Morrison (2-6-2	12 (1)
Wayne State Wayne State Morningside 1939 - Coach J Morningside	12 13 13	Kearney State Chadron State Wayne State	11 1 1) 13
Wayne State Wayne State Morningside 1939 - Coach J Morningside Omaha	12 13 13 im 17	Kearney State Chadron State Wayne State Morrison (2-6 -1 Wayne State	1) 1)
Wayne State Wayne State Morningside 1939 - Coach J Morningside Omaha Wayne State	12 13 13 im 17 6 12 0	Kearney State Chadron State Wayne State Morrison (2-6- Wayne State Wayne State Neb. Wesleyan Midland	1) 1) 13
Wayne State Wayne State Morningside 1939 - Coach J Morningside Omaha Wayne State Wayne State Hastings	12 13 13 im 17 6 12 0 14	Kearney State Chadron State Wayne State Morrison (2-6- : Wayne State Wayne State Neb. Wesleyan Midland Wayne State	1) 1) 1;
Wayne State Wayne State Morningside 1939 - Coach J Morningside Omaha Wayne State Wayne State Hastings Peru State	12 13 13 im 17 6 12 0 14 20	Kearney State Chadron State Wayne State Wayne State Wayne State Neb. Wesleyan Midland Wayne State Wayne State	1) 1) 13
Wayne State Wayne State Morningside 1939 - Coach J Morningside Omaha Wayne State Wayne State Hastings Peru State Wayne State Wayne State	12 13 13 im 17 6 12 0 14 20 6	Kearney State Chadron State Wayne State Morrison (2-6- Wayne State Neb. Wesleyan Midland Wayne State Wayne State Kearney State	1) 1) 1;
Wayne State Wayne State Morningside 1939 - Coach J Morningside Omaha Wayne State Wayne State Hastings Peru State Wayne State Chadron State	12 13 13 im 17 6 12 0 14 20	Kearney State Chadron State Wayne State Wayne State Wayne State Neb. Wesleyan Midland Wayne State Wayne State	1) 1) 1;
Wayne State Wayne State Morningside 1939 - Coach J Morningside Wayne State Wayne State Wayne State Wayne State Wayne State Chadron State Western Union	12 13 13 13 17 6 12 0 14 20 6 14 22	Kearney State Chadron State Wayne State Wayne State Wayne State Neb. Wesleyan Midland Wayne State Wayne State Kearney State Wayne State Wayne State Wayne State	
Wayne State Wayne State Morningside 1939 - Coach J Morningside Omaha Wayne State Wayne State Wayne State Peru State Wayne State Chadron State Western Union 1940 - Coach J	12 13 13 13 17 6 12 0 14 20 6 14 22	Kearney State Chadron State Wayne State Morrison (2-6- Wayne State Wayne State Neb. Wesleyan Midland Wayne State Wayne State Kearney State Wayne State	1) 1) 1 20 1)
Wayne State Morningside 1939 - Coach J Morningside Omaha Wayne State Wayne State Hastings Peru State Wayne State Chadron State Western Union	12 13 13 13 17 6 12 0 14 20 6 14 22 14 22 im	Kearney State Chadron State Wayne State Morrison (2-6- Wayne State Neb. Wesleyan Midland Wayne State Wayne State Kearney State Wayne State Wayne State Wayne State Wayne State Morrison (5-4-	1) 1) 1; 2(1)
Wayne State Wayne State Morningside 1939 - Coach J Morningside Wayne State Wayne State Wayne State Wayne State Wayne State Western Union 1940 - Coach J Wayne State Wayne State Wayne State Wayne State	12 13 13 im 17 6 12 0 14 20 6 14 22 im 38 6 26	Kearney State Chadron State Wayne State Wayne State Neb. Wesleyan Midland Wayne State Wayne State Wayne State Wayne State Wayne State Wayne State Wayne State S.D. Normal South Dakota Neb. Wesleyan	1: 2: 1)
Wayne State Wayne State Morningside 1939 - Coach J Morningside Omaha Wayne State Wayne State Wayne State Wayne State Western Union 1940 - Coach J Wayne State Wayne State Wayne State Chadron St.	12 13 13 13 13 13 17 6 12 0 14 20 6 14 22 14 22 14 22 14 22 14 22 14 26 6 6	Kearney State Chadron State Wayne State Morrison (2-6- Wayne State Neb. Wesleyan Midland Wayne State Wayne State Kearney State Wayne State Wayne State Morrison (5-4- S.D. Normal South Dakota Neb. Wesleyan Wayne State	
Wayne State Wayne State Morningside 1939 - Coach J Morningside Wayne State Wayne State	12 13 13 13 13 13 13 13 12 0 12 0 14 20 6 14 22 14 22 14 22 14 22 14 22 14 22 14 22 14 22 14 22 14 22 14 13	Kearney State Chadron State Wayne State Wayne State Neb. Wesleyan Midland Wayne State Wayne State Wayne State Wayne State Wayne State S.D. Normal South Dakota Neb. Wesleyan Wayne State Hastings	
Wayne State Wayne State Morningside 1939 - Coach J Morningside Wayne State Wayne State Wayne State Wayne State Western Union 1940 - Coach J Wayne State Wayne State Wayne State Wayne State Wayne State Wayne State Wayne State Wayne State	12 13 13 13 17 6 12 0 14 20 6 14 22 38 6 26 6 13 7	Kearney State Chadron State Wayne State Wayne State Wayne State Neb. Wesleyan Midland Wayne State Wayne State Wayne State Wayne State Wayne State S.D. Normal South Dakota Neb. Wesleyan Wayne State Hastings Peru State	
Wayne State Wayne State Morningside 1939 - Coach J Morningside Wayne State Wayne State Wayne State Wayne State Wastern Union 1940 - Coach J Wayne State Wayne State Wayne State Wayne State Chadron St. Wayne State	12 13 13 13 13 13 13 13 12 0 12 0 14 20 6 14 22 14 22 14 22 14 22 14 22 14 22 14 22 14 22 14 22 14 22 14 13	Kearney State Chadron State Wayne State Wayne State Neb. Wesleyan Midland Wayne State Wayne State Wayne State Wayne State Wayne State S.D. Normal South Dakota Neb. Wesleyan Wayne State Hastings	



YEAR-BY-YEAR RESULTS



				1
1941 - Coach	Jim I	Morrison (4-2-	2)	1949 -
Wayne State	14	Dakota Wesleya		Wayne
South Dakota	12	Wayne State	0	Wayne
Wayne State	32	Neb. Wesleyan	6	Wayne
Wayne State	6	Doane	6	Wayne S
Wayne State	7	Hastings	0	Wayne S
Wayne State	26	Chadron State	6	Wayne
Wayne State	0	Peru State	0	Wayne
Kearney State	28	Wayne State	0	Wayne S
1040 0 1			•	Wayne
Wayne State	Jim 1 46	Morrison (5-0- Western Union	Z)	1950 -
Wayne State	-0	Neb. Wesleyan	6	Colorad
Wayne State	6	Doane	0	Wayne S
Wayne State	28	Hastings	6	Wayne S
Wayne State	22	Yankton	Ő	Wayne
Wayne State	14	Peru State	14	Wayne S
Wayne State	16	Kearney State	13	Hasting
Wayne blate	10	neurney state	10	Wayne S
1943-1944 No	Gan	nes (World Wai	(II)	Wayne S Chadro
				Children
		Morrison (6-1-		1951 -
Wayne State	14	Dakota Wesleya		Augusta
Wayne State	6	South Dakota	0	Wayne
Wayne State	16	Hastings	0	Wayne
Wayne State	26	Yankton	0	Peru Sta
Kearney State	12	Wayne State	7	Wayne
Wayne State	0	Morningside	0	Wayne
Wayne State	7	Nebraska "B"	0	Wayne
Wayne State	7	Grand Island	0	Wayne
1046 Ceash	Den			Doane
	13	Emery (4-3-0) Dakota Wesleya	- 0	1052
Wayne State Wayne State	13	Midland	in 0 0	1952 -
	12	South Dakota	0	Wayne
Wayne State Wayne State	12	Peru State	0	Morning Doane
Doane	7	Wayne State	6	Wayne
Kearney State	14	Wayne State	12	Kearney
		•		Wayne
Chadron State	12	Wayne State	6	Wayne
1947 - Coach	Don	Emery (0-4-3)		Peru Sta
Wayne State	6	Midland	6	Hasting
Wayne State	13	Neb. Wesleyan	13	
Wayne State	0	Peru State	0	
Doane	24	Wayne State	7	1953 -
Hastings	9	Wayne State	6	Wayne
Kearney State	14	Wayne State	0	Morning
Chadron State	18	Wayne State	0	
Onación blate	10	Wayne blate	0	Wayne
1948 - Coach	Robe	ert Kahler (8-1	-0)	Wayne Midland
Wayne State	31	Western Union	0	Wayne
Wayne State	17	Chadron State	14	Wayne
Wayne State	55	Midland	0	Peru Sta
Neb. Wesleyan	12	Wayne State	0	Wayne
Wayne State	21	Peru State	13	
Wayne State	53	York	0	
Wayne State	14	Hastings	6	
Wayne State	26	Kearney State	6	
Wayne State	27	Colorado Colle		
mayne blate	41	Solorado Colle	961	

	1949 - Coach	Jack	Wink (9-0-0)	
	Wayne State	33	Western Union	0
	Wayne State	20	Hastings	6
	Wayne State	37	Midland	7
	Wayne State	20	Neb. Wesleyan	13
	Wayne State	28	Peru State	6
	Wayne State	26	York	14
	Wayne State	14	Chadron State	6
	Wayne State	20	Kearney State	2
	Wayne State	20	Doane	13
	Wayne blate	10	Doune	10
	1950 - Coach			
	Colorado Colleg	je 14	Wayne State	7
	Wayne State	25	Midland	7
	Wayne State	32	Neb.Wesleyan	6
	Wayne State	7	Peru State	6
	Wayne State	34	York	0
	Hastings	7	Wayne State	0
	Wayne State	13	Kearney State	7
	Wayne State	32	Wartburg	0
	Chadron State	6	Wayne State	3
	1951 - Coach			
	Augustana (SD)	39	Wayne State	20
	Wayne State	40	Midland	0
	Wayne State	30	Neb. Wesleyan	7
	Peru State	28	Wayne State	13
.	Wayne State	19	Hastings	6
	Wayne State	26	Kearney State	20
	Wayne State	13	Wartburg	13
	Wayne State	16	Chadron State	0
	Doane	13	Wayne State	6
	1952 - Coach	Barn	ey Lewellyn (4	-5-0)
	Wayne State	12	Augustana(SD)	7
	Morningside	28	Wayne State	ō
	Doane	43	Wayne State	12
	Wayne State	19	Neb. Wesleyan	14
	Kearney State	37	Wayne State	7
	Wayne State	26	Midland	18
	Wayne State	20	Chadron State	13
	Peru State	56	Wayne State	6
		27	-	12
	Hastings	41	Wayne State	14
	1953 - Coach	Barn	ey Lewellyn (5	-3-1)
	Wayne State	18	Augustana(SD)	0
	Morningside	21	Wayne State	7
	Wayne State	7	Doane	7
	Wayne State	14	Neb. Wesleyan	7
	Midland	6	Wayne State	0
	Wayne State	7	Kearney State	0
	Wayne State	33	Chadron State	0
	Peru State	13	Wayne State	7
	Wayne State	13	Hastings	7
	. ray no biaio			-



Brett Salisbury (1993) threw for a Wayne State single season school record 3,792 yards in his only season in a Wildcat uniform.

Wayne State13Augustana(SD)7Wayne State13Northern State0Peru State20Wayne State14Hastings19Wayne State7Neb. Wesleyan14Wayne State17Neb. Wesleyan14Wayne State12Wayne State21Chadron State0Wayne State21Chadron State0Wayne State21Chadron State0Wayne State21Chadron State0Wayne State20Doane121955 - Coach Barney Lewellyn (4-4-1)1Wayne State0Augustana(SD)0Northern State22Wayne State13Peru State25Midland14Hastings19Wayne State9Wayne State19Neb. Wesleyan7Wayne State19Doane131956 - Coach Barney Lewellyn (1-8-0)14Mayne State11Dana7Hastings32Wayne State0Mayne State11Dana7Hastings32Wayne State0Kearney State26Wayne State0Chadron State26Wayne State0Chadron State26Wayne State0Chadron State26Wayne State0Chadron State26Wayne State0Neb. Wesleyan7Wayne State0Chadron State<	NE Missouri State 62 Wayne State Kearney State 23 Wayne State Hastings 20 Wayne State Wayne State 55 Doane Wayne State 20 Neb. Wesleyan Wayne State 20 Neb. Wesleyan Wayne State 21 Neb. Wesleyan Wayne State 34 Huron 1963 - Coach John Jermier (4-5-0) Wayne State 34 St.Mary/Plains Kearney State 51 Wayne State Hastings 18 Wayne State Wayne State 39 Doane Wayne State 19 Chadron State Wayne State 19 Chadron State Wayne State 20 Peru State Huron 27 Wayne State Huron 27 Wayne State Wayne State 46 St.Mary/Plains Kearney State 47 Peru State Huron 27 Wayne State Wayne State 48 St.Mary/Plains Wayne State 49 Doane Wayne State 52 Peru State Huron 27 Wayne State Wayne State 48 St.Mary/Plains NW Missouri State 18 Wayne State Wayne State 49 Chadron State Wayne State 40 St.Mary/Plains NW Missouri State 10 Wayne State Wayne State 41 Peru State Wayne State 12 William Jewell Wayne State 50 Hastings Wayne State 17 Peru State Wayne State 17 Peru State Wayne State 17 Peru State Wayne State 27 Hastings Wayne State 27 Hastings Midland 26 Wayne State Wayne State 27 Hastings Midland 27 Wayne State Wayne State 30 Kinewell Wayne State 30 William Jewell Wayne State 31 Wayne State
Wayne State13Northern State0Peru State20Wayne State14Peru State20Wayne State14Hastings19Wayne State7Neb. Wesleyan14Wayne State7Wayne State21Chadron State0Wayne State21Chadron State0Wayne State21Kearney State0Wayne State20Doane121955 - Coach Barney Lewellyn (4-4-1)1Wayne State0Augustana(SD)0Northern State14Wayne State7Peru State22Wayne State13Wayne State19Wayne State9Wayne State19Neb. Wesleyan7Wayne State19Doane131956 - Coach Barney Lewellyn (1-8-0)1Mayne State19Doane131956 - Coach Barney Lewellyn (1-8-0)1Augustana(SD)27Wayne State0Neb. Wesleyan34Wayne State0Neb. Wesleyan34Wayne State0Neb. Wesleyan34Wayne State0Chadron State26Wayne State0Neb. Wesleyan34Wayne State0Neb. Wesleyan7Wayne State0Neb. Wesleyan34Wayne State0Chadron State26Wayne State0Neb. Wesleyan7Wayne State0N	Hastings20Wayne StateWayne State55DoaneWayne State31Chadron StateWayne State20Neb. WesleyanWayne State20Neb. WesleyanWayne State34Peru StateWayne State34Huron 1963 - Coach John Jermier (4-5-0) Wayne State34Skearney State51Wayne State34Wayne State39Wayne State39Wayne State19Wayne State19Wayne State19Wayne State19Wayne State27Wayne State28Wayne State27Wayne State27Wayne State30Wayne State46St.Mary/PlainsWayne State31Wayne State31Wayne State31Wayne State32Wayne State32Wayne State34Wayne State35Midland26Wayne State35Wayne State17Peru State34Wayne State17Peru State34Wayne State17Wayne State17Wayne State27Wayne State24Wayne State27Wayne State27Wayne State44Wayne State17Wayne State17Wayne State17Wayne State <t< th=""></t<>
Peru State 20 Wayne State 14 Midland 13 Wayne State 6 Hastings 19 Wayne State 7 Neb.Wesleyan 14 Wayne State 7 Wayne State 21 Chadron State 0 Wayne State 21 Chadron State 0 Wayne State 21 Kearney State 12 1955 - Coach Barney Lewellyn (4-4-1) Wayne State 0 Augustana(SD) 0 Northern State 22 Wayne State 7 Peru State 22 Wayne State 13 Wayne State 22 Wayne State 9 Wayne State 22 Wayne State 9 Wayne State 27 Chadron State 0 Kearney State 19 Neb. Wesleyan 7 Wayne State 27 Chadron State 0 Kearney State 19 Doane 13 1956 - Coach Barney Lewellyn (1-8-0) Augustana(SD) 27 Wayne State 6 Wayne State 31 Dana 7 Hastings 32 Wayne State 6 Mayne State 41 Wayne State 6 Mayne State 41 Wayne State 6 Neb. Wesleyan 34 Wayne State 6 Chadron State 26 Wayne State 0 Chadron State 19 Wayne State 0 Neb. Wesleyan 7 H957 - Coach Barney Lewellyn (1-6-1) Wayne State 14 Dana 7 Hastings 39 Wayne State 0 Chadron State 26 Wayne State 0 Neb. Wesleyan 7 Hastings 39 Wayne State 0 Chadron State 14 Dana 7 Hastings 39 Wayne State 0 Neb. Wesleyan 7 Neb. Wesleyan 7 H357 - Coach Barney Lewellyn (1-6-1) Wayne State 14 Dana 7 Hastings 39 Wayne State 0 Chadron State 13 Wayne State 0 Neb. Wesleyan 7 Hastings 39 Wayne State 0 Chadron State 13 Wayne State 0 Chadron State 13 Wayne State 0 Chadron State 13 Wayne State 7 Hastings 14 Hastings 19 Wayne State 14 Hastings 19 Wayne State 17 Hastings 19 Wayne State 17 Hastings 19 Wayne State 17 Hastings 19 Wayne State 17 Hastings 19 Wayne State 17 Hasting 10 Hastings 10	Wayne State 55 Doane Wayne State 31 Chadron State Wayne State 20 Neb.Wesleyan Wayne State 41 Peru State Wayne State 34 Huron 1963 - Coach John Jermier (4-5-0) Wayne State 34 Wayne State 34 St.Mary/Plains Kearney State 51 Wayne State 18 Wayne State 19 Wayne State 19 Chadron State Wayne State 19 Chadron State Wayne State 19 Wayne State Midland 53 Wayne State Huron 27 Wayne State Wayne State 46 St.Mary/Plains NW Missouri State 18 Wayne State Wayne State 32 Wayne State Wayne State 33 Wayne State Wayne State 34 Wayne State Wayne State 33 Wayne State Wayne State 34 Wayne State Wayne State 34 Wayne State Wayne State 35 Midland 1964 - Coach John Jermier (6-2-0) Wayne State Wayne State 35 Midland Wayne St
Midland13Wayne State6Hastings19Wayne State7Neb. Wesleyan14Wayne State12Wayne State21Chadron State0Wayne State21Chadron State0Wayne State21Kearney State0Wayne State21Kearney State01955 - Coach Barney Lewellyn (4-4-1)1Wayne State0Augustana(SD)Northern State12Peru State22Wayne State13Wayne State25Midland14Hastings19Wayne State9Wayne State27Chadron State0Wayne State31Doane131956 - Coach Barney Lewellyn (1-8-0)1Mayne State19Doane131956 - Coach Barney Lewellyn (1-8-0)1Mayne State32Wayne State0Wayne State32Wayne State0Wayne State32Wayne State0Mayne State32Wayne State0Mayne State32Wayne State0Chadron State26Wayne State0Chadron State26Wayne State0Chadron State39Wayne State0Peru State34Wayne State0Chadron State14Dana71957 - Coach Barney Lewellyn (1-6-1)Wayne State0Wayne State14Dana7	Wayne State 31 Chadron State Wayne State 20 Neb. Wesleyan Wayne State 41 Peru State Wayne State 34 Huron 1963 - Coach John Jermier (4-5-0) Wayne State 51 Wayne State 34 St.Mary/Plains Kearney State 31 Wayne State Hastings 18 Wayne State Wayne State 39 Doane Wayne State 30 Chadron State Neb. Wesleyan 19 Wayne State Midland 53 Wayne State Muron 27 Wayne State Huron 27 Wayne State 1964 - Coach John Jermier (6-2-0) Wayne State Wayne State 47 Peru State Wayne State 12 William Jewell Wayne State 35 Midland Wayne State 35 Midland 1965 - Coach John Jermier (6-4-0) Wayne State Wayne State 17 Peru State Wayne State 17 Peru State Wayne Stat
Hastings19Wayne State7Neb.Wesleyan14Wayne State12Wayne State21Chadron State0Wayne State21Kearney State0Wayne State21Kearney State0Wayne State20Doane12 1955 - Coach Barney Lewellyn (4-4-1) 1Wayne State0Augustana(SD)0Northern State14Wayne State7Peru State22Wayne State13Wayne State25Midland14Hastings19Wayne State9Wayne State19Neb.Wesleyan7Wayne State19Doane13 1956 - Coach Barney Lewellyn (1-8-0) 14Mayne State19Doane13 1956 - Coach Barney Lewellyn (1-8-0) 14Mayne State31Dana7Hastings32Wayne State0Wayne State31Dana7Hastings32Wayne State0Chadron State26Wayne State0Chadron State26Wayne State0Chadron State14Dana7Hastings39Wayne State0Chadron State26Wayne State0Chadron State26Wayne State0Neb. Wesleyan7Wayne State0Wayne State14Dana7Hastings39Wayne State <td< td=""><td>Wayne State 20 Neb. Wesleyan Wayne State 41 Peru State Wayne State 34 Huron 1963 - Coach John Jermier (4-5-0) Wayne State 34 St.Mary/Plains Kearney State 31 Wayne State Hastings 18 Wayne State Hastings 18 Wayne State Wayne State 39 Doane Wayne State 19 Chadron State Midland 53 Wayne State Huron 27 Wayne State Huron 27 Wayne State Huron 27 Wayne State 1964 - Coach John Jermier (6-2-0) Wayne State Wayne State 46 St.Mary/Plains New Missouri State 18 Wayne State Wayne State 19 Chadron State Wayne State 10 Chadron State Wayne State 17 Peru State Wayne State 17 Chadron Sta</td></td<>	Wayne State 20 Neb. Wesleyan Wayne State 41 Peru State Wayne State 34 Huron 1963 - Coach John Jermier (4-5-0) Wayne State 34 St.Mary/Plains Kearney State 31 Wayne State Hastings 18 Wayne State Hastings 18 Wayne State Wayne State 39 Doane Wayne State 19 Chadron State Midland 53 Wayne State Huron 27 Wayne State Huron 27 Wayne State Huron 27 Wayne State 1964 - Coach John Jermier (6-2-0) Wayne State Wayne State 46 St.Mary/Plains New Missouri State 18 Wayne State Wayne State 19 Chadron State Wayne State 10 Chadron State Wayne State 17 Peru State Wayne State 17 Chadron Sta
Neb. Wesleyan 14 Wayne State 12 Wayne State 21 Chadron State 0 Wayne State 21 Kearney State 0 Wayne State 20 Doane 12 1955 - Coach Barney Lewellyn (4-4-1) Mayne State 1 Wayne State 0 Augustana(SD) 1 Northern State 14 Wayne State 7 Peru State 22 Wayne State 13 Wayne State 19 Weyne State 14 Hastings 19 Wayne State 14 Wayne State 19 Neb.Wesleyan 7 Wayne State 19 Doane 13 1956 - Coach Barney Lewellyn (1-8-0) 14 Mayne State 10 Augustana(SD) 27 Wayne State 6 10 Wayne State 31 Dana 7 14 Hastings 32 Wayne State 6 10 Vearne State 41 Wayne State 6 10 Vearne State 26 Wayne State 7	Wayne State 41 Peru State Wayne State 34 Huron 1963 - Coach John Jermier (4-5-0) Wayne State 34 Hastings 34 St.Mary/Plains Kearney State 51 Wayne State 34 Hastings 18 Wayne State 39 Doane Wayne State Wayne State 19 Chadron State Nayne State Wayne State 19 Wayne State 19 Wayne State 20 Wayne State 21 Wayne State 22 Peru State 40 Wayne State 24 Peru State 40 Wayne State 33 Wayne State 34 Wayne State 34 Wayne State 35 Midland 34 Wayne State 1 St.Mary/Plains 34 Wayne State 1 Wayne State 1 Wayne State 1 Wayne State 1
Wayne State21Chadron State0Wayne State21Kearney State0Wayne State21Kearney State0H955 - Coach Barney Lewellyn (4-4-1)1Wayne State0Augustana(SD)Northern State12Wayne StatePeru State22Wayne State13Wayne State22Wayne State14Hastings19Neb. Wesleyan1Wayne State19Neb. Wesleyan1Wayne State19Neb. Wesleyan1Wayne State19Doane13H956 - Coach Barney Lewellyn (1-8-0)1Augustana(SD)27Wayne State0Wayne State31Dana7Hastings32Wayne State0Neb. Wesleyan34Wayne State6Wayne State10Dana7Hastings32Wayne State0Kearney State26Wayne State0Chadron State26Wayne State0Kearney State26Wayne State0Chadron State26Wayne State0Wayne State14Dana7Hastings39Wayne State0Kearney State26Wayne State0Neb. Wesleyan7Wayne State0Neb. Wesleyan7Wayne State0State39Wayne State0Chadron State39Wayne Stat	Wayne State 34 Huron 1963 - Coach John Jermier (4-5-0) Wayne State 34 Kearney State 34 St.Mary/Plains Kearney State 31 Wayne State Hastings 18 Wayne State Wayne State 39 Doane Wayne State 19 Chadron State Neb. Wesleyan 19 Wayne State Midland 53 Wayne State Huron 27 Wayne State Huron 27 Wayne State Wayne State 18 St.Mary/Plains NW Missouri State 18 Wayne State Wayne State 33 Wayne State Wayne State 18 St.Mary/Plains NW Missouri State 18 Wayne State Wayne State Wayne State 12 William Jewell Wayne State 13 St.Mary/Plains Wayne State 17 Peru State Wayne State 27 Hastings Widland 26 Wayne State Wayne State 17 Peru State
Wayne State21Kearney State0Wayne State20Doane12 1955 - Coach Barney Lewellyn (4-4-1) 1Wayne State0Augustana(SD)0Northern State22Wayne State13Peru State22Wayne State13Wayne State19Neyne State21Wayne State25Midland14Hastings19Neyne State9Wayne State27Chadron State0Wayne State19Doane13 1956 - Coach Barney Lewellyn (1-8-0) 1Augustana(SD)27Wayne State0Wayne State31Dana7Hastings32Wayne State0Neb. Wesleyan34Wayne State0Mayne State31Dana7Hastings32Wayne State0Chadron State26Wayne State0Chadron State26Wayne State0Chadron State26Wayne State0Chadron State14Dana7Hastings39Wayne State0Chadron State26Wayne State0Chadron State14Dana7Hastings39Wayne State0Chadron State14Dana7Hastings39Wayne State0Chadron State14Dana7Hastings39Wayne State0 </td <td>1963 - Coach John Jermier (4-5-0) Wayne State 34 Kearney State 51 Wayne State 39 Doane Wayne State Neb. Wesleyan 19 Wayne State 52 Peru State 46 Huron 27 Wayne State 46 St.Mary/Plains NW Missouri State 18 Wayne State 47 Wayne State 19 Wayne State 19 Wayne State 10 Wayne State 17 Wayne</td>	1963 - Coach John Jermier (4-5-0) Wayne State 34 Kearney State 51 Wayne State 39 Doane Wayne State Neb. Wesleyan 19 Wayne State 52 Peru State 46 Huron 27 Wayne State 46 St.Mary/Plains NW Missouri State 18 Wayne State 47 Wayne State 19 Wayne State 19 Wayne State 10 Wayne State 17 Wayne
1955 - Coach Barney Lewellyn (4-4-1)Wayne State0Wayne State1Peru State22Wayne State13Wayne State22Wayne State13Wayne State22Wayne State13Hastings19Wayne State27Chadron State0Kearney State19Doane131956 - Coach Barney Lewellyn (1-8-0)Augustana(SD)27Wayne State31Dana7Hastings32Wayne State10Mayne State31Dana7Hastings32Wayne State0Neb.Wesleyan34Wayne State0Neb.Wesleyan34Wayne State0Kearney State26Peru State41Wayne State0Chadron State26Wayne State0Chadron State26Wayne State0Chadron State26Wayne State0Neb.Wesleyan7Wayne State0Neb Wesleyan7Wayne State0Chadron State26Wayne State0Neb.Wesleyan7Wayne State0Neb.Wesleyan7Wayne State0Chadron State13Wayne State0Chadron State13Wayne State<	Wayne State 34 St.Mary/Plains Kearney State 51 Wayne State Hastings 18 Wayne State Wayne State 39 Doane Wayne State 19 Chadron State Neb. Wesleyan 19 Wayne State Wayne State 19 Wayne State Wayne State 52 Peru State Wayne State 52 Peru State Huron 27 Wayne State 1964 - Coach John Jermier (6-2-0) Wayne State Wayne State 46 St.Mary/Plains NW Missouri State 18 Wayne State Wayne State 33 Wayne State Wayne State 12 William Jewell Wayne State 30 Chadron State Wayne State 35 Midland 1965 - Coach John Jermier (6-4-0) Wayne State 17 Wayne State 1 St.Mary/Plains Wayne State 1 St.Mary/Plains Wayne State 1 Chadron State Wayne State 1 Chadron State Wayne State 17 Peru State Wayne State 27 Chadron State Wayne State 17 Chadron State
1955 - Coach Barney Lewellyn (4-4-1) Wayne State0Augustana(SD)0Northern State14Wayne State7Peru State22Wayne State13Wayne State25Midland14Hastings19Wayne State9Wayne State25Midland14Hastings19Wayne State9Wayne State19Neb. Wesleyan7Wayne State19Neb. Wesleyan7Wayne State19Doane13 1956 - Coach Barney Lewellyn (1-8-0) 14Augustana(SD)27Wayne State0Neb. Wesleyan32Wayne State0Neb. Wesleyan34Wayne State0Neb. Wesleyan32Wayne State0Caarney State26Wayne State0Chadron State26Wayne State0Chadron State26Wayne State0Chadron State14Dana7 1957 - Coach Barney Lewellyn (1-6-1) Wayne State0Wayne State14Dana7Hastings39Wayne State0Peru State34Wayne State0Chadron State14Dana7 1957 - Coach Barney Lewellyn (1-6-1) Wayne State0Wayne State14Dana7Hastings39Wayne State0Neb. Wesleyan7Wayne State1 <t< td=""><td>Wayne State 34 St.Mary/Plains Kearney State 51 Wayne State Hastings 18 Wayne State Wayne State 39 Doane Wayne State 19 Chadron State Neb. Wesleyan 19 Wayne State Wayne State 19 Wayne State Wayne State 52 Peru State Wayne State 52 Peru State Huron 27 Wayne State 1964 - Coach John Jermier (6-2-0) Wayne State Wayne State 46 St.Mary/Plains NW Missouri State 18 Wayne State Wayne State 33 Wayne State Wayne State 12 William Jewell Wayne State 30 Chadron State Wayne State 35 Midland 1965 - Coach John Jermier (6-4-0) Wayne State 17 Wayne State 1 St.Mary/Plains Wayne State 1 St.Mary/Plains Wayne State 1 Chadron State Wayne State 1 Chadron State Wayne State 17 Peru State Wayne State 27 Chadron State Wayne State 17 Chadron State</td></t<>	Wayne State 34 St.Mary/Plains Kearney State 51 Wayne State Hastings 18 Wayne State Wayne State 39 Doane Wayne State 19 Chadron State Neb. Wesleyan 19 Wayne State Wayne State 19 Wayne State Wayne State 52 Peru State Wayne State 52 Peru State Huron 27 Wayne State 1964 - Coach John Jermier (6-2-0) Wayne State Wayne State 46 St.Mary/Plains NW Missouri State 18 Wayne State Wayne State 33 Wayne State Wayne State 12 William Jewell Wayne State 30 Chadron State Wayne State 35 Midland 1965 - Coach John Jermier (6-4-0) Wayne State 17 Wayne State 1 St.Mary/Plains Wayne State 1 St.Mary/Plains Wayne State 1 Chadron State Wayne State 1 Chadron State Wayne State 17 Peru State Wayne State 27 Chadron State Wayne State 17 Chadron State
1955 - Coach Barney Lewellyn (4-4-1)Wayne State0Mayne State1Peru State22Wayne State13Wayne State25Midland14Hastings19Wayne State25Wayne State19Wayne State19Wayne State19Wayne State19Wayne State19Wayne State19Neb. Wesleyan7Wayne State27Chadron State0Wayne State10Augustana (SD)27Wayne State10Augustana (SD)27Wayne State0Wayne State10Anagustana (SD)27Wayne State0Neb. Wesleyan34Wayne State0Neb. Wesleyan34Wayne State0Coane32Wayne State0Chadron State26Wayne State0Neb. Wesleyan7Wayne State0Chadron State10Peru State39Wayne State0Neb. Wesleyan7Wayne State0Neb. Wesleyan7Wayne State0Chadron State10Wayne State0Neb. Wesleyan10Wayne State0Chadron State13Wayne State0Neb. Wesleyan20Wayne State <td>Kearney State 51 Wayne State Hastings 18 Wayne State Wayne State 39 Doane Wayne State 19 Chadron State Neb. Wesleyan 19 Wayne State Midland 53 Wayne State Mayne State 52 Peru State Huron 27 Wayne State 1964 - Coach John Jermier (6-2-0) Wayne State 8 Wayne State 46 St.Mary/Plains NW Missouri State 18 Wayne State 8 Wayne State 47 Peru State Wayne State 50 Hastings Wayne State 50 Hastings Wayne State 50 Hastings Wayne State 17 Peru State Wayne State<</td>	Kearney State 51 Wayne State Hastings 18 Wayne State Wayne State 39 Doane Wayne State 19 Chadron State Neb. Wesleyan 19 Wayne State Midland 53 Wayne State Mayne State 52 Peru State Huron 27 Wayne State 1964 - Coach John Jermier (6-2-0) Wayne State 8 Wayne State 46 St.Mary/Plains NW Missouri State 18 Wayne State 8 Wayne State 47 Peru State Wayne State 50 Hastings Wayne State 50 Hastings Wayne State 50 Hastings Wayne State 17 Peru State Wayne State<
Wayne State0Augustana(SD)0Peru State14Wayne State7Peru State22Wayne State13Wayne State25Midland14Hastings19Wayne State9Wayne State19Neb. Wesleyan7Wayne State27Chadron State0Kearney State19Doane13 1956 - Coach Barney Lewellyn (1-8-0) 14Augustana(SD)27Wayne State6Wayne State31Dana7Hastings32Wayne State6Wayne State31Dana7Hastings32Wayne State6Wayne State31Dana7Hastings32Wayne State6Joane32Wayne State6Joane32Wayne State6Joane32Wayne State0Chadron State26Wayne State0Chadron State14Dana7Hastings39Wayne State0Chadron State14Dana7Hastings39Wayne State0Veb. Wesleyan7Wayne State0Veb. Wesleyan7Wayne State0Neb. Wesleyan7Wayne State0Chadron State13Wayne State0Chadron State13Wayne State0Chadron State13Wayne State0 </td <td>Hastings18Wayne StateWayne State39DoaneWayne State19Chadron StateNeb. Wesleyan19Wayne StateMidland53Wayne StateWayne State52Peru StateHuron27Wayne State1964Coach John Jermier (6-2-0)Wayne State3Wayne State3Wayne State3Wayne State3Wayne State3Wayne State47Peru State39Wayne State1965Wayne State30Wayne State50HastingsWayne State1St.Mary/PlainsWayne State1St.Mary/PlainsWayne State1St.Mary/PlainsWayne State1St.Mary/PlainsWayne State1St.Mary/PlainsWayne State1Wayne State27Wayne State27Wayne State24Wayne State24Wayne State24Wayne State24William26Wayne State24Wayne State24<</td>	Hastings18Wayne StateWayne State39DoaneWayne State19Chadron StateNeb. Wesleyan19Wayne StateMidland53Wayne StateWayne State52Peru StateHuron27Wayne State1964Coach John Jermier (6-2-0)Wayne State3Wayne State3Wayne State3Wayne State3Wayne State3Wayne State47Peru State39Wayne State1965Wayne State30Wayne State50HastingsWayne State1St.Mary/PlainsWayne State1St.Mary/PlainsWayne State1St.Mary/PlainsWayne State1St.Mary/PlainsWayne State1St.Mary/PlainsWayne State1Wayne State27Wayne State27Wayne State24Wayne State24Wayne State24Wayne State24William26Wayne State24Wayne State24<
Northern State14Wayne State7Peru State22Wayne State13Wayne State25Midland14Hastings19Wayne State9Wayne State19Neb.Wesleyan7Wayne State19Neb.Wesleyan7Wayne State19Doane131956 - Coach Barney Lewellyn (1-8-0)14Mayne State19Doane131956 - Coach Barney Lewellyn (1-8-0)14Augustana(SD)27Wayne State0Wayne State31Dana7Hastings32Wayne State0Neb. Wesleyan34Wayne State6Peru State41Wayne State6Doane32Wayne State0Kearney State26Wayne State0Chadron State26Wayne State0Kearney State14Dana7Hastings39Wayne State0Neb. Wesleyan7Wayne State0Peru State34Wayne State0Perus State39Wayne State0Neb. Wesleyan7Wayne State0Wayne State39Wayne State0State39Wayne State0State39Wayne State0State39Wayne State0State39Wayne State0State39Wayne State0<	Wayne State 39 Doane Wayne State 19 Chadron State Neb. Wesleyan 19 Wayne State Midland 53 Wayne State Wayne State 52 Peru State Wayne State 52 Peru State Huron 27 Wayne State 1964 - Coach John Jermier (6-2-0) Wayne State Wayne State 46 St.Mary/Plains NW Missouri State 18 Wayne State Wayne State 47 Peru State Wayne State 12 William Jewell Wayne State 30 Chadron State Wayne State 10 Hastings Wayne State 1 St.Mary/Plains Wayne State 1 St.Mary/Plains Wayne State 1 St.Mary/Plains Wayne State 17 Peru State Wayne State 27 Hastings Wayne State 27 Hastings Midland 26 Wayne State Wayne State 27 Hastings Midland 26 Wayne State Wayne State 27 Hastings Midland 26 Wayne State WW Missouri State 14 <t< td=""></t<>
Peru State 22 Wayne State 13 Wayne State 25 Midland 14 Hastings 19 Wayne State 9 Wayne State 19 Weyne State 9 Wayne State 19 Neb. Wesleyan 7 Wayne State 19 Doane 13 1956 - Coach Barney Lewellyn (1-8-0) 1 Augustana(SD) 27 Wayne State 6 Wayne State 31 Dana 7 Hastings 32 Wayne State 6 Wayne State 31 Dana 7 Hastings 32 Wayne State 6 Neb. Wesleyan 34 Wayne State 6 Peru State 41 Wayne State 0 Chadron State 26 Wayne State 0 Chadron State 26 Wayne State 0 Chadron State 26 Wayne State 0 Kearney State 14 Dana 7 Hastings 39 Wayne State 0 Chadron Sta	Wayne State 19 Chadron State Neb. Wesleyan 19 Wayne State Midland 53 Wayne State Wayne State 52 Peru State Huron 27 Wayne State 1964 - Coach John Jermier (6-2-0) Wayne State Wayne State 46 St.Mary/Plains NW Missouri State 18 Wayne State Wayne State 27 Peru State Wayne State 12 William Jewell Wayne State 30 Chadron State Wayne State 30 Hastings Wayne State 30 Midland 1965 - Coach John Jermier (6-4-0) Wayne State 1 Wayne State 1 St.Mary/Plains Wayne State 1 St.Mary/Plains Wayne State 1 Chadron State Wayne State 1 Chadron State Wayne State 27 Hastings Widland 26 Wayne State Wayne State 27 Hastings Midland 26 Wayne State Wayne State 27 Hastings Midland 26 Wayne State Wayne State 27 Hastings Midland
Wayne State25Midland14Hastings19Wayne State9Wayne State19Neb. Wesleyan7Wayne State27Chadron State0Kearney State6Wayne State0Wayne State19Doane131956 - Coach Barney Lewellyn (1-8-0)1Augustana(SD)27Wayne State6Wayne State31Dana7Hastings32Wayne State6Wayne State31Dana7Hastings32Wayne State6Wayne State32Wayne State6Wayne State26Wayne State6Doane32Wayne State0Chadron State26Wayne State0Chadron State26Wayne State0Chadron State26Wayne State0Wayne State14Dana71957 - Coach Barney Lewellyn (1-6-1)Wayne State0Wayne State14Dana7Hastings39Wayne State0Neb. Wesleyan7Wayne State0Doane26Wayne State0Chadron State13Wayne State0Chadron State13Wayne State0Chadron State13Wayne State0Chadron State20Wayne State7States20Wayne State7States20Wayne Sta	Neb. Wesleyan 19 Wayne State Midland 53 Wayne State Wayne State 52 Peru State Huron 27 Wayne State 1964 - Coach John Jermier (6-2-0) Wayne State 53 Wayne State 46 St.Mary/Plains NW Missouri State 18 Wayne State 30 Wayne State 17 Peru State Wayne State 19 Chadron State Wayne State 30 Chadron State Wayne State 35 Midland 1965 - Coach John Jermier (6-4-0) Wayne State 1 Wayne State 1 St.Mary/Plains Wayne State 1 St.Mary/Plains Wayne State 17 Peru State Wayne State 27 Chadron State Wayne State 27 Hastings Widland 26 Wayne State Nidalnd 26 Wayne State Nidalnd 26 Wayne State Wayne State 27 Hastings Widland 26 Wayne State Wayne State 27 Hastings Widland 26 Wayne State Wayne State 23 William Jewell <
Hastings19Wayne State9Wayne State19Neb.Wesleyan7Wayne State27Chadron State0Kearney State6Wayne State0Wayne State19Doane131956 - Coach Barney Lewellyn (1-8-0)1Mugustana(SD)27Wayne State6Wayne State31Dana7Hastings32Wayne State6Wayne State31Dana7Hastings32Wayne State6Yeb. Wesleyan34Wayne State6Year State41Wayne State6Doane32Wayne State0Coane32Wayne State0Chadron State26Wayne State0Chadron State26Wayne State0Veb.Wesleyan7Wayne State0Nayne State14Dana7Hastings39Wayne State0Nayne State6Midland6Doane26Wayne State0Nayne State39Wayne State0Chadron State13Wayne State0Chadron State13Wayne State0State2020Wayne State7State2020Wayne State7State2020Wayne State7State2020Wayne State7State2020	Midland 53 Wayne State Wayne State Peru State Huron 27 Wayne State 1964 - Coach John Jermier (6-2-0) Wayne State 46 St.Mary/Plains NW Missouri State 18 Wayne State 33 Wayne State 33 Wayne State Wayne State 47 Peru State Wayne State 12 William Jewell Wayne State 35 Midland Wayne State 35 Midland 1965 - Coach John Jermier (6-4-0) Wayne State 1 Wayne State 1 St.Mary/Plains Wayne State 17 Peru State Wayne State 27 Chadron State Wayne State 27 Chadron State Wayne State 17 Peru State Wayne State 27 Hastings Widland 26 Wayne State Widland 26 Wayne State WW Missouri State 14 Wayne State Wayne State 23 William Jewell Wayne State 24 William Jewell Wayne State 23 William Jewell
Wayne State19Neb. Wesleyan7Wayne State27Chadron State0Karney State6Wayne State0Wayne State19Doane131956 - Coach Barney Lewellyn (1-8-0)1Augustana(SD)27Wayne State6Wayne State31Dana7Augustana(SD)27Wayne State0Veb. Wesleyan34Wayne State0Veb. Wesleyan34Wayne State6Yoarne32Wayne State0Yearne State21Wayne State0Cearney State26Wayne State0Chadron State26Wayne State0Chadron State26Wayne State0Chadron State26Wayne State0Veb. Wesleyan7Wayne State0Veb. Wesleyan7Wayne State0Veb. Wesleyan7Wayne State0Veb. Wesleyan7Wayne State0Venrue State39Wayne State0Chadron State13Wayne State0State39Wayne State0Chadron State13Wayne State0State20Wayne State7States20Wayne State0State20Wayne State7States20Doane13Wayne State20Wayne State7State20D	Wayne State 52 Peru State Huron 27 Wayne State 1964 - Coach John Jermier (6-2-0) Wayne State Wayne State 46 St.Mary/Plains NW Missouri State 18 Wayne State Wayne State 33 Wayne State Wayne State 12 William Jewell Wayne State 30 Chadron State Wayne State 35 Midland 1965 - Coach John Jermier (6-4-0) Wayne State 1 Wayne State 1 St.Mary/Plains Wayne State 1 St.Mary/Plains Wayne State 1 Chadron State Wayne State 1 Chadron State Wayne State 27 Chadron State Wayne State 27 Chadron State Wayne State 27 Hastings Midland 26 Wayne State NW Missouri State 14 Wayne State Wayne State 23 William Jewell Wayne State 24 MinnMorris St. Cloud State 13 Wayne State
Wayne State27Chadron State0Kearney State6Wayne State0Wayne State19Doane13 1956 - Coach Barney Lewellyn (1-8-0) 1Augustana(SD)27Wayne State6Wayne State31Dana7Hastings32Wayne State0Veb.Wesleyan34Wayne State6Vidland15Wayne State6Vidland15Wayne State6Joane32Wayne State6Joane32Wayne State0Chadron State26Wayne State0Kearney State26Wayne State0Kearney State26Wayne State0Vayne State14Dana7H957 - Coach Barney Lewellyn (1-6-1)Wayne State0Wayne State14Dana7Hastings39Wayne State0Nayne State34Wayne State0Coane26Wayne State0Chadron State13Wayne State0Chadron State13Wayne State0State13Wayne State7Mayne State20Wayne State7State20Wayne State7Mayne State20Doane13Wayne State20Doane13Stebeleyan28Wayne State0	Huron27Wayne State1964 - CoachJcrWayne State46St.Mary/PlainsNW Missouri State8NW Missouri State8Wayne State33Wayne State12Wayne State12Wayne State39Wayne State30Wayne State30Mayne State30Mayne State30Mayne State1St.Mary/PlainsWayne State1St.Mary/PlainsWayne State1Wayne State1Wayne State1Wayne State1Wayne State26Wayne State27Wayne State27Wayne State27Wayne State27Wayne State24Williand26Wayne State23William JewellWayne State24William JewellWayne State34Winn-MorrisSt. Cloud State13Wayne State34
Kearney State6Wayne State0Wayne State19Doane131956 - Coach Barney Lewellyn (1-8-0)1Mugustana(SD)27Wayne State6Mayne State31Dana7Tastings32Wayne State0Veb. Wesleyan34Wayne State6Vidland15Wayne State6Doane32Wayne State6Doane32Wayne State6Doane32Wayne State0Coane32Wayne State0Chadron State26Wayne State0Chadron State14Dana7Tastings39Wayne State0Wayne State14Dana7Tastings39Wayne State0Veb. Wesleyan7Wayne State0Doane26Wayne State0Doane26Wayne State0Chadron State13Wayne State0Chadron State13Wayne State0State20Doane13Wayne State20Wayne State7Mayne State20Wayne State7State20Doane13Wayne State20Wayne State0Lindron State20Doane13Wayne State20Doane13Wayne State20Doane13Wayne State20D	1964 - Coach John Jermier (6-2-0) Wayne State 46 St.Mary/Plains NW Missouri State 18 Wayne State Wayne State 47 Peru State Wayne State 12 William Jewell Wayne State 39 Chadron State Wayne State 30 Chadron State Wayne State 35 Midland 1965 - Coach John Jermier (6-4-0) Wayne State 17 Wayne State 17 Peru State Wayne State 17 Peru State Wayne State 27 Chadron State Wayne State 27 Chadron State Wayne State 27 Hastings Midland 26 Wayne State Nidaland 26 Wayne State Niw Missouri State 14 Wayne State Wayne State Wayne State 23 William Jewell Wayne State 24 William Jewell Wayne State 24 WinnMorris St. Cloud State 13 Wayne State
1956 - Coach Barney Lewellyn (1-8-0) Augustana(SD) Wayne State 31 Hastings 32 Wayne State 31 Hastings 32 Wayne State 0 Neb.Wesleyan 34 Wayne State 0 Neb.Wesleyan 34 Wayne State 0 Midland 15 Wayne State 0 Kearney State 26 Wayne State 0 Kearney State 26 Wayne State 0 Chadron State 26 Wayne State 14 Dana 7 Hastings 39 Wayne State 0 Neb.Wesleyan 7 Wayne State 0 Neb.Wesleyan 7 Wayne State 0 Neb.Wesleyan 7 Wayne State 0 Doane 26 Wayne State 0 Chadron State 13 Wayne State 0 Chadr	Wayne State 46 St.Mary/Plains NW Missouri State 18 Wayne State Kearney State 33 Wayne State Wayne State 47 Peru State Wayne State 12 William Jewell Wayne State 30 Chadron State Wayne State 30 Chadron State Wayne State 30 Hastings Wayne State 1 St.Mary/Plains Wayne State 1 St.Mary/Plains Wayne State 1 St.Mary/Plains Wayne State 17 Peru State Wayne State 27 Chadron State Wayne State 27 Hastings Midland 26 Wayne State NW Missouri State14 Wayne State Wayne State Wayne State 23 William Jewell Wayne State 43 MinnMorris St. Cloud State 13 Wayne State
Barney Lewellyn (1-8-0)Augustana(SD)27Wayne State6Wayne State31Dana7Iastings32Wayne State0Veb. Wesleyan34Wayne State6Peru State41Wayne State6Carney State26Wayne State0Carney State26Wayne State0Chadron State26Wayne State0Chadron State26Wayne State0Chadron State26Wayne State0Veb. Wesleyan7Wayne State0Chadron State14Dana7HS57 - Coach Barney Lewellyn (1-6-1)7Wayne State14Veb. Wesleyan7Wayne State0Vebarne State6Vayne State6Oane26Wayne State0Chadron State13Wayne State0Chadron State13Wayne State0Chadron State20Wayne State7Mayne State20Mayne State7Mayne State7Mayne State7State10State20Wayne State7Mayne State7Mayne State7Mayne State7Mayne State7Mayne State7Mayne State7Mayne State7Mayne State7 <td>Wayne State 46 St.Mary/Plains NW Missouri State 18 Wayne State Kearney State 33 Wayne State Wayne State 47 Peru State Wayne State 12 William Jewell Wayne State 30 Chadron State Wayne State 30 Chadron State Wayne State 30 Hastings Wayne State 1 St.Mary/Plains Wayne State 1 St.Mary/Plains Wayne State 1 St.Mary/Plains Wayne State 17 Peru State Wayne State 27 Chadron State Wayne State 27 Hastings Midland 26 Wayne State NW Missouri State14 Wayne State Wayne State Wayne State 23 William Jewell Wayne State 43 MinnMorris St. Cloud State 13 Wayne State</td>	Wayne State 46 St.Mary/Plains NW Missouri State 18 Wayne State Kearney State 33 Wayne State Wayne State 47 Peru State Wayne State 12 William Jewell Wayne State 30 Chadron State Wayne State 30 Chadron State Wayne State 30 Hastings Wayne State 1 St.Mary/Plains Wayne State 1 St.Mary/Plains Wayne State 1 St.Mary/Plains Wayne State 17 Peru State Wayne State 27 Chadron State Wayne State 27 Hastings Midland 26 Wayne State NW Missouri State14 Wayne State Wayne State Wayne State 23 William Jewell Wayne State 43 MinnMorris St. Cloud State 13 Wayne State
1956 - Coach Barney Lewellyn (1-8-0) 1 Augustana(SD) 27 Wayne State 6 Nayne State 31 Dana 7 Hastings 32 Wayne State 0 Veb. Wesleyan 34 Wayne State 0 Veb. Wesleyan 34 Wayne State 0 Veru State 41 Wayne State 6 Vidland 15 Wayne State 0 Ocane 32 Wayne State 0 Chadron State 26 Wayne State 0 Chadron State 26 Wayne State 0 Veb. Wesleyan 7 Wayne State 0 Vearu State 34 Wayne State 0 Vearu State 6 Miciland 6 Vearu State 39 Wayne State 0 Vearu State 39 Wayne State 0	NW Missouri State 18 Wayne State Kearney State 33 Wayne State Wayne State 47 Peru State Wayne State 12 William Jewell Wayne State 39 Chadron State Wayne State 30 Hastings Wayne State 35 Midland 1965 - Coach John Jermier (6-4-0) Wayne State 1 Wayne State 1 St.Mary/Plains Wayne State 27 Chadron State Wayne State 27 Hastings Midland 26 Wayne State Nimalon 26 Wayne State Wayne State 27 Hastings Midland 26 Wayne State Wayne State 23 William Jewell Wayne State 54 MinnMorris St. Cloud State 13 Wayne State
Augustana(SD)27Wayne State6Wayne State31Dana7Jastings32Wayne State0Veb. Wesleyan34Wayne State0Veb. Wesleyan34Wayne State0Veru State41Wayne State6Joane32Wayne State6Joane32Wayne State0Carney State26Wayne State0Chadron State26Wayne State0Chadron State14Dana7Jastings39Wayne State0Veb. Wesleyan7Wayne State0Veb. Wesleyan7Wayne State0Vayne State6Midland6Joane26Wayne State0Vayne State13Wayne State0Vayne State14Jana7Vayne State15Wayne State0Vayne State13Wayne State0Vayne State13Wayne State0Vayne State13Wayne State7Wayne State20Wayne State7Wayne State20Oane13Wayne State20Oane13Wayne State20Oane13Wayne State20Oane13Wayne State20Oane13Wayne State20Oane13Wayne State20Wayne State7Wayn	Kearney State 33 Wayne State Wayne State 47 Peru State Wayne State 12 William Jewell Wayne State 39 Chadron State Wayne State 30 Hastings Wayne State 35 Midland 1965 - Coach John Jermier (6-4-0) Wayne State 1 St.Mary/Plains Wayne State 17 Peru State Wayne State 27 Chadron State Wayne State 27 Hastings Midland 26 Wayne State Nidland 26 Wayne State WW Missouri State 14 Wayne State Wayne State 23 William Jewell Wayne State 54 MinnMorris St. Cloud State 13 Wayne State
Wayne State31Dana7Iastings32Wayne State0Veb. Wesleyan34Wayne State26Veru State41Wayne State26Veru State41Wayne State6Joane32Wayne State0Gearney State26Wayne State0Chadron State26Wayne State0Chadron State26Wayne State0Chadron State26Wayne State0Vayne State14Dana7Iastings39Wayne State0Veb. Wesleyan7Wayne State0Vayne State6Midland6Joane26Wayne State0Chadron State13Wayne State0State13Wayne State0Vayne State20Wayne State0Statency State20Wayne State7Wayne State20Wayne State7Wayne State20Doane13Wayne State20Doane13Wayne State20Doane13Wayne State20Doane13Wayne State20Doane13Wayne State20Doane13Wayne State20Doane13Wayne State20Doane13Wayne State20Doane13Wayne State20Doane14Wayne S	Wayne State 47 Peru State Wayne State 12 William Jewell Wayne State 39 Chadron State Wayne State 50 Hastings Wayne State 35 Midland 1965 - Coach John Jermier (6-4-0) Wayne State 1 St.Mary/Plains Wayne State 17 Peru State Wayne State 17 Chadron State Wayne State 17 Chadron State Wayne State 27 Chadron State Wayne State 28 Wayne State Wayne State 26 Wayne State Num Missouri State14 Wayne State Wayne State Wayne State 23 William Jewell Wayne State 54 MinnMorris St. Cloud State 13 Wayne State
Hastings32Wayne State0Veb. Wesleyan34Wayne State26Veru State41Wayne State6Vidland15Wayne State6Joane32Wayne State0Zearney State26Wayne State0Chadron State26Wayne State0Joane32Wayne State0Chadron State26Wayne State0Vayne State14Dana7Hastings39Wayne State0Veb. Wesleyan7Wayne State0Nayne State6Miclland6Doane26Wayne State0Chadron State13Wayne State0Chadron State13Wayne State0State20Wayne State0Chadron State13Wayne State14State20Wayne State7Wayne State20Wayne State7Wayne State20Doane13Wayne State20Doane13Wayne State20Doane13Wayne State000Wayne State00Wayne28Wayne State0	Wayne State 12 William Jewell Wayne State 39 Chadron State Wayne State 50 Hastings Wayne State 38 Midland 1965 - Coach John Jermier (6-4-0) Wayne State 1 St.Mary/Plains 1 St.Mary/Plains Wayne State 17 Peru State Wayne State 27 Chadron State Wayne State 27 Hastings Midland 26 Wayne State Nidland 26 Wayne State Wayne State 23 William Jewell Wayne State 54 MinnMorris St. Cloud State 13 Wayne State
Neb. Wesleyan34Wayne State26Veru State41Wayne State6Joane32Wayne State0Carney State26Wayne State0Chadron State26Wayne State0Chadron State26Wayne State0Chadron State26Wayne State0Nayne State14Dana7HS57 - Coach Barney Lewellyn (1-6-1)Nayne State0Nayne State14Dana7Hastings39Wayne State0Neb. Wesleyan7Wayne State0Nayne State34Wayne State0Nayne State6Midland6Doane26Wayne State0Chadron State13Wayne State0State39Wayne State0State13Wayne State0State13Wayne State14Wayne State14Daane14State13Wayne State14Wayne State20Wayne State14Wayne State20Poane13Wayne State20Poane13Wayne State20Poane13Wayne State20Poane13Wayne State20Poane13Wayne State20Poane13Wayne State20Poane13Wayne State20Poane13Wayn	Wayne State 39 Chadron State Wayne State 50 Hastings Wayne State 35 Midland 1965 - Coach John Jermier (6-4-0) Wayne State 1 St.Mary/Plains Wayne State 17 Peru State Wayne State 27 Chadron State Wayne State 27 Hastings Midland 26 Wayne State NW Missouri State14 Wayne State Wayne State 23 William Jewell Wayne State 54 MinnMorris St. Cloud State 13 Wayne State
Peru State41Wayne State6Midland15Wayne State6Joane32Wayne State0Gearney State26Wayne State0Chadron State26Wayne State0Chadron State26Wayne State71957 - Coach Barney Lewellyn (1-6-1)Wayne State1Wayne State14Dana7Hastings39Wayne State0Veb. Wesleyan7Wayne State0Vayne State6Midland6Joane26Wayne State0Chadron State13Wayne State0Chadron State13Wayne State0State20Wayne State7Wayne State20Doane13Wayne State20Wayne State0	Wayne State 50 Hastings Wayne State 35 Midland 1965 - Coach John Jermier (6-4-0) Wayne State 1 St.Mary/Plains Wayne State 17 Peru State Wayne State 17 Chadron State Wayne State 27 Chadron State Wayne State 27 Hastings Midland 26 Wayne State NW Missouri State14 Wayne State Wayne State 23 Wilinar Jewell Wayne State 54 MinnMorris St. Cloud State 13 Wayne State
Midland 15 Wayne State 6 Joane 32 Wayne State 0 Gearney State 26 Wayne State 0 Chadron State 26 Wayne State 7 1957 - Coach Barney Lewellyn (1-6-1) Wayne State 1 Wayne State 14 Dana 7 Hastings 39 Wayne State 0 Ves Wesleyan 7 Wayne State 0 Ves Itate 34 Wayne State 0 Vayne State 6 Midland 6 Joane 26 Wayne State 0 Vayne State 39 Wayne State 0 Chadron State 13 Wayne State 0 State 39 Wayne State 0 State 20 Wayne State 0 State <t< td=""><td>Wayne State 35 Midland 1965 - Coach John Jermier (6-4-0) Wayne State 1 St.Mary/Plains Wayne State 17 Peru State Wayne State 47 Chadron State Wayne State 27 Hastings Midland 26 Wayne State Nidland 26 Wayne State NW Missouri State14 Wayne State Wayne State 23 William Jewell Wayne State 54 MinnMorris St. Cloud State 13 Wayne State</td></t<>	Wayne State 35 Midland 1965 - Coach John Jermier (6-4-0) Wayne State 1 St.Mary/Plains Wayne State 17 Peru State Wayne State 47 Chadron State Wayne State 27 Hastings Midland 26 Wayne State Nidland 26 Wayne State NW Missouri State14 Wayne State Wayne State 23 William Jewell Wayne State 54 MinnMorris St. Cloud State 13 Wayne State
Joane 32 Wayne State 0 Gearney State 26 Wayne State 0 Chadron State 26 Wayne State 7 957 - Coach Barney Lewellyn (1-6-1) Yayne State 7 Vayne State 14 Dana 7 Iastings 39 Wayne State 0 Veb. Wesleyan 7 Wayne State 0 Vayne State 6 Midland 6 Joane 26 Wayne State 0 Joane 13 Wayne State 0 Shadron State 13 Wayne State 0 State 20 Doane 13 13 Wayne State 0 Doane 13 16	1965 - Coach John Jermier (6-4-0) Wayne State 1 St.Mary/Plains Wayne State 17 Peru State 47 Chadron State 47 Wayne State 27 Hastings Midland Midland 26 Wayne State 14 Wayne State 23 William Jewell Winn-Morris St. Cloud State 13
Joane 32 Wayne State 0 Carney State 26 Wayne State 0 Chadron State 26 Wayne State 7 1957 - Coach Barney Lewellyn (1-6-1) Wayne State 7 Wayne State 14 Dana 7 Hastings 39 Wayne State 0 Veb. Wesleyan 7 Wayne State 0 Vayne State 34 Wayne State 0 Vayne State 6 Midland 6 Joane 26 Wayne State 0 Chadron State 13 Wayne State 0 Loane 26 Wayne State 0 L958 - Coach Russell Young (4-5-0) Jugustana(SD) 20 Wayne State 7 Wayne State 20 Doane 13 13 13 Vayne State 20 Doane 13 14	1965 - Coach John Jermier (6-4-0) Wayne State 1 St.Mary/Plains Wayne State 17 Peru State 47 Chadron State 28 Wayne State 27 Hastings Midland Midland 26 Wayne State 23 Wiliam Jewell Winn-Morris St. Cloud State 13 Wayne State 13
Chadron State 26 Wayne State 7 1957 - Coach Barney Lewellyn (1-6-1) Wayne State 1 Wayne State 14 Dana 7 Hastings 39 Wayne State 0 Veb. Wesleyan 7 Wayne State 0 Veru State 34 Wayne State 0 Vayne State 6 Midland 6 Ocane 26 Wayne State 0 Chadron State 13 Wayne State 0 State 13 Wayne State 0 Statenon State 20 Wayne State 7 Wayne State 20 Doane 13 Wayne State 20 Doane 13 Wayne State 20 Doane 13 Wayne State 0 Doane 13	Wayne State 1 St.Mary/Plains Wayne State 17 Peru State Wayne State 17 Chadron State Kearney State 28 Wayne State Wayne State 27 Hastings Midland 26 Wayne State NW Missouri State14 Wayne State Wayne State 23 William Jewell Wayne State 54 MinnMorris St. Cloud State 13 Wayne State
1957 - Coach Barney Lewellyn (1-6-1) Wayne State 14 Hastings 39 Wayne State 0 Veb. Wesleyan 7 Wayne State 0 Vayne State 34 Wayne State 0 Oane 26 Wayne State 0 Chadron State 13 Wayne State 0 Chadron State 13 Wayne State 0 1958 - Coach Russell Young (4-5-0) Hugustana(SD) 20 Wayne State 7 Wayne State 20 Doane 13 13 Veb. Wesleyan 28 Wayne State 0	Wayne State 1 St.Mary/Plains Wayne State 17 Peru State Wayne State 17 Chadron State Kearney State 28 Wayne State Wayne State 27 Hastings Midland 26 Wayne State NW Missouri State14 Wayne State Wayne State 23 William Jewell Wayne State 54 MinnMorris St. Cloud State 13 Wayne State
957 - Coach Barney Lewellyn (1-6-1) Vayne State 14 Dana 7 Iastings 39 Wayne State 0 Veb. Wesleyan 7 Wayne State 0 Vayne State 34 Wayne State 0 Vayne State 6 Midland 6 Vayne State 6 Midland 6 Joane 26 Wayne State 0 Chadron State 13 Wayne State 0 Stadron State 13 Wayne State 0 958 - Coach Russell Young (4-5-0) Mayne State 7 Maynes State 20 Doane 13 Vayne State 20 Doane 14 Wayne State 20 Doane 15 Mayne State 20 Doane 14 Wayne State 20 Doane 14 Wayne State 20 Doane 15	Wayne State 17 Peru State Wayne State 47 Chadron State Kearney State 28 Wayne State Wayne State 27 Hastings Midland 26 Wayne State NW Missouri State14 Wayne State Wayne State 23 William Jewell Wayne State 54 MinnMorris St. Cloud State 13 Wayne State
Wayne State 14 Dana 7 Iastings 39 Wayne State 0 Ieb. Wesleyan 7 Wayne State 0 Vayne State 34 Wayne State 0 Vayne State 6 Midland 6 Vayne State 6 Midland 6 Joane 26 Wayne State 0 Chadron State 13 Wayne State 0 State 13 Wayne State 0 958 - Coach Russell Young (4-5-0) Mayne State 7 Mayne State 20 Doane 13 Veyne State 20 Doane 13 Wayne State 0 20 Wayne State 7	Wayne State 47 Chadron State Kearney State 28 Wayne State Wayne State 27 Hastings Midland 26 Wayne State NW Missouri State14 Wayne State Wayne State 23 William Jewell Wayne State 54 MinnMorris St. Cloud State 13 Wayne State
Wayne State 1 Jastings 39 Wayne State 1 Veb. Wesleyan 7 Wayne State 6 Veru State 34 Wayne State 0 Vayne State 6 Midland 6 Doane 26 Wayne State 7 Gearney State 39 Wayne State 0 Chadron State 13 Wayne State 0 1958 - Coach Russell Young (4-5-0) Jugustana(SD) 20 Wayne State 7 Wayne State 20 Doane 13 Wayne State 0 Wayne State 20 Doane 13 14	Kearney State 28 Wayne State Wayne State 27 Hastings Midland 26 Wayne State NW Missouri State14 Wayne State Wayne State 23 William Jewell Wayne State 54 MinnMorris St. Cloud State 13 Wayne State
Mainings 00 Wayne State 0 Veb. Wesleyan 7 Wayne State 0 Vayne State 34 Wayne State 0 Vayne State 6 Midland 6 Jooane 26 Wayne State 0 Gearney State 39 Wayne State 0 Chadron State 13 Wayne State 0 Stata 13 Wayne State 0 Vayne State 20 Wayne State 7 Vayne State 20 Doane 1 Vayne State 20 Nayne State 1 Vayne State 20 Nayne 1 Vayne State 20 Nayne 1 Vayne State 0 1 1 Vayne State 0 1 1	Wayne State 27 Hastings Midland 26 Wayne State NW Missouri State14 Wayne State Wayne State 23 William Jewell Wayne State 54 MinnMorris St. Cloud State 13 Wayne State
Wayne State 0 Vayne State 34 Wayne State 0 Vayne State 6 Midland 6 Joane 26 Wayne State 7 Jearney State 39 Wayne State 0 Chadron State 13 Wayne State 0 Stadron State 13 Wayne State 0 958 - Coach Russell Young (4-5-0) 13 Wayne State 7 Wayne State 20 Doane 13 Jeb. Wesleyan 28 Wayne State 0	Midland 26 Wayne State NW Missouri State 14 Wayne State Wayne State 23 William Jewell Wayne State 54 MinnMorris St. Cloud State 13 Wayne State
Wayne State 6 Midland 6 Joane 26 Wayne State 7 Gearney State 39 Wayne State 0 Chadron State 13 Wayne State 0 Ugstana(SD) 20 Wayne State 7 Wayne State 20 Doane 13 Wayne State 20 Doane 13 Wayne State 0 Doane 13	NW Missouri State 14 Wayne State Wayne State 23 William Jewell Wayne State 54 MinnMorris St. Cloud State 13 Wayne State
Vayne State 26 Wayne State 7 Zearney State 39 Wayne State 0 Chadron State 13 Wayne State 0 1958 - Coach Russell Young (4-5-0) 4 13 Wayne State 14 Wayne State 20 Wayne State 7 14 Wayne State 20 Doane 13 14 Wayne State 20 Wayne State 0 14	Wayne State 23 William Jewell Wayne State 54 MinnMorris St. Cloud State 13 Wayne State
Joane 20 Wayne State 1 Gearney State 39 Wayne State 0 Chadron State 13 Wayne State 0 1958 - Coach Russell Young (4-5-0) Augustana (SD) 20 Wayne State 7 Wayne State 20 Doane 13 Jeb. Wesleyan 28 Wayne State 0	Wayne State 54 MinnMorris St. Cloud State 13 Wayne State
State 53 Wayne State 0 Stadron State 13 Wayne State 0 958 - Coach Russell Young (4-5-0) 1 1 Jugustana(SD) 20 Wayne State 7 Wayne State 20 Doane 13 Weyne State 20 Doane 13 Jeb. Wesleyan 28 Wayne State 0	St. Cloud State 13 Wayne State
Padron State 13 Wayne State 0 1958 - Coach Russell Young (4-5-0) 13 Mugustana(SD) 20 Wayne State 7 Wayne State 20 Doane 13 Web. Wesleyan 28 Wayne State 0	
1958 - Coach Russell Young (4-5-0) Augustana(SD) 20 Wayne State 7 Wayne State 20 Doane 13 Neb.Wesleyan 28 Wayne State 0	*Forteit
Augustana(SD) 20 Wayne State 7 Wayne State 20 Doane 13 Neb. Wesleyan 28 Wayne State 0	
Augustana(SD) 20 Wayne State 7 Wayne State 20 Doane 13 Neb.Wesleyan 28 Wayne State 0	1966 - Coach John Jermier (6-2-0)
Wayne State 20 Doane 13 Neb. Wesleyan 28 Wayne State 0	S.D. Southern 1 Wayne State
Veb.Wesleyan 28 Wayne State 0	South Dakota 40 Wayne State
	Wayne State 1 Midland
Kearney State 56 Wayne State 0	Wayne State 12 Hastings
	Wayne State 10 Kearney State
	Wayne State 13 Peru State
Norma State 61 Concerdia 14	Wayne State 34 Chadron State
	Wayne State 61 MinnMorris
	*Forfeit
	Tonen
959 - Coach Gwynn Christensen (4-4-1)	1967 - Coach John Jermier (6-4-0)
augustana(SD) 14 Wayne State 0	Wayne State 14 S.D. Southern
Doane 20 Wayne State 7	South Dakota 20 Wayne State
Vayne State 7 Neb. Wesleyan 0	Wayne State 32 Moorhead State
Cearney State 34 Wayne State 0	Wayne State 56 Hastings
	Kearney State 35 Wayne State
	Wayne State 14 Peru State
	William Jewell 40 Wayne State
	Wayne State 40 Chadron State
	St. Cloud State 9 Wayne State
	Wayne State 28 Midland
960 - Coach Gwynn Christensen (5-4-0)	
	1968 - Coach John Jermier (4-4-0)
Vayne State 21 Moorhead State 7	Wayne State 16 Midland
	Moorhead State 21 Wayne State
	Wayne State 20 Missouri Souther
	Chadron State 26 Wayne State
	Wayne State 16 Hastings
	Kearney State 23 Wayne State
	Wayne State 7 Peru State
	St. Cloud State 27 Wayne State
Joi - Obach Owynn Onristensen (4-5-0)	1969 - Coach Del Soltenberg (5-3-
vayne state 13 morningstue 14	Wayne State 1 Emporia State
	Hiram Scott 10 Wayne State
	Missouri Southern 14 Wayne State
Vayne State 19 Doane 7	Chadron State 34 Wayne State
Vayne State 23 Chadron State 0	Wayne State 26 Hastings
Vayne State 31 Neb. Wesleyan 0	Wayne State 0 Kearney State
	Wayne State 55 Peru State
incoln (Mo) 20 Wayne State 13	
nincoln (Mo) 20 Wayne State 13 Peru State 27 Wayne State 7	Wayne State49Southwest StateWayne State30Lea (MN)



YEAR-BY-YEAR RESULTS



1989 - Coach Dennis Wagner (4-7-0)

35

S. Dakota

\bigcirc				
1970 - Coach I	Del	Stoltenberg (7-3	8-0)	1977
Wayne State	31	Emporia State	3	Wayne
Washburn	21	Wayne State	14	Dakota
Wayne State	21	NebOmaha	15	Wayne
Wayne State	14 16	Chadron State	7 0	Wayne Kearne
Wayne State Wayne State	16 24	Lea (MN) Kearney State	0	Wayne
Wayne State	69	Peru State	7	Wayne
Wayne State	34	Southwest State	14	Wayne
Hiram Scott	14	Wayne State	7	Washb
Franklin (IN)	40	Wayne State	12*	Wayne
*Mineral Water Bo	owl			
1971 - Coach I)el	Stoltenberg (4-5	5-0)	1978 Chadr
Emporia State	13	Wayne State	0	Dakota
Washburn	14	Wayne State	7	Wayne
NebOmaha	17	Wayne State	7	Wayne
Wayne State	15	Chadron State	14	Kearne
Wayne State	28	Lea (MN)	13	Wayne
Wayne State	28 7	Kearney State Peru State	0 6	Wayne
Wayne State Yankton	7	Wayne State	3	Wayne
Morningside	37	Wayne State	15	Wayne Empor
j		,		*Forfe
		Stoltenberg (3-2		
NebOmaha	44	Wayne State	0	1979
Emporia State MinnMorris	21 10	Wayne State Wayne State	0 6	Wayne
Midland	9	Wayne State	7	Wayne
Chadron State	30	Wayne State	8	Midlar
St. Cloud State	20	Wayne State	12	Missou Wayne
Kearney State	33	Wayne State	13	Wayne
Wayne State	35	Peru State	28	Pittsbu
Wayne State	23	Yankton	7	Wayne
Wayne State	32	Neb. Wesleyan	6	Misson
1072 Georb T		64-141 (6. (Kearn
	16	Stoltenberg (6-2 Neb. Wesleyan	14	
Wayne State Wayne State	14	Missouri Rolla	14	1980
Wayne State	20	MinnMorris	17	Wayne
Wayne State	34	Midland	0	Midlar
Wayne State	13	Chadron State	7	Missou
Wayne State	41	St. Cloud State	14	Wayne Wayne
Kearney State	21	Wayne State	0	Pittsbu
Peru State	20	Wayne State	16	Wayne
Wayne State	21	Iowa Wesleyan	3	Misson
1974 - Coach I)el	Stoltenberg (4-6	6-0)	Kearn
William Penn	1	Wayne State	0*	1981
Northern State	41	Wayne State	21	Chadr
Midland	1	Wayne State	0*	Wayne
Doane Warma State	27 33	Wayne State Dakota State	7 14	Wayne
Wayne State Chadron State	14	Wayne State	7	Kearn
Kearney State	13	Wayne State	12	Misson
Wayne State	14	Peru State	7	Wayne
Wayne State	43	Iowa Wesleyan	0	Washk
Wayne State	14	Black Hills State	7	Pittsbu
*Forfeit				Wayne Missou
1975 - Coach T)el	Stoltenberg (5-5	5-0)	1,113500
William Penn	28	Wayne State	14	1982
Northern State	15	Wayne State	12	Chadr
Wayne State	16	Midland	6	Doane
Wayne State	25	Doane	14	Wayne
Wayne State	46	Dakota State	14	Kearn
Chadron State	3	Wayne State	0	Missou Fort Ha
Kearney State	12	Wayne State	6	Washb
Wayne State	28	Peru State	7 7	Pittsbu
Northwestern(IA)		Wayne State		Wayne
Wayne State	23	Black Hills State	14	Missou
	Del	Stoltenberg (3-8	B-0)	1000
Northern State	27	Wayne State	14	1983 ·
Missouri Rolla	17	Wayne State	0	Chadr
NW Missouri	17	Wayne State	15	Hastin Midlar
Wayne State	14	Midland Wayne State	0 29	Wayne
Chadron State	34 38	Wayne State	29 0	Fort Ha
Northern Iowa Black Hills State	38 25	Wayne State Wayne State	6	Washk
Wayne State	19	Northwestern (L		Pittsbu
Wayne State	20	Peru State	0	Empor
Dakota State	24	Wayne State	14	Missou
Kearney State	21	Wayne State	0	Kearne
				1

)el 14	Stoltenberg (7-3 Northern State	3-0) 11
ayne State akota State	7	Wayne State	6
ayne State	22	Midland	14
ayne State	13	Missouri Southe	
arney State	20	Wayne State	6
ayne State	21	Missouri Wester	n15
ayne State	30	Pittsburg State	7
ayne State	21	Fort Hays State	17
ashburn	24	Wayne State	17
ayne State	25	Emporia State	9
		-	
)el 34	Stoltenberg (4-	4-2)
hadron State	13	Wayne State	9
kota State		Wayne State	
ayne State	39	Midland Missouri Southo	14
ayne State	16 39	Missouri Southe Wayne State	
arney State ayne State	36	Missouri Wester	0
ayne State	1	Pittsburg State	0*
			17
ayne State	17 7	Fort Hays State Washburn	
ayne State	1 28		6 14
nporia State orfeit	40	Wayne State	14
79 - Cosch T)e1	Stoltenberg (4-	5.11
	9 ei		9 9
ayne State	9 24	Chadron State	9 22
ayne State dland	24 24	Dakota State Wayne State	
			9
ssouri Western	24 12	Wayne State	10 9
ayne State	12	Fort Hays State Washburn	9 6
ayne State tsburg State		Washburn Wayne State	6 7
tsburg State avne State	35 7		
ayne State ssouri Southerr		Emporia State Wayne State	6 14
arney State	24	Wayne State	7
		Stoltenberg (4-	
ayne State	14	Chadron State	9
dland	24	Wayne State	13
ssouri Western		Wayne State	34
ayne State	34	Fort Hays State	30
ayne State	24	Washburn	18
tsburg State	37	Wayne State	7
ayne State	20	Emporia State	0
ssouri Southerr arney State	114 30	Wayne State Wayne State	13 7
		Stalta - 1 (4)	c
181 - Coach L 1adron State	16	Stoltenberg (4- Wayne State	6-0) 13
ayne State	51	Midland	21
	34	Yankton	0
ayne State arney State	34 23	Wayne State	0
arney State ssouri Western		Wayne State Wayne State	13
	36 24	Fort Hays State	13
ayne State	24 10		18
ashburn tsburg State	26	Wayne State Wayne State	0
-	26 20		17
ayne State ssouri Southerr		Emporia State Wayne State	11
SSOULI SOULILETI	.20	wayite oldle	19
02 Ceash T		Stoltenberg (2-	
	14	Wayne State	0
adron State		Monroe Cr.	10
adron State	15	Wayne State	12
adron State ane ayne State	15 31	Midland	25
adron State oane ayne State arney State	15 31 28	Midland Wayne State	25 16
adron State oane ayne State arney State ssouri Western	15 31 28 17	Midland Wayne State Wayne State	25 16 0
adron State oane ayne State arney State ssouri Western rt Hays State	15 31 28 17 17	Midland Wayne State Wayne State Wayne State	25 16 0 6
aadron State pane ayne State arney State ssouri Western rt Hays State ashburn	15 31 28 17 17 19	Midland Wayne State Wayne State Wayne State Wayne State	25 16 0 6 13
aadron State pane ayne State arney State ssouri Western rt Hays State ashburn tsburg State	15 31 28 17 17 19 28	Midland Wayne State Wayne State Wayne State Wayne State Wayne State	25 16 0 6 13 7
aadron State oane ayne State arney State ssouri Western rt Hays State ashburn tsburg State ayne State	15 31 28 17 17 19 28 17	Midland Wayne State Wayne State Wayne State Wayne State Wayne State Emporia State	25 16 0 6 13 7 6
adron State ane ayne State arney State ssouri Western rt Hays State sshburn tsburg State ayne State	15 31 28 17 17 19 28 17	Midland Wayne State Wayne State Wayne State Wayne State Wayne State	25 16 0 6 13 7
adron State ane ayne State arney State ssouri Western rt Hays State shburn tsburg State ayne State ssouri Southern 83 - Coach F	15 31 28 17 19 28 17 28 17 28 17 28	Midland Wayne State Wayne State Wayne State Wayne State Emporia State Wayne State Wayne State	25 16 0 6 13 7 6 0 -0)
adron State ane ayne State arney State ssouri Western rt Hays State sishburn tsburg State ssouri Southern 83 - Coach F adron State	15 31 28 17 19 28 17 28 17 28 17 28 17 28 17 28 17 123	Midland Wayne State Wayne State Wayne State Wayne State Emporia State Wayne State e Chapman (1-9 Wayne State	25 16 0 6 13 7 6 0 -0) 0
adron State anne ayne State arney State ssouri Western rt Hays State ashburn tisburg State ayne State ssouri Southern 83 - Coach F aadron State stings	15 31 28 17 19 28 17 123 17 123 Pete 10 20	Midland Wayne State Wayne State Wayne State Wayne State Emporia State Wayne State e Chapman (1-9 Wayne State Wayne State	25 16 0 6 13 7 6 0 -0) 7
aadron State aane ayne State arney State ssouri Western rt Hays State ashburn tsburg State ssouri Southern 83 - Coach F aadron State stings dland	15 31 28 17 17 28 17 28 17 23 28 17 23 28 17 23 28 17 23 28 17 23 28 17 28 17 28 17 28 17 28 17 28 17 28 17 28 28 17 28 28 28 28 28 28 28 28 28 28 28 28 28	Midland Wayne State Wayne State Wayne State Wayne State Emporia State Wayne State Chapman (1-9 Wayne State Wayne State Wayne State	25 16 0 6 13 7 6 0 -0) 0 7 30
aadron State aane ayne State arney State ssouri Western rt Hays State sishburn tsburg State yrne State ssouri Southern 83 - Coach F aadron State stings dland ayne State	15 31 28 17 19 28 17 23 17 23 17 23 10 20 53 13	Midland Wayne State Wayne State Wayne State Wayne State Emporia State Wayne State Chapman (1-9 Wayne State Wayne State Wayne State Missouri Wester	25 16 0 6 13 7 6 0 -0) 0 7 30 cn 9
aadron State Jane ayne State arney State ssouri Western rt Hays State ashburn tsburg State ssouri Southern 83 - Coach F hadron State tstings dland ayne State rt Hays State	15 31 28 17 19 28 17 23 17 23 17 23 10 20 53 13 38	Midland Wayne State Wayne State Wayne State Wayne State Emporia State Wayne State e Chapman (1-9 Wayne State Wayne State Wayne State Missouri Wester Wayne State	25 16 0 6 13 7 6 0 -0) 0 7 30 cn 9 14
aadron State aane ayne State arney State ssouri Western rt Hays State ayne State ssouri Southerr 83 - Coach F haadron State stings dland ayne State rt Hays State	15 31 28 17 19 28 17 20 20 53 13 38 13	Midland Wayne State Wayne State Wayne State Wayne State Emporia State Wayne State Chapman (1-9 Wayne State Wayne State Wayne State Wayne State Wayne State Wayne State Wayne State	25 16 0 6 13 7 6 0 -0) 0 7 30 cn 9 14 6
aadron State aane ayne State arney State ssouri Western rt Hays State sibburn tsburg State ssouri Southern 83 - Coach F haadron State stings diand ayne State ashburn tsburg State	15 31 28 17 19 28 17 123 28 17 123 20 53 13 38 13 34	Midland Wayne State Wayne State Wayne State Emporia State Wayne State Wayne State Chapman (1-9 Wayne State Wayne State Wayne State Missouri Wester Wayne State Wayne State Wayne State Wayne State Wayne State	25 16 0 6 13 7 6 0 -0) 0 7 30 9 14 6 20
aadron State aane aarney State assouri Western rt Hays State sabhurn tsburg State ssouri Southern 083 - Coach F hadron State ustings dland ayne State rt Hays State ashburn tsburg State nporia State	15 31 28 17 19 28 17 23 10 20 53 13 38 13 34 14	Midland Wayne State Wayne State Wayne State Wayne State Emporia State Wayne State Chapman (1-9 Wayne State Wayne State Wayne State Wayne State Wayne State Wayne State Wayne State Wayne State Wayne State Wayne State	25 16 0 6 13 7 6 0 -0) 0 7 30 7 30 14 6 20 13
aadron State oane ayne State ayne State ssouri Western rt Hays State sshburn tsburg State ssouri Southern 83 - Coach F hadron State ustings diland ayne State ashburn tsburg State	15 31 28 17 19 28 17 23 10 20 53 13 38 13 34 14	Midland Wayne State Wayne State Wayne State Emporia State Wayne State Wayne State Chapman (1-9 Wayne State Wayne State Wayne State Missouri Wester Wayne State Wayne State Wayne State Wayne State Wayne State	25 16 0 6 13 7 6 0 -0) 0 7 30 9 14 6 20



After coaching WSC football for six seasons, Pete Chapman became the school's first fulltime athletic director after the 1988 season.

1984 - Coach	Pete	Chapman (8-3	-0)
Morningside	20	Wayne State	10
Wayne State	36	Chadron State	7
Wayne State	40	Hastings	6
Wayne State	44	Midland	28
Wayne State	31	Missouri Wester	n22
Wayne State	1	Fort Hays State	0*
Wayne State	27	Washburn	7
Wayne State	34	Pittsburg State	16
Wayne State	30	Emporia State	7
Missouri Souther	n24	Wayne State	23
Kearney State *Forfeit	24	Wayne State	13

1985 - Coach H	Pete	Chapman (4-6-	-0)
Morningside	34	Wayne State	10
Chadron State	16	Wayne State	12
Wayne State	37	Midland	13
Kearney State	35	Wayne State	7
Wayne State	14	Missouri Wester	n 8
Fort Hays State	26	Wayne State	21
Wayne State	18	Washburn	17
Pittsburg State	50	Wayne State	29
Emporia State	26	Wayne State	24
Wayne State	27	Missouri Souther	rn17
1986 - Coach E	Poto	Chapman (2-9-	0)
Wayne State	18	Morningside	0
Augustana(SD)	7	Wayne State	3
Wayne State	10	Southwest State	3
Kearney State	27	Wayne State	3
Missouri Western		Wayne State	0
Fort Havs State	14	Wayne State	0
Washburn	31	Wayne State	6
Pittsburg State	38	Wayne State	7
Emporia State	30 43	Wayne State	22
Missouri Southeri		Wayne State	6
MinnMorris	31	Wayne State	10
MinnMorris	31	wayne State	10
1987 - Coach H	Pete	Chapman (2-7-	-1)
NebOmaha	49	Wayne State	0
Augustana(SD)	27	Wayne State	14
Southwest State	55	Wayne State	14
Wayne State	10	Missouri Wester	n10
Emporia State	21	Wayne State	12
Fort Hays State	29	Wayne State	24
Wayne State	1	Washburn	0*
Pittsburg State	76	Wayne State	6
Wayne State	12	Missouri Souther	rn10
Kearney State *Forfeit	17	Wayne State	7
1011011			
1988 - Coach H	Pete	Chapman (0-1)	1-0)
NebOmaha	38	Wayne State	10
St. Cloud State	47	Wayne State	6
D 1	~ 1		

34

52

31

49

55

37

77

Wayne State

Wavne State

Wayne State

Wayne State

Wayne State

Wayne State

Wayne State

Wayne State

Wavne State

14

22

7

12

3

3

0

0

0

Wayne State St. Cloud State 28 Wayne State 0 Minn.-Morris 30 . Wayne State 6 Wayne State 20 Minot State 14 Emporia State 31 Wavne State 10 Wayne State 23 Evangel 9 Wayne State 26 Westmar 22 Kearney State 20 Wayne State 7 Fort Hays State 38 Wayne State 7 Wayne State 21 Benedictine(KS) 16 Northwestern(IA) 31 Wayne State 7 1990 - Coach Dennis Wagner (7-4-0) Wayne State Neb.-Omaha 24 17 Wavne State 28 Evangel 20 Minn.-Morris Wavne State 42 14 Wayne State 22 Bemidji State 0 Emporia State 29 Wavne State 3 Chadron State 30 Wayne State 3 Wayne State 17 Missouri Western14 Kearney State Wayne State 41 17 Wayne State 13 Fort Hays State 3 Benedictine(KS) 13 Wavne State 46 Northwestern(IA)18 Wavne State 23 1991 - Coach Dennis Wagner (3-7-0) Missouri Western 46 Wayne State 27 Neb.-Omaha Wavne State 28 0 Wayne State 16 Morningside Wayne State Wis.-Stevens Pt. 17 22 Fort Hays State 28 Wayne State 20 Wayne State 17 Neb.-Kearnev 25 E. Texas State 54 Wayne State 16 Iowa Wesleyan 56 Wayne State 32 Wavne State 55 Chadron State 28 Northern State 35 Wayne State 33 1992 - Coach Dennis Wagner (5-4-1) Neb.-Omaha Wayne State 20 18 Morningside 24 Wayne State 7 Wayne State 44 Bemidji State 7 Wayne State Neb.-Kearney 42 Mayville State 7 Wayne State 7 2 Wayne State 35 St. Francis 21 Southwest State Wayne State 49 29 Michigan Tech 48 Wavne State 38 Wayne State 17 Peru State 17 Wayne State 42 Iowa Wesleyan 11 1993 - Coach Dennis Wagner (9-1-0) Wayne State 32 Neb.-Omaha 19 44 Morningside Wayne State 17 Wayne State Bemidji State 59 7 Wayne State 91 Mayville State 12 Wayne State Iowa Weslevan 41 12 Wayne State Neb.-Kearney 9 28 Wayne State 63 Southwest State 34 Wayne State 34 Michigan Tech 26 Wayne State 27 Peru State 0 Minn.-Duluth 29 Wayne State 28 1994 - Coach Dennis Wagner (7-3-0) Wayne State 40 Neb -Omaha 17 Wavne State Morningside 33 21 Wayne State 57 Northern State 14 Wayne State 33 Winona State 12 Wayne State 40 Iowa Wesleyan 17 29 Wayne State Neb.-Kearney 13 Wayne State 31 Southwest State 6 Moorhead State 33 Wayne State 31 Wavne State 53 Bemidii State 22 33 Peru State Wayne State 6 1995 - Coach Dennis Wagner (6-4-0) Wayne State Neb.-Omaha 37 30 Wayne State 31 Morningside 27 Northern State Wavne State 35 14 Winona State 36 Wayne State 21 Minn.-Duluth 22 Wayne State 15 Neb.-Kearnev 24 Wavne State 14 Wayne State 33 Southwest State 28 Moorhead State 51 Wayne State 28 Wayne State 55 Bemidji State 14 Iowa Wesleyan Wayne State 68 0

Baker

Missouri Western 35

Missouri Southern 38

Emporia State

Fort Hays State

Pittsburg State

Kearney State

Northern Iowa

Washburn



YEAR-BY-YEAR RESULTS



1996 - Coach I)enn	is Wagner (3-7)	2003
Wayne State	50	Emporia State	38	West
South Dakota	48	Wayne State	28	Nebr
Morningside	17	Wayne State	14	Winc
Moorhead State	28	Wayne State	21	Wayı
MinnDuluth	50	Wayne State	21	North
Wayne State	25	Southwest State	23	Minn
Northern State	37	Wayne State	22	Wayı
Wayne State	43	NebKearney	14	Wayı
W. New Mexico	34	Wayne State	26	Conc
Drake	54	Wayne State	41	Bemi
1007 0 1 7				MSU
1997 - Coach F			~	
South Dakota	59	Wayne State	0	2004
NW Missouri State Moorhead State	30	Wayne State	7	St. Cl
	62	Wayne State Wayne State	21 12	Nebr
Fort Hays State Drake	35	Wayne State	17	Wayı
Southwest State	29	Wayne State	21	Panh Minn
Wayne State	28	Northern State	14	Wayı
NebKearney	40	Wayne State	18	North
Wayne State	33	W. New Mexico	31	SWIN
Wayne State	57	Quincy	7	Wayı
,		. ,		Wind
1998-Coach K	evin	Haslam (1-10)		Bemi
South Dakota	24	Wayne State	14	
NW Missouri State	e51	Wayne State	2	2005
NW Oklahoma St.	27	Wayne State	7	St. Cl
Peru State	27	Wayne State	20	Nebr
Fort Hays State	28	Wayne State	7	Misse
Northern State	21	Wayne State	14	Panh
Wayne State	26	Moorhead State	7	Wayı
Chadron State	30	Wayne State	2	Wayı
Winona State	23	Wayne State	13	North
Minnesota-Duluth		Wayne State	13	Wayı
Quincy	30	Wayne State	9	Conc
				Winc
1999 - Coach F				Wayı
Nebraska-Kearne	-	Wayne State	17	
So. Dakota State	59	Wayne State	31	2006
Bemidji State	52 42	Wayne State	38 28	Uppe
Winona State Wayne State	42 35	Wayne State		Nebr
Moorhead State	31	Minn., Crookstor Wayne State	25	Chac
Wayne State	39	ConcSt. Paul	21	Wayı Wayı
Southwest State	44	Wayne State	16	Wayı
Minnesota Duluth	31	Wayne State	19	Bemi
Wayne State	70	Minn., Morris	21	Wayı
NW Oklahoma St.	71	Wayne State	30	Cond
				Wayı
2000 - Coach S	cott	Hoffman (2-8)		Winc
Nebraska-Kearne	y44	Wayne State	3	
So. Dakota State	65	Wayne State	3	2007
Bemidji State	24	Wayne State	21	Chac
Winona State	24	Wayne State	14	Nebr
Minn., Crookston		Wayne State	19	Wayı
Minn. St. Moorhead		Wayne State	0	MSU
ConcSt. Paul	37	Wayne State	34	Wayı
Wayne State	35	Southwest State	24	Wayı
MinnDuluth	45	Wayne State	13	Wayı
Wayne State	21	Minnesota, Morr	1SI4	Wayı
				Wayı
2001 - Coach S			-	Wayı
Nebraska-Kearne		Wayne State	9	Winc
Wayne State	21	Peru State	0	Misse * Mir
Northern State	28 13	Wayne State Bemidji State	6	* Mir
Way ne State Winona State	13 51		7 15	0000
Wayne State	28	Wayne State		2008
Minn. St. Moorhead		Minn., Crookstor Wayne State	6	Wayı Wayı
ConcSt. Paul	14	Wayne State	11	St. Cl
Southwest State	35	Wayne State	34	Minn
MinnDuluth	37	Wayne State	7	Wayı
Wayne State	36	Minnesota, Morr		Wayı
				Wayı
2002 - Coach S	cott	Hoffman (3-8)		Wayı
Morningside	24	Wayne State	21	Wayı
Nebraska-Kearne	y29	Wayne State	3	Wayı
Northern State	28	Wayne State	20	Wayı
Bemidji State	38	Wayne State	2	Chac
Winona State	55	Wayne State	17	* NC
Wayne State	17	MinnCrookstor		
MSU Moorhead	19	Wayne State	16	1
ConcSt. Paul	38	Wayne State	17	I.
Wayne State	16	SW Minn. State	13	
Minnesota-Duluth		Wayne State	3	
Wayne State	35	Minnesota-Morr	1914	

	Scott 35	Hoffman (3-8)	20 Wa
Western Illinois		Wayne State 3	
Nebraska-Kearne Winona State	9y32 38	Wayne State 21 Wayne State 13	Wa
Wayne State	41	SW Minn. State 40	Mi
Northern State	47	Wayne State 10	W
Minnesota-Duluth		Wayne State 18	W
Wayne State	36	Waldorf College 17	Be
Wayne State	30	MinnCrookston 18	W
ConcSt. Paul	49	Wayne State 7	Au
Bemidji State	45	Wayne State 21	W
MSU Moorhead	45	Wayne State 21	W
		Hoffman (3-8)	20
St. Cloud State	45	Wayne State 14	W
Nebraska-Kearne		Wayne State 7	W
Wayne State	37	Peru State 14	M
Panhandle State MinnCrookston	44 24	Wayne State 34 Wayne State 0	Wa
Wayne State	38	MSU Moorhead 27	W
Northern State	37	Wayne State 23	C
SW Minn. State	37	Wayne State 30	Mi
Wayne State	28	ConcSt. Paul 25	Up
Winona State	27	Wayne State 14	W
Bemidji State	24	Wayne State 0	W
2005 - Coach I	Dan	McLaughlin (4-7)	20
St. Cloud State	35	Wayne State 0	Ne
Nebraska-Kearne	-	Wayne State 7	W
Missouri-Rolla	22	Wayne State 21	Wa
Panhandle State	20	Wayne State 17 Minn Greeksten 14	Wa
Wayne State	45 33	MinnCrookston 14 MSU Moorhead 0	Wa
Wayne State Northern State	33 29	Wayne State 16	C
Wayne State	38	SW Minn. State 13	Mi
ConcSt. Paul	46	Wayne State 20	W
Winona State	38	Wayne State 6	w
Wayne State	38	Bemidji State 28	W
2006 - Coach I	Dan	McLaughlin (5-6)	20
Upper Iowa	24	Wayne State 14	W
Nebraska-Kearne		Wayne State 14	W
Chadron State	38	Wayne State 14	W
Wayne State	24	MSU Moorhead 21	St.
Wayne State	28	MinnCrookston 0	W
Wayne State	7	Northern State 0	SV
Bemidji State	40	Wayne State 37	W
Wayne State	27	SW Minn. State 24	Wa
ConcSt. Paul	27	Wayne State 24	Mi
Wayne State Winona State	14 31	Missouri-Rolla 9 Wayne State 3	Sic
	_	-	
2007 - Coach I Chadron State	Dan 55	McLaughlin (7-5) Wayne State 14	20 No
Nebraska-Kearne		Wayne State 7	Ur
Wayne State	34	Upper Iowa 28	W
MSU Moorhead	42	Wayne State 18	Mi
Wayne State	31	MinnCrookston 7	W
Wayne State	26	Northern State 24	So
Wayne State	24	Bemidji State 21	W
Wayne State	42	SW Minn. State 28	Co
Wayne State	48	ConcSt. Paul 44	Mi
Wayne State	35	Univ. of Mary 30	Up
Winona State	59	Wayne State 34	Sic
Missouri Western * Mineral Water H		Wayne State 13*	20
	-	Matanahi (0.0)	W
ZUUX - Coach I		McLaughlin (9-3)	St.
	28	NebKearney 12	M
Wayne State	28	MSU Moorhead 21	Wa
Wayne State Wayne State			
Wayne State Wayne State St. Cloud State	31	Wayne State 17	Wa
Wayne State Wayne State St. Cloud State Minnesota State	31 26	Wayne State 21	Wa
Wayne State Wayne State St. Cloud State Minnesota State Wayne State	31 26 34	Wayne State 21 SW Minn. State 28	Wa Au
Wayne State Wayne State St. Cloud State Minnesota State Wayne State Wayne State	31 26 34 34	Wayne State 21 SW Minn. State 28 Upper Iowa 14	Wa Au Wa
Wayne State Wayne State St. Cloud State Minnesota State Wayne State Wayne State Wayne State	31 26 34	Wayne State21SW Minn. State28Upper Iowa14Bemidji State11	Wa Au Wa Up
Wayne State Wayne State St. Cloud State Minnesota State Wayne State Wayne State Wayne State Wayne State	31 26 34 34 30	Wayne State21SW Minn. State28Upper Iowa14Bemidji State11	Wa Au Wa
Wayne State Wayne State St. Cloud State Minnesota State Wayne State Wayne State Wayne State Wayne State Wayne State	31 26 34 34 30 55	Wayne State21SW Minn. State28Upper Iowa14Bemidji State11Winona State18	Wa Au Wa Up Mi
Wayne State Wayne State St. Cloud State Minnesota State Wayne State Wayne State Wayne State Wayne State Wayne State	31 26 34 34 30 55 28 41 31	Wayne State21SW Minn. State28Upper Iowa14Bemidji State11Winona State18Augustana7ConcSt. Paul17Univ. of Mary16	Wa Au Wa Up Mi
Wayne State Wayne State St. Cloud State Minnesota State Wayne State Wayne State Wayne State Wayne State Wayne State Wayne State Chadron State	31 26 34 30 55 28 41 31 23	Wayne State21SW Minn. State28Upper Iowa14Bernidji State11Winona State18Augustana7ConcSt. Paul17Univ. of Mary16Wayne State17*	Wa Au Wa Up Mi
Wayne State Wayne State St. Cloud State Minnesota State Wayne State Wayne State Wayne State Wayne State Wayne State Wayne State Wayne State	31 26 34 30 55 28 41 31 23	Wayne State21SW Minn. State28Upper Iowa14Bernidji State11Winona State18Augustana7ConcSt. Paul17Univ. of Mary16Wayne State17*	W Au W Up M

	Dan 21	McLaughlin (8 NebKearney	16	2015 - Coach I Wayne State)an 58	Minn. Crookston	
Wayne State Wayne State	41	MSU Moorhead	0	Minnesota Duluth		Wayne State	7
Wayne State	41	St. Cloud State	20	Wayne State	34	Northern State	27
Minnesota State	37	Wayne State	34	Wayne State	24	University of Ma	ry10
Wayne State	42	SW Minn. State	39	Sioux Falls	59	Wayne State	10
Wayne State	24	Upper Iowa	21	SW Minn. State	61	Wayne State	3
Bemidji State	21	Wayne State	10	Augustana	50	Wayne State	19
Wayne State	48	Winona State	25	Wayne State	20	ConcSt. Paul	17
Augustana	27	Wayne State	24	Winona State	45	Wayne State	31
Wayne State	26	ConcSt. Paul	21	Upper Iowa	34	Wayne State	31
Wayne State	47	Univ. of Mary	21	Minnesota State	42	Wayne State	14
2010 - Coach	Dan	McLaughlin (6	i-5)	2016 - Coach I)an	McLaughlin (3	
Wayne State	24	NebKearney	17	MSU Moorhead	41	Wayne State	24
Wayne State	68	MN Crookston	6	Minot State	20	Wayne State	14
MN Duluth	42	Wayne State	10	Bemidji State	45	Wayne State	17
Wayne State	44	Northern St.	20	Wayne State	23	St. Cloud State	22
Wayne State	38	Southwest MN	20	Wayne State	45 44	Conc St. Paul Wayne State	10 31
Wayne State	38	U-Mary	28	Augustana Wayne State	41	SW Minn. State	39
ConcSt. Paul	17 13	Wayne State	14 3	Winona State	41	Wayne State	20
Minnesota St. Upper Iowa	21	Wayne State Wayne State	20	Upper Iowa	35	Wayne State	30
Wayne State	26	Augustana	14	Minnesota State	41	Wayne State	30
Winona State	24	Wayne State	13	Sioux Falls	30	Wayne State	7
	-			2017 Ceash T		Matowahlin (6	E)
	Dan 41	McLaughlin (7	- 4) 20	Northern State	23	Wayne State	- 3) 16
NebKearney Wayne State	35	Wayne State Minn., Crooksto:		Wayne State	48	Univ. of Mary	10
Wayne State	7	Minn. Duluth	0	Wayne State	33	Minn. Crookston	
Wayne State	37	Northern State	10	Minnesota Duluth		Wayne State	31
Wayne State	52	SW Minn. State	29	Wayne State	16	Augustana	13
Wayne State	31	Univ. of Mary	24	Wayne State	20	SW Minn. State	6
ConcSt. Paul	27	Wayne State	24	Sioux Falls	31	Wayne State	7
Minnesota State	45	Wayne State	23	Winona State	42	Wayne State	19
Wayne State	44	Upper Iowa	41	Wayne State	27	ConcSt. Paul	23
Wayne State	34	Augustana	32	Minnesota State	48	Wayne State	27
Winona State	27	Wayne State	24	Wayne State	28	Winona State	10
2012 Coach	Dan	McLaughlin (6	5)	2018 - Coach T)an	McLaughlin (3	-8)
Wayne State	49	MSU Moorhead	6	Winona State	41	Wayne State	28
Wayne State	20	Minot State	6	Wayne State	23	SW Minn. St.	14
Wayne State	20	Bemidji State	17	Augustana	27	Wayne Sttae	21
St. Cloud State	24	Wayne State	19	ConcSt. Paul	29	Wayne State	7
Wayne State	31	Augustana	27	Bemidji State	27	Wayne State	10
SW Minn. State	40	Wayne State	24	St. Cloud State	23	Wayne State	17
Winona State	17	Wayne State	13	MSU Moorhead	28	Wayne State	22
Wayne State	48	ConcSt. Paul	21	Wayne State	34	Minot State	0
Minnesota State	42	Wayne State	35	Minnesota State	55	Wayne State	2
Wayne State	17	Upper Iowa	14	Wayne State	42	Upper Iowa	35
Sioux Falls	24	Wayne State	14	Sioux Falls	26	Wayne State	7
2013 - Coach	Dan	McLaughlin (2	-9)	2019 - Coach I	Dan	McLaughlin (4	-7)
Northern State	29	Wayne State	27	Winona State	37	Wayne State	20
University of Mar		Wayne State	27	Wayne State	19	SW Minn. St.	13
Wayne State	41	Minn. Crookstor	1 25	Augustana	26	Wayne State	13
Minnesota Dulut	h 64	Wayne State	21	ConcSt. Paul	28	Wayne State	21
Wayne State	10	Augustana	7	Wayne State	30	Minn. Crookston	
Southwest Minnesot	a 55	Wayne State	16	Minn. Duluth	21	Wayne State	7
Winona State	45	Wayne State	41	Northern State	29	Wayne State	26
Concordia St. Paul	28	Wayne State	24	Wayne State	26	Univ. of Mary Wayne State	23 7
Minnesota State	45	Wayne State	3	Minnesota State Wayne State	62 62	Upper Iowa	0
Upper Iowa Sioux Falls	24 35	Wayne State Wayne State	21 10	Sioux Falls	41	Wayne State	21
bioux runs	00	Wayne blate	10		_		
		McLaughlin (5		2020 - Coach J			
Wayne State	35	Bemidji State	13	Cancel	lea	- COVID/19	
St. Cloud State	43	Wayne State	20	0001 0	- 1	B.C	
MSU Moorhead	40	Wayne State	36			McMenamin (
Wayne State	20	Minot State	17	Wayne State	34	Univ. of Mary	27
Wayne State	27 54	Winona State ConcSt. Paul	7 14	Bemidji State	38 49	Wayne State	28
Wayne State Augustana	54 52	Wayne Stae	14 48	Wayne State	48 31	Minot State Minnesota Duluth	0
Wayne State	52 48	SW Minn. State	40 45	Wayne State Wayne State	31 38	Winnesota Dulutr Winona State	21
Upper Iowa	58	Wayne State	29	Wayne State	35	Minnesota State	
Minnesota State	49	Wayne State	0	Augustana	32	Wayne State	24 24
Sioux Falls	43 63	Wayne State	28	Wayne State	26	Univ. of Mary	23
				Upper Iowa	42	Wayne State	41
				Sioux Falls	38	Wayne State	17
				Wayne State	24	MSU Moorhead	



HOMECOMING HISTORY



Wildcat Homecoming Game Results

1924	Cotner	12	Wayne State	0
1925	Chadron State	29	Wayne State	7
1926	Wayne State	12	Cotner	0
1927	Wayne State	13	Kearney State	13
1928	Midland	13	Wayne State	12
1929	Wayne State	6	Omaha	6
1930	Wayne State	7	Peru State	7
1931	Wayne State	3	Chadron State	0
1932	Peru State	13	Wayne State	7
1933	Chadron State	21	Wayne State	7
1934	Wayne State	0	Omaha	0
1935	Wayne State	20	Chadron State	19
1936	Morningside	7	Wayne State	0
1937	Chadron State	18	Wayne State	13
1938	Wayne State	14	Peru State	0
1939	Hastings	14	Wayne State	Ő
1940	Wayne State	7	Peru State	7
1941	Wayne State	41	Chadron State	6
1942	Wayne State	14	Peru State	14
1943	No Team - World		1 of a blato	
1944	No Team - World			
1945	No Homecoming		World War II	
1946	Kearney State	14	Wayne State	12
1940	Wayne State	0	Peru State	0
1948	Wayne State	53	York	0
1949	Wayne State	14	Chadron State	6
1949		14		7
1950	Wayne State Wayne State	19	Kearney State	6
1951		37	Hastings	7
1952	Kearney State Midland	6	Wayne State Wayne State	0
1953	Hastings	19	,	7
	•		Wayne State	7
1955	Wayne State	19 41	Neb. Wesleyan	
1956	Peru State		Wayne State	6
1957	Wayne State	6	Midland	6
1958	Chadron State	27	Wayne State	7
1959	Wayne State	7	Concordia	0
1960	Peru State	25	Wayne State	0
1961	Wayne State	31	Neb. Wesleyan	0
1962	Wayne State	31	Chadron State	0
1963	Neb. Wesleyan	19	Wayne State	18
1964	Wayne State	47	Peru State	7
1965	Wayne State	23	William Jewell	14
1966	Wayne State	13	Peru State	6
1967	William Jewell	40	Wayne State	27
1968	Wayne State	16	Hastings	7
1969	Chadron State	34	Wayne State	20
1970	Wayne State	16	Lea	0
1971	Wayne State	15	Chadron State	14
1972	Wayne State	35	Peru State	28
1973	Wayne State	41	St. Cloud State	14

<u> </u>	Outillo Ito	Du		
1974	Chadron State	14	Warma State	7
1975		14	Wayne State	6
1976	Kearney State Chadron State	34	Wayne State Wayne State	29
1977	Wayne State	30	Pittsburgh State	23 7
1978	Kearney State	39	Wayne State	0
1979	Wayne State	12	Fort Hays State	9
1980	Wayne State	34		18
1981	Wayne State	24		18
1982	Doane	15	· · · · · · · · · · · · · · · · · · ·	12
1983	Fort Hays State	38		14
1984	Wayne State	27	Washburn	7
1985	Fort Hays State	26		21
1986	Washburn	31	Wayne State	6
1987	Washburn	29		25
1988	Fort Hays State	31		12
1989	Wayne State	26		22
1990	Kearney State	41		17
1990	Fort Hays State	28		20
1992	NebKearney	20	Wayne State	20
1993	Wayne State	41		12
1994	NebKearney	29	· · · · · · · · · · · · · · · · · · ·	13
1995	Minnesota-Duluth	22		15
1996	Wayne State	25		23
1997	Drake	35		17
1998	Peru State	27		20
1999	Wayne State	35		28
2000	Minn. St. Moorhead		Wayne State	0
2001	Wayne State	28		18
2002	Winona State	55	,	17
2003	Northern State	47		10
2004	SW Minn. St.	37		30
2005	Wayne State	33	MSU Moorhead	0
2006	Wayne State	7	Northern State	0
2007	Wayne State	31	Minn., Crookston	7
2008	Wayne State	30		11
2009	Wayne State	24	· · · · · · · · · · · · · · · · · · ·	21
2010	Wayne State	44	- I. I	20
2011	Wayne State	31		24
2012	Wayne State	31		27
2013	Minnesota Duluth	64		21
2014	Wayne State	27	Winona State	7
2015	SW Minn. State	61	Wayne State	3
2016	Augustana	44		31
2017	Wayne State	20	Southwest Minnesota	6
2018	Bemidji State	27		10
2019	Wayne State	30	Minn. Crookston	7
2020	No Homecoming g			-
2021	Wayne State	38		21
	,			
	Overall Homocomi	na P	acord: 13-13-8 (500)	

Overall Homecoming Record: 43-43-8 (.500)







EGG BOWL HISTORY




The Egg Bowl Game was started in 1989 by the Milton G. Waldbaum Company of Wakefield and its chief executive officer, the late Daniel Gardner, a longtime supporter of Wayne State athletics. The event was created as a fun and innovative way to promote the egg industry and great way to support Wayne State College athletics. A commemorative game ball is given to one player from each team competing in the annual game. The Milton G. Waldbaum Company later became Michael Foods and their egg industry associates have actively supported this event, entering its 33rd year in 2022.

In such the Editie Ford Down Description												
Incredible Edible Egg Bowl Game Results												
Year		lesu			Most Valuable Players							
1989	Emporia State	31	Wayne State	10	Troy Jackson, RB, WSC							
1990	Wayne State	28	Evangel	20	Gale Lawton, QB, WSC							
1991	Wayne State	55	Chadron State	28	Troy Mott, QB and Marlon Goolsby, WR, WSC							
1992	Wayne State	35	St. Francis	21	Jayson Williams, RB, WSC							
1993	Wayne State	44	Morningside	17	Brett Salisbury, QB, WSC							
1994	Wayne State	40	Nebraska-Omaha	17	Ray Power, QB, WSC							
1995	Wayne State	31	Morningside	27	Lamart Cooper, WR, WSC							
1996	Northern State	37	Wayne State	22	Fred Giraud, RB, WSC/Tom Ramerth, QB, NSU							
1997	Wayne State	55	Quincy	7	Jesse Warunek, LB, WSC/Harly Losey, LB, Quincy							
1998	Fort Hays State	28	Wayne State	7	Jesse Wavrunek, LB, WSC/J.J. Selmon, QB, FHSU							
1999	Wayne State	39	ConcSt. Paul	21	Elroy Brown, RB, WSC/Matt Woodford, LB, CSP							
2000	Wayne State	35	Southwest State	24	Tavarus Johnson, WR, WSC / Nate Von Behren, LB, SMSU							
2001	MinnDuluth	37	Wayne State	7	Antonio Jackson, LB, WSC / Ricky Fritz, QB, UMD							
2002	Wayne State	16	SW Minn. St.	13	Adam Long, LB, WSC / Ray Denson, WR, SWMS							
2003	Wayne State	30	MinnCrookston	18	Kyle Lingenfelter, FS, WSC / Justin Buzby, LB, UMC							
2004	Wayne State	28	ConcSt. Paul	25	Brett Edwards, QB, WSC / James McNear, QB, CSP							
2005	Winona State	38	Wayne State	6	Josh Peterson, WR, WSC/ Drew Aber, QB, WSU							
2006	ConcSt. Paul	27	Wayne State	24	Zach Molacek, RB, WSC/Cole Goodchild, QB, CSP							
2007	Wayne State	35	Univ. of Mary	30	Nick Baldetti, LB, WSC/Mike Williams, WR, UM							
2008	Wayne State	41	ConcSt. Paul	17	Eric Meyer, RB, WSC/Tyrone Ruffin, WR, CU							
2009	Wayne State	47	Univ. of Mary	21	Silas Fluellen, QB, WSC/Jamal Lomax, RB, UM							
2010	Wayne State	26	#7 Augustana	14	Benjamin Perry, LB, WSC/Joe Clark, RB, AUGIE							
2011	Winona State	27	Wayne State	24	Evan Johnson, QB, WSC/Rayon Simmons, RB, WSU							
2012	#7 Minn. State	42	Wayne State	35	Charlie Davidson, RB WSC/Jon Wolf, QB MSU							
2013	Sioux Falls	35	Wayne State	10	Austan Pomajzl, DB WSC/ Carrington Hanna, QB USF							
2014	#1 Minn. State	49	Wayne State	0	Nick Monzu, LB WSC/Nick Pieruccini, QB MSU							
2015	Upper Iowa	34	Wayne State (2 Ol	5)31	Taylor Reedy, QB WSC/Jalen Amis, WR UIU							
2016	Winona State	41	Wayne State	20	Cam Montgomery, DB WSC/Jack Nelson, QB WSU							
2017	Wayne State	28	Upper Iowa	10	Shaq Paddy, DB WSC/Jarred Edmonds, WR UIU							
2018	#1 Minn. State	55	Wayne State	2	Tyler Thomsen, WR WSC/Shane Zylstra, WR MSU							
2019	Wayne State	62	Upper Iowa	0	Devin Merkuris, RB WSC/Kyle Griffin, LB UIU							
2020	2020 Season Canceled due to COVID-19											
2021	Sioux Falls	38	Wayne State	17	Nick Bohn, QB WSC/Thuro Reisdorfer, RB USF							
	Overall Egg Bowl Record: 18-14											



Michael Foods representative Pat Melena (center) is pictured with 2021 Egg Bowl Most Valuable Players Nick Bohn of Wayne State and Thuro Reisdorfer from Sioux Falls.



Linebacker Jesse Wavrunek was a two-time Egg Bowl MVP for Wayne State in 1997 and 1998.



ALL-TIME SERIES RECORDS



	Meeting				Meeting		
Opponent	First	Last	W-L-T	Opponent	First	Last	W-L-T
Atkinson	1913	1913	1-0-0	Opponent Morningside	1916	2002	6-20-1
Augustana (S.D.)	191 3 1951	2021	9-13-1	Nebraska "B"	1918	2002 1945	8-20-1 3-2-0
Baker	1988	1988	0-1-0	Nebraska-Kearney	1933	1945 2011	3-2-0 19-59-6
Bellevue	1913	1916	3-1-0	,			
Bemidji State	1913	2021	11-10-0	Nebraska-Omaha	1914	1995	12-13-6 17-9-3
Benedictine	1989	1990	2-0-0	Nebraska Wesleyan	1921	1973	
Black Hills State	1989	1990	2-0-0 2-1-0	Norfolk Business	1913	1914	2-0-0
Bloomfield H.S.	1914	1916	2-1-0 1-0-0	Northern Iowa	1976	1988	0-2-0
Buena Vista (Iowa)	1915	1910	1-0-0 4-7-0	Northern State	1954	2019	10-15-0
· ,	1915	1938	4- <i>1-</i> 0 3-0-0	NW Missouri State	1964	1998	0-5-0
Central (Neb.)				Northwestern (Iowa)	1975	1990	2-2-0
Chadron State	1912	2008	28-37-1	Northwestern Okla. St.	1998	1999	0-2-0
Colorado College	1948	1950	1-1-0	Panhandle St. University		2005	0-2-0
Concordia (Neb.)	1958	1959	2-0-0	Peru State	1919	2004	28-25-7
Concordia-St. Paul	1999	2019	10-11-0	Pittsburg State	1977	1988	3-9-0
Cotner	1923	1940	5-4-0	Quincy	1997	1998	1-1-0
Dakota State	1974	1979	3-3-0	Sioux City	1913	1913	0-1-0
Dakota Wesleyan	1934	1946	3-1-0	St. Cloud State	1965	2018	3-12-0
Dana	1956	1957	2-0-0	St. Francis (Ill.)	1992	1992	1-0-0
Doane	1941	1982	10-9-2	St. Mary's	1963	1965	3-0-0
Drake	1996	1997	0-2-0	South Dakota	1937	1998	3-9-0
East Texas State	1991	1991	0-1-0	South Dakota State	1999	2000	0-2-0
Emporia State	1969	1996	10-9-0	South Dakota Mines	1931	1934	3-0-0
Evangel	1989	1990	2-0-0	S.D. Normal/Southern	1932	1967	2-4-0
Fort Hays State	1977	1998	6-10-1	Southwest Minn. State	1969	2021	24-8-0
Franklin (Ind.)	1970	1970	0-1-0	Spalding Academy	1914	1914	1-0-0
Grand Island	1921	1945	3-0-0	Stanton H.S.	1919	1919	0-1-0
Hastings	1938	1984	16-14-1	Trinity	1914	1930	5-0-0
Hiram Scott	1969	1970	0-2-0	Truman State	1962	1962	0-1-0
Huron	1962	1963	1-1-0	Univ. of Mary (ND)	2007	2021	9-1-0
Iowa Wesleyan	1973	1995	6-1-0	Univ. of Sioux Falls	2012	2021	0-9-0
Kansas Wesleyan	1936	1936	0-1-0	Upper Iowa	2006	2021	8-7-0
Lea (Minn.)	1969	1971	3-0-0	Waldorf College	2003	2003	1-0-0
Lincoln (Mo.)	1960	1961	0-2-0	Walthill H.S.	1913	1915	2-0-0
Mayville State	1992	1993	2-0-0	Wartburg (Iowa)	1950	1951	1-0-1
Michigan Tech	1992	1993	1-1-0	Washburn	1970	1988	6-8-0
Midland Lutheran	1921	1985	27-16-4	Western Illinios	2003	2003	0-1-0
Minnesota Crookston	1999	2019	13-2-0	Western New Mexico	1996	1997	1-1-0
Minnesota-Duluth	1993	2021	2-14-0	Westmar Union	1912	1989	12-9-2
Minnesota Morris	1965	2002	7-4-0	William Jewell	1964	1967	2-1-0
Minn. State Mankato	2008	2021	1-12-0	William Penn	1974	1975	0-2-0
Minn. State Moorhead	1960	2021	10-15-0	Winona State	1994	2021	5-20-0
Minot State	1989	2021	5-1-0	Wisconsin-Stevens Point	1991	1991	1-0-0
Missouri Rolla	1973	2006	1-2-1	Yankton	1914	1981	7-5-0
Missouri Southern	1969	1988	4-9-1	York	1924	1950	5-1-0
Missouri Western	1977	2007	6-8-1				
				Totals			434-496-39
				Boldface indicates 202	2 opponents		(.468)





Tonev Abraham, 2013 Larry Adams, 1963-66 Segun Adebayo, 2002 Jon Adkisson, 1992 Dan Aquayo, 1993-95 Ian Ailts, 2017-18-19 Jack Akins, 1942 Trey Albert, 2019 Todd Alberti, 1990-91 Jamal Albousafi, 2017-18 Matt Allen, 2002 Thomas Allie, 1971-72-73-74 Marcus Alridge, 1995 Gary Alsman, 2000-01 Kermit Ambrose, 1929-30-31-32 Scott Amundson, 1988 Craig Andersen, 1985-86-87 James Anderson, 1945-47 Keylyn Anderson, 2007 Mark Anderson, 1972-73-74-75 Michael Anderson, 1984-85-86-87 Raymond Anderson, 1952-53-54-55 Robert Anderson, 1956 Loren Andrews, 1928-29-30-31 Robert Ansness, 1945 Garrett Anthens, 2012-13 Danny Ard, 1963 Josh Armon, 2004 Kevin Armstrong, 1994-95-96-97 Fred Arnold, 1947-48-49-50 Maurice Arrington, 1993-94 Justin Badje, 2002 Al Bahe, 1946-47-48-49 Travis Bahnsen, 1988-89 Donny Baker, 2008-09-10-11 Michael Baker, 1998-99-00-01 Virgil Baker, 1951-52 William Baker, 1957-58 Nick Baldetti, 2006-07 JaQuay Bangs, 1998-99 Douglas Barclay, 1968-69 Shawn Barker, 2012-13-14-15 Darrin Barner, 1987-88 Leonard Barra, 1993 Bob Barry, 1976-77-78-79 Chris Barry, 2007-08 Doug Barry, 1966-67 Norman Barth, 1983 Tyler Basch, 2013 Andrew Bauer, 2010 Jack Baumert, 1947-48-49 Taylor Baumert, 2010-11-12 Craig Baxa, 2004 Jerry Bayse, 1972-73-74-75 Michael Bazata, 2008-09-10-11 Jarrod Bazata, 2014-15-16 Philip Beaver, 2002 Ike Bebout, 2021 Rex Becker, 2021 Garret Bedke, 2010-12-13 Roland Behr, 1946 Jacob Bell, 2007-08-09-10 Nick Bell, 2010 Jay Bellar, 1979-80 Gary Bemiss, 1963-64-65-66 Rick Benedetto, 1972-73-74-75 Alan Benson, 1956 Roger Bentley, 1962-63-64-65

Roger Bentz Jr., 1987-88 Randy Bernard, 1965-66 John Bernthal, 1959-60-61 Ronald Berrie, 1978-79-80-81 Kyle Bertelsen, 2010 Steven Besch, 1981-82-83-84 Warren Best, 1939-40-41-42 William Best, 1945 Tyri Bethea, 2014-15-16 Keith Bieber, 2010-11 Joey Bierman, 2013 Zach Bierman, 2012-13-14 Tom Billeter, 1959-60-61 Marcus Bishop, 1995-96 George Biszack, 1970-71-72-73 Bill Black, 1950 Darin Blackburn, 1983-84-85-86 Ed Blackburn, 1978-79-80-81 Nehemiah Blackburn, 2007-08-09-10 Douglas Blair, 1985-86-88 Ronald Blair, 1998-99 Sam Blake, 2011 Boyd Blakesley, 1952 Jonathan Bland, 2014-15-16-17 MJ Blankenfeld, 2017-18-19 Dale Blattert, 1957-58 Lyle Blattert, 1959 Aaron Bleil, 2017-18 Reno Blomquist, 2007-08 Darold Bobier, 1942-45 John Bock, 1962-63-64 Brett Boden, 2013-14-15 Dirk Boe, 1996 Gary Boehle, 1973-74-75-76 John Bohan III, 1998-99 Nick Bohn, 2021 Alan Boone, 1955-56 Leland Bordner, 1942 Warren Borg, 1946-47-48 Adam Boryca, 1990-91 Ron Bovill, 1959 Beau Bowers, 2019-21 Casey Bowman, 1998-99-00-01 Curtis Boyd, 2000-01 Rodney Boykin, 1996-97 Blain Branscum, 1989-90-91 Bud Braash, 1940 James Brady, 1945-46 Brady Brandsfield, 2018 Justin Bratcher, 1999-00 Glenn Brewer, 1982 LaDuan Brewer, 2005 Ron Breyne, 1949-50-51 Steven Bristol, 1981 Daniel Broekemeier, 1983-84 Paul Broekemeier, 1981-82-83-84 Donte Brooks, 2018 Kurt Brosamle, 1981-82 Dave Bross, 1964-65-66-67 Caleb Brouse, 2019-21 Jason Brown, 1994-95-96-97 Kevin Brown, 1991-92-93 Michael Brungardt, 1985 Frederick Bruno, 2007-08-09-10 Randy Bryan, 2015-16-17-18 Todarien Buchanan, 1986 Timothy Buenz, 1981-82 Joe Bundy, 2007-08-09-10

Eric Burenheide, 2009 Jalen Burgess, 2019 Justin Burhoop, 1999-00-01-02 Tom Burke, 1973 Derrick Burks, 1996-97 Arelious Burns, 2016-17 George Burns, 2005 CJ Burress, 2019-21 Charles Burt, 1986-87-88 Willie Burton, 2001 James Burtwistle, 1982 Jacob Byrd, 2021 Marshell Byrd, 1996 Jesse Calabretto, 1999 Cody Calhoun, 2011-12-13-14 Don Calvert, 1961-62 Kevin Camacho, 2014-15-16-17 Gary Cameron, 1959-60 B.J. Campbell, 2005-06-07-08 Christian Campos, 2015-16 Brandon Carlson, 2006-07-08 Charles Carlson, 1949-50 Duane Carlson, 1974-75-76-77 Jon Carlson, 2001-02 Karl Carstens, 1955 Trevor Carstens, 2015-16-17 William Carstens, 1956 Drew Caskey, 2000-01 Claire Casper, 1958-59 Casey Cavanaugh, 1999-00-01 Gregory Cavill, 1984-85-86-87 Oscar Cervantes, 2005-06 Eddy Cesar, 2008-09-10 Byron Chamberlain, 1993-94 Jamison Chambers, 2004 Tyler Chambers, 2002-03-04-05 Dennile Chambliss, 2000 Kyle Chandler, 2007-09 Brian Chapman, 2005-06-07-08 Jake Chastain, 2004 Bob Childs, 1940 Dick Childs, 1939 Bryan Chochon, 2004-05 Dick Chochon, 1960-61-62 Joseph Chohon, 1988-89-90-91 Matt Chrans, 2005 Bump Christensen, 2001-02-03 Mark Christensen, 1993-94 Terry Christensen, 1965-66-67-68 Carter Curch, 2021 Bob Clark, 1972-73 James Clark, 1970-71-72 Odessa Clark, 2017-18 Taylor Clark, 2014 Tyson Clark, 2013 Brian Clausen, 1991-92-93-94 Lee Clopper, 1946-47 Saguahan Cobbs, 2021 Austin Coffman, 2019-21 Ron Coles, 1971-72-73 Anthony Collins, 1996 Benny Collins, 2007-08 Dick Collins, 1962 Patrick Comstock, 1994-95 Ralph Conner, 1949-50 Sid Conrad, 1972-73-74 Jamaal Conway-Smith, 2015-16-18 Dale Cooper, 1953





Lamart Cooper, 1994-95 Rockne Copple, 1949-50 Michael Cordes, 1997 Randy Cordes, 1966-67-68-69 Roger Cordes, 1963 Roy Corywell, 1940-41 Harold Corzine, 1951 Bruce Cramer, 1967-68-69-70 Kent Crossley, 1981-82-83-84 Maurice Cunningham, 1942-46-47 Robert Cunningham, 1935 Jared Curry, 2011-12 K. Fred Curtis, 1958-59-60-61 Darren Cyphers, 1946-47-48-49 Roderick Daberkow, 1956 Tim Dahl, 1976-77-78 Bob Dale, 1941 Jack Dale, 1948 Richard Daniel, 2009-10-11-12 Caleb Danner, 2021 Nick Danze, 1972-73-74-75 Charlie Davidson, 2012-13 Darius Davis, 2007-08 Faion Davis, 1996 Greg Davis, 1996-97-98 Jon Davis, 2012-13-14-15 Lyle Davis, 1954 Sir Lawrence Davis, 2008-09 Tyler Davis, 2009 David Day, 1966 Donald Dean, 1954-55-56 Paul Dean, 1986-87-88 Dean deBuhr, 1962-63-64-65 Nick deBuhr, 2015-16 Gage Dengel, 2021 Tim Denham, 1971-72-73 Bryce Dennis, 2003-04 Jarold Dennis, 1951-52-53-54 Steven Dennis, 1978-79-80-81 Iarrod DeGeorgia, 1995-96 Ian DeLaet, 2006 Jason DeMartile, 1995 Alain DeVoe, 2017-18 Brock DeVries, 2010-11-12 Tyler DeWit, 2010-11-12-13 Anthony Didier, 1982 Travis Dietz, 2005-06 Roger Dion, 1963-64-65 Robert Ditman, 1957-58 Randy Ditter, 1983 Raymond Doerr, 1957-58 Jack Donelson, 1948 Pat Donohoe, 1971-73-74-75 Payton Doramus, 2014-15 Colby Dostal, 2012-13-14 Jeffrey Dostal, 1983 Don Drahn, 1962-63 Randy Dubbel, 1958 Trystn Ducker, 2021 Marcel Dunson, 2014-15 Pat Dyer, 1971-72-73 Gary Eaves, 1952-53-54-55 Brett Edwards, 2001-02-03-04 Cody Eischeid, 2016 Scott Eisenhauer, 1991-92-93-94 Tom Elafros, 1973-74-75-76 Ben Elznic, 2017-18 Mark Emmons, 2006

J'Ron Erby, 2011-12-13-14 Sid Erickson, 1967 Dan Ernst. 1969-70-71-72 Mark Ernst, 1998-99-00-01 Neil Ersland, 1952 Emeka Etta, 2016-17 Troy Evans, 1995-97-98 O.J. Everett, 1994-95-97 Lloyd Fader, 1950-51 Joseph Falcone, 1981-82-83 Ted Farner, 1939 Daniel Fehringer, 1986-87-88 Steve Feinstein, 1964-65-66 Darrell Fenton, 1964-65-66 J. Dee Ferguson, 1946-47-48-49 Jack Ferrin, 1967-68-69-70 David Ferris, 2009 Shane Finley, 2013-14-15-16 Cole Fischer, 2007-08-09-10 Harold Fitch, 1941-42 Kory Fitch, 2016-17-18 Bradley Fitzke, 1994-95-96-97 Scott Fleming, 1990-91-92 Julian Flemister, 2003-04 James Fletcher, 1967-68 Silas Fluellen, 2006-07-08-09 Gerale Flye, 2021 Bill Flynn, 1950 Nick Foell, 1999 Dave Folkerts, 2000-01-02 Andrew Follett, 1994-95-96-97 Corbin Foster, 2017-18-19 Kolbie Foster, 2016-17-18-19 Bruce Foumai, 1996 Dustin Foutch, 2003-04-05 William Foval, 1957 Gary Fox, 1960-61-62 Mike Fox, 1966-67-68 Quillen Fox, 1939 Ron Fox. 1965-66 Sean Francisco, 1992-93-94 J'Von France, 2018-19-21 Max Frank. 2018 Robert Franklin, 1983 Bryan Freel, 1999-00-01 James Frink, 1952 Randall Frink, 1980-81-82-83 Don Fuerhoff, 1954-55-56 Roger Fuller, 1970-71-72-73 Darrin Fulford, 1984-85-86-87 Terry Fullner, 1978 John Gabriel, 1989-90-91 Russell Gade, 1982-83 Mort Gailey, 1939 Trevor Gappa, 2007 Harry Gardner IV, 1987-88 Kirk Gardner, 1975-76-77 Kyle Gardner, 2007-08-09 Grayson Garey, 2019-21 Lionel Garnes, 1984-85 Jerry Garrett, 1993-94 Tyler Garrett, 2015-16-17 Bob Garvin, 1939 Vincent Garvin, 1940 Rolland Gast, 1948-49-50-51 Dion Gaston, 2000 Joel Gatewood, 1941 Tony Gbogbo, 2013-14

Tanner Gebers, 2010-12 Tyler Gebers, 2008-09 Randy Gehl, 2019-21 Robert Geist, 1988 David Gerken, 1984-85-86-87 Greg Gerkensmeyer, 1985-86-87-88 Dean Gerths, 1963-64-65-66 Mike Giovanni, 2002 Fred Giraud, 1996-97-98 Terry Glenn, 1973 Richard Glesmann, 1971-72-73-74 Gordon Godfrey, 1972 Brian Gohr, 1999-01-02 Marty Going, 1968-69-70-71 Mario Gonzales, 1991-92 Leo Gonzalez, 1994-95-96-97 Klay Goodchild, 1983 Rosco Goodpasture, 1966-67-68-69 Marlon Goolsby, 1990-91 Herman Gordon Jr., 1998-99 Desmond Grace, 1998-00-01 Taurean Grady, 2019-21 Demitrus Graham, 1995 Xavier Graham, 2017-18 Kirkland Grant, 2009-10 Terry Graver, 1982-83-84 Arnold (Lou) Gray, 2021 Jim Gray, 1965-66-67 Nick Gray, 2018-19-21 Ben Green, 1995-96 Michael Green, 1973-74-75-76 Omari Green, 2005-06 Matt Greenway, 2006-07-08-09 Alex Grief, 2003-04 Jerry Groene, 1985 Donald Groulik, 1952-53 Jim Grove, 1958 Don Grubaugh, 1966-67-68 Austin Gubbels, 2017-18 Joshua Guenette, 1996 Richard Guenther, 1956 Joshua Guerue, 1994 Cody Guffey, 2010 Steve Gunther, 1966 Jason Gustafson, 1997-98 Kevin Hagedorn, 1985-86-87-88 Brad Hahn, 1973-74-75-76 Anthony Hale, 2009-10 Nate Hale, 1999-00-01-02 Alex Hall, 2005 Ted Hall. 2004 Scott Hallstrom, 1980-81-82-83 Frank Hanel, 1957-58-59 Bruce Hansen, 1973 Gordon Hansen, 1939 Hiram Hansen, 1943-45-46 Mitchell Hansen, 2017-18-19 Stanley Hansen, 1953-54-55-58 Robert Hanzlik, 1983-84 Justin Happ, 2007 Vernon Harder, 1946-47-48 Lee Harper, 1990-91 Elvis Harrell, 1984 Donald Harris, 1952-53-54-55 Glenn Harris, 2016-17 Richard Hatt, 1945-48-49-50 Jason Hawkins, 2019 Johnny Hawkins, 1998-99





Steven Hawkins, 1979 Bryce Hawthorne, 2011 Daniel Hayes, 2004-05 Paul Hayes, 1958 Douglas Hays, 1983-84-85-86 Austin Heesacker, 2013-14-15 Edward Heckens, 1948 BJ Helmstadter/Elroy Brown, 1997-98-99-00 Jared Hendershot, 1994-95 Rod Henderson, 1961-62 Neil Henney, 1965 Frandy Herard, 2002 Layne Herber, 1972-73 Nathan Herbst, 1998-00-01 Zaiden Hernandez, 2019 Taiina Herrera, 2010 Colby Herron, 2003-04-05-06 Tom Hertzel, 1960 Kendrick Hester, 2012 Roger Higgins, 1952-53-54 Ed Hill, 1951 Romel Hill, 2018 Zach Hill, 2005-06 Gus Hinrich, 1948 Gene Hinrichsen, 1961-62 Jacob Hjorth, 2016 Patrick Hoefener, 1989-90-91-92 Kurtis Hoefling, 2005-06-07 George Hoelker, 1962-63-64-65 Jeremy Hoelker, 1998-00 Bob Hoesing, 1958 Luke Hoffman, 2005-06-07-08 Taylor Hoffman, 2014-15-16-17 Robert Hofstra, 1985-86 Payton Hogan, 2014-15 Jerry Holbrook, 1981-82-83 Jaimey Holdorf, 1998 Jeffrey Holdsworth, 1990-91-92 Mel Holliday, 2002-03 Matthew Holly, 1988-89-90 Donald Holmstedt, 1952 Jason Holoubek, 1995 Pat Holston, 1968 Reggie Holt, 2014-16-17 Raynard Hooker, 1984-85 Wilson Hookfin, 1992-93 Rod Hoops, 1975 Cody Hopkins, 2018 Tyler Hoppes, 2013 Emile Hope, 2017-18 Joseph Hope, 1997 Nick Hope, 2006-07-08-09 Josh Hopwood, 2001-02-03-04 Dean Houfek, 1958 Colton Hough, 2014-15 Jeremy Houghtelling, 2000 Mike Houlihan, 1967-68-69-70 Steve Hruby, 1979-80-81 Trevor Hudson, 2018-19 Kenneth Hughes, 1949 William Hulsebusch, 1946 Tom Hultquist, 1952-53 Dan Hungerford, 1939-40 Lowell Hunter, 1958 Gene Hunting, 1964-65-66 Veasna Huot, 2003-04-05 Randy Hupp, 1984-85-86 Vic Hurd, 1962-63-64-65

Timothy Hurley, 1977-78-79 Houston Huss, 2015-16-17 Casey Hutchings, 2021 Thomas Hutton, 1947 Alex Inciong, 1961-62 Jeff Ingrum, 1977-78-79-80 Patrick Ivers, 1969-70 Antonio Jackson, 1998-99-00-01 Phil Jackson, 2000-01-02 Vernon Jacobs, 1941 Cecil Jacobson, 1947 Ryan Jaixen, 2019 A.J. James, 2005 Brent Jameson, 2008 Nathan Janke, 2012-13 Jared Jansen, 2000-01-02 Jason Jansen, 1996-97-98-99 Anthony Janssen, 2006 Dana Janssen, 2002-03-04 Jett Janssen, 2021 Mark Janssen, 2008-09-10 Marcus Jenkins-Moore, 2015 Steve Jennett, 1973 Pat Jennings, 1984-85 Soren Jensen, 2019-21 Taylor Jensen, 2012-13-14-15 Tom Jensen, 1973-74 Brian Jepsen, 1986-87-88 Cade Jochum, 2021 Ed Jochum, 1982-83-84-85 Brian Johnson, 1998-99 Dion Johnson, 1992-93-94 Evan Johnson, 2009-10-11 Jason Johnson, 1994 Jadon Johnson, 2021 Jaxon Johnson, 2021 Larry Johnson, 1952-53-54-55 Melvin Johnson, 1957-58-59 Mike Johnson, 1953-54-55-56 Milton Johnson, 1942 Rex Johnson, 1942-46-47-48 Rick Johnson, 1980-81-82-83 Roger Johnson, 1956 Tavarus Johnson, 1998-99-00-01 Tyler Johnson, 2011 Tyler (Mitch) Johnson, 2014 Zack Johnson, 2014-15 Dan Joiner, 1948-49-50 Martin Jonas, 1990 Daniel Jones, 1971-72-73-74 Jaime Jones, 1996-97-98-99 Javal Jones, 2007-09-10 Kary Jones, 1998 Marquise Jones, 2016-17-18-19 Tyler Jones, 2006 Yano Jones, 1998-00 Nicholas Joynt, 2019-21 Blake Kaiser, 2018-19-21 Don Kane, 1948-49-50-51 Adam Karsten, 1997-98 Rollie Kaup, 1958 James Kay, 1952-53-54-55 Trevon Kearney, 2021 Shawn Keenan, 1973 Heath Keim, 1998-99-00-01 Jacob Keiser, 2021 Donald Kellogg, 1953-54 William Kellogg, 1956-58

Jim Kelly, 1940 Ryan Kennedy, 2018-19 Brian Kent, 2012-13-14 Gerald Kilcoin, 1962-63-64-65 Bud Killian, 1939 William Kimber, 1954-55-56 Dimetri King, 2019-21 Shon King, 1997 Dennis Kirby, 1964-65-66 Eric Kjar, 2000-01-02-03 Thomas Kleespies, 1989-90-91-92 Jerry Kleidosty, 1990-91-92 Alex Kline, 2014-15-16 Ryan Klinetobe, 2000-01-02 Trent Kling, 2003-04-05-06 Tom Klutcharch, 1966-67-68 Shaun Knipfer, 2015-16-17-18 Ethan Knudson, 2016-17-18-19 Chad Koch, 2011-12-13-14 Brian Koenig, 2001 Don Koenig, 1962-63-64-65 Ken Kohlhof, 1981-82-83-84 Bill Koll, 1973-74-75-76 Aaron Konicek, 2011 Jon Koski, 2009 Alex Kowalczuk, 2021 Vernon "Pete" Koziesek, 1940-41-42 Dave Kracl, 1961 Gary Krajicek, 1973-74-75-76 William Krause, 1942-50 Jack Kreager, 1958 Steve Kreuch, 1960-61-62-64 Paul Krohn, 1956 Dale "Pete" Kropp, 1951-54-55 William Kropp, 1949 Nate Kroupa, 2012-13-14-15 Tyler Krueger, 2005-06-07-08 Dan Kruger, 2004-05 Robert Kruse, 1964-65-66 Wallace Kucora, 1951 Ryan Kuester, 2000-01-02-03 Rick Kuiken, 1995-96-97 Chad Kumm, 2000-01-02-03 Jacob Kuznia, 2021 Rick Lade, 1977-80 Darrel Lahmann, 1963-64-65-66 Richard Lake, 1955 B.J. Lambrecht, 2007-08-09 Eric Lammers, 2015 Jordan Lampkin, 2017 Justin Landero, 2019 Pernell Lane, 2002 John Lanier, 1990-91 Charles Lanik, 1950 Ray Lanik, 1952 Dexter Larsen, 2021 Seth Last, 1998-99 Tyler Last, 1998-99 Brandon Lavaley, 1997-98-99-00 Gale Lawton, 1989-90 Daniel Leacraft, 2008-09-10-11 Iordan Leake, 2018 Tyler Leclair, 2021 Darnell Lee, 2007-08-09 Edgar Lee, 1946-47 Mason Lee, 2018-19-21 Nile Legania, 2007 Aaron Legband, 2003





Erik Lehmann, 1994 Benson Lehr. 1984-85-86-87 Perry Leif, 1983-84 Richard Leimbach, 1970-71 Thomas Leitschuck, 1982-83-84-85 Chuck Lellos, 1966-67-68-69 Curt Lessman, 1998 C.L. Lewis, 1983-84-85-86 Nick Lewis, 2011-12 Ricky Lewis, 2009 Stanley Lewis, 1971-72-73-74 L.C. Liddell, 1984-85 Virgil "Joe" Lindahl, 1939-40 Mark Linder, 1987-88-89-90 Alex Lindsay, 2019-21 Tyler Lindsay, 2014-15 Robert Lindstedt, 1957 Kyle Lingenenfelter, 2000-01-02-03 Joe Litel, 2002 Bill Little, 1940 Brent Litz, 1998-99-00 Henry Livingston, 2009-10 Brian Locke, 2006-07 Lorenzo Logwood, 2019 Adam Long, 2001-02 Rodney Love, 1946 Robbe Lovercheck, 1997 Robert Lowe, 1991-92 Kenneth Lowin, 1950 Anthony Lowman, 2018 Ryan Ludlow, 2014-15 Duane Luebe, 1949-50-51-52 Jerry Luedtke, 1967-68-69-70 Steven Luedtke, 1994-95-96-97 Claude Lukes, 1940 Jeff Lutt, 1991-92-94-95 Tyler Maas, 2001 Lowell Magdanz, 1942 Elmer Mahler, 1958 Russell Mailliard, 1968-69-70 Edward Mandl, 1941-46 Rick Mangiameli, 1970-71-72-73 Tony Manning, 2004 Robert Manuel, 2006-07-08-09 Anthony Marinella, 1979-81-82 Alex Marquez, 2009-10-11-12 Iake Marotz. 2001-02-03-04 Everest Martin, 2001 Max Martin. 2010-11-12 Lloyd Maskell, 1956-58 Ricky Massa, 2008-09 Deshawn Massey, 2019-21 Logan Masters, 2006-07-08-09 Bruce Mastin, 2006 Tony Mata, 1948 Evan Matautia, 1995-96 Stan Mather, 1948 Jeffrey Mathers, 1984-85-86-87 Glenn Mathews, 1984-85-86-87 Ted Matsukis, 1951-52-53 Burton Matthies, 1962-63-64-65 Travis Mattox. 2000-01-02-03 Pat Maxwell, 1978-79-80-81 Kevin McArdle, 1981-82-83 Steven McBride, 1988 Andy McCance, 2019 Mitchell McCann, 1976-77 Wayne McClain, 1942

Robert McConico, 1992-93-94-95 Marque McCray, 2005 Sean McClure, 2013 Cole McDaniel, 2011-12-13-14 Charles McDermott, 1941 Neal McDonald, 1951-55-56 Richard McDonald, 1948-49-50 Leo McElrath, 1952 Tyson McGill, 2011-12-13-14 Charles McGinnis, 1985-86 Larry McHenrey, 1960-62 Andre McIntyre, 2008-09-10 Jason McIntyre, 1994 Gordon McKay, 1950-51 Tyler McKeown, 2010-11 Sean McLaughlin, 2005 Joseph McMenamin, 1972-73 Mike McMahon, 1973-74-75-76 Jim McNamara, 1964 Cedric McPherson, 2004 Trevor Meader, 2013 Joseph Medeiros, 1983-84 Floyd Megrue, 1950-51 Mario Melvin, 2008-09-10-11 Ruben Mendoza, 1984-85 Judd Meneely, 1984-85-86 Devin Merkuris, 2019 Brian Merrill, 1998 Gene Metz, 1947-48-49-52 Colt Meyer, 2002-03-04-05 David Meyer, 1952-53-54-55 Duane Meyer, 1956 Eric Meyer, 2006-07-08-10 James Meyer, 1983 (Ceresco) James Meyer, 1994 (Livermore, Maine) Nathan Meyer, 2003-04-05-06 Robert Meyer, 1974-75 Ryan Meyers, 2003-04 Michel Mikaya, 2010 Jim Milek, 1966 Mike Milenkovich, 2015-16-17 Bryce Miller, 2007 Chad Miller, 1995 David Miller, 1972-73-74-75 E. Miller, 1947 Irvin Miller, 1945 Merlyn Miller, 1950-51 Monty Miller, 1969 Tony Miller, 2005 Trey Miller, 2021 William Miller, 1946 Bill Mimick, 1966-67-68-69 Maurice Mintken, 1973-74-75-76 Richard Mintken, 1962-63-64-65 Allan Mitchell, 1939 Cornelius Mitchell, 1998-99-00-01 Dan Mitchell, 1980-81-82-83 Miquelito Mitchell, 1994-95 Merle Mitteis, 1958 Brent Moeller, 1971-72-73-74 Brian Moeller, 1972-73-74-75 **Jack Moeller**, 2002 Alex Mohanna, 1999-00-01 Todd Mohler, 1992-93-94 Drew Molacek, 2006-09-10 Ryan Molacek, 2005-06-07-08-09 Zach Molacek, 2003-04-05-06 Mike Monette, 2019-21

Kenton Monroe, 1969-70-71 Dave Montag, 1956 Cam Montgomery, 2015-16 Mitch Montgomery, 2007-09-10-11 Nick Monzu, 2011-12-13-14 Kiyoshi Moody, 1994 Brad Moore, 1986 Charles Moore, 1962 Mason Moritz, 1945-47 Bob Morlan, 1967-68 Brian Morrison, 1995-96-97 Dan Morrison, 1997 James Morrison, 1946-47 Maurice Morrison, 2012 Stuart Morrow, 2005-06-07 John Mortimer, 1973-74 Blake Mosel, 2007 Ryshaun Mosley, 1996 Nate Most, 2011-12-13 Troy Mott, 1991-92 William Moulton, 1957 Daryl Mountain, 1984-85-86-87 Galen Moyer, 1946-47-48 Gerald Moyer, 1946-47-48-49 Fred Mueller, 1956-58 Chris Muller, 1949 Lyle Mullins, 1939 Dave Munro, 1960-61-63 David Murphy, 1984 Frederic Murray, 1936-37-38-39 Kenneth Nadrchal, 1974 Andrew Nastase, 1956 Jeremy Neill, 2001-02-03-04 Donald Nelson, 1957 Eric Nelson, 2000 Jeremy Nelson, 2013 J.J. Nelson, 2003-04 Ross Nelson, 2001 Cody Netusil, 2016-17-18 Donald Neufind, 1945 Kelly Neustrom, 1978-79-80-81 Kirk Neustrom, 1981-82-83-84 Robert Newcomb, 1955 Brady Nicholson, 2012 Aaron Nielsen, 2006-07-08-09 Mickey Nielsen, 1949 Sean Ningen, 1999-00-01 Alan Nissen, 1979 Justin Nissen, 1999 Edward Nitz, 1939-40 Richard Nordhues, 1988 Jeff Norton, 2004-05 D. Novacek, 1947 Adonice Nunn, 1992-93 Phil Nunn, 1951 Jack O'Brien, 1959-61 Gilbert O'Doherty, 1953-54 Tyler Oeltjen, 2013 Robert O'Hara, 1949 Randy Ogren, 1982-83-84-85 Alexis Ohlund, 1950-51 Robert Ohlund, 1950-55 Brian Okonofua, 2005-06-07-08 Blake Oleson, 1965-66 Dick Olson, 1962-63 Howard Olson, 1942 Marvin Olson, 1940 Robert Olson, 1956





Obiajunwa Onujiogu, 1992-93-94 Shane Orr, 2021 Zach Osborn, 2013-14-15-16-17 John Osborne, 1952-53 Rex Osborne, 2006-07 Iohnnie Ostermever, 2000-01 Cameron Ostrand, 1950-53 Dean Ott, 1971-72-73-74 Joel Ott, 1988-89-90 Grant Otten, 2011-12-13 Brad Ottis, 1990-91-92-93 Lee Otto, 1945-46-47 Jonathan Owens, 2021 Thomas Owens, 2008-10 Shaqualle Paddy, 2016-17-18-19 David Padilla, 1997 Gary Palmer, 1963-64 William Palmer, 1954 Loren "Pi" Page, 1940-41-42 Kirk Park, 1970-71-72-73 Rvan Parker. 2018-19-21 Jonathan Parks, 2014-15 Andrew Parr, 1992-93 James Parr, 1965-66 Roger Parr, 1964-65-66-67 Patrick Parrish, 2005-06 Jeff Pasold, 1989 Bill Patterson, 1959 Vincent Patterson, 2010-11-12 Bill Patton, 1962-63 Kevin Paulsen, 2010-11-12 John Pavlik, 1999 Anthony Payne, 1988 Conner Paxton, 2017-18-19 Bob Pearce, 1964-65 Duane Pearson, 1948-50-51 Ronald Peck, 1961-62 Dan Peed, 1996 Austin Pelc, 2017 Josh Pendry, 2002 James Pennington, 1941-48 John Perkins, 1967 Benjamin Perry, 2009-10-11-12 Robert Perry II, 2007-08-09 Matt Peter, 2010-11-12 Richard Petersen, 1951-52-53-54 Adam Peterson, 2003-04-05-06 Bill Peterson, 1958 Dan Peterson, 1999-00 Dick Peterson, 1939-41-46-47 Josh Peterson, 2004-05-06 John Pezdirtz, 1986-87-88-89 Reno Pfeil, 1951-52-53-56 Gerald Pfund, 1945-46 William Pfund, 1948-49-50 Jeff Pilbeam, 1973 Roger Pohlman, 1963-64-65 Andrew Pohlmeier, 2004 Jeff Pokorny, 2009-10-11-12 Keith Pollock, 1994 Austan Pomajzl, 2010-11-12-13 Dameon Porter, 1996-97 Ryan Porter, 2013-14-16 Donald Potter, 1954-57-58 Alex Powders, 2021 Ray Powers, 1993-94 Brett Pribnow, 2010-11-12 Troy Pribnow, 2006-07-08

Craig Price, 1995-96-97-98 Steven Price, 2014-15 Mark Priegnitz, 1987 Josh Prokopec, 2008 Daniel Prososki, 1986 Colin Prosser, 2005-06-07-08 Jacob Protzman, 2016-17-18-19 Rhett Psota, 2002 Bill Puetz, 1960-61-62-63 Gary Puetz, 1966-67 Jim Puetz, 1958-59-60-61 Daniel Pugsley, 1996-97-98-99 Nick Pulscher, 2009-10-11-12 Josh Purcell, 2002 Dean Purtzer, 1946 Horace Purtzer, 1940-41 Orv Qualsett, 1958-59-60 Bryce Quinn, 2014-15 Ben Radel, 2010-11-12-13 Dennis Radtke, 1963-64-65-66 Douglas Radtke, 1967-68-69-70 W. Lamont Rainey, 1991-92-93-94 Marcus Rankin, 1994-95 Kevin Ransom, 2016-17-18-19-21 Kenneth Rapp, 1953-54 Ijaaz Rashid, 2021 Jeff Rathman, 2002-03-04-05 Scott Raue, 1985-86-87-88 Shamil Reader, 1996-97 David Ready, 1954 Richard Reed, 1955-56 Cory Reeder, 1989-90-91-92 Taylor Reedy, 2015-16-17 Terry Reeg, 1985-86-87 Mitch Reeves, 2005-07 Ryan Reeves, 2006-07-08-09 Henry Rehberg, 1989-90-91-92 Frederick Reifert, 1945-46 Nicholas Remm, 1998-99-00 Ervin Retzlaff, 1934-35-36-37 Lawrence Retzlaff, 1940-46 Tim Rexius, 1999-01-02 Donald Rhebb, 1945 Travis Rhone, 2007-08 Sherrod Richards, 2007-08 Courtney Richardson, 2015 Dusty Rieck, 2000-01 Alfred Riedmann, 1975 Michael Riedmann, 1974-75 Josh Riggle, 2010 John Riley, 1930-40 Brad Rippke, 1999-00-01-02 Chris Rizzo, 1998-00 Jon Roberts, 1968-69-70 Albert Robinson, 2003-04 Arthur Robinson, 2003-04 Jake Robinson, 2003-04-05-06 Aaron Rodgers, 2003-04-05 Nate Rogers, 2013-16-17-18 Randy Rogers, 1964 Rob Rogers, 1995 Brody Rohach, 2014 Billy Rone, 2018 Charles Ross, 1968-69-70-71 Casey Rossiter, 1997 J.R. Rother, 2003-04-05-06 Nick Roth, 2013-14-15-16 Mark Roundtree, 1991

Randy Rouse, 1987-88-89-90 Harve Roussel, 1984-85 Donovan Roy, 1997 Jason Rudloff, 1997-98-99 Dan Ruess, 1967 Damon Ruffin, 1997-98-00 Rusty Ruhl, 1984-85 Jake Runyon, 2006-07-08-09 Jason Sacks, 1994-95-96-97 Frank Sailors, 1947 Brett Salisbury, 1993 Chase Samuel, 2013-14 DaQuan Samuel, 2014-15-16-17 John Sanders, 2001-02 Robert Sanders, 1989-90-91-92 Osvaldo Santos, 1991-92-93-94 Johnny Saunders, 2011-12-13-14 Justin Saunders, 2014-15-16-17 Jeffrey Sauser, 1981-82-83 Kevin Savio, 1978-79 Gerald Sawyer, 1956 Mat Schaapveld, 2000-01-03 Tanner Schacher, 2007-08 Alexander Schall, 2021 Ialan Scott. 2021 Noah Scott, 2021 Isaac Shafbuch, 2019-21 Stan Schaulis, 1959-61-62 Joe Scheppers, 1998-99-00-02 Mike Scherer, 2008-09-10-11 Cliff Schilling, 1964-65 Brent Schlote, 2010-11-12-13 Roland Schlusener, 1948 Ashten Schmaderer, 2021 Raymond Schmiedeskamp, 1946-47 Richard Schmitz, 1952 Gene Schneider, 1959-60-61 Jon Schnepel, 2004-05 Robert Schnitzler, 1957-58-59-60 Cleo Schroeder, 1945 Kirk Schroeder, 1980-81-82-83 Wyatt Schuettler, 2014-15 Chris Schultz, 2009-10 Cyle Schultz, 2009-10-11 Jerry Schumacher, 1985 Vahn Schumacher, 2003-04 Mike Schuster, 1972-73-74-75 DeWayne Scott, 2014-15-16-17 Kevin Scott, 2017 Nathan Scott, 2012-13-14 Dennis Sealey, 1966-67-68-69 George Sedlacek, 1952-53 Gene Seger, 1952 Robert Sellers, 2000-01-02-03 Wesley Sells, 2009 Jeff Shabram, 1996-97-98-99 Michael Shannahan, 1984 Anthony Shaw, 1982-83-84-85 Larry Sheppard, 1956-58 Terry Sherman, 1994 Pat Shimada, 1961-62-63 Sam Simon, 2015 Luke Sims, 2021 Samuel Singleton, 1967-68-69-70 Tom Skrivan, 1956 William Skrivan, 1957 Barret Skrobecki, 2021 Keaton Slaughter, 2015-16





Randy Slaybaugh, 1973-74-75-76 Jon Smit, 2001-02 Virgil "Joe" Smith, 1938-39-40-41 Lawrence Smith, 1950 Reggie Smith, 1971 Chaka Smith, 1997-98-99 Clyde Soappman, 2002-03-04 Paul Sobansky, 1978-79-80-81 Clarke Solo, 2021 Donald Sondergaard, 1946 George Sorensen, 1948-49 Joe Sowokinos, 1960-61 Janssen Spain, 1994 Andrew Spanjers, 2003-04-05-06 Kenneth Spann, 1939 Dean Specht, 1957-58-59 Bernard Splichal, 1939 William Stackelberg, 1941 Dale Stahlecker, 1999 Patrick Stalkfleet, 2002-03-04 Landon Stender, 2008-09 Austin Stanley, 2006-07 Brian Stanley, 1977-78-79-80 Adam Stark, 2011-12-13-14 Luther Starks, 1999 Tyree Starks, 1999 Rick Starling, 1991-92 Van Steckleberg, 1962-63-64-65 Carl Steffens, 1953-54 Kirk Steffensen, 1997-98-99 Lowell Stelck, 1942 Robert Sterba, 1986-88-89-90 Richard Stevenson, 2016-17-18-19 Dwight Stewart, 1966-67-68-69 Glenn Stover, 1942 James Strahan, 1947-48-49 Laron Striplin, 2005-06 Erv Strohbeen, 1994-95-96-97 Paul Stuart, 1973-74-75 Robert Stuart, 1994-95 Ethan Stutzman, 2010 Layne Sullivan, 2015-16-17 Peter Sullivan, 1983-84 James Sutherland, 1953 Clinton Sutton, 1986-87-88-89 Cody Swanson, 2009-10 Regg Swanson, 1973-74 Brayden Swartwout, 2018-19 Kevin Swayne, 1995-96 Kevin Swayzer, 1996-97 Dallan Taylor, 2018 Josh Taylor, 2017-18-19-21 Ray Taylor, 1995 Bryce Teager, 2000-01-02 Trevor Templar, 1995-97-98 Dave Theophilus, 1962-63 Brian Thomas, 2000 Damon Thomas, 1991-92 Brian Thompson, 1992-93-94 Ciaran Thompsen, 2021 Tom Thompson, 1994-95-96-97 Tyler Thomsen, 2016-17-18-19 Michael Thorell, 1989-90-91 Alex Thramer, 2018-19-21 Jeffrey Tichota, 1982 Robert Tiedgen, 1981-82 Mark Tietsort, 1954 Rodney Tietsort, 1957-58-59-60

Craig Tigges, 2012-13 Bob Tighe, 1958 Sean Tili. 2004-06 Michael Tillwick, 1973-74 Cole Tirrel, 2015-17 Josh Tirrel, 2003 Mick Toering, 1996 Gabe Toft, 1995-96 Dylan Tolbert, 2011-12 Brian Tomasek, 2008 K. Zach Toms, 1994 Curtis Topf, 1997-98-99-00 Ashley Toussaint, 1998-99-00-01 Tayib Toussaint, 2015 Ed Travers, 1972-73 Ray Traylor, 1962 Rashad Trimble, 2013-16-17 Chuck Trickler, 1967 Joe Trouba, 2012-13-14 John Trujillo, 2000 Keith Turner, 1982-83-84-85 Stephen Turner, 2003-04 Gary Tuttle, 1955-56-57 Duane Twait, 1962-63 Scott Umphenour, 2006-07 Dale Urwiler, 1942 Adam Valencia, 1991-92 Darrel Vance, 1955 Jeff Van Den Top, 2011-12-13-14 D'andre Vanexel, 2018 Brian Van Hook, 1995-96 Anthony Van Horn, 1997 Michael Verzani, 1991-92-93-94 John Villecco, 1950-51 Keyon Vinegar, 1995 Eli Vosler, 2013-14-15 Scott Vokoun, 1988-89-90-91 Mark Volf, 1985-86-87-88 Andy Von Dollen, 1994 Leland Von Seggern, 1945 Gene Waccholtz, 1967 Robert Waggoner, 1951 Robert Waggoner, 1977 Jeffrey Wagner, 1985-86-87-88 Ray Wagner, 1974-75-76-77 Abram Walker, 2011-12-13-14 Brett Walker, 2002-03 Drew Walker, 1985-86 Mark Walker, 1980-81-82 Remar Walker, 1987-88-89-90 R. Greg Walker, 1967-68-69-70 C. Edwin Wallick 1951-52 Bob Wallman, 1961-62 Benjamin Walls, 2016 Jim Walmsley, 1963-64 Willie Walton, 2016-17-18 N. Michael Ware, 1989-90 James Warren, 1940-41 Marlon Warren, 2018 Michael Warren, 1979-80-81-82 Tommy Warren, 2010-11 J.J. Washington, 2004-05 Anthony Watkins, 2019-21 Jerome Watts, 1994 Jesse Wavrunek, 1995-96-97-98 Fay Webb, 1939-40-41 Nathan Weatherby, 2013-14-15 William Weddingfeld, 1956

Sam Wegner, 2015-16-17 Richard Wehmeyer, 2012-13 Charles Wehrer, 1936-38-39 Dean Weible, 1963-64-65-66 Randy Weich. 2009-10-11-12 Josh Weihs, 2004 Logan Weinandt, 2015-16-17 Dorien Welch, 2017-18-19 Greg Welch, 1975-76-77-78 Eric Wells, 2002-03-04 Cole Wemhoff, 2018 Nick Wemhoff, 2000-01-02-03 Duane Wenbourne, 1941-42 Earl Wenbourne, 1946-47 Charles Wendt, 1969-70-71 Mike Wendt, 2002-03-04-05 Robert Westphal, 1940-41-42-46 Bill Whalen, 1961-62-63 Arlen White, 1957 Curran White, 1998-99 Ron White, 1961-62 **Richard Whiting**, 1954 James Whitney, 1953-54-55-56 Randy Wicker, 2004 Anthony Wiese, 1985-86-87-88 Ryyan Wilkins, 2019 Mark Will, 1984-85 Jason Williams, 1992-93-94 Rupert Williams, 1992-93 Shymere Williams, 2015-16 DaVarryl Williamson, 1991 Tavian Willis, 2019-21 Maliki Wilson, 2017-18 Michael Wilson, 1989-90-91-92 William Wilson, 1980-81-82-83 Thomas Wingert, 1980-81-82-83 Brant Winter, 2003 Jay Winter, 2004-05-06-07 Shane Winter, 2007-08-09-10 Gerald Witherell, 2004 Jerry Witt, 1952 Ronald Wolfgram, 1957 Jason Wood, 1990 Rondy Woodard, 1987-88-89 Roger Wooden, 1997-98 Pat Wordekemper, 1985-86-87-88 James Worthen, 2010-11 Roger Wortman, 1973 Vernon Wortman, 1950-51 Robert Wolverton, 1945-46-48 Aaron Wright, 2017-18-19 Brad Wright, 2009-10-11-12 Jake Wright, 2012-13-14 Michael Wynn, 1968-69-70-71 Lane Yates, 2014-15 Warren Yates, 1969-70-71 Roy Y'Deen, 1953 Teddy Young, 2002-03-04-05 Trevor Zach, 2003-04 Ronald Zahourek, 1968 Gordon Zapp, 1954-55-56 Paul Zelinsky, 1980-81-82-83 Stephen Zelinsky, 1978-79-80-81 Leroy Zierke, 1961 Bob Zitek, 1973



Defensive Backs



Defensive Linemen



Linebackers



Kickers / Snappers



2022 Wayne State College Football Team



