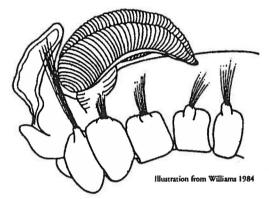
## TRICHOBRANCHIDAE OF POINT LOMA

Trichobranchidae K. Langan 8/1/97

(Check both sides of animal)

Notosetae of setiger 1 clearly longer than notosetae of following setigers

Notosetae of setiger 1 subequal to notosetae of following setigers



Terebellides californica Williams 1984 other characters:

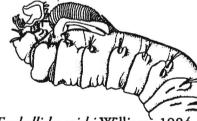
• setiger 1 notopod prolonged

Abdominal setigers number 27-35

Posterior end missing

Terebellides sp

Abdominal setigers number 40-55



Terebellides reishi Williams 1984 other characters:

• setiger 1 notopod not prolonged

Area of glandular expansion is present on setiger 3; setiger 3 is wider than setiger 2 and setiger 4

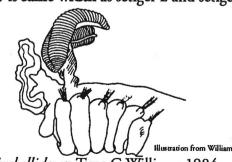


Illustration modified from Terebellides kobei Imajima and Williams 1985

Terebellides sp Type D Williams 1984 other characters:

- setiger 1 notopod slightly prolonged
- number of abdominal setigers = 30-35

Area of glandular expansion is lacking on setiger 3; setiger 3 is same width as setiger 2 and setiger 4



Terebellides sp Type C Williams 1984 other characters:

- setiger 1 notopod not prolonged
- number of abdominal setigers = 27-31