

© 2018 Stacey Jones at Simple Living. Creative Learning







All rights reserved. No part of this book may be reproduced, stored or transmitted in any form by any means without prior permission of the publisher.

This workbook is licensed for personal/family use only.

YOU MAY:

- Use these files for personal use only.
 - Use in your personal classroom
- Download the files to your personal computer.
- Print as many copies as you would like to use for your personal use.
- Direct other to our website: https://simplelivingcreativelearning.com

YOU MAY NOT:

- Edit any of these printables.
- Share the files with anyone else.
- Store or sell them on any website.
 - Claim them as your own.
- Print and sell or distribute them to others

Graphics and Fonts:



Hey Diddle Diddle

Hey diddle diddle, The cat and the fiddle.






The cow jumped over the moon.

The little dog laughed To see such sport,



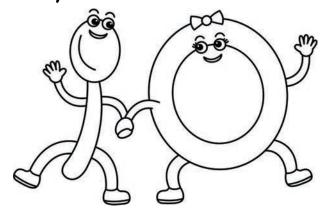


And the dish ran away with the spoon.

	Hey Diddle Diddle
© Simple Living. Creative Learning	Name:
	Hey diddle diddle, the cat and the
	fiddle,
	The cow jumped over the moon,

The little dog laughed to see such sport, © Simple Living. Creative Learning And the dish ran away with the spoon.

Hey Diddle Diddle



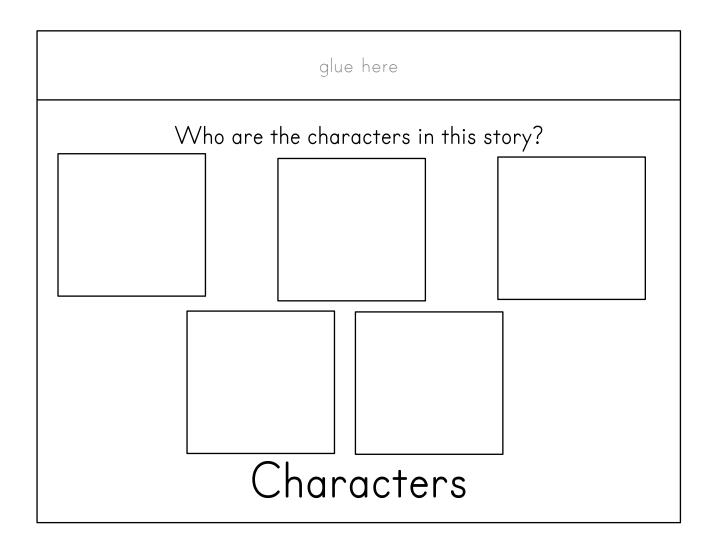
Name:


Above is the Ugly Duckling Flip Book Front Cover. Cut out around the black line, color in the picture and write your name.

Cut out the black lines on the next couple of pages as well.
Color the pictures, glue in the correct place and once finished all the pages, glue or staple together.

Example of Finished Product

Hey Diddle Diddle
Name:
Characters
Settings
Sequence






glue here

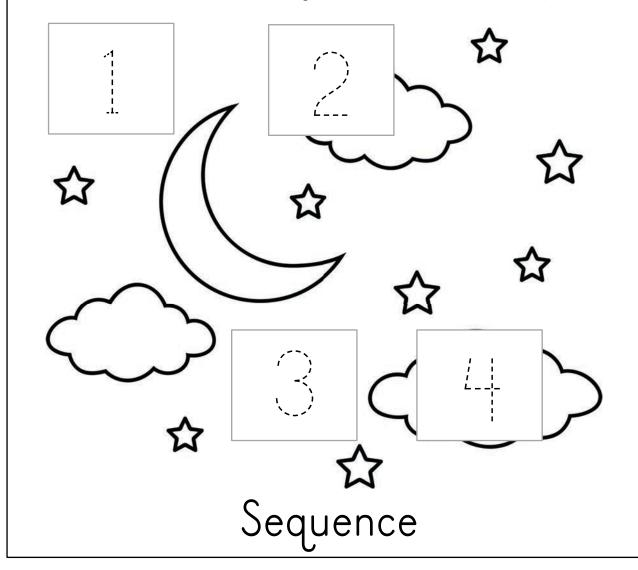
What is the setting in this story?

Setting



glue here


What is the sequence of this story?













Cut out on the gray dotted line and glue a paddle pop (lollipop) stick to the back. Use the puppets as you read the poem.








© Simple Living. Creative Learning

Hey Diddle Diddle Puppets


Cut out on the gray dotted line and glue a paddle pop (lollipop) stick to the back. Use the puppets as you read the poem.




Cut out and Match the Picture to its Shadow





Cut out and Match the Picture to its Shadow




Cut out and Match the Picture to its Shadow









COW	COW

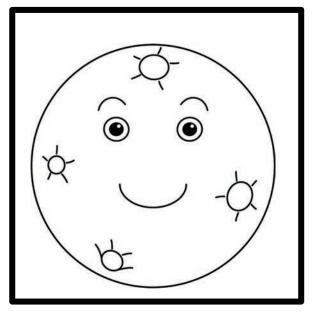
Hey Diddle Diddle Word Search


U m p е f d S r g 0 d S p n е 0 h p 0 q d U 0 g QS е U f f S U a C g f h † U Ζ n W Mm 0 0 n † † r Э a C


hey cow laughed


diddle jumped fun


cat moon dish fiddle dog spoon










































































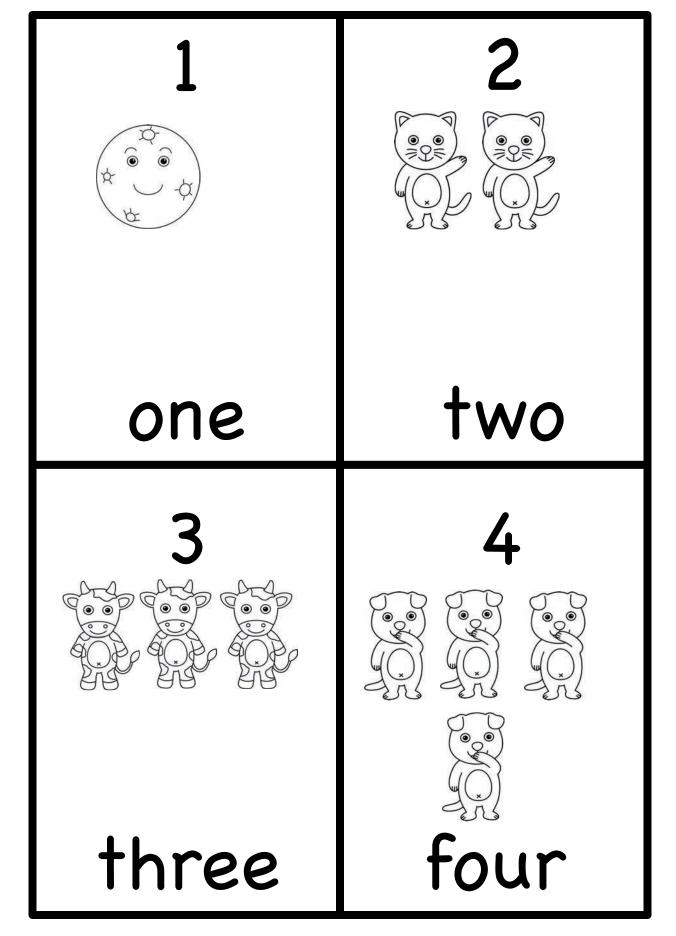


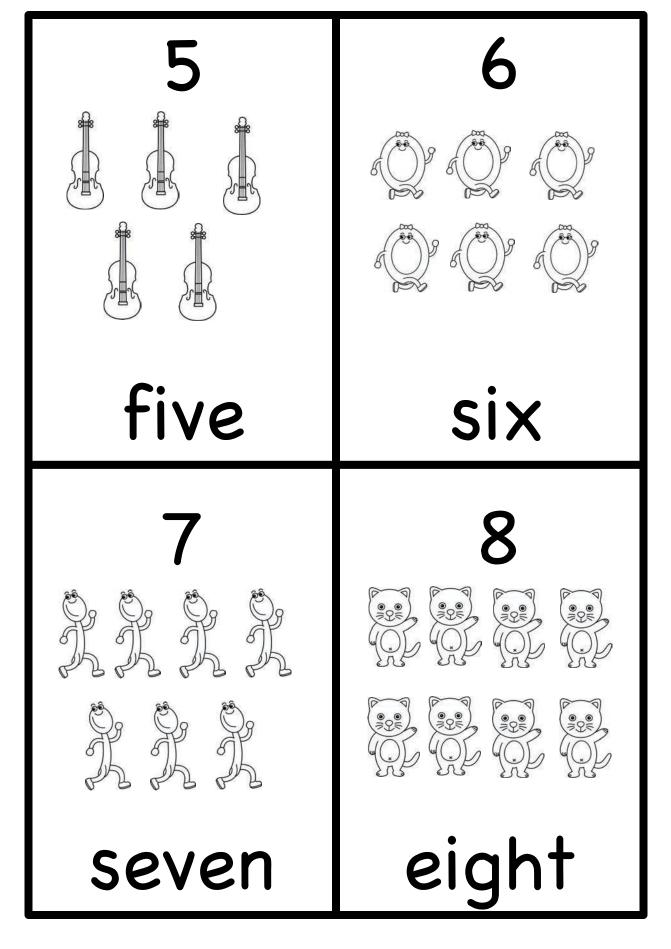


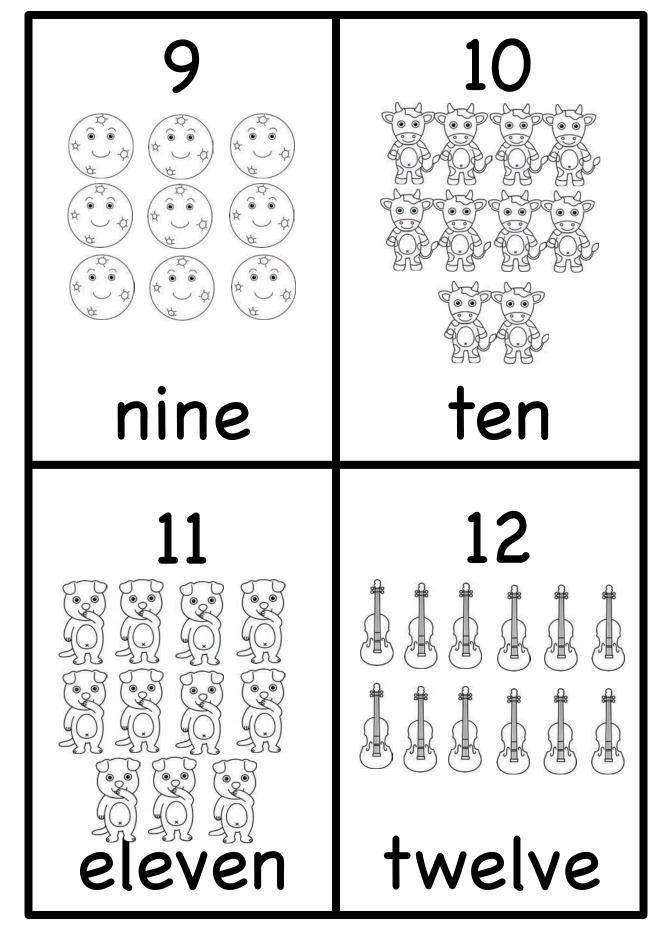













Writing Practice


cat
fiddle
COW
dog

Writing Practice

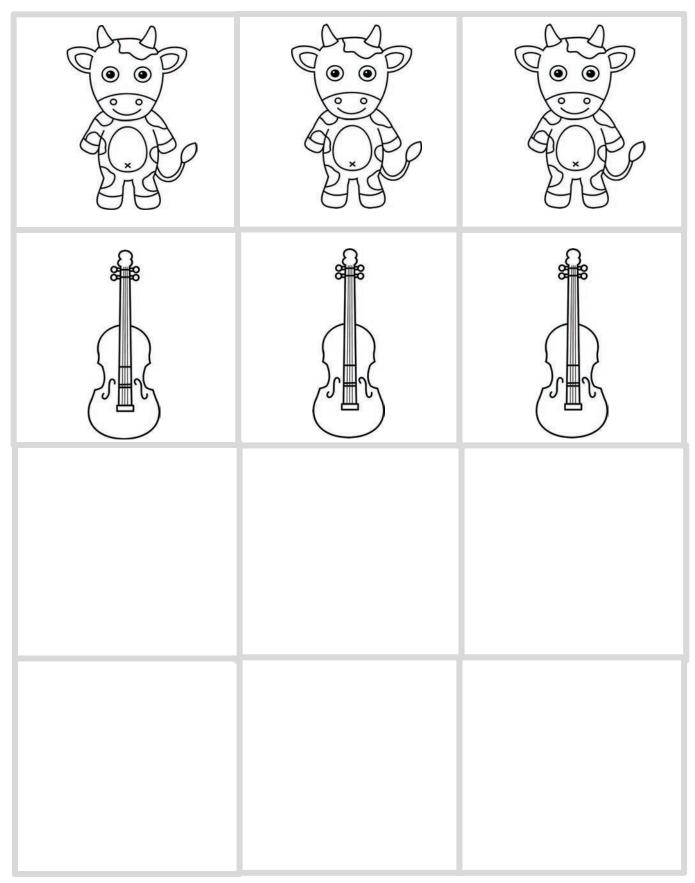
dish
spoon
play
jumped
laughed



Print out on card stock, cut and laminate for durability. Use for matching games or making patterns.





Print out on card stock, cut and laminate for durability. Use for matching games or making patterns.





Print out on card stock, cut and laminate for durability. Use for matching games or making patterns.


Use for the cards on the previous pages to make patterns.


















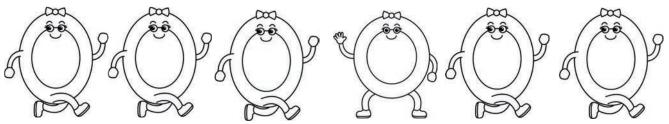







Circle the odd one out



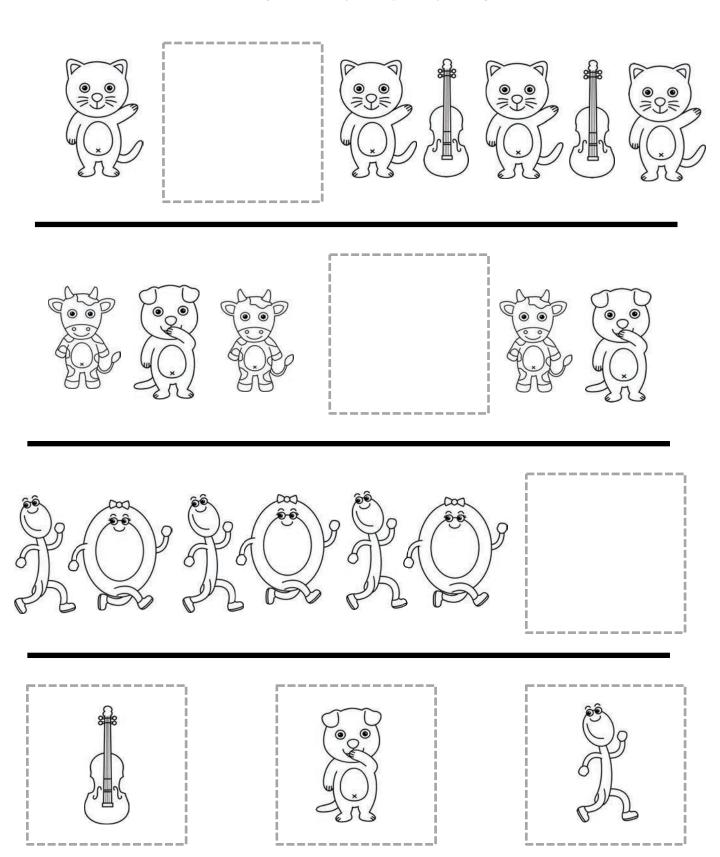


What Comes Next?




© Simple Living. Creative Learning

Finish the Patterns.




© Simple Living. Creative Learning

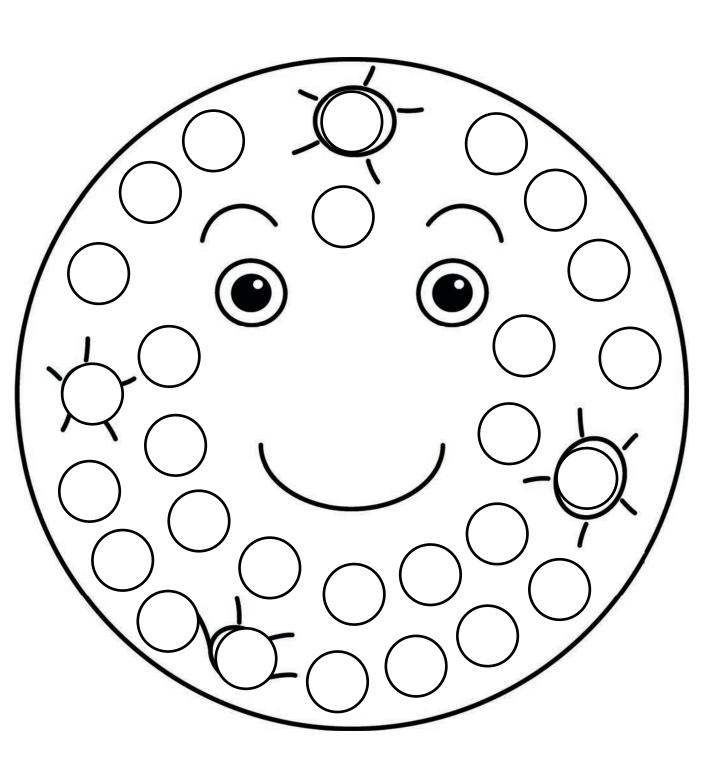





Do-A-Dot




Do-A-Dot



Counting Puzzle. Print, cut out on solid black lines, laminate for durability and put the puzzle together in the correct number order.




Counting Puzzle. Print, cut out on solid black lines, laminate for durability and put the puzzle together in the correct number order.

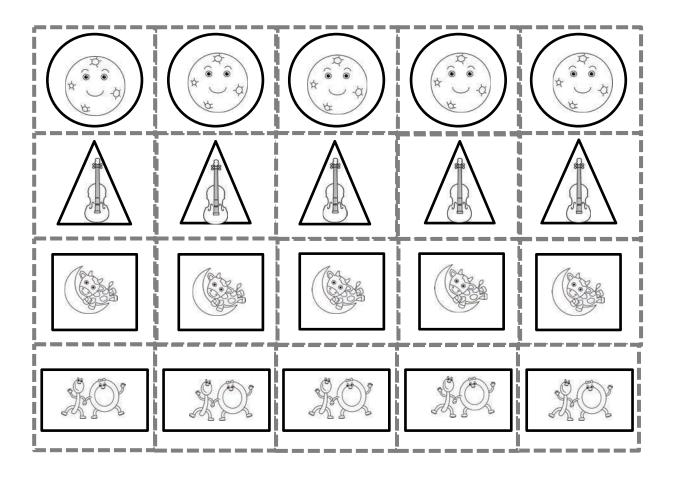


© Simple Living. Creative Learning

Size Sorting





Shape Sorting




Cut out and laminate for durability, if you want to reuse or you could just glue the coloured beans on. Sort the shapes into the correct columns on the next page.


<u>Circle the Group in each Row that has More.</u>
















<u>Circle the Group in each Row that has Less.</u>

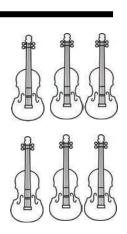


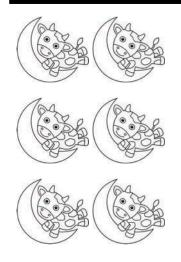

















Dice





Dice Game


Make up the dice and roll it and graph the results.

6			
5			
4			
3			
2			
1			



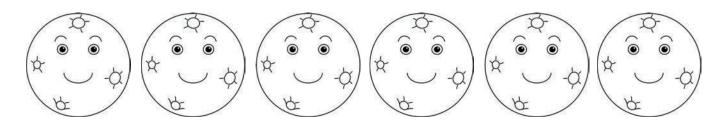







Follow the Directions

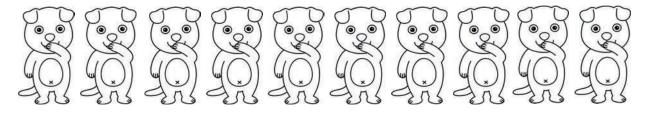
Circle the 4th (fourth)




Cross out the 2nd (second)



Draw a line under the 5th (fifth)




Draw a line above the $1^{\rm st}$ (first)




Follow the Directions


Draw a line under the 2nd (second)



Circle the 1^{st} (first)




Draw a line above the 4^{th} (fourth)





Cross out the 3^{rd} (third)





Circle the Correct Number

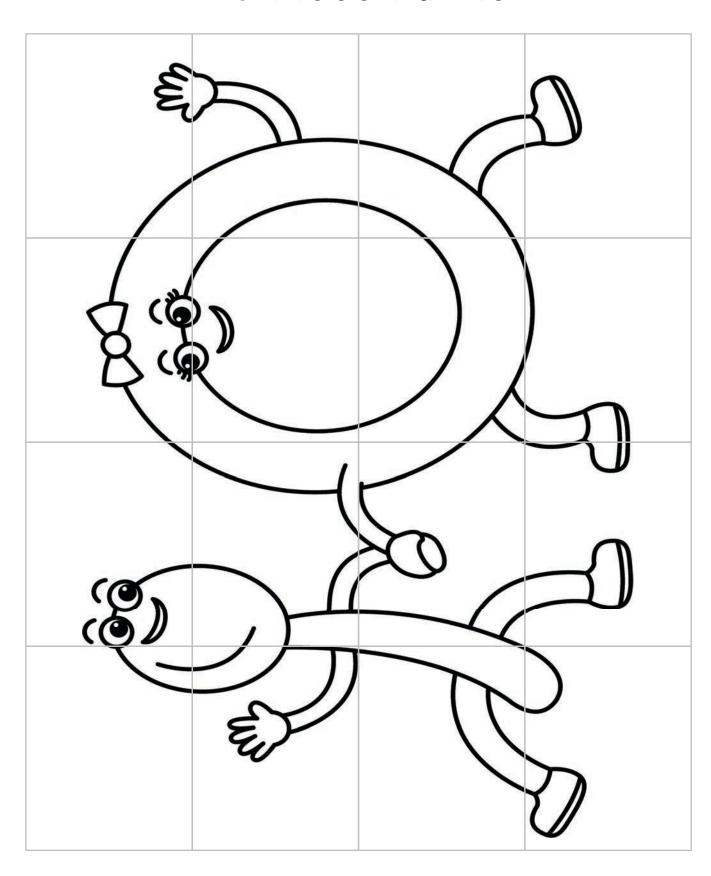






















The Cat







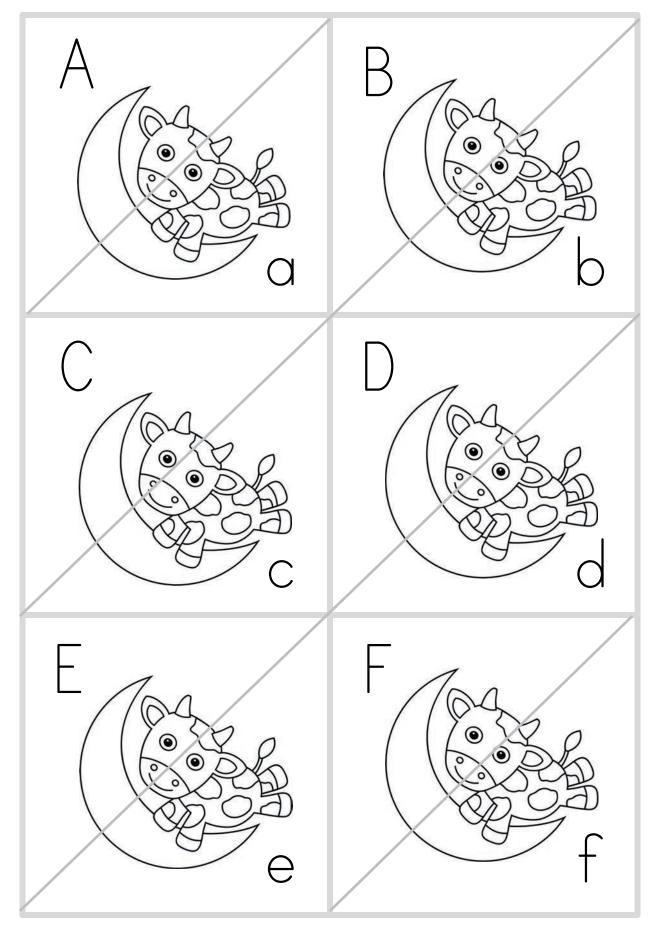


The Dog

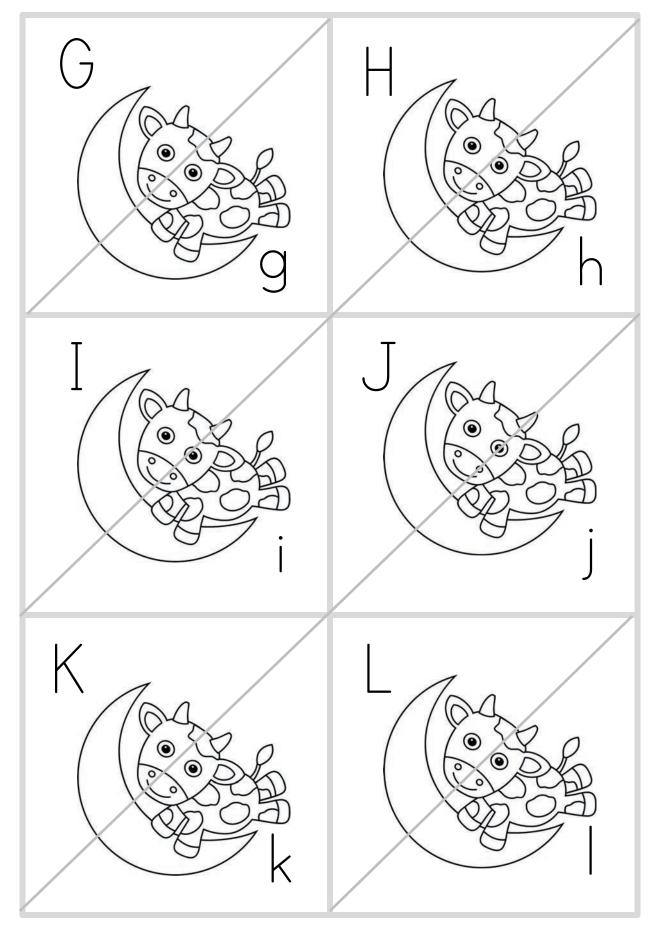




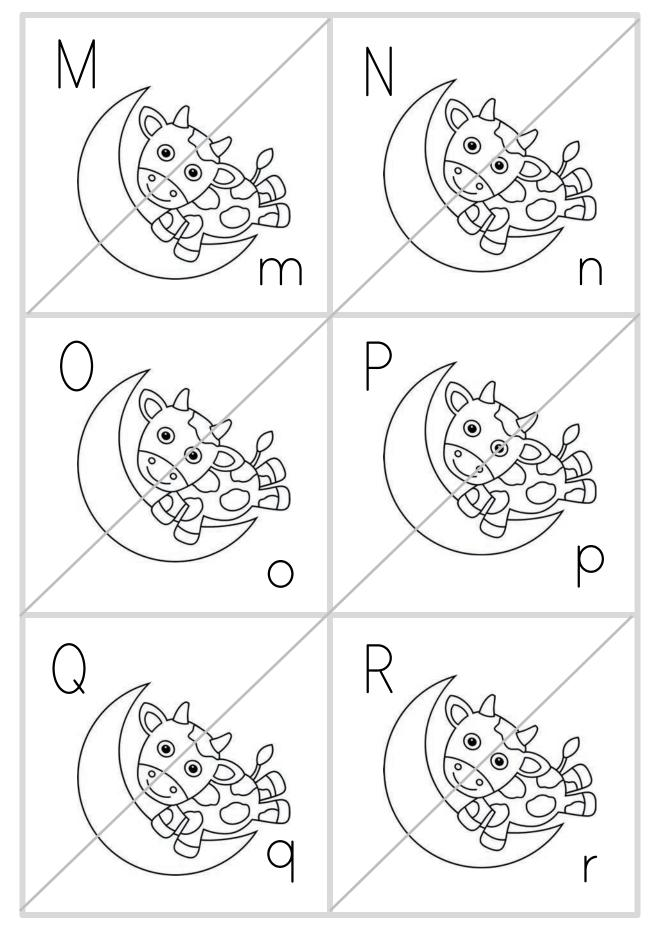




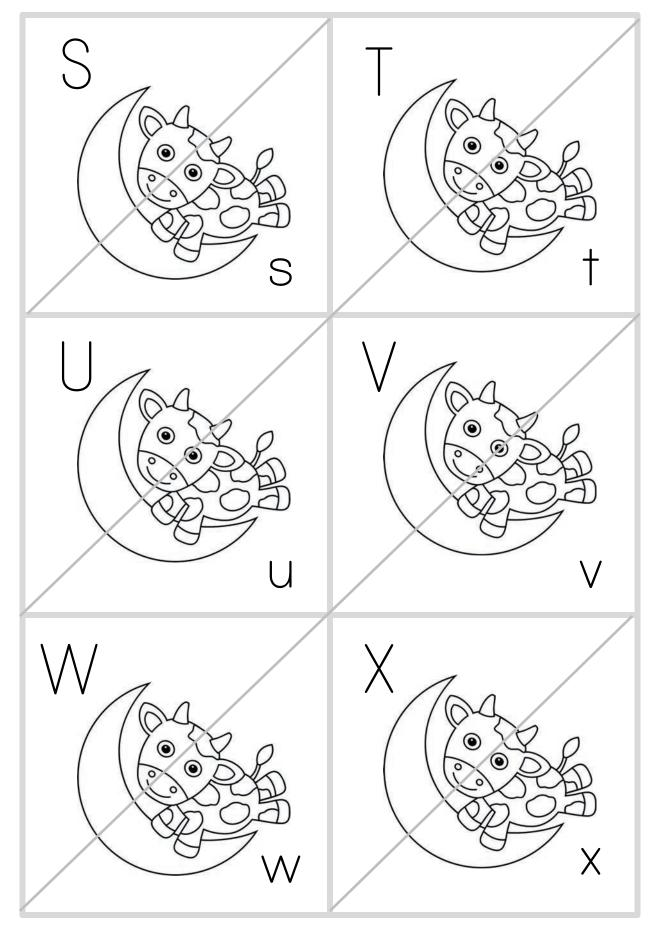
© Simple Living. Creative Learning



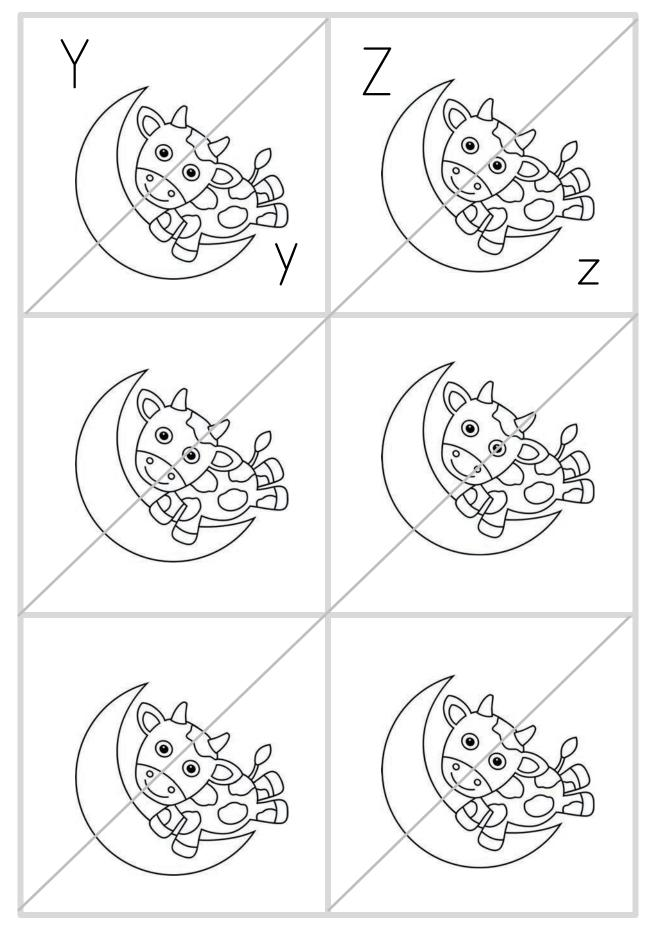
© Simple Living. Creative Learning



© Simple Living. Creative Learning



© Simple Living. Creative Learning




© Simple Living. Creative Learning


I Spy


Graph how many of the pictures you find.

8		
7		
6		
5		
4		
3		
2		
1		

Graph how many of the pictures you find.









Number Flip Book – These are the front and back covers.

Print, cut out and laminate. Hole punch the dots. Put the pieces together in random order and clip with ring fasteners. Have the child match the pages.





Print, cut out and laminate. Hole punch the dots. Put the pieces together in random order and clip with ring fasteners. Have the child match the pages.

© Simple Living. Creative Learning

