"Conventional" banana and plantain breeding

Rodomiro Ortiz Professor Genetics and Plant Breeding Swedish University of Agricultural Sciences Alnarp, Sweden





























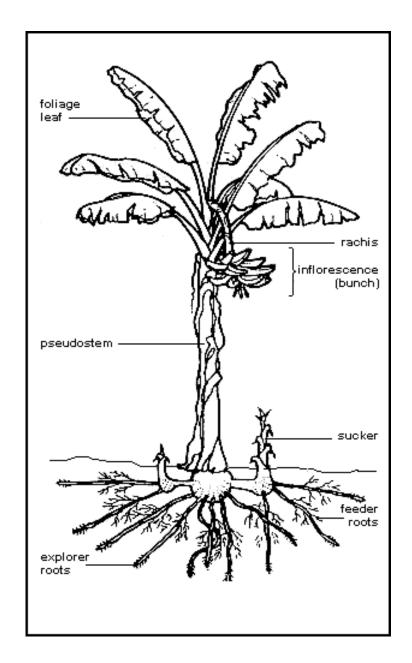


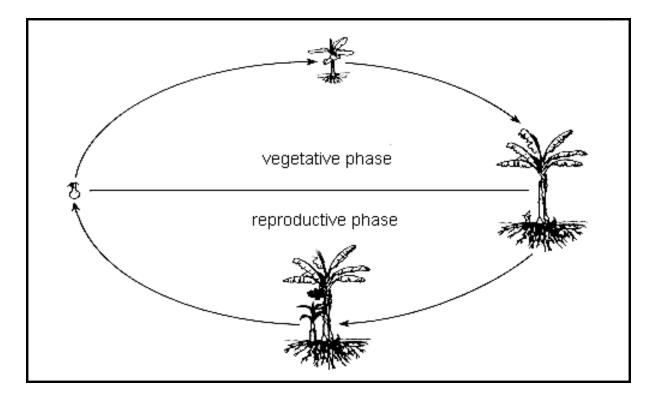
OVER 25% OF HUMAN GENES ARE THE SAME AS THOSE OF A BANANA


GET OVER YOURSELF

Improving plantain and banana-based systems











Scientific classification		
Kingdom:	<u>Plantae</u>	
Division:	Angiosperms	
Class:	<u>Monocots</u>	
Clade:	<u>Commelinids</u>	
Order:	Zingiberales	
Family:	<u>Musaceae</u>	
Genus:	<u>Musa</u>	







aaabcccdeeeeeaff geeeee



Most of the cultivars are wild collections made by farmers of spontaneously occurring mutants with parthenocarpic fruit production, which were brought into cultivation and then multiplied and distributed by vegetative propagation There are well over a thousand domesticated *Musa* cultivars and their genetic diversity is high, indicating multiple origins from different wild hybrids between two principle ancestral species: *M. acuminata* (A genome) and *M. balbisiana* (B genome)

Annals of Botany 100: 1073-1084, 2007 doi:10.1093/aob/mcm191, available online at www.aob.oxfordjournals.org



REVIEW

Domestication, Genomics and the Future for Banana

J. S. HESLOP-HARRISON* and TRUDE SCHWARZACHER

Genus	Chromosome No. (2n)	Section	Distribution	Species	Uses and Utilization
Ensete	9	-	Asia (India, China, Thailand, India Philippines Africa	E. superburn (Roxb.) Cheesman, E. glaucum (Roxb.) Cheesman	Fiber, vegetable, ornamental
			Апса	E. ventricosum (Welw.) Cheesman, E. Livingstoniana, E. proboscidea, E. gilletti (De Wild) Cheesman, E. buchanani, E. homblei (Bequaert) Cheesman, E. perrieri (Claverie) Cheesman	
Musa	10	Australimusa	Queensland, Polynesia, Philippines, Australia	M. lolodensis Cheesman, M. peekelii Lauterb, M. maclayi von Muell. Ex Mikl-Maclay, M. jackeyi W. Hill, M. bukensis Argent, M. textilis Née, M. Fehi	Fiber, dessert fruit
		Callimusa	Indo-China, Malaysia, Philippines, Indonesia	M. coccinea Andrews, M. violascens Ridely, M. gracilis Holttum, M. beccarii Simmonds, M. erecta, M. borneënsis Beccari, M. coccinea Andrews, M. exotica R. Valmayor, sp. now M. Flavida, M. hotta, M. gracilis Holttum, M. salaccensis Zoll	Ornamental
	11	Eumusa	All banana growing countries and continents	M. acuminata Colla, M. balbisiana Colla, M. schizocarpa Simmonds, M. basjoo Sieb, M. flaviflora Cheesman, M. itinerans Cheesman, M. flavicarpa, M. sikkimensis Kurz, M. cheesmani Simmonds, M. nagensium Prain, M. halabanensis Meijer, M. ochracea Shepherd	Food, fruit, vegetable, fiber, and medicinal applications
	11	Rhodochlamys	India, Malaysia, Indo-China, Myanmar, Cambodia, Vietnam, Philippines, Thailand	M. ormata Roxb., M. rosea Baker, M. rubra Wall. Ex Kurz, M. mannii H. Wendl. Ex Baker, M. velutina H. Wendl. and Drude, M. laterita Cheesman, M. sanguinea Hook. f., M. aurantiaca Mann ex Baker, M. rosacea Jacq.	Ornamental

Conspectus of the Family Musaceae, Classification, Distribution, and Uses of Musa Species



EUMUSA Musa schizocarpa



EUMUSA Musa basjoo



CALLIMUSA Musa coccinea



AUSTRALIMUSA Musa peekelii









AUSTRALIMUSA Musa textilis

s n os

RHODOCHLAMYS Musa laterita

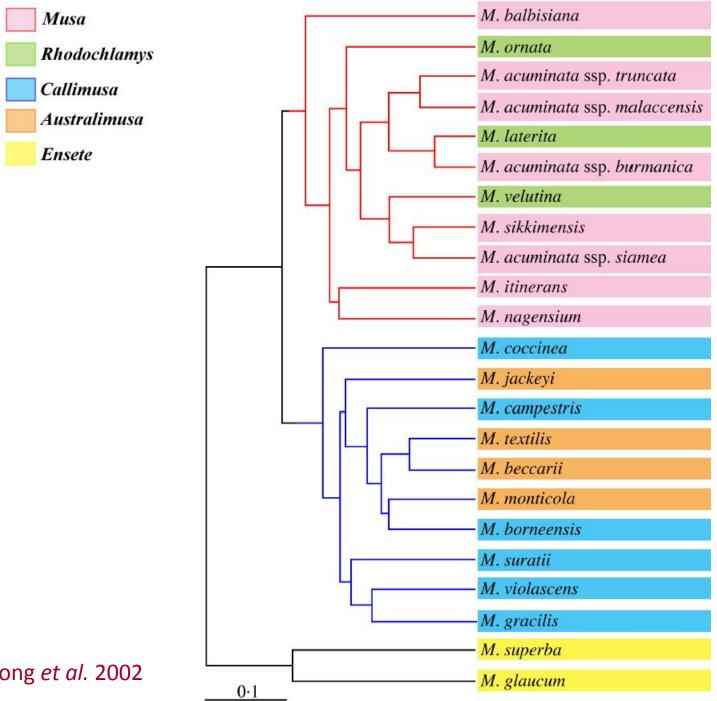
RHODOCHLAMYS Musa ornata

RHODOCHLAMYS Musa velutina

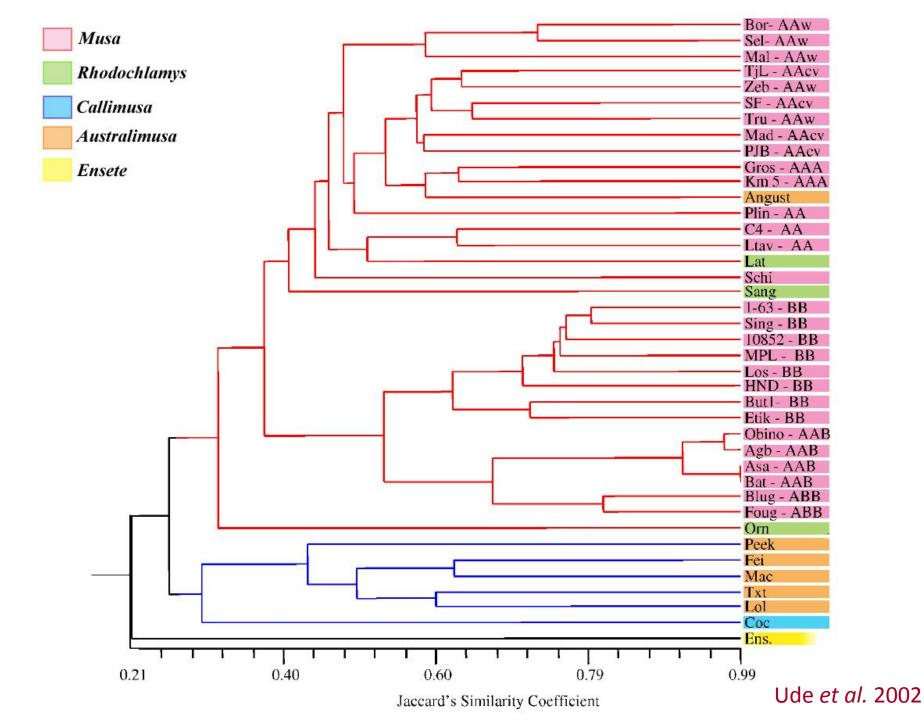
Musa ingens



Figure 1. Distribution of Musa sections (Champion 1967, adapted by Guinard 2003).



Wong *et al.* 2002



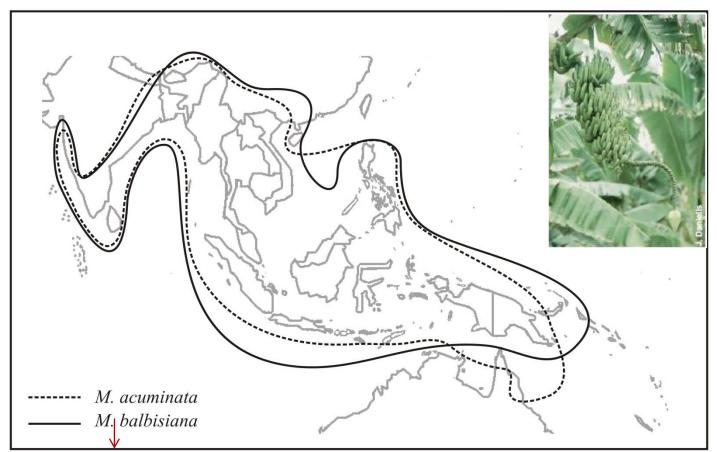




Fig.1. South and southeast Asia showing approximate range of distribution of *M. acuminata* and *M. balbisiana*

Distribution data from various sources, Constantine 2003; Wu & Kress 2000

Comparison between wild banana ancestors

Trait	M. acuminata	M. balbisiana
Color of <u>pseudostem</u>	Black or grey-brown spots	Unmarked or slightly marked
Petiole canal	Erect edge, with scarred inferior leaves, not against the pseudostem	Closed edge, without leaves, against the pseudostem
Stalk	Covered with fine hair	Smooth
Pedicels	Short	Long
Ovum	Two regular rows in the locule	Four irregular rows in the locule
Elbow of the bract	Tall (< 0.28)	Short (> 0.30)
Bend of the <u>bract</u>	The bract wraps behind the opening	The bract raises without bending behind the opening
Form of the bract	Lance- or egg-shaped, tapering markedly after the bend	Broadly egg-shaped
Peak of the bract	Acute	Obtuse
Color of the bract	Dark red or yellow on the outside, opaque purple or yellow on the inside	Brown-purple on the outside, crimson on the inside
Discoloration	The inside of the bract is more bright toward the base	The inside of the bract is uniform
Scarification of the bract	Prominent	Not prominent
Free <u>tepal</u> of the male flower	Corrugated under the point	Rarely corrugated
Color of the male flower	White or cream	Pink
Color of the markings	Orange or bright yellow	Cream, yellow, or pale pink

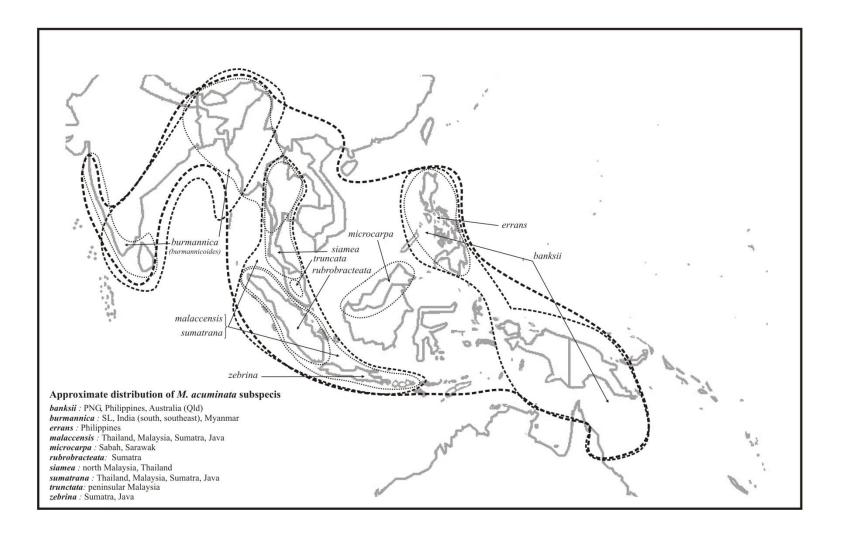


Fig.2. Approximate distribution of *M. acuminata* subspecis

Data from various sources, Jones 2000; Daniells et al. 2001; Constantine 2003



Musa acuminata ssp. truncata



Musa acuminata ssp. siamea Pa Rayong



Musa acuminata ssp. malaccensis Selangor



Musa acuminata ssp. zebrina



Musa acuminata ssp. banksii Hawain No.2



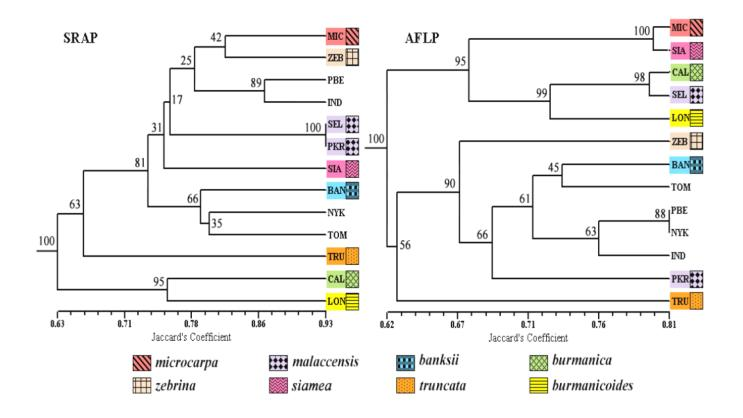
Musa acuminata ssp. burmannica Long Tavoy



Musa acuminata ssp. *microcarpa* Borneo



Musa acuminata ssp. burmannicoides Calcutta 4



Dendrogram of genetic similarities and relationships among *M. acuminata* subspecies using SRAP and AFLP UPGMA cluster analysis. Arabic numbers indicate bootstrapping

Youssef et al. 2010

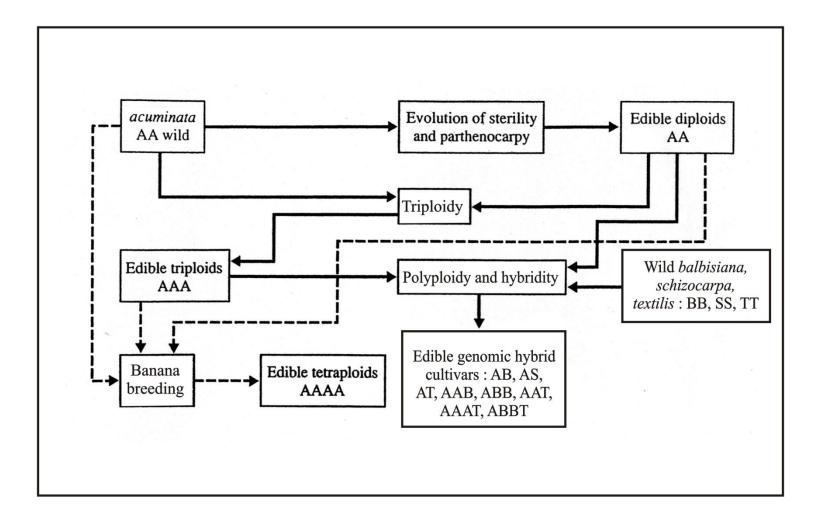


Fig.3. Evolution of the cultivated bananas

Modified from Simmonds 1995

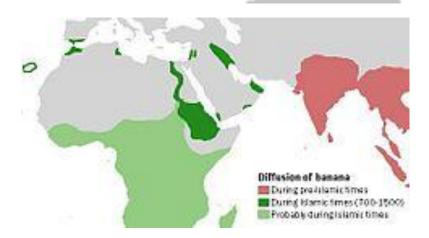
Original <u>native ranges</u> of the ancestors of modern edible bananas. <u>Musa acuminata</u> is shown in green and <u>Musa balbisiana</u> in orange





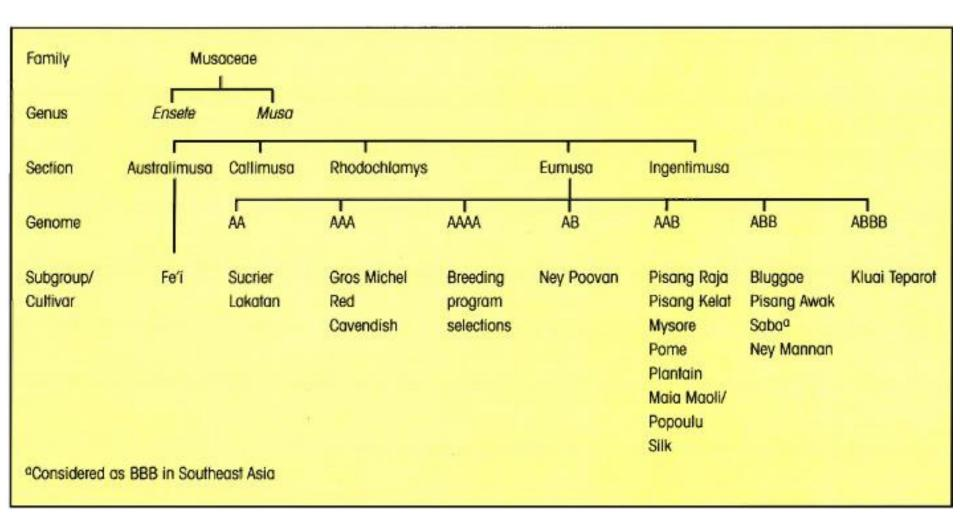
<u>Musa acuminata</u>

Musa balbisiana



Actual and probable diffusion of bananas during <u>Islamic times</u> (700–1500 AD)

Systematic position of Musa cultivars



- Global banana production is based on large-scale vegetative propagation of a small number of genotypes, which derive from only a few ancient sexual recombination events
- These genetically restricted and inflexible clones are particularly susceptible to pathogens, pests, and to climate changes
- The challenge for Musa improvement is to produce resistant and sterile polyploid hybrids through genetic recombinations of fertile parents that meet consumer expectations for each cultivar type

Multidisciplinary perspectives on banana (*Musa* spp.) domestication

www.pnas.org/cgi/doi/10.1073/pnas.1102001108

Xavier Perrier^a, Edmond De Langhe^b, Mark Donohue^c, Carol Lentfer^d, Luc Vrydaghs^e, Frédéric Bakry^a, Françoise Carreel^f, Isabelle Hippolyte^a, Jean-Pierre Horry^a, Christophe Jenny^g, Vincent Lebot^h, Ange-Marie Risterucci^a, Kodjo Tomekpe^a, Hugues Doutrelepont^e, Terry Ballⁱ, Jason Manwaringⁱ, Pierre de Maret^j, and Tim Denham^{k,1}



Left to right: <u>plantains</u>, <u>Red</u>, <u>Latundan</u>, and <u>Cavendish</u> bananas



Gros Michel [AAA] cv. Highgate



Cavendish [AAA] cv. Grande Naine





Cavendish [AAA] cv. Williams

Top 10 banana nations(in million t)		
India*	26.2	
<u>Philippines</u>	9.0	
<u>China</u>	8.2	
<u>Ecuador</u>	7.6	
<u>Brazil</u>	7.2	
<u>Indonesia</u>	6.3	
<u>Mexico</u> *	2.2	
Costa Rica	2.1	
<u>Colombia</u>	2.0	
<u>Thailand</u>	1.5	
World Total 95.6		



Cavendish [AAA] cv. Dwarf Parfitt



Red[AAA] cv. Mossi









Mutika Lugujira [AAA] East African Highland Cooking Banana

Mutika Lugujira [AAA] East African Highland Beer Banana

Silk/Pome [AAB] Prata Ana Banana

Maia Maoli/ Poupoulu [AAB] Banana



French Plaintain [AAB]



French Horn Plaintain [AAB]

False Horn Plaintain [AAB]



Horn Plaintain [AAB]



Asian Cooking Banana[ABB]

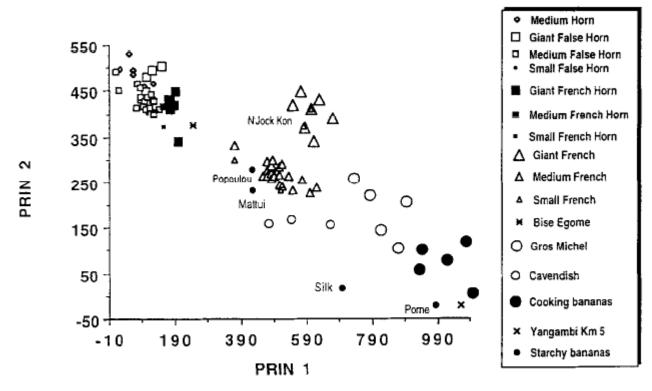


Fig. 1. Positions of PC scores of different Musa triploid cultivars based on growth and yield parameters.

Multivariate pattern of quantitative trait variation in triploid banana and plantain cultivars

Julian O. Osuji ^a, Bosa E. Okoli ^a, Dirk Vuylsteke ^b, Rodomiro Ortiz ^{c,*}

Scientia Horticulturae 71 (1997) 197-202

	Inflorescence	Hermaparodite flowers	Presence of male bud	Number	Fruits	
Group					Number	Size
French	Complete	Many	Yes	6–10	Many (70-130)**	Small (0.15-0.25)***
French Horn	Incomplete	Many	No	7–8	Medium (41-80)	Large (0.21-0.28)
False Horn	Incomplete	Few	No	5-11	Medium (23-70)	Large (0.26-0.46)
Horn	Incomplete	None	No	1–4	Few (18-45)	Very large (0.29-0.45)

TABLE 1. PLANTAIN (*MUSA* SPP., AAB) GROUPS ACCORDING TO THEIR INFLORESCENCE AND FRUIT CHARACTERISTICS.

Nodal clusters bearing fruits

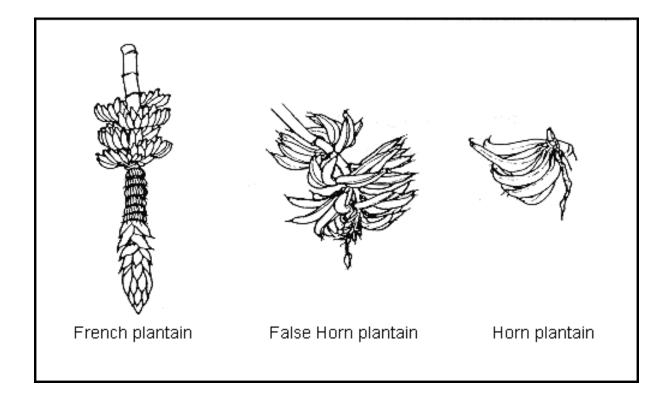
** Number of fruits in parentheses (Swennen and Vuylsteke 1987).

*** Fruit weight (kg) in parentheses (Swennen and Vuylsteke 1987).

PHENOTYPIC DIVERSITY AND PATTERNS OF VARIATION IN WEST AND CENTRAL AFRICAN PLANTAINS (MUSA SPP., AAB GROUP MUSACEAE)¹

RONY SWENNEN, DIRK VUYLSTEKE, AND RODOMIRO ORTIZ

Economic Botany 49(3) pp. 320-327. 1995



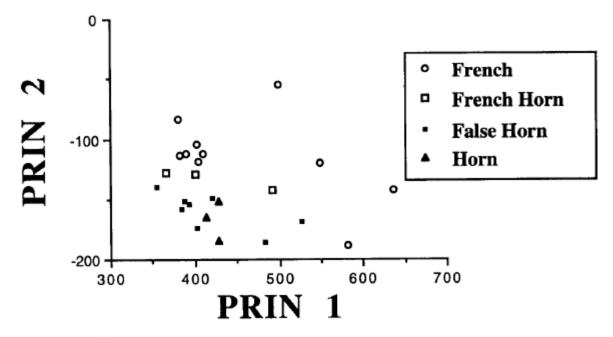
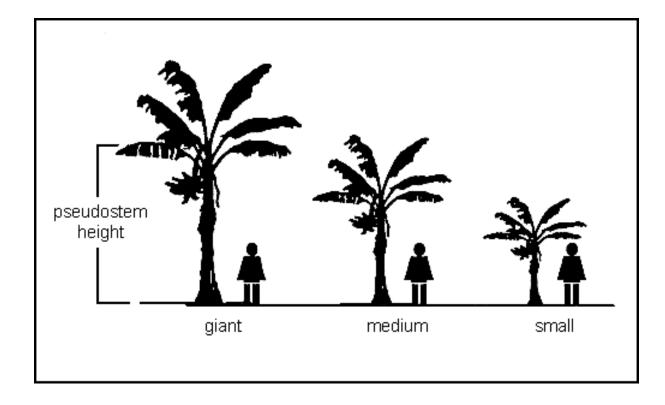


Fig. 1. Plot of the first (PRIN1) and second (PRIN2) principal components from analysis of vegetative and bunch traits of West and Central African plantains. Symbols based on their bunch type.

PHENOTYPIC DIVERSITY AND PATTERNS OF VARIATION IN West and Central African Plantains (*Musa* spp., AAB Group Musaceae)¹

RONY SWENNEN, DIRK VUYLSTEKE, AND RODOMIRO ORTIZ

Economic Botany 49(3) pp. 320-327. 1995



In plantain, plant height depends on the number of leaves produced before flowering:

- giant cultivars have more than 40 foliage leavesmedium cultivars have 32-40 foliage leaves
- •small cultivars have less than 32 foliage leaves

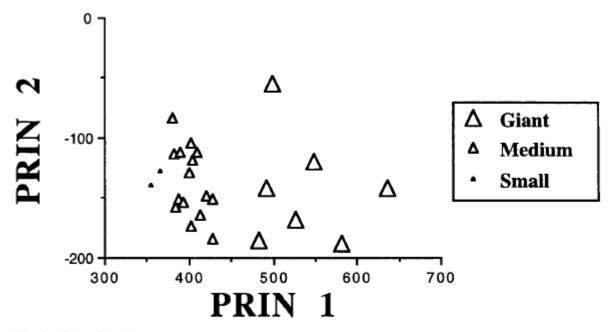


Fig. 2. Plot of the first (PRIN1) and second (PRIN2) principal components from analysis of vegetative and bunch traits of West and Central African plantains. Symbols according to their plant stature.

PHENOTYPIC DIVERSITY AND PATTERNS OF VARIATION IN West and Central African Plantains (*Musa* spp., AAB Group Musaceae)¹

RONY SWENNEN, DIRK VUYLSTEKE, AND RODOMIRO ORTIZ

Economic Botany 49(3) pp. 320-327. 1995

R. Ortiz · S. Madsen · D. Vuylsteke

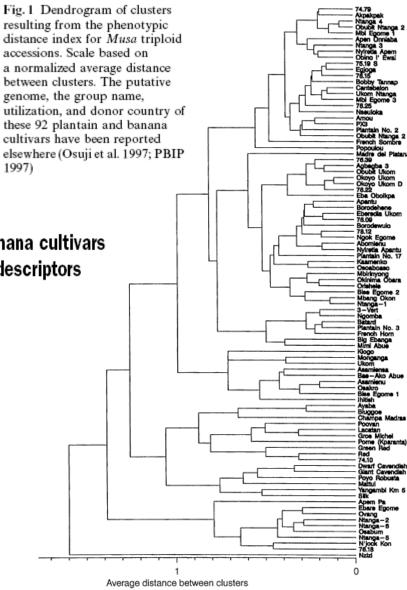
Classification of African plantain landraces and banana cultivars using a phenotypic distance index of quantitative descriptors

Theor Appl Genet (1998) 96: 904-911

Table 2 Analysis of variance between and within Musa clusters for the phenotypic distance index based on quantitative morphological descriptors

Source of variation	Mean square	Expected mean square
Between clusters Within clusters	0.130579*** 0.001380	$\sigma_{\mathrm{W}}^2 + \mathrm{n}\sigma_{\mathrm{C}}^2 \ \sigma_{\mathrm{W}}^2$

*** Indicates that the source of variation was significant according to respective *F*-test at P < 0.001, while n is the weighted mean for the total number of comparisons within each cluster (i.e., 72.611)



Poor correlation between RAPD based estimates of genetic diversity and a phenotypic index based on agronomic characters

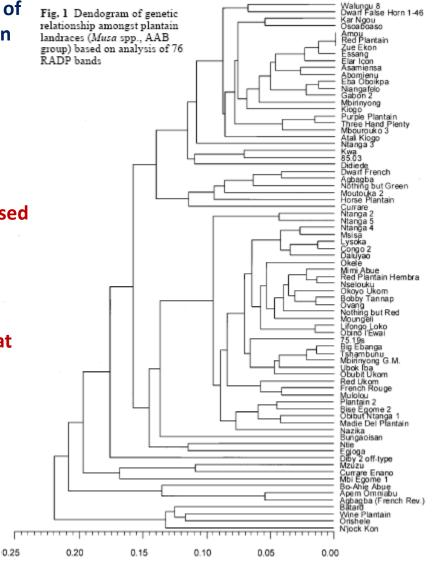
Poor correlation between RAPD analyses and morphotype group (based on bunch type and stature).

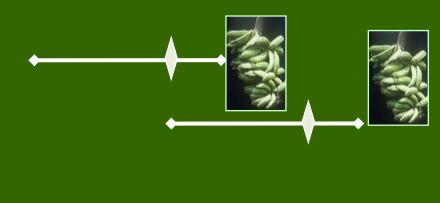
Traditional designations of plantain landraces based on morphotype do not provide a true reflection of overall genetic divergence.

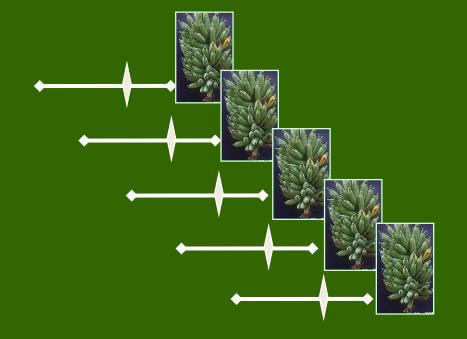
The level of genetic divergence within morphogroups based on bunch type suggests that True Horn plantains are derived from False Horn plantains which in turn are derived from French plant

H.K. Crouch · J.H. Crouch · S. Madsen D.R. Vuylsteke · R. Ortiz Theor Appl Genet (2000) 101:1056-1065

Comparative analysis of phenotypic and genotypic diversity among plantain landraces (*Musa* spp., AAB group)







Breeding objectives

High and stable yield Fruit processing quality **R-Black sigatoka R-Nematodes** R-Fusarium wilt **R-Weevil R-Viruses (BSV) Earliness** Short H-H intervals Short stature Good roots



Cardaba [AAB]



Yangambi Km 5 [AAA]



BITA-3 [AAB * AA]



Pisang Ceylan [AAB]






Cavendish cv. Grand Naine [AAA]



FHIA-21 [AAB * AA]



Pisang Jari Buaya [AA]



Gros Michel [AAA]



FHIA-17 [AAA * AA]



GCTCV-119 AAA SV



CRP 39 [AAB * AA]



FHIA-23 [AAA * AA]









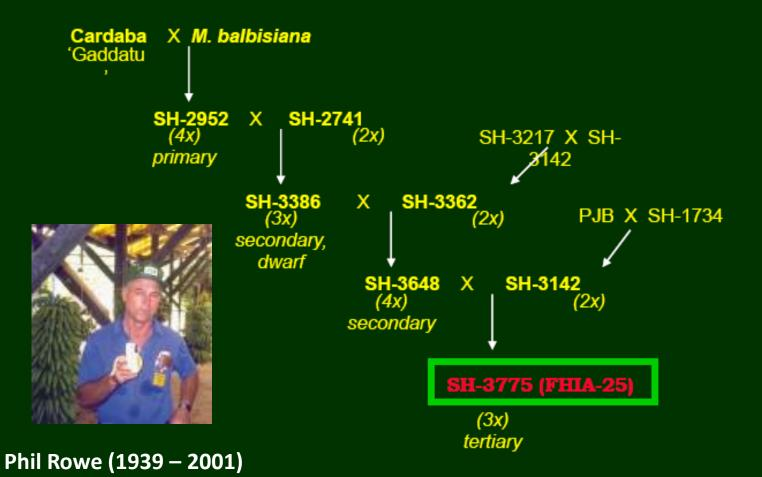


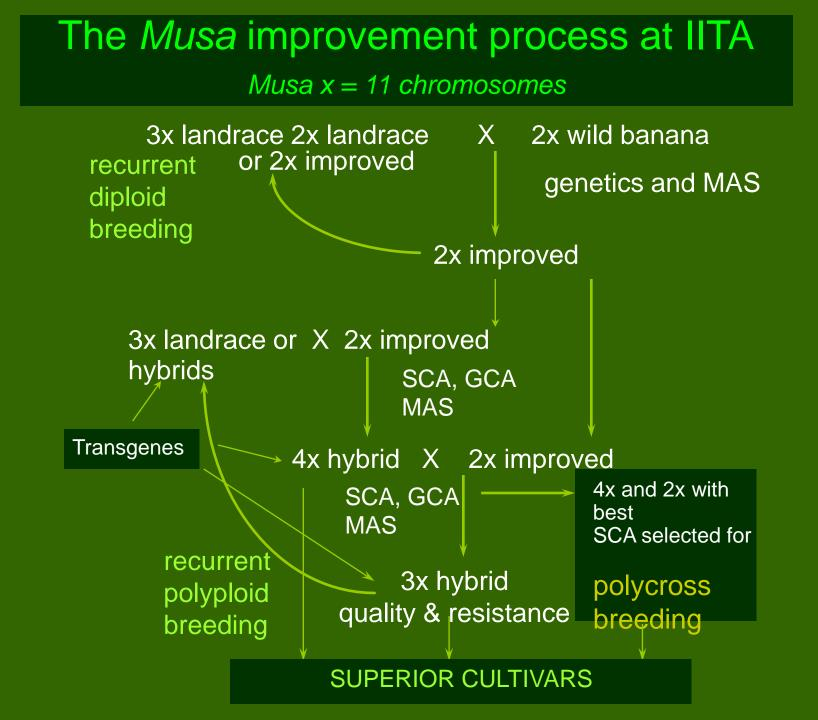
SH 3436-9 [AAA * AA] SV



BITA-2 [ABB * BB]

Pedigree of FHIA-25

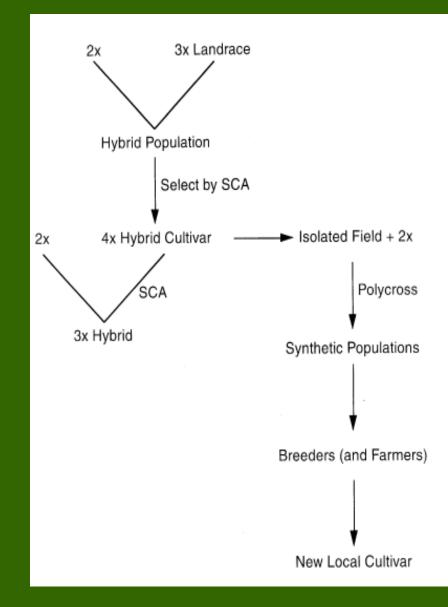




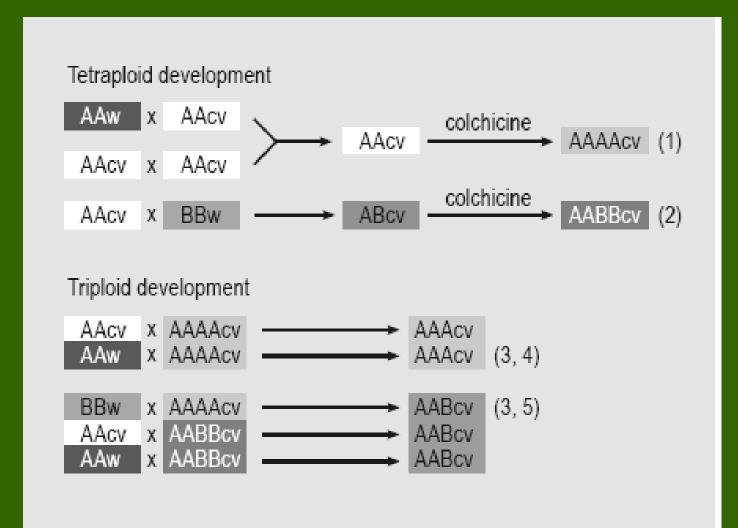
West African plantain breeding

Cross	Bobby Tannap	French Reversion	Obino l'Ewai
Pollination blocks			
(pollinations at flowering,		• •	harvest and fruit
ripening in store room 3-4		0	
Bunches pollinated	701	194	990
Total seedset	14,184	215	4871
Seeds bunch - 1	20	1	5
micropropagation, and 8 w Total euploids Total tetraploids	70	9	42
Total tetraploids	7	1	23
Early and preliminary on-sta	•		
(3-4 years of on-station te	sting and 2–6 mont	hs for registration in	HortScience)
Total selected tetraploids	2	1	10
Selection intensity (%)			
—-bunch ^{— 1} pollinated	0.3	0.5	1
seedset - 1	0.01	0.5	0.2
—euploid hybrid ^{- 1}	3	11	24

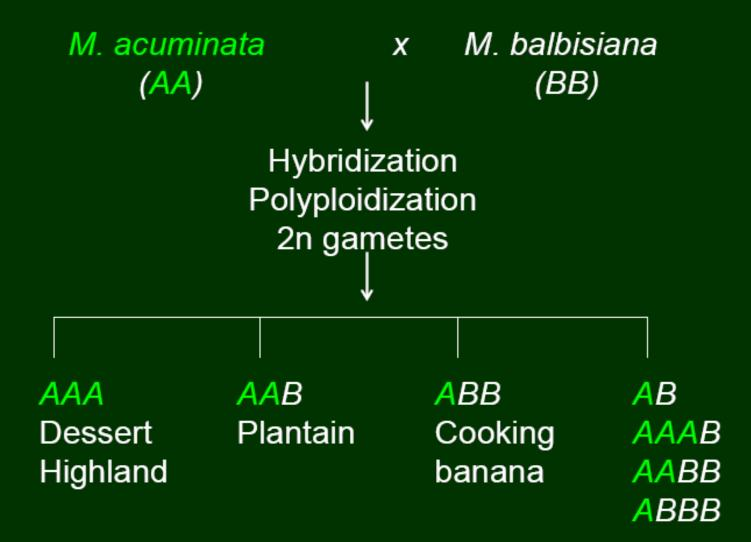
Evolutionary *Musa* breeding



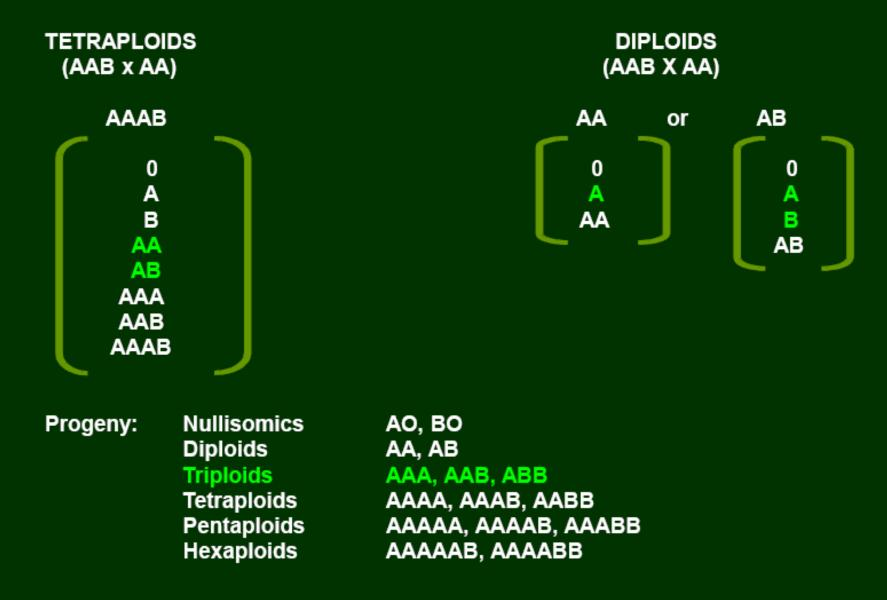
4x/2x breeding scheme used by CIRAD and CARBAP



Sorting out ploidy and genome combinations



Gametes and genotypes in 4x – 2x breeding



Genome composition

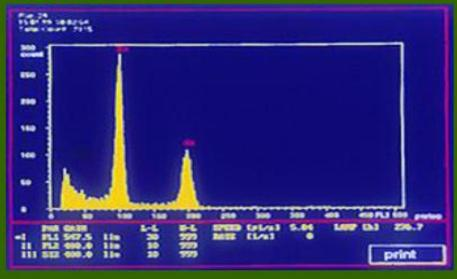


RAPD markers that are specific for the A and B genomes have been identified, cloned and sequenced

They do not rely on scoring morphological traits, can be used at any stage of the plant, and provide an objective way for genome classification in *Musa*

Breeders can now screen for genome profile in the nursery and do not require the land space and labor for field maintenance of the plants

Ploidy analysis and cytogenetics



Flow cytometry is a precise, rapid, and convenient tool for ploidy analysis

Silver staining of

chromosomes

Genetic bridges have been built

SP

13 U/1 1320/32

1005-2224

1297-3

TM3. 28636

THP. 540-0

ME STR

00119A

TMPx 548-9 TM3x 26636

236862

Combining ability and parental selection in 4x– 2x breeding

Maternally inherited traits: Growth habit Paternally inherited traits: Productivity

$$Hij = \frac{c_i(1 + F_{ii})P_i + c_j(1 + F_{jj})P_j}{c_i(1 + F_{ii}) + c_j(1 + F_{jj})} \times \left(1 - Ln \frac{2 - F_{ij}}{\sqrt{(F_{ii})(F_{jj})}}\right)$$

$$\frac{Additive}{component} \qquad Nonadditive component$$

Diploid Population Improvement



Breeding triploid hybrids from crosses between diploid parents through USP (2n gametes) was demonstrated





Utilization of germplasm enhanced

Resistance to nematodes

Single root inoculation method for nematode screening and non-destructive method for root assessment developed

Resistance to *Radopholus similis* identified in >10 diploid hybrids that had been selected for resistance to black sigatoka and good plant and bunch characteristics

Promising diploid and polyploid hybrids with resistance to *R.* similis identified using an early screening technique based on inoculation of individual roots in Nigeria

Hybrid	Pedigree	Reproductive ratio
Tetraploid x diploid		
25333-S66	4698-1 x 5105-1	1.400 (2.449)
25333-S88	4698-1 x 5105-1	0.839 (5.392)
25257-11B	4698-1 x 5105-1	0.889 (1.098)
25281-1A	2796-5 x 5105-1	1.136 (1.987)
Triploid x diploid		
PITA 14 (7152-2)	Mbi Egome 1 x Calcutta 4	1.596 (2.791)
A10-SPS-548-9	Obino l'Ewai x Calcutta 4	1.713 (2.996)
Diploid x diploid		
25291-1	2829-62 x 9128-3	0.115 (0.577)
25291-S50	2829-62 x 9128-3	0.771 (0.951)
25291-S58	2829-62 x 9128-3	0.000 (0.000)
25291-S62	2829-62 x 9128-3	0.793 (0.979)
25291-S89	2829-62 x 9128-3	0.431 (1.278)
25273-1	2829-62 x 9128-3	0.249 (1.246)
25273-19	2829-62 x 9128-3	0.411 (3.080)
5105-1	Pisang lilin x Calcutta 4	0.391 (0.683)

Pedigree of the diploid banana hybrid population used



Diploid segregating hybrid offspring

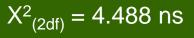


Gametic and zygotic configurations in a diploid banana hybrid population Gametes from TMB2x 8075-7 (R)

 $\frac{1}{4}$ AB Gametes 1/4 Ab ¼ aB 1/4 ab 6142-1 (S) 1/8 AABb 1/8 AAbb 1/8 AbBb $\frac{1}{2}$ Ab 1/8 Aabb (R) **(S)** (R) **(S)** 1/8 AaBb 1/8 Aabb 1/8 aaBb 1/8 aabb $\frac{1}{2}$ ab (R) (S) **(S)** (PR)

Scale for Assessing Host Plant Resistance to Nematodes (comparisons as per Dunnett's test)

Comparison w/ Valery (S)	Comparison w/ Km 5 (R)	Host Plant Resistance	Observed segregation
Significantly different	Not different	Resistant	37
Not different	Significantly different	Susceptible	31
Significantly different	Significantly different	Partially resistant	13
Not different	Not different	Inconclusive	_



Black sigatoka leaf spot



Also known as black leaf streak, causes significant reductions in leaf area, yield losses of 50% or more, and premature ripening, a serious defect in the fruit

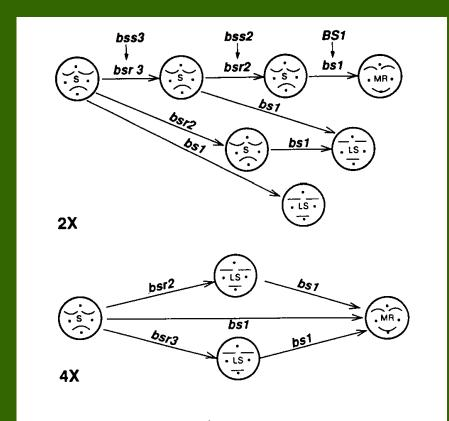
Understanding Host Plant Resistance to Black Sigatoka

- Model: one major recessive R gene (bs₁) and other two enhancing R minor additive alleles
- What does *bs*₁ does
- Any hope for durable resistance ("a matter of time")

[Challenging the textbook: resistance mechanism (hypersensitivity or partial resistance), hostplant/pathogen interaction (vertical or horizontal), genetic model (mono-, oligo-, multi-genic)]

R. Ortiz · D. Vuylsteke

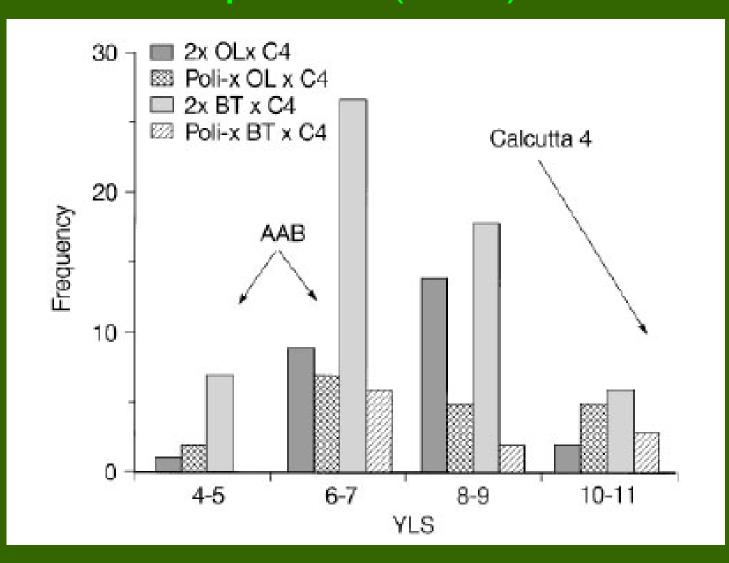
Inheritance of black sigatoka disease resistance in plantain-banana (*Musa* spp.) hybrids



Genotype of the *bs*₁ locus in two 3*x*-2*x* segregating populations

<u>.</u>	
Ploidy	Genotype
Obino l'Ewai × Calc	utta 4
Diploid	11 heterozygous: 15 homozygous recessive
Triploid	2 simplex: 1 nulliplex
Tetraploid	8 duplex: 8 nulliplex
Bobby Tannap×Ca	lcutta 4
Diploid	25 heterozygous: 33 homozygous recessive
Triploid	2 simplex: 1 nulliplex
Tetraploid	6 duplex: 2 nulliplex

Frequency distribution for youngest leaf spotted (YLS)



Analysis of variance of genetic effects of *bs*₁ locus on youngest leaf spotted

<i>bs</i> ₁ locus genotype	Degrees freedom	Mean square	<i>bs</i> ₁ intra- locus net	Degrees freedom	Mean square
Environ- ment (E)	1	22.17 ***	Environ- ment (E)	1	23.26 ***
<i>bs</i> ₁ allele freq.	3	51.78 ***	Net locus Effect (I)	4	49.06 ***
E x <i>bs</i> ₁ freq.	3	3.08 ns	ΕxΙ	4	4.05
CV (%)		21.0	CV (%)		20.2

Genetic effects of *bs*₁ locus on host plant resistance to black sigatoka

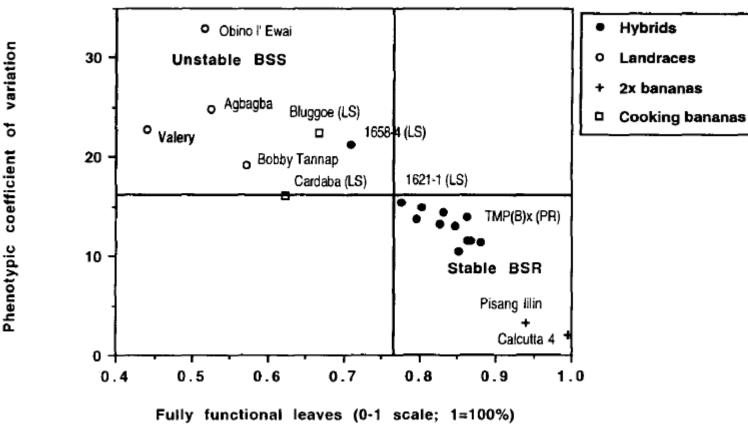
<i>bs</i> ₁ allele freq.	Youngest leaf spotted	Net intralocus interactions	Youngest leaf spotted
4	10.1 (PR +)	4	10.1 (PR +)
2	8.2 (PR -)	2	8.6 (PR -)
1	7.0 (S)	1-0	6.2-7.1 (S)

Kathelyne Craenen · Rodomiro Ortiz

Theor Appl Genet (1997) 95:497-505

Effect of the bs_1 gene in plantain-banana hybrids on response to black sigatoka

Homeostatic host plant response to black Sigatoka in plantain hybrids



Plant Varieties and Seeds (1997) 10, 39-57

Developing new plantain varieties for Africa



Norman Simmonds (1922 – 2002)

Advances in Musa genetics and plant ideotype



Kenneth Shepherd (1927 – 2001)

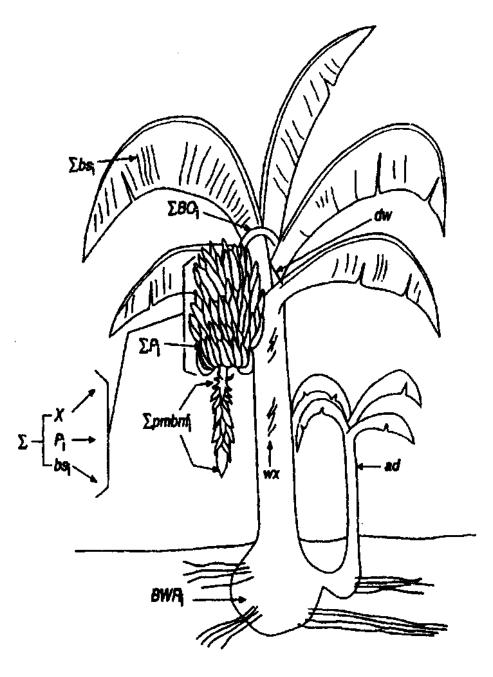
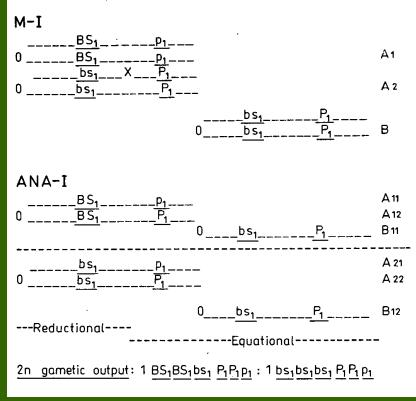


Fig. 1 First-division segregation in second-division restitution (SDR) 2n eggs of plantain (*Musa* spp., AAB group) for a locus close to the centromere (BS_1). No second-division segregation occurs for the P_1 locus, which is located far away from the centromere (at least after the first cross over) due to omission of the second meiotic division. O = centromere; X = cross over



Segregation at Microsatellite Loci in Haploid and Diploid Gametes of Musa Hutokshi K. Crouch, Jonathan H. Crouch,* Robert L. Jarret, Perry B. Cregan, and Rodomiro Ortiz

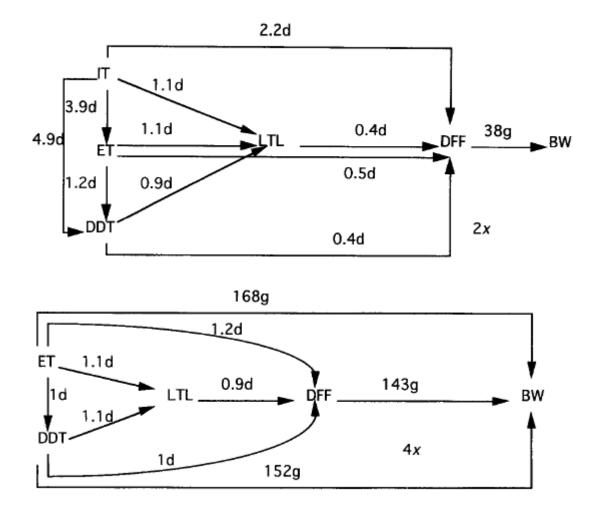
Crop Sci. 38:211-217 (1998)

Ploidy manipulations and genetic markers as tools for analysis of quantitative trait variation in progeny derived from triploid plantains

RODOMIRO ORTIZ, KATHELYNE CRAENEN and DIRK VUYLSTEKE

Trait	Multiple regression model	Standard error
Bunch weight (BW)	BW (kg) = $4.4 \text{ X} + 3.5 \text{ A}_1 + 4.2 \text{ D}_2 - 5.5 \text{ A}_2 + 6.3$	2.4 kg plant ⁻¹
Number of hands (H)	$H = 3.61 D_1 + 3.1$	1.2 hands
Number of fruits (F)	$F = 55.3 D_1 + 44$	31.3 fruits
Av. fruit weight (AFW)	$AFW(g) = 58.0 X + 33.2 A_1 + 49.4 D_1 - 7.3 A_2 - 65.5$	22.4 g
Fruit length (FL)	FL (cm) = $4.2 - 10.2 \text{ A}_1 - 7.0 \text{ D}_2 + 6.5 \text{ A}_2 - 0.01 (\text{A}_1 \times \text{D}_2)$	
5	$+9.3 (A_2 \times D_1)$	2.4 cm
Fruit circumference (FC)	$2.9 - 8.0 A_1 - 4.7 D_2 + 4.4 A_2 + 0.4 (A_1 \times A_2) - 0.2 (A_1 \times D_2)$	
	$+ 6.2 (A_2 \times D_1)$	1.2 cm

X = ploidy level, A_1 = effect of allele substitution in P_1 locus, A_2 = effect of allele substitution in bs_1 locus, D_1 = effect of dominance (i.e., intra-locus interaction) in P_1 locus, D_2 = net effect of intra-locus interaction in bs_1 locus



Influence of black Sigatoka disease on the growth and yield of diploid and tetraploid hybrid plantains

Kathelyne Craenen and Rodomiro Ortiz*

Engineering host plant resistance

A protocol for rapid, efficient, and genotype-independent *in vitro* regeneration of *Musa* from apical shoot meristem was developed and standardized

Transient expression of GUS (*uid* A) gene achieved in apical shoot tip following *Agrobacterium* mediated transformation



Rapid and efficient production of transgenic East African Highland Banana (*Musa* spp.) using intercalary meristematic tissues

Leena Tripathi¹*, Jaindra Nath Tripathi¹ and Wilberforce Kateera Tushemereirwe²

Expression of sweet pepper *Hrap* gene in banana enhances resistance to *Xanthomonas campestris* pv. *Musacearum*

Leena Tripathi, Henry Mwaka, Jaindra Nath Tripathi, Wilberforce Kateera Tushemereirwe

Molecular Plant Pathology 11 (6) pp. 721–73 (2010)





Banana plantation damaged by *Xanthomonas* wilt

GM Bananas: first harvest shows promise

- The first harvest of genetically modified bananas planted in Australia, in the South Johnstone area south of Cairns, has been picked (March 2010)
- The bananas are part of a project by Queensland University of Technology to improve the nutritional content of bananas, as a way of combating malnutrition in Africa, particularly in Uganda, where bananas are a staple food and very low in nutrients
- Initial results of the harvest show promise. Professor James Dale, head of the project at QUT's Centre for Tropical Crops and Biocommodities, told ABC News that the initial results of testing on the biofortified Cavendish bananas were "exciting"
- "This first planting is demonstrating that at least one of the combinations of genes we're putting is working really well for pro vitamin A, and we're concentrating on that," said Dale

http://www.ausfoodnews.com.au/2010/03/18/gm-bananas-first-harvest-showspromise.html



Issues about genetic engineering

Appetite

doi:10.1016/j.appet.2011.06.001 |

Attitudes, perceptions, and trust. Insights from a consumer survey regarding genetically modified banana in Uganda

```
Enoch M. Kikulwe<sup>a,</sup> 📥 · 🔤, Justus Wesseler<sup>b</sup> and Jose Falck-Zepeda<sup>c</sup>
```

Survey among 421 banana-consuming households between July and August 2007 Results show a **high willingness to purchase GM banana among consumers Sole consumers are more skeptical about the unknown health effects** the GM technology may generate compared to adopters

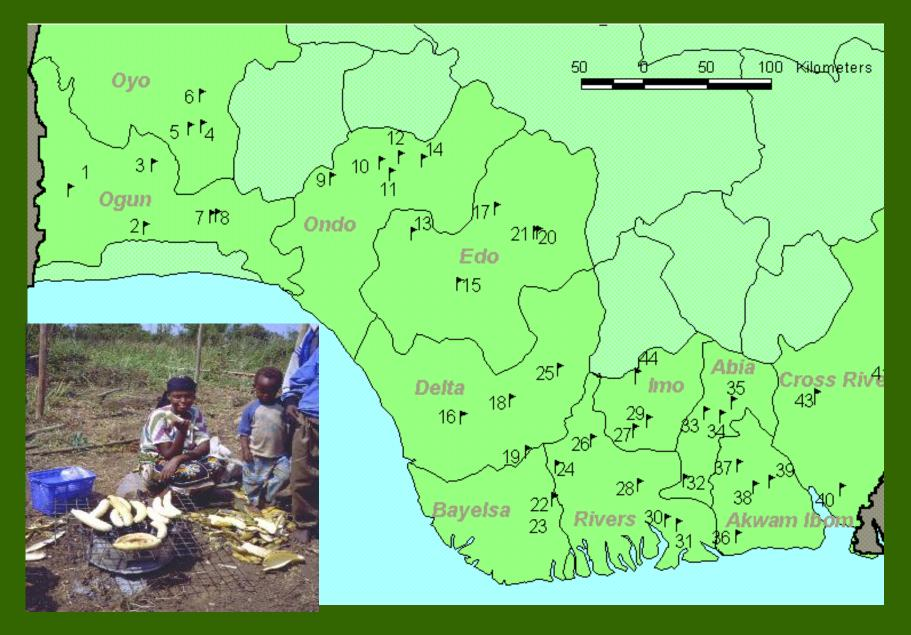
β-Carotene content of selected banana genotypes from Uganda

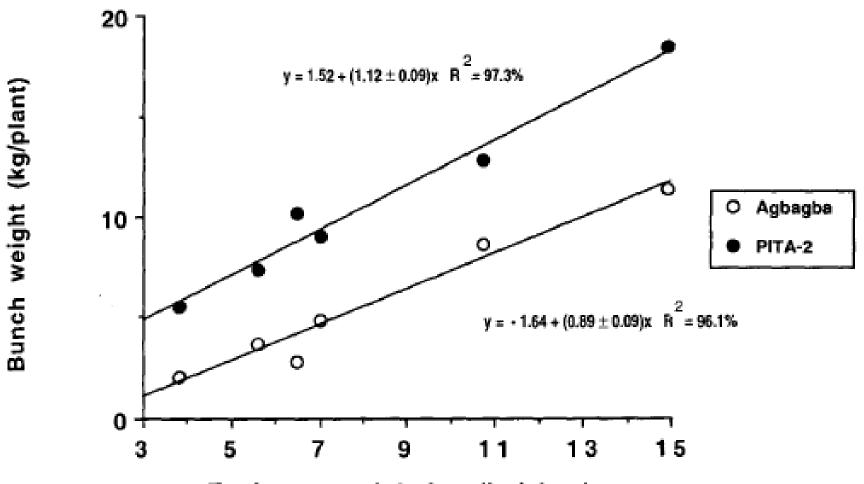
Robert Fungo¹ and Michael Pillay^{2*}

There was wide variability in β -carotene levels within and among the different groups of banana Banana genotypes from Papua New Guinea (PNG) had the highest levels of β -carotene: as high as 2594.0 µg/100 g edible pulp

African Journal of Biotechnology Vol. 10(28), pp. 5423-5430, 20 June, 2011

Efficient partnerships for successful farmer delivery



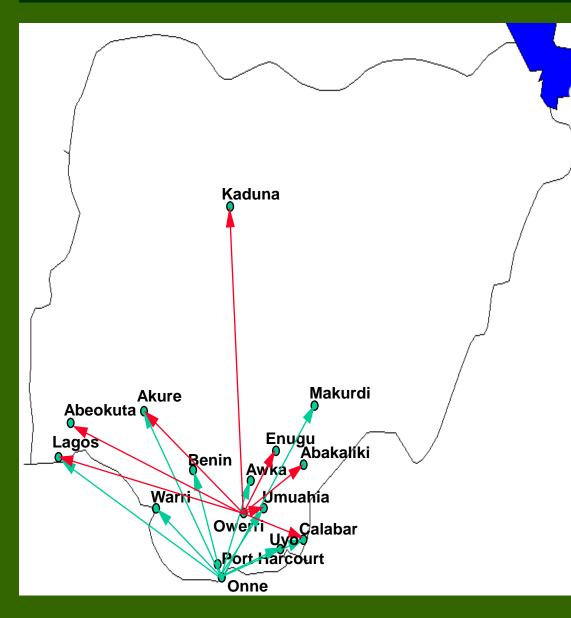


Environmental Index (kg/plant)

Figure 8. Yield stability of the False Horn plantain landrace Agbagba and the black sigatoka resistant tetraploid hybrid PITA-2 (also known as TMPx 548-9) in on-farm trials in southeastern Nigeria (1994).

Developing new plantain varieties for Africa

Efficient partnerships for successful delivery



Plants distributed to 710 villages, 30 000 farmers

NGOs: 68% of the villages, 99% of the farmers, 90% of the plants

SHELL: 59 farmers per village

AGIP: 27 farmers per village

GOs: 4 farmers or less per village

HORTSCIENCE 33(2):360-361. 1998.

'PITA-14': A Black Sigatoka–Resistant **Tetraploid** Plantain Hybrid with Virus **Tolerance**




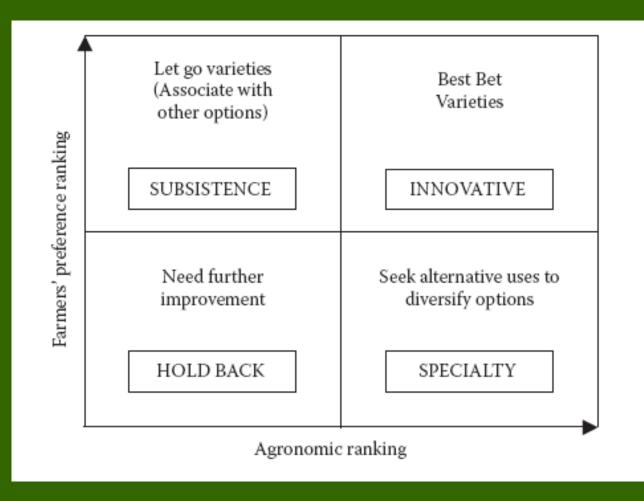
Fig. 1. Black sigatoka-resistant tetraploid plantain hybrid 'PITA-14' (center), obtained from crossing the triploid susceptible French plantain 'Mbi Egome-1' (left) with the highly resistant wild diploid banana 'Calcutta-4' (right). The bunch of 'PITA-14' weighed 22 kg, while the bunch of its maternal parent weighed 13.5 kg.

Agroeconomic evaluation of black Sigatoka resistant hybrid plantains under smallholder management systems

J.I. Lemchi^{1*}, C.I. Ezedinma¹, M. Tshiunza², Tenkouano², B.O. Faturoti²

- Performance of the hybrids under farmer-managed systems, using PITA14 (a hybrid) and Agbagba (best landrace)
- Average black Sigatoka resistant index was 96% for PITA14 against Agbagba's 48%
- The mean bunch weight was 13.3 kg for PITA14 and 7 kg for Agbagba.
- 83% of the farmers harvested 124 bunches from 81 mats of PITA14, while 55% harvested 62 bunches from 52 mats of Agbagba.
- Each farmer obtained an equivalent of US\$ 8.62 from PITA14 and US\$ 4.33 from Agbagba
- The post harvest technology attributes were ranked higher for the hybrid
- The combination of disease resistance and increased yield by the hybrid is suggestive of its high adoption potential

Schematic representation of the outcome of farmer participation in cultivar selection



HORTSCIENCE 33(2):358-359. 1998.

'BITA-3': A Starchy Banana with Partial Resistance to Black Sigatoka and Tolerance to Streak Virus

Rodomiro Ortiz¹ and Dirk Vuylsteke²




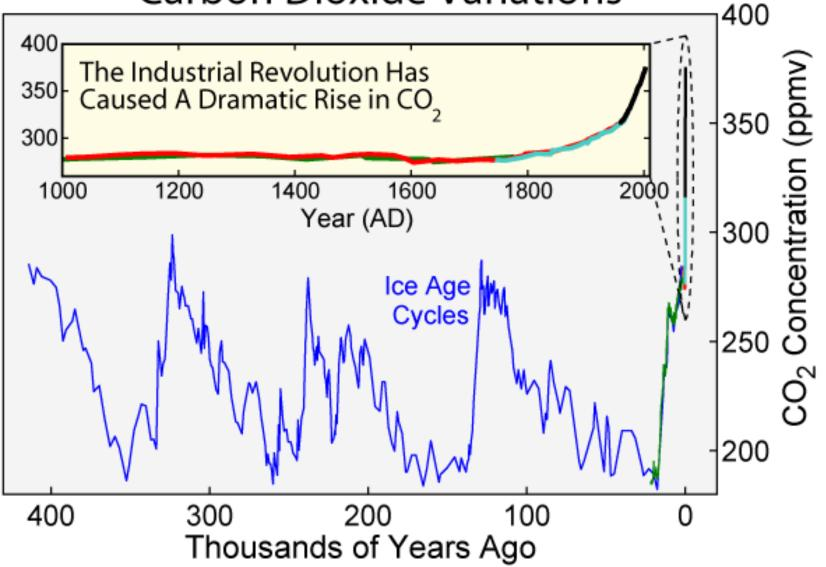
Fig. 1. Tetraploid banana hybrid 'BITA-3' (center), obtained from crossing the triploid starchy banana 'Laknau' with the diploid banana 'Tjau Lagada' (right). The bunch of 'BITA-3' (or TMBx 5295-1) weighed 18 kg, and had 8 hands of long fruit (27 cm). This bunch outyielded that of the medium French plantain landrace 'Obino l'Ewai' (left). 'Tjau Lagada' (right) shows a medium-size bunch (9 kg) bearing 10 hands with many small fruit (12 cm).

Improved hybrids act as "bio-pesticides" to enhance landrace performance and preserve diversity (50% substitution) in cultivar mixtures

Clone	Treatment	Bunch Weight (kg)	Index of Nonspotted Leaves (%)
		Nigeria	
Agbagba	Agbagba sole	4.9 ± 0.2	43.2 ± 3.1
Agbagba	Agbagba + BITA3	8.1 ± 0.6	55.7 ± 2.1
Agbagba	Agbagba + PITA14	7.1 ± 0.4	51.4 ± 3.6
Agbagba	Agbagba + PITA17	7.3 ± 0.3	52.8 ± 2.7
BITA3	Agbagba + BITA3	16.7 ± 1.1	73.8 ± 2.8
PITA14	Agbagba + PITA14	12.7 ± 0.6	89.7 ± 2.0
PITA17	Agbagba + PITA17	12.7 ± 0.7	75.4 ± 3.0
		Cameroon	
Essong	Essong sole	9.6 ± 1.9	24.3 ± 0.5
Essong	Essong + BITA3	9.1 ± 2.6	30.8 ± 3.7
Essong	Essong + PITA14	11.2 ± 0.8	37.7 ± 3.6
Essong	Essong + PITA21	10.6 ± 3.0	39.6 ± 7.5
BITA3	Essong + BITA3	11.5 ± 1.4	68.7 ± 1.2
PITA14	Essong + PITA14	9.0 ± 1.2	72.0 ± 0.6
PITA21	Essong + PITA21	6.6 ± 0.7	66.6 ± 1.8



Carbon Dioxide Variations



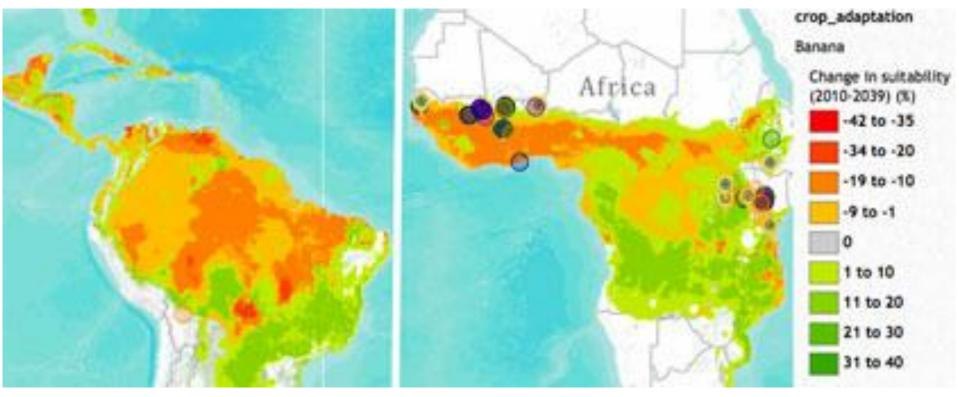
Potential impact of climate change in plantain and banana

- Water needs for bananas and plantain are relatively high and both are very susceptible to dry soils:
- Cooking bananas (ABB) are most promising 3x cultivars for transient dry conditions because of their high potential for restricting water use due to their ability to close stomata and higher rate of conductance and transpiration in the afternoon. They can also show early root development
- **B genome**: a valuable source of alleles for adapting cooking bananas to mild drought environments

Global warming and Musa

- Temperature increase will allow cultivation of banana and plantain at higher altitudes but it may be associated with an increase of new pests and diseases
- Gradual increase of temperature, intense precipitation followed by dry periods and high foliar humidity, favored disease incidence and severity of both black and yellow Sigatokas


Banana suitability changes in Latin America and Africa



- Increased temperatures are expected to favor banana production in cool Eastern and Southern Africa
- Black Sigatoka pressure may decrease in Central America and the Atlantic coasts of Brazil, Colombia, and Venezuela

Source: http://ccafs.cgiar.org/blog/bananas-will-face-climate-stress

Reference *Musa acuminata* map (built from Pisang lili and Borneo)



Breeding banana and plantain: from intractability to feasibility

"A broad-based, improved Musa germplasm with pest and disease resistance will be a major component to achieve sustainable production of this vegetatively propagated, perennial crop. Such germplasm can be produced through conventional cross-breeding, enhanced by the utilization of innovative methods for the introduction of additional genetic variation. Also, the increased use of molecular markers will accelerate the process of recurrent selection of improved Musa germplasm and, hence, facilitate the development of new hybrids. The prospects of banana and plantain breeding are unlimited and increased efforts will at once initiate a new phase of Musa evolution."



Dirk R. Vuylsteke (1958-2000)

Innovation for development

- Health
- Life
- Dreams


















THE EVOLUTION OF HUMOUR





CHRIS MADDEN